

Statistics Report April 2008

Nancy R. McDonnell Administrative and Presiding Judge

TABLE OF CONTENTS

Criminal Statistics

Newly Filed, Re-Activated And Transferred In Cases	4
Yearly Criminal Terminations	5
Pending Criminal Cases End of Period	6
Clearance Rate	7
Arrest to Disposition Timeline	
Average Arrest to Disposition Timeline (Jail Cases)	9
Average Arrest to Disposition timeline (Non-Jail Cases)	10
Average Arrest to disposition Timeline (Jail and Non-Jail Cases)	11
Arraignment Statistics	12

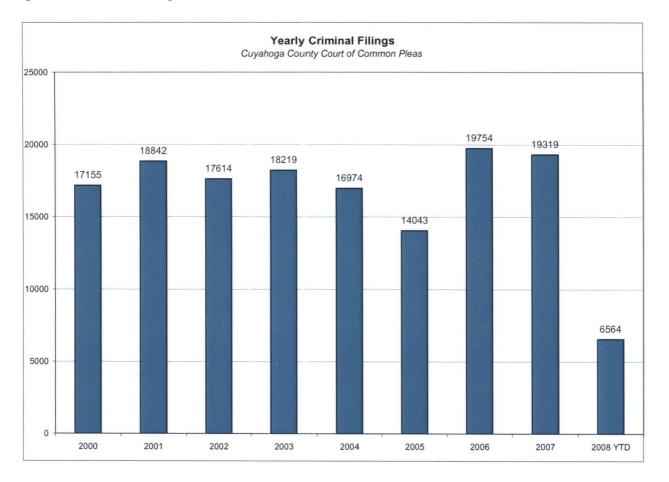
Foreclosure Statistics

Pend. Marsh. Of Lien/Quiet Title/Partition Cases Referred to Magistrates	14
Pend. Marsh. Of Lien/Quiet Title/Partition Cases Referred to Magistrates	15
Pending Tax Lien & Certificate Cases Referred to Magistrates	16
Percentage of Pending Judicial Foreclosure Cases By Filing Year	17
Judicial Foreclosure Clearance Rate Year 2006	18
Judicial Foreclosure Clearance Rate Year 2007	19
Judicial Foreclosure Clearance Rate Year 2008	_ 20
Avg. Number of Days to Disp. (Excl. Bank. Stays & Tax Lien & Tax Cert.)	21
Avg. Number of Days to Disp. (Excl. Bank. Stays & Incl. Tax Lien & Tax Cert.)	_ 22
Total New Judicial Foreclosure Filings	23
New Marsh of Lien./Quiet Title/Partition Filings by Month for 2006 – 2008 YTD	24
New Tax Lien & Certificate Filings by Month for Year 2006 – 2008 YTD	_ 25
Total New Judicial Foreclosure Filings by Month for Year 2006 – 2008	_ 26
Magistrate's Monthly Report	27
Report CMSR1062 - Judicial Foreclosure Statistics by Judge	35
Monthly Summary	41
Corrections/Adjustments	43

Criminal Case Statistics

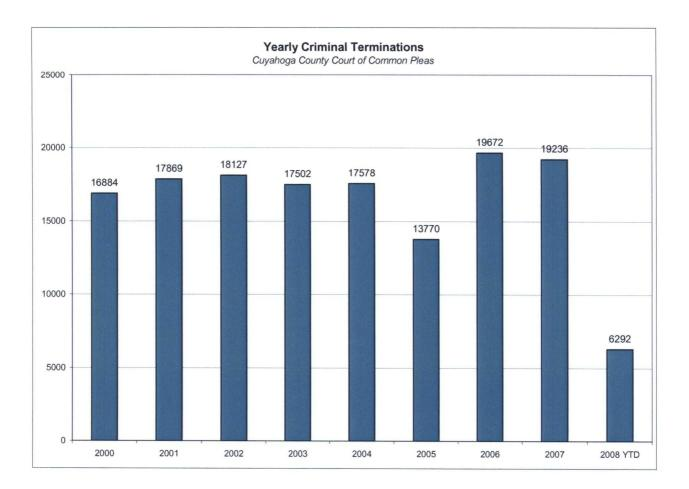
Newly Filed, Re-Activated And Transferred In Cases


The following chart is a representation of all newly filed cases in Cuyahoga County Court of Common Pleas from 2000 – April 2008. Newly filed cases are defined as having been arraigned and assigned to a Judge. Cases that are re-activated are cases where a defendant was unavailable for trial but has now become ready to proceed. Transferred cases are moved from one Judge's docket to another. This could be due to re-assignment to a mental health Judge or after additional information indicates that by Court rule, the case should have been assigned to another Judge.



Yearly Criminal Terminations

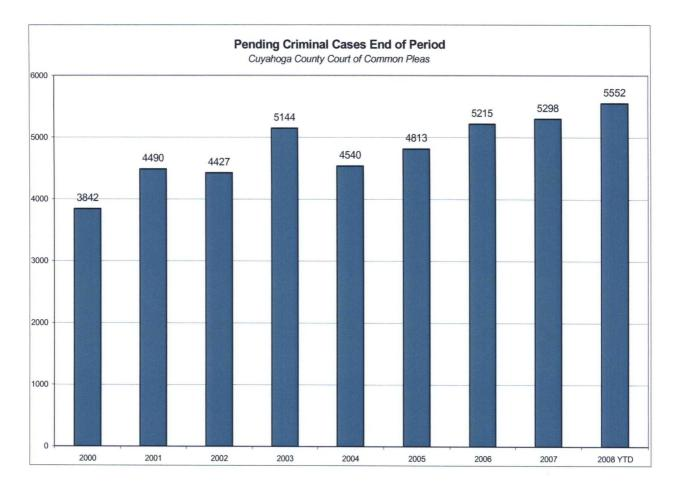
The following chart represents the cases that have been terminated by the Court from 2000 – April 2008. These are all cases that have been terminated by trial, plea or dismissal. Also cases where a defendant has become unavailable for trial or sentencing are reported as terminated.





Pending Criminal Cases End of Period

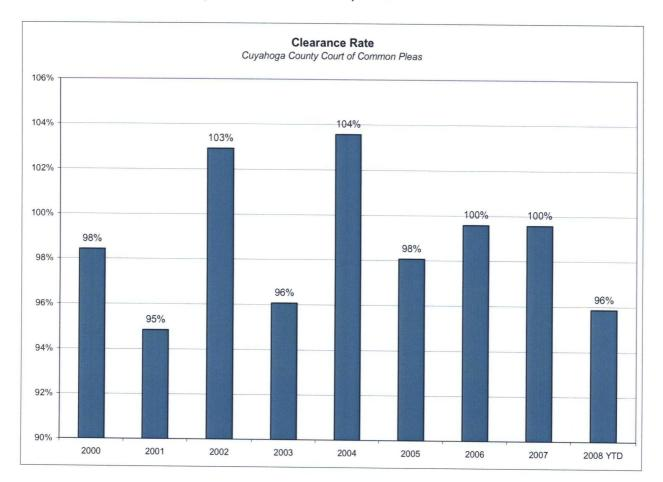
The following chart represents the total number of cases pending at the end of the reporting period from 2000 – April 2008. Taking the total number of cases pending at the beginning of the period, adding all newly filed, re-activated and transferred in cases arrives at the total pending value. The total number of cases that have been terminated in the period are then subtracted from the total pending to give the value pending at the end of the period.





Clearance Rate

The Clearance Rate is the number of outgoing cases as a percentage of the number of incoming cases. Clearance rate measures whether the court is keeping up with its incoming caseload. If cases are not disposed in a timely manner, a backlog of cases awaiting disposition will grow. A Clearance Rate of 100% indicates that at least as many cases as have been filed, reopened, or reactivated in a period have been disposed.



Arrest to Disposition Timeline

Arrest to disposition timeline is a method to measure how felony cases flow through the Cuyahoga County Criminal Justice System. By capturing how long a case takes to move from stage to stage, we can examine where problems may exist and where potential improvements in case processing can be made.

The source data was extracted from the Cuyahoga County Court of Common Pleas Case Management System. The overall population of sample data was based on cases terminated in a given month excluding cases that have gone through diversion programs. A case is defined as a defendant and all charges involved in a single incident. The time period for the extracted data was April 2008.

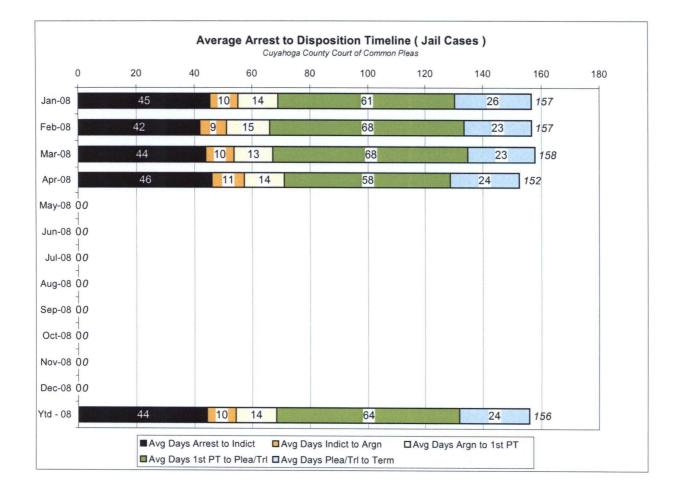
The stages examined were:

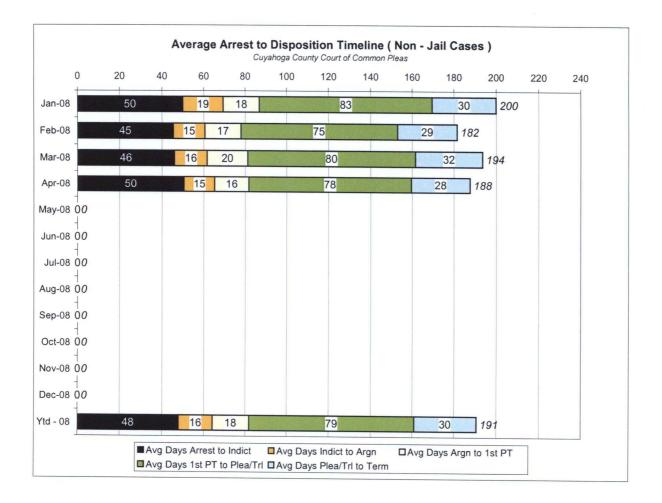
Arrest to Indictment Indictment to Arraignment Arraignment to 1st Pre-Trial 1st Pre-Trial to Plea/Trial Plea/Trial to Termination

Due to the fact that each case may or may not have all of the stage date elements, a method to arrive at stage averages was applied. For a case to be included in the average for a stage there would need to be both dates for the given stage. A case would be included in the Arrest to Indictment stage if both arrest date and indictment date were available. This method was applied to each of the five stages. Next we calculated the total number of cases that met the date criteria for each of the ranges and also the total number of days between each date. To arrive at an average, the total number of days for each case in each range was calculated and divided by the total number of cases that met the date criteria. If a case had a time period or periods where the defendant was capiased or referred to the Psych Clinic, that amount of time was subtracted from the appropriate range.

The following three charts are for Jail, Non-Jail and combined Jail and Non-Jail cases. Jail and Non-Jail cases are defined by the status of the defendant at arraignment.

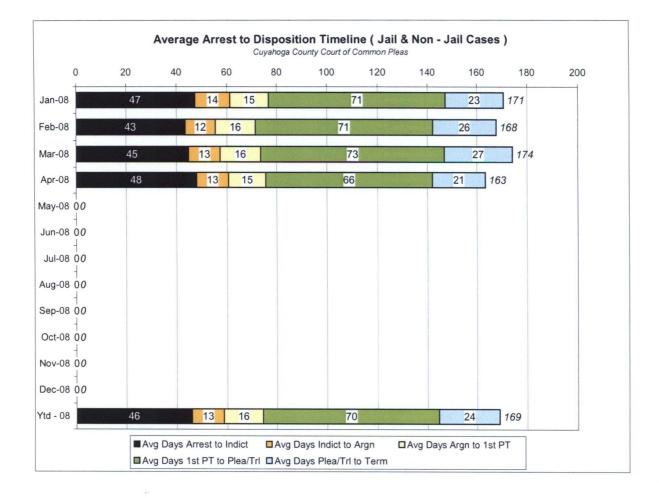






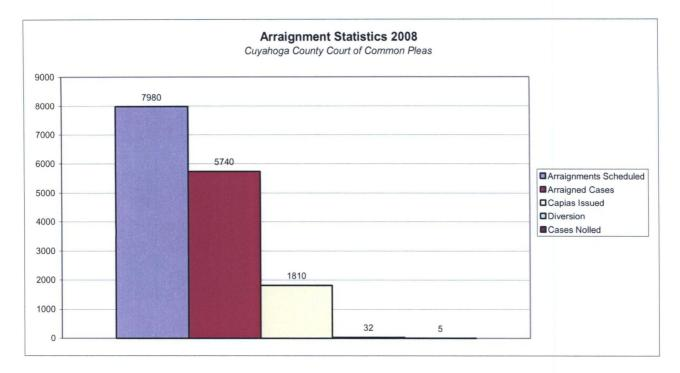
Average Arrest to Disposition timeline (Non-Jail Cases)

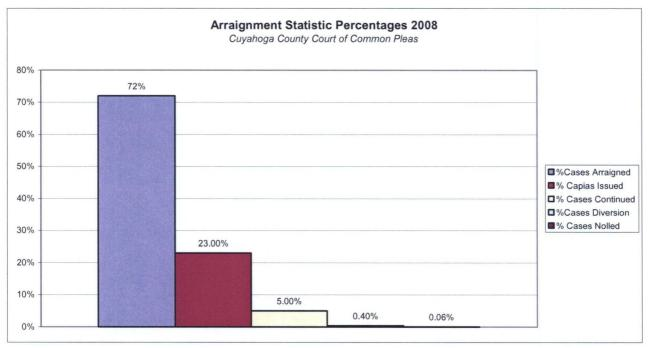
Average Arrest to disposition Timeline (Jail and Non-Jail Cases)



Arraignment Statistics

The arraignment statistics were provided by the Criminal Records Department. They are provided to give a representation of arraignment activity in the Court in 2008. These statistics include jail and non – jail arraignments.



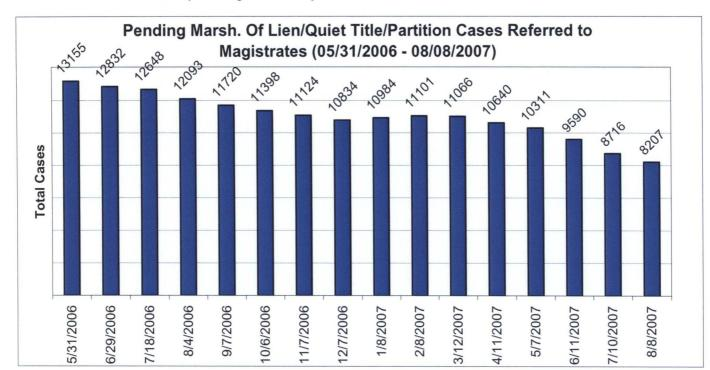


Judicial Foreclosure Statistics1

¹ For clarification purposes, Foreclosure cases in this report are identified as Judicial Foreclosure filings (filing codes 1460, 1465, 1466, 1470, and 1480). These are different from Board of Revision Foreclosures, which are not reported here.

Pend. Marsh. Of Lien/Quiet Title/Partition Cases Referred to Magistrates

The following chart is a display of the number of pending Marsh. Of Lien, Quiet Title, and Partition cases referred to the Magistrates on specific dates. The table below shows the number of these cases pending for each year since 1990.

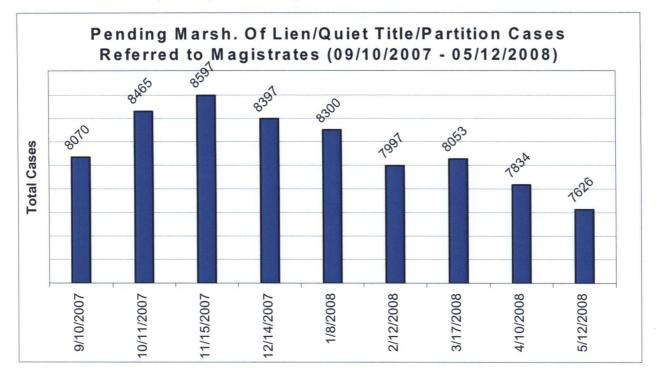


Total		13155	12832	12648	12093	11720	11398	11124	10834	10984	11101	11066	10640	10311	9590	8716	8207
2008						-											
2007		0	0	0	0	0	0	0	0	21	1426	2523	3664	4286	4831	5209	5459
2006		4423	5164	5641	5923	6370	6918	7336	7783	8360	7478	6591	5336	4568	3538	2588	1972
2005		5653	5004	4603	4057	3529	2884	2428	1897	1611	1329	1169	945	855	712	508	418
2004	_	1788	1549	1380	1224	1047	922	802	663	552	482	435	380	331	283	224	196
2003		702	602	549	482	414	361	304	262	238	212	197	182	159	130	105	94
2002		405	351	325	278	248	210	172	157	144	122	112	95	81	75	64	55
2001		122	107	99	87	76	70	54	49	43	37	31	28	23	15	11	ç
2000		43	39	34	29	23	20	18	15	8	9	4	6	5	4	3	1
1999		13	12	12	9	9	9	6	5	4	3	1	2	1	0	0	C
1998		3	2	2	1	1	1	1	1	1	1	1	1	1	1	1	-
1997		1	1	1	0	0	0	0	0	0	0	0	0	0	0	0	(
1996		2	1	1	2	2	1	1	1	1	1	1	1	1	1	1	(
1995		0	0	1	1	1	1	1	0	0	0	0	0	0	0	0	(
1994		0	0	0	0	0	0	0	0	0	0	0	0	0	0	1	-
1993		0	0	0	0	0	0	0	0	0	0	0	0	0	0	1	
1992		0	0	0	0	0	0	0	0	0	0	0	0	0	0	0	(
1991		0	0	0	0	0	1	1	1	1	1	1	0	0	0	0	(
1990	-	0	0	0	0	0	0	0	0	0	0	0	0	0	0	0	(
Year													4	4,			~
	As of:	5/31/2006	6/29/2006	7/18/2006	8/4/2006	9/7/2006	10/6/2006	11/7/2006	12/7/2006	1/8/2007	2/8/2007	3/12/2007	4/11/2007	5/7/2007	6/11/2007	7/10/2007	8/8/2007



Pend. Marsh. Of Lien/Quiet Title/Partition Cases Referred to Magistrates

The following chart is a display of the number of pending Marsh. Of Lien, Quiet Title, and Partition cases referred to the Magistrates on specific dates. The table below shows the number of these cases pending from each year since 1990.

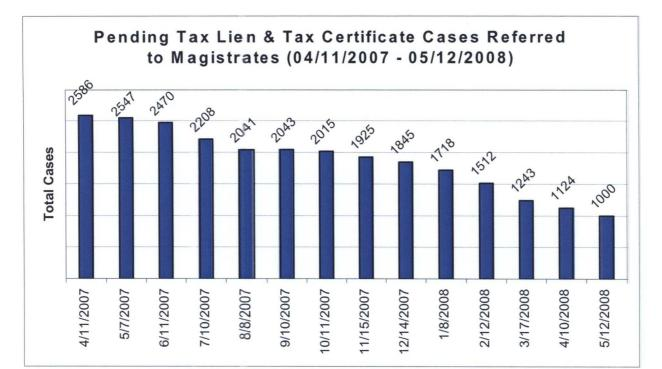


	As of:	9/10/2007	10/11/2007	11/15/2007	12/14/2007	1/8/2008	2/12/2008	3/17/2008	4/10/2008	5/12/2008
Year	_									
1990		0	0	0	0	0	0	0	0	0
1991		0	0	0	0	0	0	0	0	0
1992		0	0	0	0	0	0	0	0	0
1993		1	1	1	1	0	0	0	0	0
1994		1	1	1	1	0	0	0	0	0
1995		0	0	0	0	0	0	0	0	0
1996		0	0	0	0	0	0	0	0	0
1997		0	0	0	0	0	0	0	0	0
1998		1	1	1	1	0	0	0	0	0
1999		0	0	0	0	0	0	0	0	0
2000		1	1	1	2	2	2	2	2	0
2001		11	12	12	12	10	8	2	6	4
2002		48	51	47	45	37	34	22	21	20
2003		87	82	84	70	65	56	48	40	35
2004		174	160	163	144	134	111	90	80	74
2005		359	338	311	282	252	225	160	136	116
2006		1534	1341	1120	907	786	607	513	431	363
2007		5853	6477	6856	6932	6899	5504	4468	3533	2685
2008						115	1450	2743	3585	4329
Total		8070	8465	8597	8397	8300	7997	8053	7834	7626



Pending Tax Lien & Certificate Cases Referred to Magistrates

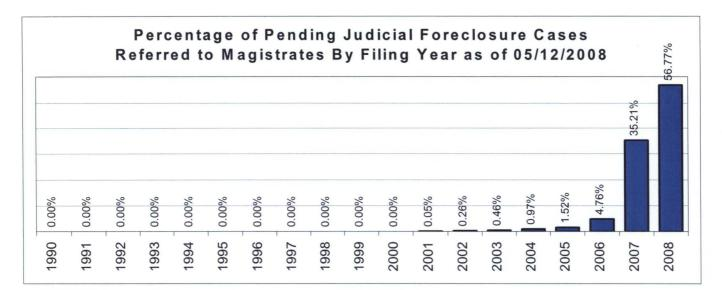
The following chart is a display of the number of pending tax Judicial Foreclosure cases referred to the Magistrates on specific dates. The table below shows the number of pending tax Judicial Foreclosure cases in each year since 1990.



Total		2586	2547	2470	2208	2041	2042	2015	1925	1845	1718	1512	1243	1124	1000
2008						-					14	95	127	213	262
2007		497	582	660	747	778	923	1003	1007	1007	962	791	654	532	424
2006		1202	1150	1056	892	770	673	604	533	484	424	344	274	219	175
2005		520	491	453	325	272	244	224	209	193	176	159	104	87	73
2004		231	203	189	148	135	122	108	104	94	83	69	51	44	39
2003		78	70	65	51	46	42	38	36	32	29	26	17	14	13
2002		45	41	37	35	33	32	31	29	28	24	23	12	11	10
2001		10	7	7	7	6	6	6	6	6	6	5	4	4	4
2000		1	1	1	1	0	0	0	0	0	0	0	0	0	(
1999		0	0	0	0	0	0	0	0	0	0	0	0	0	(
1998		1	1	1	1	1	1	1	1	1	0	0	0	0	(
1997		0	0	0	0	0	0	0	0	0	0	0	0	0	(
1996		1	1	1	1	0	0	0	0	0	0	0	0	0	(
1995		0	0	0	0	0	0	0	0	0	0	0	0	0	(
1994		0	0	0	0	0	0	0	0	0	0	0	0	0	(
1993		0	0	0	0	0	0	0	0	0	0	0	0	0	(
1992		0	0	0	0	0	0	0	0	0	0	0	0	0	(
1991		0	0	0	0	0	0	0	0	0	0	0	0	0	(
1990		0	0	0	0	0	0	0	0	0	0	0	0	0	(
Year	-	7	4,		14	~~~~	0,								47
	As of:	4/11/2007	5/7/2007	6/11/2007	7/10/2007	8/8/2007	9/10/2007	10/11/2007	11/15/2007	12/14/2007	1/8/2008	2/12/2008	3/17/2008	4/10/2008	5/12/2008

Percentage of Pending Judicial Foreclosure Cases By Filing Year

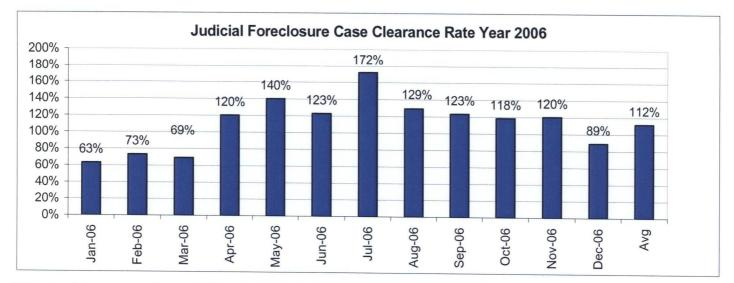
The following chart is a representation of the total number of pending Judicial Foreclosure cases by filing year expressed as a percentage on a specific date. The table below is the supporting data for this chart.



	As of:	5/12/2008	% of Total
Year			
1990		0	0.00%
1991		0	0.00%
1992		0	0.00%
1993		0	0.00%
1994		0	0.00%
1995		0	0.00%
1996		0	0.00%
1997		0	0.00%
1998		0	0.00%
1999		0	0.00%
2000		0	0.00%
2001		4	0.05%
2002		20	0.26%
2003		35	0.46%
2004		74	0.97%
2005		116	1.52%
2006		363	4.76%
2007		2685	35.21%
2008		4329	56.77%
Total		7626	100.00%

Judicial Foreclosure Clearance Rate Year 2006

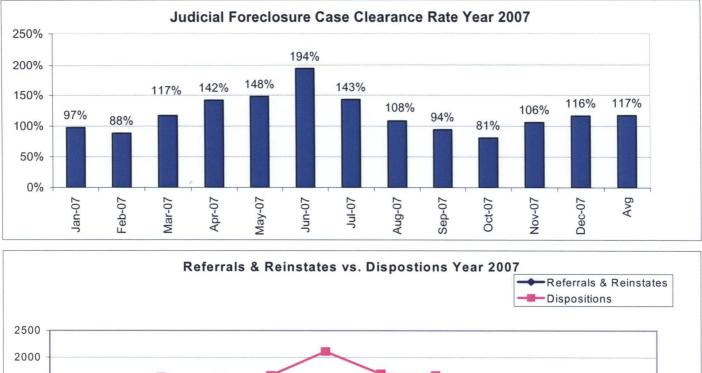
The Clearance Rate is the number of outgoing cases as a percentage of the number of incoming cases. Clearance rate measures whether the court is keeping up with its incoming caseload. If cases are not disposed in a timely manner, a backlog of cases awaiting disposition will grow. A Clearance Rate of 100% indicates that at least as many cases as have been filed, reopened, or reactivated in a period have been disposed.



	Referrals & Reinstates	Dispositions	Clearance Rate
Jan-06	1173	743	63%
Feb-06	1275	933	73%
Mar-06	1439	996	69%
Apr-06	997	1198	120%
May-06	1173	1643	140%
Jun-06	1205	1482	123%
Jul-06	970	1669	172%
Aug-06	1252	1616	129%
Sep-06	1246	1537	123%
Oct-06	1367	1619	118%
Nov-06	1352	1624	120%
Dec-06	1343	1193	89%
Avg	1233	1354	112%
Total	14792	16253	

Judicial Foreclosure Clearance Rate Year 2007

The Clearance Rate is the number of outgoing cases as a percentage of the number of incoming cases. Clearance rate measures whether the court is keeping up with its incoming caseload. If cases are not disposed in a timely manner, a backlog of cases awaiting disposition will grow. A Clearance Rate of 100% indicates that at least as many cases as have been filed, reopened, or reactivated in a period have been disposed.

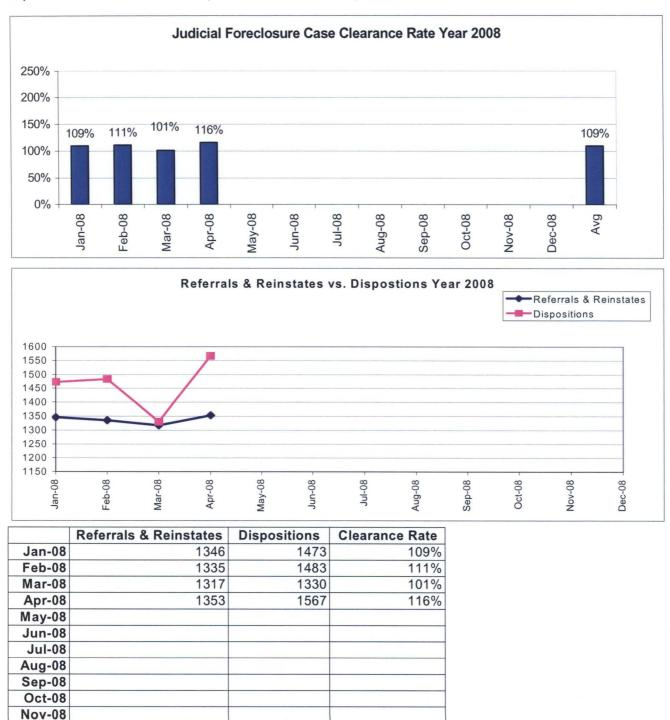




	Referrals & Reinstates	Dispositions	Clearance Rate
Jan-07	1591	1550	97%
Feb-07	1242	1095	88%
Mar-07	1393	1628	117%
Apr-07	1123	1592	142%
May-07	1126	1663	148%
Jun-07	1088	2109	194%
Jul-07	1187	1695	143%
Aug-07	1541	1666	108%
Sep-07	1222	1150	94%
Oct-07	1410	1138	81%
Nov-07	1280	1354	106%
Dec-07	1173	1365	116%
Avg	1281	1500	117%
Total	15376	18005	

Judicial Foreclosure Clearance Rate Year 2008

The Clearance Rate is the number of outgoing cases as a percentage of the number of incoming cases. Clearance rate measures whether the court is keeping up with its incoming caseload. If cases are not disposed in a timely manner, a backlog of cases awaiting disposition will grow. A Clearance Rate of 100% indicates that at least as many cases as have been filed, reopened, or reactivated in a period have been disposed.



1463

5853

1338

5351

109%

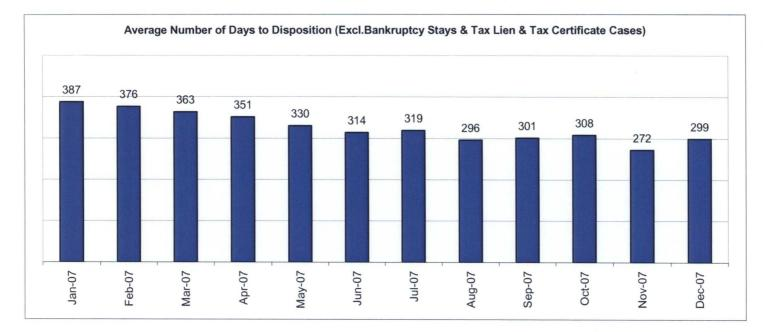
Dec-08

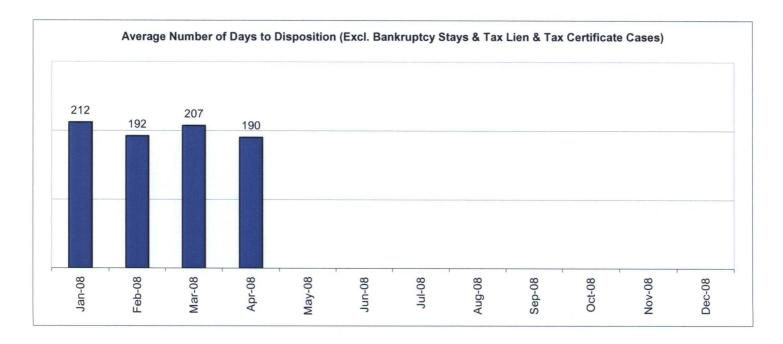
Avg

Total

Avg. Number of Days to Disp. (Excl. Bank. Stays & Tax Lien & Tax Cert.)

The average number of days to disposition is the number of days from filing to a final disposition entry being filed with the Clerk of Court. The data sample is based on all judicial foreclosure cases terminated by decree or dismissal (cases terminated by bankruptcy are not included) in a month. Each case is examined to determine the number of days between filing and termination with the periods that a case may have been in bankruptcy subtracted. Adding the total days of all of the cases minus bankruptcy periods and dividing by the total number of cases calculates the average. In the following chart, tax judicial foreclosure cases are excluded.



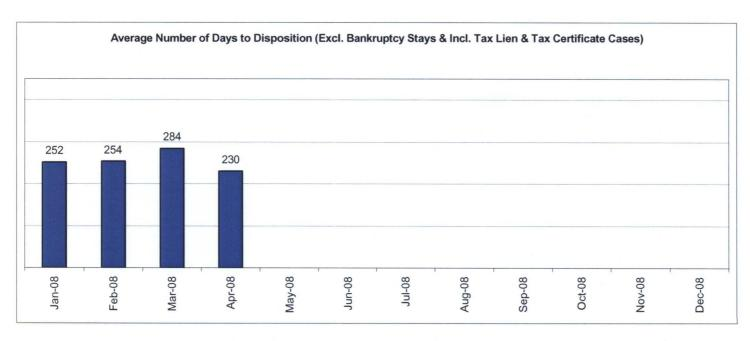


- 21 -

Avg. Number of Days to Disp. (Excl. Bank. Stays & Incl. Tax Lien & Tax Cert.)

The average number of days to disposition is the number of days from filing to a final disposition entry being filed with the Clerk of Court. The data sample is based on all Judicial Foreclosure cases terminated by decree or dismissal (cases terminated by bankruptcy are not included) in a month. Each case is examined to determine the number of days between filing and termination with the periods that a case may have been in bankruptcy subtracted. Adding the total days of all of the cases minus bankruptcy periods and dividing by the total number of cases calculates the average. In the following chart, all types of Judicial Foreclosure cases are included.

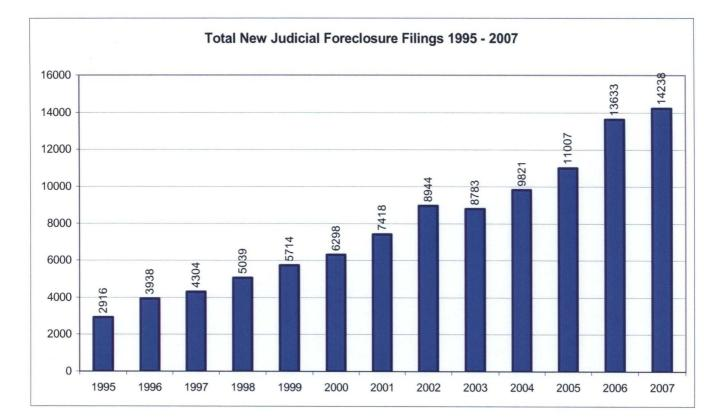




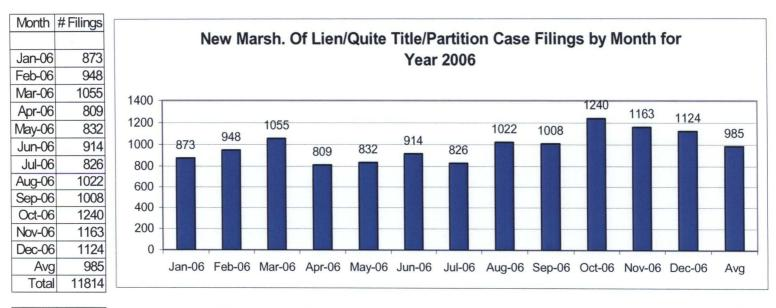
Total New Judicial Foreclosure Filings

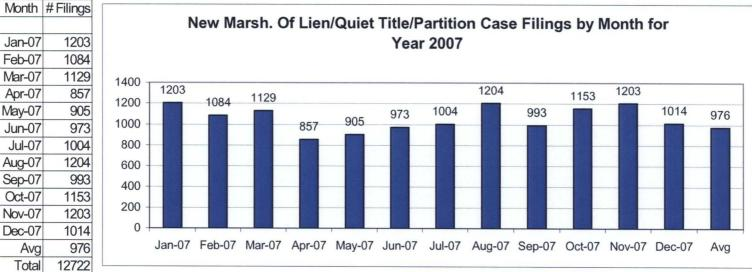
The following charts are provided as a historical view of new judicial foreclosure filings.

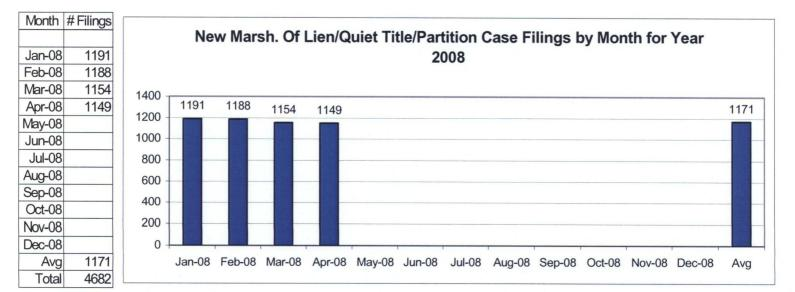
- 1. Total New Judicial Foreclosure Filings from 1995 2007
- 2. Total New Marsh of Lien/Quite Title/Partition Filings from 2006 2008 by Month
- 3. Total New Tax Lien & Tax Certificate Filings by Month for 2006 2008 by Month
- 4. Total New Judicial Foreclosure Filings from 2006 2008 by Month



New Marsh of Lien./Quiet Title/Partition Filings by Month for 2006 – 2008 YTD

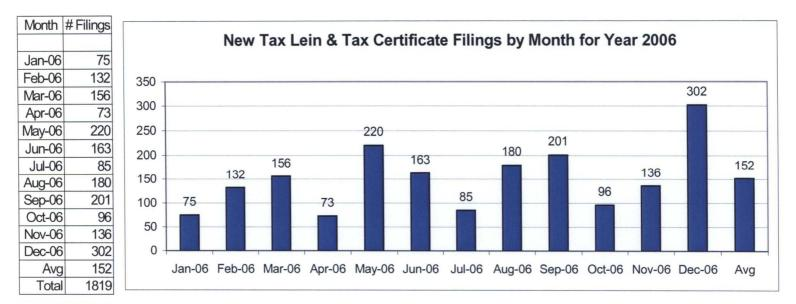


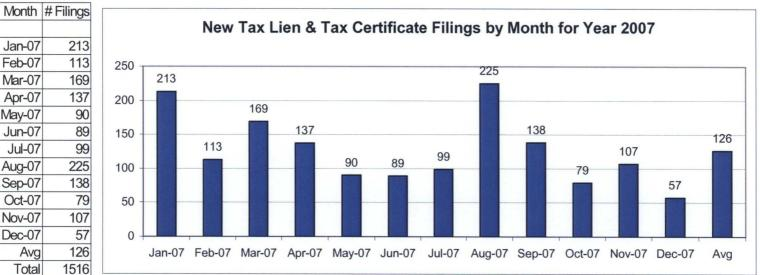


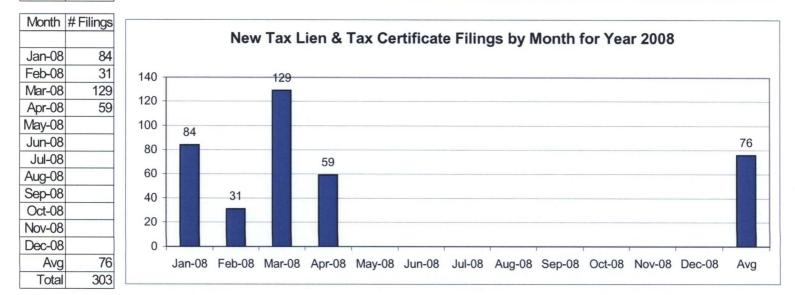


- 24 -

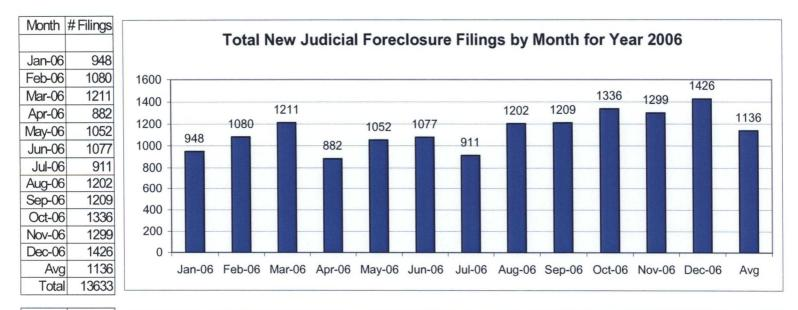
New Tax Lien & Certificate Filings by Month for Year 2006 – 2008 YTD

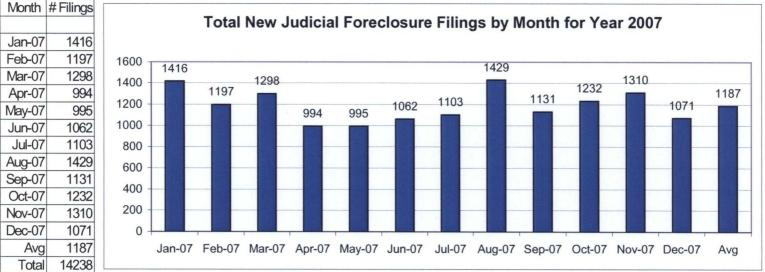


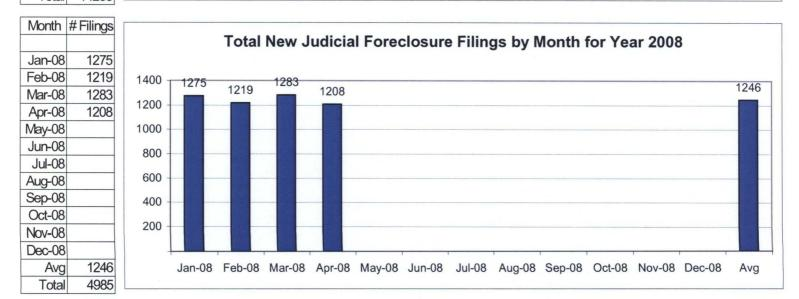




Total New Judicial Foreclosure Filings by Month for Year 2006 – 2008







Magistrate's Monthly Report

The Magistrates' Monthly Report consists of 5 reports. Below is a description of each.

Magistrate's Monthly Supplemental Journal Entry Report (R415)

Retrieves total number of supplemental entries and Decrees of Confirmation of Sheriff's sale created during a specific period. A supplemental entry is any journal created by a magistrate, which does not close out a case. For example, any magistrate's order (MG) setting a hearing, any journal entry (JE) ruling on a motion, journals confirming Sheriff's sales, etc.).

Magistrate's Full Disposition Count by Magistrate Report (R413)

Retrieves total number of cases disposed of during a specific period. The dispositions are grouped by Magistrate and then broken down by the type of disposition (i. e. Default, Dismissed with Prejudice, Dismissed without Prejudice, etc.) This report can be printed three different ways. Including tax cases (Full Dispositions), excluding tax cases (Non-Tax Dispositions), and Tax cases only (Tax Dispositions).

Magistrate's Monthly Cases Referred/Reinstated Report (R418)

Retrieves newly field cases referred to the Magistrates Dept. and cases previously disposed by the Magistrates Dept. that are reinstated and re-referred to the magistrates. The cases are separated by Tax (filing code 1465; Tax Judicial Foreclosure & 1466; Tax Certificate Judicial Foreclosure) and Non-Tax (1460; Judicial Foreclosure Marsh. Of Lien, 1480; Partition, 1470; Quiet Title, misc. (i. e. 1391; Contract Other, etc.).

Magistrate's Monthly Hearing Totals Report (R3146)

Retrieves total number of hearings held during one month. The hearings are grouped by Magistrate and then broken down by what type hearing was held (i. e. Default, Pretrial, etc.).

Magistrate's Monthly Case Load Report (R3147)

Retrieves individual caseload totals for individual magistrates during a specific period. The cases are grouped by magistrate and then broken down by case type (i. e. tax judicial foreclosure, tax certificate judicial foreclosure and non-tax judicial foreclosure).

DATE: 05/12/2008 FIME: 10:58 AM

OFFICE OF THE MAGISTRATES SUPPLEMENTAL FORECLOSURE STATISTICS MONTHLY REPORT REPORTING PERIOD: APRIL 2008

PAGE: 1 CMSR415

SUPPLEMENTALS		
AUGUSTYN		400
BAKER		504
BUCHA		496
CUTHBERT		573
DYKE		208
GAUNTNER		483
GONZALEZ		558
HALL		401
HIPPLEY		294
JACKSON		461
KLEIN		552
LUCAS		208
OLSZTYN		693
WEISS		265
UNACCOUNTED	FOR	0
	TOTAL	6096
CONFIRMATIONS		
	TOTAL	713

DATE: 05/12/2008

ГІМЕ: 11:03 АМ

CUYAHOGA COUNTY COURT OF COMMON PLEAS OFFICE OF THE MAGISTRATES Full Disposition Count by Magistrate REPORTING PERIOD: FROM 04/01/2008 TO 04/30/2008

Decrees Defaults Other

Dismissals

Bankruptcy

Ref. Vacated

Grand Total

Court Trial

954 698

256

511

102

0

1567

0

PAGE: 1 CMSR413

MagID	Dispose Type	Tax Cert.	Tax Treas.	Total
КСА				
	Bank	0	0	8
	Def	0	0	44
	Dism Ref. Vacate	0	0	22
	Court Trial	0	0	0
	Other	0	0	4
MAG'S TO	TAL	0	0	<u>78</u>
GDB	Bank	0	0	11
	Def	0	0	60
	Dism	0	0	33
	Ref. Vacate	0	0	0
	Court Trial	0	0	0
	Other	0	0	6
MAG'S TO	TAL	0	U	<u>110</u>
SMB				
	Bank	0	0	6
	Def	0	0	64
	Dism Ref. Vacate	0	1 0	23
	Court Trial	0	0	0
	Other	0	1	16
MAG'S TO		0	2	109
ARC				
	Bank	0	0	11
	Def	0	0	75
	Dism	0	0	38
	Ref. Vacate	0	0	(
	Court Trial	0	0	(
MAG'S TO	Other DTAL	0 0	0 0	13 137
JTD	Bank	0	0	4
	Def	0	0	58
	Dism	0	0	31
	Ref. Vacate	0	0	(
	Court Trial	0	0	(
	Other	1	2 2	11
MAG'S TO	DTAL	1	2	<u>104</u>
TMG				
	Bank	0	0	5
	Def	0	0	36
	Dism	0	0	28
	Ref. Vacate Court Trial	0	0 0	(
	Other	0	0	9
MAG'S TO		0	0	78
TG				
10	Bank	0	0	9
	Def	0	0	60
	Dism	0	0	45
	Ref. Vacate	0	0	(
	Court Trial	0	0	(
MACIETC	Other	0	0	13
MAG'S TO	<u>JIAL</u>	0	0	<u>12</u>
SNH				
	Bank	0	0	
	Def Dism	0	0	80 6.
	1212111	0	0	0.

DATE: 05/12/2008

ГІМЕ: 11:03 AM

CUYAHOGA COUNTY COURT OF COMMON PLEAS OFFICE OF THE MAGISTRATES Full Disposition Count by Magistrate REPORTING PERIOD: FROM 04/01/2008 TO 04/30/2008

PAGE: 2 CMSR413

MagID	Dispose Type	Tax Cert.	Tax Treas.	Total
	Court Trial	0	0	
	Other	0	0	1
MAG'S 1	<u>fotal</u>	0	0	<u>17</u>
КН				
	Bank	0	0	
	Def	0	0	
	Dism	0	0	5
	Ref. Vacate	0	0	
	Court Trial	0	0	
MACIET	Other	0	0	_
MAG'S 1	IOTAL	0	0	5
JLJ				
	Bank	0	0	1
	Def	0	0	4
	Dism	0	0	3
	Ref. Vacate Court Trial	0	0	
	Other	0	0	1
MAG'S 1		0	0	10
				_
МК	Deel	0	0	
	Bank Def	0	0	
	Dism	0 0	0	6
	Ref. Vacate	0	0	4
	Court Trial	0	0	
	Other	0	0	
MAG'S 1	FOTAL	0	0	12
PL				
	Bank	0	0	
	Def	18	0	1
	Dism	15	10	2
	Ref. Vacate	0	0	
	Court Trial	0	0	
MAG'S 1	Other	5	57	6
MAGSI	IOTAL	38	67	<u>10</u>
CEO				
	Bank	0	0	1
	Def	0	0	6
	Dism Ref. Vacate	0 0	0	4
	Court Trial	0	0	
	Other	0	0	1
MAG'S 1		0	0	<u>13</u>
CIV.				
CW	Bank	0	0	
	Def	12	0	1
	Dism	16	16	3
	Ref. Vacate	0	0	
	Court Trial	0	0	
	Other	11 39	61 77	7 11
MAG'S T				

DATE: 05/12/2008 **TIME:** 11:03 AM

OFFICE OF THE MAGISTRATES MAGISTRATE'S MONTHLY REF/REIN CASES FROM 04/01/2008 TO 04/30/2008

CMSR418

MAGISTRATE		NEW REFE			REINSTA			
	Tax Treas.	Tax Cert.	Non-Tax	Total	Tax Treas.	Tax Cert.	Non-Tax	Total
AUGUSTYN/KEVIN/C	0	0	68	68	0	0	9	9
BAKER/GAIL/D	0	0	116	116	0	0	10	10
BUCHA/STEPHEN/M	0	0	68	68	0	0	9	9
CUTHBERT/AMY/R	0	0	111	111	0	0	9	9
DYKE/JOHN/T	0	2	85	87	0	0	11	11
GAUNTNER/TIMOTHY/M	0	0	92	92	0	0	7	7
GONZALEZ/TRACEY/	0	0	95	95	0	0	11	11
HALL/STEPHANIE/N	0	0	99	99	0	0	19	19
HIPPLEY/KEVIN/	0	0	88	88	0	0	0	0
JACKSON/JIM/L	0	0	112	112	0	0	16	16
KLEIN/MONICA/	0	0	111	111	0	0	7	7
LUCAS/PAUL/	17	13	0	30	0	1	0	1
OLSZTYN/CHRISTOPHER/E	0	0	110	110	0	0	23	23
WEISS/CAROL/	22	9	0	31	2	1	0	3
TOTAL	39	24	1155	1218	2	2	131	135
COMBINED TOTAL	353							

1,191

OFFICE OF THE MAGISTRATES MAG MONTHLY HEARING TOTALS Reporting Period: April 2008

Monthly Hearing Total

PAGE: 1 CMSR3146

Default Hearings Tax Hearings Pretrials	63 0
	0
	16
TOTAL:	79
BAKER	
Default Hearings	64
Tax Hearings Pretrials	05
TOTAL:	69
BUCHA	
Default Hearings	58
Tax Hearings	0
Pretrials	24
TOTAL:	82
CUTHBERT	0.1
Default Hearings Tax Hearings	81
Pretrials	10
TOTAL:	91
	91
DYKE Default Hearings	32
Tax Hearings	52
Pretrials	5
TOTAL:	37
GAUNTNER	
Default Hearings	69
Tax Hearings	(
Pretrials	9
TOTAL:	78
GONZALEZ	
Default Hearings Tax Hearings	95
Pretrials	12
TOTAL:	107
HALL	
Default Hearings	92
Tax Hearings Pretrials	(
TOTAL:	94
	92
HIPPLEY Default Hearings	89
Tax Hearings	(
Pretrials	(
TOTAL:	89
JACKSON	
Default Hearings	64
Tax Hearings	(
Pretrials	

DATE: 05/12/2008

ГІМЕ: 11:03 AM

OFFICE OF THE MAGISTRATES MAG MONTHLY HEARING TOTALS **Reporting Period:** April 2008

PAGE: 2 **CMSR3146**

KLEIN	
Default Hearings	80
Tax Hearings	0
Pretrials	15
TOTAL:	95
LUCAS	
Default Hearings	6
Tax Hearings	37
Pretrials	22
TOTAL:	65
OLSZTYN	
Default Hearings	115
Tax Hearings	0
Pretrials	17
TOTAL:	132
WEISS	
Default Hearings	11
Tax Hearings	55
Pretrials	28
TOTAL:	94

DATE: 05/12/2008

ГІМЕ: 11:03 AM

80
0
15
95
6
37
22
65
115
0
17
132
11
55
28

DATE: 05/12/2008 TIME: 11:04 AM

Office of the Magistrates Magistrate's Monthly Case Load MONTH: APRIL 2008

PAGE: 1 CMSR3147

Aagistrate Name	Non Tax Total	Tax Cert.	Tax Trea	as. Total Tax	Total Cases
AUGUSTYN	316	0	0	0	316
BAKER	567	0	0	0	567
BUCHA	391	0	0	0	391
CUTHBERT	529	0	0	0	529
DYKE	319	6	6	12	331
GAUNTNER	411	0	0	0	411
GONZALEZ	662	0	0	0	662
IALL	692	0	0	0	692
HIPPLEY	803	0	0	0	803
ACKSON	696	0	0	0	696
LEIN	717	0	0	0	717
UCAS	4	228	319	547	551
DLSZTYN	553	0	1	1	554
VEISS	6	182	283	465	471
Non T	ax Total: 6666 C	ert.Tax Total: 416	Tax Treas. Total: 609	Total Tax: 1025	Total Cases: 7691

Report CMSR1062 - Judicial Foreclosure Statistics by Judge

Report CMSR1062 provides a list of judicial foreclosure case activity for each Judge. The report identifies how many cases were pending at the beginning of the period. The new cases filed and cases that were transferred in or reactivated are added to the number pending at the beginning of the period. It then shows the type and number of terminations for the period. The total terminations are subtracted from the total pending which provides the pending at the end of the period.

DATE: 05/12/2008 ГІМЕ: 11:40 AM Foreclosure Statistics by Judge

Reporting Period: April 2008

PAGE: 1 CMSR1062

BURNSIDE, JANET R Pending at Bog of Period 252 New Cases Filed 36 Cases Transferred In / Reactivated 5 Total 293 Terminations Bankruptcy 1 Default 293 RefVacated 293 Court Trial 8 Dismiss 0 Other 22 Total 8 CALLAHAN, KENNETH R Pending at Bog of Period 304 New Cases Filed 304 Cases Transferred In / Reactivated 305 Total 305 Terminations Bankruptcy 304 Default 304 RefVacated 30 Court Trial 30 Dismiss 9 Other 30 Total 305 CORRIGAN, BRIAN J Pending at Bog of Period 224 Default 302 RefVacated 39 Court Trial 30 Dismiss 0 Other 14 Total 30 CORRIGAN, BRIAN J Pending at Bog of Period 4 New Cases Filed 39 Cases Transferred In / Reactivated 30 Total 30 Total 30 CORRIGAN, BRIAN J Pending at Bog of Period 4 New Cases Filed 10 Court Trial 30 Dismiss 30 Other 30 Total 30 CORRIGAN, PETER J Pending at Bog of Period 4 New Cases Filed 307 Cases Transferred In / Reactivated 200 Total 30 Total 30 CORRIGAN, PETER J Pending at Bog of Period 307 New Cases Filed 307 Cases Transferred In / Reactivated 307 Total 30 CORRIGAN, PETER J Pending at Bog of Period 307 New Cases Filed 307 Court Trial 30 Dismiss 307 Other 30 CORRIGAN, PETER J Pending at Bog of Period 3	Judge							
Terminations Bankruptey 8 Default 20 RefVacated 0 Court Trial 0 Dismiss 0 Other 9 5 JURNSIDE, JANET R Pending at Beg of Period 1 New Cases Filed 252 Cases Transferred In / Reactivated 5 Total 233 Terminations Bankruptey 1 Default 29 New Cases Filed 38 Cases Transferred In / Reactivated 5 Total 233 Terminations Bankruptey 1 Default 29 RefVacated 38 Cases Transferred In / Reactivated 9 Total 38 CALLAHAN, KENNETH R Pending at Beg of Period 233 New Cases Filed 233 Cases Transferred In / Reactivated 9 Total 35 CORRIGAN, BRIAN J Pending at Beg of Period 4 New Cases Filed 254 Court Trial 9 Dismiss 0 Other 9 CORRIGAN, BRIAN J Pending at Beg of Period 4 New Cases Filed 10 Court Trial 0 Dismiss 0 Other 9 Total 289 CORRIGAN, PETER J Pending at Beg of Period 4 New Cases Filed 10 Court Trial 0 Dismiss 0 Other 16 Total 9 CORRIGAN, PETER J Pending at Beg of Period 4 New Cases Filed 10 Court Trial 0 Dismiss 0 Other 16 Total 241 CORRIGAN, PETER J Pending at Beg of Period 4 New Cases Filed 10 Court Trial 0 Dismiss 0 Other 16 Total 241 CORRIGAN, PETER J Pending at Beg of Period 307 New Cases Filed 307 Court Trial								
Bankruptey Bankruptey 20 Default RefVacated Court Trial Dismiss Other 70al 20 Total Pending at End of Period 210 Total Pending at End of Period 222 RefVacated 222 RefVacated 223 RefVacated 223 RefVacated 223 RefVacated 223 RefVacated 223 RefVacated 233 RefVacated 234 RefVacated 233 RefVacated 234 RefVacated 235 RefVacated 234 RefVacated 344 RefVacated 235 RefEDLAND, CAROLYN B RefVacated 244 Re				Cases Tran		ed		
s 20 0 0 15 9 52 Total Pending at End of Period 210 JURNSIDE, JANET R Pending at Beg of Period New Cases Filed Cases Transferred In / Reactivated Total 252 New Cases Filed Cases Transferred In / Reactivated Total Pending at End of Period 233 Terminations Bankruptcy Default RefVacated Court Trial Dismiss Other 2 34 New Cases Filed Cases Transferred In / Reactivated Total Pending at End of Period 704 2 34 RefVacated Court Trial Dismiss Other Total 2 34 RefVacated Court Trial Dismiss Other 704 2 34 RefVacated Court Trial Dismiss Other 704 2 24 New Cases Filed Cases Transferred In / Reactivated 704 2 254 New Cases Filed Cases Transferred In / Reactivated 704 2 254 New Cases Filed Cases Transferred In / Reactivated 704 2 254 New Cases Filed Cases Transferred In / Reactivated 704 Total Pending at End of Period 2 0 </td <td></td> <td>Default</td> <td>RefVacated</td> <td>Court Trial</td> <td>Dismiss</td> <td>Other</td> <td>Total</td>		Default	RefVacated	Court Trial	Dismiss	Other	Total	
JURNSIDE, JANET R Pending at Beg of Period 3252 New Cases Filed 299 Cases Transferred In / Reactivated 5 Total 293 Terminations Bankruptey 1 Default 29 RefVacated 29 Court Trial 0 Dismiss 22 Other 6 Total 233 CALLAHAN, KENNETH R Pending at End of Period 304 New Cases Filed 304 Cases Transferred In / Reactivated 9 Total 351 Terminations Bankruptey 2 Default 331 RefVacated 338 Cases Transferred In / Reactivated 9 Total 14 Total 13 CORRIGAN, BRIAN J Pending at Beg of Period 254 New Cases Filed 39 Cases Transferred In / Reactivated 6 Total 299 Total 299 CORRIGAN, BRIAN J Pending at Beg of Period 254 New Cases Filed 39 Cases Transferred In / Reactivated 6 Total 299 CORRIGAN, PETER J Pending at Beg of Period 259 New Cases Filed 307 Cases Transferred In / Reactivated 15 Total 200 CORRIGAN, PETER J Pending at End of Period 307 New Cases Filed 307 Cases Transferred In / Reactivated 307 Total 30 Correl John at Beg of Period 307 New Cases Filed 307 Cases Transferred In / Reactivated 33 Total 34 DONNELLY, MICHAEL P Pending at End of Period 307 New Cases Filed 307 Cases Transferred In / Reactivated 33 Total 34							52	
Pending at Beg of Period New Cases Filed Cases Transferred In / Reactivated Total 252 Terminations Bankruptey Default RefVacated Court Trial Dismiss Other 66 2ALLAHAN, KENNETH R Pending at End of Period 233 2ALLAHAN, KENNETH R Pending at End of Period 233 2ALLAHAN, KENNETH R Pending at Beg of Period New Cases Filed Cases Transferred In / Reactivated Total 2 364 38 Cases Transferred In / Reactivated 104 13 3 Terminations Bankruptey Default RefVacated Court Trial Dismiss Other 104 2 254 New Cases Filed Cases Transferred In / Reactivated 104 13 62 2 264 39 Cases Transferred In / Reactivated 104 13 62 2 254 New Cases Filed Cases Transferred In / Reactivated 104 29 2 264 39 Cases Transferred In / Reactivated 104 13 2 264 39 Cases Transferred In / Reactivated 104 29 2 264 39 Cases Transferred In / Reactivated 104 29 2					Total Pending at En	nd of Period	210	
Terminations Bankrupty Default RefVacated Court Trial Dismiss Other Fordation Call LAHAN, KENNETH R Pending at Eng of Period New Cases Filed Cases Transferred In / Reactivated Total Pending at Beg of Period New Cases Filed Cases Transferred In / Reactivated Total Terminations Bankrupty Default RefVacated Court Trial Dismiss Other 2 36 Cases Transferred In / Reactivated Total Pending at End of Period 289 CORRIGAN, BRIAN J Pending at Beg of Period New Cases Filed Cases Transferred In / Reactivated Total 2 254 New Cases Filed Cases Transferred In / Reactivated Total 2 254 New Cases Filed Cases Transferred In / Reactivated Total 2 254 New Cases Filed Cases Transferred In / Reactivated Total 2 254 New Cases Filed Cases Transferred In / Reactivated Total 2 259 New Cases Filed Cases Transferred In / Reactivated Total 2 259 New Cases Filed Cases Transferred In / Reactivated Total 2 259 New Cases Filed Cases Transferred In / Reactivated Total	BURNSIDE, JANET R			G			T 1	
$\begin{array}{c c c c c c c c c c c c c c c c c c c $				Cases Tran		ted		
CALLAHAN, KENNETH R Pending at Beg of Period 304 Terminations Bankruptcy 2 33 CORRIGAN, BEIAN J Pending at Beg of Period 34 2 CORRIGAN, BEIAN J Pending at Beg of Period 2 34 CORRIGAN, BEIAN J Pending at Beg of Period 2 CORRIGAN, BEIAN J Pending at Beg of Period 2 CORRIGAN, PETER J Pending at Beg of Period 4 19 CORRIGAN, PETER J Pending at Beg of Period 2 CORRIGAN, PETER J Pending at Beg of Period 4 CORRIGAN, PETER J Pending at Beg of Period 2 CORRIGAN, PETER J Pending at Beg of Period 3 CORRIGAN, PETER J Pending at End of Period 3 CORRIGAN, PETER J PENDIA CORRIGAN, PETER J PENDIA CORR	Terminations							
CALLAHAN, KENNETH R Pending at Beg of Period 304 Terminations Bankruptey 2 CORRIGAN, BRIAN J Pending at Beg of Period 254 Terminations Bankruptey 4 Default Pending at Beg of Period 259 CORRIGAN, PETER J Pending at Beg of Period 259 Terminations Bankruptey 4 Default 259 Terminations Bankruptey 4 Default 259 Terminations Bankruptey 4 Default 259 Terminations Bankruptey 4 Default 259 Terminations Bankruptey 4 Default 259 Terminations Bankruptey 4 Default 259 CORRIGAN, PETER J Pending at Beg of Period 259 4 1 Court Trial 259 4 1 Cases Transferred In / Reactivated 259 4 1 Cases Transferred In / Reactivated 259 4 1 Cases Transferred In / Reactivated 259 259 260 261 261 262 263 264 265 264 265 264 265 265 265 265 265 265 265 265	Bankruptcy 1						Total 60	
Pending at Beg of Period 304 New Cases Filed 33 Cases Transferred In / Reactivated 9 Total 13 Terminations Bankruptcy 2 Default 33 RefVacated 33 Court Trial 0 Dismiss 0 Other 14 Total 13 CORRIGAN, BRIAN J Pending at Beg of Period 254 New Cases Filed 254 Cases Transferred In / Reactivated 6 Total 9 Total 9 CORRIGAN, BRIAN J Pending at Beg of Period 254 New Cases Filed 19 Cases Transferred In / Reactivated 6 Total 9 Total 4 CORRIGAN, PETER J Pending at Beg of Period 259 New Cases Filed 19 Cases Transferred In / Reactivated 259 Total Pending at End of Period 251 Total 7 CORRIGAN, PETER J Pending at Beg of Period 4 New Cases Filed 31 Cases Transferred In / Reactivated 259 Total 300 Total 300 CORRIGAN, PETER J Pending at Beg of Period 4 New Cases Filed 300 Cases Transferred In / Reactivated 300 Total 302 CONNELLY, MICHAEL P Pending at Beg of Period 307 New Cases Filed 307 Cases Transferred In / Reactivated 307 Total 34 Court Trial 300 Default 300 RefVacated 300 Court Trial 35 Dismiss 30 Other 30 Court Trial 300 Bankruptcy 303 Default 34 RefVacated 36 Cases Transferred In / Reactivat					Total Pending at E	nd of Period	233	
Terminations 304 38 9 351 Terminations Bankruptcy Default RefVacated Court Trial Dismiss Other Total 2 33 0 Our Trial Dismiss Other 13 62 Total Pending at End of Period 289 CORRIGAN, BRIAN J Pending at Beg of Period New Cases Filed Cases Transferred In / Reactivated Total 2 Default RefVacated Court Trial Dismiss Other Total 2 Default RefVacated Court Trial Dismiss Other Total 2 Default RefVacated Court Trial Dismiss Other Total 2 299 New Cases Filed Cases Transferred In / Reactivated Total 2 Terminations Bankruptcy Default RefVacated Court Trial Dismiss Other Total 2 Terminations Bankruptcy Default RefVacated Court Trial Dismiss Other Total 2 Default RefVacated Court Trial Dismiss Other Total 2 0 Our Trial Dismiss Other Total </td <td></td> <td></td> <td></td> <td></td> <td></td> <td></td> <td></td>								
Bankruptey Default RefVacated Court Trial Dismiss Other Total 2 33 0 0 14 13 62 Total Pending at End of Period 289 Pending at Beg of Period New Cases Filed Cases Transferred In / Reactivated Total 2 254 39 6 299 3 0 0 16 9 48 Total Pending at End of Period 251 CORRIGAN, PETER J Pending at Beg of Period New Cases Filed Cases Transferred In / Reactivated Total 2 259 New Cases Filed Cases Transferred In / Reactivated Total Total Pending at End of Period A Pending at Beg of Period 241 Total Pending at End of Period A Pending at Beg of Period 242 Total Pending at End of Period Total Pending at End of Period Total Pending at End of Period Total Pending at End of Period <tr< td=""><td></td><td></td><td></td><td>Cases Tran</td><td></td><td>ted</td><td>Total 351</td></tr<>				Cases Tran		ted	Total 351	
2 33 0 0 14 13 62 Total Pending at End of Period 289 CORRIGAN, BRIAN J Pending at Beg of Period 254 New Cases Filed 19 Cases Transferred In / Reactivated 0 Total Dismiss Other 9 Total 48 Terminations Bankruptcy 4 Default 19 RefVacated 19 Court Trial 0 Dismiss Other 9 Total 48 CORRIGAN, PETER J Pending at Beg of Period 259 New Cases Filed 41 Cases Transferred In / Reactivated 259 Total 200 Total Pending at End of Period 259 Total Pending at End of Period 259 Total Pending at End of Period		Default	RefVacated	Court Trial	Dismiss	Other	Total	
CORRIGAN, BRIAN J Pending at Beg of Period 254 New Cases Filed 39 Cases Transferred In / Reactivated 6 Total 299 Terminations Bankruptcy 4 Default 19 RefVacated 19 Court Trial 0 Dismiss 0 Other 9 Total 48 CORRIGAN, PETER J Pending at Beg of Period 259 New Cases Filed 259 Cases Transferred In / Reactivated 2 Total 2 Total 302 CORRIGAN, PETER J Pending at Beg of Period 259 New Cases Filed 31 Cases Transferred In / Reactivated 2 Total 302 CORRIGAN, PETER J Pending at Beg of Period 307 Default 31 RefVacated 31 Court Trial 0 Dismiss 015 Other 10 Total 302 DONNELLY, MICHAEL P Pending at Beg of Period 307 New Cases Filed 307 Cases Transferred In / Reactivated 30 Total 34 Total 34 DONNELLY, MICHAEL P Pending at End of Period 307 Default 32 RefVacated 0 Court Trial 0 Dismiss 0 Other 313 Terminations Bankruptcy 3 Default 2 RefVacated 36 Court Trial 6 Dismiss 6 Other 313 FRIEDLAND, CAROLYN B Pending at Beg of Period 241 New Cases Filed 3 Cases Transferred In / Reactivated 6 Total 2 Total 3 FRIEDLAND, CAROLYN B Pending at Beg of Period 3 New Cases Filed 3						13	62	
Pending at Beg of Period New Cases Filed Cases Transferred In / Reactivated Total 254 39 6 299 Terminations Bankruptcy Default RefVacated Court Trial Dismiss Other Total 264 19 0 0 16 9 48 Total Pending at End of Period 251 CORRIGAN, PETER J Pending at Beg of Period New Cases Filed Cases Transferred In / Reactivated Total 259 41 2 302 Terminations Bankruptcy Default RefVacated Court Trial Dismiss Other Total 20 0 15 10 66 242 DONNELLY, MICHAEL P Pending at Beg of Period New Cases Filed Cases Transferred In / Reactivated Total 307 34 2 0 16 10 313 Terminations Bankruptcy Default RefVacated Court Trial Dismiss Other Total 307 2 0 16 10 313 <td></td> <td></td> <td></td> <td></td> <td>Total Pending at E</td> <td>nd of Period</td> <td>289</td>					Total Pending at E	nd of Period	289	
Terminations 254 39 6 299 TerminationsBankruptcy 4Default 19RefVacated 0Court Trial 0Dismiss 0Other 16Total 9Total Pending at End of Period 259CORRIGAN, PETER J Pending at Beg of Period 259New Cases Filed 41Cases Transferred In / Reactivated 0Total 2Court Trial 2Default 302RefVacated 41Court Trial 0Dismiss 0Other 0Total 302Total Pending at End of Period 244Default 307RefVacated 34Court Trial 3Dismiss 0Other 0Total 334Total Pending at End of Period 307New Cases Filed 34Cases Transferred In / Reactivated 307Total 344Total Pending at End of Period 307New Cases Filed 34Cases Transferred In / Reactivated 307Total 34Total Pending at End of Period 313Total Pending at End of Period 33344Total Pending at End of Period 33Total Pending at End of Period 33344Total Pending at End of Period 33343Total Pending at End of Period 33344Total Pending at End of Period 33343Total Pending at End of Period 33343Total Pending at End of Period 33343See Filed 33Cases Filed 34Cases Transf			New Cases Filed	Cases Trar	eferred In / Reactive	ted	Total	
Bankruptey 4Default 19RefVacated 0Court Trial 0Dismiss 0Other 16Total 48Total Pending at End of Period251CORRIGAN, PETER J Pending at Beg of Period 259New Cases Filed 41Cases Transferred In / Reactivated 0Total 2Court Trial 2Dismiss 2Other 302TerminationsBankruptey 4Default 31RefVacated 0Court Trial 0Dismiss 0Other 15Total 302Total Pending at End of Period 4242Total Pending at Beg of Period 307New Cases Filed 34Cases Transferred In / Reactivated 3Total 33Total Pending at Beg of Period 307New Cases Filed 34Cases Transferred In / Reactivated 33Total 34Total Pending at Beg of Period 313Total Pending at Beg of Period 33New Cases Filed 36Court Trial 6Dismiss 33Other 313Total Pending at End of Period313Total Pending at End of Period313Total Pending at Beg of Period 313New Cases Filed 36Cases Transferred In / Reactivated 6Total 283Total Pending at Beg of Period 241New Cases Filed 36Cases Transferred In / Reactivated 6Total 283Total Pending at Beg of Period 241New Cases Filed 36Cases Transferred In / Reactivated 6Total <b< td=""><td>254</td><td></td><td></td><td>Cuses IIu</td><td></td><td></td><td>299</td></b<>	254			Cuses IIu			299	
Total Pending at End of Period 251 CORRIGAN, PETER J Pending at Beg of Period 259 New Cases Filed 41 Cases Transferred In / Reactivated 2 Total 302 Terminations Bankruptey 4 Default 31 RefVacated 31 Court Trial 0 Dismiss 0 Other 0 Total 2 DONNELLY, MICHAEL P Pending at Beg of Period 307 New Cases Filed 307 Cases Transferred In / Reactivated 3 Total 3 Total 3 DONNELLY, MICHAEL P Pending at Beg of Period 307 New Cases Filed 307 Cases Transferred In / Reactivated 3 Total 3 Total 3 DONNELLY, MICHAEL P Pending at Beg of Period 307 Default 2 RefVacated 3 Court Trial 0 Dismiss 0 Other 3 Total 3 FRIEDLAND, CAROLYN B Pending at Beg of Period 241 New Cases Filed 3 Cases Transferred In / Reactivated 6 Total 3 Total 3 FRIEDLAND, CAROLYN B Pending at Beg of Period 241 New Cases Filed 3 Cases Transferred In / Reactivated 6 Total 3 2 FriedDLAND, CAROLYN B Pending at Beg of Period 3 New Cases Filed 3 Court Trial 6 Dismiss 0 Other 6 Total 283 FriedDLAND, CAROLYN B Pending at Beg of Period 3 Default 3 RefVacated 3 Court Trial 6 Dismiss 0 Other 7 Total	Bankruptcy						Total	
CORRIGAN, PETER J Pending at Beg of Period 259 Terminations Bankruptcy 4 259 Terminations Bankruptcy 4 259 Terminations Bankruptcy 4 259 26 26 27 27 20 27 20 20 20 20 20 20 20 20 20 20	4	19	0	0				
Pending at Beg of Period 259New Cases Filed 41Cases Transferred In / Reactivated 2Total 302TerminationsBankruptcy 4Default 31RefVacated 31Court Trial 0Dismiss 0Other 15Total 60DONNELLY, MICHAEL P Pending at Beg of Period 307New Cases Filed 307Cases Transferred In / Reactivated 3Total 60DONNELLY, MICHAEL P Pending at Beg of Period 307New Cases Filed 34Cases Transferred In / Reactivated 3Total 3DONNELLY, MICHAEL P Pending at Beg of Period 307New Cases Filed 3Cases Transferred In / Reactivated 3Total 3Ferminations Pending at Beg of Period 3Default 241RefVacated 36Court Trial 6Dismiss 6Other 313FRIEDLAND, CAROLYN B Pending at End of Period 241New Cases Filed 36Cases Transferred In / Reactivated 6Total 283FRIEDLAND, CAROLYN B Pending at End of Period 241New Cases Filed 36Cases Transferred In / Reactivated 6Total 283FRIEDLAND, CAROLYN B Pending at End of Period 31New Cases Filed 36Cases Transferred In / Reactivated 6Total 283FRIEDLAND, CAROLYN B Pending at End of Period 31New Cases Filed 36Court Trial 6Dismiss 6Total 283FRIEDLAND, CAROLYN B Pending at Bend of Period 3New Cases Filed 36Court Trial 6Dismiss 6Total 283FRIEDLAND 3Default 3RefVacated 36Court Trial 6 <t< td=""><td></td><td></td><td></td><td></td><td>Total Fending at E</td><td>nu or renou</td><td>231</td></t<>					Total Fending at E	nu or renou	231	
259 41 2 302 Terminations Bankruptcy Default RefVacated Court Trial Dismiss Other Total 4 31 0 0 15 10 60 Total Pending at End of Period 242 DONNELLY, MICHAEL P Pending at Beg of Period New Cases Filed Cases Transferred In / Reactivated Total 307 34 3 344 Total Pending at End of Period 307 34 3 344 Total Pending at End of Period 307 34 3 344 Total Pending at End of Period 307 2 0 0 16 10 Total Pending at End of Period 307 2 0 0 16 10 Total Pending at End of Period Total Pending at End of Period Total Pending at End of Period Pending at Beg of Period New Cases Filed Cases Transferred In / Reactivated Total Pending at End of Period 313 Total Pending at End of Period 241 36 <td colsp<="" td=""><td></td><td></td><td>New Cases Filed</td><td>Cases Trar</td><td>nsferred In / Reactiva</td><td>ted</td><td>Total</td></td>	<td></td> <td></td> <td>New Cases Filed</td> <td>Cases Trar</td> <td>nsferred In / Reactiva</td> <td>ted</td> <td>Total</td>			New Cases Filed	Cases Trar	nsferred In / Reactiva	ted	Total
Bankruptcy 4Default 31RefVacated 31Court Trial 0Dismiss 0Other 15Total 60Total Pending at End of PeriodAdvacated 31Ournet Trial Pending at Beg of Period 307New Cases Filed 34Cases Transferred In / Reactivated 34Total 344Total Pending at End of Period 307New Cases Filed 34Cases Transferred In / Reactivated 34Total 344Total 307TerminationsBankruptcy 3Default 2RefVacated 0Court Trial 0Dismiss 16Other 313Total Pending at End of Period 313FRIEDLAND, CAROLYN B Pending at Beg of Period 241New Cases Filed 36Cases Transferred In / Reactivated 6Total 283Total 33Bankruptcy 33Default 34RefVacated 0Court Trial 0Dismiss 25Other 75	259		41		2		302	
Total Pending at End of Period 242 DONNELLY, MICHAEL P Pending at Beg of Period 307 New Cases Filed 307 Cases Transferred In / Reactivated 3 Total 3 Terminations Bankruptcy Default 2 RefVacated 2 Court Trial Dismiss Other Total 3 FRIEDLAND, CAROLYN B Pending at Beg of Period 241 New Cases Filed 36 Cases Transferred In / Reactivated 6 Total 283 FRIEDLAND, CAROLYN B Pending at Beg of Period 241 New Cases Filed 36 Cases Transferred In / Reactivated 6 Total 283 FRIEDLAND, CAROLYN B Pending at Beg of Period 3 New Cases Filed 36 Cases Transferred In / Reactivated 6 Total 283 FRIEDLAND, CAROLYN B Pending at Beg of Period 3 New Cases Filed 36 Cases Transferred In / Reactivated 6 Total 283 FRIEDLAND, CAROLYN B Pending at Beg of Period 3 New Cases Filed 36 Cases Transferred In / Reactivated 6 Total 283	Bankruptcy						Total	
DONNELLY, MICHAEL P Pending at Beg of Period 307 Terminations Bankruptcy Default RefVacated 2 0 Court Trial Cases Transferred In / Reactivated Court Trial Dismiss Other Total Dismiss Other Total Dismiss Other Total Total Pending at End of Period 241 Terminations Bankruptcy Default RefVacated Court Trial Cases Transferred In / Reactivated Cases Transferred In / Cases Transferred	4	31	0	0	15	10	60	
Pending at Beg of Period 307New Cases Filed 34Cases Transferred In / Reactivated 3Total 344Bankruptcy 3Default 2RefVacated 0Court Trial 0Dismiss 16Other 10Total 313FRIEDLAND, CAROLYN B Pending at Beg of Period 241New Cases Filed 36Cases Transferred In / Reactivated 0Total 313FRIEDLAND, CAROLYN B Pending at Beg of Period 344New Cases Filed 36Cases Transferred In / Reactivated 6Total 313FRIEDLAND, CAROLYN B Pending at Beg of Period 344New Cases Filed 36Cases Transferred In / Reactivated 6Total 36Terminations3400251375					Total Pending at E	nd of Period	242	
307343344TerminationsBankruptcy 3Default 2RefVacated 0Court Trial 0Dismiss 16Other 10Total 31Total Pending at End of PeriodTotal Pending at End of PeriodSease Filed 241Cases Transferred In / Reactivated 6Total 241TerminationsBankruptcy 3Default 34RefVacated 0Court Trial 0Dismiss 25Other 13Total 283Total 283								
TerminationsBankruptcy 3Default 2RefVacated 0Court Trial 0Dismiss 0Other 10Total 31Total Pending at End of Period313FRIEDLAND, CAROLYN B Pending at Beg of Period 241New Cases Filed 36Cases Transferred In / Reactivated 6Total 283TerminationsBankruptcy 3Default 34RefVacated 0Court Trial 0Dismiss 25Other 13				Cases Trar		ted	Total 344	
3 2 0 0 16 10 31 Total Pending at End of Period 313 Total Pending at End of Period 313 FRIEDLAND, CAROLYN B Pending at Beg of Period New Cases Filed Cases Transferred In / Reactivated Total 241 36 6 283 Terminations Bankruptcy Default RefVacated Court Trial Dismiss Other Total 3 34 0 0 25 13 75	Terminations				5		74	
FRIEDLAND, CAROLYN B Pending at Beg of Period New Cases Filed Cases Transferred In / Reactivated Total 241 36 6 283 Terminations Bankruptcy Default RefVacated Court Trial Dismiss Other Total 3 34 0 0 25 13 75							Total 31	
Pending at Beg of Period 241New Cases Filed 36Cases Transferred In / Reactivated 6Total 283TerminationsBankruptcy 3Default 34RefVacated 0Court Trial 0Dismiss 25Other 13Total 75					Total Pending at E	nd of Period	313	
Pending at Beg of Period 241New Cases Filed 36Cases Transferred In / ReactivatedTotal 283TerminationsBankruptcy 3Default 34RefVacated 0Court Trial 0Dismiss 25Other 13Total 75								
TerminationsBankruptcyDefaultRefVacatedCourt TrialDismissOtherTotal33400251375	Pending at Beg of Period			Cases Tran		ted	Total 283	
3 34 0 0 25 13 75	Terminations			0		C 1		
							Total 75	
Total Pending at End of Period 208					Total Pending at F	nd of Period	208	

DATE: 05/12/2008 TIME: 11:40 AM Foreclosure Statistics by Judge

Reporting Period: April 2008

PAGE: 2 CMSR1062

				the second s		
Judge						
Pending at Beg of Period 298		New Cases Filed 34	Cases Tran	sferred In / Reactive 2	ated	Total 334
Terminations Bankruptcy 1	Default 1	RefVacated 0	Court Trial	Dismiss 22	Other 4	Total 28
				Total Pending at E	End of Period	306
FUERST, NANCY A Pending at Beg of Period 251		New Cases Filed 27	Cases Tran	sferred In / Reactiva 5	ated	Total 283
Terminations Bankruptcy 2	Default 16	RefVacated 0	Court Trial 0	Dismiss 17	Other 11	Total 46
				Total Pending at E	End of Period	237
GALLAGHER, EILEEN A Pending at Beg of Period 155 Terminations		New Cases Filed 38	Cases Tran	nsferred In / Reactive 9	ated	Total 202
Bankruptcy 5	Default 17	RefVacated 0	Court Trial 0	Dismiss 8	Other 4	Total 34
				Total Pending at H	End of Period	168
GALLAGHER, EILEEN T Pending at Beg of Period 261		New Cases Filed 33	Cases Trar	nsferred In / Reactive 17	ated	Total 311
Terminations Bankruptcy 4	Default 33	RefVacated 0	Court Trial 0	Dismiss 19	Other 28	Total 84
				Total Pending at I	End of Period	227
GALLAGHER, HOLLIE L Pending at Beg of Period 205 Terminations		New Cases Filed 37	Cases Trar	nsferred In / Reactiv 13	ated	Total 255
Bankruptcy 4	Default 12	RefVacated 0	Court Trial 0	Dismiss 16	Other 13	Total 45
				Total Pending at I	End of Period	210
GAUL, DANIEL Pending at Beg of Period 328 Terminations		New Cases Filed 34	Cases Trar	nsferred In / Reactiv 6	ated	Total 368
Bankruptcy 6	Default 43	RefVacated 0	Court Trial 0	Dismiss 23	Other 4	Total 76
				Total Pending at l	End of Period	292
GREENE, LILLIAN J Pending at Beg of Period 280		New Cases Filed 39	Cases Tran	nsferred In / Reactiv 5	ated	Total 324
Terminations Bankruptcy 7	Default 17	RefVacated 0	Court Trial 0	Dismiss 19	Other 11	Total 54
				Total Pending at 1	End of Period	270

KILBANE-KOCH, JUDITH

DATE: 05/12/2008 ГІМЕ: 11:40 AM Foreclosure Statistics by Judge

Reporting Period: April 2008

PAGE: 3 CMSR1062

Judge						
Pending at Beg of Period 269		New Cases Filed 30	Cases Tran	sferred In / Reactiva 2	ted	Total 301
Terminations Bankruptcy 3	Default 20	RefVacated 0	Court Trial	Dismiss 18	Other 5	Total 46
				Total Pending at E	nd of Period	255
MATIA, DAVID T Pending at Beg of Period 244 Terminations		New Cases Filed 44	Cases Tran	sferred In / Reactiva 3	ated	Total 291
Bankruptcy 5	Default 26	RefVacated 0	Court Trial 0	Dismiss 20	Other 8	Total 59
				Total Pending at E	End of Period	232
MCCAFFERTY, BRIDGET M Pending at Beg of Period 152 Terminations		New Cases Filed 40	Cases Tran	nsferred In / Reactive 5	ated	Total 197
Bankruptcy 4	Default 16	RefVacated 0	Court Trial 0	Dismiss 7	Other 5	Total 32
				Total Pending at F	End of Period	165
MCCORMICK, TIMOTHY Pending at Beg of Period 200		New Cases Filed 31	Cases Trar	nsferred In / Reactive 5	ated	Total 236
Terminations Bankruptcy 2	Default 28	RefVacated 0	Court Trial 0	Dismiss 17	Other 9	Total 56
				Total Pending at H	End of Period	180
MCDONNELL, NANCY R Pending at Beg of Period 63		New Cases Filed 12	Cases Trar	nsferred In / Reactive 0	ated	Total 75
Terminations Bankruptcy 1	Default 5	RefVacated 0	Court Trial 0	Dismiss 2	Other 5	Total 13
				Total Pending at I	End of Period	62
MCGINTY, TIMOTHY J Pending at Beg of Period 248		New Cases Filed 33	Cases Trar	nsferred In / Reactiv 17	ated	Total 298
Terminations Bankruptcy 3	Default 34	RefVacated 0	Court Trial 0	Dismiss 7	Other 27	Total 71
				Total Pending at I	End of Period	227
MCMONAGLE, RICHARD J Pending at Beg of Period 272		New Cases Filed 42	Cases Tran	nsferred In / Reactiv 2	ated	Total 316
Terminations Bankruptcy 1	Default 20	RefVacated 0	Court Trial 0	Dismiss 16	Other 3	Total 40
				Total Pending at I	End of Period	276

MCMONAGLE, TIMOTHY E

DATE: 05/12/2008 FIME: 11:40 AM Foreclosure Statistics by Judge

Reporting Period: April 2008

PAGE: 4 CMSR1062

Judge						
Pending at Beg of Period 294		New Cases Filed 34	Cases Tran	sferred In / Reactiva 5	ited	Total 333
Terminations Bankruptcy 2	Default 19	RefVacated 0	Court Trial	Dismiss 17	Other 10	Total 48
				Total Pending at E	and of Period	285
D'DONNELL, JOHN P Pending at Beg of Period 277		New Cases Filed 32	Cases Tran	nsferred In / Reactiva 8	ated	Total 317
Terminations Bankruptcy 4	Default 22	RefVacated 0	Court Trial 0	Dismiss 26	Other 12	Total 64
				Total Pending at E	End of Period	253
RUSSO, JOHN J Pending at Beg of Period 201 Terminations		New Cases Filed 37	Cases Tran	nsferred In / Reactive 5	ated	Total 243
Bankruptcy 3	Default 20	RefVacated 0	Court Trial 0	Dismiss 16	Other 10	Total 49
				Total Pending at I	End of Period	194
RUSSO, JOSEPH D Pending at Beg of Period 200		New Cases Filed 38	Cases Trar	nsferred In / Reactive 4	ated	Total 242
Terminations Bankruptcy 2	Default 24	RefVacated 0	Court Trial 0	Dismiss 5	Other 12	Total 43
				Total Pending at I	End of Period	199
RUSSO, MICHAEL J Pending at Beg of Period 229 Terminations		New Cases Filed 41	Cases Trar	nsferred In / Reactiv 4	ated	Total 274
Bankruptcy 7	Default 27	RefVacated 0	Court Trial 0	Dismiss 13	Other 7	Total 54
				Total Pending at I	End of Period	220
RUSSO, NANCY MARGARET Pending at Beg of Period 157		New Cases Filed 37	Cases Tran	nsferred In / Reactiv 4	ated	Total 198
Terminations Bankruptcy 2	Default 27	RefVacated 0	Court Trial 0	Dismiss 12	Other 8	Total 49
				Total Pending at I	End of Period	149
SAFFOLD, SHIRLEY STRICKL Pending at Beg of Period 265		New Cases Filed 35	Cases Tra	nsferred In / Reactiv 4	ated	Total 304
Terminations Bankruptcy 3	Default 23	RefVacated 0	Court Trial 0	Dismiss 12	Other 4	Total 42
				Total Pending at I	End of Period	262

SUSTER, RONALD

DATE: 05/12/2008 ГІМЕ: 11:40 AM Foreclosure Statistics by Judge

Reporting Period: April 2008

PAGE: 5 CMSR1062

ludge	L					
Pending at Beg of Period 274		New Cases Filed 37	Cases Tran	sferred In / Reactiva 3	ted	Total 314
Terminations Bankruptcy 3	Default 24	RefVacated 0	Court Trial 0	Dismiss 14	Other 7	Total 48
				Total Pending at E	nd of Period	266
SUTULA, JOHN D						
Pending at Beg of Period 309		New Cases Filed 27	Cases Tran	sferred In / Reactiva 7	ted	Total 343
Terminations Bankruptcy 0	Default 3	RefVacated 0	Court Trial	Dismiss 17	Other 4	Total 24
				Total Pending at E	nd of Period	319
SUTULA, KATHLEEN ANN Pending at Beg of Period 186		New Cases Filed 35	Cases Tran	nsferred In / Reactiva 5	ited	Total 226
Terminations Bankruptcy 6	Default 27	RefVacated 0	Court Trial 0	Dismiss 8	Other 1	Total 42
				Total Pending at E	nd of Period	184
SYNENBERG, JOAN Pending at Beg of Period 277		New Cases Filed 40	Cases Trar	nsferred In / Reactiva 6	ated	Total 323
Terminations Bankruptcy 1	Default 19	RefVacated 0	Court Trial 0	Dismiss 19	Other 8	Total 47
				Total Pending at E	and of Period	276
TERRY, STEVEN J Pending at Beg of Period 223 Terminations		New Cases Filed 45	Cases Trar	nsferred In / Reactiva 4	ated	Total 272
Bankruptcy 1	Default 17	RefVacated 0	Court Trial 0	Dismiss 14	Other 9	Total 41
				Total Pending at E	End of Period	231
VILLANUEVA, JOSE` A Pending at Beg of Period 271 Terminations		New Cases Filed 38	Cases Trar	nsferred In / Reactiva 6	ated	Total 315
Bankruptcy 2	Default 16	RefVacated 0	Court Trial 0	Dismiss 8	Other 18	Total 44
				Total Pending at E	End of Period	271

Monthly Summary

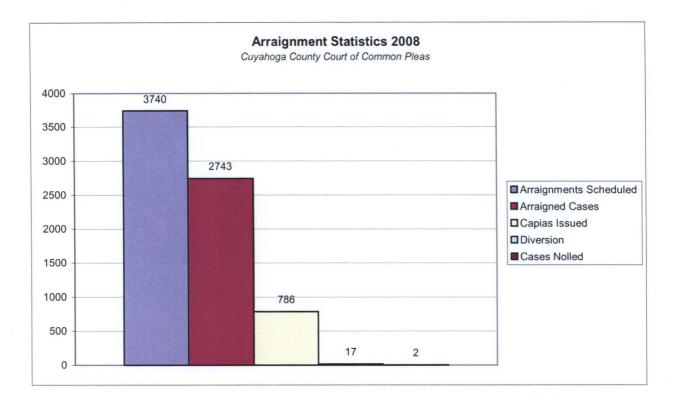
MONTHLY SUMMARY April 2008

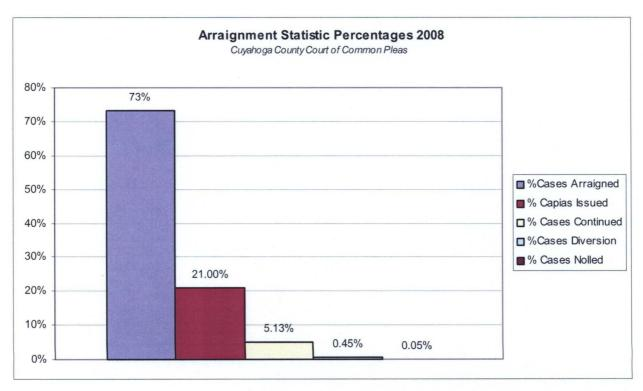
		AS	SIGN	ED	JUR	Y TRI	ALS			PEN	DING		+
NAME	PEND	CV	CR	TOTAL	CV	CR	TOTAL	DISP	CV	FR	CR	TOTAL	-
Dick Ambrose	745	100	59	159	1	2	3	152	319	210	223	752	- 7
Janet R. Burnside	703	89	51	140	0	. 1	1	153	299	236	155	690	+ 13
Kenneth R. Callahan	890	97	48	145	0	0	0	160	397	320	158	875	+ 15
Brian J. Corrigan	858	89	51	140	0	0	0	150	403	251	194	848	+ 10
Peter J. Corrigan	734	84	55	139	0	2	2	160	307	264	142	713	+ 21
Michael P. Donnelly	835	92	83	175	0	1	1	137	383	322	168	873	- 38
Carolyn B. Friedland	802	98	51	149	1	0	1	201	356	220	174	750	+ 52
Stuart A. Friedman	866	90	76	166	0	0	0	143	330	317	242	889	- 23
Nancy A. Fuerst	688	92	57	149	0	2	2	162	302	234	139	675	+ 13
Eileen A. Gallagher	794	95	49	144	1	1	2	151	416	205	166	787	+ 7
Eileen T. Gallagher	749	100	48	148	0.	5	5	210	318	225	144	687	+ 62
Hollie L. Gallagher	676	97	60	157	0	1	1	145	314	210	164	688	- 12
Daniel Gaul	946	91	57	148	1	0	1	188	385	313	208	906	+ 40
Lillian J. Greene	871	95	48	143	1	0	1	151	405	272	186	863	+ 8
Judith Kilbane Koch	926	84	41	125	0	1	1	189	437	255	170	862	+ 64
David T. Matia	707	97	40	137	0	0	0	181	303	231	129	663	+ 44
Bridget M. McCafferty	407	92	46	138	0	1	1	158	167	141	79	387	+ 20
Timothy McCormick	670	90	50	140	0	1	1	146	358	180	126	664	+ 6
Nancy R. McDonnell	181	21	13	34	0	0	0	38	78	69	30	177	+ 4
Timothy J. McGinty	664	101	62	163	0	2	2	148	286	269	124	679	- 15
Richard J. McMonagle	767	87	45	132	0	0	0	116	359	277	147	783	- 16
Timothy E. McMonagle	779	97	50	147	0	0	0	161	345	284	136	765	+ 14
John P. O'Donnell	713	93	40	133	. 0	1	1	133	319	289	105	713	0
John J. Russo	614	95	50	145	1	2	3	139	303	203	114	620	- 6
Joseph D. Russo	942	89	60	149	0	0	0	137	426	240	288	954	- 12
Michael J. Russo	738	96	57	153	0	2	2	159	317	218	197	732	+ 6
Nancy Margaret Russo	495	92	55	147	0	0	0	169	214	168	91	473	+ 22
Shirley Strickland Saffold	735	89	56	145	1	1	2	130	287	262	201	750	- 15
Ronald Suster	735	88	58	146	2	1	3	155	279	268	179	726	+ 9
John D. Sutula	826	91	50	141	0	1	1	132	293	317	225	835	- 9
Kathleen Ann Sutula	591	99	47	146	1	2	3	159	283	184	111	578	+ 13
Joan Synenberg	914	90	71	161	1	0	1	147	424	303	201	928	- 14
Steven J. Terry	820	93	54	147	0	1	1	155	343	233	236	812	+ 8
José A. Villanueva	936	88	58	146	0	2	2	145	442	295	200	937	- 1
TOTALS	25317	3081	1796	4877	11	33	44	5160	11197	8285	5552	25034	+ 283

Corrections/Adjustments

Corrections / Adjustments

There was an error in the Arraignment Statistics reported February 2008. Month to date figures were entered instead of year to date figures. The corrected charts below reflect year to date figures for February 2008.





- 44 -

There was an error in the data reported on page 20 of the Statistics Report for December 2007. The error existed in the Total field of the chart for New Tax Judicial Foreclosure Filings by Month for Year 2007.

The chart on the left reflects the error. The chart on the right reflects the correction.

Month	# Filings	Month	# Filings
Jan-07	213	Jan-07	213
Feb-07	113	Feb-07	113
Mar-07	169	Mar-07	169
Apr-07	137	Apr-07	137
May-07	90	May-07	90
Jun-07	89	Jun-07	89
Jul-07	99	Jul-07	99
Aug-07	225	Aug-07	225
Sep-07	138	Sep-07	138
Oct-07	79	Oct-07	79
Nov-07	107	Nov-07	107
Dec-07	57	Dec-07	57
Avg	126	Avg	126
Total	1459	Total	1516

The graph is correct. It does not show yearly total so it was not impacted by the error.

