

# **Statistics Report December 2007**

Nancy R. McDonnell Administrative and Presiding Judge

## Table of Contents

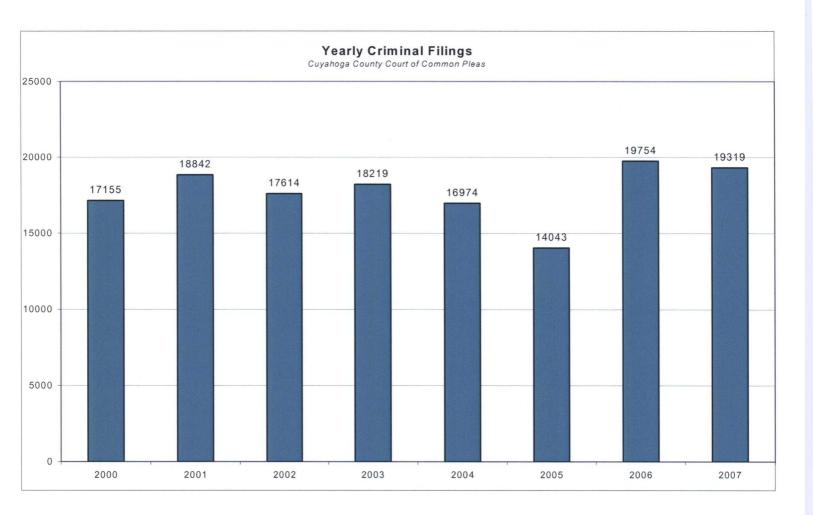
## **Criminal Statistics**

	Newly Filed, Re-Activated and Transferred In Cases	1
	Yearly Criminal Terminations	2
	Pending Criminal Cases End of Period	
	Clearance Rate	4
	Arrest to Disposition Timeline	5
	Average Arrest to Disposition Timeline (Jail Cases)	6
	Average Arrest to Disposition Timeline (Non-Jail Cases)	_7
	Average Arrest to Disposition Timeline (Combined)	8
	Arraignment Activity	9
Forec	closure Statistics	
	Pending Foreclosure Cases Referred to Magistrates	10
	Pending Tax Foreclosure Cases Referred to Magistrates	
		12
	Pending Tax Foreclosure Cases Referred to Magistrates	12 13
	Pending Tax Foreclosure Cases Referred to Magistrates  Percentage of Pending Foreclosure Cases by Filing Year	12 13 14 -
	Pending Tax Foreclosure Cases Referred to Magistrates  Percentage of Pending Foreclosure Cases by Filing Year  Clearance Rate	12 13 14- 16
	Pending Tax Foreclosure Cases Referred to Magistrates  Percentage of Pending Foreclosure Cases by Filing Year  Clearance Rate  Average Days to Disposition (Excluding Stays & Tax Cases)	12 13 14- 16 17
	Pending Tax Foreclosure Cases Referred to Magistrates  Percentage of Pending Foreclosure Cases by Filing Year  Clearance Rate  Average Days to Disposition (Excluding Stays & Tax Cases)  Average Days to Disposition (Excluding Stays, Including Tax)	12 13 14 16 17 18
	Pending Tax Foreclosure Cases Referred to Magistrates  Percentage of Pending Foreclosure Cases by Filing Year  Clearance Rate  Average Days to Disposition (Excluding Stays & Tax Cases)  Average Days to Disposition (Excluding Stays, Including Tax)  Total New Foreclosure Filings 1995 – 2006 by Year	12 13 14 16 17 18 19
	Pending Tax Foreclosure Cases Referred to Magistrates  Percentage of Pending Foreclosure Cases by Filing Year  Clearance Rate  Average Days to Disposition (Excluding Stays & Tax Cases)  Average Days to Disposition (Excluding Stays, Including Tax)  Total New Foreclosure Filings 1995 – 2006 by Year  Total New Non-Tax Foreclosure Filings 2005 – 2007 by Month	12 13 14 16 17 18 19 20
	Pending Tax Foreclosure Cases Referred to Magistrates  Percentage of Pending Foreclosure Cases by Filing Year  Clearance Rate  Average Days to Disposition (Excluding Stays & Tax Cases)  Average Days to Disposition (Excluding Stays, Including Tax)  Total New Foreclosure Filings 1995 – 2006 by Year  Total New Non-Tax Foreclosure Filings 2005 – 2007 by Month  Total New Tax Foreclosure Filings 2005 – 2007 by Month	12 13 14- 16 17 18 19 20 21

Criminal Case Statis	stics

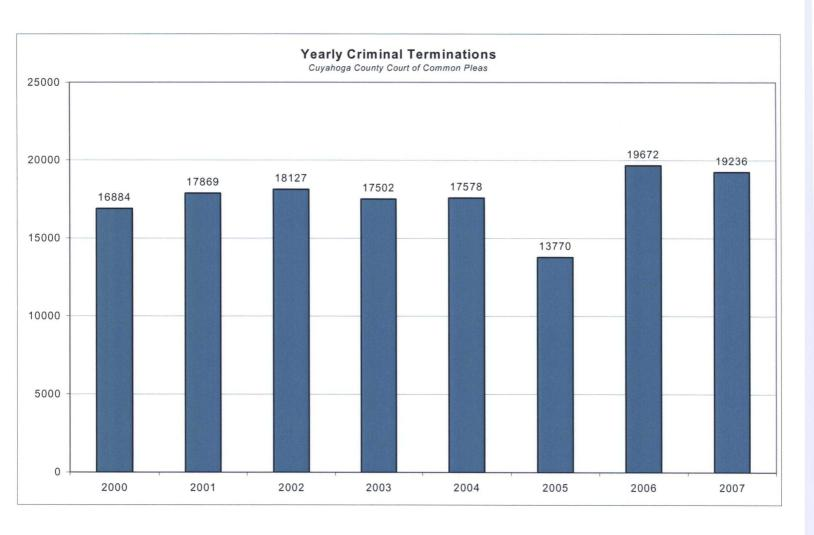
#### Newly Filed, Re-Activated And Transferred In Cases

The following chart is a representation of all newly filed cases in Cuyahoga County Court of Common Pleas from 2000 – 2007 (Jan - Dec). Newly filed cases are defined as having been arraigned and assigned to a Judge. Cases that are re-activated are cases where a defendant was unavailable for trial but has now become ready to proceed. Transferred cases are moved from one Judge's docket to another. This could be due to re-assignment to a mental health Judge or after additional information indicates that by Court rule, the case should have been assigned to another Judge.



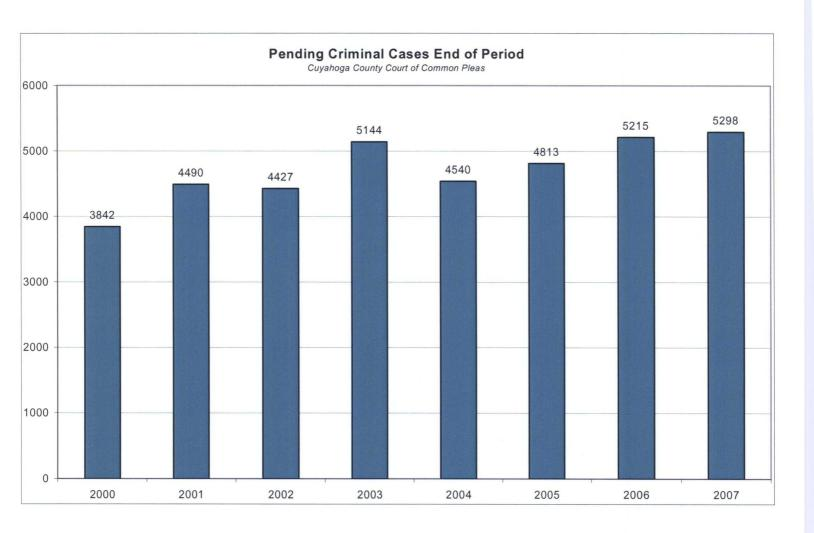
#### **Yearly Criminal Terminations**

The following chart represents the cases that have been terminated by the Court from 2000 - 2007 (Jan – Dec). These are all cases that have been terminated by trial, plea or dismissal. Also cases where a defendant has become unavailable for trial or sentencing are reported as terminated.



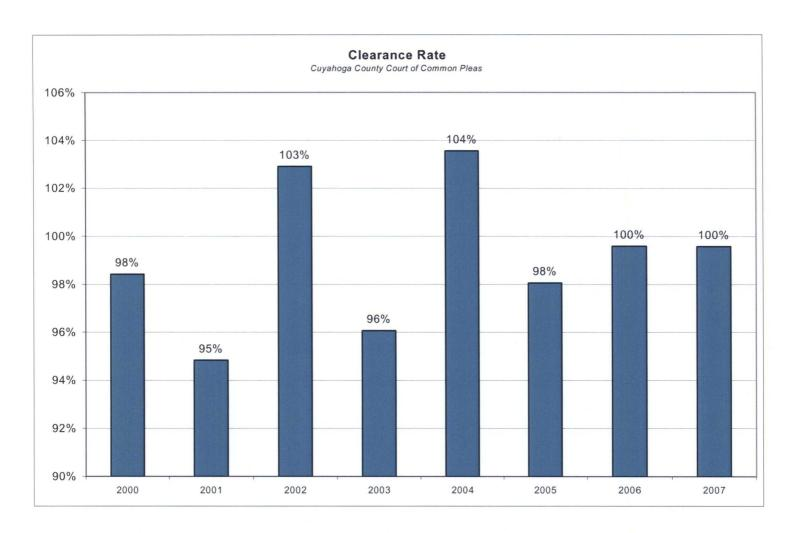
#### **Pending Criminal Cases End of Period**

The following chart represents the total number of cases pending at the end of the reporting period from 2000 - 2007 (Jan – Dec). Taking the total number of cases pending at the beginning of the period, adding all newly filed, re-activated and transferred in cases arrives at the total pending value. The total number of cases that have been terminated in the period are then subtracted from the total pending to give the value pending at the end of the period.



#### **Clearance Rate**

The Clearance Rate is the number of outgoing cases as a percentage of the number of incoming cases. Clearance rate measures whether the court is keeping up with its incoming caseload. If cases are not disposed in a timely manner, a backlog of cases awaiting disposition will grow. A Clearance Rate of 100% indicates that at least as many cases as have been filed, reopened, or reactivated in a period have been disposed.



#### **Arrest to Disposition Timeline**

Arrest to disposition timeline is a method to measure how felony cases flow through the Cuyahoga County Criminal Justice System. By capturing how long a case takes to move from stage to stage, we can examine where problems may exist and where potential improvements in case processing can be made.

The source data was extracted from the Cuyahoga County Court of Common Pleas Case Management System. The overall population of sample data was based on cases terminated in a given month excluding cases that have gone through diversion programs. A case is defined as a defendant and all charges involved in a single incident. The time period for the extracted data was January 2007 through December 2007.

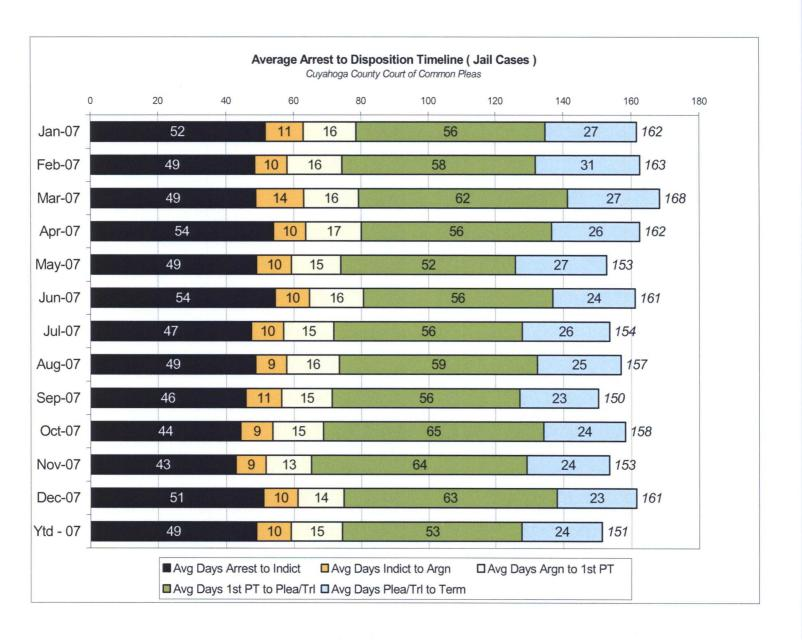
#### The stages examined were:

- 1. Arrest to Indictment
- 2. Indictment to Arraignment
- 3. Arraignment to 1<sup>st</sup> Pre-Trial
- 4. 1<sup>st</sup> Pre-Trial to Plea/Trial
- 5. Plea/Trial to Termination

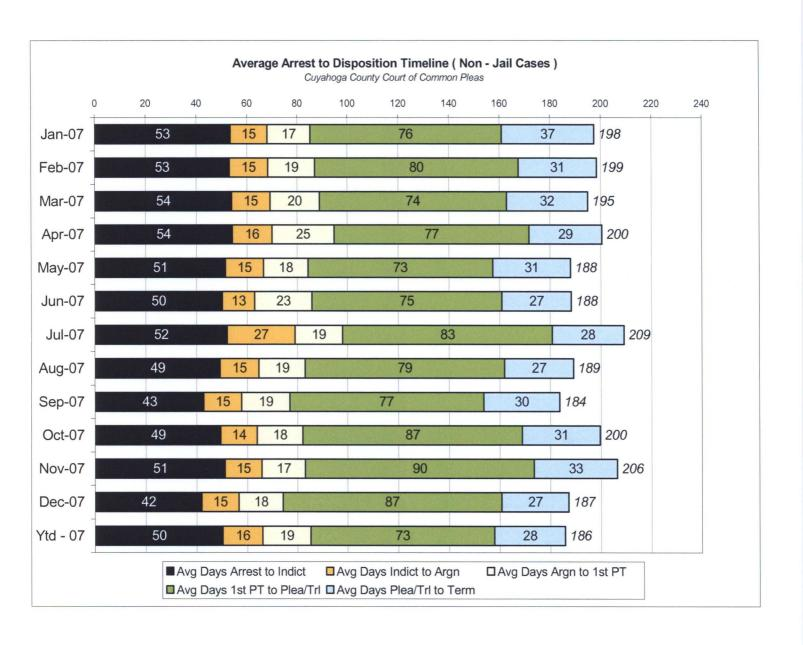
Due to the fact that each case may or may not have all of the stage date elements, a method to arrive at stage averages was applied. For a case to be included in the average for a stage there would need to be both dates for the given stage. A case would be included in the Arrest to Indictment stage if both arrest date and indictment date were available. This method was applied to each of the five stages. Next we calculated the total number of cases that met the date criteria for each of the ranges and also the total number of days between each date. To arrive at an average, the total number of days for each case in each range was calculated and divided by the total number of cases that met the date criteria. If a case had a time period or periods where the defendant was capiased or referred to the Psych Clinic, that amount of time was subtracted from the appropriate range.

The following three charts are for Jail, Non-Jail and combined Jail and Non-Jail cases. Jail and Non-Jail cases are defined by the status of the defendant at arraignment.

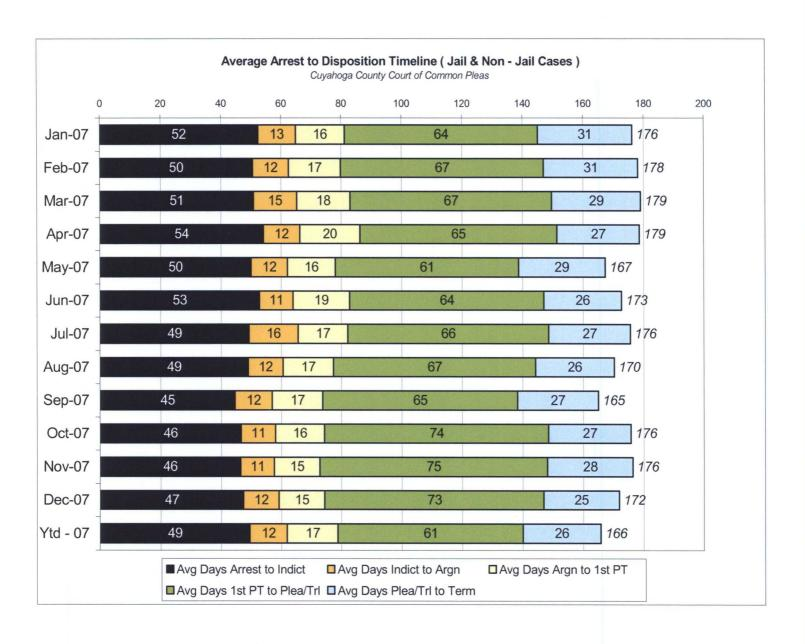
#### **Average Arrest to Disposition Timeline (Jail Cases)**



#### Average Arrest to Disposition Timeline (Non-Jail Cases)

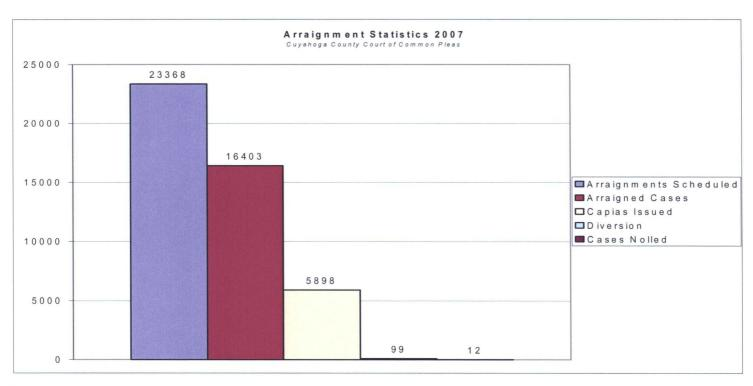


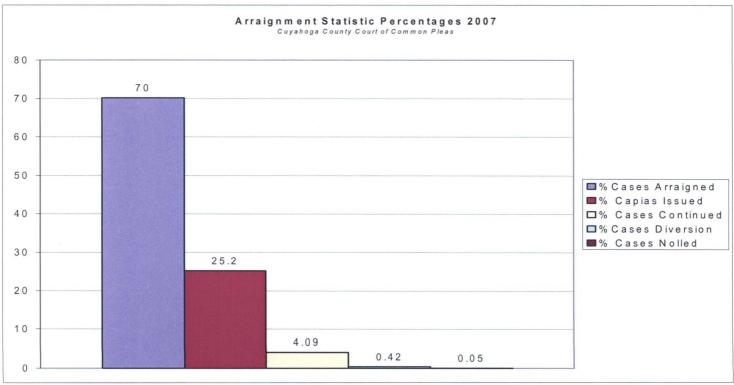
#### Average Arrest to Disposition Timeline (Jail and Non-Jail Cases)

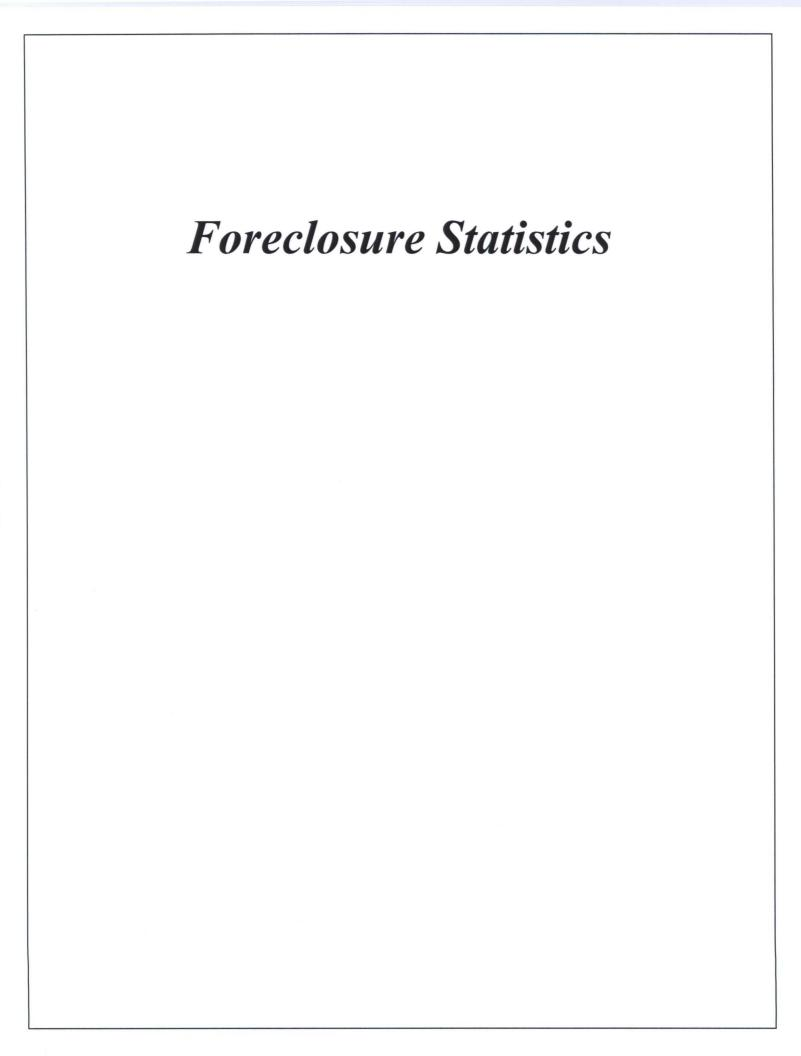


#### **Arraignment Statistics**

The arraignment statistics were provided by the Criminal Records Department. They are provided to give a representation of arraignment activity in the Court in 2007. These statistics include jail and non – jail arraignments.

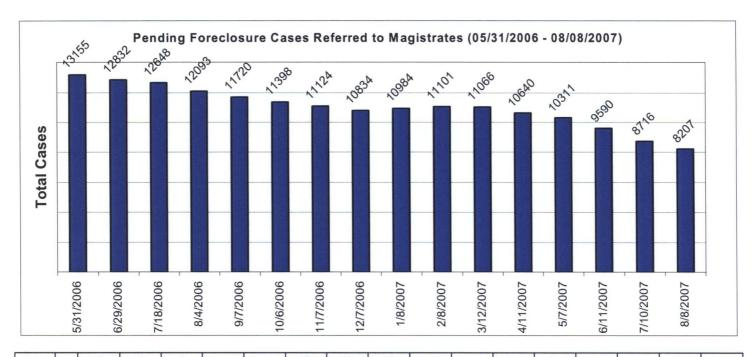






## **Pending Foreclosure Cases Referred to Magistrates**

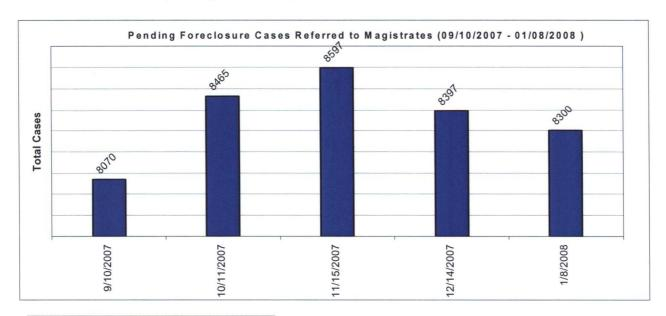
The following chart is a display of the number of all types of pending foreclosure cases referred to the Magistrates on specific dates. The table below shows the number of all Foreclosure cases pending from each year since 1990.



	As of:	5/31/2006	6/29/2006	7/18/2006	8/4/2006	9/7/2006	10/6/2006	11/7/2006	12/7/2006	1/8/2007	2/8/2007	3/12/2007	4/11/2007	5/7/2007	6/11/2007	7/10/2007	8/8/2007
Year																	
1990		0	0	0	0	0	0	0	0	0	0	0	0	0	0	0	0
1991		0	0	0	0	0	1	1	1	1	1	1	0	0	0	0	0
1992		0	0	0	0	0	0	0	0	0	0	0	0	0	0	0	0
1993		0	0	0	0	0	0	0	0	0	0	0	0	0	0	1	1
1994		0	0	0	0	0	0	0	0	0	0	0	0	0	0	1	1
1995		0	0	1	1	1	1	1	0	0	0	0	0	0	0	0	0
1996		2	1	1	2	2	1	1	1	1	1	1	1	1	1	1	0
1997		1	1	1	0	0	0	0	0	0	0	0	0	0	0	0	0
1998		3	2	2	1	1	1	1	1	1	1	1	1	1	1	1	1
1999		13	12	12	9	9	9	6	5	4	3	1	2	1	0	0	0
2000		43	39	34	29	23	20	18	15	8	9	4	6	5	4	3	1
2001		122	107	99	87	76	70	54	49	43	37	31	28	23	15	11	9
2002		405	351	325	278	248	210	172	157	144	122	112	95	81	75	64	55
2003		702	602	549	482	414	361	304	262	238	212	197	182	159	130	105	94
2004		1788	1549	1380	1224	1047	922	802	663	552	482	435	380	331	283	224	196
2005		5653	5004	4603	4057	3529	2884	2428	1897	1611	1329	1169	945	855	712	508	418
2006		4423	5164	5641	5923	6370	6918	7336	7783	8360	7478	6591	5336	4568	3538	2588	1972
2007		0	0	0	0	0	0	0	0	21	1426	2523	3664	4286	4831	5209	5459
Total		13155	12832	12648	12093	11720	11398	11124	10834	10984	11101	11066	10640	10311	9590	8716	8207

### **Pending Foreclosure Cases Referred to Magistrates**


The following chart is a display of the number of all types of pending foreclosure cases referred to the Magistrates on specific dates. The table below shows the number of all Foreclosure cases pending from each year since 1990.



		7003	2007	2007	2007	80
	As of:	9/10/2007	10/11/2007	11/15/2007	12/14/2007	1/8/2008
Year						
1990		0	0	0	0	0
1991		0	0	0	0	0
1992		0	0	0	0	0
1993		1	1	1	1	0
1994		1	1	1	1	0
1995		0	0	0	0	0
1996		0	0	0	0	0
1997		0	0	0	0	0
1998		1	1	1	1	0
1999		0	0	0	0	0
2000		1	1	1	2	2
2001		11	12	12	12	10
2002		48	51	47	45	37
2003		87	82	84	70	65
2004		174	160	163	144	134
2005		359	338	311	282	252
2006		1534	1341	1120	907	786
2007		5853	6477	6856	6932	6899
2008						115
Total		8070	8465	8597	8397	8300

### Pending Tax Foreclosure Cases Referred to Magistrates

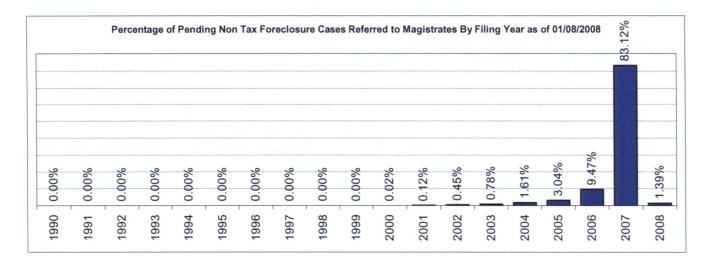
The following chart is a display of the number of pending tax foreclosure cases referred to the Magistrates on specific dates. The table below shows the number of pending tax foreclosure cases in each year since 1990.



	As of:	4/11/2007	5/7/2007	6/11/2007	7/10/2007	8/8/2007	9/10/2007	10/11/2007	11/15/2007	12/14/2007	1/8/2008
Year											
1990		0	0	0	0	0	0	0	0	0	0
1991		0	0	0	0	0	0	0	0	0	0
1992		0	0	0	0	0	0	0	0	0	0
1993		0	0	0	0	0	0	0	0	0	0
1994		0	0	0	0	0	0	0	0	0	0
1995		0	0	0	0	0	0	0	0	0	0
1996		1	1	1	1	0	0	0	0	0	0
1997		0	0	0	0	0	0	0	0	0	0
1998		1	1	1	1	1	1	1	1	1	0
1999		0	0	0	0	0	0	0	0	0	0
2000		1	1	1	1	0	0	0	0	0	0
2001		10	7	7	7	6	6	6	6	6	6
2002		45	41	37	35	33	32	31	29	28	24
2003		78	70	65	51	46	42	38	36	32	29
2004		231	203	189	148	135	122	108	104	94	83
2005		520	491	453	325	272	244	224	209	193	176
2006		1202	1150	1056	892	770	673	604	533	484	424
2007		497	582	660	747	778	923	1003	1007	1007	962
2008											14
Total		2586	2547	2470	2208	2041	2043	2015	1925	1845	1718

#### Percentage of Pending Foreclosure Cases By Filing Year

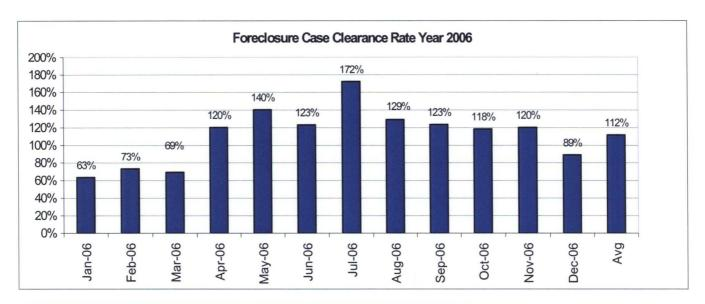
The following chart is a representation of the total number of pending foreclosure cases by filing year expressed as a percentage on a specific date. The table below is the supporting data for this chart.



	As of:	1/8/2008	% of Total
Year			
1990		0	0.00%
1991		0 0	0.00%
1992		0	0.00%
1993		0	0.00%
1994		0 0	0.00%
1995		0	0.00%
1996		0	0.00%
1997		0	0.00%
1998		0	0.00%
1999		0	0.00%
2000		2	0.02%
2001		10	0.12%
2002		37	0.45%
2003		65	0.78%
2004		134	1.61%
2005		252	3.04%
2006		786	9.47%
2007		6899	83.12%
2008		115	1.39%

#### Foreclosure Clearance Rate Year 2006

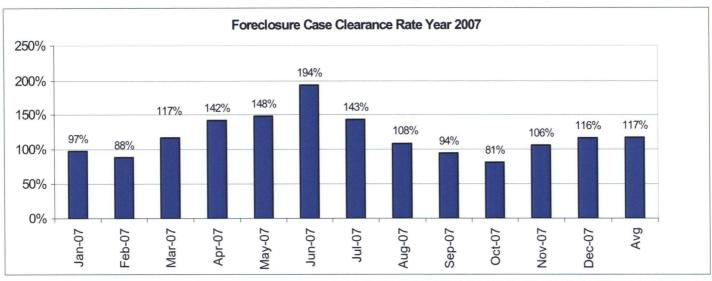
The Clearance Rate is the number of outgoing cases as a percentage of the number of incoming cases. Clearance rate measures whether the court is keeping up with its incoming caseload. If cases are not disposed in a timely manner, a backlog of cases awaiting disposition will grow. A Clearance Rate of 100% indicates that at least as many cases as have been filed, reopened, or reactivated in a period have been disposed.

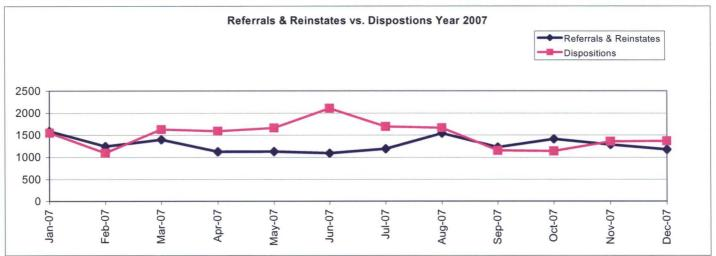


	Referrals & Reinstates	Dispositions	Clearance Rate
Jan-06	1173	743	63%
Feb-06	1275	933	73%
Mar-06	1439	996	69%
Apr-06	997	1198	120%
May-06	1173	1643	140%
Jun-06	1205	1482	123%
Jul-06	970	1669	172%
Aug-06	1252	1616	129%
Sep-06	1246	1537	123%
Oct-06	1367	1619	118%
Nov-06	1352	1624	120%
Dec-06	1343	1193	89%
Avg	1233	1354	112%
Total	14792	16253	

#### Foreclosure Clearance Rate Year 2007

The Clearance Rate is the number of outgoing cases as a percentage of the number of incoming cases. Clearance rate measures whether the court is keeping up with its incoming caseload. If cases are not disposed in a timely manner, a backlog of cases awaiting disposition will grow. A Clearance Rate of 100% indicates that at least as many cases as have been filed, reopened, or reactivated in a period have been disposed.

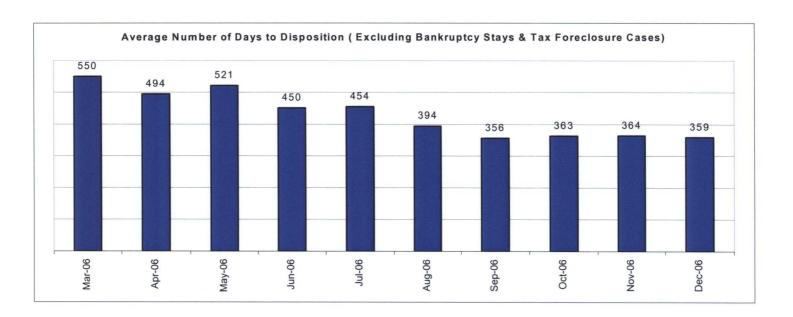


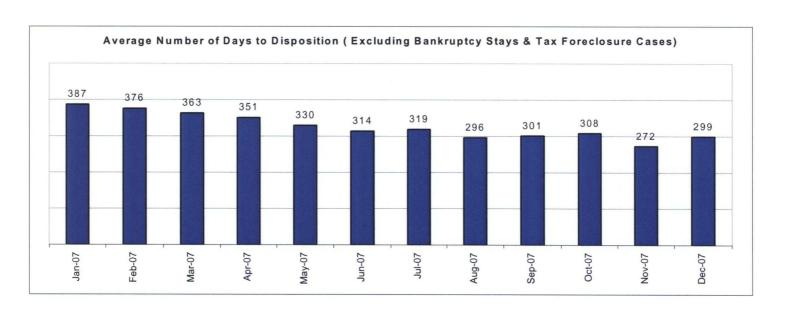


	Referrals & Reinstates	Dispositions	Clearance Rate
Jan-07	1591	1550	97%
Feb-07	1242	1095	88%
Mar-07	1393	1628	117%
Apr-07	1123	1592	142%
May-07	1126	1663	148%
Jun-07	1088	2109	194%
Jul-07	1187	1695	143%
Aug-07	1541	1666	108%
Sep-07	1222	1150	94%
Oct-07	1410	1138	81%
Nov-07	1280	1354	106%
Dec-07	1173	1365	116%
Avg	1281	1500	117%
Total	15376	18005	

## Average Number of Days to Disposition (Excluding Bankruptcy Stays & Tax Foreclosure Cases)

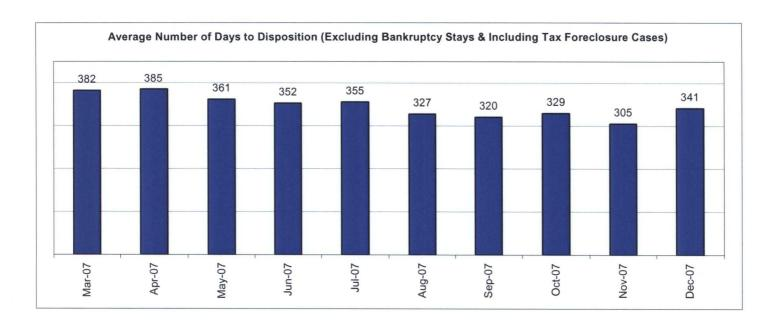
The average number of days to disposition is the number of days from filing to a final disposition entry being filed with the Clerk of Court. The data sample is based on all foreclosure cases terminated by decree or dismissal (cases terminated by bankruptcy are not included) in a month. Each case is examined to determine the number of days between filing and termination with the periods that a case may have been in bankruptcy subtracted. Adding the total days of all of the cases minus bankruptcy periods and dividing by the total number of cases calculates the average. In the following chart, tax foreclosure cases are excluded.





## Average Number of Days to Disposition (Excluding Bankruptcy Stays & Including Tax Foreclosure Cases)

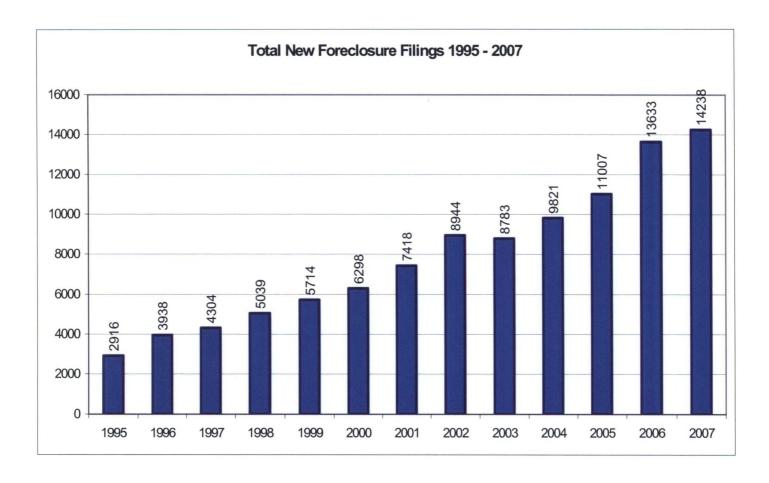
The average number of days to disposition is the number of days from filing to a final disposition entry being filed with the Clerk of Court. The data sample is based on all foreclosure cases terminated by decree or dismissal (cases terminated by bankruptcy are not included) in a month. Each case is examined to determine the number of days between filing and termination with the periods that a case may have been in bankruptcy subtracted. Adding the total days of all of the cases minus bankruptcy periods and dividing by the total number of cases calculates the average. In the following chart, all types of foreclosure cases are included.



## **Total New Foreclosure Filings**

The following charts are provided as a historical view of new foreclosure filings.

- 1. Total New Foreclosure Filings from 1995 2007
- 2. Total New Foreclosure Filings from 2005 2007 by month

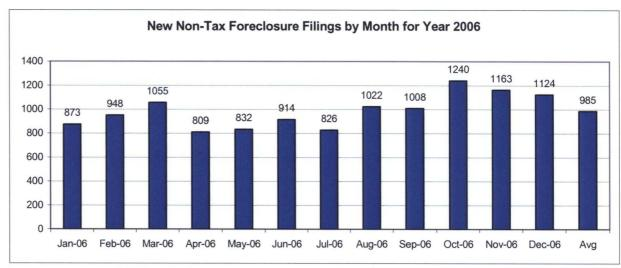


### New Non- Tax Foreclosure Filings by Month for 2005 – 2007 YTD

Month	# Filings
Jan-05	871
Feb-05	890
Mar-05	936
Apr-05	660
May-05	684
Jun-05	776
Jul-05	727
Aug-05	941
Sep-05	895
Oct-05	851
Nov-05	813
Dec-05	765
Avg	817
Total	10626



Month	# Filings
Jan-06	873
Feb-06	948
Mar-06	1055
Apr-06	809
May-06	832
Jun-06	914
Jul-06	826
Aug-06	1022
Sep-06	1008
Oct-06	1240
Nov-06	1163
Dec-06	1124
Avg	985
Total	11814



Month	# Filings
Jan-07	1203
Feb-07	1084
Mar-07	1129
Apr-07	857
May-07	905
Jun-07	973
Jul-07	1004
Aug-07	1204
Sep-07	993
Oct-07	1153
Nov-07	1203
Dec-07	1014
Avg	976
Total	12722

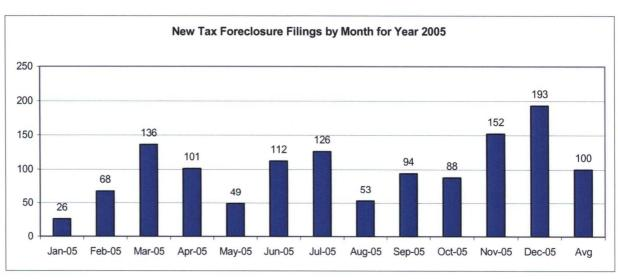


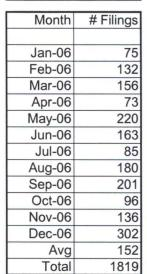


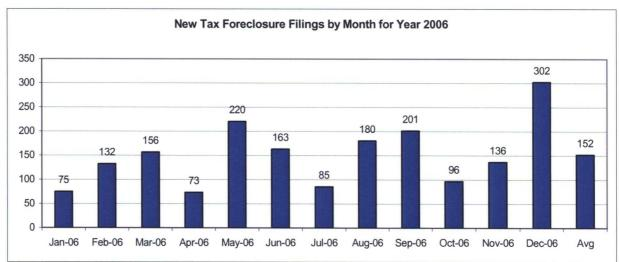
## Cuyahoga County Court of Common Pleas

#### New Tax Foreclosure Filings by Month for Year 2005 – 2007 YTD

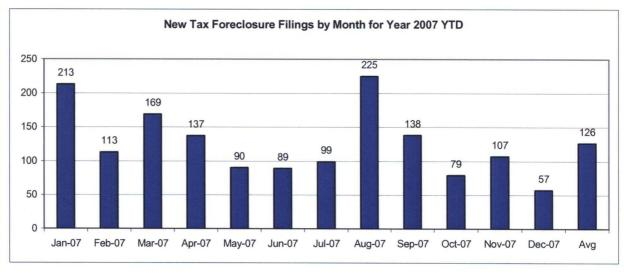
Month	# Filings
Jan-05	26
Feb-05	68
Mar-05	136
Apr-05	101
May-05	49
Jun-05	112
Jul-05	126
Aug-05	53
Sep-05	94
Oct-05	88
Nov-05	152
Dec-05	193
Avg	100
Total	1298







Month	# Filings
Jan-07	213
Feb-07	113
Mar-07	169
Apr-07	137
May-07	90
Jun-07	89
Jul-07	99
Aug-07	225
Sep-07	138
Oct-07	79
Nov-07	107
Dec-07	57
Avg	126
Total	1459

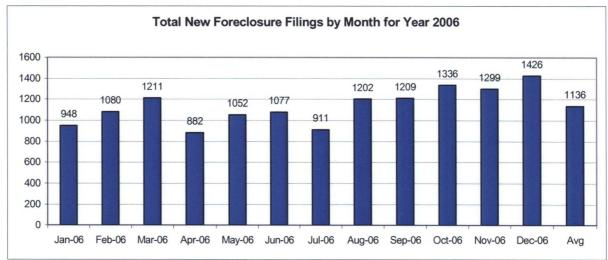


#### Total New Foreclosure Filings by Month for Year 2005 – 2007

Month	# Filings
Jan-05	897
Feb-05	958
Mar-05	1072
Apr-05	761
May-05	733
Jun-05	888
Jul-05	853
Aug-05	994
Sep-05	989
Oct-05	939
Nov-05	965
Dec-05	958
Avg	917
Total	11007







Month	# Filings
Jan-07	1416
Feb-07	1197
Mar-07	1298
Apr-07	994
May-07	995
Jun-07	1062
Jul-07	1103
Aug-07	1429
Sep-07	1131
Oct-07	1232
Nov-07	1310
Dec-07	1071
Avg	1187
Total	14238



The Magistrates' Monthly Report consists of the 5 following reports. Below is the description for each.

#### Report R418

Retrieves newly field cases referred to the Magistrates Dept. and cases previously disposed by the magistrates that are reinstated and re-referred to the magistrates. The cases are separated by Tax (filing code 1465 & 1466) and Non-Tax (1460, 1480, 1470, misc.)

#### Report R3146

Retrieves total number of hearings held during one month. The hearings are grouped by Magistrate and then broken down by what type hearing was held (i. e. Default, Pretrial, etc.)

#### Report R415

Retrieves total number of supplemental entries and Decrees of Confirmation of Sheriff's sale created during a specific period. A supplemental entry is any journal created by a magistrate, which does not close out a case. For example, any magistrate's order (MG) setting a hearing, any journal entry (JE) ruling on a motion, journals confirming Sheriff's sales, etc.)

#### Report R413

Retrieves total number of cases disposed of during a specific period. The dispositions are grouped by Magistrate and then broken down by the type of disposition (i. e. Default, Dismissed with Prejudiced, Dismissed without Prejudiced, etc.) This report can be printed three different ways. Including tax cases (Full Dispositions), excluding tax cases (Non-Tax Dispositions), and only Tax cases (Tax Dispositions).

#### R3147

Retrieves individual caseload totals for individual magistrates during a specific period. The cases are grouped by magistrate and then broken down by case type (i. e. non-tax) any case whose filing code is not 1466 or 1465 and the case disposition = 20. That means the case was referred to the Magistrates Dept.; Tax Certificate (filing code 1466), and Tax Treasurer (filing code 1465).

DATE: 01/08/2008 TIME: 9:40 AM OFFICE OF THE MAGISTRATES
SUPPLEMENTAL FORECLOSURE STATISTICS MONTHLY REPORT
REPORTING PERIOD: DECEMBER 2007

PAGE: 1 CMSR415

<b>SUPPLEMENTALS</b>		
AUGUSTYN		343
BAKER		374
BANKS		367
BUCHA		495
CUTHBERT		335
DYKE		211
GAUNTNER		498
GONZALEZ		342
HALL		415
JACKSON		411
KLEIN		375
LUCAS		284
OLSZTYN		463
WEISS		200
UNACCOUNTED	FOR	0
	TOTAL	5113
CONFIRMATIONS		
	TOTAL	613

### OFFICE OF THE MAGISTRATES

#### **Full Disposition Count by Magistrate**

REPORTING PERIOD: FROM 12/01/2007 TO 12/31/2007

Decrees Defaults

Other Court Trial

Dismissals

Bankruptcy

Ref. Vacated

**Grand Total** 

882 641 241

0

360

121

1365

2

PAGE: 1 CMSR413

	Dispose Type	Tax Cert.	Tax Treas.	Total
KCA				
	Bank	0	0	4
	Def	0	2	42
	Dism	0	0	16
	Ref. Vacate	0	0	(
	Court Trial	0	0	10
MAG'S	Other FOTAL	0	0	19 81
MAGS	TOTAL	•		<u> </u>
GDB				
	Bank	0	0	
	Def	0	0	40
	Dism	0	0	1:
	Ref. Vacate	0	0	(
	Court Trial Other	0	0	(
MAG'S		0	0	6
MB	Bank	0	0	
	Def	0	0	70
	Dism	0	0	3
	Ref. Vacate	0	0	,
	Court Trial	0	0	134
	Other	0	0	9
MAG'S	TOTAL	0	0	128
SMB				
	Bank	0	0	10
	Def	0	1	28
	Dism	0	0	23
	Ref. Vacate	0	0	(
	Court Trial	0	0	
	Other	0	6	1:
MAG'S	TOTAL	0	7	70
ARC				
	Bank	0	0	
	Def	0	0	4:
	Dism	0	0	2
	Ref. Vacate	0	0	(
	Court Trial	0	0	(
MACIE	Other	0	1	10
MAG'S	IUIAL	0	1	80
JTD				
	Bank	0	0	
	Def	3	0	4
	Dism Def Vegete	0	1	19
	Ref. Vacate	0	0	
	Court Trial Other	0	0	1
MAG'S		3	4	74
TMG	DI		0	
	Bank	0	0	13
	Def	0	0	2
	Dism Per Vacate	0	0	2
	Ref. Vacate Court Trial	0	0	
	Other	0	0	
MAG'S		0	0	7
TG	Rank	0	0	1.
TG	Bank Def	0	0	7

DATE: 01/08/2008

TIME: 9:44 AM

## OFFICE OF THE MAGISTRATES

## Full Disposition Count by Magistrate REPORTING PERIOD: FROM 12/01/2007 TO 12/31/2007

PAGE: 2 CMSR413

MagID	Dispose Type	Tax Cert.	Tax Treas.	Total
	Ref. Vacate	0	0	(
	<b>Court Trial</b>	0	0	(
	Other	0	0	13
MAG'S T	OTAL	0	0	120
SNH				
	Bank	0	0	18
	Def	0	0	91
	Dism	0	0	35
	Ref. Vacate	0	0	(
	Court Trial	0	0	(
	Other	0	0	23
MAG'S T	OTAL	0	0	<u>16'</u>
JLJ				
	Bank	0	0	10
	Def	0	0	5
	Dism	0	0	30
	Ref. Vacate	0	0	(
	<b>Court Trial</b>	0	0	(
	Other	0	0	
MAG'S T	COTAL	0	0	102
MK			720	Z - 11 15
	Bank	0	0	1.
	Def	0	0	38
	Dism	0	0	1
	Ref. Vacate	0	0	
	Court Trial	0	0	
	Other	0	0	10
MAG'S T	TOTAL	0	0	80
PL				
	Bank	0	1	
	Def	3	1	-1
	Dism	28	24	5.
	Ref. Vacate	0	0	
	Court Trial	0	0	
2 20 20	Other	0	44	4
MAG'S T	TOTAL	31	70	103
CEO				
	Bank	0	0	14
	Def	0	0	64
	Dism	0	0	2
	Ref. Vacate	0	0	
	Court Trial	0	0	(
M 1 C'10 -	Other	0	0	1.
MAG'S T	OTAL	0	0	119
CW				
	Bank	3	1	
	Def	13	1	14
	Dism	13	8	2:
	Ref. Vacate	0	0	
	Court Trial	0	0	
	0.1			
MAG'S T	Other	1 <b>30</b>	56 <b>66</b>	57 98

DATE: 01/08/2008

TIME: 9:44 AM

**DATE:** 01/08/2008 **TIME:** 09:44 AM

OFFICE OF THE MAGISTRATES
MAGISTRATE'S MONTHLY REF/REIN CASES
FROM 12/01/2007 TO 12/31/2007

CMSR418

MAGISTRATE		NEW REFE	RRALS			REINSTA	ATED	
	Tax Treas.	Tax Cert.	Non-Tax	Total	Tax Treas.	Tax Cert.	Non-Tax	Tota
AUGUSTYN/KEVIN/C	0	0	53	53	0	0	6	6
BAKER/GAIL/D	0	0	101	101	0	0	4	4
BANKS/MARIE/	0	0	111	111	0	0	4	4
BUCHA/STEPHEN/M	0	0	72	72	0	0	10	10
CUTHBERT/AMY/R	0	0	85	85	0	0	8	8
DYKE/JOHN/T	0	1	62	63	0	0	1	1
GAUNTNER/TIMOTHY/M	0	0	66	66	0	0	4	4
GONZALEZ/TRACEY/	0	0	95	95	0	0	5	5
HALL/STEPHANIE/N	0	0	94	94	0	0	21	21
JACKSON/JIM/L	0	0	88	88	0	0	9	9
KLEIN/MONICA/	0	0	79	79	0	0	13	13
LUCAS/PAUL/	18	19	0	37	0	1	0	1
OLSZTYN/CHRISTOPHER/E	0	0	97	97	0	0	9	9
WEISS/CAROL/	14	22	0	36	1	0	0	1
TOTAL	32	42	1003	1077	1	1	94	96
COMPANDED MODELY								

**COMBINED TOTAL** 

1173

## OFFICE OF THE MAGISTRATES MAG MONTHLY HEARING TOTALS

Reporting Period: December 2007

DATE: 01/08/2008

TIME: 09:44 AM

PAGE: 1 CMSR3146

		Monthly Hearing Total	933		
AUGUSTYN					
Default Hearings	31				
Tax Hearings	1				
Pretrials	11				
TOTAL:	43				
BAKER					
Default Hearings	87				
Tax Hearings	0				
Pretrials	3				
TOTAL:	90				
BANKS					
Default Hearings	49				
Tax Hearings	0				
Pretrials	12				
TOTAL:	61				
BUCHA					
Default Hearings	52				
Tax Hearings	0				
Pretrials	14				
TOTAL:	66				
CUTHBERT					
Default Hearings	72				
Tax Hearings	0				
Pretrials	13				
TOTAL:	85				
DYKE					
Default Hearings	36				
Tax Hearings	0				
Pretrials	7				
TOTAL:	43				
GAUNTNER					
Default Hearings	46				
Tax Hearings	0				
Pretrials	11				
	57				
TOTAL:	3/				
GONZALEZ					
Default Hearings	55				
Tax Hearings	0				
Pretrials	6				
TOTAL:	61				
HALL					
Default Hearings	63				
Tax Hearings	0				
Pretrials	1				
TOTAL:	64				
JACKSON					
Default Hearings	65				
Tax Hearings	0				

10

Pretrials

OFFICE OF THE MAGISTRATES MAG MONTHLY HEARING TOTALS Reporting Period: December 2007

DATE: 01/08/2008 PAGE: 2 TIME: 09:44 AM CMSR3146

TOTAL:	75
KLEIN	
Default Hearings	73
Tax Hearings	0
Pretrials	3
TOTAL:	76
LUCAS	
Default Hearings	0
Tax Hearings	33
Pretrials	24
TOTAL:	57
OLSZTYN	
Default Hearings	76
Tax Hearings	0
Pretrials	13
TOTAL:	89
WEISS	
Default Hearings	0
Tax Hearings	43
Pretrials	23
TOTAL:	66

DATE: 01/08/2008 TIME: 9:45 AM Office of the Magistrates Magistrate's Monthly Case Load MONTH: DECEMBER 2007 PAGE: 1 CMSR3147

Magistrate Name	Non Tax To	tal Tax Cert.	Tax Treas	. Total Tax	Total Cases
AUGUSTYN	292	0	0	0	292
BAKER	606	0	0	0	606
BANKS	642	0	0	0	642
BUCHA	402	0	3	3	405
CUTHBERT	516	0	0	0	516
DYKE	341	9	10	19	360
GAUNTNER	371	0	0	0	371
GONZALEZ	714	0	0	0	714
HALL	734	0	0	0	734
ACKSON	604	0	0	0	604
LEIN	679	0	0	0	679
UCAS	5	323	578	901	906
DLSZTYN	581	0	1	1	582
VEISS	8	283	531	814	822
1	Non Tax Total: 6495	Cert.Tax Total: 615	Tax Treas. Total: 1123	Total Tax: 1738	Total Cases: 8233

#### Report CMSR1062 - Foreclosure Statistics by Judge

Report CMSR1062 provides a list of foreclosure case activity for each Judge. The report identifies how many cases were pending at the beginning of the period. The new cases filed and cases that were transferred in or reactivated are added to the number pending at the beginning of the period. It then shows the type and number of terminations for the period. The total terminations are subtracted from the total pending which provides the pending at the end of the period.

DATE: 01/11/2008 TIME: 02:27 PM Foreclosure Statistics by Judge Reporting Period: December 2007

PAGE: 1 CMSR1062

Judge						
AMBROSE, DICK Pending at Beg of Period 265		New Cases Filed 35	Cases Tran	nsferred In / Reactive	ated	Total 301
Terminations Bankruptcy 8	Default 28	RefVacated 0	Court Trial 0	Dismiss 17	Other 9	Total 62
				Total Pending at E	and of Period	239
BURNSIDE, JANET R Pending at Beg of Period 257 Terminations		New Cases Filed 36	Cases Trar	nsferred In / Reactive 2	ated	Total 295
Bankruptcy 0	Default 16	RefVacated 0	Court Trial 0	Dismiss 11	Other 6	Total 33
				Total Pending at E	End of Period	262
CALLAHAN, KENNETH R Pending at Beg of Period 310 Terminations		New Cases Filed 32	Cases Trar	nsferred In / Reactive 3	ated	Total 345
Bankruptcy 4	Default 14	RefVacated 0	Court Trial	Dismiss 10	Other 5	Total 33
				Total Pending at I	End of Period	312
CORRIGAN, BRIAN J Pending at Beg of Period 325		New Cases Filed 29	Cases Tran	nsferred In / Reactive	ated	Total 358
Terminations Bankruptcy 4	Default 31	RefVacated 0	Court Trial 0	Dismiss 13	Other 11	Total 59
				Total Pending at I	End of Period	299
CORRIGAN, PETER J Pending at Beg of Period 303 Terminations		New Cases Filed 32	Cases Tran	nsferred In / Reactiv	ated	Total 341
Bankruptcy 1	Default 28	RefVacated 0	Court Trial 0	Dismiss 6	Other 8	Total 43
				Total Pending at I	End of Period	298
DONNELLY, MICHAEL P Pending at Beg of Period 292		New Cases Filed 33	Cases Tran	nsferred In / Reactiv 2	ated	Total 327
Terminations Bankruptcy 0	Default 13	RefVacated 0	Court Trial 0	Dismiss 20	Other 7	Total 40
				Total Pending at I	End of Period	287
FRIEDLAND, CAROLYN B Pending at Beg of Period 265		New Cases Filed 29	Cases Trai	nsferred In / Reactiv 2	ated	Total 296
Terminations Bankruptcy 2	Default 20	RefVacated 0	Court Trial 0	Dismiss 12	Other 8	Total 42
				Total Pending at 1	End of Period	254

DATE: 01/11/2008 TIME: 02:27 PM Foreclosure Statistics by Judge Reporting Period: December 2007

PAGE: 2 CMSR1062

Judge						
Pending at Beg of Period 302		New Cases Filed 36	Cases Tran	sferred In / Reactive 5	ited	Total 343
Terminations Bankruptcy 4	Default 42	RefVacated 0	Court Trial	Dismiss 22	Other 4	Total 72
				Total Pending at E	nd of Period	271
FUERST, NANCY A Pending at Beg of Period 296		New Cases Filed 27	Cases Tran	sferred In / Reactive	ited	Total 324
Terminations Bankruptcy 9	Default 28	RefVacated 0	Court Trial 0	Dismiss 13	Other 8	Total 58
				Total Pending at E	nd of Period	266
GALLAGHER, EILEEN A Pending at Beg of Period 181 Terminations		New Cases Filed 34	Cases Tran	sferred In / Reactive 6	ated	Total 221
Bankruptcy 3	Default 23	RefVacated 0	Court Trial 0	Dismiss 10	Other 17	Total 53
				Total Pending at E	and of Period	168
GALLAGHER, EILEEN T Pending at Beg of Period 261		New Cases Filed 28	Cases Tran	nsferred In / Reactive	ated	Total 303
Terminations Bankruptcy 2	Default 14	RefVacated 0	Court Trial	Dismiss 10	Other 21	Total
				Total Pending at I	and of Period	256
GALLAGHER, HOLLIE L Pending at Beg of Period 258		New Cases Filed 27	Cases Trar	nsferred In / Reactive 6	ated	Total 291
Terminations Bankruptcy 6	Default 17	RefVacated 0	Court Trial 0	Dismiss 16	Other 11	Total 50
				Total Pending at I	End of Period	241
GAUL, DANIEL Pending at Beg of Period 340 Terminations		New Cases Filed 29	Cases Tran	nsferred In / Reactive	ated	Total 375
Bankruptcy 4	Default 21	RefVacated 0	Court Trial 0	Dismiss 9	Other 10	Total 44
				Total Pending at I	End of Period	331
GREENE, LILLIAN J Pending at Beg of Period 292		New Cases Filed 30	Cases Tran	nsferred In / Reactiv	ated	Total 324
Terminations Bankruptcy 5	Default 16	RefVacated 0	Court Trial	Dismiss 14	Other 8	Total
				Total Pending at I	End of Period	281

DATE: 01/11/2008 TIME: 02:27 PM Foreclosure Statistics by Judge Reporting Period: December 2007

PAGE: 3 CMSR1062

Judge						
Pending at Beg of Period 284		New Cases Filed 32	Cases Tran	Total		
Terminations Bankruptcy 4	Default 12			Dismiss 6	Other 9	Tota
				Total Pending at I	End of Period	288
MATIA, DAVID T Pending at Beg of Period 291		New Cases Filed 28	Cases Tran	Total 321		
Terminations Bankruptcy 4	Default 24	RefVacated 0	Court Trial 0	Dismiss 10	Other 13	Total 51
				Total Pending at I	End of Period	270
MCCAFFERTY, BRIDGET M Pending at Beg of Period 181 Terminations		New Cases Filed 38	Cases Tran	Total 223		
Bankruptcy 1	Default 9	RefVacated 0	Court Trial 0	Dismiss 11	Other 2	Total
				Total Pending at I	End of Period	200
MCCORMICK, TIMOTHY Pending at Beg of Period 189		New Cases Filed 29	Cases Trai	Total 222		
Terminations Bankruptcy 2	Default 14	RefVacated 0	Court Trial	Dismiss 10	Other 9	Total
				Total Pending at I	End of Period	187
MCDONNELL, NANCY R Pending at Beg of Period 68		New Cases Filed				
Terminations Bankruptcy 3	Default 3	RefVacated 0	Court Trial	Dismiss 5	Other 1	Total
				Total Pending at I	End of Period	68
MCGINTY, TIMOTHY J Pending at Beg of Period 256		New Cases Filed 35	Cases Trai	nsferred In / Reactiv 15	ated	Total 306
Terminations Bankruptcy 8	Default 11	RefVacated 0	Court Trial	Dismiss 12	Other 17	Total 48
				Total Pending at l	End of Period	258
MCMONAGLE, RICHARD J Pending at Beg of Period 256		New Cases Filed 35	Cases Transferred In / Reactivated			Total 294
Terminations Bankruptcy 3	Default 15	RefVacated 0	Court Trial	Dismiss 10	Other 3	Total
				Total Pending at 1	End of Period	263

DATE: 01/11/2008 TIME: 02:27 PM Foreclosure Statistics by Judge

Reporting Period: December 2007

PAGE: 4 CMSR1062

Judge						
Pending at Beg of Period 314					Total 349	
Terminations Bankruptcy 4	Default 23	RefVacated 0	Court Trial	Dismiss 6	Other	Total 46
				Total Pending at E	End of Period	303
O'DONNELL, JOHN P Pending at Beg of Period 301	Pending at Beg of Period New Cases Filed Cases Transferred In / Reactivated 301 35					Total 341
Terminations Bankruptcy 4	Default 39	RefVacated 0	Court Trial 0	Dismiss 9	Other 14	Total 66
				Total Pending at I	End of Period	275
RUSSO, JOHN J Pending at Beg of Period 221 Terminations		New Cases Filed 30	Cases Tran	Total 254		
Bankruptcy 6	Default 13	RefVacated 0	Court Trial 0	Dismiss 18	Other 5	Total 42
				Total Pending at I	End of Period	212
RUSSO, JOSEPH D Pending at Beg of Period 208		New Cases Filed 26	Cases Tran	Total 237		
Terminations Bankruptcy 3	Default 22	RefVacated 0	Court Trial 0	Dismiss 8	Other 6	Total 39
				Total Pending at I	End of Period	198
RUSSO, MICHAEL J Pending at Beg of Period 253		New Cases Filed 31	Cases Tran	Total 289		
Terminations Bankruptcy 4	Default 15	RefVacated 0	Court Trial 0	Dismiss 7	Other 12	Total 38
				Total Pending at I	End of Period	251
RUSSO, NANCY MARGARET Pending at Beg of Period 172		New Cases Filed 34	Cases Tran	Total 207		
Terminations Bankruptcy 0	Default 22	RefVacated 0	Court Trial 0	Dismiss 7	Other 9	Total 38
				Total Pending at I	End of Period	169
SAFFOLD, SHIRLEY STRICKL Pending at Beg of Period 273		New Cases Filed 39	Cases Tran	nsferred In / Reactiv 2	ated	Total 314
Terminations Bankruptcy 2	Default 7	RefVacated 0	Court Trial	Dismiss 9	Other 6	Total 24
				Total Pending at 1	End of Period	290

DATE: 01/11/2008 TIME: 02:27 PM Foreclosure Statistics by Judge Reporting Period: December 2007

PAGE: 5 CMSR1062

Judge						
Pending at Beg of Period 281		New Cases Filed 27	Cases Tran	Total 312		
Terminations Bankruptcy 5	Default 19	RefVacated 0	Court Trial 0	Dismiss 2	Other 4	Total 30
				Total Pending at E	and of Period	282
UTULA, JOHN D Pending at Beg of Period		New Cases Filed	Cases Tran	sferred In / Reactiva	ated	Total
297		34	Cases Train	iled	334	
Terminations						
Bankruptcy 3	Default 26	RefVacated 0	Court Trial	Dismiss 11	Other 11	Total 51
				and of Period	283	
SUTULA, KATHLEEN ANN						
Pending at Beg of Period 233		New Cases Filed 39	Cases Tran	ated	Total 276	
Terminations  Bankruptcy	Default	RefVacated	Court Trial	Dismiss	Other	Total
2	38	0	0	8	7	55
				Total Pending at E	and of Period	221
YNENBERG, JOAN						
Pending at Beg of Period 288		New Cases Filed 31	Cases Tran	ated	Total 322	
Terminations  Bankruptcy	Default	RefVacated	Court Trial	Dismiss	Other	Total
4	25	0	0	13	3	45
			Total Pending at End of Period			277
TERRY, STEVEN J						
Pending at Beg of Period 224		New Cases Filed 28	Cases Transferred In / Reactivated		ated	Total
Terminations 224		28		7		259
Bankruptcy 6	Default 12	RefVacated 0	Court Trial 0	Dismiss 13	Other 7	Total 38
				Total Pending at E	End of Period	221
/ILLANUEVA, JOSE` A						
Pending at Beg of Period		New Cases Filed	Cases Tran	ated	Total	
304		33		5		342
Terminations  Bankruptcy	Default	RefVacated	Court Trial	Dismiss	Other	Total
2	19	0	0	11	6	38
				Total Pending at E	End of Period	304



## MONTHLY SUMMARY December 2007

NAME		AS	ASSIGNED			JURY TRIALS			PENDING			+	
	PEND	CV	CR	TOTAL	CV	CR	TOTAL	DISP	CV	FR	CR	TOTAL	-
Dick Ambrose	830	83	51	134	2	3	5	166	347	239	212	798	+ 32
Janet R. Burnside	782	83	45	128	1	2	3	125	334	265	186	785	- 3
Kenneth R. Callahan	843	84	49	133	0	0	0	136	369	338	133	840	+ 3
Brian J. Corrigan	939	80	53	133	0	1	1	146	403	299	224	926	+ 13
Peter J. Corrigan	786	86	52	138	1	1	2	124	340	320	140	800	- 14
Michael P. Donnelly	802	87	53	140	0	2	2	188	364	296	94	754	+ 48
Carolyn B. Friedland	797	81	40	121	0	0	0	160	344	266	148	758	+ 39
Stuart A. Friedman	868	88	49	137	3	1	4	164	370	282	189	841	+ 27
Nancy A. Fuerst	747	81	38	119	0	4	4	149	315	264	138	717	+ 30
Eileen A. Gallagher	817	86	56	142	0	3	3	134	432	205	188	825	- 8
Eileen T. Gallagher	715	94	44	138	0	2	2	135	322	254	142	718	- 3
Hollie L. Gallagher	795	84	54	138	0	1	1	166	339	241	187	767	+ 28
Daniel Gaul	962	88	41	129	0	0	0	102	442	352	195	989	- 27
illian J. Greene	965	84	52	136	0	2	2	164	470	283	184	937	+ 28
udith Kilbane Koch	950	81	44	125	1	0	1	132	468	287	188	943	+ 7
David T. Matia	780	82	49	131	0	1	1	146	342	273	150	765	+ 15
Bridget M. McCafferty	406	83	38	121	2	2	4	74	195	178	80	453	- 47
imothy McCormick	643	79	39	118	1	2	3	119	319	187	136	642	+ 1
Nancy R. McDonnell	210	21	11	32	1	1	2	39	. 83	75	45	203	+ 7
imothy J. McGinty	701	95	51	146	1	3	4	157	304	299	87	690	+ 11
Richard J. McMonagle	726	81	40	121	0	1	1	96	370	264	117	751	- 25
imothy E. McMonagle	804	86	40	126	0	1	1	134	374	300	122	796	+ 8
lohn P. O'Donnell	752	84	34	118	1	0	1	149	314	308	99	721	+ 31
lohn J. Russo	635	83	23	106	0	0	0	114	313	222	92	627	+ 8
loseph D. Russo	892	86	47	133	2	0	2	114	411	229	271	911	- 19
lichael J. Russo	774	83	47	130	0	0	0	141	312	250	201	763	+ 11
lancy Margaret Russo	476	81	40	121	0	1	1	103	211	188	95	494	- 18
Shirley Strickland Saffold	818	86	42	128	0	2	2	137	321	289	199	809	+ 9
Ronald Suster	735	82	42	124	0	1	1	127	290	284	158	732	+ 3
ohn D. Sutula	871	81	47	128	0	1	1	165	336	280	218	834	+ 37
Cathleen Ann Sutula	630	84	48	132	0	2	2	137	281	221	123	625	+ 5
loan Synenberg	927	83	44	127	0	0	0	132	431	305	186	922	+ 5
Steven J. Terry	812	87	36	123	0	1	1	134	366	220	215	801	+ 11
losé A. Villanueva	929	85	38	123	1	3	4	153	420	323	156	899	+ 30