

# Statistics Report December 2008

Nancy R. McDonnell
Administrative and Presiding Judge

### TABLE OF CONTENTS

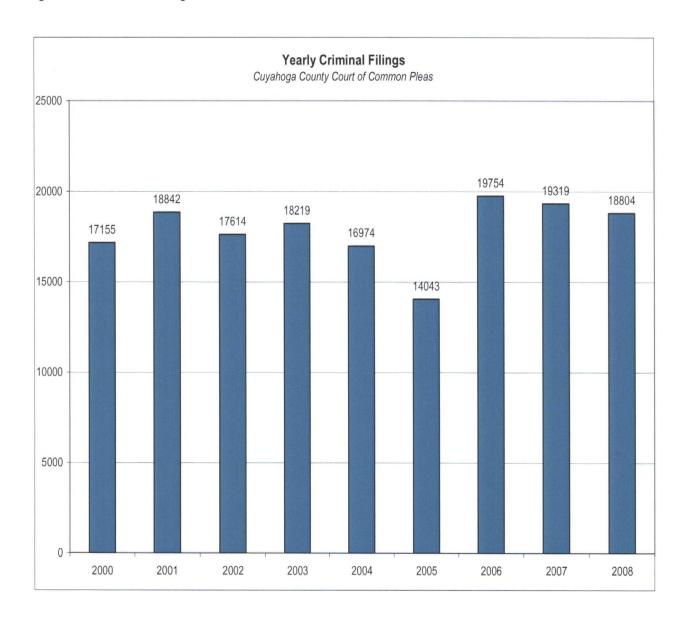
#### **Criminal Statistics**

Newly Filed, Re-Activated And Transferred In Cases	4
Yearly Criminal Terminations	
Pending Criminal Cases End of Period	
Clearance Rate	
Arrest to Disposition Timeline	
Average Arrest to Disposition Timeline (Jail Cases)	
Average Arrest to Disposition timeline (Non-Jail Cases)	
Average Arrest to disposition Timeline (Jail and Non-Jail Cases)	11
Arraignment Statistics	12
Foreclosure Statistics	
Total Pending Judicial Foreclosure Cases Referred to Magistrates (A)	14
Total Pending Judicial Foreclosure Cases Referred to Magistrates (B)	
Pending Tax Lien & Certificate Cases Referred to Magistrates (A)	16
Pending Tax Lien & Certificate Cases Referred to Magistrates (B)	17
Percentage of Pending Judicial Foreclosure Cases By Filing Year	18
Judicial Foreclosure Clearance Rate Year 2006	19
Judicial Foreclosure Clearance Rate Year 2007	20
Judicial Foreclosure Clearance Rate Year 2008	21
Avg. Number of Days to Disp. (Excl. Bank. Stays & Tax Lien & Tax Cert.)	
Avg. Number of Days to Disp. (Excl. Bank. Stays & Incl. Tax Lien & Tax Cert.)	23
Total New Judicial Foreclosure Filings	24
New Marsh of Lien./Quiet Title/Partition Filings by Month for 2006 – 2008 YTD	25
New Tax Lien & Certificate Filings by Month for Year 2006 – 2008 YTD	26
Total New Judicial Foreclosure Filings by Month for Year 2006 – 2008	27
Magistrate's Monthly Report	28
Report CMSR1062 - Judicial Foreclosure Statistics by Judge	
Monthly Summary	42
Year to Date Summary	
Corrections/Adjustments	 46

## Criminal Case Statistics

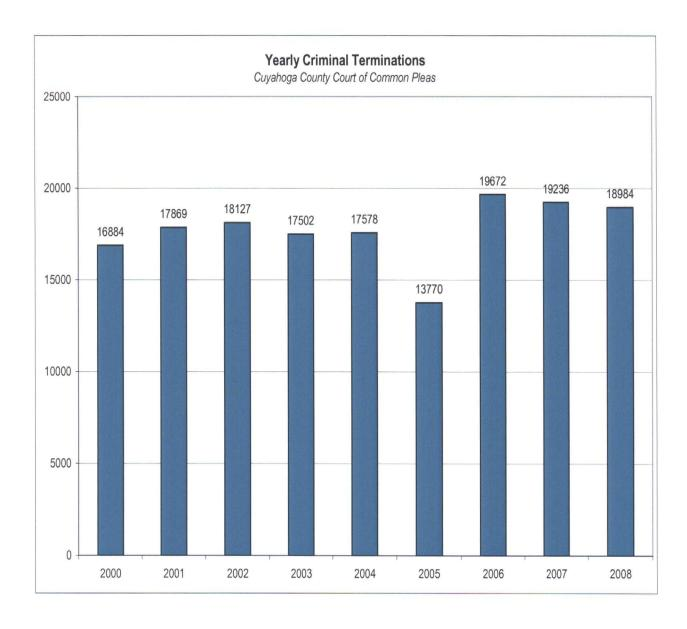
#### Newly Filed, Re-Activated And Transferred In Cases

The following chart is a representation of all newly filed cases in Cuyahoga County Court of Common Pleas from 2000 – December 2008. Newly filed cases are defined as having been arraigned and assigned to a Judge. Cases that are re-activated are cases where a defendant was unavailable for trial but has now become ready to proceed. Transferred cases are moved from one Judge's docket to another. This could be due to re-assignment to a mental health Judge or after additional information indicates that by Court rule, the case should have been assigned to another Judge.



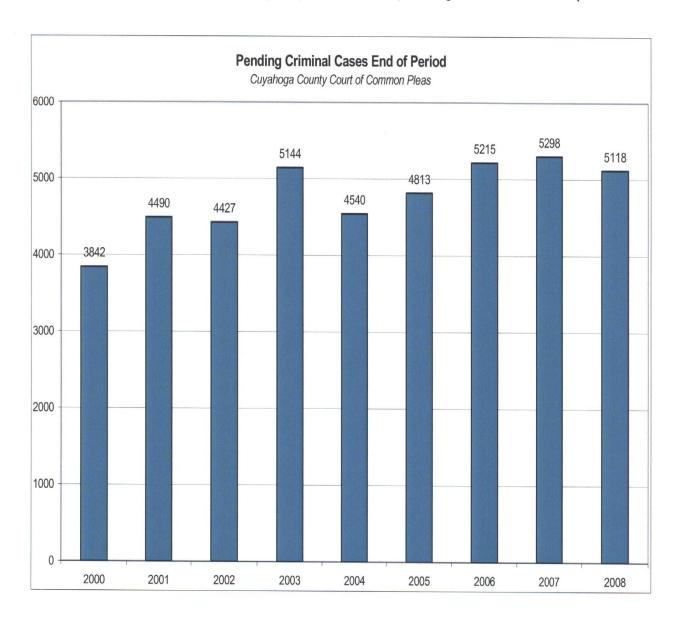
#### **Yearly Criminal Terminations**

The following chart represents the cases that have been terminated by the Court from 2000 – December 2008. These are all cases that have been terminated by trial, plea or dismissal. Also cases where a defendant has become unavailable for trial or sentencing are reported as terminated.

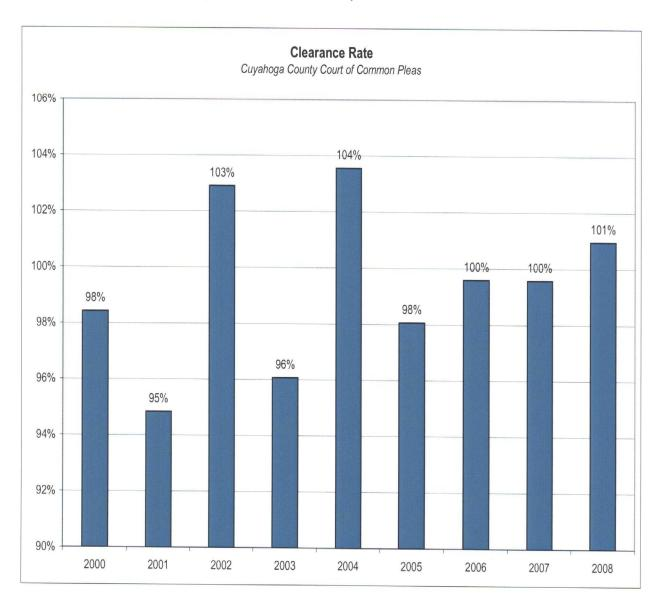


#### Pending Criminal Cases End of Period

The following chart represents the total number of cases pending at the end of the reporting period from 2000 – December 2008. Taking the total number of cases pending at the beginning of the period, adding all newly filed, re-activated and transferred in cases arrives at the total pending value. The total number of cases that have been terminated in the period are then subtracted from the total pending to give the value pending at the end of the period.



#### Clearance Rate



#### Arrest to Disposition Timeline

Arrest to disposition timeline is a method to measure how felony cases flow through the Cuyahoga County Criminal Justice System. By capturing how long a case takes to move from stage to stage, we can examine where problems may exist and where potential improvements in case processing can be made.

The source data was extracted from the Cuyahoga County Court of Common Pleas Case Management System. The overall population of sample data was based on cases terminated in a given month excluding cases that have gone through diversion programs. A case is defined as a defendant and all charges involved in a single incident. The time period for the extracted data is January thru December 2008.

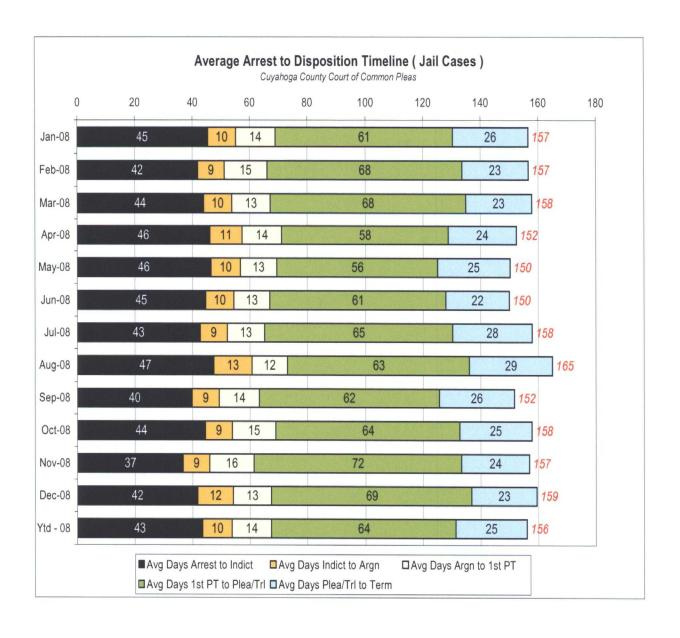
The stages examined were:

Arrest to Indictment
Indictment to Arraignment
Arraignment to 1<sup>st</sup> Pre-Trial
1<sup>st</sup> Pre-Trial to Plea/Trial
Plea/Trial to Termination

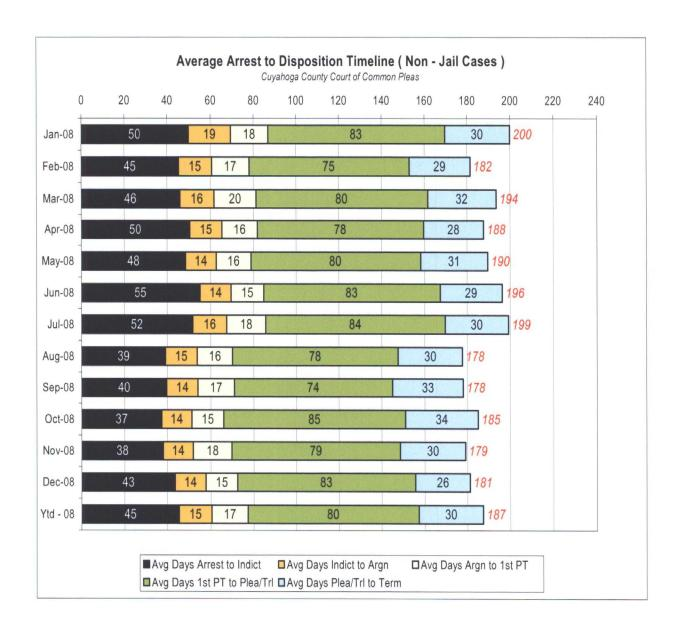
Due to the fact that each case may or may not have all of the stage date elements, a method to arrive at stage averages was applied. For a case to be included in the average for a stage there would need to be both dates for the given stage. A case would be included in the Arrest to Indictment stage if both arrest date and indictment date were available. This method was applied to each of the five stages. Next we calculated the total number of cases that met the date criteria for each of the ranges and also the total number of days between each date. To arrive at an average, the total number of days for each case in each range was calculated and divided by the total number of cases that met the date criteria. If a case had a time period or periods where the defendant was capiased or referred to the Psych Clinic, that amount of time was subtracted from the appropriate range.

The following three charts are for Jail, Non-Jail and combined Jail and Non-Jail cases. Jail and Non-Jail cases are defined by the status of the defendant at arraignment.

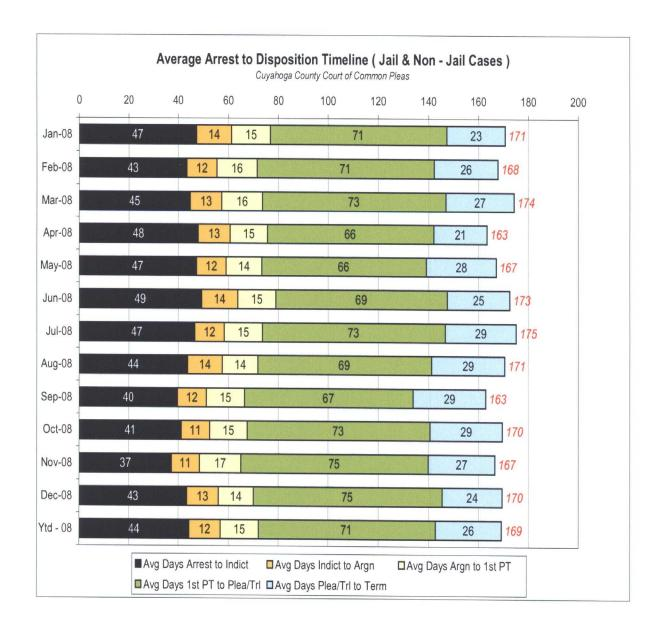
#### Average Arrest to Disposition Timeline (Jail Cases)



#### Average Arrest to Disposition timeline (Non-Jail Cases)

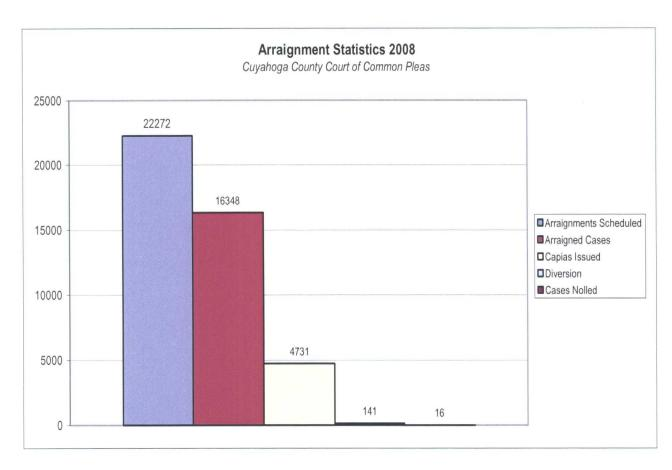


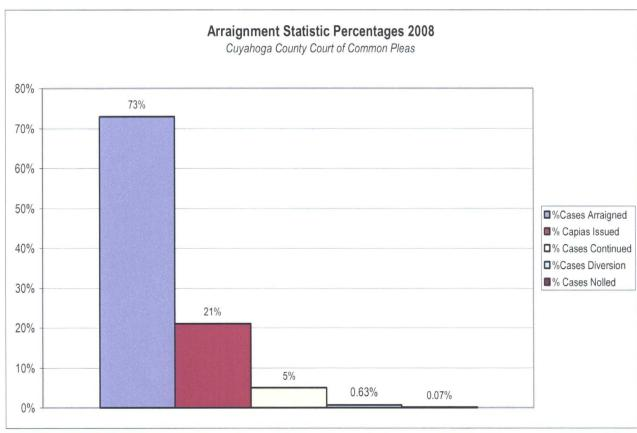
#### Average Arrest to disposition Timeline (Jail and Non-Jail Cases)



#### **Arraignment Statistics**

The arraignment statistics were provided by the Criminal Records Department. They are provided to give a representation of arraignment activity in the Court in 2008. These statistics include jail and non – jail arraignments.



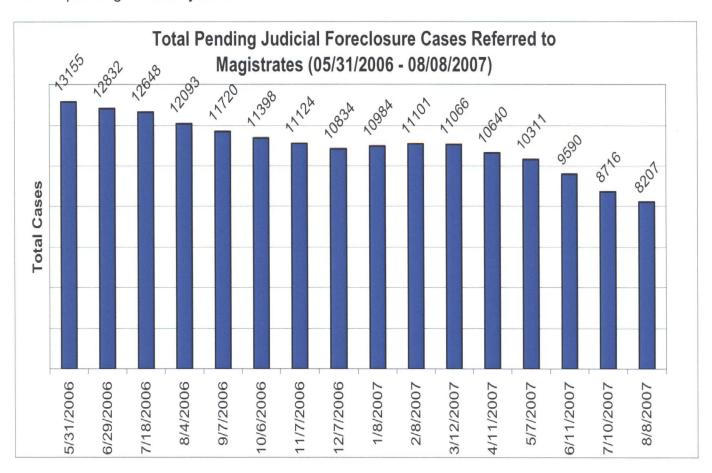


# Judicial Foreclosure Statistics 1

<sup>&</sup>lt;sup>1</sup> For clarification purposes, Foreclosure cases in this report are identified as Judicial Foreclosure filings (filing codes 1460 (Foreclosure Marsh. Of Lien), 1465(Tax Lien), 1466 (Tax Certificate), 1470 (Quiet Title), and 1480 (Partition)). These cases are different from Board of Revision Foreclosures, which are not reported here.

#### Total Pending Judicial Foreclosure Cases Referred to Magistrates (A)

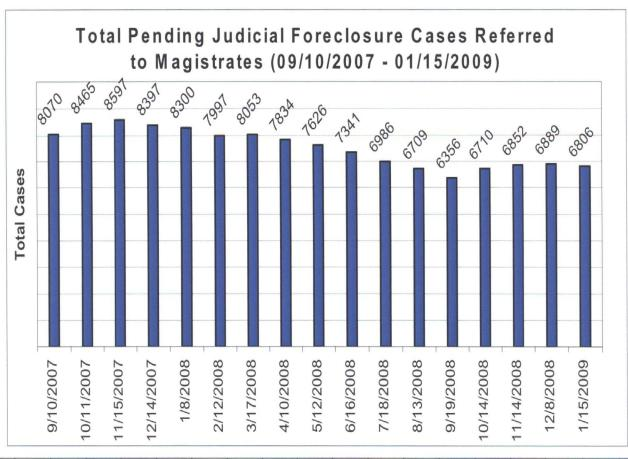
The following chart is a display of the total number of pending Judicial Foreclosure cases referred to the Magistrates on specific dates. The table below shows the number of these cases pending for each year since 1990.



	As of:	5/31/2006	6/29/2006	7/18/2006	8/4/2006	9/7/2006	10/6/2006	11/7/2006	12/7/2006	1/8/2007	2/8/2007	3/12/2007	4/11/2007	5/7/2007	6/11/2007	7/10/2007	8/8/2007
Year																	
1990		0	0	0	0	0	0	0	0	0	0	0	0	0	0	0	0
1991		0	0	0	0	0	1	1	1	1	1	1	0	0	0	0	0
1992		0	0	0	0	0	0	0	0	0	0	0	0	0	0	0	0
1993		0	0	0	0	0	0	0	0	0	0	0	0	0	0	1	1
1994		0	0	0	0	0	0	0	0	0	0	0	0	0	0	1	1
1995		0	0	1	1	1	1	1	0	0	0	0	0	0	0	0	0
1996		2	1	1	2	2	1	1	1	1	1	1	1	1	1	1	0
1997		1	1	1	0	0	0	0	0	0	0	0	0	0	0	0	0
1998		3	2	2	1	1	1	1	1	1	1	1	1	1	1	1	1
1999		13	12	12	9	9	9	6	5	4	3	1	2	1	0	0	0
2000		43	39	34	29	23	20	18	15	8	9	4	6	5	4	3	1
2001		122	107	99	87	76	70	54	49	43	37	31	28	23	15	11	9
2002		405	351	325	278	248	210	172	157	144	122	112	95	81	75	64	55
2003		702	602	549	482	414	361	304	262	238	212	197	182	159	130	105	94
2004		1788	1549	1380	1224	1047	922	802	663	552	482	435	380	331	283	224	196
2005		5653	5004	4603	4057	3529	2884	2428	1897	1611	1329	1169	945	855	712	508	418
2006		4423	5164	5641	5923	6370	6918	7336	7783	8360	7478	6591	5336	4568	3538	2588	1972
2007		0	0	0	0	0	0	0	0	21	1426	2523	3664	4286	4831	5209	5459
2008																	
Total		13155	12832	12648	12093	11720	11398	11124	10834	10984	11101	11066	10640	10311	9590	8716	8207

#### Total Pending Judicial Foreclosure Cases Referred to Magistrates (B)

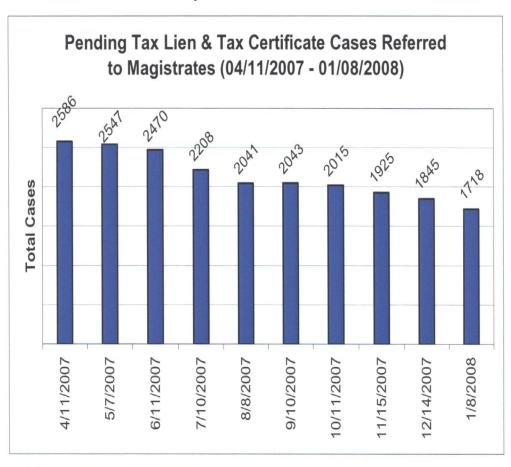
The following chart is a display of the total number of pending Judicial Foreclosure cases referred to the Magistrates on specific dates. The table below shows the number of these cases pending from each year since 1990.



	As of:	9/10/2007	10/11/2007	11/15/2007	12/14/2007	1/8/2008	2/12/2008	3/17/2008	4/10/2008	5/12/2008	6/16/2008	7/18/2008	8/13/2008	9/19/2008	10/14/2008	11/14/2008	12/8/2008	1/15/2009
Year																		
1990		0	0	0	0	0	0	0	0	0	0	0	0	0	0	0	0	0
1991		0	0	0	0	0	0	0	0	0	0	0	0	0	0	0	0	0
1992		0	0	0	0	0	0	0	0	0	0	0	0	0	0	0	0	0
1993		1	1	1	1	0	0	0	0	0	0	0	0	0	0	0	0	0
1994		1	1	1	1	0	0	0	0	0	0	0	0	0	0	0	0	0
1995		0	0	0	0	0	0	0	0	0	0	0	0	0	0	0	0	0
1996		0	0	0	0	0	0	0	0	0	0	0	0	0	0	0	0	0
1997		0	0	0	0	0	0	0	0	0	0	0	0	0	0	0	0	0
1998		1	1	1	1	0	0	0	0	0	0	0	0	0	0	0	0	0
1999		0	0	0	0	0	0	0	0	0	0	0	0	0	0	0	0	0
2000		1	1	1	2	2	2	2	2	0	0	0	0	0	0	2	2	2
2001		11	12	12	12	10	8	7	6	4	4	4	5	4	5	3	3	2
2002		48	51	47	45	37	34	22	21	20	18	15	14	9	9	8	6	3
2003		87	82	84	70	65	56	48	40	35	22	19	16	15	12	8	9	10
2004		174	160	163	144	134	111	90	80	74	58	53	47	35	29	24	20	22
2005		359	338	311	282	252	225	160	136	116	89	76	72	52	49	39	36	25
2006		1534	1341	1120	907	786	607	513	431	363	299	254	224	192	180	158	136	113
2007		5853	6477	6856	6932	6899	5504	4468	3533	2685	1975	1479	1183	903	830	667	565	443
2008						115	1450	2743	3585	4329	4876	5086	5148	5146	5596	5943	6112	6186
Total		8070	8465	8597	8397	8300	7997	8053	7834	7626	7341	6986	6709	6356	6710	6852	6889	6806

#### Pending Tax Lien & Certificate Cases Referred to Magistrates (A)

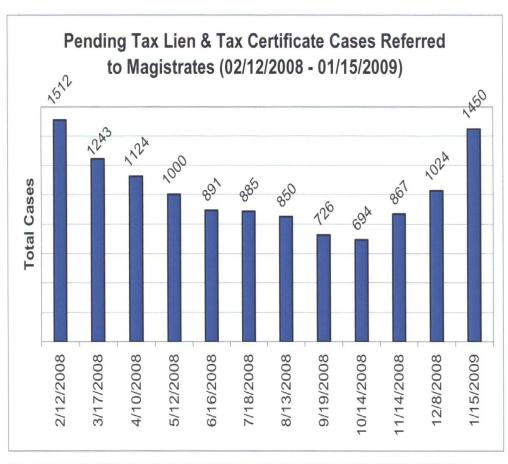
The following chart is a display of the number of pending tax Judicial Foreclosure cases referred to the Magistrates on specific dates. The table below shows the number of pending tax Judicial Foreclosure cases in each year since 1990.



	As of:	4/11/2007	5/7/2007	6/11/2007	7/10/2007	8/8/2007	9/10/2007	10/11/2007	11/15/2007	12/14/2007	1/8/2008
Year											
1990		0	0	0	0	0	0	0	0	0	0
1991		0	0	0	0	0	0	0	0	0	0
1992		0	0	0	0	0	0	0	0	0	0
1993		0	0	0	0	0	0	0	0	0	0
1994		0	0	0	0	0	0	0	0	0	0
1995		0	0	0	0	0	0	0	0	0	0
1996		1	1	1	1	0	0	0	0	0	0
1997		0	0	0	0	0	0	0	0	0	0
1998		1	1	1	1	1	1	1	1	1	0
1999		0	0	0	0	0	0	0	0	0	0
2000		1	1	1	1	0	0	0	0	0	0
2001		10	7	7	7	6	6	6	6	6	6
2002		45	41	37	35	33	32	31	29	28	24
2003		78	70	65	51	46	42	38	36	32	29
2004		231	203	189	148	135	122	108	104	94	83
2005		520	491	453	325	272	244	224	209	193	176
2006		1202	1150	1056	892	770	673	604	533	484	424
2007		497	582	660	747	778	923	1003	1007	1007	962
2008											14
Total		2586	2547	2470	2208	2041	2043	2015	1925	1845	1718

#### Pending Tax Lien & Certificate Cases Referred to Magistrates (B)

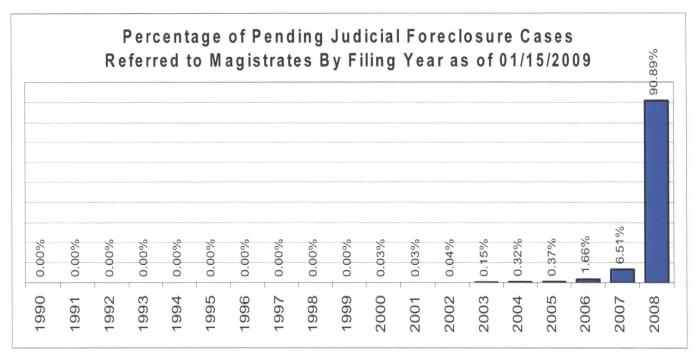
The following chart is a display of the number of pending tax Judicial Foreclosure cases referred to the Magistrates on specific dates. The table below shows the number of pending tax Judicial Foreclosure cases in each year since 1990.



	As of:	2/12/2008	3/17/2008	4/10/2008	5/12/2008	6/16/2008	7/18/2008	8/13/2008	9/19/2008	10/14/2008	11/14/2008	12/8/2008
Year												
1990		0	0	0	0	0	0	0	0	0	0	0
1991		0	0	0	0	0	0	0	0	0	0	0
1992		0	0	0	0	0	0	0	0	0	0	0
1993		0	0	0	0	0	0	0	0	0	0	0
1994		0	0	0	0	0	0	0	0	0	0	0
1995		0	0	0	0	0	0	0	0	0	0	0
1996		0	0	0	0	0	0	0	0	0	0	0
1997		0	0	0	0	0	0	0	0	0	0	0
1998		0	0	0	0	0	0	0	0	0	0	0
1999		0	0	0	0	0	0	0	0	0	0	0
2000		0	0	0	0	0	0	0	0	0	1	1
2001		5	4	4	4	4	4	4	3	4	3	3 5
2002		23	12	11	10	9	7	6	4	3	2	
2003		26	17	14	13	8	5	3	1	0	0	0
2004		69	51	44	39	26	24	21	14	9	8	5
2005		159	104	87	73	52	42	35	22	17	10	10
2006		344	274	219	175	136	118	95	70	60	52	50
2007		791	654	532	424	350	304	262	211	193	150	131
2008		95	127	213	262	306	381	424	401	408	641	819
Total		1512	1243	1124	1000	891	885	850	726	694	867	1024

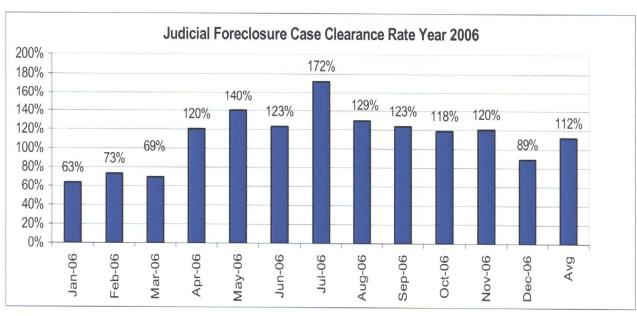
#### Percentage of Pending Judicial Foreclosure Cases By Filing Year

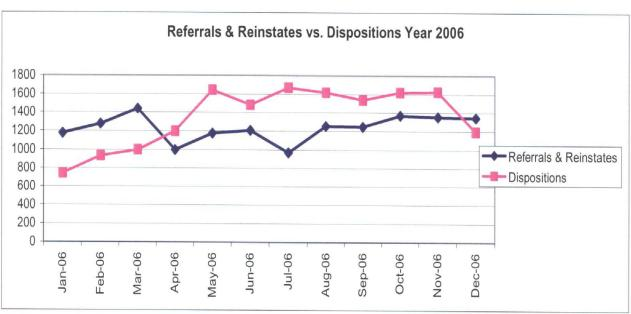
The following chart is a representation of the total number of pending Judicial Foreclosure cases by filing year expressed as a percentage on a specific date. The table below is the supporting data for this chart.



	As of:	11/14/2008 **	% of Total
Year			
1990		0	0.00%
1991		0	0.00%
1992		0 0 0 0 0 0 0 0 2 2	0.00%
1993		0	0.00%
1994		0	0.00%
1995		0	0.00%
1996		0	0.00%
1997		0	0.00%
1998		0	0.00%
1999		0	0.00%
2000		2	0.03%
2001		2	0.03%
2002		3	0.04%
2003		10	0.15%
2004		22	0.32%
2005		25	0.37%
2006		113	1.66%
2007		443	6.51%
2008		6186	90.89%
Total		6806	100.00%

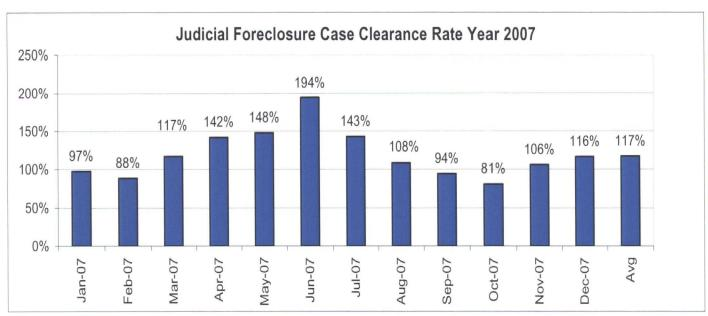
#### Judicial Foreclosure Clearance Rate Year 2006

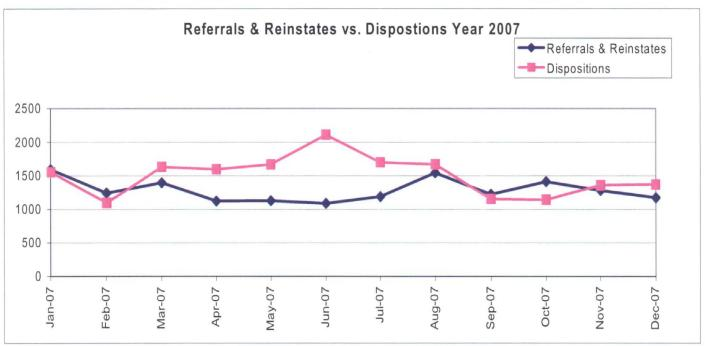




	Referrals & Reinstates	Dispositions	Clearance Rate
Jan-06	1173	743	63%
Feb-06	1275	933	73%
Mar-06	1439	996	69%
Apr-06	997	1198	120%
May-06	1173	1643	140%
Jun-06	1205	1482	123%
Jul-06	970	1669	172%
Aug-06	1252	1616	129%
Sep-06	1246	1537	123%
Oct-06	1367	1619	118%
Nov-06	1352	1624	120%
Dec-06	1343	1193	89%
Avg	1233	1354	112%
Total	14792	16253	

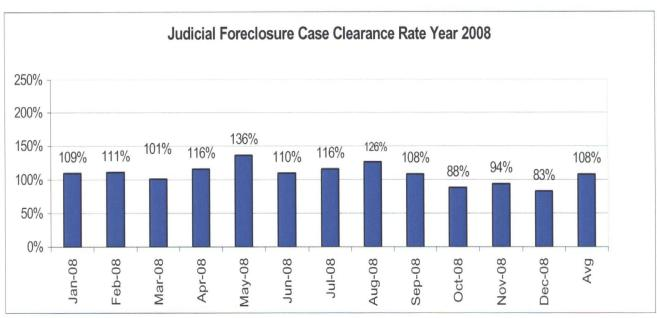
#### Judicial Foreclosure Clearance Rate Year 2007

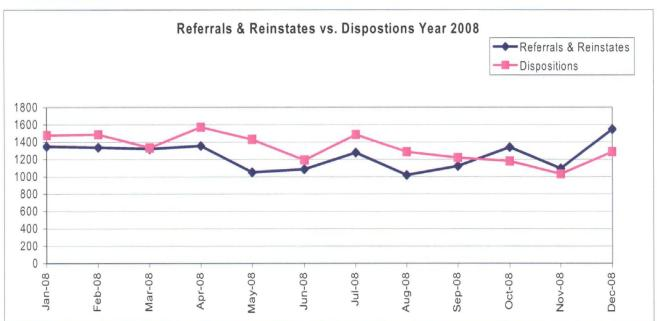




	Referrals & Reinstates	Dispositions	Clearance Rate
Jan-07	1591	1550	97%
Feb-07	1242	1095	88%
Mar-07	1393	1628	117%
Apr-07	1123	1592	142%
May-07	1126	1663	148%
Jun-07	1088	2109	194%
Jul-07	1187	1695	143%
Aug-07	1541	1666	108%
Sep-07	1222	1150	94%
Oct-07	1410	1138	81%
Nov-07	1280	1354	106%
Dec-07	1173	1365	116%
Avg	1281	1500	117%
Total	15376	18005	

#### Judicial Foreclosure Clearance Rate Year 2008

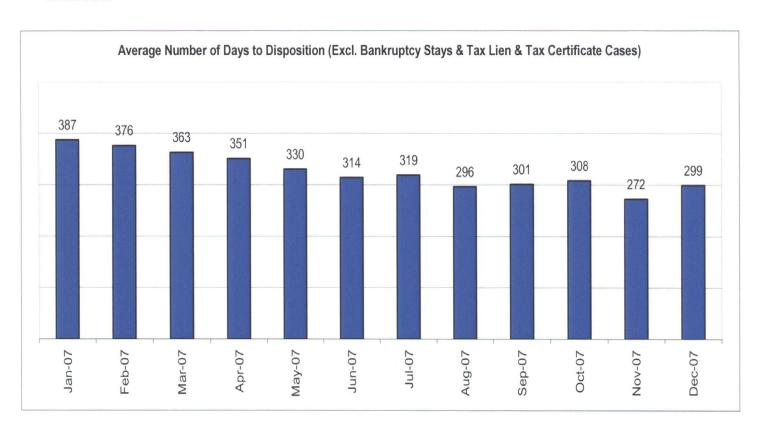


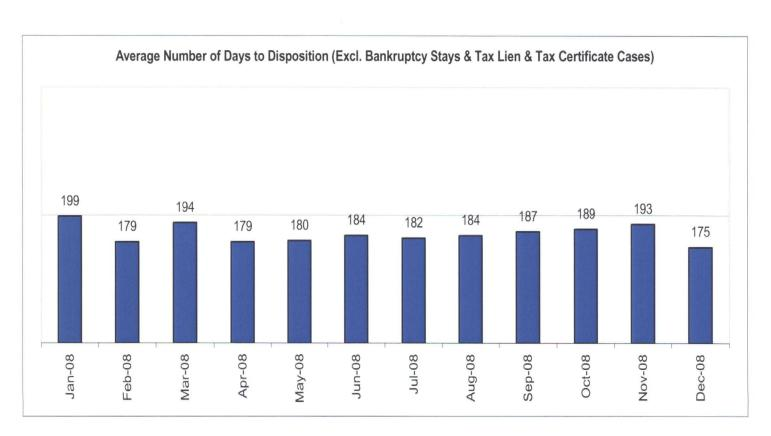


	Referrals & Reinstates	Dispositions	Clearance Rate
Jan-08	1346	1473	109%
Feb-08	1335	1483	111%
Mar-08	1317	1330	101%
Apr-08	1353	1567	116%
May-08	1048	1425	136%
Jun-08	1084	1188	110%
Jul-08	1276	1479	116%
Aug-08	1017	1283	126%
Sep-08	1121	1215	108%
Oct-08	1337	1177	88%
Nov-08	1093	1028	94%
Dec-08	1545	1282	83%
Avg	1239	1328	108%
Total	14872	15930	

#### Avg. Number of Days to Disp. (Excl. Bank. Stays & Tax Lien & Tax Cert.)

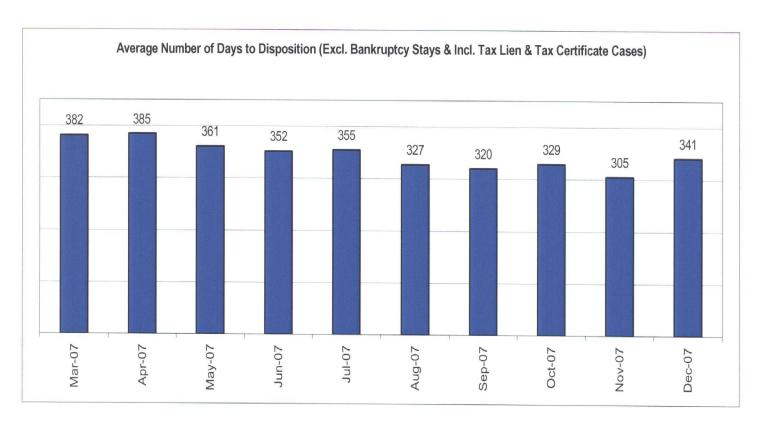
The average number of days to disposition is the number of days from filing to a final disposition entry being filed with the Clerk of Court. The data sample is based on all judicial foreclosure cases terminated by decree or dismissal (cases terminated by bankruptcy are not included) in a month. Each case is examined to determine the number of days between filing and termination with the periods that a case may have been in bankruptcy subtracted. Adding the total days of all of the cases minus bankruptcy periods and dividing by the total number of cases calculates the average. In the following chart, tax judicial foreclosure cases are excluded.

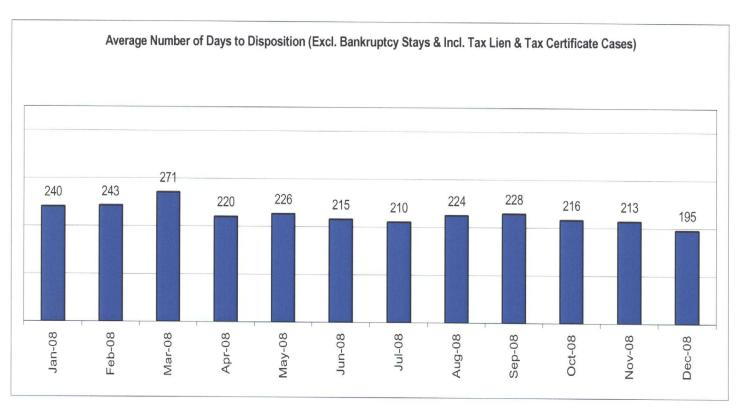




#### Avg. Number of Days to Disp. (Excl. Bank. Stays & Incl. Tax Lien & Tax Cert.)

The average number of days to disposition is the number of days from filing to a final disposition entry being filed with the Clerk of Court. The data sample is based on all Judicial Foreclosure cases terminated by decree or dismissal (cases terminated by bankruptcy are not included) in a month. Each case is examined to determine the number of days between filing and termination with the periods that a case may have been in bankruptcy subtracted. Adding the total days of all of the cases minus bankruptcy periods and dividing by the total number of cases calculates the average. In the following chart, all types of Judicial Foreclosure cases are included.

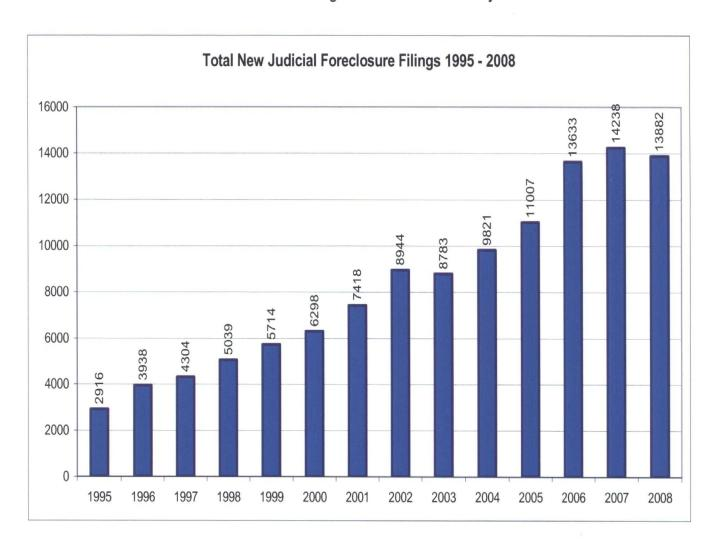




#### Total New Judicial Foreclosure Filings

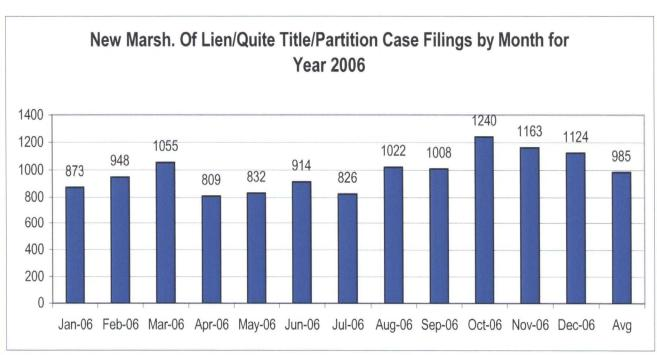
The following charts are provided as a historical view of new judicial foreclosure filings.

- 1. Total New Judicial Foreclosure Filings from 1995 2008
- 2. Total New Marsh of Lien/Quite Title/Partition Filings from 2006 2008 by Month
- 3. Total New Tax Lien & Tax Certificate Filings by Month for 2006 2008 by Month
- 4. Total New Judicial Foreclosure Filings from 2006 2008 by Month

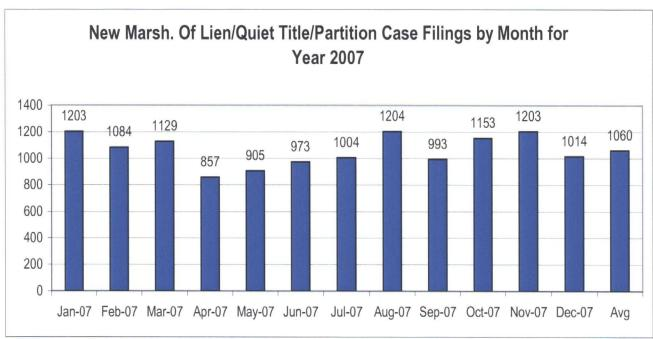


#### New Marsh of Lien./Quiet Title/Partition Filings by Month for 2006 - 2008 YTD

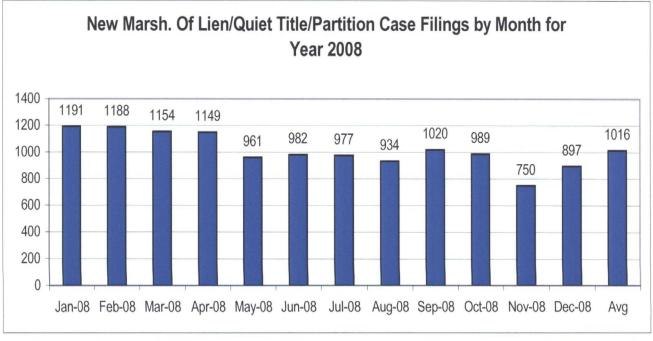






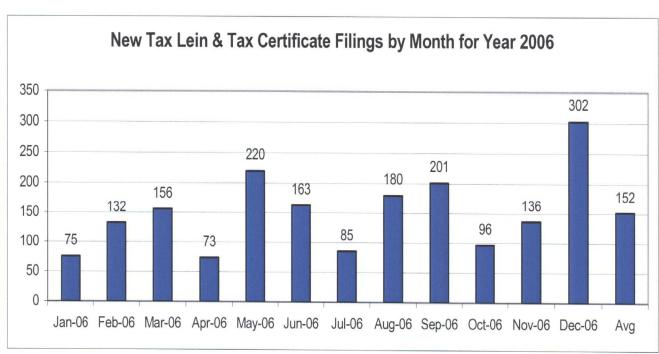


Month	# Filings
Jan-08	1191
Feb-08	1188
Mar-08	1154
Apr-08	1149
May-08	961
Jun-08	982
Jul-08	977
Aug-08	934
Sep-08	1020
Oct-08	989
Nov-08	750
Dec-08	897
Avg	1016
Total	12192



#### New Tax Lien & Certificate Filings by Month for Year 2006 – 2008 YTD

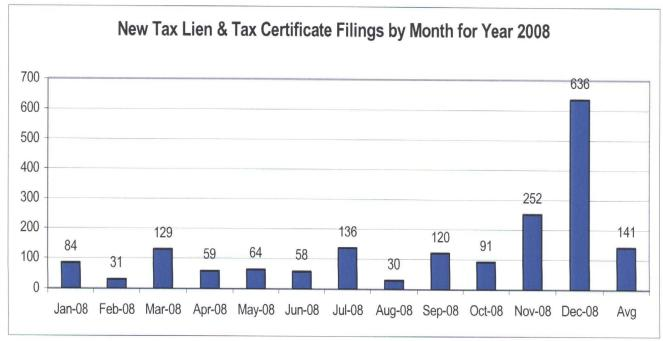






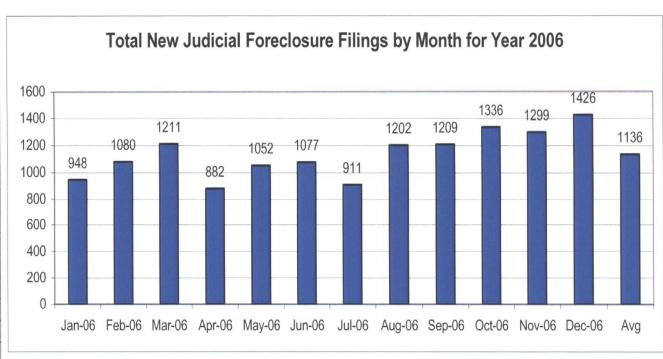


Month	# Filings
1 00	0.4
Jan-08	84
Feb-08	31
Mar-08	129
Apr-08	59
May-08	64
Jun-08	58
Jul-08	136
Aug-08	30
Sep-08	120
Oct-08	91
Nov-08	252
Dec-08	636
Avg	141
Total	1690

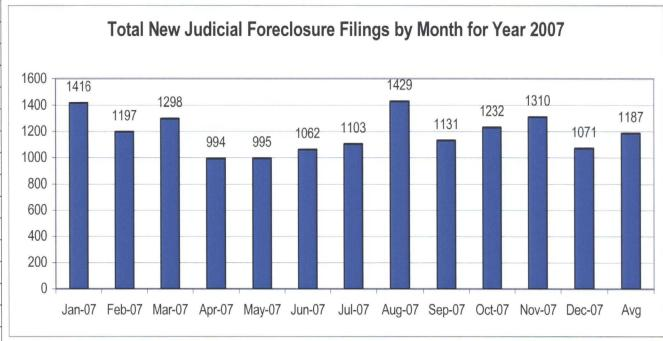


#### Total New Judicial Foreclosure Filings by Month for Year 2006 – 2008

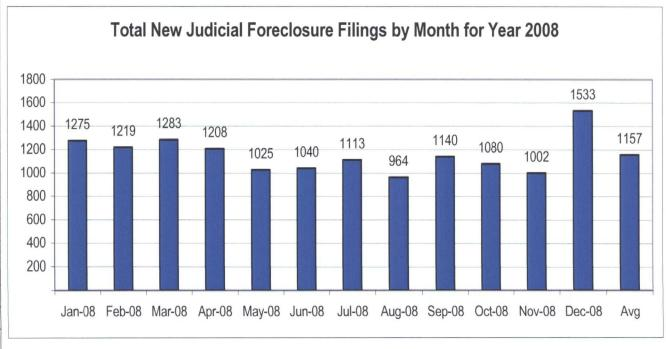
Month	#Filings
Jan-06	948
Feb-06	1080
Mar-06	1211
Apr-06	882
May-06	1052
Jun-06	1077
Jul-06	911
Aug-06	1202
Sep-06	1209
Oct-06	1336
Nov-06	1299
Dec-06	1426
Avg	1136
Total	13633







Month	# Filings
	4075
Jan-08	1275
Feb-08	1219
Mar-08	1283
Apr-08	1208
May-08	1025
Jun-08	1040
Jul-08	1113
Aug-08	964
Sep-08	1140
Oct-08	1080
Nov-08	1002
Dec-08	1533
Avg	1157
Total	13882



#### Magistrate's Monthly Report

The Magistrates' Monthly Report consists of 5 reports. Below is a description of each.

#### Magistrate's Monthly Supplemental Journal Entry Report (R415)

Retrieves total number of supplemental entries and Decrees of Confirmation of Sheriff's sale created during a specific period. A supplemental entry is any journal created by a magistrate, which does not close out a case. For example, any magistrate's order (MG) setting a hearing, any journal entry (JE) ruling on a motion, journals confirming Sheriff's sales, etc.).

#### Magistrate's Full Disposition Count by Magistrate Report (R413)

Retrieves total number of cases disposed of during a specific period. The dispositions are grouped by Magistrate and then broken down by the type of disposition (i. e. Default, Dismissed with Prejudice, Dismissed without Prejudice, etc.) This report can be printed three different ways. Including tax cases (Full Dispositions), excluding tax cases (Non-Tax Dispositions), and Tax cases only (Tax Dispositions).

#### Magistrate's Monthly Cases Referred/Reinstated Report (R418)

Retrieves newly field cases referred to the Magistrates Dept. and cases previously disposed by the Magistrates Dept. that are reinstated and re-referred to the magistrates. The cases are separated by Tax (filing code 1465; Tax Judicial Foreclosure & 1466; Tax Certificate Judicial Foreclosure) and Non-Tax (1460; Judicial Foreclosure Marsh. Of Lien, 1480; Partition, 1470; Quiet Title, misc. (i. e. 1391; Contract Other, etc.).

#### Magistrate's Monthly Hearing Totals Report (R3146)

Retrieves total number of hearings held during one month. The hearings are grouped by Magistrate and then broken down by what type hearing was held (i. e. Default, Pretrial, etc.).

#### Magistrate's Monthly Case Load Report (R3147)

Retrieves individual caseload totals for individual magistrates during a specific period. The cases are grouped by magistrate and then broken down by case type (i. e. tax judicial foreclosure, tax certificate judicial foreclosure and non-tax judicial foreclosure).

DATE: 02/13/2009 TIME: 9:56 AM OFFICE OF THE MAGISTRATES
MAGISTRATE'S MONTHLY SUPPLEMENTALS BY CASE
REPORTING PERIOD: DECEMBER 2008

PAGE: 1 CMSR415D

<b>SUPPLEMENTALS</b>		
BUCHA		402
AUGUSTYN		287
LUCAS		201
KLEIN		482
GAUNTNER		467
CUTHBERT		385
JACKSON		410
GONZALEZ		455
DYKE		355
BAKER		410
HALL		8
OLSZTYN		531
WEISS		202
HIPPLEY		238
VOZAR		389
UNACCOUNTED	FOR	0
	TOTAL	5222
<b>CONFIRMATIONS</b>		
	TOTAL	497

#### OFFICE OF THE MAGISTRATES

#### **Full Disposition Count by Magistrate**

REPORTING PERIOD: FROM 12/01/2008 TO 12/31/2008

Decrees

**Defaults** 

Court Trial

Other

Dismissals

Bankruptcy

Ref. Vacated

**Grand Total** 

PAGE: 1 CMSR413

Total MagID Dispose Type Tax Cert. Tax Treas. **KCA** Bank Def Dism Ref. Vacate **Court Trial** Other MAG'S TOTAL <u>111</u> **GDB** Bank Def Dism Ref. Vacate Court Trial Other MAG'S TOTAL <u>69</u> SMB Bank Def Dism Ref. Vacate Court Trial Other MAG'S TOTAL <u>67</u> ARC Bank Def Dism Ref. Vacate **Court Trial** Other MAG'S TOTAL  $\mathbf{0}$ <u>94</u> JTD Bank Def Dism Ref. Vacate **Court Trial** Other MAG'S TOTAL <u>107</u> **TMG** Bank Def Dism Ref. Vacate **Court Trial** Other MAG'S TOTAL TG Bank Def Dism Ref. Vacate **Court Trial** Other MAG'S TOTAL <u>199</u> KH Bank Def Dism 

DATE: 01/15/2009

TIME: 9:56 AM

F	R(	<b>)</b> \
	-	_

# OFFICE OF THE MAGISTRATES Full Disposition Count by Magistrate REPORTING PERIOD: FROM 12/01/2008 TO 12/31/2008

PAGE: 2 CMSR413

]	MagID	Dispose Type	Tax Cert.	Tax Treas.	Total
		Ref. Vacate	0	0	0
		Court Trial	0	0	0
,	MACIETA	Other	0	0	8
	MAG'S TO	<u> </u>	0	0	<u>87</u>
	JLJ				
		Bank Def	0	0	9
		Dism	0	0	48 37
		Ref. Vacate	0	0	0
		Court Trial	0	0	0
,	MA CHO TO	Other	0	0	11
	MAG'S TO	JIAL 	0	0	<u>105</u>
1	MK				
		Bank	0	0	7
		Def Dism	0	0	30 48
		Ref. Vacate	0	0	0
		Court Trial	0	0	0
		Other	0	0	2
	MAG'S TO	OTAL .	0	0	<u>87</u>
]	PL				
		Bank Def	0 6	0	0
		Dism	5	0 5	6 10
		Ref. Vacate	0	0	0
		Court Trial	0	0	0
,	MACIGITA	Other	4	39	43
	MAG'S TO	<u>JIAL</u>	15	44	<u>59</u>
(	CEO				
		Bank Def	0	0	8 54
		Dism	0	0	45
		Ref. Vacate	0	0	0
		Court Trial	0	0	0
,	MAG'S TO	Other	0	0	8
<u> </u>	MAG 5 TO	<u> </u>	0	0	<u>115</u>
7	ГJV			_	200
		Bank	0	0	9
		Def Dism	0 1	0	3 26
		Ref. Vacate	0	0	0
		Court Trial	0	0	0
	A CALCULO TO	Other	0	0	3
	MAG'S TO	JIAL	1	0	<u>41</u>
(	CW				<i>Q</i>
		Bank Def	1 5	1 1	2
		Dism	11	17	28
		Ref. Vacate	0	0	0
		Court Trial	0	0	0
	MA CHO TO	Other	1	33	34
1	MAG'S TO	DIAL	18	52	<u>70</u>

DATE: 01/15/2009

TIME: 9:56 AM

**DATE**: 01/15/2009 **TIME**: 09:56 AM

OFFICE OF THE MAGISTRATES
MAGISTRATE'S MONTHLY REF/REIN CASES
FROM 12/01/2008 TO 12/31/2008

CMSR418

MAGISTRATE		NEW REFERRALS			REINSTATED			
	Tax Treas.	Tax Cert.	Non-Tax	Total	Tax Treas.	Tax Cert.	Non-Tax	Total
AUGUSTYN/KEVIN/C	0	0	49	49	0	0	2	2
BAKER/GAIL/D	0	0	66	66	0	0	5	5
BUCHA/STEPHEN/M	0	0	53	53	0	0	4	4
CUTHBERT/AMY/R	0	0	73	73	0	0	5	5
DYKE/JOHN/T	17	8	82	107	0	0	4	4
GAUNTNER/TIMOTHY/M	0	0	65	65	0	0	6	6
GONZALEZ/TRACEY/	0	0	74	74	0	0	18	18
HIPPLEY/KEVIN/	0	0	92	92	0	0	6	6
JACKSON/JIM/L	0	0	110	110	0	0	10	10
KLEIN/MONICA/	0	0	71	71	0	0	9	9
LUCAS/PAUL/	187	69	0	256	2	2	0	4
OLSZTYN/CHRISTOPHER/E	0	0	81	81	0	0	17	17
VOZAR/THOMAS/J	13	4	81	98	0	0	2	2
WEISS/CAROL/	170	88	0	258	0	0	0	0
TOTAL	387	169	897	1453	2	2	88	92
COMBINED TOTAL 154	15							

### OFFICE OF THE MAGISTRATES MAG MONTHLY HEARING TOTALS

DATE: 01/15/2009

TIME: 09:56 AM

Reporting Period: December 2008

PAGE: 1 CMSR3146

07.30 AM		Reporting Feriou. Deten	1001 2000
		Monthly Hearing Total	986
AUGUSTYN			
Default Hearings	53		
Tax Hearings	0		
Pretrials	5		
TOTAL:	58		
	56		
BAKER Default Haarings	02		
Default Hearings Tax Hearings	82 0		
Pretrials	6		
TOTAL:	88		
BUCHA			
Default Hearings	50		
Tax Hearings	0		
Pretrials	16		
TOTAL:	66		
CUTHBERT			
Default Hearings	44		
Tax Hearings	0		
Pretrials	10		
TOTAL:	54		
DYKE			
Default Hearings	57		
Tax Hearings	0		
Pretrials	8		
TOTAL:	65		
GAUNTNER			
Default Hearings	59		
Tax Hearings	0		
Pretrials	12		
TOTAL:	71		
CONTAINT			
GONZALEZ	66		
Default Hearings	66 0		
Tax Hearings Pretrials	2		
TOTAL:	68		
HIPPLEY	,		
Default Hearings	69		
Tax Hearings Pretrials	0 7		
Premais			
TOTAL:	76		
JACKSON			
Default Hearings	61		
Tax Hearings	0		
Pretrials	20		
TOTAL:	81		
KLEIN			
Default Hearings	50		
Tax Hearings	0		
Pretrials	10		

#### OFFICE OF THE MAGISTRATES MAG MONTHLY HEARING TOTALS

DATE: 01/15/2009 TIME: 09:56 AM Reporting Period: December 2008

PAGE: 2 CMSR3146

TOTAL:	60
LUCAS	
Default Hearings	0
Tax Hearings	32
Pretrials	13
TOTAL:	45
OLSZTYN	
Default Hearings	85
Tax Hearings	0
Pretrials	13
TOTAL:	98
VOZAR	
Default Hearings	87
Tax Hearings	0
Pretrials	6
TOTAL:	93
WEISS	
Default Hearings	32
Tax Hearings	29
Pretrials	2
TOTAL:	63

DATE: 01/15/2009 TIME: 9:57 AM Office of the Magistrates Magistrate's Monthly Case Load MONTH: DECEMBER 2008

PAGE: 1 CMSR3147

Magistrate Name	Non Tax Total	Tax Cert.	Tax Treas.	Total Tax	<b>Total Cases</b>
AUGUSTYN	214	1	0	1	215
AKER	493	0	0	0	493
UCHA	316	0	0	0	316
UTHBERT	449	0	0	0	449
YKE	353	14	26	40	393
AUNTNER	356	0	0	0	356
ONZALEZ	541	0	0	0	541
ALL	1	0	0	0	1
IPPLEY	669	0	0	0	669
CKSON	598	0	0	0	598
LEIN	546	0	0	0	546
UCAS	6	258	429	687	693
LSZTYN	454	0	1	1	455
OZAR	667	7	24	31	698
EISS	5	229	381	610	615
Non	Tax Total: 5668 Ce	ert.Tax Total: 509	Tax Treas. Total: 861	Total Tax: 1370	Total Cases: 7038

#### Report CMSR1062 - Judicial Foreclosure Statistics by Judge

Report CMSR1062 provides a list of judicial foreclosure case activity for each Judge. The report identifies how many cases were pending at the beginning of the period. The new cases filed and cases that were transferred in or reactivated are added to the number pending at the beginning of the period. It then shows the type and number of terminations for the period. The total terminations are subtracted from the total pending which provides the pending at the end of the period.

DATE: 01/15/2009 TIME: 10:04 AM

FRIEDMAN, STUART A

Foreclosure Statistics by Judge Reporting Period: December 2008

PAGE: 1 CMSR1062

Judge						
AMBROSE, DICK Pending at Beg of Period 200		New Cases Filed 41	Cases Tr	ansferred In / Reactiv 7	vated	Total 248
Terminations Bankruptcy 3	Default 18	RefVacated 0	Court Trial	Dismiss 14	Other 4	Total
				Total Pending at E	nd of Period	209
BURNSIDE, JANET R Pending at Beg of Period 220 Terminations		New Cases Filed 40	Cases Tr	ansferred In / Reactiv 5	vated	Total 265
Bankruptcy 4	Default 20	RefVacated 0	Court Trial 0	Dismiss 14	Other 11	Total
				Total Pending at E	nd of Period	216
CALLAHAN, KENNETH R Pending at Beg of Period 231 Terminations		New Cases Filed 44	Cases Tr	ansferred In / Reactiv 5	vated	Total 280
Bankruptcy 1	Default 10	RefVacated 0	Court Trial 0	Dismiss 16	Other 3	Total
				Total Pending at E	nd of Period	250
CORRIGAN, BRIAN J Pending at Beg of Period 254 Terminations		New Cases Filed Cases Transferred In / Reactivated 49 5				Total 308
Bankruptcy 2	Default 24	RefVacated 0	Court Trial	Dismiss 16	Other 8	Total
				Total Pending at E	nd of Period	258
CORRIGAN, PETER J Pending at Beg of Period 198 Terminations		New Cases Filed 52	Cases Tr	ansferred In / Reactiv	rated	Total 253
Bankruptcy 0	Default 16	RefVacated 0	Court Trial	Dismiss 16	Other 9	Total 41
				Total Pending at E	nd of Period	212
DONNELLY, MICHAEL P Pending at Beg of Period 235 Terminations		New Cases Filed 36	Cases Tr	rated	Total 276	
Bankruptcy 1	Default 17	RefVacated 0	Court Trial 0	Dismiss 6	Other 7	Total
				Total Pending at E	nd of Period	245
FRIEDLAND, CAROLYN B Pending at Beg of Period 186		New Cases Filed 50	Cases Tr	ansferred In / Reactiv 2	rated	Total 238
Terminations Bankruptcy 2	Default 27	RefVacated 0	Court Trial	Dismiss 13	Other 7	Total 49
				Total Pending at E	nd of Period	189

DATE: 01/15/2009 TIME: 10:04 AM

MASON, LANCE T

Foreclosure Statistics by Judge Reporting Period: December 2008

PAGE: 2 CMSR1062

Judge							
Pending at Beg of Period 273 Terminations			New Cases Filed 56	Cases Tra	Total		
Terminations	Bankruptcy 3	Default 23	RefVacated 0	Court Trial 0	Dismiss 8	Other 10	Total
					Total Pending at E	nd of Period	287
	Beg of Period 261		New Cases Filed 49	Cases Tra	ansferred In / Reactiv 2	rated	Total
Terminations	Bankruptcy 2	Default 2	RefVacated 0	Court Trial 0	Dismiss 12	Other 3	Tota
					Total Pending at E	nd of Period	293
GALLAGHER, EILEEN A Pending at Beg of Period 171 Terminations			New Cases Filed 44	Cases Tra	ansferred In / Reactiv 0	rated	Total
	Bankruptcy 3	Default 33	RefVacated 0	Court Trial 0	Dismiss 19	Other 4	Total
					Total Pending at E	nd of Period	156
GALLAGHER, EILEEN T Pending at Beg of Period 220		New Cases Filed 45		Cases Transferred In / Reactivated 12			Tota 277
Terminations	Bankruptcy 2	Default 21	RefVacated 0	Court Trial	Dismiss 11	Other 15	Total
					Total Pending at E	nd of Period	228
GALLAGHER, HOLLIE Pending at Terminations	L Beg of Period 198		New Cases Filed 48	Cases Tra	nsferred In / Reactiv	rated	Tota
Terminations	Bankruptcy 5	Default 22	RefVacated 0	Court Trial 0	Dismiss 15	Other 7	Total
					Total Pending at E	nd of Period	208
GAUL, DANIEL Pending at Terminations	Beg of Period 309		New Cases Filed 48	Cases Tra	nsferred In / Reactiv 1	rated	Total
Terminations	Bankruptcy 4	Default 3	RefVacated 0	Court Trial 0	Dismiss 13	Other 7	Total
				A 10	Total Pending at E	nd of Period	331
	TH Beg of Period 210		New Cases Filed 46	Cases Tra	nsferred In / Reactiv 8	rated	Total 264
Terminations	Bankruptcy 3	Default 7	RefVacated 0	Court Trial 0	Dismiss 17	Other 4	Tota
					Total Pending at E	- 1 - CD 1	233

DATE: 01/15/2009 TIME: 10:04 AM

MCMONAGLE, TIMOTHY E

Foreclosure Statistics by Judge Reporting Period: December 2008

PAGE: 3 CMSR1062

Judge									
Pending at Beg of Period 229 Terminations			New Cases Filed 48	Cases Tr	Total 281				
Terminations	Bankruptcy 2	Default 15	RefVacated 0	Court Trial					
					Total Pending at E	and of Period	250		
	t Beg of Period 222		New Cases Filed 35	Cases Tr	ansferred In / Reactiv 5	vated	Total 262		
Terminations	Bankruptcy 2	Default 11	RefVacated 0	Court Trial	Dismiss 8	Other 7	Total 28		
					Total Pending at E	and of Period	234		
	CCAFFERTY, BRIDGET M Pending at Beg of Period New Cases Filed Cases Transferred In / Reactivated 152 48 3		vated	Total 203					
Tommatoni	Bankruptcy 4	Default 16	RefVacated 0	Court Trial 0	Dismiss 11	Other 4	Total		
					Total Pending at E	and of Period	168		
MCCORMICK, TIMOTHY Pending at Beg of Period 162			New Cases Filed 42	Cases Transferred In / Reactivated 4			Total		
Terminations Bankruptcy 1		Default 30	RefVacated 0	Court Trial	Dismiss 19	Other 8	Total		
					Total Pending at E	nd of Period	150		
	R Beg of Period 59		New Cases Filed	Cases Tr	ansferred In / Reactiv	rated	Total		
Terminations	Bankruptcy 0	Default 9	RefVacated 0	Court Trial	Dismiss 1	Other 1	Total		
					Total Pending at E	nd of Period	66		
	Beg of Period 178		New Cases Filed 45	Cases Tr	ansferred In / Reactiv	rated	Total 235		
Terminations	Bankruptcy 0	Default 23	RefVacated 0	Court Trial	Dismiss 10	Other	Total 46		
					Total Pending at E	nd of Period	189		
	RD J Beg of Period 208		New Cases Filed 45	Cases Tr	ansferred In / Reactiv	rated	Total 255		
Terminations	Bankruptcy 3	Default 14	RefVacated 0	Court Trial	Dismiss 18	Other 3	Total		
					Total Pending at E		217		

DATE: 01/15/2009 TIME: 10:04 AM

SUSTER, RONALD

Foreclosure Statistics by Judge Reporting Period: December 2008

PAGE: 4 CMSR1062

Judge							
Pending at Beg of Period 255 Terminations			New Cases Filed 35	Cases Tra	Total 297		
Terminations	Bankruptcy 4	Default 36	RefVacated 0	Court Trial	Dismiss 23	Other 8	Total
					Total Pending at E	nd of Period	226
_	Beg of Period 179		New Cases Filed 42	Cases Tra	ansferred In / Reactiv	rated	Total 224
Terminations	Bankruptcy 3	Default 2	RefVacated 0	Court Trial 1	Dismiss 6	Other 4	Total
					Total Pending at E	nd of Period	208
RUSSO, JOHN J Pending at Beg of Period 180 Terminations			New Cases Filed 53	Cases Transferred In / Reactivated 3			Total 236
	Bankruptcy 1	Default 19	RefVacated 0	Court Trial 0	Dismiss 14	Other 3	Total
					Total Pending at E	nd of Period	199
USSO, JOSEPH D Pending at Beg of Period 178			New Cases Filed 52	Cases Tra	rated	Total 234	
Terminations Bankruptcy 2		Default 15	RefVacated 0	Court Trial	Dismiss 7	Other 2	Total
					Total Pending at E	nd of Period	208
	Beg of Period 176		New Cases Filed 45	Cases Tra	nnsferred In / Reactiv	rated	Total 222
Terminations	Bankruptcy 3	Default 14	RefVacated 0	Court Trial 0	Dismiss 9	Other 4	Total
					Total Pending at E	nd of Period	192
·	RET Beg of Period 99		New Cases Filed 44	Cases Tra	ansferred In / Reactiv	rated	Total 144
Terminations	Bankruptcy 0	Default 17	RefVacated 0	Court Trial 0	Dismiss 8	Other 4	Total 29
		1			Total Pending at E	nd of Period	115
	ICKI Beg of Period 216		New Cases Filed 36	Cases Tra	ansferred In / Reactiv	rated	Total 252
Terminations	Bankruptcy 1	Default 9	RefVacated 0	Court Trial 0	Dismiss 4	Other 4	Total
					Total Pending at E	1 CD : 1	234

DATE: 01/15/2009 TIME: 10:04 AM Foreclosure Statistics by Judge Reporting Period: December 2008

PAGE: 5 CMSR1062

Judge									
Pending at Beg of Period 241			New Cases Filed 46	Cases Tr	Cases Transferred In / Reactivated 5				
Terminations	Bankruptcy 3	Default 65	RefVacated 0	Court Trial 0	Dismiss 11	Other 16	Total 95		
					Total Pending at E	nd of Period	197		
	at Beg of Period 264		New Cases Filed 54	Cases Tr	ansferred In / Reactiv 1	rated	Total 319		
Terminations	Bankruptcy 1	Default 16	RefVacated 0	Court Trial 0	Dismiss 13	Other 3	Total 33		
					Total Pending at E	nd of Period	286		
SUTULA, KATHLEEN Pending Terminations	I ANN at Beg of Period 174		New Cases Filed 52	Cases Tr	es Transferred In / Reactivated		Total 229		
	Bankruptcy 2	Default 20	RefVacated 0	Court Trial 0	Dismiss 8	Other 5	Total 35		
	Total Pending at End of Pe					nd of Period	194		
	at Beg of Period 228		New Cases Filed 42	Cases Tr	ansferred In / Reactiv 2	rated	Total 272		
Terminations	Bankruptcy 2	Default 11	RefVacated 0	Court Trial	Dismiss 13	Other 7	Total 34		
					Total Pending at E	nd of Period	238		
	at Beg of Period 197		New Cases Filed Cases Transferred In / Reactivated 47 3				Total 247		
Terminations	Bankruptcy 4	Default 8	RefVacated 0	Court Trial 0	Dismiss 12	Other 8	Total 32		
					Total Pending at E	nd of Period	215		
VILLANUEVA, JOSE` A Pending at Beg of Period 265			New Cases Filed 58	Cases Tra	ansferred In / Reactiv	ated	Total 326		
Terminations	Bankruptcy 6	Default 24	RefVacated 0	Court Trial	Dismiss 24	Other	Total 63		
					Total Pending at E	nd of Period	263		

# Monthly Summary

# MONTHLY SUMMARY

## December 2008

		AS	SIGNE	ED	JUR	RY TRIA	LS			PEN.	DING		+
NAME	PEND	CV	CR	TOTAL	CV	CR 7	TOTAL	DISP	CV	FR	CR	TOTAL	-
Dick Ambrose	674	110	56	166	1	2	3	123	345	207	165	717	- 43
Janet R. Burnside	669	106	51	157	0	0	0	143	329	219	135	683	- 14
Kenneth R. Callahan	724	108	73	181	2	0	2	143	325	280	157	762	- 38
Brian J. Corrigan	853	103	48	151	0	0	0	119	439	257	189	885	- 32
Peter J. Corrigan	649	106	49	155	0	1	1	129	318	232	125	675	- 26
Michael P. Donnelly	688	107	49	156	0	4	4	125	365	256	98	719	- 31
Carolyn B. Friedland	732	102	50	152	1	2	3	144	343	203	194	740	- 8
Stuart A. Friedman	843	105	46	151	1	0	1	143	329	298	224	851	- 8
Nancy A. Fuerst	684	108	54	162	0	2	2	136	295	293	122	710	- 26
Eileen A. Gallagher	748	102	50	152	0	1	1	171	382	194	153	729	+ 19
Eileen T. Gallagher	690	118	24	142	0	3	3	121	340	225	146	711	- 21
Hollie L. Gallagher	649	114	21	135	0	2	2	134	303	211	136	650	- 1
Daniel Gaul	848	102	61	163	0	1	1	98	342	352	219	913	- 65
Judith Kilbane Koch	760	105	50	155	0	0	0	156	413	233	113	759	+ 1
Lance T. Mason	759	108	62	170	0	1	1	110	383	249	187	819	- 60
David T. Matia	631	109	58	167	1	0	1	122	322	233	121	676	- 45
Bridget M. McCafferty	382	103	44	147	0	1	1	130	144	155	100	399	- 17
Timothy McCormick	731	107	41	148	1	2	3	151	427	150	151	728	+ 3
Nancy R. McDonnell	158	27	18	45	0	0	0	31	65	74	33	172	- 14
Timothy J. McGinty	609	123	73	196	0	2	2	253	279	189	84	552	+ 57
Richard J. McMonagle	736	103	57	160	0	0	0	120	417	218	141	776	- 40
Timothy E. McMonagle	732	106	40	146	1	0	1	180	360	226	112	698	+ 34
John P. O'Donnell	579	101	39	140	0	2	2	109	294	208	108	610	- 31
John J. Russo	575	111	48	159	0	1	1	129	303	198	104	605	- 30
Joseph D. Russo	827	105	43	148	0	0	0	122	365	206	282	853	- 26
Michael J. Russo	653	105	52	157	0	2	2	158	301	191	160	652	+ 1
Nancy Margaret Russo	422	107	42	149	0	0	0	121	233	134	83	450	- 28
Shirley Strickland Saffold	699	97	49	146	0	1	1	119	308	234	184	726	- 27
Ronald Suster	736	110	51	161	1	1	2	185	304	200	208	712	+ 24
John D. Sutula	898	105	38	143	0	3	3	142	401	284	214	899	- 1
Kathleen Ann Sutula	577	110	45	155	0	2	2	129	267	193	143	603	- 26
Joan Synenberg	821	103	51	154	1	1	2	138	428	264	145	837	- 16
Steven J. Terry	832	104	47	151	1	2	3	118	395	218	252	865	- 33
José A. Villanueva	890	103	30	133	0	2	2	155	453	285	130	868	+ 22
TOTALS	23458	3543	1610	5153	11	41	52	4607	11317	7569	5118	24004	- 546

# Year to Date Summary

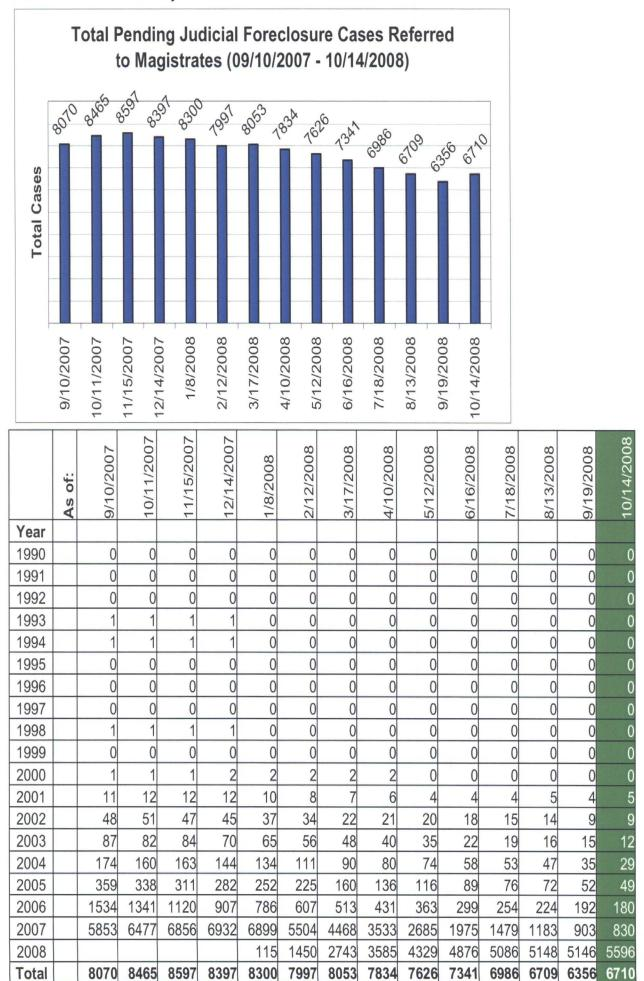
# SUMMARY FOR THE COURT January - December 2008

		AS	SSIGNI	ED	JUR	Y TRL	ALS			PEN.	DING		+
NAME	PEND	CV	CR	TOTAL	CV		TOTAL	DISP	CV	FR	CR	TOTAL	-
Dick Ambrose	798	1139	629	1768	6	20	26	1849	345	207	165	717	+ 81
Janet R. Burnside	785	1111	557	1668	6	11	17	1770	329	219	135	683	+ 102
Kenneth R. Callahan	840	1099	605	1704	7	9	16	1782	325	280	157	762	+ 78
Brian J. Corrigan	926	1102	533	1635	9	5	14	1676	439	257	189	885	+ 41
Peter J. Corrigan	800	1122	576	1698	11	19	30	1823	318	232	125	675	+ 125
Michael P. Donnelly	754	1117	647	1764	2	21	23	1799	365	256	98	719	+ 35
Carolyn B. Friedland	758	1114	582	1696	7	11	18	1714	343	203	194	740	+ 18
Stuart A. Friedman	841	1108	675	1783	5	3	8	1773	329	298	224	851	- 10
Nancy A. Fuerst	717	1111	589	1700	4	11	15	1707	295	293	122	710	+ 7
Eileen A. Gallagher	825	1111	546	1657	5	9	14	1753	382	194	153	729	+ 96
Eileen T. Gallagher	718	. 1278	494	1772	7	25	32	1779	340	225	146	711	+ 7
Hollie L. Gallagher	767	1130	523	1653	9	16	25	1770	303	211	136	650	+ 117
Daniel Gaul	989	1085	640	1725	6	11	17	1801	342	352	219	913	+ 76
Judith Kilbane Koch	943	1108	537	1645	2	6	8	1829	413	233	113	759	+ 184
Lance T. Mason	937	1137	529	1666	5	6	11	1784	383	249	187	819	+ 118
David T. Matia	765	1115	575	1690	7	13	20	1779	322	233	121	676	+ 89
Bridget M. McCafferty	453	1115	478	1593	8	19	27	1647	144	155	100	399	+ 54
Timothy McCormick	642	1108	560	1668	7	24	31	1582	427	150	151	728	- 86
Nancy R. McDonnell	203	279	184	463	2	8	10	494	65	74	33	172	+ 31
Timothy J. McGinty	690	1254	579	1833	2	28	30	1971	279	189	84	552	+ 138
Richard J. McMonagle	751	1092	571	1663	1	5	6	1638	417	218	141	776	- 25
Timothy E. McMonagle	796	1123	529	1652	4	5	9	1750	360	226	112	698	+ 98
John P. O'Donnell	721	1081	437	1518	3	20	23	1629	294	208	108	610	+ 111
John J. Russo	627	1109	515	1624	4	9	13	1646	303	198	104	605	+ 22
Joseph D. Russo	911	1111	564	1675	6	5	11	1733	365	206	282	853	+ 58
Michael J. Russo	763	1108	596	1704	5	17	22	1815	301	191	160	652	+ 111
Nancy Margaret Russo	494	1111	502	1613	4	4	8	1657	233	134	83	450	+ 44
Shirley Strickland Saffold	809	1103	651	1754	6	18	24	1837	308	234	184	726	+ 83
Ronald Suster	732	1115	568	1683	9	16	25	1703	304	200	208	712	+ 20
John D. Sutula	834	1105	647	1752	6	24	30	1687	401	284	214	899	- 65
Kathleen Ann Sutula	625	1131	506	1637	2	23	25	1659	267	193	143	603	+ 22
Joan Synenberg	922	1083	618	1701	5	11	16	1786	428	264	145	837	+ 85
Steven J. Terry	801	1121	575	1696	2	22	24	1632	395	218	252	865	- 64
José A. Villanueva	899	1090	487	1577	6	18	24	1608	453	285	130	868	+ 31
TOTALS	25836	37226	18804	56030	180	472	652	57862	11317	7569	5118	24004	+ 1832

# Corrections/Adjustments

#### Corrections / Adjustments

There was an error in the **Total Pending Judicial Foreclosure Cases Referred to Magistrates** for the Month of September 2008. Active cases that were referred to Foreclosure Mediation were erroneously excluded from the total. Below are the corrected charts.



#### Corrections / Adjustments

There was an error in the Yearly Criminal Filings and Clearance Rate statistics for the Months of May and June 2008.

Criminal cases that were transferred in, reactivated or redesignated were not included in the calculation for *Yearly Criminal Filings* total. Consequently, the *Clearance Rate* was affected as well.

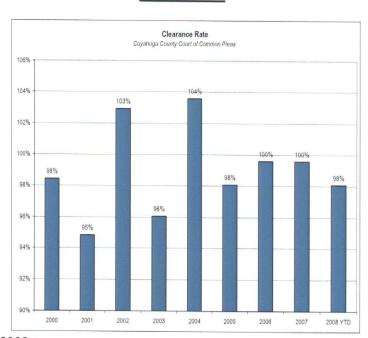
The following charts reflect the corrected numbers.

#### MAY 2008

#### Newly Filed, Re-Activated And Transferred In Cases

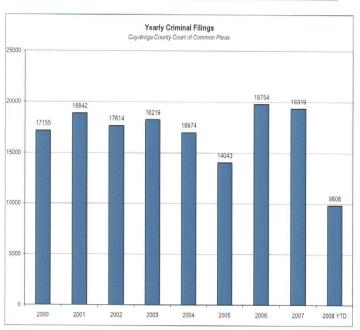
# Yearly Criminal Filings Cuyahoga County Court of Common Pleas 25000 18842 17614 18219 16974 16974 16000 10000 2000 2001 2002 2003 2004 2005 2006 2007 2008 YTD

#### Clearance Rate

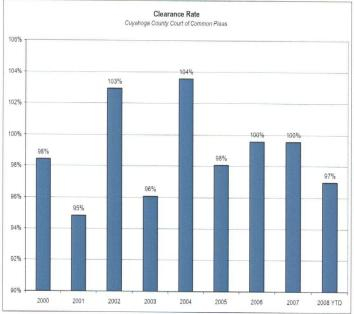


#### **JUNE 2008**

#### Newly Filed, Re-Activated And Transferred In Cases

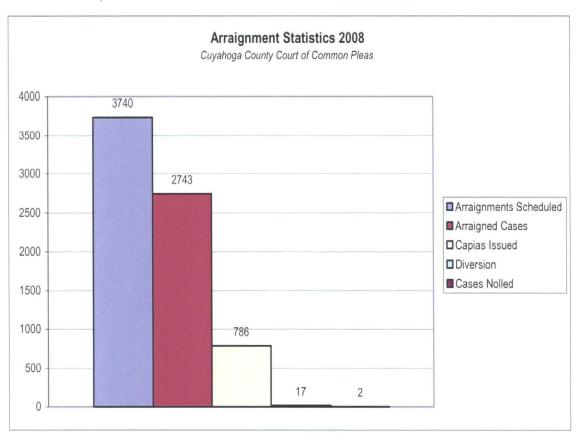


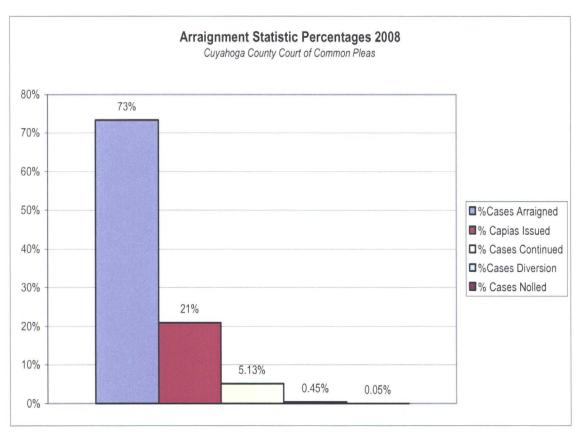
#### Clearance Rate



#### Corrections / Adjustments

There was an error in the Arraignment Statistics reported February 2008. Month to date figures were entered instead of year to date figures. The corrected charts below reflect year to date figures for February 2008.





#### Corrections / Adjustments

There was an error in the data reported on page 20 of the Statistics Report for December 2007. The error existed in the Total field of the chart for New Tax Judicial Foreclosure Filings by Month for Year 2007.

The chart on the left reflects the error. The chart on the right reflects the correction.

Month	# Filings	Month	# Filings
Jan-07	213	Jan-07	213
Feb-07	113	Feb-07	113
Mar-07	169	Mar-07	169
Apr-07	137	Apr-07	137
May-07	90	May-07	90
Jun-07	89	Jun-07	89
Jul-07	99	Jul-07	99
Aug-07	225	Aug-07	225
Sep-07	138	Sep-07	138
Oct-07	79	Oct-07	79
Nov-07	107	Nov-07	107
Dec-07	57	Dec-07	57
Avg	126	Avg	126
Total	1459	Total	1516

The graph is correct. It does not show a yearly total so it was not impacted by the error.

