


Statistics Report February 2008

Nancy R. McDonnell Administrative and Presiding Judge

Table of Contents

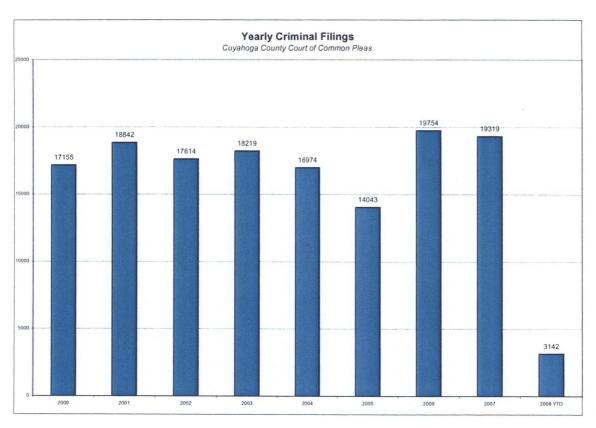
Criminal Statistics

Newly Filed, Re-Activated and Transferred In Cases	_1
Yearly Criminal Terminations	_ 2
Pending Criminal Cases End of Period	_ 3
Clearance Rate	_ 4
Arrest to Disposition Timeline	_ 5
Average Arrest to Disposition Timeline (Jail Cases)	_6
Average Arrest to Disposition Timeline (Non-Jail Cases)	7
Average Arrest to Disposition Timeline (Combined)	_8
Arraignment Activity	_9
Foreclosure Statistics	
Pending Marsh. Of Lien/QT/Part Cases Referred to Magistrates	10-11
Pending Tax Lien & Certificate Cases Referred to Magistrates	12
Percent. Of Pending Foreclosure Cases by Filing Year	13
Clearance Rate	_ 14 - 16
Average Days to Disposition (Excluding Stays & Tax Cases)	17
Average Days to Disposition (Excluding Stays, Including Tax)	18
Total New Foreclosure Filings 1995 – 2007 by Year	_ 19
Total New Marsh. Of Lien/QT/Part. Filings 2006 – 2008 by Month	20
Total New Tax Lien & Certificate Filings 2006–2008 by Month	21
Total New Foreclosure Filings 2006 – 2008 by Month	22
Magistrates' Monthly Reports	_ 23
Foreclosure Statistics by Judge	_ 31
Monthly Summary	_ 37
Corrections/Adjustments	



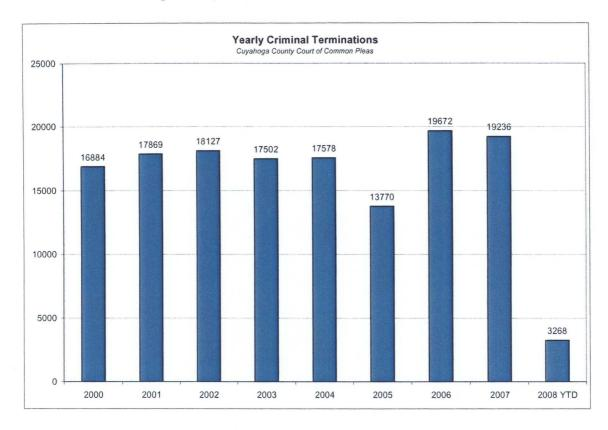
Newly Filed, Re-Activated And Transferred In Cases

The following chart is a representation of all newly filed, re-activated, and transferred in cases in Cuyahoga County Court of Common Pleas from 2000 – February 2008. Newly filed cases are defined as having been arraigned and assigned to a Judge. Re-activated cases are defined as cases where a defendant was unavailable for trial but has now become ready to proceed. Transferred cases are defined as cases moved from one Judge's docket to another. This could be due to re-assignment to a mental health Judge or after additional information indicates that by Court rule, the case should have been assigned to another Judge.



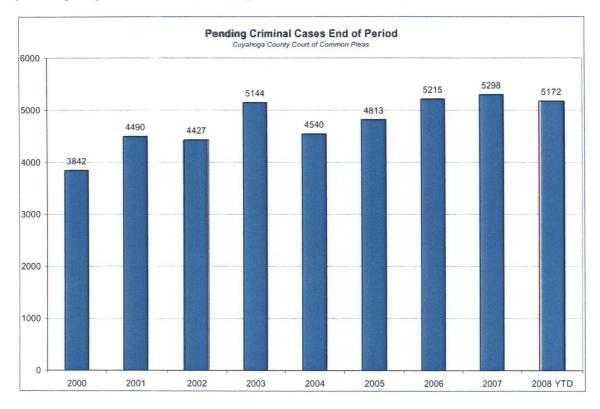
Yearly Criminal Terminations

The following chart represents the cases that have been terminated by the Court from 2000 – February 2008. These are all cases that have been terminated by trial, plea or dismissal. Also cases where a defendant has become unavailable for trial or sentencing are reported as terminated.

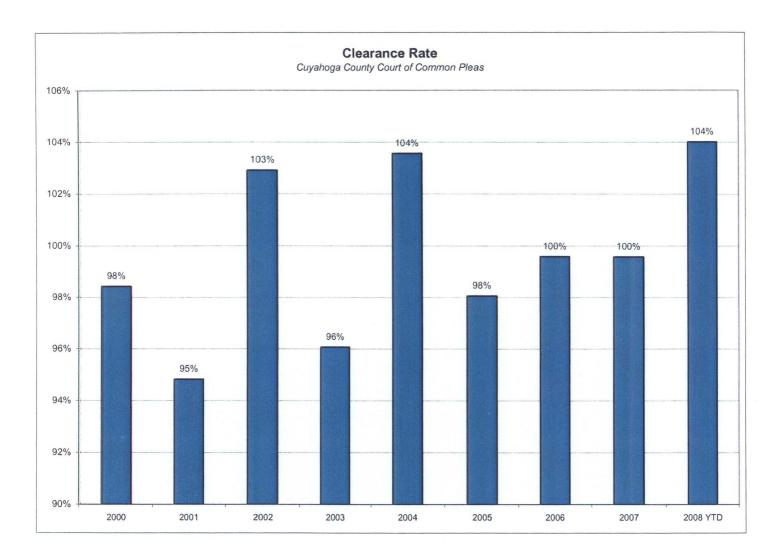


Pending Criminal Cases End of Period

The following chart represents the total number of cases pending at the end of the reporting period from 2000 – February 2008. Taking the total number of cases pending at the beginning of the period, adding all newly filed, re-activated and transferred in cases arrives at the total pending value. The total number of cases that have been terminated in the period are then subtracted from the total pending to give the value pending at the end of the period.



Clearance Rate



Arrest to Disposition Timeline

Arrest to disposition timeline is a method to measure how felony cases flow through the Cuyahoga County Criminal Justice System. By capturing how long a case takes to move from stage to stage, we can examine where problems may exist and where potential improvements in case processing can be made.

The source data was extracted from the Cuyahoga County Court of Common Pleas Case Management System. The overall population of sample data was based on cases terminated in a given month excluding cases that have gone through diversion programs. A case is defined as a defendant and all charges involved in a single incident. The time period for the extracted data was January 2008.

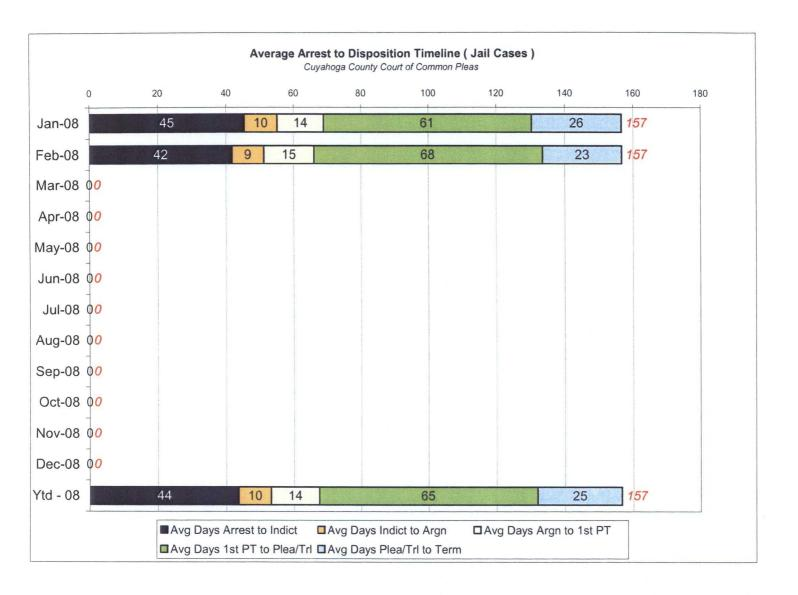
The stages examined were:

- 1. Arrest to Indictment
- 2. Indictment to Arraignment
- 3. Arraignment to 1st Pre-Trial
- 4. 1st Pre-Trial to Plea/Trial
- 5. Plea/Trial to Termination

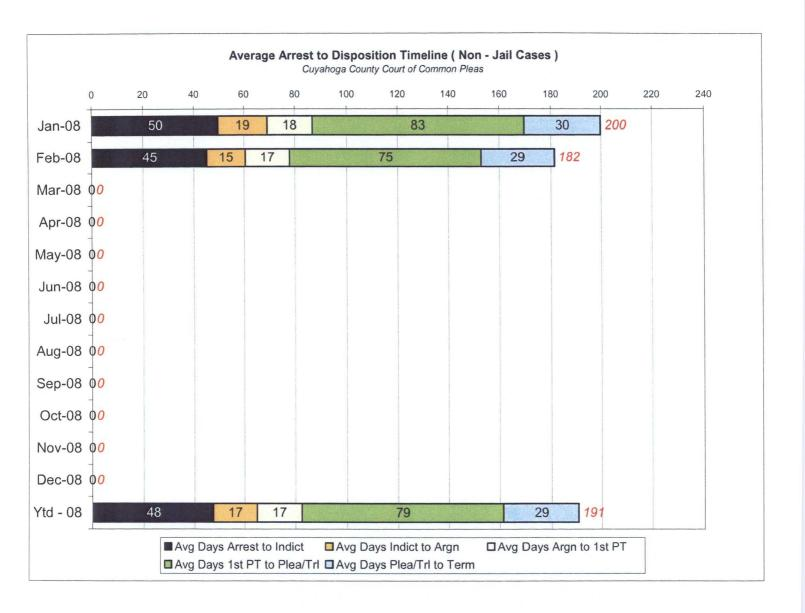
Due to the fact that each case may or may not have all of the stage date elements, a method to arrive at stage averages was applied. For a case to be included in the average for a stage there would need to be both dates for the given stage. A case would be included in the Arrest to Indictment stage if both arrest date and indictment date were available. This method was applied to each of the five stages. Next we calculated the total number of cases that met the date criteria for each of the ranges and also the total number of days between each date. To arrive at an average, the total number of days for each case in each range was calculated and divided by the total number of cases that met the date criteria. If a case had a time period or periods where the defendant was capiased or referred to the Psych Clinic, that amount of time was subtracted from the appropriate range.

The following three charts are for Jail, Non-Jail and combined Jail and Non-Jail cases. Jail and Non-Jail cases are defined by the status of the defendant at arraignment.

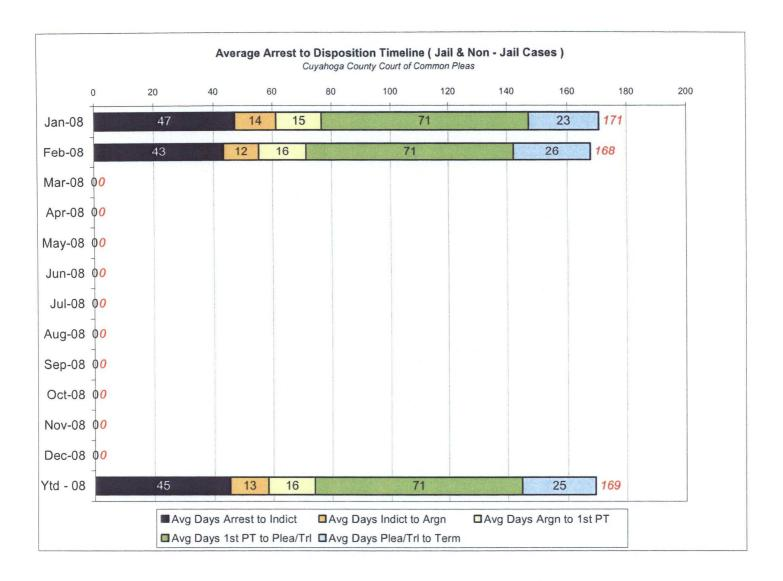
Average Arrest to Disposition Timeline (Jail Cases)



Average Arrest to Disposition Timeline (Non-Jail Cases)

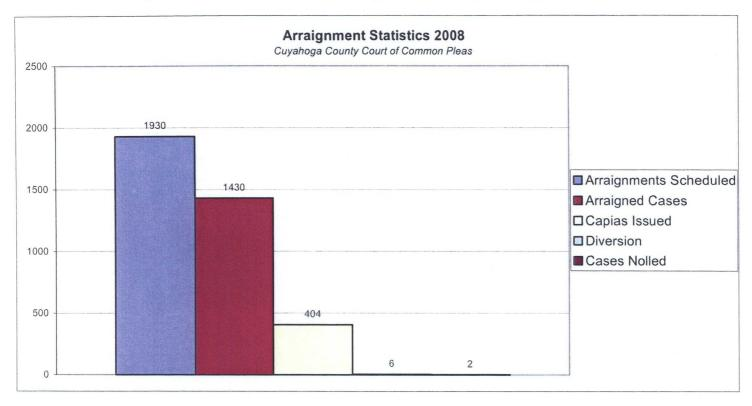


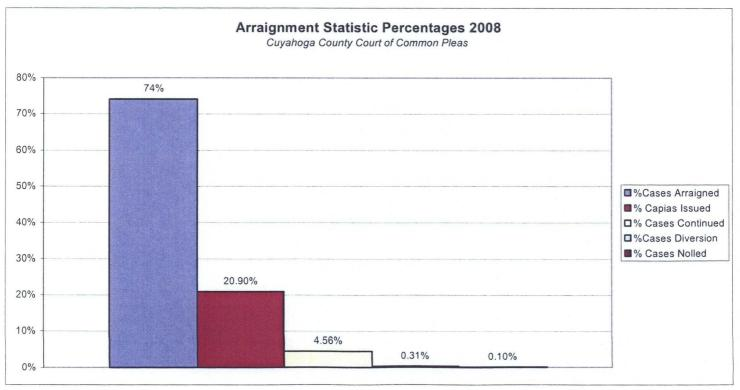
Average Arrest to Disposition Timeline (Jail and Non-Jail Cases)



Arraignment Statistics

The arraignment statistics were provided by the Criminal Records Department. They are provided to give a representation of arraignment activity in the Court in February 2008. These statistics include jail and non – jail arraignments.



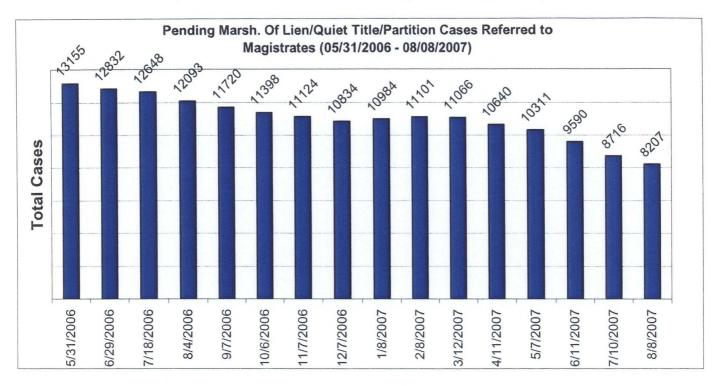


Foreclosure Statistics,

¹ For clarification purposes, Foreclosure cases in this report are identified as Judicial Foreclosure filings (filing codes 1460, 1465, 1466, 1470, and 1480). These are different from Board of Revision Foreclosures, which are not reported here.

Pending Marsh of Lien/Quiet Title/Partition Cases Referred to Magistrates

The following chart is a display of the number of pending Marsh. Of Lien, Quiet Title, and Partition cases referred to the Magistrates on specific dates. The table below shows the number of these cases pending for each year since 1990.

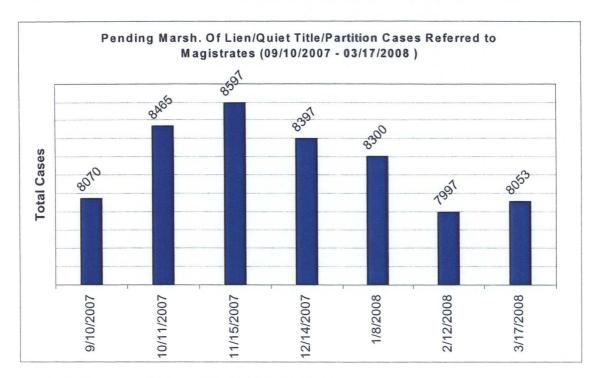


Pending Marsh. of Lien/Quiet Title/Partition Cases Referred to Magistrates

	As of:	5/31/2006	6/29/2006	7/18/2006	8/4/2006	9/7/2006	10/6/2006	11/7/2006	12/7/2006	1/8/2007	2/8/2007	3/12/2007	4/11/2007	5/7/2007	6/11/2007	7/10/2007	8/8/2007
Year																	
1990		0	0	0	0	0	0	0	0	0	0	0	0	0	0	0	0
1991		0	0	0	0	0	1	1	1	1	1	1	0	0	0	0	0
1992		0	0	0	0	0	0	0	0	0	0	0	0	0	0	0	0
1993		0	0	0	0	0	0	0	0	0	0	0	0	0	0	1	1
1994		0	0	0	0	0	0	0	0	0	0	0	0	0	0	1	1
1995		0	0	1	1	1	1	1	0	0	0	0	0	0	0	0	0
1996		2	1	1	2	2	1	1	1	1	1	1	1	1	1	1	0
1997		1	1	1	0	0	0	0	0	0	0	0	0	0	0	0	0
1998		3	2	2	1	1	1	1	1	1	1	1	1	1	1	1	1
1999		13	12	12	9	9	9	6	5	4	3	1	2	1	0	0	0
2000		43	39	34	29	23	20	18	15	8	9	4	6	5	4	3	1
2001		122	107	99	87	76	70	54	49	43	37	31	28	23	15	11	9
2002		405	351	325	278	248	210	172	157	144	122	112	95	81	75	64	55
2003		702	602	549	482	414	361	304	262	238	212	197	182	159	130	105	94
2004		1788	1549	1380	1224	1047	922	802	663	552	482	435	380	331	283	224	196
2005		5653	5004	4603	4057	3529	2884	2428	1897	1611	1329	1169	945	855	712	508	418
2006		4423	5164	5641	5923	6370	6918	7336	7783	8360	7478	6591	5336	4568	3538	2588	1972
2007		0	0	0	0	0	0	0	0	21	1426	2523	3664	4286	4831	5209	5459
2008				-													
Total		13155	12832	12648	12093	11720	11398	11124	10834	10984	11101	11066	10640	10311	9590	8716	8207

Pending Marsh. Of Lien/Quiet Title/Partition Cases Referred to Magistrates

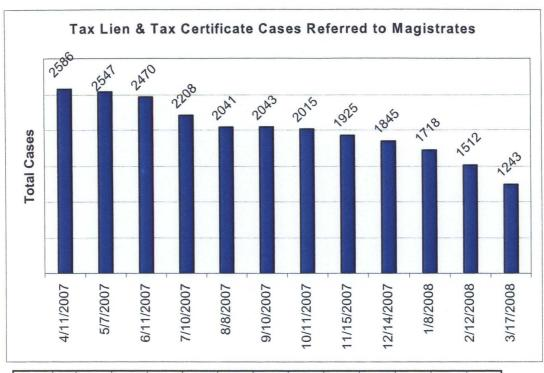
The following chart is a display of the number of pending Marsh. Of Lien, Quiet Title, and Partition cases referred to the Magistrates on specific dates. The table below shows the number of these cases pending from each year since 1990.



	As of:	9/10/2007	10/11/2007	11/15/2007	12/14/2007	1/8/2008	2/12/2008	3/17/2008
Year								
1990		0	0	0	0	0	0	0
1991		0	0	0	0	0	0	0
1992		0	0	0	0	0	0	0
1993		1	1	1	1	0	0	
1994	1.	1	1	1	1	0	0	0
1995		0	0	0	0	0	0	0
1996		0	0	0	0	0	0	0
1997		0	0	0	0	0	0	0
1998		1	1	1	1	0	0	0
1999		0	0	0	0	0	0	0
2000		1	1	1	2	2	2	0 2 7
2001		11	12	12	12	10	8	7
2002		48	51	47	45	37	34	22
2003		87	82	84	70	65	56	48
2004		174	160	163	144	134	111	90
2005		359	338	311	282	252	225	160
2006		1534	1341	1120	907	786	607	513
2007		5853	6477	6856	6932	6899	5504	4468
2008						115	1450	2743
Total		8070	8465	8597	8397	8300	7997	8053

Pending Tax Lien & Certificate Cases Referred to Magistrates

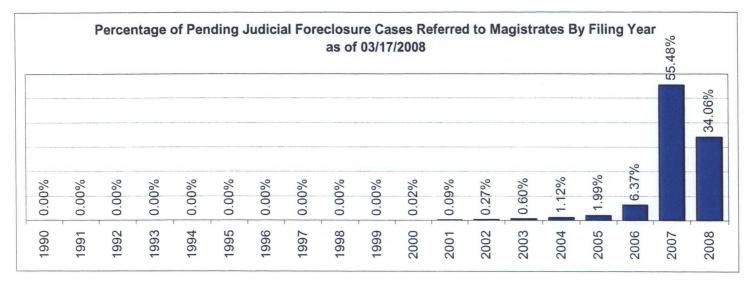
The following chart is a display of the number of pending Tax Lien & Tax Certificate cases referred to the Magistrates on specific dates. The table below shows the number of these pending cases in each year since 1990.



	As of:	4/11/2007	5/7/2007	6/11/2007	7/10/2007	8/8/2007	9/10/2007	10/11/2007	11/15/2007	12/14/2007	1/8/2008	2/12/2008	3/17/2008
Year													
1990		0	0	0	0	0	0	0	0	0	0	0	0
1991		0	0	0	0	0	0	0	0	0	0	0	0
1992		0	0	0	0	0	0	0	0	0	0	0	0
1993		0	0	0	0	0	0	0	0	0	0	0	0
1994		0	0	0	0	0	0	0	0	0	0	0	0
1995		0	0	0	0	0	0	0	0	0	0	0	0
1996		1	1	1	1	0	0	0	0	0	0	0	0
1997		0	0	0	0	0	0	0	0	0	0	0	0
1998		1	1	1	1	1	1	1	1	1	0	0	0
1999		0	0	0	0	0	0	0	0	0	0	0	0
2000		1	1	1	1	0	0	0	0	0	0	0	0
2001		10	7	7	7	6	6	6	6	6	6	5	4
2002		45	41	37	35	33	32	31	29	28	24	23	12
2003		78	70	65	51	46	42	38	36	32	29	26	17
2004		231	203	189	148	135	122	108	104	94	83	69	51
2005		520	491	453	325	272	244	224	209	193	176	159	104
2006		1202	1150	1056	892	770	673	604	533	484	424	344	274
2007		497	582	660	747	778	923	1003	1007	1007	962	791	654
2008											14	95	127
Total		2586	2547	2470	2208	2041	2043	2015	1925	1845	1718	1512	1243

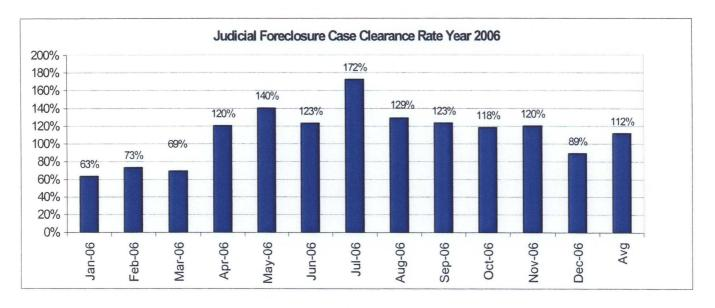
Percentage of Pending Judicial Foreclosure Cases By Filing Year

The following chart is a representation of the total number of pending judicial foreclosure cases by filing year expressed as a percentage on a specific date. The table below is the supporting data for this chart.



	As of:	3/17/2008	% of Total
Year			
1990		0	0.00%
1991		0	0.00%
1992		0	0.00%
1993		0 0 0	0.00%
1994		0	0.00%
1995		0	0.00%
1996		0	0.00%
1997		0	0.00%
1998		0	0.00%
1999		0	0.00%
2000		2 7	0.02%
2001		7	0.09%
2002		22	0.27%
2003		48	0.60%
2004		90	1.12%
2005		160	1.99%
2006		513	6.37%
2007		4468	55.48%
2008		2743	34.06%
Total		8053	100.00%

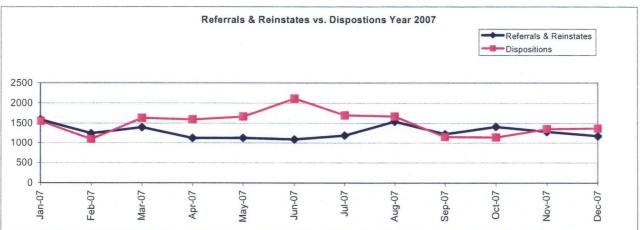
Judicial Foreclosure Clearance Rate Year 2006



	Referrals & Reinstates	Dispositions	Clearance Rate
Jan-06	1173	743	63%
Feb-06	1275	933	73%
Mar-06	1439	996	69%
Apr-06	997	1198	120%
May-06	1173	1643	140%
Jun-06	1205	1482	123%
Jul-06	970	1669	172%
Aug-06	1252	1616	129%
Sep-06	1246	1537	123%
Oct-06	1367	1619	118%
Nov-06	1352	1624	120%
Dec-06	1343	1193	89%
Avg	1233	1354	112%
Total	14792	16253	

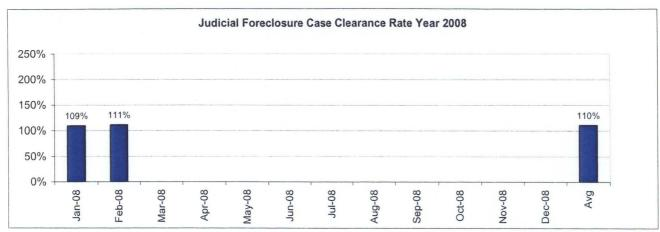
Judicial Foreclosure Clearance Rate Year 2007

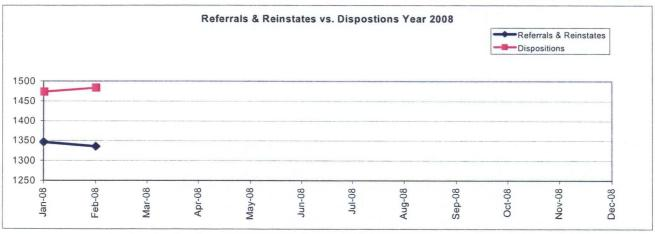




	Referrals & Reinstates	Dispositions	Clearance Rate
Jan-07	1591	1550	97%
Feb-07	1242	1095	88%
Mar-07	1393	1628	117%
Apr-07	1123	1592	142%
May-07	1126	1663	148%
Jun-07	1088	2109	194%
Jul-07	1187	1695	143%
Aug-07	1541	1666	108%
Sep-07	1222	1150	94%
Oct-07	1410	1138	81%
Nov-07	1280	1354	106%
Dec-07	1173	1365	116%
Avg	1281	1500	117%
Total	15376	18005	

Judicial Foreclosure Clearance Rate Year 2008

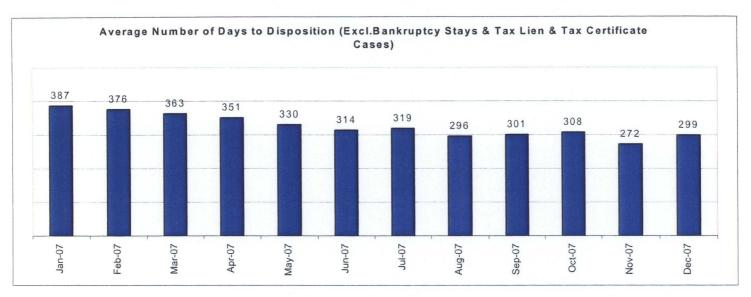


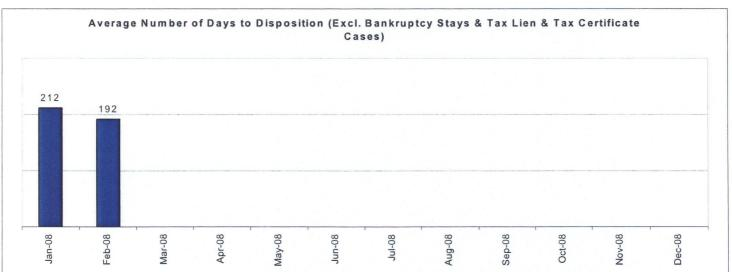


ludicial Fo	preclosure Case Clea	rance Rate	
	Referrals & Reinstates	Dispositions	Clearance Rate
Jan-08	1346	1473	109%
Feb-08	1335	1483	111%
Mar-08			
Apr-08			
May-08			
Jun-08			
Jul-08			
Aug-08			
Sep-08			
Oct-08			
Nov-08			
Dec-08			
Avg	1341	1478	110%
Total	2681	2956	

Average Number of Days to Disposition (Excluding Bankruptcy Stays & Tax Lien & Tax Certificate Cases)

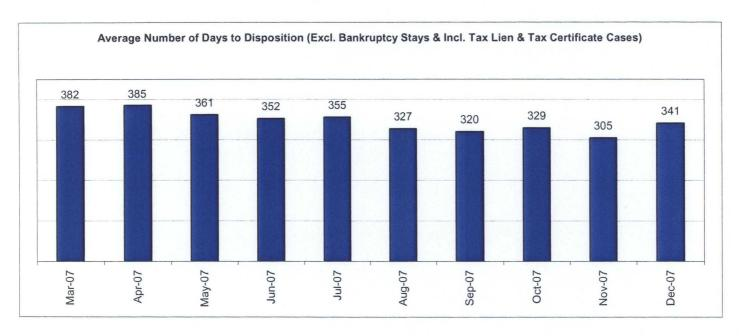
The average number of days to disposition is the number of days from filing to a final disposition entry being filed with the Clerk of Court. The data sample is based on all judicial foreclosure cases terminated by decree or dismissal (cases terminated by bankruptcy are not included) in a month. Each case is examined to determine the number of days between filing and termination with the periods that a case may have been in bankruptcy subtracted. Adding the total days of all of the cases minus bankruptcy periods and dividing by the total number of cases calculates the average. In the following chart, tax judicial foreclosure cases are excluded.

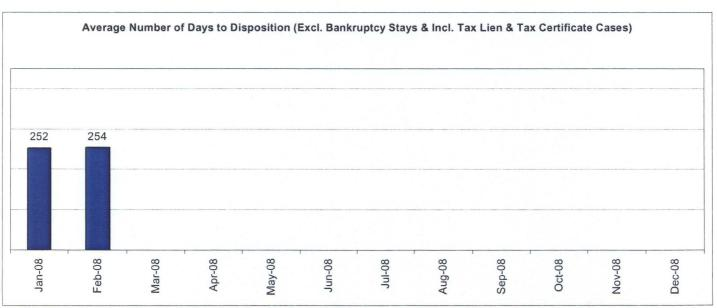




Average Number of Days to Disposition (Excluding Bankruptcy Stays & Including Tax Lien & Certificate Cases)

The average number of days to disposition is the number of days from filing to a final disposition entry being filed with the Clerk of Court. The data sample is based on all judicial foreclosure cases terminated by decree or dismissal (cases terminated by bankruptcy are not included) in a month. Each case is examined to determine the number of days between filing and termination with the periods that a case may have been in bankruptcy subtracted. Adding the total days of all of the cases minus bankruptcy periods and dividing by the total number of cases calculates the average. In the following chart, all types of judicial foreclosure cases are included.

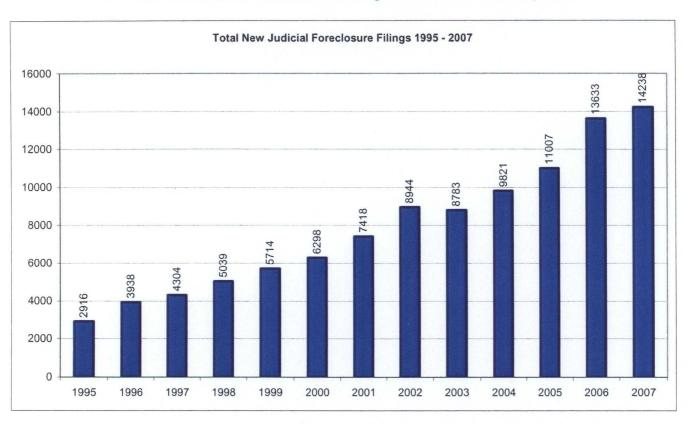




Total New Judicial Foreclosure Filings

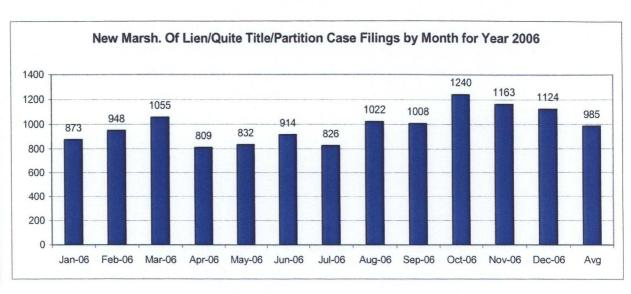
The following charts are provided as a historical view of new judicial foreclosure filings.

- 1. Total New Judicial Foreclosure Filings from 1995 2007
- 2. Total New Marsh of Lien/Quite Title/Partition Filings from 2006 2008 by Month
- 3. Total New Tax Lien & Tax Certificate Filings by Month for 2006 2008 by Month
- 4. Total New Judicial Foreclosure Filings from 2006 2008 by Month

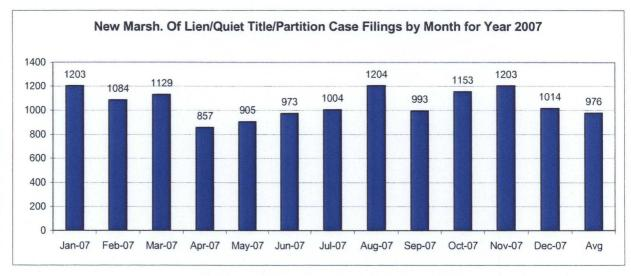


New Marsh of Lien./Quiet Title/Partition Filings by Month for 2006 – 2008 YTD

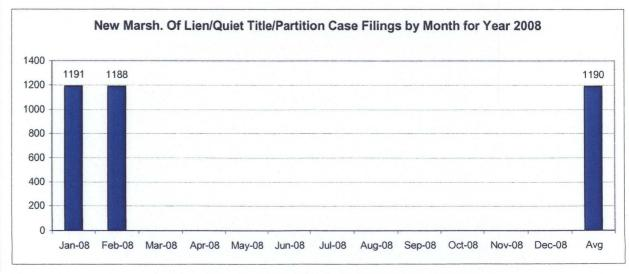
Filings
873
948
1055
809
832
914
826
1022
1008
1240
1163
1124
985
11814



Month	# Filings
Jan-07	1203
Feb-07	1084
Mar-07	1129
Apr-07	857
May-07	905
Jun-07	973
Jul-07	1004
Aug-07	1204
Sep-07	993
Oct-07	1153
Nov-07	1203
Dec-07	1014
Avg	976
Total	12722

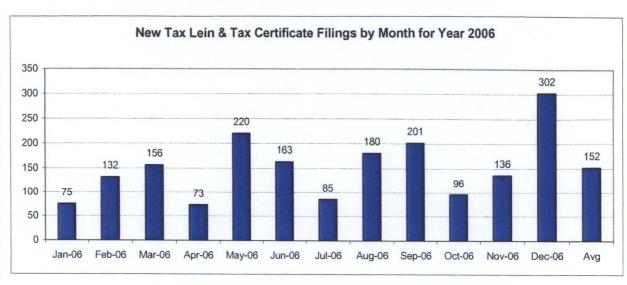


Month	# Filings
Jan-08	1191
Feb-08	1188
Mar-08	
Apr-08	
May-08	
Jun-08	
Jul-08	
Aug-08	
Sep-08	
Oct-08	
Nov-08	
Dec-08	
Avg	1190
Total	2379

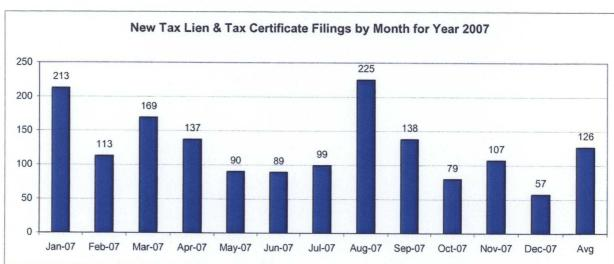


New Tax Lien & Certificate Filings by Month for Year 2006 - 2008 YTD


Marabla	<i>#</i> Г:::
Month	# Filings
Jan-06	75
Feb-06	132
Mar-06	156
Apr-06	73
May-06	220
Jun-06	163
Jul-06	85
Aug-06	180
Sep-06	201
Oct-06	96
Nov-06	136
Dec-06	302
Avg	152
Total	1819



Month	# Filings
Jan-07	213
Feb-07	113
Mar-07	169
Apr-07	137
May-07	90
Jun-07	89
Jul-07	99
Aug-07	225
Sep-07	138
Oct-07	79
Nov-07	107
Dec-07	57
Avg	126
Total	1516



Month	# Filings
Jan-08	84
Feb-08	31
Mar-08	
Apr-08	
May-08	
Jun-08	
Jul-08	
Aug-08	
Sep-08	
Oct-08	
Nov-08	
Dec-08	
Avg	58
Total	115

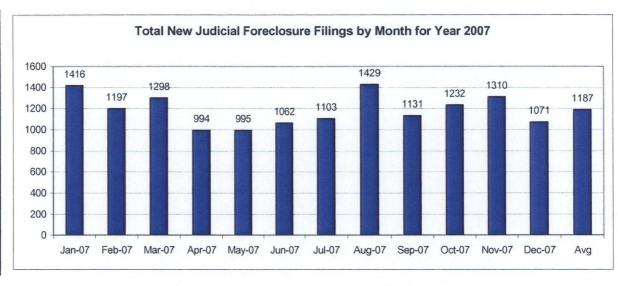


Total New Judicial Foreclosure Filings by Month for Year 2006 - 2008

Month	# Filings
Jan-06	948
Feb-06	1080
Mar-06	1211
Apr-06	882
May-06	1052
Jun-06	1077
Jul-06	911
Aug-06	1202
Sep-06	1209
Oct-06	1336
Nov-06	1299
Dec-06	1426
Avg	1136
Total	13633



Month	# Filings
Jan-07	1416
Feb-07	1197
Mar-07	1298
Apr-07	994
May-07	995
Jun-07	1062
Jul-07	1103
Aug-07	1429
Sep-07	1131
Oct-07	1232
Nov-07	1310
Dec-07	1071
Avg	1187
Total	14238



Month	# Filings
Jan-08	1275
Feb-08	1219
Mar-08	
Apr-08	
May-08	
Jun-08	
Jul-08	
Aug-08	
Sep-08	
Oct-08	
Nov-08	
Dec-08	
Avg	1247
Total	2494



The Magistrates' Monthly Report consists of 5 reports. Below is a description of each.

Magistrate's Monthly Supplemental Journal Entry Report (R415)

Retrieves total number of supplemental entries and Decrees of Confirmation of Sheriff's sale created during a specific period. A supplemental entry is any journal created by a magistrate, which does not close out a case. For example, any magistrate's order (MG) setting a hearing, any journal entry (JE) ruling on a motion, journals confirming Sheriff's sales, etc.).

Magistrate's Full Disposition Count by Magistrate Report (R413)

Retrieves total number of cases disposed of during a specific period. The dispositions are grouped by Magistrate and then broken down by the type of disposition (i. e. Default, Dismissed with Prejudice, Dismissed without Prejudice, etc.) This report can be printed three different ways. Including tax cases (Full Dispositions), excluding tax cases (Non-Tax Dispositions), and Tax cases only (Tax Dispositions).

Magistrate's Monthly Cases Referred/Reinstated Report (R418)

Retrieves newly field cases referred to the Magistrates Dept. and cases previously disposed by the Magistrates Dept. that are reinstated and re-referred to the magistrates. The cases are separated by Tax (filing code 1465; Tax Judicial Foreclosure & 1466; Tax Certificate Judicial Foreclosure) and Non-Tax (1460; Judicial Foreclosure Marsh. Of Lien, 1480; Partition, 1470; Quiet Title, misc. (i. e. 1391; Contract Other, etc.).

Magistrate's Monthly Hearing Totals Report (R3146)

Retrieves total number of hearings held during one month. The hearings are grouped by Magistrate and then broken down by what type hearing was held (i. e. Default, Pretrial, etc.).

Magistrate's Monthly Case Load Report (R3147)

Retrieves individual caseload totals for individual magistrates during a specific period. The cases are grouped by magistrate and then broken down by case type (i. e. tax judicial foreclosure, tax certificate judicial foreclosure and non-tax judicial foreclosure).

ATE: 04/21/2008

IME: 10:11 AM

OFFICE OF THE MAGISTRATES
SUPPLEMENTAL FORECLOSURE STATISTICS MONTHLY REPORT
REPORTING PERIOD: FEBRUARY 2008

PAGE: 1 CMSR415

SUPPLEMENTALS		
AUGUSTYN		302
BAKER		441
BUCHA		448
CUTHBERT		494
DYKE		168
GAUNTNER		445
GONZALEZ		482
HALL		443
HIPPLEY		0
JACKSON		385
KLEIN		577
LUCAS		288
OLSZTYN		533
WEISS		378
UNACCOUNTED	FOR	58
	TOTAL	5442
CONFIRMATIONS		
	TOTAL	476

OFFICE OF THE MAGISTRATES

Full Disposition Count by Magistrate REPORTING PERIOD: FROM 02/01/2008 TO 02/29/2008

PAGE: 1 CMSR413

MagID	Dispose Type	Tax Cert.	Tax Treas.	Total
KCA		0	0	4
	Bank	0	0	44
	Def Dism	0	0	28
	Ref. Vacate	0	0	0
	Court Trial	0	0	O
	Other	0	0	6
MAG'S TO		0	0	82
GDB	Doub	0	0	3
	Bank Def	0	0	83
	Dism	0	0	34
	Ref. Vacate	0	0	(
	Court Trial	0	0	(
	Other	0	0	
MAG'S T	OTAL	0	0	127
MB				
	Bank	0	0	
	Def	0	0	5
	Dism	0	0	2
	Ref. Vacate	0	0	
	Court Trial Other	0	0	
MAG'S T		0	0	9
CMP				
SMB	Bank	0	0	10
	Def	0	0	3
	Dism	0	0	1
	Ref. Vacate	0	0	
	Court Trial	0	0	
	Other	0	0	
MAG'S T	OTAL	0	0	7
ARC				
	Bank	0	0	1
	Def	0	0	4
	Dism	0	0	4
	Ref. Vacate	0	0	
	Court Trial	0	0	
MAG'S T	Other	0	0	1 11
MAG'S I	UTAL	U		11
JTD				
	Bank	0	0	2
	Def Dism	0	0	3 2
	Ref. Vacate	0	0	2
	Court Trial	0	0	
	Other	0	1	
MAG'S T		1	2	7
TMG				
TIVIG	Bank	0	0	
	Def	0	0	3
	Dism	0	Ö	2
	Ref. Vacate	0	0	
	Court Trial	0	0	
212 0 12000	Other	0	0	1
MAG'S T	OTAL	0	0	7
TG				
	Bank Def	0	0	1
	Dei	0	0	4

DATE: 04/21/2008

IME: 10:21 AM

895
652
243
0
476
112
0
1483

OFFICE OF THE MAGISTRATES Full Disposition Count by Magistrate REPORTING PERIOD: FROM 02/01/2008 TO 02/29/2008

PAGE: 2 CMSR413

MagID	Dispose Type	Tax Cert.	Tax Treas.	Total
	Court Trial	0	0	0
	Other	0	0	6
MAG'S T	<u>OTAL</u>	0	0	105
SNH				
51.11	Bank	0	0	11
	Def	0	0	46
	Dism	0	0	39
	Ref. Vacate	0	0	0
	Court Trial	0	0	0
MACIST	Other	0	0 0	3 99
MAG'S T	OTAL	0		
JLJ				
	Bank	0	0	7
	Def	0	0	44
	Dism Def. Vecate	0	0	25
	Ref. Vacate Court Trial	0	0	0
	Other	0	0	7
MAG'S T		0	0	83
MK				
17444	Bank	0	0	5
	Def	0	0	75
	Dism	0	0	44
	Ref. Vacate	0	0	0
	Court Trial	0	0	0
MACICI	Other	0	0	16
MAG'S T	OTAL	0	0	140
PL				
	Bank	5	0	5
	Def	13	0	13
	Dism	22	21	44
	Ref. Vacate	0	0	0
	Court Trial Other	0	0 65	0 71
MAG'S		46	86	133
CEO	n .	2		
	Bank	0	0	21
	Def	0	0	74
	Dism Ref. Vacate	0	0	38
	Court Trial	0	0	0
	Other	0	0	13
MAG'S		0	0	146
CW		a		per
	Bank	1	2	3
	Def	11	1	12
	Dism Ref. Vacate	26 0	28 0	54
	Court Trial	0	0	0
	Other	5	64	69
MAG'S T		43	95	138
				100

ATE: 04/21/2008

IME: 10:21 AM

DATE: 04/21/2008

Γ**IME:** 10:22 AM

OFFICE OF THE MAGISTRATES MAGISTRATE'S MONTHLY REF/REIN CASES FROM 02/01/2008 TO 02/29/2008

CMSR418

MAGISTRATE	Tax Treas.	NEW REFE Tax Cert.	RRALS Non-Tax	Total	Tax Treas.	REINSTA Tax Cert.	Non-Tax	Total
AUGUSTYN/KEVIN/C	0	0	69	69	0	0	6	6
BAKER/GAIL/D	0	0	106	106	0	0	9	9
BANKS/MARIE/	0	0	102	102	0	0	6	6
BUCHA/STEPHEN/M	0	0	81	81	0	0	17	17
CUTHBERT/AMY/R	0	0	104	104	0	0	7	7
DYKE/JOHN/T	0	0	69	69	0	0	2	2
GAUNTNER/TIMOTHY/M	0	0	85	85	0	0	6	6
GONZALEZ/TRACEY/	0	0	113	113	0	0	12	12
HALL/STEPHANIE/N	0	0	114	114	0	0	12	12
HIPPLEY/KEVIN/	0	0	13	13	0	0	1	1
JACKSON/JIM/L	0	0	100	100	0	0	10	10
KLEIN/MONICA/	0	0	111	111	0	0	13	13
LUCAS/PAUL/	12	5	0	17	0	0	0	0
OLSZTYN/CHRISTOPHER/E	0	0	114	114	0	0	19	19
WEISS/CAROL/	10	6	0	16	0	0	1	1
TOTAL	22	11	1181	1214	0	0	121	121
COMBINED TOTAL 1335								

OFFICE OF THE MAGISTRATES MAG MONTHLY HEARING TOTALS Reporting Period: February 2008

PAGE: 1 CMSR3146

Monthly Hearing Total 1,088

AUGUSTYN	
Default Hearings	42
Tax Hearings Pretrials	0 14
TOTAL:	56
BAKER	70
Default Hearings Tax Hearings	79
Pretrials	9
TOTAL:	88
BUCHA	
Default Hearings	49
Tax Hearings Pretrials	22
TOTAL:	71
CUTHBERT	
Default Hearings	77
Tax Hearings Pretrials	15
TOTAL:	92
DYKE	
Default Hearings	28
Tax Hearings Pretrials	0 5
TOTAL:	33
GAUNTNER	
Default Hearings	55
Tax Hearings Pretrials	0
	64
TOTAL:	64
GONZALEZ Default Hearings	96
Tax Hearings	0
Pretrials	14
TOTAL:	110
HALL Defects Hereigner	07
Default Hearings Tax Hearings	97 0
Pretrials	3
TOTAL:	100
JACKSON	-
Default Hearings Tax Hearings	76 0
Pretrials	13
TOTAL:	89
KLEIN	
Default Hearings Tax Hearings	83
Pretrials	13
TOTAL:	96

OATE: 04/21/2008

TIME: 10:22 AM

OFFICE OF THE MAGISTRATES MAG MONTHLY HEARING TOTALS Reporting Period: February 2008

EARING TOTALS PAGE: 2 February 2008 CMSR3146

LUCAS	
Default Hearings	0
Tax Hearings	60
Pretrials	36
TOTAL:	96
OLSZTYN	
Default Hearings	93
Tax Hearings	0
Pretrials	15
TOTAL:	108
WEISS	
Default Hearings	1
Tax Hearings	59
Pretrials	25
TOTAL:	85

DATE: 04/21/2008 ΓΙΜΕ: 10:22 AM

DATE: 04/21/2008 TIME: 10:23 AM Office of the Magistrates Magistrate's Monthly Case Load MONTH: FEBRUARY 2008 PAGE: 1 CMSR3147

Magistrate Name	Non Tax Total	Tax Cert.	Tax Treas.	Total Tax	Total Cases
AUGUSTYN	310	0	0	0	310
BAKER	547	0	0	0	547
BANKS	3	0	0	0	3
BUCHA	416	0	2	2	418
CUTHBERT	520	0	0	0	520
DYKE	340	6	7	13	353
GAUNTNER	375	0	0	0	375
GONZALEZ	695	0	0	0	695
HALL	774	0	0	0	774
HIPPLEY	674	0	0	0	674
ACKSON	637	0	0	0	637
KLEIN	713	0	0	0	713
LUCAS	5	260	412	672	677
OLSZTYN	572	0	1	1	573
WEISS	9	257	392	649	658
Non 7	Fax Total: 6590 Cert	t.Tax Total: 523 Tax T	reas. Total: 814	Total Tax: 1337	Total Cases: 7927

Report CMSR1062 - Judicial Foreclosure Statistics by Judge

Report CMSR1062 provides a list of judicial foreclosure case activity for each Judge. The report identifies how many cases were pending at the beginning of the period. The new cases filed and cases that were transferred in or reactivated are added to the number pending at the beginning of the period. It then shows the type and number of terminations for the period. The total terminations are subtracted from the total pending which provides the pending at the end of the period.

OATE: 04/21/2008 FIME: 10:27 AM Foreclosure Statistics by Judge Reporting Period: February 2008

PAGE: 1 CMSR1062

udge						
AMBROSE, DICK Pending at Beg of Period 221		New Cases Filed 43	Cases Trans	sferred In / Reactiva 7	ted	Total 271
Terminations Bankruptcy 6	Default 18	RefVacated 0	Court Trial	Dismiss 13	Other 12	Total 49
				Total Pending at E	nd of Period	222
URNSIDE, JANET R Pending at Beg of Period 253					Total 291	
Terminations Bankruptcy 5	Default 15	RefVacated 0	Court Trial	Dismiss 22	Other 11	Total 53
				Total Pending at E	and of Period	238
CALLAHAN, KENNETH R Pending at Beg of Period 303		New Cases Filed 42	Cases Tran	sferred In / Reactive 3	ated	Total 348
Terminations Bankruptcy 2	Default 19	RefVacated 0	Court Trial 0	Dismiss 16	Other 10	Total 47
				Total Pending at E	End of Period	301
CORRIGAN, BRIAN J Pending at Beg of Period 285		New Cases Filed 31	Cases Tran	asferred In / Reactive 2	ated	Total 318
Terminations Bankruptcy 4	Default 8	RefVacated 0	Court Trial 0	Dismiss 18	Other 9	Total 39
				Total Pending at I	End of Period	279
CORRIGAN, PETER J Pending at Beg of Period 289		New Cases Filed 33	Cases Tran	nsferred In / Reactiv 7	ated	Total 329
Terminations Bankruptcy 12	Default 40	RefVacated 0	Court Trial 0	Dismiss 14	Other 14	Total 80
				Total Pending at I	End of Period	249
DONNELLY, MICHAEL P Pending at Beg of Period 287		New Cases Filed 36	Cases Trai	nsferred In / Reactiv	ated	Total 326
Terminations Bankruptcy 1	Default 12	RefVacated 0	Court Trial 0	Dismiss 8	Other 9	Total 30
				Total Pending at	End of Period	296
FRIEDLAND, CAROLYN B Pending at Beg of Period 240		New Cases Filed 39	Cases Tra	nsferred In / Reactiv	rated	Total 282
Terminations Bankruptcy 5	Default 18	RefVacated 0	Court Trial 0	Dismiss 10	Other 4	Total 37
				Total Pending at	End of Period	245

OATE: 04/21/2008 TIME: 10:27 AM Foreclosure Statistics by Judge Reporting Period: February 2008

PAGE: 2 CMSR1062

udge						
Pending at Beg of Period 263		New Cases Filed 31	Cases Trans	sferred In / Reactiva 8	ted	Total 302
Terminations Bankruptcy 4	Default 12	RefVacated 0	Court Trial	Dismiss 10	Other 11	Total 37
				Total Pending at E	and of Period	265
UERST, NANCY A Pending at Beg of Period 271 Terminations		New Cases Filed 37	Cases Trans	sferred In / Reactive	ated	Total 313
Bankruptcy 2	Default 20	RefVacated 0	Court Trial	Dismiss 20	Other 8	Total 50
				Total Pending at E	End of Period	263
ALLAGHER, EILEEN A Pending at Beg of Period 174		New Cases Filed 31	Cases Tran	ated	Total 208	
Terminations Bankruptcy 3	Default 19	RefVacated 0	Court Trial 0	Dismiss 18	Other 4	Total 44
				Total Pending at I	End of Period	164
ALLAGHER, EILEEN T Pending at Beg of Period 240		New Cases Filed 41	Cases Tran	asferred In / Reactiv 23	ated	Total 304
Terminations Bankruptcy 4	Default 23	RefVacated 0	Court Trial 0	Dismiss 7	Other 27	Total 61
				Total Pending at 1	End of Period	243
ALLAGHER, HOLLIE L Pending at Beg of Period 252		New Cases Filed 38	Cases Tran	asferred In / Reactiv	ated	Total 293
Terminations Bankruptcy 4	Default 26	RefVacated 0	Court Trial 0	Dismiss 14	Other 10	Total 54
				Total Pending at	End of Period	239
GAUL, DANIEL Pending at Beg of Period 318		New Cases Filed 46	Cases Tran	nsferred In / Reactiv 7	ated	Total 371
Terminations Bankruptcy 6	Default 7	RefVacated 0	Court Trial 0	Dismiss 17	Other 11	Total 41
				Total Pending at	End of Period	330
REENE, LILLIAN J Pending at Beg of Period 285 Terminations		New Cases Filed 37	Cases Tran	nsferred In / Reactiv 6	rated	Total 328
Bankruptcy 3	Default 16	RefVacated 0	Court Trial 0	Dismiss 15	Other 11	Total 45
				Total Pending at	End of Period	283

OATE: 04/21/2008 TIME: 10:27 AM

MCMONAGLE, TIMOTHY E

Foreclosure Statistics by Judge Reporting Period: February 2008

PAGE: 3 CMSR1062

udge	Ť					
Pending at Beg of Period 293		New Cases Filed 33	Cases Trans	sferred In / Reactive 6	ited	Total 332
Terminations Bankruptcy 1	Default 25	RefVacated 0	Court Trial	Dismiss 21	Other	Total 58
				Total Pending at E	and of Period	274
AATIA, DAVID T Pending at Beg of Period 255		New Cases Filed 28	Cases Tran	sferred In / Reactive	ated	Total 289
Terminations Bankruptcy 1	Default 22	RefVacated 0	Court Trial 0	Dismiss 10	Other 9	Total 42
				Total Pending at E	End of Period	247
MCCAFFERTY, BRIDGET M Pending at Beg of Period 180 Terminations		New Cases Filed 36	Cases Tran	Cases Transferred In / Reactivated 4		
Bankruptcy 0	Default 38	RefVacated 0	Court Trial 0	Dismiss 28	Other 2	Total 68
				Total Pending at I	End of Period	152
MCCORMICK, TIMOTHY Pending at Beg of Period 196		New Cases Filed 37	Cases Tran	nsferred In / Reactive	ated	Total 237
Terminations Bankruptcy 2	Default 25	RefVacated 0	Court Trial 0	Dismiss 16	Other 6	Total 49
				Total Pending at I	End of Period	188
MCDONNELL, NANCY R Pending at Beg of Period 68		New Cases Filed	Cases Tran	nsferred In / Reactiv	ated	Total 80
Terminations Bankruptcy 1	Default 2	RefVacated 0	Court Trial 0	Dismiss 4	Other 4	Total
				Total Pending at I	End of Period	69
MCGINTY, TIMOTHY J Pending at Beg of Period 253		New Cases Filed 38	Cases Tran	nsferred In / Reactiv 27	ated	Total 318
Terminations Bankruptcy 6	Default 18	RefVacated 0	Court Trial 0	Dismiss 11	Other 27	Total 62
				Total Pending at l	End of Period	256
MCMONAGLE, RICHARD J Pending at Beg of Period 282		New Cases Filed 33	Cases Trai	nsferred In / Reactiv	ated	Total 324
Terminations Bankruptcy 2	Default 32	RefVacated 0	Court Trial	Dismiss 17	Other 10	Total 61
				Total Pending at	End of Period	263

OATE: 04/21/2008 TIME: 10:27 AM Foreclosure Statistics by Judge Reporting Period: February 2008

PAGE: 4 CMSR1062

udge						
Pending at Beg of Period 305		New Cases Filed 37	Cases Trans	sferred In / Reactive 4	ated	Total 346
Terminations Bankruptcy 3	Default 25	RefVacated 0	Court Trial 0	Dismiss 14	Other 6	Total 48
				Total Pending at E	and of Period	298
D'DONNELL, JOHN P Pending at Beg of Period 294		New Cases Filed 27	Cases Tran	sferred In / Reactiva	ated	Total 326
Terminations Bankruptcy 4	Default 10	RefVacated 0	Court Trial 0	Dismiss 16	Other 7	Total 37
				Total Pending at I	End of Period	289
RUSSO, JOHN J Pending at Beg of Period 209		New Cases Filed 40	Cases Transferred In / Reactivated 4			Total 253
Terminations Bankruptcy 4	Default 23	RefVacated 0	Court Trial 0	Dismiss 18	Other 11	Total 56
				Total Pending at I	End of Period	197
RUSSO, JOSEPH D Pending at Beg of Period 204		New Cases Filed 30	Cases Tran	nsferred In / Reactiv	ated	Total 240
Terminations Bankruptcy 3	Default 15	RefVacated 0	Court Trial 0	Dismiss 14	Other 5	Total 37
				Total Pending at	End of Period	203
RUSSO, MICHAEL J Pending at Beg of Period 251 Terminations		New Cases Filed 43	Cases Tran	nsferred In / Reactiv	ated	Total 295
Bankruptcy 4	Default 28	RefVacated 0	Court Trial 0	Dismiss 19	Other 12	Total 63
				Total Pending at	End of Period	232
RUSSO, NANCY MARGARET Pending at Beg of Period 176		New Cases Filed 33	Cases Trai	nsferred In / Reactiv	rated	Total 210
Terminations Bankruptcy 5	Default 21	RefVacated 0	Court Trial	Dismiss 14	Other 3	Total 43
		,		Total Pending at	End of Period	167
SAFFOLD, SHIRLEY STRICKL Pending at Beg of Period 276		New Cases Filed 38	Cases Trai	nsferred In / Reactiv 5	vated	Total 319
Terminations Bankruptcy 2	Default 27	RefVacated 0	Court Trial 0	Dismiss 8	Other 5	Total 42
				Total Pending at	End of Period	277

OATE: 04/21/2008 TIME: 10:27 AM Foreclosure Statistics by Judge Reporting Period: February 2008

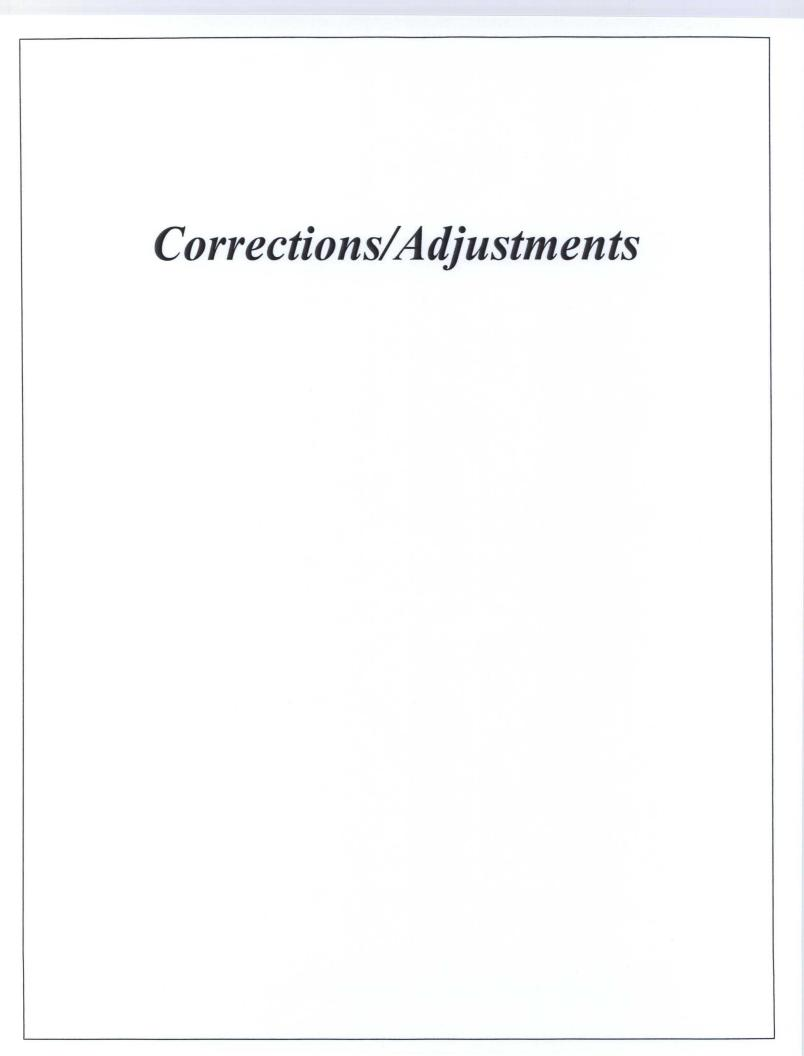
PAGE: 5 CMSR1062

udge						
Pending at Beg of Period 261		New Cases Filed 40	Cases Trans	Total 308		
Terminations Bankruptcy 4	Default 15	RefVacated 0	Court Trial 0	Dismiss 16	Other 8	Total 43
				Total Pending at E	nd of Period	265
SUTULA, JOHN D Pending at Beg of Period 289	Pending at Beg of Period New Cases Filed Cases Transferred In / Reactivated				ated	Total 332
Terminations Bankruptcy 1	Default 31	RefVacated 0	Court Trial 0	Dismiss 14	Other 14	Total 60
				Total Pending at E	End of Period	272
TULA, KATHLEEN ANN Pending at Beg of Period 206 New Cases Filed Cases Transferred In / Reactivated 5				ated	Total 247	
Terminations Bankruptcy 5	Default 24	RefVacated 0	Court Trial 0	Dismiss 13	Other 7	Total 49
				Total Pending at E	End of Period	198
SYNENBERG, JOAN Pending at Beg of Period 269	Pending at Beg of Period New Cases Filed Cases Transferred In / Reactivated 269 42 5				ated	Total 316
Terminations Bankruptcy 2	Default 21	RefVacated 0	Court Trial 0	Dismiss 7	Other 9	Total 39
				Total Pending at I	End of Period	277
TERRY, STEVEN J Pending at Beg of Period 206		New Cases Filed 37	Cases Tran	nsferred In / Reactive	ated	Total 250
Terminations Bankruptcy 4	Default 9	RefVacated 0	Court Trial 0	Dismiss 13	Other 9	Total 35
				Total Pending at I	End of Period	215
VILLANUEVA, JOSE` A Pending at Beg of Period 282		New Cases Filed 39	Cases Trai	nsferred In / Reactiv	ated	Total 324
Terminations Bankruptcy 3	Default 12	RefVacated 0	Court Trial 0	Dismiss 11	Other 5	Total 31
				Total Pending at I	End of Period	293



MONTHLY SUMMARY February 2008

		AS	SSIGN	ED		Y TRL	ALS			PEN	DING	:	l .
NAME	PEND	CV		TOTAL	CV		TOTAL	DISP	CV	FR	CR	TOTAL	+
Dick Ambrose	775	93	50	143	0	3	3	160	332	222	204	758	+ 17
Janet R. Burnside	759	86	28	114	0	2	2	191	304	241	137	682	+ 77
Kenneth R. Callahan	854	95	67	162	1	1	2	152	380	327	157	864	- 10
Brian J. Corrigan	909	95	45	140	1	0	1	155	418	279	197	894	+ 15
Peter J. Corrigan	775	93	52	145	1	0	1	177	328	271	144	743	+ 32
Michael P. Donnelly	740	93	83	176	0	1	1	117	369	305	125	799	- 59
Carolyn B. Friedland	758	98	46	144	0	1	1	134	356	257	155	768	- 10
Stuart A. Friedman	853	89	62	151	0	0	0	174	337	276	217	830	+ 23
Nancy A. Fuerst	707	97	47	144	. 0	0	0	151	309	260	131	700	+7
Eileen A. Gallagher	830	92	48	140	1	0	1	160	450	202	158	810	+ 20
Eileen T. Gallagher	724	114	41	155	2	3	5	159	332	241	147	720	+ 4
Hollie L. Gallagher	771	92	30	122	0	0	0	184	318	239	152	709	+ 62
Daniel Gaul	967	92	53	145	1	2	3	178	394	351	189	934	+ 33
Lillian J. Greene	918	91	48	139	0	0	0	145	425	285	202	912	+ 6
Judith Kilbane Koch	926	96	42	138	2	0	2	159	451	273	181	905	+ 21
David T. Matia	733	99	47	146	1	2	3	184	310	250	135	695	+ 38
Bridget M. McCafferty	442	97	34	131	0	4	4	173	203	140	57	400	+ 42
Timothy McCormick	652	95	57	152	1	4	5	150	335	188	131	654	- 2
Nancy R. McDonnell	204	22	15	37	0	1	1	51	87	76	27	190	+ 14
Timothy J. McGinty	695	109	41	150	0	5	5	176	287	297	85	669	+ 26
Richard J. McMonagle	776	92	48	140	0	1	1	155	382	264	115	761	+ 15
Timothy E. McMonagle	808	94	51	145	0	1	1	157	361	297	138	796	+ 12
John P. O'Donnell	725	86	49	135	0	2	2	128	299	321	112	732	- 7
John J. Russo	610	96	50	146	0	0	0	167	298	207	84	589	+ 21
Joseph D. Russo	934	95	27	122	1	1	2	132	433	234	257	924	+ 10
Michael J. Russo	764	92	58	150	0	0	0	165	329	231	189	749	+ 15
Nancy Margaret Russo	484	92	57	149	1	0	1	139	215	186	93	494	- 10
Shirley Strickland Saffold	779	90	49	139	1	1	2	148	317	276	177	770	+ 9
Ronald Suster	701	98	48	146	2	1	3	139	295	267	146	708	- 7
John D. Sutula	853	89	49	138	0	5	5	183	305	270	233	808	+ 45
Kathleen Ann Sutula	611	100	53	153	0	3	3	152	280	198	134	612	- 1
Joan Synenberg	897	89	47	136	0	0	0	135	431	305	162	898	- 1
Steven J. Terry	792	94	55	149	0	3	3	131	366	215	229	810	- 18
José A. Villanueva	890	92	39	131	. 0	. 1	1	85	452	312	172	936	- 46
TOTALS	25616	3137	1616	4753	16	48	64	5146	11488	8563	5172	25223	+ 393



Corrections/Adjustments

There was an error in the data reported on page 20 of the Statistics Report for December 2007. The error existed in the Total field of the chart for New Tax Judicial Foreclosure Filings by Month for Year 2007.

The chart on the left reflects the error. The chart on the right reflects the correction.

Month	# Filings
Jan-07	213
Feb-07	113
Mar-07	169
Apr-07	137
May-07	90
Jun-07	89
Jul-07	99
Aug-07	225
Sep-07	138
Oct-07	79
Nov-07	107
Dec-07	57
Avg	126
Total	1459

Month	# Filings
Jan-07	213
Feb-07	113
Mar-07	169
Apr-07	137
May-07	90
Jun-07	89
Jul-07	99
Aug-07	225
Sep-07	138
Oct-07	79
Nov-07	107
Dec-07	57
Avg	126
Total	1516

The graph is correct. It does not show yearly total so it was not impacted by the error.

