

Statistics Report January 2008

Nancy R. McDonnell Administrative and Presiding Judge

Table of Contents

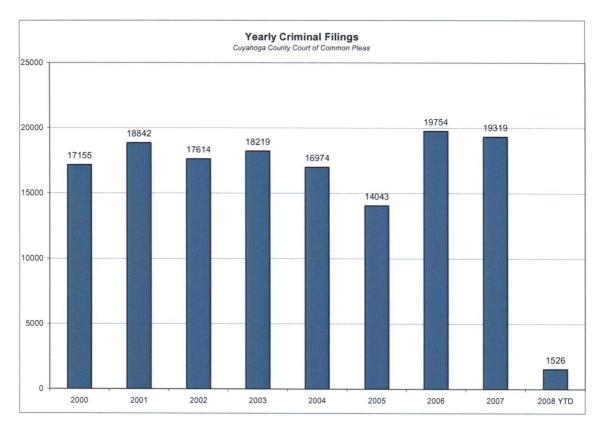
Criminal Statistics

	Newly Filea, Re-Activatea and Transferred In Cases	1
	Yearly Criminal Terminations	2
	Pending Criminal Cases End of Period	
	Clearance Rate	
	Arrest to Disposition Timeline	
	Average Arrest to Disposition Timeline (Jail Cases)	6
	Average Arrest to Disposition Timeline (Non-Jail Cases)	7
	Average Arrest to Disposition Timeline (Combined)	8
	Arraignment Activity	9
For	eclosure Statistics	
	Pending Marsh. Of Lien/QT/Part Cases Referred to Magistrates	10
	Pending Tax Lien & Certificate Cases Referred to Magistrates	12
	Percent. Of Pending Foreclosure Cases by Filing Year	13
	Clearance Rate	14
	Average Days to Disposition (Excluding Stays & Tax Cases)	17
	Average Days to Disposition (Excluding Stays, Including Tax)	18
	Total New Foreclosure Filings 1995 – 2007 by Year	_ 19
	Total New Marsh. Of Lien/QT/Part. Filings 2006 - 2008 by Month_	20
	Total New Tax Lien & Certificate Filings 2006–2008 by Month	21
	Total New Foreclosure Filings 2006 – 2008 by Month	22
	Magistrates' Monthly Reports	23
	Foreclosure Statistics by Judge	
	Corrections/Adjustments	_ 37

Criminal Case Statistics

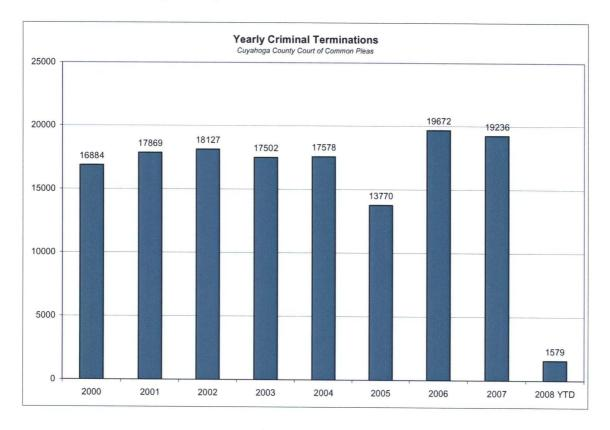
Newly Filed, Re-Activated And Transferred In Cases

The following chart is a representation of all newly filed, re-activated, and transferred in cases in Cuyahoga County Court of Common Pleas from 2000 – January 2008. Newly filed cases are defined as having been arraigned and assigned to a Judge. Re-activated cases are defined as cases where a defendant was unavailable for trial but has now become ready to proceed. Transferred cases are defined as cases moved from one Judge's docket to another. This could be due to re-assignment to a mental health Judge or after additional information indicates that by Court rule, the case should have been assigned to another Judge.



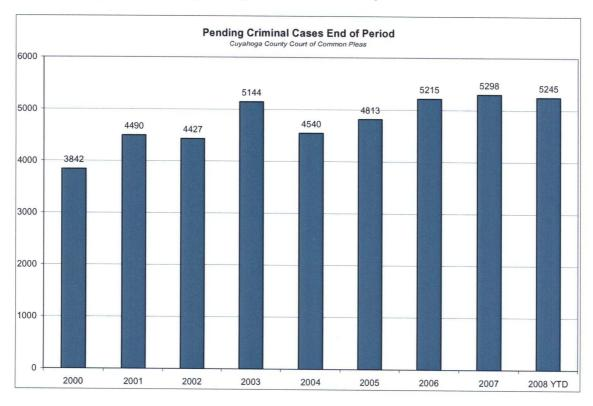
Yearly Criminal Terminations

The following chart represents the cases that have been terminated by the Court from 2000 – January 2008. These are all cases that have been terminated by trial, plea or dismissal. Also cases where a defendant has become unavailable for trial or sentencing are reported as terminated.

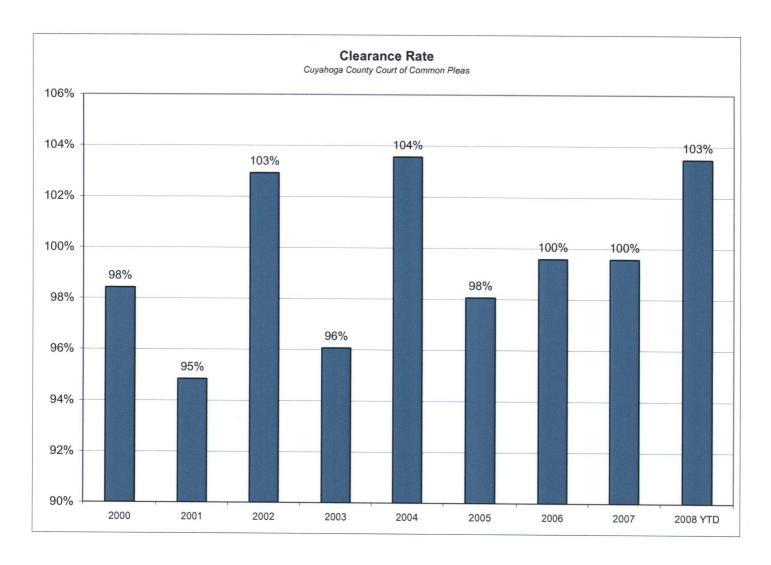


Pending Criminal Cases End of Period

The following chart represents the total number of cases pending at the end of the reporting period from 2000 – January 2008. Taking the total number of cases pending at the beginning of the period, adding all newly filed, re-activated and transferred in cases arrives at the total pending value. The total number of cases that have been terminated in the period are then subtracted from the total pending to give the value pending at the end of the period.



Clearance Rate



Arrest to Disposition Timeline

Arrest to disposition timeline is a method to measure how felony cases flow through the Cuyahoga County Criminal Justice System. By capturing how long a case takes to move from stage to stage, we can examine where problems may exist and where potential improvements in case processing can be made.

The source data was extracted from the Cuyahoga County Court of Common Pleas Case Management System. The overall population of sample data was based on cases terminated in a given month excluding cases that have gone through diversion programs. A case is defined as a defendant and all charges involved in a single incident. The time period for the extracted data was January 2008.

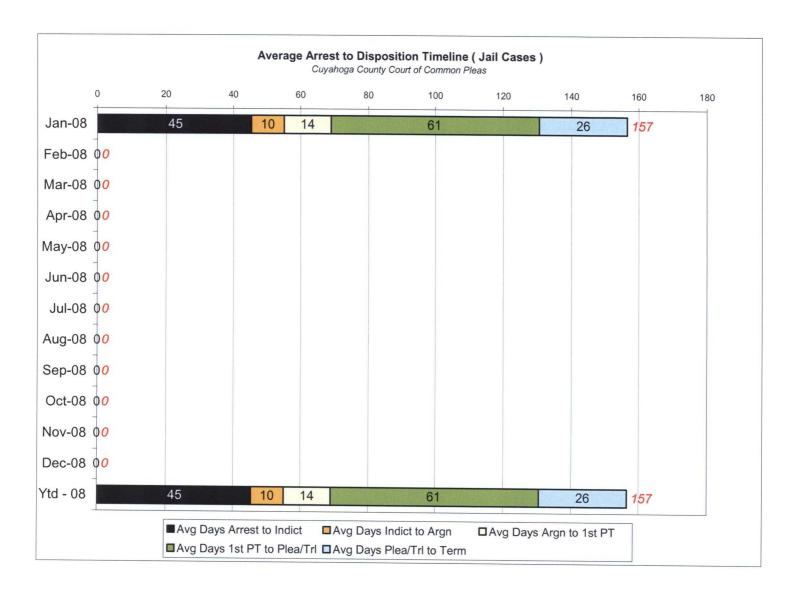
The stages examined were:

- 1. Arrest to Indictment
- 2. Indictment to Arraignment
- 3. Arraignment to 1st Pre-Trial
- 4. 1st Pre-Trial to Plea/Trial
- 5. Plea/Trial to Termination

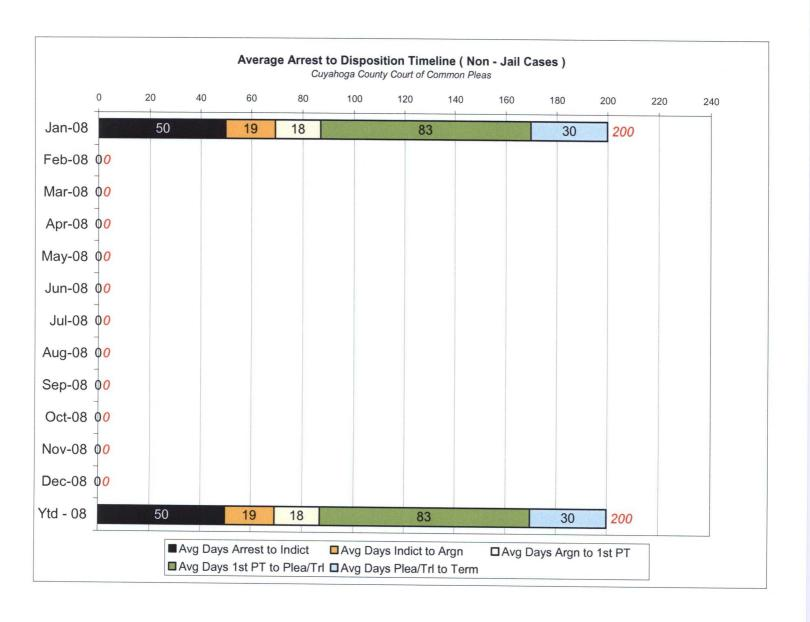
Due to the fact that each case may or may not have all of the stage date elements, a method to arrive at stage averages was applied. For a case to be included in the average for a stage there would need to be both dates for the given stage. A case would be included in the Arrest to Indictment stage if both arrest date and indictment date were available. This method was applied to each of the five stages. Next we calculated the total number of cases that met the date criteria for each of the ranges and also the total number of days between each date. To arrive at an average, the total number of days for each case in each range was calculated and divided by the total number of cases that met the date criteria. If a case had a time period or periods where the defendant was capiased or referred to the Psych Clinic, that amount of time was subtracted from the appropriate range.

The following three charts are for Jail, Non-Jail and combined Jail and Non-Jail cases. Jail and Non-Jail cases are defined by the status of the defendant at arraignment.

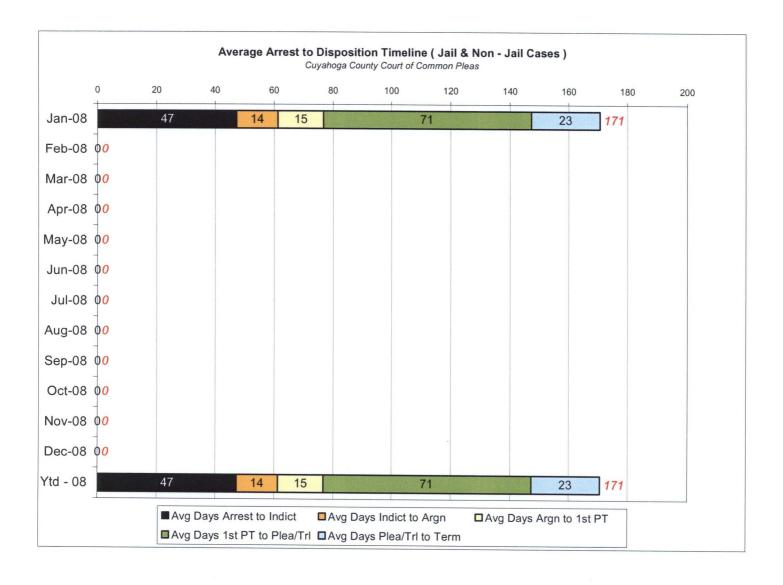
Average Arrest to Disposition Timeline (Jail Cases)



Average Arrest to Disposition Timeline (Non-Jail Cases)

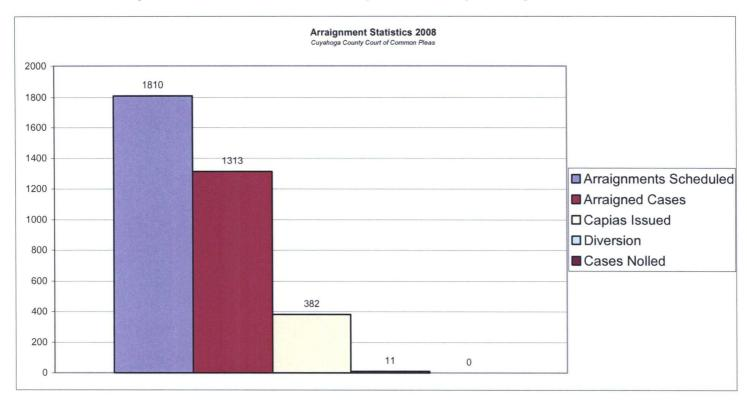


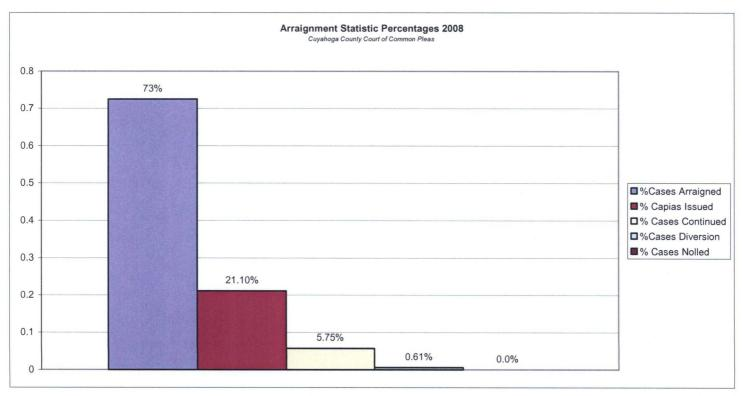
Average Arrest to Disposition Timeline (Jail and Non-Jail Cases)

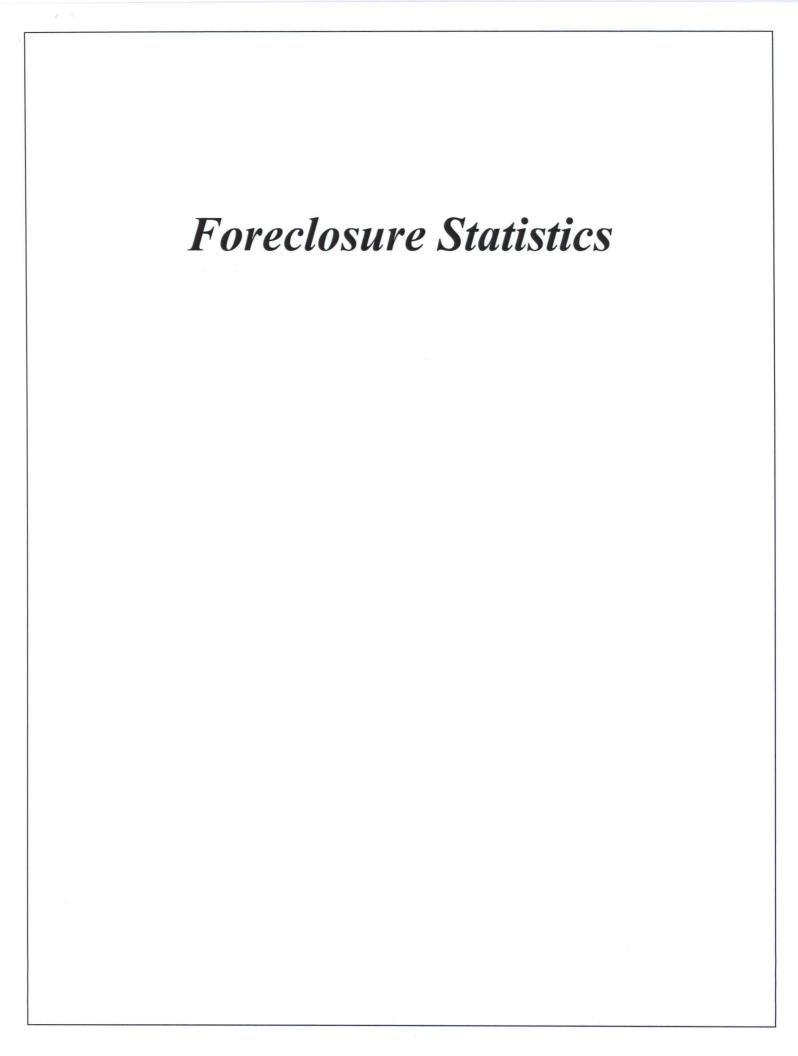


Arraignment Statistics

The arraignment statistics were provided by the Criminal Records Department. They are provided to give a representation of arraignment activity in the Court in January 2008. These statistics include jail and non – jail arraignments.

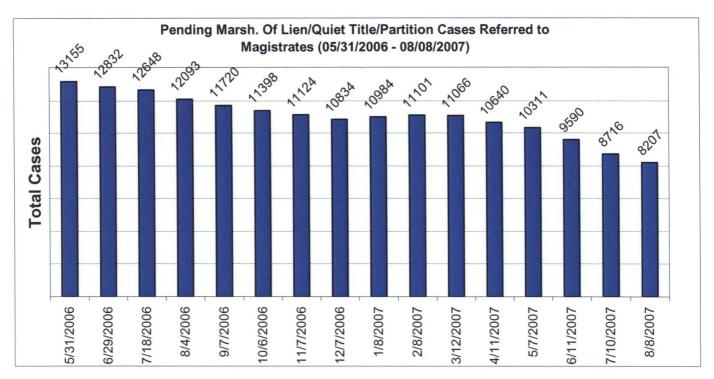






Pending Marsh of Lien/Quiet Title/Partition Cases Referred to Magistrates

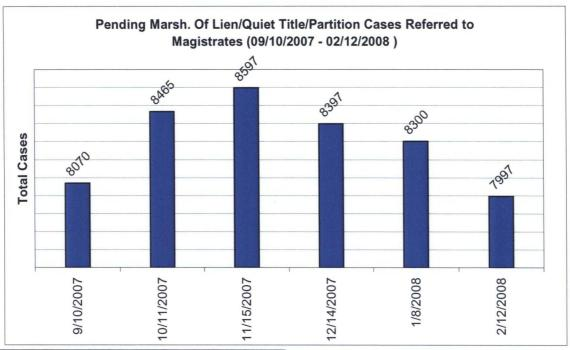
The following chart is a display of the number of pending Marsh. Of Lien, Quiet Title, and Partition cases referred to the Magistrates on specific dates. The table below shows the number of these cases pending for each year since 1990.



Pendir	ng N	larsh. o	f Lien/0	Quiet T	itle/Par	tition C	ases R	eferred	to Mag	gistrate	S						
	As of:	5/31/2006	6/29/2006	7/18/2006	8/4/2006	9/7/2006	10/6/2006	11/7/2006	12/7/2006	1/8/2007	2/8/2007	3/12/2007	4/11/2007	5/7/2007	6/11/2007	7/10/2007	8/8/2007
Year																	
1990		0	0	0	0	0	0	0	0	0	0	0	0	0	0	0	0
1991		0	0	0	0	0	1	1	1	1	1	1	0	0	0	0	0
1992		0	0	0	0	0	0	0	0	0	0	0	0	0	0	0	0
1993		0	0	0	0	0	0	0	0	0	0	0	0	0	0	1	1
1994		0	0	0	0	0	0	0	0	0	0	0	0	0	0	1	1
1995		0	0	1	1	1	1	1	0	0	0	0	0	0	0	0	0
1996		2	1	1	2	2	1	1	1	1	1	1	1	1	1	1	0
1997		1	1	1	0	0	0	0	0	0	0	0	0	0	0	0	0
1998		3	2	2	1	1	1	1	1	1	1	1	1	1	1	1	1
1999		13	12	12	9	9	9	6	5	4	3	1	2	1	0	0	0
2000		43	39	34	29	23	20	18	15	8	9	4	6	5	4	3	1
2001		122	107	99	87	76	70	54	49	43	37	31	28	23	15	11	9
2002		405	351	325	278	248	210	172	157	144	122	112	95	81	75	64	55
2003		702	602	549	482	414	361	304	262	238	212	197	182	159	130	105	94
2004		1788	1549	1380	1224	1047	922	802	663	552	482	435	380	331	283	224	196
2005		5653	5004	4603	4057	3529	2884	2428	1897	1611	1329	1169	945	855	712	508	418
2006		4423	5164	5641	5923	6370	6918	7336	7783	8360	7478	6591	5336	4568	3538	2588	1972
2007		0	0	0	0	0	0	0	0	21	1426	2523	3664	4286	4831	5209	5459
2008																	
Total		13155	12832	12648	12093	11720	11398	11124	10834	10984	11101	11066	10640	10311	9590	8716	8207

Pending Marsh. Of Lien/Quiet Title/Partition Cases Referred to Magistrates

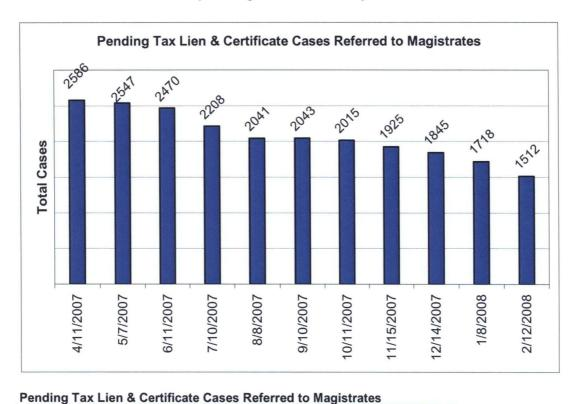
The following chart is a display of the number of pending Marsh. Of Lien, Quiet Title, and Partition cases referred to the Magistrates on specific dates. The table below shows the number of these cases pending from each year since 1990.



_		-					
	As of:	9/10/2007	10/11/2007	11/15/2007	12/14/2007	1/8/2008	2/12/2008
Year							
1990		0	0	0	0	0	0
1991		0	0	0	0	0	0
1992		0	0	0	0	0	0
1993		1	1	1	1	0	0
1994		1	1	1	1	0	0
1995		0	0	0	0	0	0
1996		0	0	0	0	0	0
1997		0	0	0	0	0	0
1998		1	1	1	1	0	0
1999		0	0	0	0	0	0
2000	-	1	1	1	2	2	2
2001		11	12	12	12	10	8
2002		48	51	47	45	37	34
2003		87	82	84	70	65	56
2004		174	160	163	144	134	111
2005		359	338	311	282	252	225
2006		1534	1341	1120	907	786	607
2007		5853	6477	6856	6932	6899	5504
2008					1 :	115	1450
Total		8070	8465	8597	8397	8300	7997

Pending Tax Lien & Certificate Cases Referred to Magistrates

The following chart is a display of the number of pending Tax Lien & Tax Certificate cases referred to the Magistrates on specific dates. The table below shows the number of these pending cases in each year since 1990.



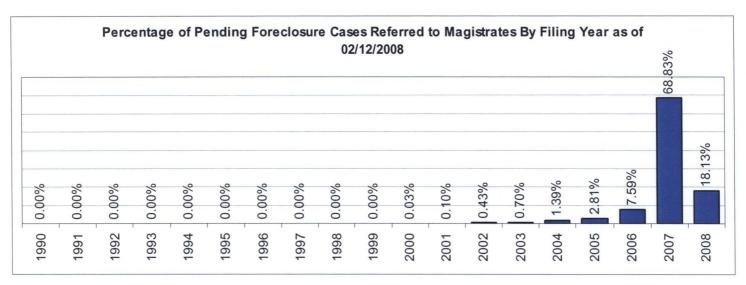
/2007

2/12/2008

		As of:	4/11/2007	5/7/2007	6/11/2007	7/10/2007	8/8/2007	9/10/2007	10/11/2007	11/15/2007	12/14/2007	1/8/2008	
	Year												
	1990		0	0	0	0	0	0	0	0	0	0	
	1991		0	0	0	0	0	0	0	0	0	0	
	1992		0	0	0	0	0	0	0	0	0	0	
	1993		0	0	0	0	0	0	0	0	0	0	
	1994		0	0	0	0	0	0	0	0	0	0	
	1995		0	0	0	0	0	0	0	0	0	0	
	1996		1	1	1	1	0	0	0	0	0	0	
	1997		0	0	0	0	0	0	0	0	0	0	
- 1	1000					-						_	

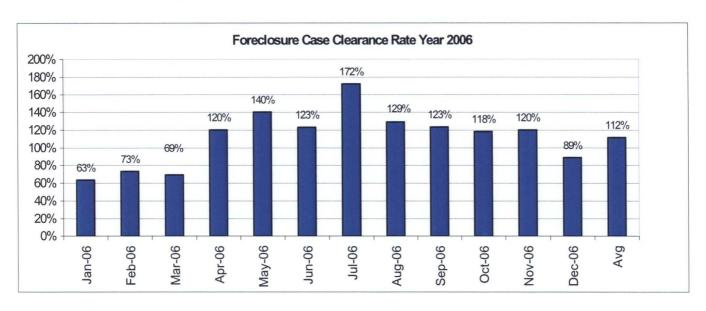
Percentage of Pending Foreclosure Cases By Filing Year

The following chart is a representation of the total number of pending foreclosure cases by filing year expressed as a percentage on a specific date. The table below is the supporting data for this chart.



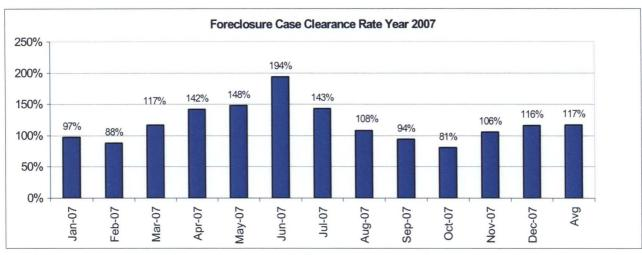
	As of:	2/12/2008	% of Total
Year			
1990		0	0.00%
1991		0	0.00%
1992		0	0.00%
1993		0 0	0.00%
1994			0.00%
1995		0	0.00%
1996		0	0.00%
1997		0	0.00%
1998		0	0.00%
1999		0	0.00%
2000		2	0.03%
2001		8	0.10%
2002		34	0.43%
2003		56	0.70%
2004		111	1.39%
2005		225	2.81%
2006		607	7.59%
2007		5504	68.83%
2008		1450	18.13%
Total		7997	100.00%

Foreclosure Clearance Rate Year 2006



	Referrals & Reinstates	Dispositions	Clearance Rate
Jan-06	1173	743	63%
Feb-06	1275	933	73%
Mar-06	1439	996	69%
Apr-06	997	1198	120%
May-06	1173	1643	140%
Jun-06	1205	1482	123%
Jul-06	970	1669	172%
Aug-06	1252	1616	129%
Sep-06	1246	1537	123%
Oct-06	1367	1619	118%
Nov-06	1352	1624	120%
Dec-06	1343	1193	89%
Avg	1233	1354	112%
Total	14792	16253	


Foreclosure Clearance Rate Year 2007

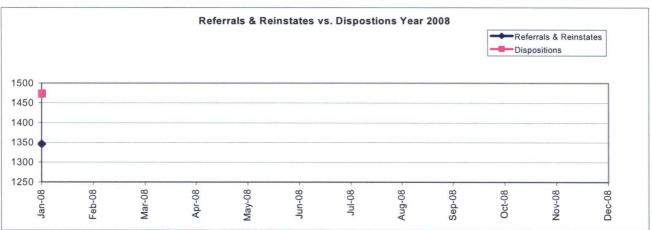




	Referrals & Reinstates	Dispositions	Clearance Rate
Jan-07	1591	1550	97%
Feb-07	1242	1095	88%
Mar-07	1393	1628	117%
Apr-07	1123	1592	142%
May-07	1126	1663	148%
Jun-07	1088	2109	194%
Jul-07	1187	1695	143%
Aug-07	1541	1666	108%
Sep-07	1222	1150	94%
Oct-07	1410	1138	81%
Nov-07	1280	1354	106%
Dec-07	1173	1365	116%
Avg	1281	1500	117%
Total	15376	18005	

Foreclosure Clearance Rate Year 2008

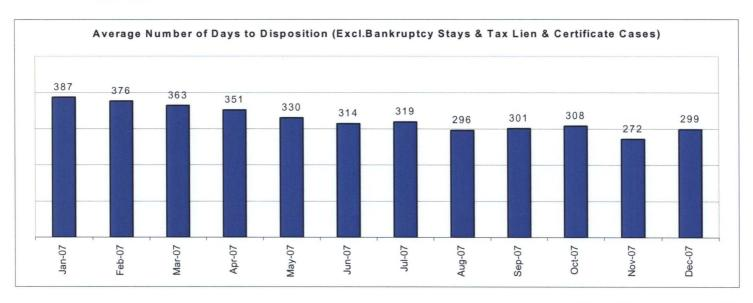


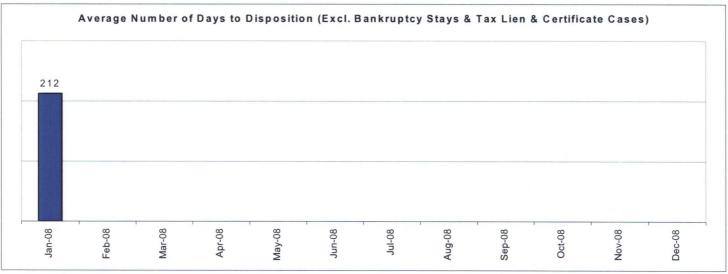


Foreclosure	Case Clearance Rate		
1	Referrals & Reinstates	Dispositions	Clearance Rate
Jan-08	1346	1473	109%
Feb-08			
Mar-08			
Apr-08			N = 2
May-08			
Jun-08			
Jul-08			
Aug-08			
Sep-08			
Oct-08			
Nov-08			
Dec-08			
Avg	1346	1473	109%
Total	1346	1473	

Average Number of Days to Disposition (Excluding Bankruptcy Stays & Tax Lien & Tax Certificate Cases)

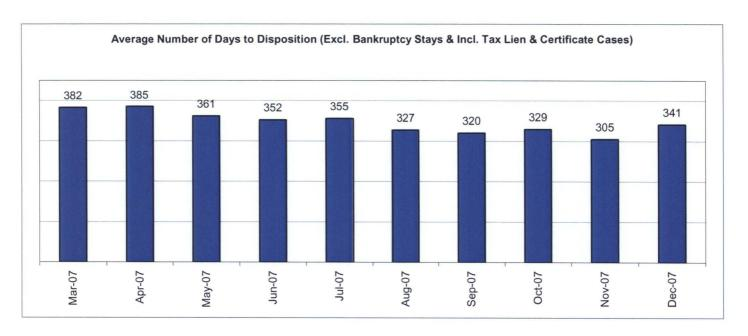
The average number of days to disposition is the number of days from filing to a final disposition entry being filed with the Clerk of Court. The data sample is based on all foreclosure cases terminated by decree or dismissal (cases terminated by bankruptcy are not included) in a month. Each case is examined to determine the number of days between filing and termination with the periods that a case may have been in bankruptcy subtracted. Adding the total days of all of the cases minus bankruptcy periods and dividing by the total number of cases calculates the average. In the following chart, tax foreclosure cases are excluded.






Average Number of Days to Disposition (Excluding Bankruptcy Stays & Including Tax Lien & Certificate Cases)

The average number of days to disposition is the number of days from filing to a final disposition entry being filed with the Clerk of Court. The data sample is based on all foreclosure cases terminated by decree or dismissal (cases terminated by bankruptcy are not included) in a month. Each case is examined to determine the number of days between filing and termination with the periods that a case may have been in bankruptcy subtracted. Adding the total days of all of the cases minus bankruptcy periods and dividing by the total number of cases calculates the average. In the following chart, all types of foreclosure cases are included.

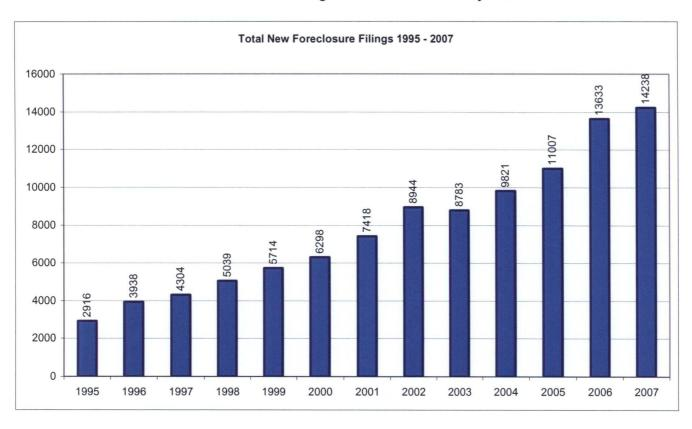




Total New Foreclosure Filings

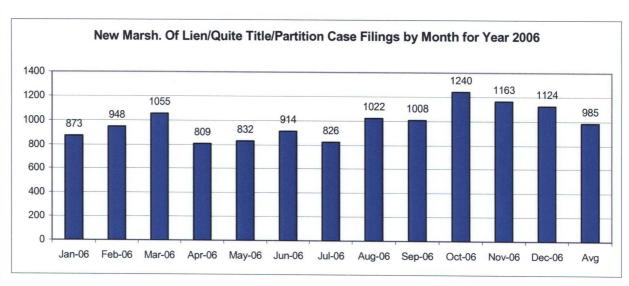
The following charts are provided as a historical view of new foreclosure filings.

- 1. Total New Foreclosure Filings from 1995 2007
- 2. Total New Marsh of Lien/Quite Title/Partition Filings from 2006 2008 by Month
- 3. Total New Tax Lien & Tax Certificate Filings by Month for 2006 2008 by Month
- 4. Total New Foreclosure Filings from 2006 2008 by Month

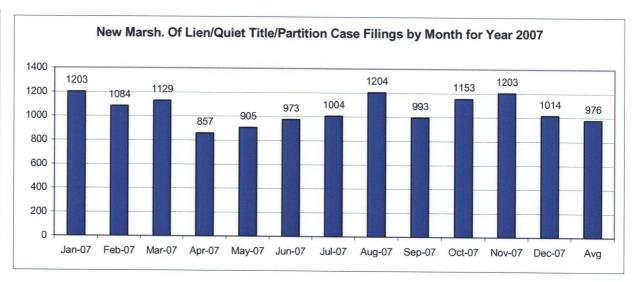


New Marsh of Lien./Quiet Title/Partition Filings by Month for 2006 – 2008 YTD


Month	# Filings
Jan-06	873
Feb-06	948
Mar-06	1055
Apr-06	809
May-06	832
Jun-06	914
Jul-06	826
Aug-06	1022
Sep-06	1008
Oct-06	1240
Nov-06	1163
Dec-06	1124
Avg	985
Total	11814



Month	# Filings
Jan-07	1203
Feb-07	1084
Mar-07	1129
Apr-07	857
May-07	905
Jun-07	973
Jul-07	1004
Aug-07	1204
Sep-07	993
Oct-07	1153
Nov-07	1203
Dec-07	1014
Avg	976
Total	12722

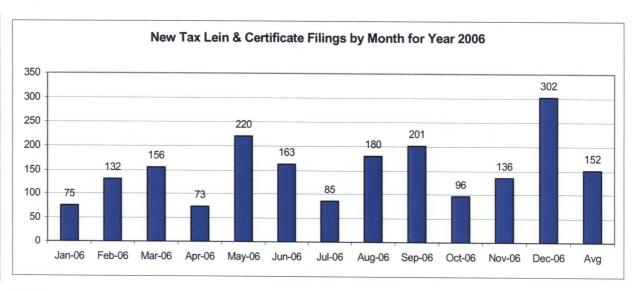


Month	# Filings
Jan-08	1191
Feb-08	
Mar-08	
Apr-08	
May-08	
Jun-08	
Jul-08	
Aug-08	
Sep-08	
Oct-08	
Nov-08	
Dec-08	
Avg	1191
Total	1191

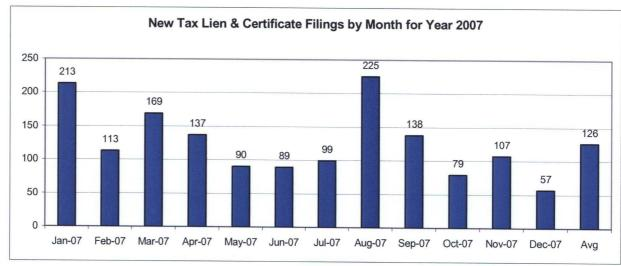


New Tax Lien & Certificate Filings by Month for Year 2006 – 2008 YTD


Mandle	и Г:::
Month	# Filings
Jan-06	75
Feb-06	132
Mar-06	156
Apr-06	73
May-06	220
Jun-06	163
Jul-06	85
Aug-06	180
Sep-06	201
Oct-06	96
Nov-06	136
Dec-06	302
Avg	152
Total	1819



Month	# Filings
Jan-07	213
Feb-07	113
Mar-07	169
Apr-07	137
May-07	90
Jun-07	89
Jul-07	99
Aug-07	225
Sep-07	138
Oct-07	79
Nov-07	107
Dec-07	57
Avg	126
Total	1516



Month	# Filings
Jan-08	84
Feb-08	
Mar-08	
Apr-08	
May-08	
Jun-08	
Jul-08	
Aug-08	
Sep-08	
Oct-08	
Nov-08	
Dec-08	
Avg	84
Total	84



Total New Foreclosure Filings by Month for Year 2006 – 2008

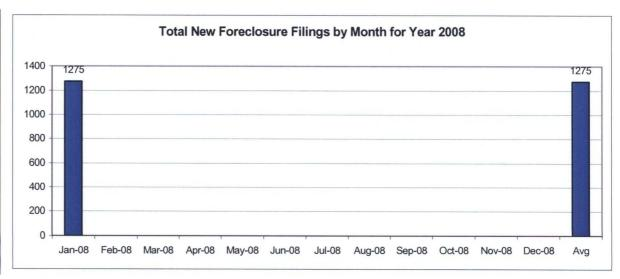
Month	# Filings
Jan-06	948
Feb-06	1080
Mar-06	1211
Apr-06	882
May-06	1052
Jun-06	1077
Jul-06	911
Aug-06	1202
Sep-06	1209
Oct-06	1336
Nov-06	1299
Dec-06	1426
Avg	1136
Total	13633



Month	# Filings
Jan-07	1416
Feb-07	1197
Mar-07	1298
Apr-07	994
May-07	995
Jun-07	1062
Jul-07	1103
Aug-07	1429
Sep-07	1131
Oct-07	1232
Nov-07	1310
Dec-07	1071
Avg	1187
Total	14238



Month	# Filings
Jan-08	1275
Feb-08	
Mar-08	
Apr-08	
May-08	
Jun-08	
Jul-08	
Aug-08	
Sep-08	
Oct-08	
Nov-08	
Dec-08	
Avg	1275
Total	1275



The Magistrates' Monthly Report consists of 5 reports. Below is a description of each.

Magistrate's Monthly Supplemental Journal Entry Report (R415)

Retrieves total number of supplemental entries and Decrees of Confirmation of Sheriff's sale created during a specific period. A supplemental entry is any journal created by a magistrate, which does not close out a case. For example, any magistrate's order (MG) setting a hearing, any journal entry (JE) ruling on a motion, journals confirming Sheriff's sales, etc.).

Magistrate's Full Disposition Count by Magistrate Report (R413)

Retrieves total number of cases disposed of during a specific period. The dispositions are grouped by Magistrate and then broken down by the type of disposition (i. e. Default, Dismissed with Prejudiced, Dismissed without Prejudiced, etc.) This report can be printed three different ways. Including tax cases (Full Dispositions), excluding tax cases (Non-Tax Dispositions), and Tax cases only (Tax Dispositions).

Magistrate's Monthly Cases Referred/Reinstated Report (R418)

Retrieves newly field cases referred to the Magistrates Dept. and cases previously disposed by the Magistrates Dept. that are reinstated and re-referred to the magistrates. The cases are separated by Tax (filing code 1465; Tax Foreclosure & 1466; Tax Certificate Foreclosure) and Non-Tax (1460; Foreclosure Marsh. Of Lien, 1480; Partition, 1470; Quiet Title, misc. (i. e. 1391; Contract Other, etc.).

Magistrate's Monthly Hearing Totals Report (R3146)

Retrieves total number of hearings held during one month. The hearings are grouped by Magistrate and then broken down by what type hearing was held (i. e. Default, Pretrial, etc.).

Magistrate's Monthly Case Load Report (R3147)

Retrieves individual caseload totals for individual magistrates during a specific period. The cases are grouped by magistrate and then broken down by case type (i. e. tax foreclosure, tax certificate foreclosure and non-tax foreclosure).

DATE: 04/03/2008 FIME: 10:39 AM OFFICE OF THE MAGISTRATES
SUPPLEMENTAL FORECLOSURE STATISTICS MONTHLY REPORT
REPORTING PERIOD: JANUARY 2008

PAGE: 1 CMSR415

SUPPLEMENTALS		
AUGUSTYN		394
BAKER		434
BUCHA		508
CUTHBERT		653
DYKE		191
GAUNTNER		448
GONZALEZ		554
HALL		502
HIPPLEY		0
JACKSON		439
KLEIN		452
LUCAS		286
OLSZTYN		678
WEISS		316
UNACCOUNTED	FOR	343
	TOTAL	6198
CONFIRMATIONS		
	TOTAL	616

DATE: 04/03/2008 ГІМЕ: 10:44 AM

CUYAHOGA COUNTY COURT OF COMMON PLEAS OFFICE OF THE MAGISTRATES

Full Disposition Count by Magistrate REPORTING PERIOD: FROM 01/01/2008 TO 01/31/2008

PAGE: 1 CMSR413

MagID	Dispose Type	Tax Cert.	Tax Treas.	Total
KCA	_			
	Bank	0	0	2
	Def	0	0	26
	Dism Def Vecate	0	0	27
	Ref. Vacate Court Trial	0	0	0
	Other	0	0	1
MAG'S		0	0	<u>56</u>
GDB				
	Bank	0	0	8
	Def	0	0	91
	Dism	0	0	34
	Ref. Vacate	0	0	0
	Court Trial Other	0	0	0 11
MAG'S		0	0	144
MB	Bank	0	0	8
	Def	0	0	54
	Dism	0	0	24
	Ref. Vacate	0	0	0
	Court Trial	0	0	0
	Other	0	0	13
MAG'S	<u>rotal</u>	0	0	99
SMB				
SIVID	Bank	0	0	4
	Def	0	0	50
	Dism	0	0	20
	Ref. Vacate	0	0	0
	Court Trial	0	0	0
	Other	0	1	12
MAG'S	<u>FOTAL</u>	0	1	<u>86</u>
ARC			-	
TRICE	Bank	0	0	9
	Def	0	0	56
	Dism	0	0	36
	Ref. Vacate	0	0	0
	Court Trial	0	0	0
	Other	0	0	10
MAG'S	<u>FOTAL</u>	0	0	111
JTD				
3.0	Bank	0	0	7
	Def	3	0	48
	Dism	1	0	22
	Ref. Vacate	0	0	0
	Court Trial	0	0	0
MAG'S	Other	5	1 1	86 86
MAG 5	IVIAL	3		00
TMG				
	Bank	0	0	4
	Def	0	0	27
	Dism	0	0	39
	Ref. Vacate	0	0	0
	Court Trial Other	0	0	13
MAG'S		0	0	83
		-	-	
TG	Bank	0	0	16
	Def	0	0	93
	Dism	0	0	22
	Ref. Vacate	0	0	0

Decrees	914
Defaults	689
Other	223
Court Trial	2
Dismissals	460
Bankruptcy	99
Ref. Vacated	0
Grand Total	1473

OFFICE OF THE MAGISTRATES

Full Disposition Count by Magistrate REPORTING PERIOD: FROM 01/01/2008 TO 01/31/2008

PAGE: 2 CMSR413

MagID	Dispose Type	Tax Cert.	Tax Treas.	Total
	Court Trial	0	0	0
	Other	0	0	10
MAG'S T	<u>rotal</u>	0	0	141
SNH				
	Bank	0	0	8
	Def	0	0	54
	Dism Def. Vecate	0	0	46 0
	Ref. Vacate Court Trial	0	0	0
	Other	0	0	7
MAG'S		0	0	115
JLJ				
JLJ	Bank	0	0	10
	Def	0	0	56
	Dism	0	0	35
	Ref. Vacate	0	0	0
	Court Trial Other	0	0	0 10
MAG'S		0	0	111
MK	D. L	0	0	7
	Bank Def	0	0	7 42
	Dism	0	0	17
	Ref. Vacate	0	0	0
	Court Trial	0	0	2
MACIE	Other	0	0	7
MAG'S	IOIAL	0	0	<u>75</u>
PL				
	Bank	1	0	1
	Def Dism	17 43	0 35	17 79
	Ref. Vacate	0	0	0
	Court Trial	0	0	0
	Other	1	58	59
MAG'S	TOTAL	62	93	<u>156</u>
CEO				
	Bank	0	0	14
	Def	0	0	66
	Dism	0	0	41
	Ref. Vacate Court Trial	0	0	0
	Other	0	0	7
MAG'S	TOTAL	0	0	128
CW				
CW	Bank	0	1	1
	Def	9	0	9
	Dism	13	5	18
	Ref. Vacate	0	0	0
	Court Trial Other	0 3	0 51	0 54
MAG'S		25	57	82

DATE: 04/03/2008

ΓΙΜΕ: 10:44 AM

DATE: 04/03/2008 **TIME:** 10:44 AM

OFFICE OF THE MAGISTRATES
MAGISTRATE'S MONTHLY REF/REIN CASES
FROM 01/01/2008 TO 01/31/2008

CMSR418

MAGISTRATE	Tax Treas.	NEW REFE Tax Cert.	CRRALS Non-Tax	Total	Tax Treas.	REINSTA Tax Cert.	ATED Non-Tax	Total
AUGUSTYN/KEVIN/C	0	0	72	72	0	0	9	9
BAKER/GAIL/D	0	0	94	94	0	0	6	6
BANKS/MARIE/	0	0	105	105	0	0	1	1
BUCHA/STEPHEN/M	0	0	59	59	0	0	14	14
CUTHBERT/AMY/R	0	0	117	117	0	0	14	14
DYKE/JOHN/T	0	3	76	79	0	0	3	3
GAUNTNER/TIMOTHY/M	0	0	74	74	0	0	7	7
GONZALEZ/TRACEY/	0	0	95	95	0	0	10	10
HALL/STEPHANIE/N	0	0	119	119	0	0	11	11
JACKSON/JIM/L	0	0	110	110	0	0	6	6
KLEIN/MONICA/	0	0	123	123	0	0	3	3
LUCAS/PAUL/	1	40	0	41	0	0	0	0
OLSZTYN/CHRISTOPHER/E	0	0	120	120	0	0	12	12
WEISS/CAROL/	4	37	0	41	0	1	0	1
TOTAL	5	80	1164	1240	0		06	
		80	1104	1249	0	1	96	97
COMBINED TOTAL	1346							

OFFICE OF THE MAGISTRATES MAG MONTHLY HEARING TOTALS

DATE: 04/03/2008

TIME: 10:45 AM

TOTAL:

97

Reporting Period: January 2008

PAGE: 1 CMSR3146

		Monthly Hearing Total	1,355	
AUGUSTYN				
Default Hearings	75			
Tax Hearings	0			
Pretrials	22			
TOTAL:	97			
BAKER				
Default Hearings	75			
Tax Hearings	0			
Pretrials	4			
TOTAL:	79			
BANKS				
Default Hearings	112			
Tax Hearings	0			
Pretrials	11			
TOTAL:	123			
BUCHA	(1969)			
Default Hearings	65			
Tax Hearings Pretrials	0 22			
TOTAL:	87			
CUTHBERT				
Default Hearings	93			
Tax Hearings	0			
Pretrials	18			
TOTAL:	111			
DYKE				
Default Hearings	24			
Tax Hearings	0			
Pretrials	5			
TOTAL:	29			
GAUNTNER				
Default Hearings	62			
Tax Hearings	0			
Pretrials	12			
TOTAL:	74			
GONZALEZ	00			
Default Hearings	88			
Tax Hearings Pretrials	0 7			
TOTAL:	95			
HALL				
Default Hearings	70			
Tax Hearings	0			
Pretrials	3			
TOTAL:	73			
JACKSON				
Default Hearings	81			
Tax Hearings	0			
Pretrials	16			

OFFICE OF THE MAGISTRATES MAG MONTHLY HEARING TOTALS Reporting Period: January 2008

PAGE: 2 CMSR3146

KLEIN	
Default Hearings	109
Tax Hearings	0
Pretrials	9
TOTAL:	118
LUCAS	
Default Hearings	0
Tax Hearings	94
Pretrials	27
TOTAL:	121
OLSZTYN	
Default Hearings	102
Tax Hearings	0
Pretrials	8
TOTAL:	110
WEISS	
Default Hearings	2
Tax Hearings	98
Pretrials	41
TOTAL:	141

DATE: 04/03/2008

ΓΙΜΕ: 10:45 ΑΜ

DATE: 04/03/2008 TIME: 10:45 AM

Office of the Magistrates Magistrate's Monthly Case Load MONTH: JANUARY 2008

PAGE: 1 CMSR3147

Magistrate Name	Non Tax To	tal Tax Ce	rt. Tax Trea	as. Total Ta	ax Total Cases
AUGUSTYN	317	0	0	0	317
BAKER	559	0	0	0	559
BANKS	648	0	0	0	648
BUCHA	389	0	2	2	391
CUTHBERT	522	0	0	0	522
DYKE	340	7	9	16	356
GAUNTNER	363	0	0	0	363
GONZALEZ	675	0	0	0	675
HALL	747	0	0	0	747
JACKSON	611	0	0	0	611
KLEIN	729	0	0	0	729
LUCAS	5	301	485	786	791
OLSZTYN	585	0	1	1	586
WEISS	8	294	476	770	778
	Non Tax Total: 6498	Cert.Tax Total: 602	Tax Treas. Total: 973	Total Tax: 1575	Total Cases: 8073

Report CMSR1062 - Foreclosure Statistics by Judge

Report CMSR1062 provides a list of foreclosure case activity for each Judge. The report identifies how many cases were pending at the beginning of the period. The new cases filed and cases that were transferred in or reactivated are added to the number pending at the beginning of the period. It then shows the type and number of terminations for the period. The total terminations are subtracted from the total pending which provides the pending at the end of the period.

DATE: 04/07/2008 ΓΙΜΕ: 02:22 PM Foreclosure Statistics by Judge Reporting Period: February 2008

PAGE: 1 CMSR1062

Judge						
AMBROSE, DICK Pending at Beg of Period 221		New Cases Filed 43	Cases Trans	sferred In / Reactiva 7	ted	Total 271
Terminations Bankruptcy 6	Default 18	RefVacated 0	Court Trial	Dismiss 13	Other	Total 49
				Total Pending at E	nd of Period	222
BURNSIDE, JANET R Pending at Beg of Period 253	New Cases Filed 36		Cases Tran	sferred In / Reactiva 2	ited	Total 291
Terminations Bankruptcy 5	Default 15	RefVacated 0	Court Trial	Dismiss 22	Other 11	Total 53
				Total Pending at E	nd of Period	238
CALLAHAN, KENNETH R Pending at Beg of Period 303		New Cases Filed 42	Cases Tran	sferred In / Reactive 3	ated	Total 348
Terminations Bankruptcy 2	Default 19	RefVacated 0	Court Trial	Dismiss 16	Other 10	Total 47
				Total Pending at E	and of Period	301
CORRIGAN, BRIAN J Pending at Beg of Period 285		New Cases Filed 31	Cases Transferred In / Reactivated 2			Total 318
Terminations Bankruptcy 4	Default 8	RefVacated 0	Court Trial	Dismiss 18	Other 9	Total
				Total Pending at E	and of Period	279
CORRIGAN, PETER J Pending at Beg of Period 289 Terminations		New Cases Filed 33	Cases Tran	asferred In / Reactiva	ated	Total 329
Bankruptcy 12	Default 40	RefVacated 0	Court Trial 0	Dismiss 14	Other 14	Total 80
				Total Pending at E	End of Period	249
DONNELLY, MICHAEL P Pending at Beg of Period 287 Terminations		New Cases Filed 36	Cases Tran	Total 326		
Bankruptcy 1	Default 12	RefVacated 0	Court Trial 0	Dismiss 8	Other 9	Total 30
				Total Pending at E	End of Period	296
FRIEDLAND, CAROLYN B Pending at Beg of Period 240		New Cases Filed 39	Cases Tran	asferred In / Reactive 3	ated	Total 282
Terminations Bankruptcy 5	Default 18	RefVacated 0	Court Trial 0	Dismiss 10	Other 4	Total 37
				Total Pending at E	End of Period	245

DATE: 04/07/2008 TIME: 02:22 PM

KILBANE-KOCH, JUDITH

Foreclosure Statistics by Judge Reporting Period: February 2008

PAGE: 2 CMSR1062

Judge						
Pending at Beg of Period 263		New Cases Filed 31	Cases Tran	ited	Total 302	
Terminations Bankruptcy 4	Default 12	RefVacated 0	Court Trial	Dismiss 10	Other	Total 37
				Total Pending at E	and of Period	265
FUERST, NANCY A Pending at Beg of Period 271		New Cases Filed 37	Cases Tran	sferred In / Reactive 5	nted	Total 313
Terminations Bankruptcy 2	Default 20	RefVacated 0	Court Trial 0	Dismiss 20	Other 8	Total 50
				Total Pending at E	End of Period	263
GALLAGHER, EILEEN A Pending at Beg of Period 174 Terminations		New Cases Filed 31	Cases Transferred In / Reactivated 3			Total 208
Bankruptcy 3	Default 19	RefVacated 0	Court Trial 0	Dismiss 18	Other 4	Total 44
				Total Pending at I	End of Period	164
GALLAGHER, EILEEN T Pending at Beg of Period 240		New Cases Filed 41	Cases Tran	Total 304		
Terminations Bankruptcy 4	Default 23	RefVacated 0	Court Trial 0	Dismiss 7	Other 27	Total 61
				Total Pending at I	End of Period	243
GALLAGHER, HOLLIE L Pending at Beg of Period 252		New Cases Filed 38	Cases Tran	nsferred In / Reactiv	ated	Total 293
Terminations Bankruptcy 4	Default 26	RefVacated 0	Court Trial 0	Dismiss 14	Other 10	Total 54
				Total Pending at I	End of Period	239
GAUL, DANIEL Pending at Beg of Period 318		New Cases Filed 46	Cases Tran	nsferred In / Reactiv 7	ated	Total 371
Terminations Bankruptcy 6	Default 7	RefVacated 0	Court Trial 0	Dismiss 17	Other 11	Total 41
				Total Pending at 1	End of Period	330
GREENE, LILLIAN J Pending at Beg of Period 285		New Cases Filed 37	Cases Tran	nsferred In / Reactiv	ated	Total 328
Terminations Bankruptcy 3	Default 16	RefVacated 0	Court Trial 0	Dismiss 15	Other	Total 45
				Total Pending at 1	End of Period	283

DATE: 04/07/2008 FIME: 02:22 PM

MCMONAGLE, TIMOTHY E

Foreclosure Statistics by Judge Reporting Period: February 2008

PAGE: 3 CMSR1062

Judge						
Pending at Beg of Period 293		New Cases Filed 33	Cases Trans	ted	Total 332	
Terminations Bankruptcy 1	Default 25	RefVacated 0	Court Trial	Dismiss 21	Other 11	Total 58
				Total Pending at E	nd of Period	274
MATIA, DAVID T Pending at Beg of Period 255		New Cases Filed 28	Cases Tran	sferred In / Reactiva	ited	Total 289
Terminations Bankruptcy 1	Default 22	RefVacated 0	Court Trial 0	Dismiss 10	Other 9	Total 42
				Total Pending at E	nd of Period	247
MCCAFFERTY, BRIDGET M Pending at Beg of Period 180 Terminations		New Cases Filed 36	Cases Tran	ated	Total 220	
Bankruptcy 0	Default 38	RefVacated 0	Court Trial 0	Dismiss 28	Other 2	Total 68
				Total Pending at E	and of Period	152
MCCORMICK, TIMOTHY Pending at Beg of Period 196		New Cases Filed 37	Cases Tran	nted	Total 237	
Terminations Bankruptcy 2	Default 25	RefVacated 0	Court Trial 0	Dismiss 16	Other 6	Total 49
				Total Pending at E	End of Period	188
MCDONNELL, NANCY R Pending at Beg of Period 68		New Cases Filed	Cases Transferred In / Reactivated			Total 80
Terminations Bankruptcy 1	Default 2	RefVacated 0	Court Trial 0	Dismiss 4	Other 4	Total 11
				Total Pending at E	End of Period	69
MCGINTY, TIMOTHY J Pending at Beg of Period 253	11	New Cases Filed 38	Cases Tran	nsferred In / Reactive 27	ated	Total 318
Terminations Bankruptcy 6	Default 18	RefVacated 0	Court Trial 0	Dismiss 11	Other 27	Total 62
				Total Pending at F	End of Period	256
MCMONAGLE, RICHARD J Pending at Beg of Period 282		New Cases Filed 33	Cases Tran	nsferred In / Reactive	ated	Total 324
Terminations Bankruptcy 2	Default 32	RefVacated 0	Court Trial 0	Dismiss 17	Other 10	Total 61
				Total Pending at I	End of Period	263

DATE: 04/07/2008 ΓΙΜΕ: 02:22 PM

SUSTER, RONALD

Foreclosure Statistics by Judge Reporting Period: February 2008

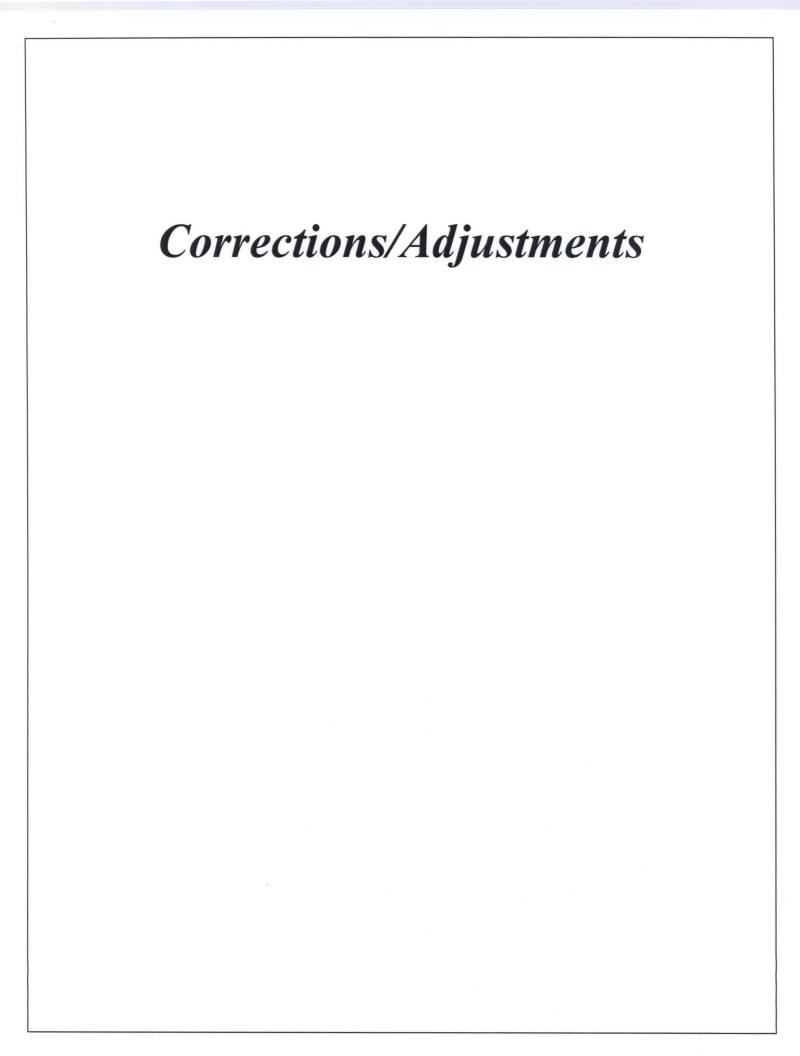
PAGE: 4 CMSR1062

ludge						
Pending at Beg of Period 305		New Cases Filed 37	Cases Trans	Total 346		
Terminations Bankruptcy 3	Default 25	RefVacated 0	Court Trial	Dismiss 14	Other 6	Total 48
				Total Pending at E	nd of Period	298
O'DONNELL, JOHN P Pending at Beg of Period 294		New Cases Filed 27	Cases Tran	sferred In / Reactive	nted	Total 326
Terminations Bankruptcy 4	Default 10	RefVacated 0	Court Trial 0	Dismiss 16	Other 7	Total 37
				Total Pending at E	End of Period	289
RUSSO, JOHN J Pending at Beg of Period 209 Terminations		New Cases Filed 40	Cases Tran		Total 253	
Bankruptcy 4	Default 23	RefVacated 0	Court Trial 0	Dismiss 18	Other 11	Total 56
				Total Pending at E	End of Period	197
RUSSO, JOSEPH D Pending at Beg of Period 204		New Cases Filed 30	Cases Tran	ated	Total 240	
Terminations Bankruptcy 3	Default 15	RefVacated 0	Court Trial 0	Dismiss 14	Other 5	Total
				Total Pending at E	End of Period	203
RUSSO, MICHAEL J Pending at Beg of Period 251		New Cases Filed 43	Cases Tran	nsferred In / Reactiva	ated	Total 295
Terminations Bankruptcy 4	Default 28	RefVacated 0	Court Trial 0	Dismiss 19	Other 12	Total 63
				Total Pending at F	End of Period	232
RUSSO, NANCY MARGARET Pending at Beg of Period 176 Terminations		New Cases Filed 33	Cases Tran	nsferred In / Reactive	ated	Total 210
Bankruptcy 5	Default 21	RefVacated 0	Court Trial 0	Dismiss 14	Other 3	Total 43
				Total Pending at I	End of Period	167
SAFFOLD, SHIRLEY STRICKL Pending at Beg of Period 276		New Cases Filed 38	Cases Tran	nsferred In / Reactive 5	ated	Total
Terminations Bankruptcy 2	Default 27	RefVacated 0	Court Trial 0	Dismiss 8	Other 5	Total
				Total Pending at I	End of Period	277

DATE: 04/07/2008 ΓΙΜΕ: 02:22 PM Foreclosure Statistics by Judge Reporting Period: February 2008

PAGE: 5 CMSR1062

Judge								
Pending at Beg of Period 261		New Cases Filed 40	Cases Tran	Total 308				
Terminations Bankruptcy 4	Default RefVacated 15 0		Court Trial	Dismiss 16	Other 8	Total 43		
				Total Pending at End of Period				
SUTULA, JOHN D Pending at Beg of Period 289		New Cases Filed 40	Cases Tran	asferred In / Reactiva	ited	Total 332		
Terminations Bankruptcy 1	Default 31	RefVacated 0	Court Trial 0	Dismiss 14	Other 14	Total 60		
				Total Pending at E	and of Period	272		
SUTULA, KATHLEEN ANN Pending at Beg of Period 206 Terminations		New Cases Filed 36	Cases Tran	ated	Total 247			
Bankruptcy 5	Default 24	RefVacated 0	Court Trial 0	Dismiss 13	Other 7	Total 49		
				Total Pending at E	End of Period	198		
SYNENBERG, JOAN Pending at Beg of Period 269		New Cases Filed 42	Cases Tran	nsferred In / Reactive 5	ated	Total 316		
Terminations Bankruptcy 2	Default 21	RefVacated 0	Court Trial 0	Dismiss 7	Other 9	Total 39		
				Total Pending at E	End of Period	277		
TERRY, STEVEN J Pending at Beg of Period 206		New Cases Filed 37	Cases Transferred In / Reactivated 7			Total 250		
Terminations Bankruptcy 4	Default 9	RefVacated 0	Court Trial 0	Dismiss 13	Other 9	Total 35		
				Total Pending at E	End of Period	215		
VILLANUEVA, JOSE` A Pending at Beg of Period 282	1	New Cases Filed 39	Cases Tran	nsferred In / Reactive 3	ated	Total 324		
Terminations Bankruptcy 3	Default 12	RefVacated 0	Court Trial	Dismiss 11	Other 5	Total 31		
				Total Pending at E	End of Period	293		



Corrections/Adjustments

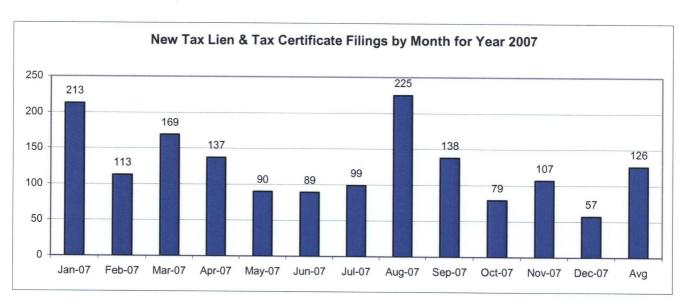
There was an error in the data reported on page 20 of the Statistics Report for December 2007. The error existed in the Total field of the chart for New Tax Foreclosure Filings by Month for Year 2007.

The chart on the left reflects the **error**. The chart on the right reflects the **correction**.

Month	# Filings
Jan-07	213
Feb-07	113
Mar-07	169
Apr-07	137
May-07	90
Jun-07	89
Jul-07	99
Aug-07	225
Sep-07	138
Oct-07	79
Nov-07	107
Dec-07	57
Avg	126
Total	1459

Month	# Filings
Jan-07	213
Feb-07	113
Mar-07	169
Apr-07	137
May-07	90
Jun-07	89
Jul-07	99
Aug-07	225
Sep-07	138
Oct-07	79
Nov-07	107
Dec-07	57
Avg	126
Total	1516

The graph is correct. It does not show yearly total so it was not impacted by the error.



Monthly Summary

MONTHLY SUMMARY January 2008

	1	4.0	arca.										
NAME	PEND	CV AS	SIGNI CR	TOTAL	CV CV	Y TRI	TOTAL	DISP	CV	PEN. FR	DING CP	TOTAL	+
Dick Ambrose	798	96	48	144	0	1	1	167	349	221	205	775	+ 23
Janet R. Burnside	785	101	42	143	0	0	0	169	314	256	189	759	+ 26
Kenneth R. Callahan	840	95	43	138	1	. 1	2	124	392	329	133	854	- 14
Brian J. Corrigan	926	95	51	146	2	1	3	163	406	285	218	909	+ 17
Peter J. Corrigan	800	108	47	155	1	1	2	180	326	311	138	775	+ 25
Michael P. Donnelly	754	104	51	155	0	4	4	169	355	296	89	740	+ 14
Carolyn B. Friedland	758	99	51	150	0	0	0	150	346	252	160	758	0
Stuart A. Friedman	841	90	68	158	0	0	0	146	367	274	212	853	- 12
Nancy A. Fuerst	717	97	49	146	0	0	0	156	312	269	126	707	+ 10
Eileen A. Gallagher	825	98	38	136	0	0	0	131	443	212	175	830	- 5
Eileen T. Gallagher	718	119	44	163	0	2	2	157	342	238	144	724	- 6
Hollie L. Gallagher	767	102	48	150	2	2	4	146	337	252	182	771	- 4
Daniel Gaul	989	96	58	154	1	0	1	176	422	339	206	967	+ 22
Lillian J. Greene	937	100	45	145	1	1	2	164	436	287	195	918	+ 19
Judith Kilbane Koch	943	99	39	138	0	1	1	155	462	292	172	926	+ 17
David T. Matia	765	91	28	119	0	0	0	151	330	258	145	733	+ 32
Bridget M. McCafferty	453	94	42	136	2	1	3	147	201	169	72	442	+ 11
Timothy McCormick	642	97	36	133	0	3	3	123	322	196	134	652	- 10
Nancy R. McDonnell	203	27	13	40	0	3	3	39	86	75	43	204	-1
Timothy J. McGinty	690	111	44	155	0	0	0	150	305	294	96	695	- 5
Richard J. McMonagle	751	99	47	146	0	0	0	121	377	283	116	776	- 25
Timothy E. McMonagle	796	98	46	144	0	0	0	132	368	303	137	808	- 12
John P. O'Donnell	721	91	34	125	0	0	0	121	299	327	99	725	- 4
John J. Russo	627	95	37	132	. 0	2	2	149	309	219	82	610	+ 17
Joseph D. Russo	911	105	46	151	0	0	0	128	430	235	269	934	- 23
Michael J. Russo	763	109	54	163	1	2	3	162	321	250	193	764	-1
Nancy Margaret Russo	494	102	39	141	0	0	0	151	202	195	87	484	+ 10
Shirley Strickland Saffold	809	97	47	144	0	0	0	174	318	275	186	779	+ 30
Ronald Suster	732	100	37	137	0	0	0	168	298	263	140	701	+ 31
John D. Sutula	834	101	55	156	1	0	1	137	335	286	232	853	- 19
Kathleen Ann Sutula	625	99	47	146	1	1	2	160	275	206	130	611	+ 14
Joan Synenberg	922	95	54	149	0	0	0	174	430	297	170	897	+ 25
Steven J. Terry	801	101	53	154	0	1	1	163	368	206	218	792	+ 9
José A. Villanueva	899	99	45	144	0	3	3	153	437	301	152	890	+ 9
TOTALS	25836		1526		13		43		11620		5245		+ 220
I VIIII D		3310		4836		30		5056		8751		25616	