

Statistics Report July 2008

Nancy R. McDonnell
Administrative and Presiding Judge

TABLE OF CONTENTS

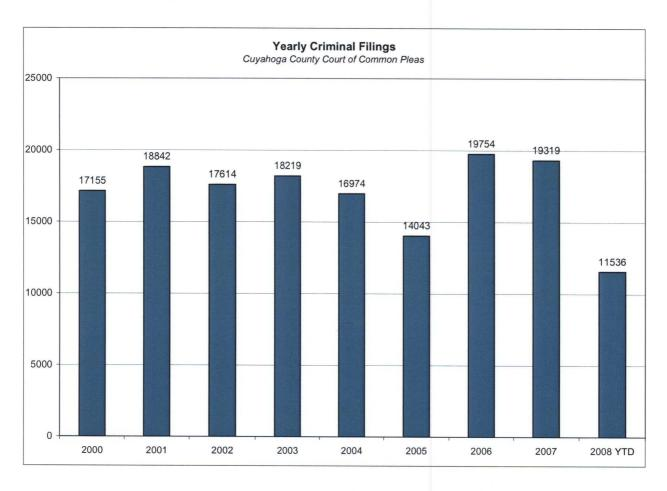
		101	4 .	4.0
Cri	mina	ıl Sta	rtic	tics
	,,,,,,			400

Newly Filed, Re-Activated And Transferred In Cases	
Yearly Criminal Terminations	
Pending Criminal Cases End of Period	
Clearance Rate	
Arrest to Disposition Timeline	
Average Arrest to Disposition Timeline (Jail Cases)	
Average Arrest to Disposition timeline (Non-Jail Cases)	_ 1
Average Arrest to disposition Timeline (Jail and Non-Jail Cases)	_ 1
Arraignment Statistics	_ 1
Foreclosure Statistics	
Total Pending Judicial Foreclosure Cases Referred to Magistrates (A)	_ 1
Total Pending Judicial Foreclosure Cases Referred to Magistrates (B)	_ 1
Pending Tax Lien & Certificate Cases Referred to Magistrates	_ 1
Percentage of Pending Judicial Foreclosure Cases By Filing Year	
Judicial Foreclosure Clearance Rate Year 2006	1
Judicial Foreclosure Clearance Rate Year 2007	_ :
Judicial Foreclosure Clearance Rate Year 2008	_ 2
Avg. Number of Days to Disp. (Excl. Bank. Stays & Tax Lien & Tax Cert.)	_ 2
Avg. Number of Days to Disp. (Excl. Bank. Stays & Incl. Tax Lien & Tax Cert.)	2
Total New Judicial Foreclosure Filings	_ 2
New Marsh of Lien./Quiet Title/Partition Filings by Month for 2006 – 2008 YTD	_ 2
New Tax Lien & Certificate Filings by Month for Year 2006 – 2008 YTD	_ 2
Total New Judicial Foreclosure Filings by Month for Year 2006 – 2008	2
Magistrate's Monthly Report	_ 2
Report CMSR1062 - Judicial Foreclosure Statistics by Judge	
Monthly Summary	_ 4
Corrections/Adjustments	4

Criminal Case Statistics

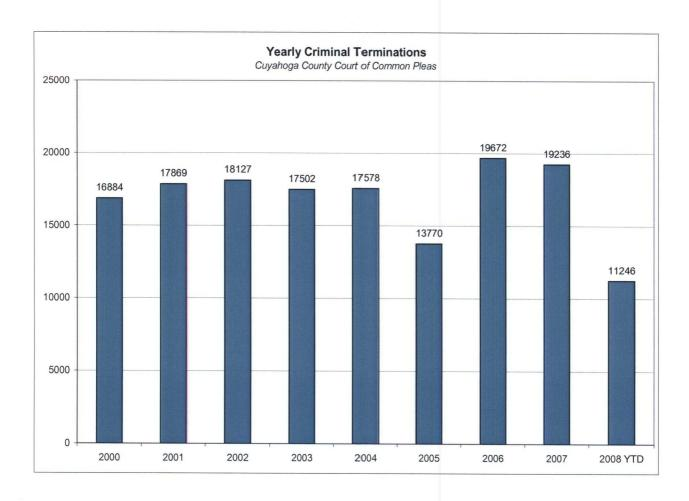
Newly Filed, Re-Activated And Transferred In Cases

The following chart is a representation of all newly filed cases in Cuyahoga County Court of Common Pleas from 2000 – July 2008. Newly filed cases are defined as having been arraigned and assigned to a Judge. Cases that are re-activated are cases where a defendant was unavailable for trial but has now become ready to proceed. Transferred cases are moved from one Judge's docket to another. This could be due to re-assignment to a mental health Judge or after additional information indicates that by Court rule, the case should have been assigned to another Judge.



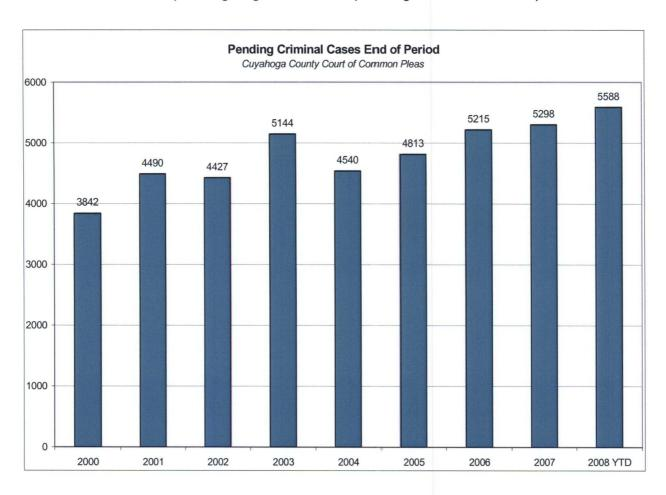
Yearly Criminal Terminations

The following chart represents the cases that have been terminated by the Court from 2000 – July 2008. These are all cases that have been terminated by trial, plea or dismissal. Also cases where a defendant has become unavailable for trial or sentencing are reported as terminated.

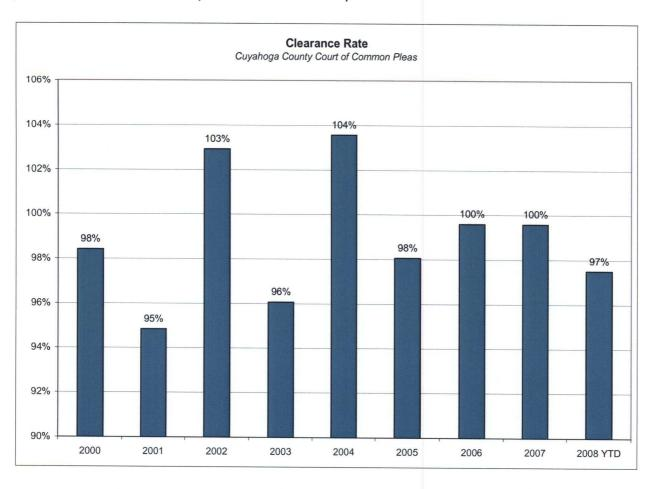


Pending Criminal Cases End of Period

The following chart represents the total number of cases pending at the end of the reporting period from 2000 – July 2008. Taking the total number of cases pending at the beginning of the period, adding all newly filed, re-activated and transferred in cases arrives at the total pending value. The total number of cases that have been terminated in the period are then subtracted from the total pending to give the value pending at the end of the period.



Clearance Rate



Arrest to Disposition Timeline

Arrest to disposition timeline is a method to measure how felony cases flow through the Cuyahoga County Criminal Justice System. By capturing how long a case takes to move from stage to stage, we can examine where problems may exist and where potential improvements in case processing can be made.

The source data was extracted from the Cuyahoga County Court of Common Pleas Case Management System. The overall population of sample data was based on cases terminated in a given month excluding cases that have gone through diversion programs. A case is defined as a defendant and all charges involved in a single incident. The time period for the extracted data is January thru July 2008.

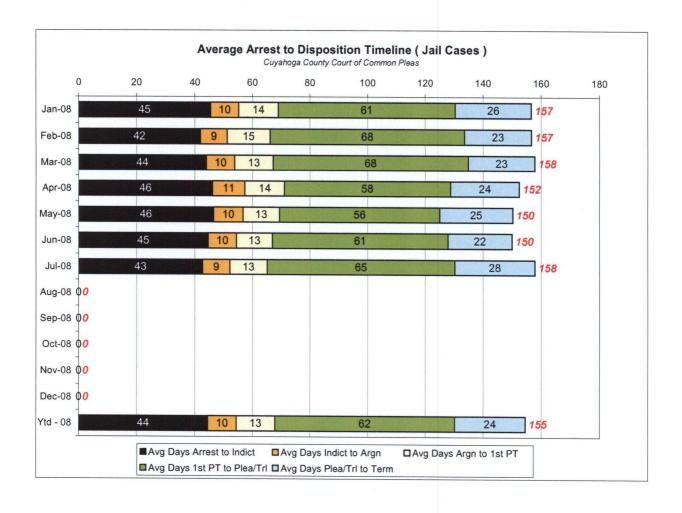
The stages examined were:

Arrest to Indictment
Indictment to Arraignment
Arraignment to 1st Pre-Trial
1st Pre-Trial to Plea/Trial
Plea/Trial to Termination

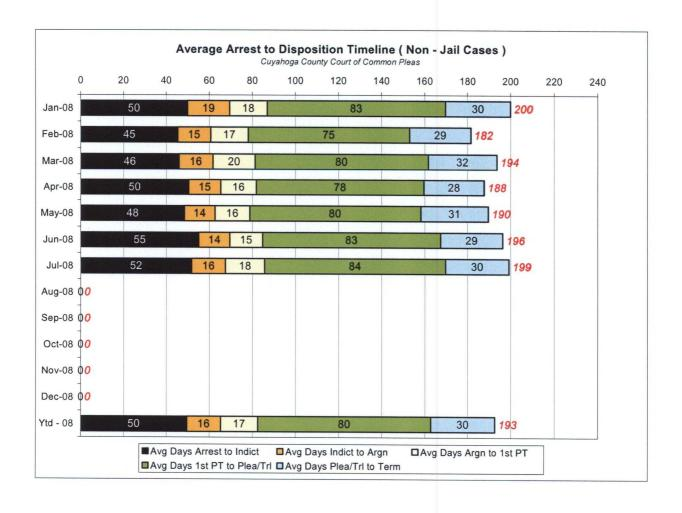
Due to the fact that each case may or may not have all of the stage date elements, a method to arrive at stage averages was applied. For a case to be included in the average for a stage there would need to be both dates for the given stage. A case would be included in the Arrest to Indictment stage if both arrest date and indictment date were available. This method was applied to each of the five stages. Next we calculated the total number of cases that met the date criteria for each of the ranges and also the total number of days between each date. To arrive at an average, the total number of days for each case in each range was calculated and divided by the total number of cases that met the date criteria. If a case had a time period or periods where the defendant was capiased or referred to the Psych Clinic, that amount of time was subtracted from the appropriate range.

The following three charts are for Jail, Non-Jail and combined Jail and Non-Jail cases. Jail and Non-Jail cases are defined by the status of the defendant at arraignment.

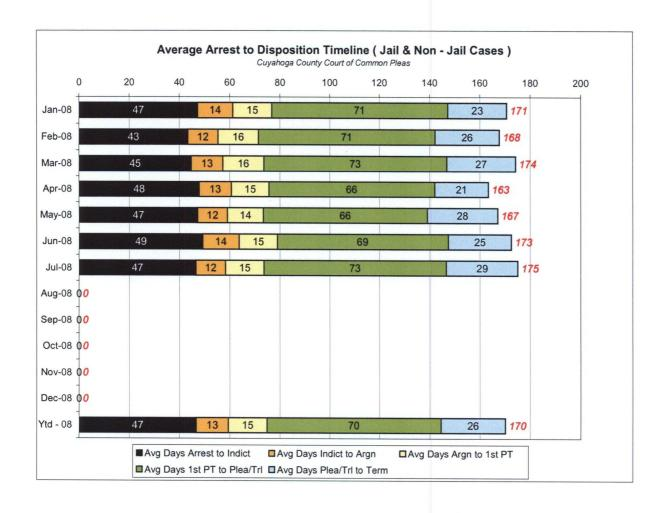
Average Arrest to Disposition Timeline (Jail Cases)



Average Arrest to Disposition timeline (Non-Jail Cases)

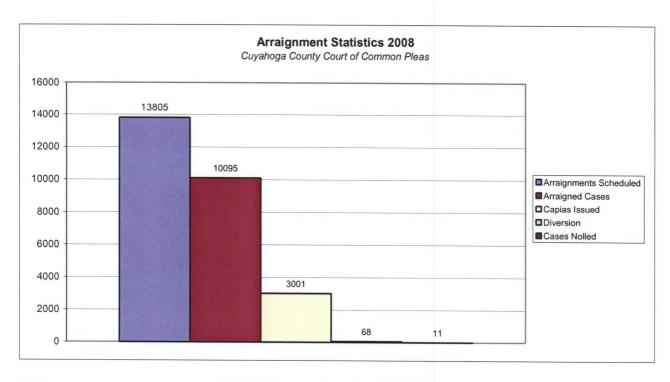


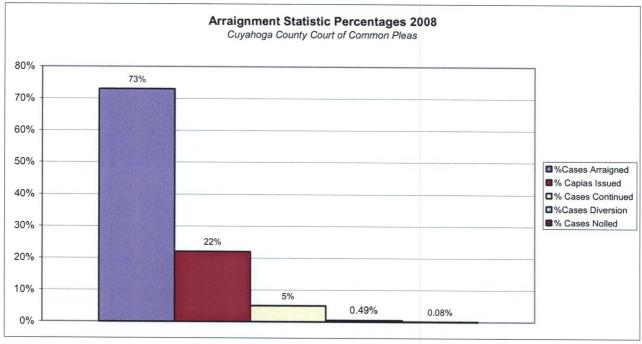
Average Arrest to disposition Timeline (Jail and Non-Jail Cases)



Arraignment Statistics

The arraignment statistics were provided by the Criminal Records Department. They are provided to give a representation of arraignment activity in the Court in 2008. These statistics include jail and non – jail arraignments.



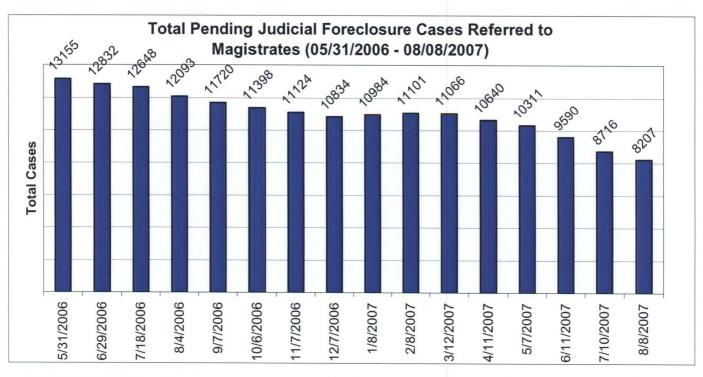


Judicial Foreclosure Statistics 1

¹ For clarification purposes, Foreclosure cases in this report are identified as Judicial Foreclosure filings (filing codes 1460 (Foreclosure Marsh. Of Lien), 1465(Tax Lien), 1466 (Tax Certificate), 1470 (Quiet Title), and 1480 (Partition)). These cases are different from Board of Revision Foreclosures, which are not reported here.

Total Pending Judicial Foreclosure Cases Referred to Magistrates (A)

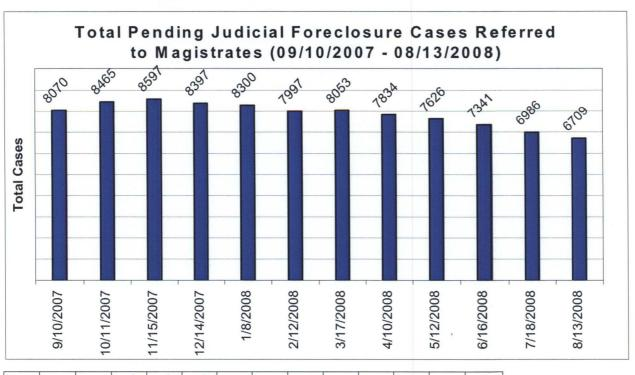
The following chart is a display of the total number of pending Judicial Foreclosure cases referred to the Magistrates on specific dates. The table below shows the number of these cases pending for each year since 1990.



	As of:	5/31/2006	6/29/2006	7/18/2006	8/4/2006	9/7/2006	10/6/2006	11/7/2006	12/7/2006	1/8/2007	2/8/2007	3/12/2007	4/11/2007	5/7/2007	6/11/2007	7/10/2007	8/8/2007
Year																	
1990		0	0	0	0	0	0	0	0	0	0	0	0	0	0	0	0
1991		0	0	0	0	0	1	1	1	1	1	1	0	0	0	0	0
1992		0	0	0	0	0	0	0	0	0	0	0	0	0	0	0	0
1993		0	0	0	0	0	0	0	0	0	0	0	0	0	0	1	1
1994		0	0	0	0	0	0	0	0	0	0	0	0	0	0	1	1
1995		0	0	1	1	1	1	1	0	0	0	0	0	0	0	0	0
1996		2	1	1	2	2	1	1	1	1	1	1	1	1	1	1	0
1997		1	1	1	0	0	0	0	0	0	0	0	0	0	0	0	0
1998		3	2	2	1	1	1	1	1	1	1	1	1	1	1	1	1
1999		13	12	12	9	9	9	6	5	4	3	1	2	1	0	0	0
2000		43	39	34	29	23	20	18	15	8	9	4	6	5	4	3	1
2001		122	107	99	87	76	70	54	49	43	37	31	28	23	15	11	9
2002		405	351	325	278	248	210	172	157	144	122	112	95	81	75	64	55
2003		702	602	549	482	414	361	304	262	238	212	197	182	159	130	105	94
2004		1788	1549	1380	1224	1047	922	802	663	552	482	435	380	331	283	224	196
2005		5653	5004	4603	4057	3529	2884	2428	1897	1611	1329	1169	945	855		508	418
2006		4423	5164	5641	5923	6370	6918	7336	7783	8360	7478	6591	5336	4568		2588	1972
2007		0	0	0	0	0	0	0	0	21	1426	2523	3664	4286		5209	5459
2008																	
Total		13155	12832	12648	12093	11720	11398	11124	10834	10984	11101	11066	10640	10311	9590	8716	8207

Total Pending Judicial Foreclosure Cases Referred to Magistrates (B)

The following chart is a display of the total number of pending Judicial Foreclosure cases referred to the Magistrates on specific dates. The table below shows the number of these cases pending from each year since 1990.



	As of:	9/10/2007	10/11/2007	11/15/2007	12/14/2007	1/8/2008	2/12/2008	3/17/2008	4/10/2008	5/12/2008	6/16/2008	7/18/2008	8/13/2008
Year													
1990		0	0	0	0	0	0	0	0	0	0	0	0
1991		0	0	0	0	0	0	0	0	0	0	0	0
1992		0	0	0	0	0	0	0	0	0	0	0	0
1993		1	1	1	1	0	0	0	0	0	0	0	0
1994		1	1	1	1	0	0	0	0	0	0	0	0
1995		0	0	0	0	0	0	0	0	0	0	0	0
1996		0	0	0	0	0	0	0	0	0	0	0	0
1997		0	0	0	0	0	0	0	0	0	0	0	0
1998		1	1	1	1	0	0	0	0	0	0	0	0
1999		0	0	0	0	0	0	0	0	0	0	0	0
2000		1	1	1	2	2	2	2	2	0	0	0	0
2001		11	12	12	12	10	8	7	6	4	4	4	5
2002		48	51	47	45	37	34	22	21	20	18	15	14
2003		87	82	84	70	65	56	48	40	35	22	19	16
2004		174	160	163	144	134	111	90	80	74	58	53	47
2005		359	338	311	282	252	225	160	136	116	89	76	72
2006		1534	1341	1120	907	786	607	513	431	363	299	254	224
2007		5853	6477	6856	6932	6899	5504	4468	3533	2685	1975	1479	1183
2008					121	115	1450	2743	3585	4329	4876	5086	5148
Total		8070	8465	8597	8397	8300	7997	8053	7834	7626	7341	6986	6709

Pending Tax Lien & Certificate Cases Referred to Magistrates

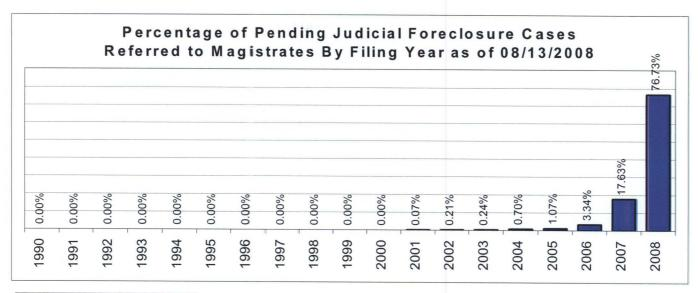
The following chart is a display of the number of pending tax Judicial Foreclosure cases referred to the Magistrates on specific dates. The table below shows the number of pending tax Judicial Foreclosure cases in each year since 1990.



	As of:	4/11/2007	5/7/2007	6/11/2007	7/10/2007	8/8/2007	9/10/2007	10/11/2007	11/15/2007	12/14/2007	1/8/2008	2/12/2008	3/17/2008	4/10/2008	5/12/2008	6/16/2008	7/18/2008	8/13/2008
Year																		
1990		0	0	0	0	0	0	0	0	0	0	0	0	0	0	0	0	0
1991		0	0	0	0	0	0	0	0	0	0	0	0	0	0	0	0	0
1992		0	0	0	0	0	0	0	0	0	0	0	0	0	0	0	0	0
1993		0	0	0	0	0	0	0	0	0	0	0	0	0	0	0	0	0
1994		0	0	0	0	0	0	0	0	0	0	0	0	0	0	0	0	0
1995		0	0	0	0	0	0	0	0	0	0	0	0	0	0	0	0	0
1996		1	1	1	1	0	0	0	0	0	0	0	0	0	0	0	0	0
1997		0	0	0	0	0	0	0	0	0	0	0	0	0	0	0	0	0
1998		1	1	1	1	1	1	1	1	1	0	0	0	0	0	0	0	0
1999		0	0	0	0	0	0	0	0	0	0	0	0	0	0	0	0	0
2000		1	1	1	1	0	0	0	0	0	0	0	0	0	0	0	0	0
2001		10	7	7	7	6	6	6	6	6	6	5	4	4	4	4	4	4
2002		45	41	37	35	33	32	31	29	28	24	23	12	11	10	9	7	6
2003		78	70	65	51	46	42	38	36	32	29	26	17	14	13	8	5	3
2004		231	203	189	148	135	122	108	104	94	83	69	51	44	39	26	24	21
2005		520	491	453	325	272	244	224	209	193	176	159	104	87	73	52	42	35
2006		1202	1150	1056	892	770	673	604	533	484	424	344	274	219	175	136	118	95
2007	5 -	497	582	660	747	778	923	1003	1007	1007	962	791	654	532	424	350	304	262
2008											14	95	127	213	262	306	381	424
Total		2586	2547	2470	2208	2041	2043	2015	1925	1845	1718	1512	1243	1124	1000	891	885	850

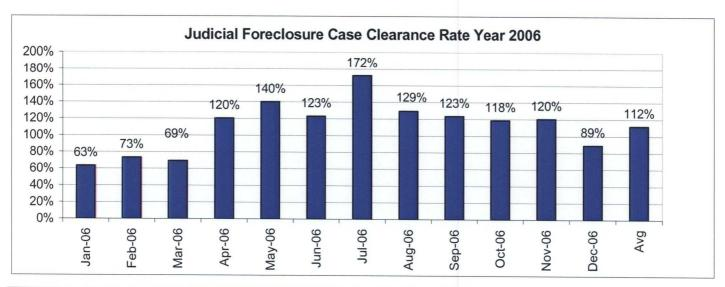
Percentage of Pending Judicial Foreclosure Cases By Filing Year

The following chart is a representation of the total number of pending Judicial Foreclosure cases by filing year expressed as a percentage on a specific date. The table below is the supporting data for this chart.



	As of:	8/13/2008	% of Total
Year			
1990		0	0.00%
1991		0	0.00%
1992		0	0.00%
1993		0	0.00%
1994		0	0.00%
1995		0 0	0.00%
1996		0	0.00%
1997		0	0.00%
1998		0	0.00%
1999		0	0.00%
2000		0	0.00%
2001		5	0.07%
2002		14	0.21%
2003		16	0.24%
2004		47	0.70%
2005		72	1.07%
2006		224	3.34%
2007		1183	17.63%
2008		5148	76.73%
Total		6709	100.00%

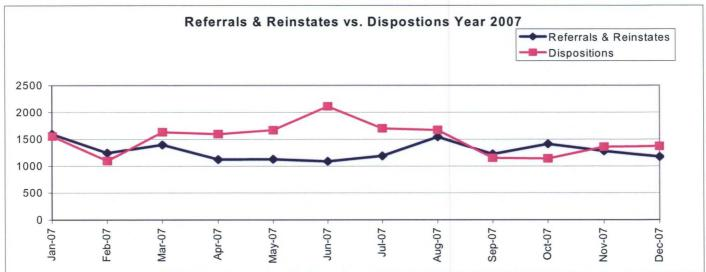
Judicial Foreclosure Clearance Rate Year 2006



	Referrals & Reinstates	Dispositions	Clearance Rate
Jan-06	1173	743	63%
Feb-06	1275	933	73%
Mar-06	1439	996	69%
Apr-06	997	1198	120%
May-06	1173	1643	140%
Jun-06	1205	1482	123%
Jul-06	970	1669	172%
Aug-06	1252	1616	129%
Sep-06	1246	1537	123%
Oct-06	1367	1619	118%
Nov-06	1352	1624	120%
Dec-06	1343	1193	89%
Avg	1233	1354	112%
Total	14792	16253	

Judicial Foreclosure Clearance Rate Year 2007

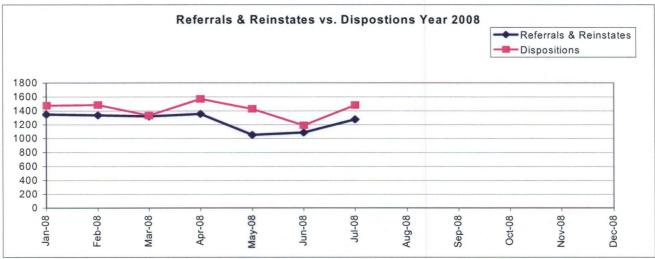




	Referrals & Reinstates	Dispositions	Clearance Rate
Jan-07	1591	1550	97%
Feb-07	1242	1095	88%
Mar-07	1393	1628	117%
Apr-07	1123	1592	142%
May-07	1126	1663	148%
Jun-07	1088	2109	194%
Jul-07	1187	1695	143%
Aug-07	1541	1666	108%
Sep-07	1222	1150	94%
Oct-07	1410	1138	81%
Nov-07	1280	1354	106%
Dec-07	1173	1365	116%
Avg	1281	1500	117%
Total	15376	18005	

Judicial Foreclosure Clearance Rate Year 2008

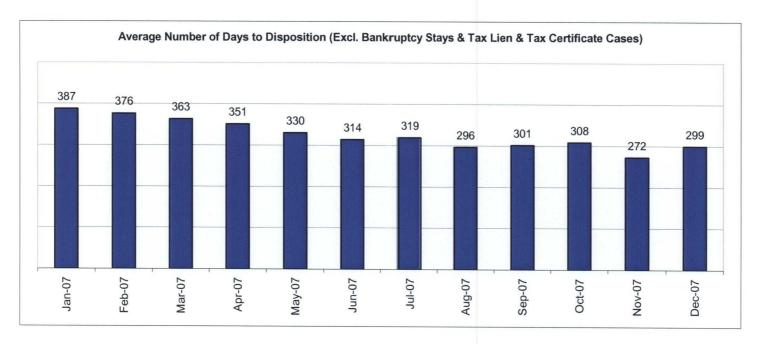


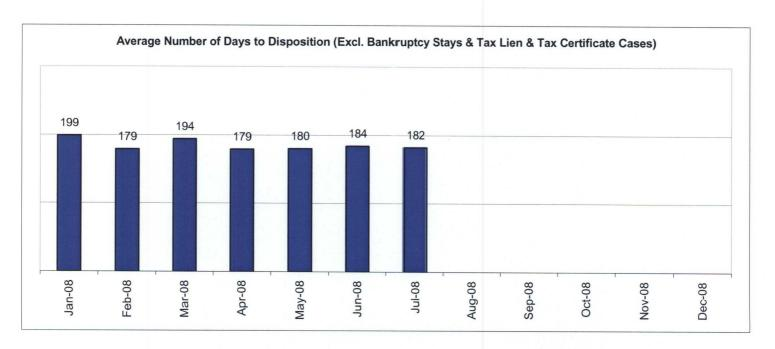


	Referrals & Reinstates	Dispositions	Clearance Rate
Jan-08	1346	1473	109%
Feb-08	1335	1483	111%
Mar-08	1317	1330	101%
Apr-08	1353	1567	116%
May-08	1048	1425	136%
Jun-08	1084	1188	110%
Jul-08	1276	1479	116%
Aug-08			
Sep-08			
Oct-08			
Nov-08			
Dec-08			
Avg	1251	1421	114%
Total	8759	9945	

Avg. Number of Days to Disp. (Excl. Bank. Stays & Tax Lien & Tax Cert.)

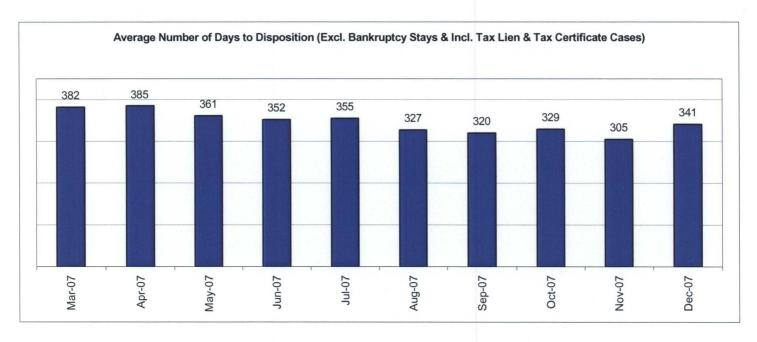
The average number of days to disposition is the number of days from filing to a final disposition entry being filed with the Clerk of Court. The data sample is based on all judicial foreclosure cases terminated by decree or dismissal (cases terminated by bankruptcy are not included) in a month. Each case is examined to determine the number of days between filing and termination with the periods that a case may have been in bankruptcy subtracted. Adding the total days of all of the cases minus bankruptcy periods and dividing by the total number of cases calculates the average. In the following chart, tax judicial foreclosure cases are excluded.

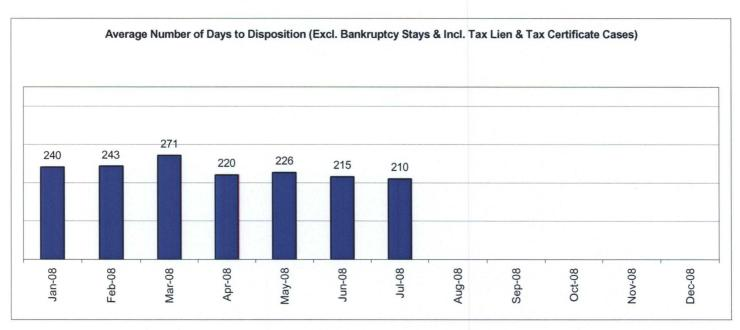




Avg. Number of Days to Disp. (Excl. Bank. Stays & Incl. Tax Lien & Tax Cert.)

The average number of days to disposition is the number of days from filing to a final disposition entry being filed with the Clerk of Court. The data sample is based on all Judicial Foreclosure cases terminated by decree or dismissal (cases terminated by bankruptcy are not included) in a month. Each case is examined to determine the number of days between filing and termination with the periods that a case may have been in bankruptcy subtracted. Adding the total days of all of the cases minus bankruptcy periods and dividing by the total number of cases calculates the average. In the following chart, all types of Judicial Foreclosure cases are included.

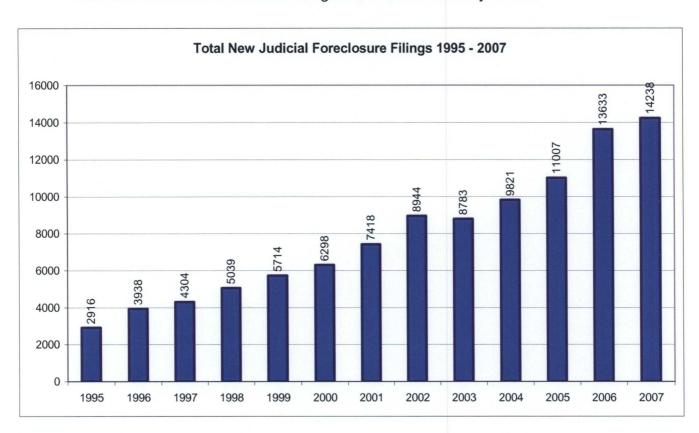




Total New Judicial Foreclosure Filings

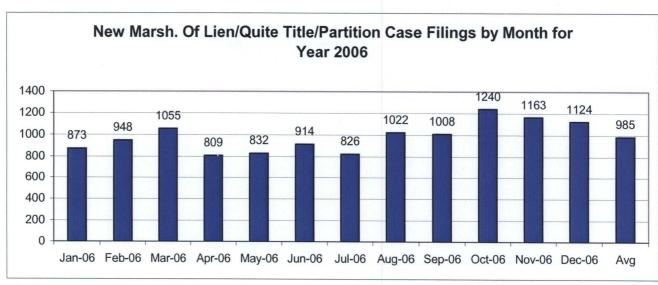
The following charts are provided as a historical view of new judicial foreclosure filings.

- 1. Total New Judicial Foreclosure Filings from 1995 2007
- 2. Total New Marsh of Lien/Quite Title/Partition Filings from 2006 2008 by Month
- 3. Total New Tax Lien & Tax Certificate Filings by Month for 2006 2008 by Month
- 4. Total New Judicial Foreclosure Filings from 2006 2008 by Month

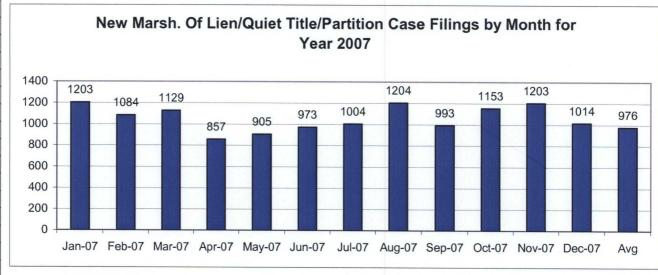


New Marsh of Lien./Quiet Title/Partition Filings by Month for 2006 - 2008 YTD

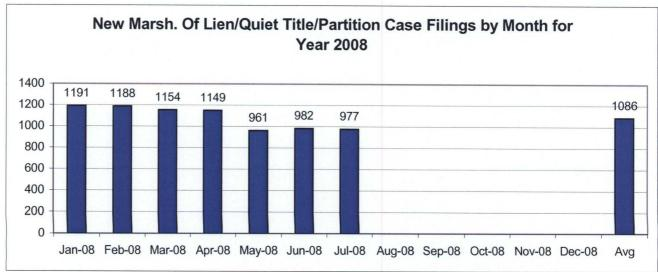
Month	# Filings
Jan-06	873
Feb-06	948
Mar-06	1055
Apr-06	809
May-06	832
Jun-06	914
Jul-06	826
Aug-06	1022
Sep-06	1008
Oct-06	1240
Nov-06	1163
Dec-06	1124
Avg	985
Total	11814







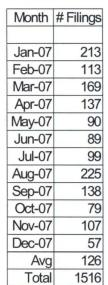


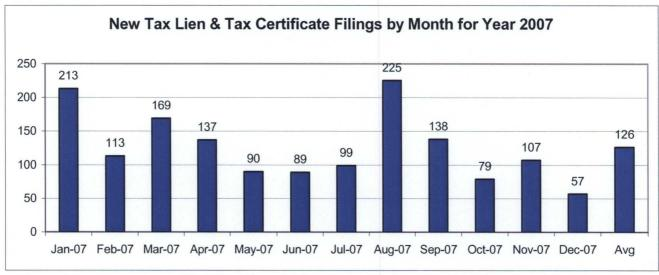


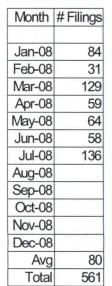
New Tax Lien & Certificate Filings by Month for Year 2006 - 2008 YTD

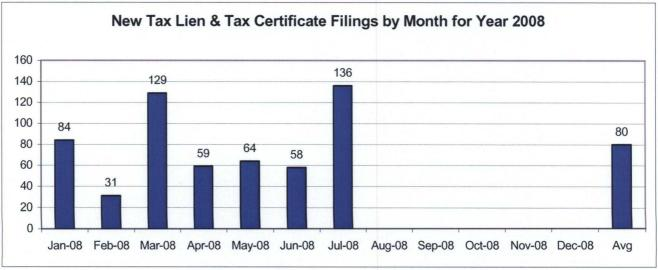
Month	# Filings
Jan-06	75
Feb-06	132
Mar-06	156
Apr-06	73
May-06	220
Jun-06	163
Jul-06	85
Aug-06	180
Sep-06	201
Oct-06	96
Nov-06	136
Dec-06	302
Avg	152
Total	1819





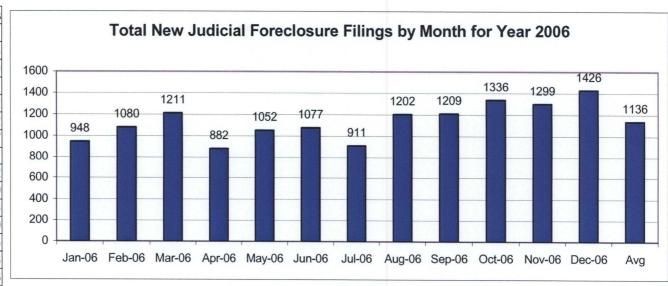






Total New Judicial Foreclosure Filings by Month for Year 2006 – 2008

Month	# Filings
Jan-06	948
Feb-06	1080
Mar-06	1211
Apr-06	882
May-06	1052
Jun-06	1077
Jul-06	911
Aug-06	1202
Sep-06	1209
Oct-06	1336
Nov-06	1299
Dec-06	1426
Avg	1136
Total	13633











Magistrate's Monthly Report

The Magistrates' Monthly Report consists of 5 reports. Below is a description of each.

Magistrate's Monthly Supplemental Journal Entry Report (R415)

Retrieves total number of supplemental entries and Decrees of Confirmation of Sheriff's sale created during a specific period. A supplemental entry is any journal created by a magistrate, which does not close out a case. For example, any magistrate's order (MG) setting a hearing, any journal entry (JE) ruling on a motion, journals confirming Sheriff's sales, etc.).

Magistrate's Full Disposition Count by Magistrate Report (R413)

Retrieves total number of cases disposed of during a specific period. The dispositions are grouped by Magistrate and then broken down by the type of disposition (i. e. Default, Dismissed with Prejudice, Dismissed without Prejudice, etc.) This report can be printed three different ways. Including tax cases (Full Dispositions), excluding tax cases (Non-Tax Dispositions), and Tax cases only (Tax Dispositions).

Magistrate's Monthly Cases Referred/Reinstated Report (R418)

Retrieves newly field cases referred to the Magistrates Dept. and cases previously disposed by the Magistrates Dept. that are reinstated and re-referred to the magistrates. The cases are separated by Tax (filing code 1465; Tax Judicial Foreclosure & 1466; Tax Certificate Judicial Foreclosure) and Non-Tax (1460; Judicial Foreclosure Marsh. Of Lien, 1480; Partition, 1470; Quiet Title, misc. (i. e. 1391; Contract Other, etc.).

Magistrate's Monthly Hearing Totals Report (R3146)

Retrieves total number of hearings held during one month. The hearings are grouped by Magistrate and then broken down by what type hearing was held (i. e. Default, Pretrial, etc.).

Magistrate's Monthly Case Load Report (R3147)

Retrieves individual caseload totals for individual magistrates during a specific period. The cases are grouped by magistrate and then broken down by case type (i. e. tax judicial foreclosure, tax certificate judicial foreclosure and non-tax judicial foreclosure).

DATE: 10/02/2008 FIME: 3:21 PM OFFICE OF THE MAGISTRATES
SUPPLEMENTAL FORECLOSURE STATISTICS MONTHLY REPORT
REPORTING PERIOD: JULY 2008

PAGE: 1 CMSR415

SUPPLEMENTALS		
AUGUSTYN		421
BAKER		573
BUCHA		407
CUTHBERT		450
DYKE		188
GAUNTNER		463
GONZALEZ		471
HALL		414
HIPPLEY		389
JACKSON		483
KLEIN		490
LUCAS		220
OLSZTYN		786
WEISS		145
UNACCOUNTED	FOR	0
	TOTAL	5900
CONFIRMATIONS		
	TOTAL	603

OFFICE OF THE MAGISTRATES

Full Disposition Count REPORTING PERIOD: FROM

PAGE: 1 CMSR413

MagID	Dispose Type	Tax Cert.	Tax Treas.	Total
KCA			1.00	
	Bank	0	0	1
	Def	0	0	54
	Dism Def. Vecete	0	0	27 0
	Ref. Vacate Court Trial	0	0	0
	Other	0	0	5
MAG'S T		0	0	87
	4			
GDB				
	Bank	0	0	14
	Def Dism	0	0	55 45
	Ref. Vacate	0	0	(
	Court Trial	0	0	(
	Other	0	0	7
MAG'S 1	TOTAL	0	0	121
SMB				
	Bank	0	0	
	Def	0	0	40
	Dism Def. Vecete	0	0	2
	Ref. Vacate Court Trial	0	0	
	Other	0	0	
MAG'S		0	0	7
ARC				
ARC	Bank	0	0	1
	Def	0	0	4
	Dism	0	0	4
	Ref. Vacate	0	0	
	Court Trial	0	0	
MACIE	Other	0	0 0	10
MAG'S	IUIAL	0		<u>10</u>
JTD				
	Bank	0	0	
	Def	1	0	5
	Dism Ref. Vacate	0	0	2
	Court Trial	0	0	
	Other	0	1	1
MAG'S		1	1	9
TMG				
TMG	Bank	0	0	
	Def	0	0	4
	Dism	0	0	2
	Ref. Vacate	0	0	
	Court Trial	0	0	1
MAG'S	Other TOTAL	0 0	0	1 <u>8</u>
TC		7		
TG	Bank	0	0	1
	Def	0	0	8
	Dism	0	0	4
	Ref. Vacate	0	0	
	Court Trial	0	0	
	Other	0	0	1
MAG'S	TOTAL	0	0	15
SNH				
SINII	D I	0	0	1
SINII	Bank	0	0	
SMI	Bank Def Dism	0	0	4 2

DATE: 10/02/2008

ГІМЕ: 3:31 PM

Decrees 733 Other 178 Court Trial 1 Dismissals 454 Bankruptcy 113 Ref. Vacated 0 Grand Total 1479	by Magistrat 07/01/2008 TO 07/	31/2008
Ref. Vacated 0	Defaults Other Court Trial	733 178 1
	Bankruptcy	113
Grand Total 1479	Ref. Vacated	0
	Grand Total	1479

OFFICE OF THE MAGISTRATES

Full Disposition Count by Magistrate
REPORTING PERIOD: FROM 07/01/2008 TO 07/31/2008

PAGE: 2 CMSR413

MagID	Dispose Type	Tax Cert.	Tax Treas.	Total
	Court Trial	0	0	0
	Other	0	0	7
MAG'S	<u>rotal</u>	0	0	90
КН				
	Bank	0	0	17
	Def	0	0	91
	Dism	0	0	39
	Ref. Vacate	0	0	0
	Court Trial Other	0	0	0 10
MAG'S		0	0	157
JLJ				
	Bank	0	0	14
	Def Dism	0	0	64 40
	Ref. Vacate	0	0	0
	Court Trial	0	0	0
	Other	0	0	22
MAG'S	TOTAL	0	0	<u>140</u>
MK				
IVIK	Bank	0	0	8
	Def	0	0	80
	Dism	0	0	42
	Ref. Vacate	0	0	0
	Court Trial	0	0	0
MAG'S	Other	0	0	11 141
MAGS	TOTAL			141
PL				
	Bank	1	0	1
	Def	11	1	12
	Dism Ref. Vacate	7	7	14
	Court Trial	0	0	0
	Other	5	20	25
MAG'S	TOTAL	24	28	<u>52</u>
CEO	Dank	0	0	
	Bank Def	0	0	6 52
	Dism	0	0	43
	Ref. Vacate	0	0	0
	Court Trial	0	0	0
3.5.4.616	Other	0	0	9
MAG'S	<u>101AL</u>	0	0	110
CW				
2	Bank	2	0	2
	Def	15	1	17
	Dism	3	8	11
	Ref. Vacate Court Trial	0	0	0
	Other	5	24	30
MAG'S		25	33	<u>60</u>

DATE: 10/02/2008

ΓΙΜΕ: 3:31 PM

DATE: 10/02/2008 **ΓΙΜΕ:** 03:32 PM

OFFICE OF THE MAGISTRATES
MAGISTRATE'S MONTHLY REF/REIN CASES
FROM 07/01/2008 TO 07/31/2008

CMSR418

MAGISTRATE		NEW REFE		REINSTATED				
	Tax Treas.	Tax Cert.	Non-Tax	Total	Tax Treas.	Tax Cert.	Non-Tax	Total
AUGUSTYN/KEVIN/C	0	0	51	51	0	0	7	7
BAKER/GAIL/D	0	0	81	81	0	0	9	9
BUCHA/STEPHEN/M	0	0	57	57	0	0	4	4
CUTHBERT/AMY/R	0	0	83	83	0	0	2	2
DYKE/JOHN/T	0	0	195	195	0	0	6	6
GAUNTNER/TIMOTHY/M	0	0	70	70	0	0	8	8
GONZALEZ/TRACEY/	0	0	80	80	0	0	12	12
HALL/STEPHANIE/N	6	0	66	72	0	0	10	10
HIPPLEY/KEVIN/	0	0	99	99	0	0	15	15
JACKSON/JIM/L	0	0	89	89	0	0	5	5
KLEIN/MONICA/	0	0	86	86	0	0	7	7
LUCAS/PAUL/	63	6	0	69	0	0	0	0
OLSZTYN/CHRISTOPHER/E	0	0	70	70	0	0	19	19
WEISS/CAROL/	59	10	0	69	1	0	0	1
TOTAL	128	16	1027	1171	1	0	104	105
COMBINED TOTAL	1276							

OFFICE OF THE MAGISTRATES MAG MONTHLY HEARING TOTALS

Reporting Period: July 2008

DATE: 10/02/2008

ΓΙΜΕ: 03:32 PM

TOTAL:

100

PAGE: 1 CMSR3146

		Monthly Hearing Total	1,202		
AUGUSTYN					
Default Hearings	63				
Tax Hearings	0				
Pretrials	9				
TOTAL:	72				
BAKER					
Default Hearings	89				
Tax Hearings	0				
Pretrials	13				
TOTAL:	102				
BANKS					
Default Hearings	0				
Tax Hearings	0				
Pretrials	1				
TOTAL:	1				
BUCHA					
Default Hearings	53				
Tax Hearings	0				
Pretrials	22				
TOTAL:	75				
CUTHBERT					
Default Hearings	78				
Tax Hearings	0				
Pretrials	18				
TOTAL:	96				
DYKE					
Default Hearings	32				
Tax Hearings	0				
Pretrials	10				
TOTAL:	42				
GAUNTNER					
Default Hearings	48				
Tax Hearings	0				
Pretrials	15				
TOTAL:	63				
GONZALEZ					
Default Hearings	94				
Tax Hearings	0				
Pretrials	5				
TOTAL:	99				
HALL					
Default Hearings	74				
Tax Hearings	0				
Pretrials	4				
TOTAL:	78				
HIPPLEY					
Default Hearings	93				
Detault Hearings					
Tax Hearings Pretrials	0				

OFFICE OF THE MAGISTRATES MAG MONTHLY HEARING TOTALS

PAGE: 2 Reporting Period: July 2008 CMSR3146

JACKSON	
Default Hearings	94
Tax Hearings	0
Pretrials	6
TOTAL:	100
KLEIN	
Default Hearings	98
Tax Hearings	0
Pretrials	9
TOTAL:	107
LUCAS	
Default Hearings	0
Tax Hearings	59
Pretrials	13
TOTAL:	72
OLSZTYN	
Default Hearings	129
Tax Hearings	0
Pretrials	20
TOTAL:	149
WEISS	
Default Hearings	16
Tax Hearings	28
Pretrials	2
TOTAL:	46

DATE: 10/02/2008

ΓΙΜΕ: 03:32 PM

DATE: 10/02/2008 TIME: 3:33 PM Office of the Magistrates Magistrate's Monthly Case Load MONTH: JULY 2008 PAGE: 1 CMSR3147

Magistrate Name	Non Tax Total	Tax Cert.	Tax Treas.	Total Tax	Total Cases
AUGUSTYN	258	0	0	0	258
BAKER	476	0	0	0	476
BUCHA	356	0	0	0	356
CUTHBERT	483	0	0	0	483
DYKE	390	4	3	7	397
GAUNTNER	376	0	0	0	376
GONZALEZ	581	0	0	0	581
HALL	637	0	8	8	645
HIPPLEY	751	0	0	0	751
JACKSON	601	0	0	0	601
KLEIN	679	0	0	0	679
LUCAS	3	156	331	487	490
OLSZTYN	484	0	1	1	485
WEISS	3	113	280	393	396
	Non Tax Total: 6078	Cert.Tax Total: 273	Tax Treas. Total: 623	Total Tax: 896	Total Cases: 6974

Report CMSR1062 - Judicial Foreclosure Statistics by Judge

Report CMSR1062 provides a list of judicial foreclosure case activity for each Judge. The report identifies how many cases were pending at the beginning of the period. The new cases filed and cases that were transferred in or reactivated are added to the number pending at the beginning of the period. It then shows the type and number of terminations for the period. The total terminations are subtracted from the total pending which provides the pending at the end of the period.

DATE: 10/14/2008 ΓΙΜΕ: 11:38 ΑΜ Foreclosure Statistics by Judge Reporting Period: July 2008

PAGE: 1 CMSR1062

Judge						
AMBROSE, DICK						
Pending at Beg of Period 197		New Cases Filed 29	Cases Tran	nsferred In / Reactivar 10	ted	Total 236
Terminations 197		29		10		230
Bankruptcy	Default	RefVacated	Court Trial	Dismiss	Other	Total
3	22	0	0	13	7	45
				Total Pending at E	nd of Period	191
BURNSIDE, JANET R						
Pending at Beg of Period		New Cases Filed	Cases Trai	nsferred In / Reactiva	ited	Total 253
Terminations 214		37		2		233
Bankruptcy	Default	RefVacated	Court Trial	Dismiss	Other	Total
6	15	0	0	8	3	32
				Total Pending at E	nd of Period	221
CALLAHAN, KENNETH R						
Pending at Beg of Period		New Cases Filed 36	Cases Trai	nsferred In / Reactiva	ated	Total 332
295 Terminations		30		1		332
Bankruptcy	Default	RefVacated	Court Trial	Dismiss	Other	Total
2	17	0	0	15	6	40
				Total Pending at E	and of Period	292
CORRIGAN, BRIAN J						
Pending at Beg of Period		New Cases Filed	Cases Tra	nsferred In / Reactive	ated	Total
Terminations 250		34		2		286
Bankruptcy	Default	RefVacated	Court Trial	Dismiss	Other	Total
1	34	0	0	22	7	64
				Total Pending at E	End of Period	222
CORRIGAN, PETER J						
Pending at Beg of Period		New Cases Filed	Cases Tra	nsferred In / Reactiva	ated	Total
215		31		6		252
Terminations	D 0 1	D 01 1	G . T : 1	D: .	0.1	T . 1
Bankruptcy 3	Default 22	RefVacated 0	Court Trial 0	Dismiss 20	Other 6	Total 51
3	22	O	O	20	O	31
				Total Pending at E	End of Period	201
DONNELLY, MICHAEL P						
Pending at Beg of Period		New Cases Filed	Cases Tra	nsferred In / Reactive	ated	Total
307		35		5		347
Terminations Bankruptcy	Default	RefVacated	Court Trial	Dismiss	Other	Total
5	31	0	0	11	9	56
				Total Pending at F	End of Period	291
FRIEDLAND, CAROLYN B						
Pending at Beg of Period		New Cases Filed	Cases Tra	insferred In / Reactive	ated	Total
T		33		4		228
Terminations Bankruptcy	Default	RefVacated	Court Trial	Dismiss	Other	Total
Bankruptcy 2	27	Rei vacated 0	0	Dismiss 14	10	53
			1			
				Total Pending at I	End of Period	175

DATE: 10/14/2008 ΓΙΜΕ: 11:38 ΑΜ

KILBANE-KOCH, JUDITH

Foreclosure Statistics by Judge Reporting Period: July 2008

PAGE: 2 CMSR1062

udge						
Pending at Beg of Period 287		New Cases Filed 38	Cases Trans	sferred In / Reactiva 4	ited	Total 329
Terminations Bankruptcy 4	Default 26	RefVacated 0	Court Trial	Dismiss 17	Other 5	Total 52
				Total Pending at E		277
FUERST, NANCY A						
Pending at Beg of Period 244 Terminations		New Cases Filed 35	Cases Trans	sferred In / Reactive 3	ated	Total 282
Bankruptcy 7	Default 9	RefVacated 0	Court Trial 0	Dismiss 8	Other 8	Total 32
				Total Pending at E	End of Period	250
GALLAGHER, EILEEN A Pending at Beg of Period 169 Terminations		New Cases Filed 38	Cases Tran	Transferred In / Reactivated		Total 208
Bankruptcy 0	Default 27	RefVacated 0	Court Trial 0	Dismiss 12	Other 4	Total 43
				Total Pending at E	End of Period	165
GALLAGHER, EILEEN T Pending at Beg of Period New Cases Filed Cases Transferr 208 30			sferred In / Reactive	ated	Total 252	
Terminations Bankruptcy 2	Default 26	RefVacated 0	Court Trial 0	Dismiss 13	Other 15	Total 56
				Total Pending at E	End of Period	196
GALLAGHER, HOLLIE L Pending at Beg of Period 194		New Cases Filed 30	Cases Tran	sferred In / Reactive	ated	Total 230
Terminations Bankruptcy 1	Default 15	RefVacated 0	Court Trial 0	Dismiss 10	Other 6	Total 32
				Total Pending at I	End of Period	198
GAUL, DANIEL Pending at Beg of Period 285		New Cases Filed 39	Cases Tran	sferred In / Reactive	ated	Total 328
Terminations Bankruptcy 2	Default 20	RefVacated 0	Court Trial 0	Dismiss 11	Other 5	Total 38
				Total Pending at I	End of Period	290
GREENE, LILLIAN J Pending at Beg of Period 248		New Cases Filed 40	Cases Tran	asferred In / Reactiv	ated	Total 291
Terminations Bankruptcy 6	Default 21	RefVacated 0	Court Trial	Dismiss 12	Other 7	Total

DATE: 10/14/2008 ΓΙΜΕ: 11:38 ΑΜ

MCMONAGLE, TIMOTHY E

Foreclosure Statistics by Judge

Reporting Period: July 2008

PAGE: 3 CMSR1062

Judge						
Pending at Beg of Period 273		New Cases Filed 33	Cases Tran	nsferred In / Reactiva 4	ted	Total 310
Terminations Bankruptcy 2	Default 31	RefVacated 0	Court Trial 0	Dismiss 12	Other	Total 58
				Total Pending at E	nd of Period	252
MATIA, DAVID T Pending at Beg of Period 215		New Cases Filed 34	Cases Trai	nsferred In / Reactive 3	ited	Total 252
Terminations Bankruptcy 4	Default 13	RefVacated 0	Court Trial 0	Dismiss 13	Other 5	Total 35
				Total Pending at E	nd of Period	217
MCCAFFERTY, BRIDGET M Pending at Beg of Period 150 Terminations		New Cases Filed 28	Cases Trai	nsferred In / Reactiva 7	ated	Total 185
Bankruptcy 5	Default 18	RefVacated 0	Court Trial 0	Dismiss 22	Other 4	Total 49
				Total Pending at E	End of Period	136
MCCORMICK, TIMOTHY Pending at Beg of Period 157		New Cases Filed 30	Cases Tra	ansferred In / Reactivated 2		Total 189
Terminations Bankruptcy	Default 29	RefVacated 0	Court Trial 0	Dismiss 14	Other 2	Total 46
				Total Pending at F	End of Period	143
MCDONNELL, NANCY R Pending at Beg of Period 53 Terminations		New Cases Filed 12	Cases Tra	nsferred In / Reactive 0	ated	Total 65
Bankruptcy 4	Default 5	RefVacated 0	Court Trial 0	Dismiss 4	Other 1	Total 14
				Total Pending at I	End of Period	51
MCGINTY, TIMOTHY J Pending at Beg of Period 217		New Cases Filed 30	Cases Tra	ansferred In / Reactive	ated	Total 262
Terminations Bankruptcy 3	Default 17	RefVacated 0	Court Trial	Dismiss 16	Other 17	Total 54
				Total Pending at I	End of Period	208
MCMONAGLE, RICHARD J Pending at Beg of Period 255		New Cases Filed 33	Cases Tra	ansferred In / Reactiv	ated	Total 291
Terminations Bankruptcy 4	Default 31	RefVacated 0	Court Trial 0	Dismiss 17	Other 3	Total 55
				Total Pending at I		236

DATE: 10/14/2008 FIME: 11:38 AM

SAFFOLD, SHIRLEY STRICKL

Foreclosure Statistics by Judge Reporting Period: July 2008

PAGE: 4 CMSR1062

Judge New Cases Filed Cases Transferred In / Reactivated Total Pending at Beg of Period 303 **Terminations** Default RefVacated Court Trial **Dismiss** Other Total Bankruptcy 32 11 10 57 Total Pending at End of Period 246 O'DONNELL, JOHN P New Cases Filed Cases Transferred In / Reactivated Total Pending at Beg of Period 284 **Terminations** Other RefVacated Bankruptcy Default Court Trial **Dismiss** Total 14 40 17 Total Pending at End of Period 244 POKORNY, THOMAS J New Cases Filed Cases Transferred In / Reactivated Pending at Beg of Period Total **Terminations** Court Trial Other Default RefVacated **Dismiss** Total Bankruptcy 0 Total Pending at End of Period 1 RUSSO, JOHN J Pending at Beg of Period New Cases Filed Cases Transferred In / Reactivated Total 30 218 **Terminations** Default Total Court Trial Other Bankruptcy RefVacated **Dismiss** 12 33 Total Pending at End of Period 185 RUSSO, JOSEPH D Pending at Beg of Period New Cases Filed Cases Transferred In / Reactivated Total 34 235 **Terminations** Default RefVacated Court Trial **Dismiss** Other Total Bankruptcy 20 45 190 Total Pending at End of Period RUSSO, MICHAEL J Pending at Beg of Period New Cases Filed Cases Transferred In / Reactivated Total 27 233 **Terminations** Bankruptcy Other Default RefVacated Court Trial **Dismiss** Total 16 49 Total Pending at End of Period 184 RUSSO, NANCY MARGARET Pending at Beg of Period New Cases Filed Cases Transferred In / Reactivated Total 123 34 3 160 Terminations Total Bankruptcy Default RefVacated Court Trial **Dismiss** Other 23 33 127 Total Pending at End of Period

DATE: 10/14/2008 ΓΙΜΕ: 11:38 ΑΜ Foreclosure Statistics by Judge Reporting Period: July 2008

PAGE: 5 CMSR1062

Judge						
Pending at Beg of Period 240		New Cases Filed 34	Cases Tran	nsferred In / Reactivat	ed	Total 277
Terminations Bankruptcy 5	Default 26	RefVacated 0	Court Trial 0	Dismiss 15	Other 5	Total 51
				Total Pending at Er	nd of Period	226
SUSTER, RONALD Pending at Beg of Period 245		New Cases Filed	Cases Tran	nsferred In / Reactivat	eed	Total 279
Terminations Bankruptcy 5	Default 29	RefVacated 0	Court Trial 0	Dismiss 12	Other 7	Total 53
p =				Total Pending at En	nd of Period	226
SUTULA, JOHN D Pending at Beg of Period 320 Terminations		New Cases Filed 31	Cases Trai	nsferred In / Reactival	ted	Total 361
Bankruptcy 8	Default 35	RefVacated 0	Court Trial 0	Dismiss 19	Other 1	Total 63
				Total Pending at E	nd of Period	298
SUTULA, KATHLEEN ANN Pending at Beg of Period 161	Pending at Beg of Period New Cases Filed Cases Transferred In / Reactivated 161 36 3		ted	Total 200		
Terminations Bankruptcy 2	Default 22	RefVacated 0	Court Trial 0	Dismiss 13	Other 6	Total 43
				Total Pending at E	nd of Period	157
SYNENBERG, JOAN Pending at Beg of Period 248 Terminations		New Cases Filed 28	Cases Tra	nsferred In / Reactiva	ted	Total 277
Bankruptcy 2	Default 24	RefVacated 0	Court Trial 0	Dismiss 12	Other 11	Total 49
				Total Pending at E	nd of Period	228
ΓERRY, STEVEN J Pending at Beg of Period 214 Terminations		New Cases Filed 37	Cases Tra	nsferred In / Reactiva 5	ted	Total 256
Bankruptcy 3	Default 25	RefVacated 0	Court Trial 0	Dismiss 16	Other 7	Total 51
				Total Pending at E	nd of Period	205
VILLANUEVA, JOSE` A Pending at Beg of Period 258		New Cases Filed 42	Cases Tra	nsferred In / Reactiva	ted	Total 303
Terminations Bankruptcy 7	Default 20	RefVacated 0	Court Trial	Dismiss 18	Other 5	Total 50
				Total Pending at E	nd of Period	253

Monthly Summary

MONTHLY SUMMARY July 2008

		ASSIGNED			JURY TRIALS				PENDING			+	
NAME	PEND	CV	CR	TOTAL	CV	CR	TOTAL	DISP	CV	FR	CR	TOTAL	-
Dick Ambrose	746	108	55	163	0	4	4	169	326	191	223	740	+6
Janet R. Burnside	675	93	59	152	0	1	1	142	291	224	170	685	- 10
Kenneth R. Callahan	874	95	53	148	0	2	2	202	352	322	146	820	+ 54
Brian J. Corrigan	892	96	32	128	1	0	1	219	410	222	169	801	+ 91
Peter J. Corrigan	677	100	51	151	1	3	4	145	318	221	144	683	- 6
Michael P. Donnelly	843	98	61	159	0	4	4	168	369	301	164	834	+ 9
Carolyn B. Friedland	784	95	44	139	0	1	1	177	367	189	190	746	+ 38
Stuart A. Friedman	881	103	54	157	1	2	3	185	324	288	241	853	+ 28
Nancy A. Fuerst	656	91	64	155	0	1	1	125	290	248	148	686	- 30
Eileen A. Gallagher	776	95	54	149	1	2	3	136	426	202	161	789	- 13
Eileen T. Gallagher	668	108	45	153	1	2	3	143	324	194	160	678	- 10
Hollie L. Gallagher	643	100	52	152	0	1	1	135	299	198	163	660	- 17
Daniel Gaul	880	97	66	163	0	2	2	140	351	311	241	903	- 23
Lillian J. Greene	840	101	44	145	0	3	3	183	409	242	151	802	+ 38
udith Kilbane Koch	869	98	48	146	0	3	3	176	425	252	162	839	+ 30
David T. Matia	647	100	64	164	2	1	3	141	311	215	144	670	- 23
Bridget M. McCafferty	378	101	42	143	1	1	2	139	158	136	88	382	- 4
Timothy McCormick	651	100	51	151	1	4	5	138	393	143	128	664	- 13
Nancy R. McDonnell	169	24	24	48	1	1	2	43	77	58	39	174	- 5
imothy J. McGinty	666	106	53	159	0	1	1	153	300	253	119	672	- 6
Richard J. McMonagle	786	97	50	147	0	1	1	152	385	237	159	781	+ 5
Timothy E. McMonagle	740	104	47	151	0	0	0	159	344	246	142	732	+ 8
ohn P. O'Donnell	713	102	41	143	0	2	2	135	313	282	126	721	- 8
lohn J. Russo	573	100	43	143	0	1	1	124	318	194	80	592	- 19
Joseph D. Russo	951	97	56	153	0	1	1	255	373	189	287	849	+ 102
Michael J. Russo	713	96	51	147	1	2	3	198	306	183	173	662	+ 51
Nancy Margaret Russo	462	95	46	141	0	0	0	137	235	146	85	466	- 4
Shirley Strickland Saffold	752	97	66	163	1	1	2	169	287	225	234	746	+ 6
Ronald Suster	732	97	53	150	1	1	2	166	292	228	196	716	+ 16
ohn D. Sutula	898	101	63	164	2	1	3	153	355	296	258	909	- 11
Kathleen Ann Sutula	558	96	42	138	0	3	3	134	283	157	122	562	- 4
loan Synenberg	874	88	62	150	1	0	1	174	418	254	178	850	+ 24
Steven J. Terry	789	99	54	153	0	1	1	157	339	207	239	785	+ 4
José A. Villanueva	894	100	38	138	2	3	5	163	434	277	158	869	+ 25
TOTALS	24650	3278	1728	5006	18	56	74	5335	11202	7531	5588	24321	+ 32

Corrections/Adjustments

Corrections / Adjustments

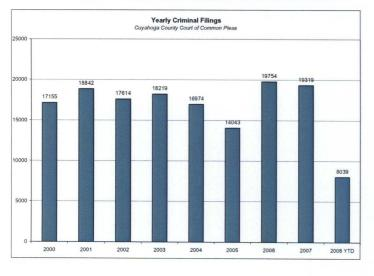
There was an error in the Yearly Criminal Filings and Clearance Rate statistics for the Months of May and June 2008.

Criminal cases that were transferred in, reactivated or redesignated were not included in the calculation for *Yearly Criminal Filings* total. Consequently, the *Clearance Rate* was affected as well.

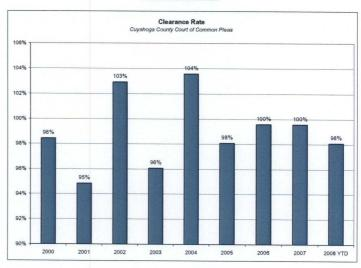
The following charts reflect the corrected numbers.

MAY 2008

Newly Filed, Re-Activated And Transferred In Cases

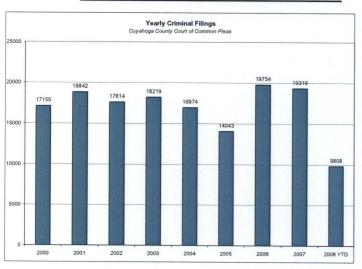


Clearance Rate

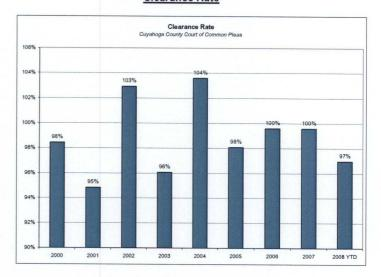


JUNE 2008

Newly Filed, Re-Activated And Transferred In Cases

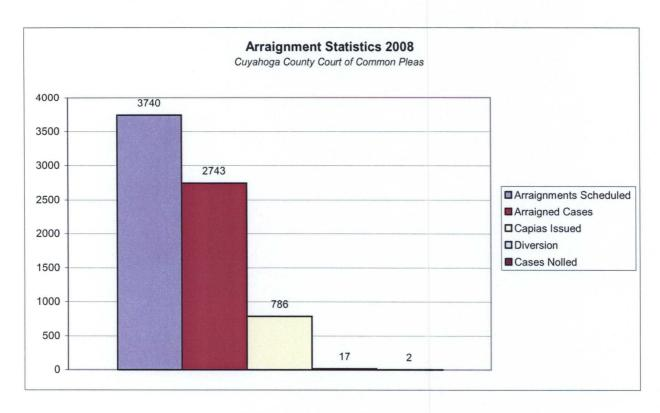


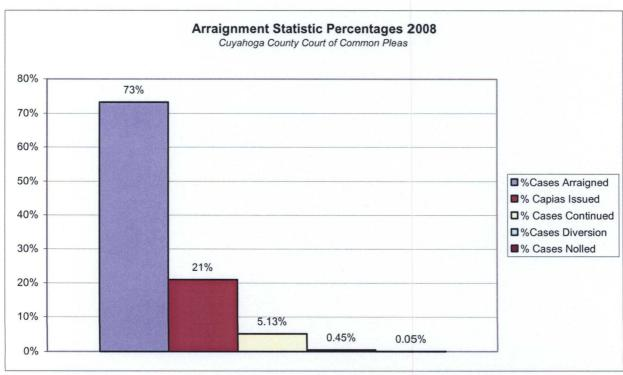
Clearance Rate



Corrections / Adjustments

There was an error in the Arraignment Statistics reported February 2008. Month to date figures were entered instead of year to date figures. The corrected charts below reflect year to date figures for February 2008.





Corrections / Adjustments

There was an error in the data reported on page 20 of the Statistics Report for December 2007. The error existed in the Total field of the chart for New Tax Judicial Foreclosure Filings by Month for Year 2007.

The chart on the left reflects the error. The chart on the right reflects the correction.

Month	# Filings	Month	# Filings
Jan-07	213	Jan-07	213
Feb-07	113	Feb-07	113
Mar-07	169	Mar-07	169
Apr-07	137	Apr-07	137
May-07	90	May-07	90
Jun-07	89	Jun-07	89
Jul-07	99	Jul-07	99
Aug-07	225	Aug-07	225
Sep-07	138	Sep-07	138
Oct-07	79	Oct-07	79
Nov-07	107	Nov-07	107
Dec-07	57	Dec-07	57
Avg	126	Avg	126
Total	1459	Total	1516

The graph is correct. It does not show a yearly total so it was not impacted by the error.

