

Statistics Report March 2008

Nancy R. McDonnell Administrative and Presiding Judge

TABLE OF CONTENTS

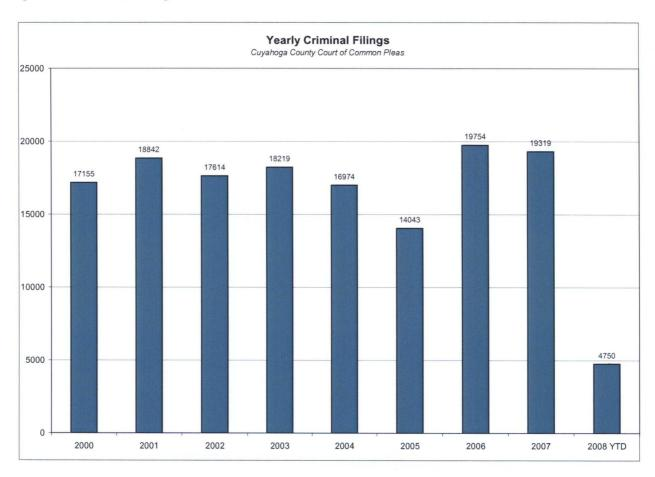
Crimina	Ctatiation
Criminal	l Statistics

Newly Filed, Re-Activated And Transferred In Cases	4
Yearly Criminal Terminations	5
Pending Criminal Cases End of Period	
Clearance Rate	
Arrest to Disposition Timeline	
Average Arrest to Disposition Timeline (Jail Cases)	
Average Arrest to Disposition timeline (Non-Jail Cases)	
Average Arrest to disposition Timeline (Jail and Non-Jail Cases)	
Arraignment Statistics	
Foreclosure Statistics	
Pend. Marsh. Of Lien/Quiet Title/Partition Cases Ref. to Magistrates	14
Pend. Marsh. Of Lien/Quiet Title/Partition Cases Referred to Magistrates	15
Pending Tax Lien & Certificate Cases Referred to Magistrates	
Percentage of Pending Judicial Foreclosure Cases By Filing Year	17
Judicial Foreclosure Clearance Rate Year 2006	
Judicial Foreclosure Clearance Rate Year 2007	
Judicial Foreclosure Clearance Rate Year 2008	
Avg. Number of Days to Disp. (Excl. Bank. Stays & Tax Lien & Tax Cert.)	21
Avg. Number of Days to Disp. (Excl. Bank. Stays & Incl. Tax Lien & Tax Cert	.)22
Total New Judicial Foreclosure Filings	23
New Marsh of Lien./Quiet Title/Partition Filings by Month for 2006 – 2008 YT	
New Tax Lien & Certificate Filings by Month for Year 2006 – 2008 YTD	25
Total New Judicial Foreclosure Filings by Month for Year 2006 – 2008	26
Magistrate's Monthly Report	27
Report CMSR1062 - Judicial Foreclosure Statistics by Judge	
Monthly Summary	41
Corrections/Adjustments	43

Criminal Case Statistics

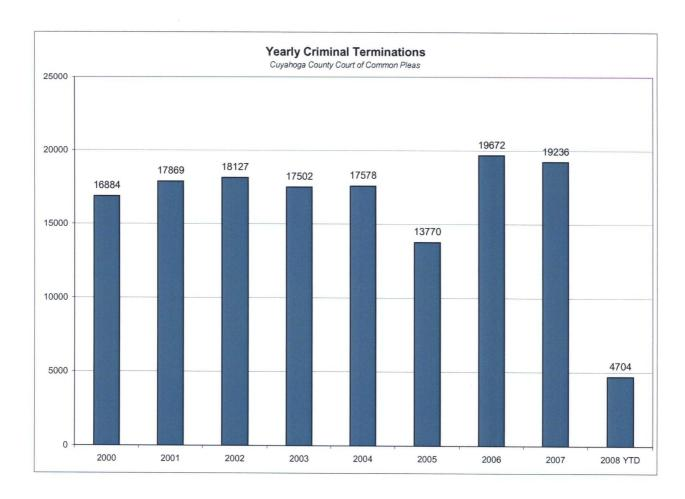
Newly Filed, Re-Activated And Transferred In Cases

The following chart is a representation of all newly filed cases in Cuyahoga County Court of Common Pleas from 2000 – March 2008. Newly filed cases are defined as having been arraigned and assigned to a Judge. Cases that are re-activated are cases where a defendant was unavailable for trial but has now become ready to proceed. Transferred cases are moved from one Judge's docket to another. This could be due to re-assignment to a mental health Judge or after additional information indicates that by Court rule, the case should have been assigned to another Judge.



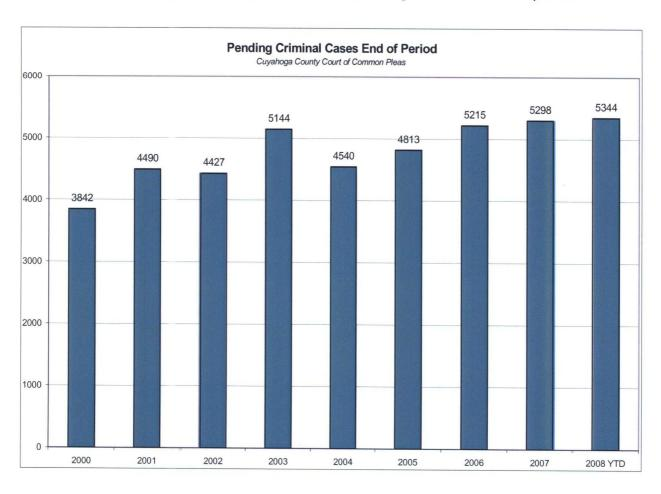
Yearly Criminal Terminations

The following chart represents the cases that have been terminated by the Court from 2000 – March 2008. These are all cases that have been terminated by trial, plea or dismissal. Also cases where a defendant has become unavailable for trial or sentencing are reported as terminated.



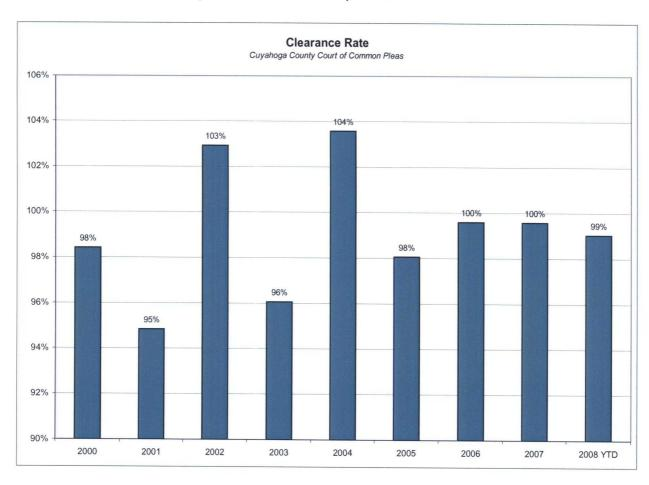
Pending Criminal Cases End of Period

The following chart represents the total number of cases pending at the end of the reporting period from 2000 – March 2008. Taking the total number of cases pending at the beginning of the period, adding all newly filed, re-activated and transferred in cases arrives at the total pending value. The total number of cases that have been terminated in the period are then subtracted from the total pending to give the value pending at the end of the period.



Clearance Rate

The Clearance Rate is the number of outgoing cases as a percentage of the number of incoming cases. Clearance rate measures whether the court is keeping up with its incoming caseload. If cases are not disposed in a timely manner, a backlog of cases awaiting disposition will grow. A Clearance Rate of 100% indicates that at least as many cases as have been filed, reopened, or reactivated in a period have been disposed.



Arrest to Disposition Timeline

Arrest to disposition timeline is a method to measure how felony cases flow through the Cuyahoga County Criminal Justice System. By capturing how long a case takes to move from stage to stage, we can examine where problems may exist and where potential improvements in case processing can be made.

The source data was extracted from the Cuyahoga County Court of Common Pleas Case Management System. The overall population of sample data was based on cases terminated in a given month excluding cases that have gone through diversion programs. A case is defined as a defendant and all charges involved in a single incident. The time period for the extracted data was March 2008.

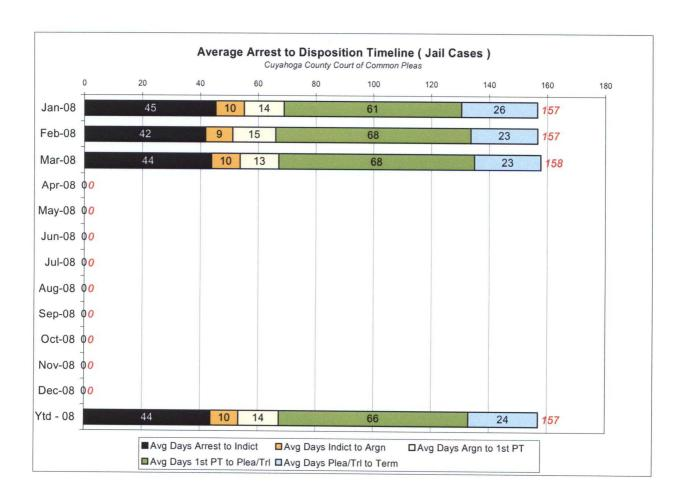
The stages examined were:

Arrest to Indictment
Indictment to Arraignment
Arraignment to 1st Pre-Trial
1st Pre-Trial to Plea/Trial
Plea/Trial to Termination

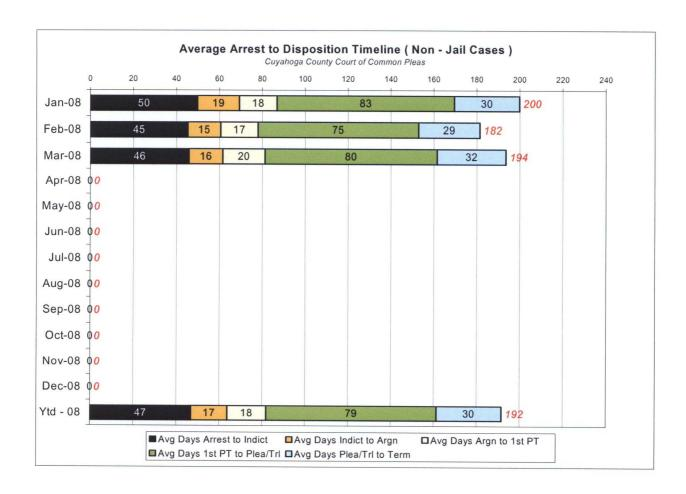
Due to the fact that each case may or may not have all of the stage date elements, a method to arrive at stage averages was applied. For a case to be included in the average for a stage there would need to be both dates for the given stage. A case would be included in the Arrest to Indictment stage if both arrest date and indictment date were available. This method was applied to each of the five stages. Next we calculated the total number of cases that met the date criteria for each of the ranges and also the total number of days between each date. To arrive at an average, the total number of days for each case in each range was calculated and divided by the total number of cases that met the date criteria. If a case had a time period or periods where the defendant was capiased or referred to the Psych Clinic, that amount of time was subtracted from the appropriate range.

The following three charts are for Jail, Non-Jail and combined Jail and Non-Jail cases. Jail and Non-Jail cases are defined by the status of the defendant at arraignment.

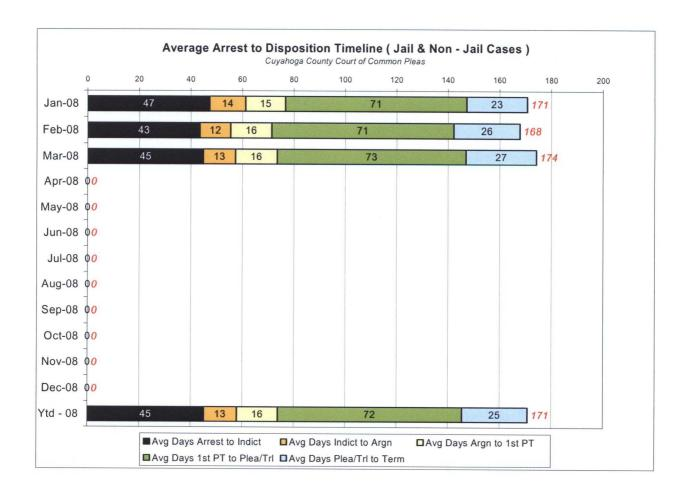
Average Arrest to Disposition Timeline (Jail Cases)



Average Arrest to Disposition timeline (Non-Jail Cases)

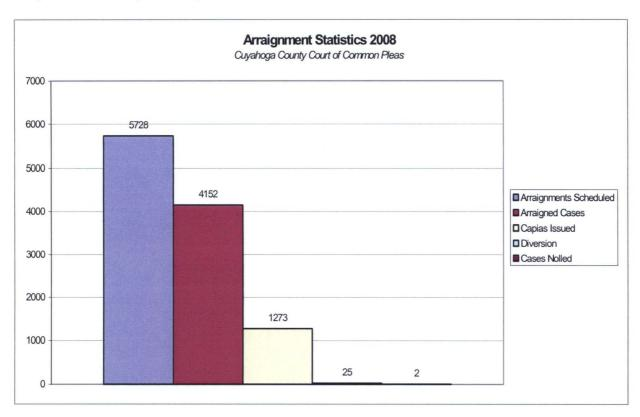


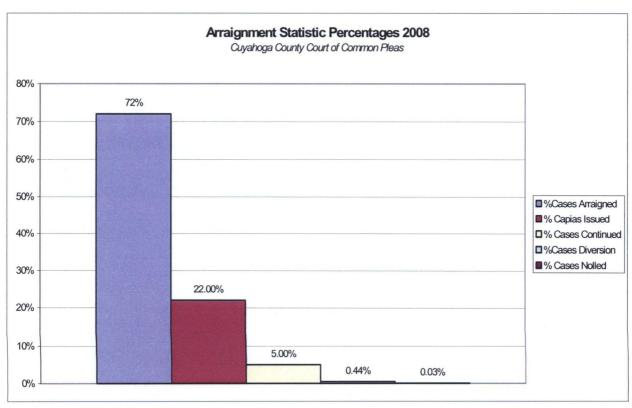
Average Arrest to disposition Timeline (Jail and Non-Jail Cases)



Arraignment Statistics

The arraignment statistics were provided by the Criminal Records Department. They are provided to give a representation of arraignment activity in the Court in 2008. These statistics include jail and non – jail arraignments.



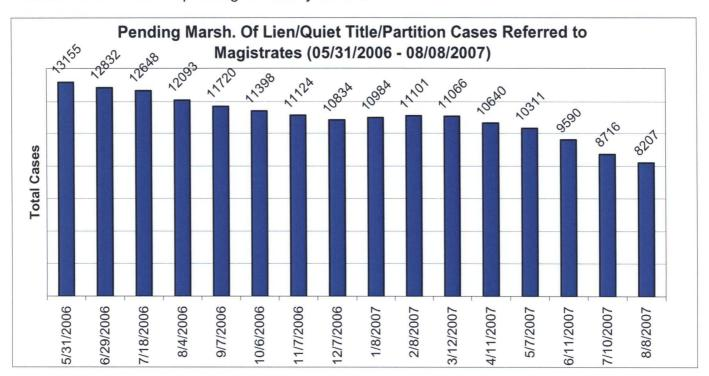


Judicial Foreclosure Statistics 1

¹ For clarification purposes, Foreclosure cases in this report are identified as Judicial Foreclosure filings (filing codes 1460, 1465, 1466, 1470, and 1480). These are different from Board of Revision Foreclosures, which are not reported here.

Pend. Marsh. Of Lien/Quiet Title/Partition Cases Ref. to Magistrates

The following chart is a display of the number of pending Marsh. Of Lien, Quiet Title, and Partition cases referred to the Magistrates on specific dates. The table below shows the number of these cases pending for each year since 1990.



	As of:	5/31/2006	6/29/2006	7/18/2006	8/4/2006	9/7/2006	10/6/2006	11/7/2006	12/7/2006	1/8/2007	2/8/2007	3/12/2007	4/11/2007	5/7/2007	6/11/2007	7/10/2007	8/8/2007
Year																	
1990		0	0	0	0	0	0	0	0	0	0	0	0	0	0	0	0
1991		0	0	0	0	0	1	1	1	1	1	1	0	0	0	0	0
1992		0	0	0	0	0	0	0	0	0	0	0	0	0	0	0	0
1993		0	0	0	0	0	0	0	0	0	0	0	0	0	0	1	1
1994		0	0	0	0	0	0	0	0	0	0	0	0	0	0	1	1
1995		0	0	1	1	1	1	1	0	0	0	0	0	0	0	0	0
1996		2	1	1	2	2	1	1	1	1	1	1	1	1	1	1	0
1997		1	1	1	0	0	0	0	0	0	0	0	0	0	0	0	0
1998		3	2	2	1	1	1	1	1	1	1	1	1	1	1	1	1
1999		13	12	12	9	9	9	6	5	4	3	1	2	1	0	0	0
2000		43	39	34	29	23	20	18	15	8	9	4	6	5	4	3	1
2001		122	107	99	87	76	70	54	49	43	37	31	28	23	15	11	9
2002		405	351	325	278	248	210	172	157	144	122	112	95	81	75	64	55
2003		702	602	549	482	414	361	304	262	238	212	197	182	159	130	105	94
2004		1788	1549	1380	1224	1047	922	802	663	552	482	435	380	331	283	224	196
2005		5653	5004	4603	4057	3529	2884	2428	1897	1611	1329	1169	945	855	712	508	418
2006		4423	5164	5641	5923	6370	6918	7336	7783	8360	7478	6591	5336	4568	3538	2588	1972
2007		0	0	0	0	0	0	0	0	21	1426	2523	3664	4286	4831	5209	5459
2008																	
Total		13155	12832	12648	12093	11720	11398	11124	10834	10984	11101	11066	10640	10311	9590	8716	8207

Pend. Marsh. Of Lien/Quiet Title/Partition Cases Referred to Magistrates

The following chart is a display of the number of pending Marsh. Of Lien, Quiet Title, and Partition cases referred to the Magistrates on specific dates. The table below shows the number of these cases pending from each year since 1990.

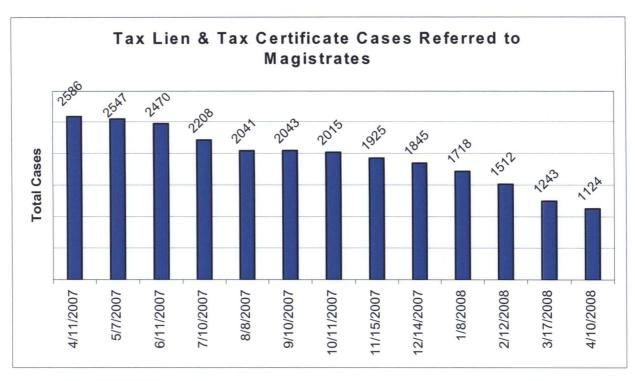


	As of:	9/10/2007	10/11/2007	11/15/2007	12/14/2007	1/8/2008	2/12/2008	3/17/2008	4/10/2008
Year									
1990		0	0	0	0	0	0	0	0
1991		0	0	0	0	0	0	0	0
1992		0	0	0	0	0	0	0	0
1993		1	1	1	1	0	0	0	0
1994		1	1	1	1	0	0	0	0
1995		0	0	0	0	0	0	0	0
1996		0	0	0	0	0	0	0	0
1997		0	0	0	0	0	0	0	0
1998		1	1	1	1	0	0	0	0
1999		0	0	0	0	0	0	0	0
2000		1	1	1	2	2	2	7	2 6
2001		11	12	12	12	10	8	7	6
2002		48	51	47	45	37	34	22	21
2003		87	82	84	70	65	56	48	40
2004		174	160	163	144	134	111	90	80
2005		359	338	311	282	252	225	160	136
2006		1534	1341	1120	907	786	607	513	431
2007		5853	6477	6856	6932	6899	5504	4468	3533
2008						115	1450	2743	3585
Total		8070	8465	8597	8397	8300	7997	8053	7834

....

Pending Tax Lien & Certificate Cases Referred to Magistrates

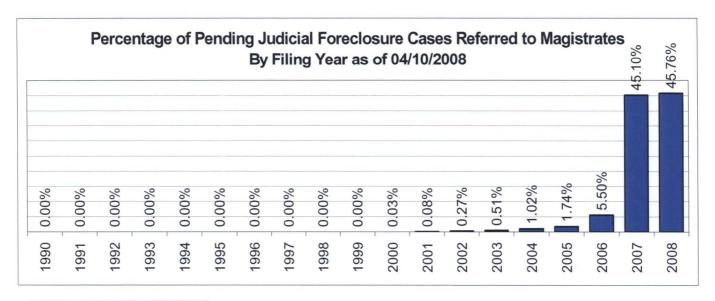
The following chart is a display of the number of pending tax Judicial Foreclosure cases referred to the Magistrates on specific dates. The table below shows the number of pending tax Judicial Foreclosure cases in each year since 1990.



	As of:	4/11/2007	5/7/2007	6/11/2007	7/10/2007	8/8/2007	9/10/2007	10/11/2007	11/15/2007	12/14/2007	1/8/2008	2/12/2008	3/17/2008	4/10/2008
Year														
1990		0	0	0	0	0	0	0	0	0	0	0	0	0
1991		0	0	0	0	0	0	0	0	0	0	0	0	0
1992		0	0	0	0	0	0	0	0	0	0	0	0	0
1993		0	0	0	0	0	0	0	0	0	0	0	0	0
1994		0	0	0	0	0	0	0	0	0	0	0	0	0
1995		0	0	0	0	0	0	0	0	0	0	0	0	0
1996		1	1	1	1	0	0	0	0	0	0	0	0	0
1997		0	0	0	0	0	0	0	0	0	0	0	0	0
1998		1	1	1	1	1	1	1	1	1	0	0	0	0
1999		0	0	0	0	0	0	0	0	0	0	0	0	0
2000		1	1	1	1	0	0	0	0	0	0	0	0	0
2001		10	7	7	7	6	6	6	6	6	6	5	4	4
2002		45	41	37	35	33	32	31	29	28	24	23	12	11
2003		78	70	65	51	46	42	38	36	32	29	26	17	14
2004		231	203	189	148	135	122	108	104	94	83	69	51	44
2005		520	491	453	325	272	244	224	209	193	176	159	104	87
2006		1202	1150	1056	892	770	673	604	533	484	424	344	274	219
2007		497	582	660	747	778	923	1003	1007	1007	962	791	654	532
2008						-					14	95	127	213
Total		2586	2547	2470	2208	2041	2043	2015	1925	1845	1718	1512	1243	1124

Percentage of Pending Judicial Foreclosure Cases By Filing Year

The following chart is a representation of the total number of pending Judicial Foreclosure cases by filing year expressed as a percentage on a specific date. The table below is the supporting data for this chart.

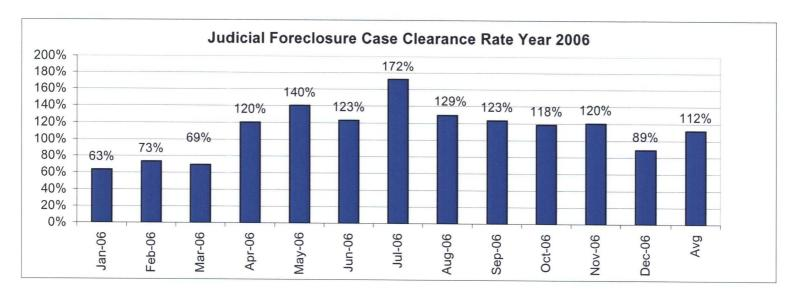


	As of:	4/10/2008	% of Total
Year			
1990		0	0.00%
1991		0	0.00%
1992		0	0.00%
1993		0	0.00%
1994		0	0.00%
1995		0	0.00%
1996		0	0.00%
1997		0	0.00%
1998		0	0.00%
1999		0	0.00%
2000		2	0.03%
2001		6	0.08%
2002		21	0.27%
2003		40	0.51%
2004		80	1.02%
2005		136	1.74%
2006		431	5.50%
2007		3533	45.10%
2008		3585	45.76%
Total		7834	100.00%

.....

Judicial Foreclosure Clearance Rate Year 2006

The Clearance Rate is the number of outgoing cases as a percentage of the number of incoming cases. Clearance rate measures whether the court is keeping up with its incoming caseload. If cases are not disposed in a timely manner, a backlog of cases awaiting disposition will grow. A Clearance Rate of 100% indicates that at least as many cases as have been filed, reopened, or reactivated in a period have been disposed.



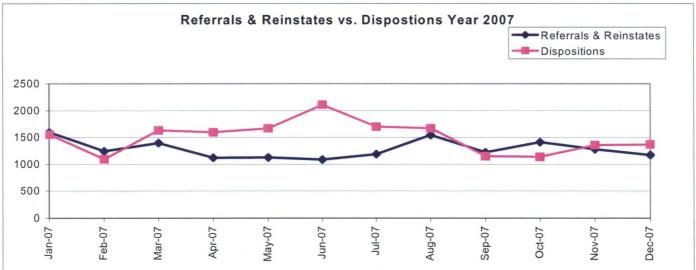
	Referrals & Reinstates	Dispositions	Clearance Rate
Jan-06	1173	743	63%
Feb-06	1275	933	73%
Mar-06	1439	996	69%
Apr-06	997	1198	120%
May-06	1173	1643	140%
Jun-06	1205	1482	123%
Jul-06	970	1669	172%
Aug-06	1252	1616	129%
Sep-06	1246	1537	123%
Oct-06	1367	1619	118%
Nov-06	1352	1624	120%
Dec-06	1343	1193	89%
Avg	1233	1354	112%
Total	14792	16253	

....

Judicial Foreclosure Clearance Rate Year 2007

The Clearance Rate is the number of outgoing cases as a percentage of the number of incoming cases. Clearance rate measures whether the court is keeping up with its incoming caseload. If cases are not disposed in a timely manner, a backlog of cases awaiting disposition will grow. A Clearance Rate of 100% indicates that at least as many cases as have been filed, reopened, or reactivated in a period have been disposed.

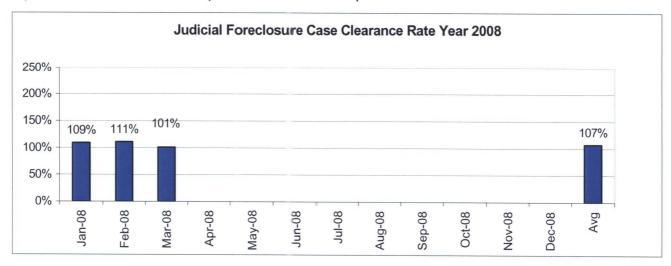


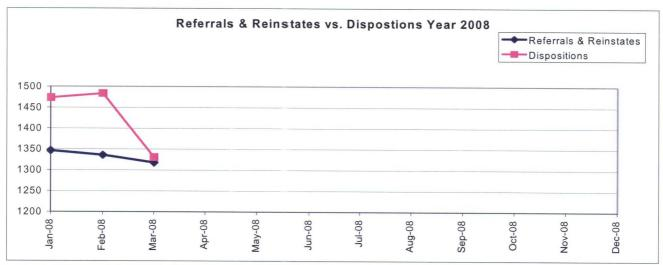


	Referrals & Reinstates	Dispositions	Clearance Rate
Jan-07	1591	1550	97%
Feb-07	1242	1095	88%
Mar-07	1393	1628	117%
Apr-07	1123	1592	142%
May-07	1126	1663	148%
Jun-07	1088	2109	194%
Jul-07	1187	1695	143%
Aug-07	1541	1666	108%
Sep-07	1222	1150	94%
Oct-07	1410	1138	81%
Nov-07	1280	1354	106%
Dec-07	1173	1365	116%
Avg	1281	1500	117%
Total	15376	18005	

Judicial Foreclosure Clearance Rate Year 2008

The Clearance Rate is the number of outgoing cases as a percentage of the number of incoming cases. Clearance rate measures whether the court is keeping up with its incoming caseload. If cases are not disposed in a timely manner, a backlog of cases awaiting disposition will grow. A Clearance Rate of 100% indicates that at least as many cases as have been filed, reopened, or reactivated in a period have been disposed.



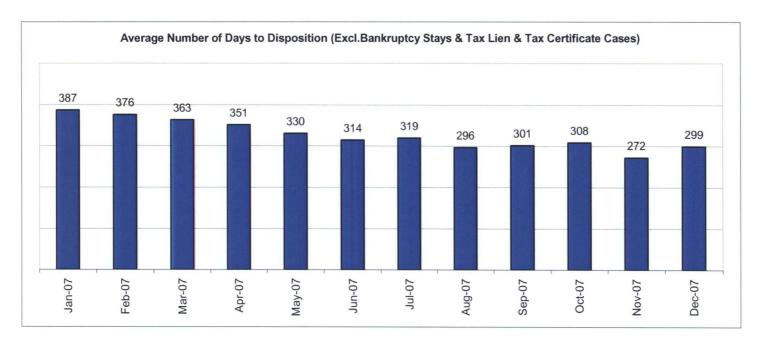


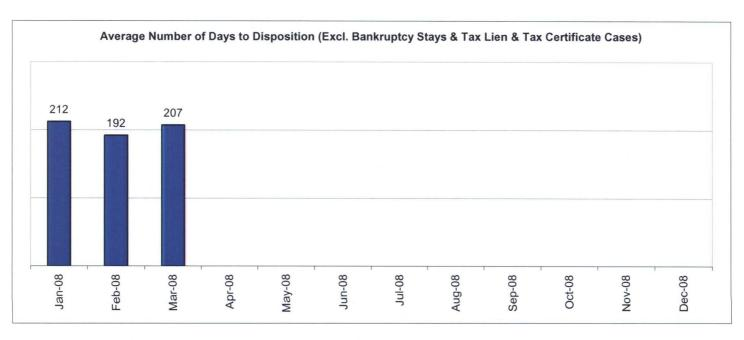
	Referrals & Reinstates	Dispositions	Clearance Rate
Jan-08	1346	1473	109%
Feb-08	1335	1483	111%
Mar-08	1317	1330	101%
Apr-08			
May-08			
Jun-08			
Jul-08			
Aug-08			
Sep-08	,		
Oct-08			
Nov-08			
Dec-08	V		
Avg	1333	1429	107%
Total	3998	4286	

....

Avg. Number of Days to Disp. (Excl. Bank. Stays & Tax Lien & Tax Cert.)

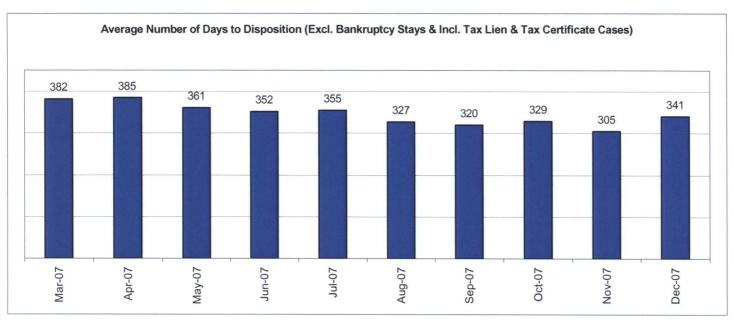
The average number of days to disposition is the number of days from filing to a final disposition entry being filed with the Clerk of Court. The data sample is based on all judicial foreclosure cases terminated by decree or dismissal (cases terminated by bankruptcy are not included) in a month. Each case is examined to determine the number of days between filing and termination with the periods that a case may have been in bankruptcy subtracted. Adding the total days of all of the cases minus bankruptcy periods and dividing by the total number of cases calculates the average. In the following chart, tax judicial foreclosure cases are excluded.

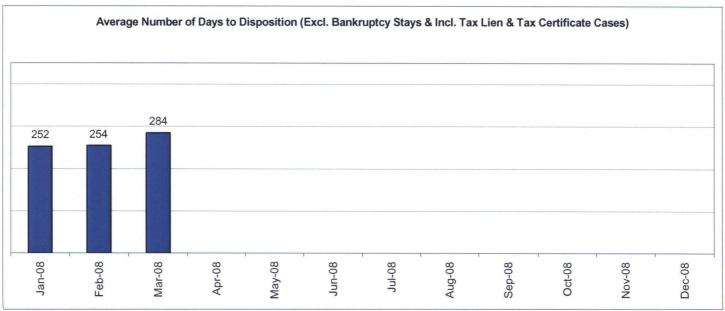




Avg. Number of Days to Disp. (Excl. Bank. Stays & Incl. Tax Lien & Tax Cert.)

The average number of days to disposition is the number of days from filing to a final disposition entry being filed with the Clerk of Court. The data sample is based on all Judicial Foreclosure cases terminated by decree or dismissal (cases terminated by bankruptcy are not included) in a month. Each case is examined to determine the number of days between filing and termination with the periods that a case may have been in bankruptcy subtracted. Adding the total days of all of the cases minus bankruptcy periods and dividing by the total number of cases calculates the average. In the following chart, all types of Judicial Foreclosure cases are included.

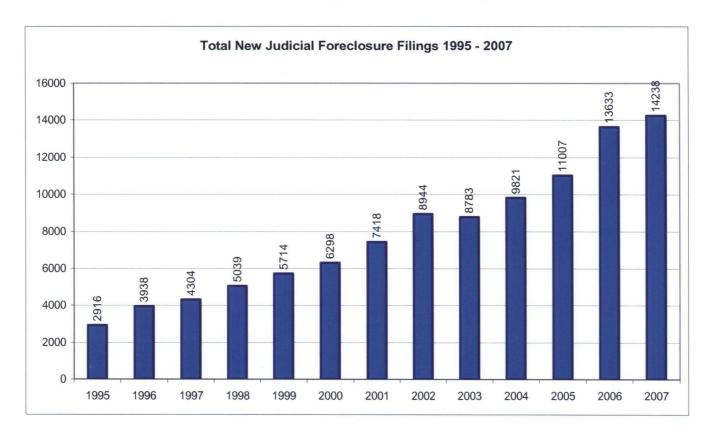




Total New Judicial Foreclosure Filings

The following charts are provided as a historical view of new judicial foreclosure filings.

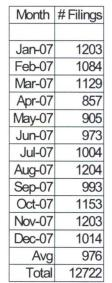
- 1. Total New Judicial Foreclosure Filings from 1995 2007
- 2. Total New Marsh of Lien/Quite Title/Partition Filings from 2006 2008 by Month
- 3. Total New Tax Lien & Tax Certificate Filings by Month for 2006 2008 by Month
- 4. Total New Judicial Foreclosure Filings from 2006 2008 by Month

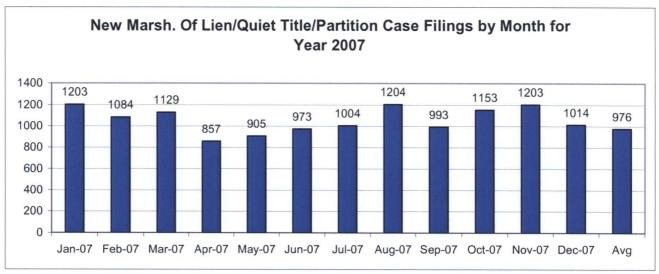


New Marsh of Lien./Quiet Title/Partition Filings by Month for 2006 - 2008 YTD

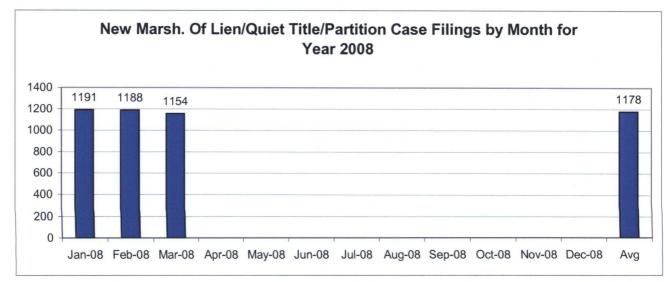
Month	#Filings
Jan-06	873
Feb-06	948
Mar-06	1055
Apr-06	809
May-06	832
Jun-06	914
Jul-06	826
Aug-06	1022
Sep-06	1008
Oct-06	1240
Nov-06	1163
Dec-06	1124
Avg	985
Total	11814





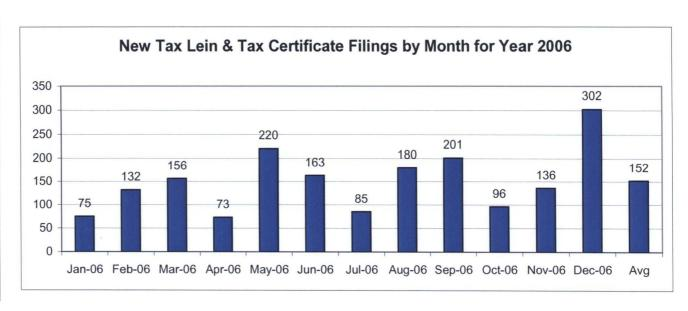




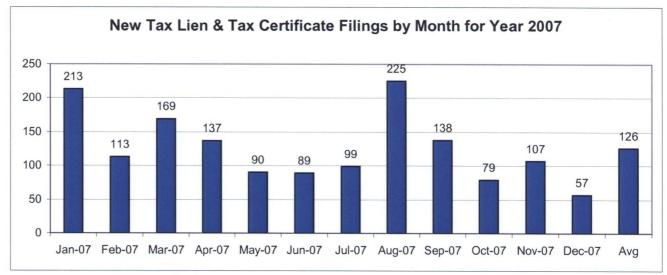


New Tax Lien & Certificate Filings by Month for Year 2006 – 2008 YTD

Month	# Filings
Jan-06	75
Feb-06	132
Mar-06	156
Apr-06	73
May-06	220
Jun-06	163
Jul-06	85
Aug-06	180
Sep-06	201
Oct-06	96
Nov-06	136
Dec-06	302
Avg	152
Total	1819





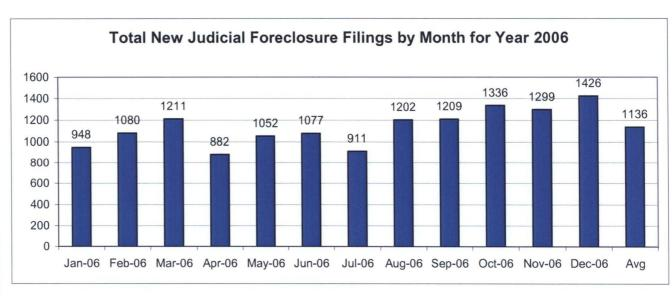






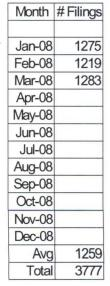
Total New Judicial Foreclosure Filings by Month for Year 2006 – 2008

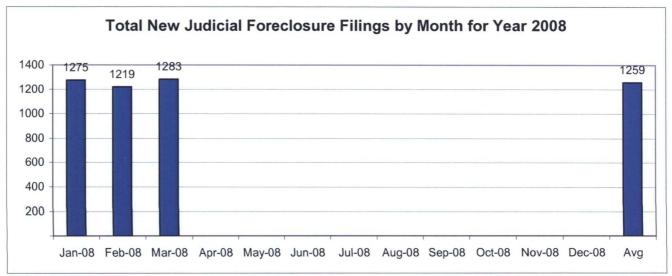
Month	# Filings
Jan-06	948
Feb-06	1080
Mar-06	1211
Apr-06	882
May-06	1052
Jun-06	1077
Jul-06	911
Aug-06	1202
Sep-06	1209
Oct-06	1336
Nov-06	1299
Dec-06	1426
Avg	1136
Total	13633











Magistrate's Monthly Report

The Magistrates' Monthly Report consists of 5 reports. Below is a description of each.

Magistrate's Monthly Supplemental Journal Entry Report (R415)

Retrieves total number of supplemental entries and Decrees of Confirmation of Sheriff's sale created during a specific period. A supplemental entry is any journal created by a magistrate, which does not close out a case. For example, any magistrate's order (MG) setting a hearing, any journal entry (JE) ruling on a motion, journals confirming Sheriff's sales, etc.).

Magistrate's Full Disposition Count by Magistrate Report (R413)

Retrieves total number of cases disposed of during a specific period. The dispositions are grouped by Magistrate and then broken down by the type of disposition (i. e. Default, Dismissed with Prejudice, Dismissed without Prejudice, etc.) This report can be printed three different ways. Including tax cases (Full Dispositions), excluding tax cases (Non-Tax Dispositions), and Tax cases only (Tax Dispositions).

Magistrate's Monthly Cases Referred/Reinstated Report (R418)

Retrieves newly field cases referred to the Magistrates Dept. and cases previously disposed by the Magistrates Dept. that are reinstated and re-referred to the magistrates. The cases are separated by Tax (filing code 1465; Tax Judicial Foreclosure & 1466; Tax Certificate Judicial Foreclosure) and Non-Tax (1460; Judicial Foreclosure Marsh. Of Lien, 1480; Partition, 1470; Quiet Title, misc. (i. e. 1391; Contract Other, etc.).

Magistrate's Monthly Hearing Totals Report (R3146)

Retrieves total number of hearings held during one month. The hearings are grouped by Magistrate and then broken down by what type hearing was held (i. e. Default, Pretrial, etc.).

Magistrate's Monthly Case Load Report (R3147)

Retrieves individual caseload totals for individual magistrates during a specific period. The cases are grouped by magistrate and then broken down by case type (i. e. tax judicial foreclosure, tax certificate judicial foreclosure and non-tax judicial foreclosure).

DATE: 05/09/2008 **ΓΙΜΕ: 9:16** \mathbf{AM}

OFFICE OF THE MAGISTRATES SUPPLEMENTAL FORECLOSURE STATISTICS MONTHLY REPORT REPORTING PERIOD: **MARCH** 2008

PAGE: 1 CMSR415

SUPPLEMENTALS		
AUGUSTYN		346
BAKER		488
BUCHA		436
CUTHBERT		476
DYKE		160
GAUNTNER		359
GONZALEZ		410
HALL		504
HIPPLEY		289
JACKSON		435
KLEIN		384
LUCAS		348
OLSZTYN		578
WEISS		296
UNACCOUNTED	FOR	16
	TOTAL	5525
CONFIRMATIONS		
	TOTAL	581

CUYAHOGA COUNTY COURT OF COMMON PLEAS OFFICE OF THE MAGISTRATES

Full Disposition Count by Magistrate

REPORTING PERIOD: FROM 03/01/2008 TO 03/31/2008

PAGE: 1 CMSR413

MagID Dispo	se Type	Tax Cert.	Tax Treas.	Total
KCA		0	0	,
Bank		0	0	4
Def Dism		0	0	40 25
Ref. V	lacata	0	0	23
Court		0	0	(
Other		0	0	,
MAG'S TOTAL		0	0	79
GDB				
Bank		0	0	_
Def		0	0	5.
Dism	acate	0	0	3
	Trial	0	0	
Other		0	0	
MAG'S TOTAL		0	0	10.
MB Bank		0	0	
Def		0	0	
Dism		0	0	
	acate	0	0	
	t Trial	0	0	
Other		0	0	
MAG'S TOTAL		0	0	
SMB				
Bank		0	0	
Def		0	0	3
Dism		0	0	2
	acate	0	0	
	t Trial	0	0	
Other MAG'S TOTAL		0 0	0 0	6
ARC Bank		0	0	
Def		0	0	4
Dism		0	0	2
	Vacate	0	0	~
	t Trial	0	0	
Other		0	0	
MAG'S TOTAL		0	0	9
JTD				
Bank		0	0	
Def		0	0	4
Dism	logato	1	0	3
	/acate t Trial	0	0	
Other		0	1	
MAG'S TOTAL		1	1	8
TMG Bank		0	0	
Def		0	0	3
Dism		0	0	2
	Vacate	0	0	
	t Trial	0	0	
Other		0	0	
MAG'S TOTAL		0	0	6
TG				
Bank		0	0	1
Def		0	0	6

DATE: 05/09/2008

ГІМЕ: 9:23 AM

Decrees	812
Defaults	618
Other	194
Court Trial	0
Dismissals	429
Bankruptcy	89
Ref. Vacated	0
Grand Total	1330

OFFICE OF THE MAGISTRATES

Full Disposition Count by Magistrate

REPORTING PERIOD: FROM 03/01/2008 TO 03/31/2008

PAGE: 2 CMSR413

MagID	Dispose Type	Tax Cert.	Tax Treas.	Total
	Court Trial	0	0	
	Other	0	0	1
MAG'S T	OTAL	0	0	12
SNH				
	Bank	0	0	-
	Def Dism	0	0	7
	Ref. Vacate	0	0	
	Court Trial	0	0	
NA ACIC 1	Other	0	0	1.
MAG'S	IOIAL	0	0	12
KH				
	Bank	0	0	
	Def Dism	0	0	
	Ref. Vacate	0	0	
	Court Trial	0	0	
MAG'S	Other	0	0	
MAG'S	<u>IOTAL</u>			
JLJ	DI	0	0	
	Bank Def	0	0	
	Dism	0	0	
	Ref. Vacate	0	0	
	Court Trial Other	0	0	
MAG'S		0	0	10
2417				
MK	Bank	0	0	
	Def	0	0	
	Dism	0	0	
	Ref. Vacate Court Trial	0	0	
	Other	0	0	
MAG'S		0	0	
PL				
	Bank	0	2	
	Def	17	0	
	Dism Ref. Vacate	19	28 0	,
	Court Trial	0	0	
	Other	3	36	
MAG'S	<u> TOTAL</u>	39	66	10
CEO				
	Bank	0	0	
	Def Dism	0	0	
	Ref. Vacate	0	0	
	Court Trial	0	0	
MACIE	Other	0	0	1
MAG'S	TOTAL	0	0	1.
CW				
	Bank	2	7	
	Def Dism	14 42	1 24	
	Ref. Vacate	0	0	
	Court Trial	0	0	
MACIE	Other TOTAL	13 71	52 84	1
	IJIAL	/ 1	04	

DATE: 05/09/2008

ΓΙΜΕ: 9:23 AM

OFFICE OF THE MAGISTRATES MAG MONTHLY HEARING TOTALS

Reporting Period: March 2008

DATE: 05/09/2008

ΓΙΜΕ: 09:10 AM

Pretrials

TOTAL:

PAGE: 1 CMSR3146

Monthly Hearing Total 1,076 **AUGUSTYN** 48 **Default Hearings** Tax Hearings 0 Pretrials 12 TOTAL: 60 **BAKER** 77 **Default Hearings** Tax Hearings 0 8 Pretrials TOTAL: 85 **BUCHA** 60 **Default Hearings** Tax Hearings 1 Pretrials 16 TOTAL: 77 **CUTHBERT Default Hearings** 87 Tax Hearings 0 Pretrials 25 TOTAL: 112 DYKE **Default Hearings** 21 Tax Hearings 0 Pretrials 3 TOTAL: 24 **GAUNTNER Default Hearings** 50 Tax Hearings 0 Pretrials 11 TOTAL: 61 **GONZALEZ** Default Hearings 81 Tax Hearings 0 5 Pretrials TOTAL: 86 HALL Default Hearings 98 Tax Hearings 0 Pretrials 4 TOTAL: 102 HIPPLEY **Default Hearings** 10 Tax Hearings 0 0 Pretrials TOTAL: 10 **JACKSON** 89 Default Hearings 0 Tax Hearings

14

OFFICE OF THE MAGISTRATES

MAG MONTHLY HEARING TOTALS
Reporting Period: March 2008

PAGE: 2
CMSR3146

KLEIN	
Default Hearings	71
Tax Hearings	0
Pretrials	12
TOTAL:	83
LUCAS	
Default Hearings	1
Tax Hearings	66
Pretrials	28
TOTAL:	95
OLSZTYN	
Default Hearings	74
Tax Hearings	0
Pretrials	10
TOTAL:	84
WEISS	
Default Hearings	2
Tax Hearings	54
Pretrials	38
TOTAL:	94

DATE: 05/09/2008

ΓΙΜΕ: 09:10 AM

DATE: 05/09/2008 **FIME:** 09:23 AM

OFFICE OF THE MAGISTRATES
MAGISTRATE'S MONTHLY REF/REIN CASES
FROM 03/01/2008 TO 03/31/2008

CMSR418

MAGISTRATE		NEW REFE			REINSTATED				
	Tax Treas.	Tax Cert.	Non-Tax	Total	Tax Treas.	Tax Cert.	Non-Tax	Total	
AUGUSTYN/KEVIN/C	0	0	79	79	0	0	7	7	
BAKER/GAIL/D	0	0	98	98	0	0	8	8	
BUCHA/STEPHEN/M	0	0	64	64	0	0	9	9	
CUTHBERT/AMY/R	0	0	115	115	0	0	6	6	
DYKE/JOHN/T	2	0	60	62	0	0	3	3	
GAUNTNER/TIMOTHY/M	0	0	76	76	0	0	5	5	
GONZALEZ/TRACEY/	0	0	109	109	0	0	7	7	
HALL/STEPHANIE/N	0	0	89	89	0	0	1	1	
HIPPLEY/KEVIN/	0	0	104	104	0	0	3	3	
JACKSON/JIM/L	0	0	126	126	0	0	11	11	
KLEIN/MONICA/	0	0	94	94	0	0	8	8	
LUCAS/PAUL/	26	31	0	57	0	1	0	1	
OLSZTYN/CHRISTOPHER/E	0	0	96	96	0	0	21	21	
WEISS/CAROL/	31	25	0	56	1	1	0	2	
TOTAL	59	56	1110	1225	1	2	89	92	
COMBINED TOTAL	1317								

DATE: 05/09/2008 TIME: 9:24 AM Office of the Magistrates Magistrate's Monthly Case Load MONTH: MARCH 2008

PAGE: 1 CMSR3147

Magistrate Name	Non Tax Total	Tax Cert.	Tax Treas.	Total Tax	Total Cases
AUGUSTYN	317	0	0	0	317
BAKER	550	0	0	0	550
BUCHA	421	0	2	2	423
CUTHBERT	546	0	0	0	546
DYKE	325	5	8	13	338
GAUNTNER	390	0	0	0	390
GONZALEZ	683	0	0	0	683
HALL	745	0	0	0	745
HIPPLEY	773	0	0	0	773
JACKSON	678	0	0	0	678
KLEIN	725	0	0	0	725
LUCAS	5	252	370	622	627
OLSZTYN	558	0	1	1	559
TOMAN	1	0	0	0	1
WEISS	7	211	337	548	555
Non T	Tax Total: 6724 Ce	rt.Tax Total: 468 Tax	Treas. Total: 718 Tot	al Tax: 1186 T	otal Cases: 7910

Report CMSR1062 - Judicial Foreclosure Statistics by Judge

Report CMSR1062 provides a list of judicial foreclosure case activity for each Judge. The report identifies how many cases were pending at the beginning of the period. The new cases filed and cases that were transferred in or reactivated are added to the number pending at the beginning of the period. It then shows the type and number of terminations for the period. The total terminations are subtracted from the total pending which provides the pending at the end of the period.

DATE: 05/09/2008 ΓΙΜΕ: 09:03 ΑΜ Foreclosure Statistics by Judge Reporting Period: March 2008

PAGE: 1 CMSR1062

Judge						
AMBROSE, DICK Pending at Beg of Period 222		New Cases Filed 38	Cases Trans	sferred In / Reactiva 8	ted	Total 268
Terminations Bankruptcy 5	Default 22	RefVacated 0	Court Trial	Dismiss 15	Other 9	Total 51
				Total Pending at E	nd of Period	217
BURNSIDE, JANET R Pending at Beg of Period 238		New Cases Filed 45	Cases Tran	sferred In / Reactiva	ted	Total 287
Terminations Bankruptcy 3	Default 17	RefVacated 0	Court Trial 0	Dismiss 9	Other 6	Total 35
				Total Pending at E	nd of Period	252
CALLAHAN, KENNETH R Pending at Beg of Period 301 Terminations		New Cases Filed 33	Cases Tran	asferred In / Reactiva	uted	Total 337
Bankruptcy 1	Default 17	RefVacated 0	Court Trial 0	Dismiss 6	Other 9	Total 33
				Total Pending at E	and of Period	304
CORRIGAN, BRIAN J Pending at Beg of Period 279	Pending at Beg of Period New Cases Filed Cases Transferred In / Reactivated 279 36 4					Total 319
Terminations Bankruptcy 5	Default 26	RefVacated 0	Court Trial	Dismiss 22	Other 12	Total 65
				Total Pending at E	and of Period	254
CORRIGAN, PETER J Pending at Beg of Period 249		New Cases Filed 42	Cases Tran	nsferred In / Reactive	nted	Total 301
Terminations Bankruptcy 1	Default 20	RefVacated 0	Court Trial 0	Dismiss 12	Other 9	Total 42
				Total Pending at E	and of Period	259
DONNELLY, MICHAEL P Pending at Beg of Period 296 Terminations		New Cases Filed 31	Cases Tran	asferred In / Reactiva	ated	Total 327
Bankruptcy 1	Default 2	RefVacated 0	Court Trial 0	Dismiss 10	Other 7	Total 20
				Total Pending at E	and of Period	307
FRIEDLAND, CAROLYN B Pending at Beg of Period 245		New Cases Filed 34	Cases Tran	nsferred In / Reactive 2	ated	Total 281
Terminations Bankruptcy 1	Default 17	RefVacated 0	Court Trial	Dismiss 20	Other 2	Total 40
				Total Pending at F	End of Period	241

DATE: 05/09/2008 FIME: 09:03 AM Foreclosure Statistics by Judge Reporting Period: March 2008

PAGE: 2 CMSR1062

Judge							
Pending at Beg of I	Period 265		New Cases Filed 39	Cases Trans	sferred In / Reactiva 4	ted	Total 308
Terminations Bankt	ruptcy 0	Default 0	RefVacated 0	Court Trial	Dismiss 8	Other 2	Total 10
					Total Pending at E	nd of Period	298
FUERST, NANCY A Pending at Beg of I	Period 263		New Cases Filed 36	Cases Tran	sferred In / Reactiva 2	ted	Total 301
Terminations Bankı	ruptcy 4	Default 24	RefVacated 0	Court Trial	Dismiss 17	Other 5	Total 50
					Total Pending at E	nd of Period	251
GALLAGHER, EILEEN A Pending at Beg of	Period 164		New Cases Filed 39	Cases Tran	sferred In / Reactiva	ated	Total 209
	ruptcy 3	Default 25	RefVacated 0	Court Trial 0	Dismiss 15	Other 11	Total 54
					Total Pending at E	and of Period	155
GALLAGHER, EILEEN T Pending at Beg of	Period 243		New Cases Filed 42	Cases Tran	asferred In / Reactive	ated	Total 306
Terminations Bank	ruptcy 2	Default 13	RefVacated 0	Court Trial 0	Dismiss 11	Other 19	Total 45
					Total Pending at E	End of Period	261
GALLAGHER, HOLLIE L Pending at Beg of	Period 239		New Cases Filed 32	Cases Tran	asferred In / Reactiva	ated	Total 275
Terminations Bank	ruptcy 6	Default 38	RefVacated 0	Court Trial 0	Dismiss 19	Other 7	Total 70
					Total Pending at E	End of Period	205
GAUL, DANIEL Pending at Beg of	Period 330		New Cases Filed 45	Cases Tran	nsferred In / Reactiva 2	ated	Total 377
Terminations Bank	ruptcy 3	Default 23	RefVacated 0	Court Trial 0	Dismiss 9	Other 14	Total 49
					Total Pending at E	End of Period	328
GREENE, LILLIAN J Pending at Beg of	Period 283		New Cases Filed 39	Cases Tran	nsferred In / Reactive 4	ated	Total 326
Terminations Bank	ruptcy 4	Default 18	RefVacated 0	Court Trial 0	Dismiss 14	Other 10	Total 46
					Total Pending at I	End of Period	280

DATE: 05/09/2008 FIME: 09:03 AM Foreclosure Statistics by Judge Reporting Period: March 2008

PAGE: 3 CMSR1062

udge						
Pending at Beg of Period 268		New Cases Filed 36	Cases Tran	sferred In / Reactiva 6	ited	Total 310
Terminations Bankruptcy 2	Default 21	RefVacated 0	Court Trial 0	Dismiss 9	Other 9	Total 41
				Total Pending at E	and of Period	269
MATIA, DAVID T Pending at Beg of Period 247		New Cases Filed 39	Cases Tran	sferred In / Reactive 3	nted	Total 289
Terminations Bankruptcy 3	Default 12	RefVacated 0	Court Trial 0	Dismiss 17	Other 13	Total 45
				Total Pending at E	End of Period	244
MCCAFFERTY, BRIDGET M Pending at Beg of Period 152 Terminations		New Cases Filed 46	Cases Tran	asferred In / Reactive 5	ated	Total 203
Bankruptcy 2	Default 29	RefVacated 0	Court Trial 0	Dismiss 16	Other 4	Total 51
				Total Pending at I	End of Period	152
MCCORMICK, TIMOTHY Pending at Beg of Period 188		New Cases Filed 48	Cases Tran	nsferred In / Reactive 3	ated	Total 239
Terminations Bankruptcy 5	Default 14	RefVacated 0	Court Trial 0	Dismiss 14	Other 6	Total 39
				Total Pending at I	End of Period	200
MCDONNELL, NANCY R Pending at Beg of Period 69		New Cases Filed 9	Cases Tran	nsferred In / Reactive	ated	Total 79
Terminations Bankruptcy 0	Default 4	RefVacated 0	Court Trial 0	Dismiss 8	Other 4	Total 16
				Total Pending at I	End of Period	63
MCGINTY, TIMOTHY J Pending at Beg of Period 256		New Cases Filed 32	Cases Tran	nsferred In / Reactiv 24	ated	Total 312
Terminations Bankruptcy 2	Default 27	RefVacated 0	Court Trial 0	Dismiss 12	Other 23	Total 64
				Total Pending at I	End of Period	248
MCMONAGLE, RICHARD J Pending at Beg of Period 263		New Cases Filed 42	Cases Tran	nsferred In / Reactiv	ated	Total 310
Terminations Bankruptcy	Default 18	RefVacated 0	Court Trial 0	Dismiss 11	Other 8	Total 38
				Total Pending at I	End of Period	272

DATE: 05/09/2008 TIME: 09:03 AM Foreclosure Statistics by Judge Reporting Period: March 2008

PAGE: 4 CMSR1062

Judge						
Pending at Beg of Period 298		New Cases Filed 41	Cases Tran	sferred In / Reactiva 5	ited	Total 344
Terminations Bankruptcy 5	Default 25	RefVacated 0	Court Trial	Dismiss 14	Other 6	Total 50
				Total Pending at E	and of Period	294
O'DONNELL, JOHN P Pending at Beg of Period 290		New Cases Filed 33	Cases Tran	asferred In / Reactive	ated	Total 323
Terminations Bankruptcy 3	Default 21	RefVacated 0	Court Trial 0	Dismiss 16	Other 6	Total 46
				Total Pending at E	and of Period	277
RUSSO, JOHN J Pending at Beg of Period 197 Terminations		New Cases Filed 33	Cases Tran	nsferred In / Reactive 6	ated	Total 236
Bankruptcy 2	Default 17	RefVacated 0	Court Trial 0	Dismiss 10	Other 6	Total 35
				Total Pending at E	End of Period	201
RUSSO, JOSEPH D Pending at Beg of Period 193		New Cases Filed 37	Cases Tran	nsferred In / Reactive 5	ated	Total 235
Terminations Bankruptcy 3	Default 17	RefVacated 0	Court Trial 0	Dismiss 11	Other 4	Total 35
				Total Pending at E	End of Period	200
RUSSO, MICHAEL J Pending at Beg of Period 233		New Cases Filed 42	Cases Tran	nsferred In / Reactiva	ated	Total 281
Terminations Bankruptcy 2	Default 22	RefVacated 0	Court Trial 0	Dismiss 15	Other 13	Total 52
				Total Pending at F	End of Period	229
RUSSO, NANCY MARGARET Pending at Beg of Period 167		New Cases Filed 35	Cases Tran	nsferred In / Reactiva	ated	Total 203
Terminations Bankruptcy 2	Default 30	RefVacated 0	Court Trial 0	Dismiss 12	Other 2	Total 46
				Total Pending at I	End of Period	157
SAFFOLD, SHIRLEY STRICKL Pending at Beg of Period 277		New Cases Filed 31	Cases Tran	nsferred In / Reactive	ated	Total 312
Terminations Bankruptcy 2	Default 19	RefVacated 0	Court Trial	Dismiss 17	Other 9	Total 47
				Total Pending at I	End of Period	265

DATE: 05/09/2008 ΓΙΜΕ: 09:03

Foreclosure Statistics by Judge Reporting Period: March 2008

PAGE: CMSR1062

5

Judge New Cases Filed Cases Transferred In / Reactivated Total Pending at Beg of Period 310 **Terminations** RefVacated Court Trial **Dismiss** Other Total Bankruptcy Default 18 12 36 Total Pending at End of Period 274 SUTULA, JOHN D Pending at Beg of Period New Cases Filed Cases Transferred In / Reactivated Total 324 272 Terminations Other Default RefVacated Court Trial Dismiss Total Bankruptcy 15 Total Pending at End of Period 309 SUTULA, KATHLEEN ANN New Cases Filed Cases Transferred In / Reactivated Total Pending at Beg of Period 236 35 Terminations RefVacated Court Trial Dismiss Other Bankruptcy Default Total 33 14 50 Total Pending at End of Period 186 SYNENBERG, JOAN Cases Transferred In / Reactivated Pending at Beg of Period New Cases Filed Total 322 Terminations Court Trial Bankruptcy Default RefVacated **Dismiss** Other Total 18 45 Total Pending at End of Period 277 TERRY, STEVEN J New Cases Filed Cases Transferred In / Reactivated Total Pending at Beg of Period 256 213 **Terminations** RefVacated Court Trial Bankruptcy Default **Dismiss** Other Total 18 12 33 Total Pending at End of Period 223 VILLANUEVA, JOSE' A Cases Transferred In / Reactivated Pending at Beg of Period New Cases Filed Total 335 Terminations Default RefVacated Court Trial **Dismiss** Other Total Bankruptcy 24 64 Total Pending at End of Period 271

Monthly Summary

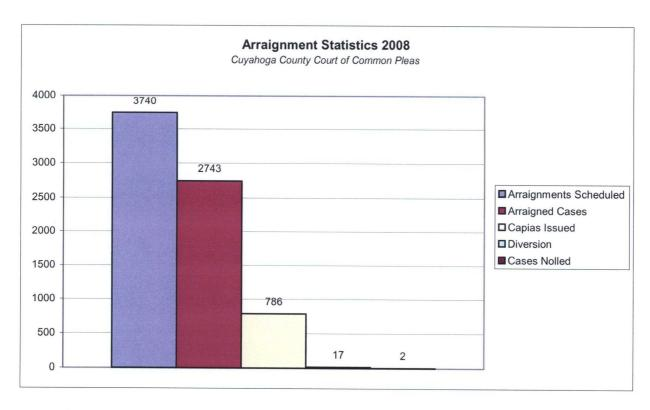
MONTHLY SUMMARY March 2008

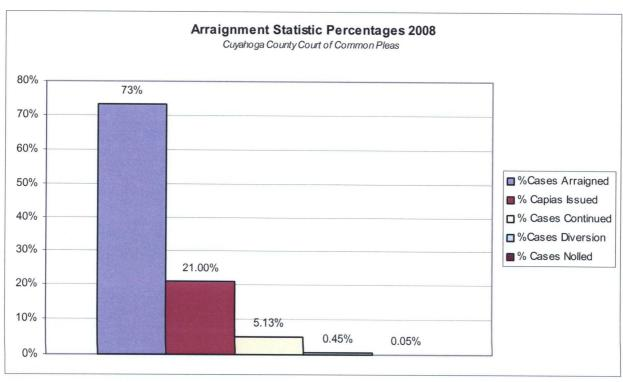
		AS	SIGNE	D	JURY TRIALS			PENDING				+	
NAME	PEND	CV	CR 2	TOTAL	CV	CR	TOTAL	DISP	CV	FR	CR	TOTAL	-
Dick Ambrose	758	95	56	151	0	1	1	164	331	217	197	745	+ 13
Janet R. Burnside	682	96	51	147	0	3	3	126	303	255	145	703	- 21
Kenneth R. Callahan	864	91	34	125	0	0	0	99	413	330	147	890	- 26
Brian J. Corrigan	894	88	43	131	1	0	1	167	412	254	192	858	+ 36
Peter J. Corrigan	743	100	47	147	2	0	2	156	321	281	132	734	+ 9
Michael P. Donnelly	799	93	66	159	0	0	0	123	379	316	140	835	- 36
Carolyn B. Friedland	768	90	41	131	1	0	1	97	374	253	175	802	- 34
Stuart A. Friedman	830	90	57	147	0	0	0	111	332	309	225	866	- 36
Nancy A. Fuerst	700	90	48	138	0	1	1	150	306	248	134	688	+ 12
Eileen A. Gallagher	810	95	43	138	0	1	1	154	426	193	175	794	+ 16
Eileen T. Gallagher	720	114	42	156	0	3	3	.127	333	259	157	749	- 29
Hollie L. Gallagher	709	98	48	146	2	1	3	179	327	205	144	676	+ 33
Daniel Gaul	934	92	61	153	1	0	1	141	395	349	202	946	- 12
illian J. Greene	912	94	40	134	1	0	1	175	403	282	186	871	+ 41
ludith Kilbane Koch	905	90	53	143	0	0	0	122	463	275	188	926	- 21
David T. Matia	695	93	54	147	0	1	1	135	304	244	159	707	- 12
Bridget M. McCafferty	400	93	46	139	0	1	1	132	183	139	85	407	- 7
Timothy McCormick	654	96	54	150	1	0	1	134	341	200	129	670	- 16
Nancy R. McDonnell	190	22	19	41	1	0	1	50	85	70	26	181	+ 9
Timothy J. McGinty	669	113	51	164	0	2	2	169	286	289	89	664	+ 5
Richard J. McMonagle	761	92	61	153	0	2	2	147	356	273	138	767	- 6
Γimothy E. McMonagle	796	89	40	129	0 -	0	0	146	351	293	135	779	+ 17
John P. O'Donnell	732	87	27	114	1	2	3	133	299	309	105	713	+ 19
John J. Russo	589	93	59	152	0	0	0	127	300	211	103	614	- 25
Joseph D. Russo	924	100	52	152	1	0	1	134	428	241	273	942	- 18
Michael J. Russo	749	95	51	146	0	2	2	157	326	227	185	738	+ 11
Nancy Margaret Russo	494	91	46	137	0	1	1	136	224	176	95	495	- 1
Shirley Strickland Saffold	770	97	45	142	0	1	1	177	293	265	177	735	+ 35
Ronald Suster	708	93	46	139	0	1	1	112	296	276	163	735	- 27
lohn D. Sutula	808	91	55	146	1	3	4	128	290	308	228	826	- 18
Kathleen Ann Sutula	612	98	34	132	0	5	5	153	285	187	119	591	+ 21
Joan Synenberg	898	94	46	140	0	5	5	124	438	304	172	914	- 16
Steven J. Terry	810	91	46	137	0	7	7	127	360	225	235	820	- 10
José A. Villanueva	936	90	46	136	1	2	3	136	452	295	189	936	0
TOTALS	25223	3134	1608	4742	14	45	59	4648	11415	8558	5344	25317	- 9

Corrections/Adjustments

Corrections / Adjustments

There was an error in the Arraignment Statistics reported February 2008. Month to date figures were entered instead of year to date figures. The corrected chart below reflects year to date figures for February 2008.





There was an error in the data reported on page 20 of the Statistics Report for December 2007. The error existed in the Total field of the chart for New Tax Judicial Foreclosure Filings by Month for Year 2007.

The chart on the left reflects the error. The chart on the right reflects the correction.

Month	# Filings
Jan-07	213
Feb-07	113
Mar-07	169
Apr-07	137
May-07	90
Jun-07	89
Jul-07	99
Aug-07	225
Sep-07	138
Oct-07	79
Nov-07	107
Dec-07	57
Avg	126
Total	1459

Month	# Filings
Jan-07	213
Feb-07	113
Mar-07	169
Apr-07	137
May-07	90
Jun-07	89
Jul-07	99
Aug-07	225
Sep-07	138
Oct-07	79
Nov-07	107
Dec-07	57
Avg	126
Total	1516

The graph is correct. It does not show yearly total so it was not impacted by the error.

