

Statistics Report May 2008

Nancy R. McDonnell
Administrative and Presiding Judge

TABLE OF CONTENTS

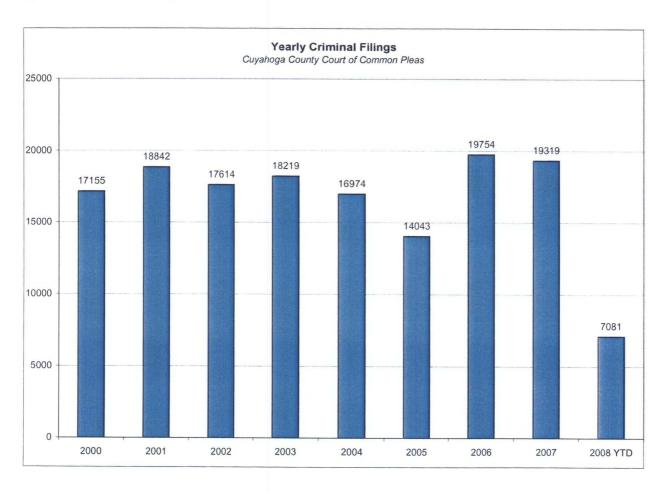
Criminal Statistics

Newly Filed, Re-Activated And Transferred In Cases	
Yearly Criminal Terminations	
Pending Criminal Cases End of Period	
Clearance Rate	
Arrest to Disposition Timeline	
Average Arrest to Disposition Timeline (Jail Cases)	
Average Arrest to Disposition timeline (Non-Jail Cases)	
Average Arrest to disposition Timeline (Jail and Non-Jail Cases)	
Arraignment Statistics	
Foreclosure Statistics	
Total Pending Judicial Foreclosure Cases Referred to Magistrates (A)	
Total Pending Judicial Foreclosure Cases Referred to Magistrates (B)	
Pending Tax Lien & Certificate Cases Referred to Magistrates	
Percentage of Pending Judicial Foreclosure Cases By Filing Year	
Judicial Foreclosure Clearance Rate Year 2006	
Judicial Foreclosure Clearance Rate Year 2007	
Judicial Foreclosure Clearance Rate Year 2008	
Avg. Number of Days to Disp. (Excl. Bank. Stays & Tax Lien & Tax Cert.)	
Avg. Number of Days to Disp. (Excl. Bank. Stays & Incl. Tax Lien & Tax Cert.) _	
Total New Judicial Foreclosure Filings	
New Marsh of Lien./Quiet Title/Partition Filings by Month for 2006 – 2008 YTD_	
New Tax Lien & Certificate Filings by Month for Year 2006 – 2008 YTD	
Total New Judicial Foreclosure Filings by Month for Year 2006 – 2008	
Magistrate's Monthly Report	
Report CMSR1062 - Judicial Foreclosure Statistics by Judge	
Monthly Summary	
Corrections/Adjustments	

Criminal Case Statistics

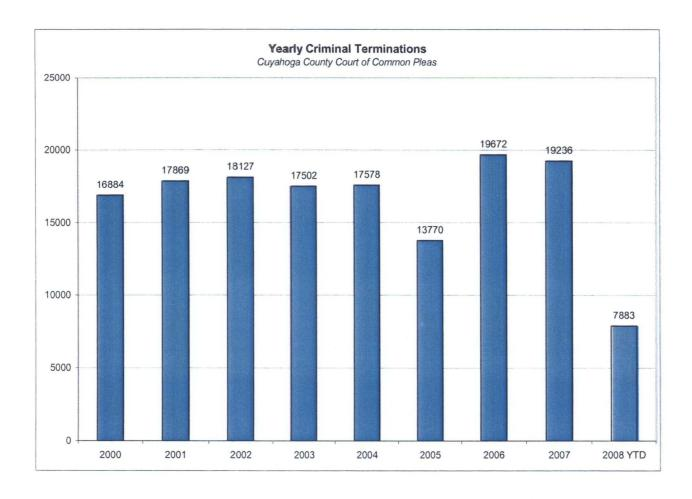
Newly Filed, Re-Activated And Transferred In Cases

The following chart is a representation of all newly filed cases in Cuyahoga County Court of Common Pleas from 2000 – May 2008. Newly filed cases are defined as having been arraigned and assigned to a Judge. Cases that are re-activated are cases where a defendant was unavailable for trial but has now become ready to proceed. Transferred cases are moved from one Judge's docket to another. This could be due to re-assignment to a mental health Judge or after additional information indicates that by Court rule, the case should have been assigned to another Judge.



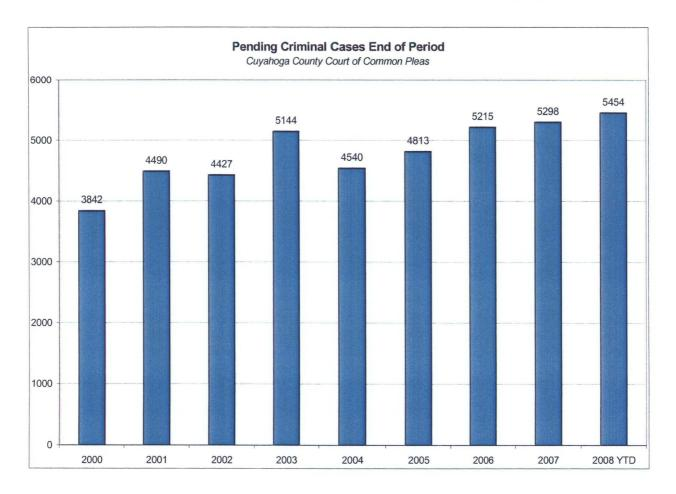
Yearly Criminal Terminations

The following chart represents the cases that have been terminated by the Court from 2000 – May 2008. These are all cases that have been terminated by trial, plea or dismissal. Also cases where a defendant has become unavailable for trial or sentencing are reported as terminated.

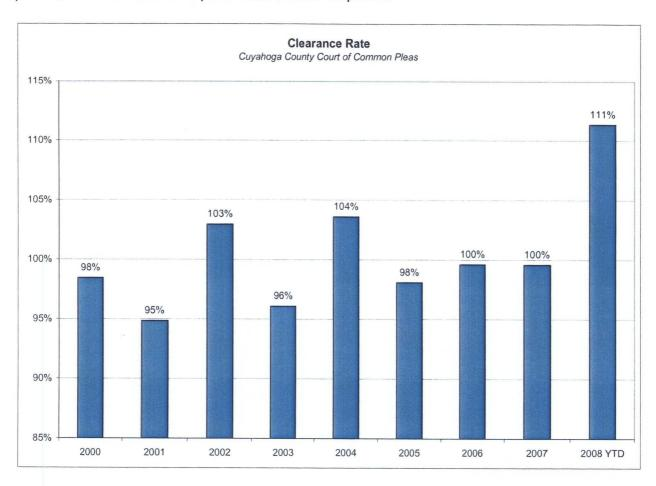


Pending Criminal Cases End of Period

The following chart represents the total number of cases pending at the end of the reporting period from 2000 – May 2008. Taking the total number of cases pending at the beginning of the period, adding all newly filed, re-activated and transferred in cases arrives at the total pending value. The total number of cases that have been terminated in the period are then subtracted from the total pending to give the value pending at the end of the period.



Clearance Rate



Arrest to Disposition Timeline

Arrest to disposition timeline is a method to measure how felony cases flow through the Cuyahoga County Criminal Justice System. By capturing how long a case takes to move from stage to stage, we can examine where problems may exist and where potential improvements in case processing can be made.

The source data was extracted from the Cuyahoga County Court of Common Pleas Case Management System. The overall population of sample data was based on cases terminated in a given month excluding cases that have gone through diversion programs. A case is defined as a defendant and all charges involved in a single incident. The time period for the extracted data is January thru May 2008.

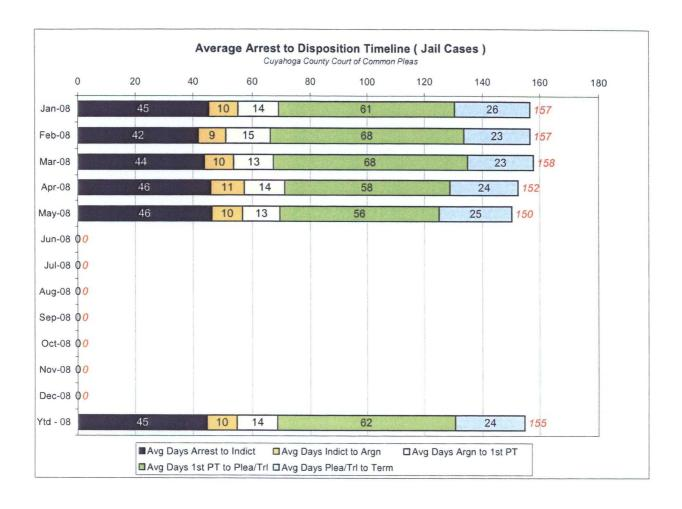
The stages examined were:

Arrest to Indictment
Indictment to Arraignment
Arraignment to 1st Pre-Trial
1st Pre-Trial to Plea/Trial
Plea/Trial to Termination

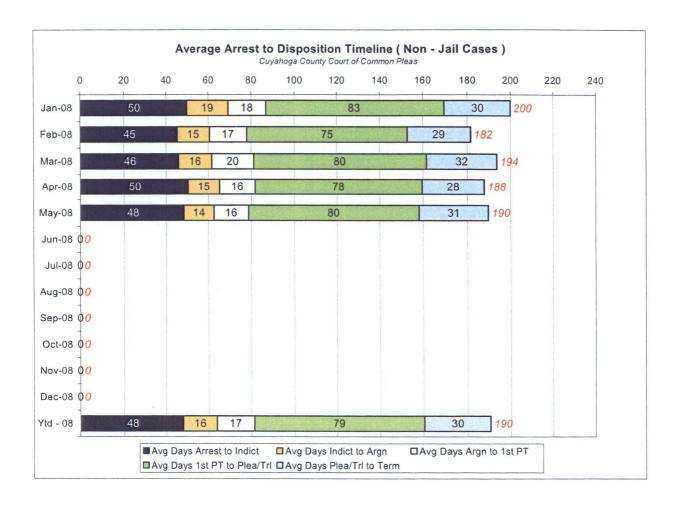
Due to the fact that each case may or may not have all of the stage date elements, a method to arrive at stage averages was applied. For a case to be included in the average for a stage there would need to be both dates for the given stage. A case would be included in the Arrest to Indictment stage if both arrest date and indictment date were available. This method was applied to each of the five stages. Next we calculated the total number of cases that met the date criteria for each of the ranges and also the total number of days between each date. To arrive at an average, the total number of days for each case in each range was calculated and divided by the total number of cases that met the date criteria. If a case had a time period or periods where the defendant was capiased or referred to the Psych Clinic, that amount of time was subtracted from the appropriate range.

The following three charts are for Jail, Non-Jail and combined Jail and Non-Jail cases. Jail and Non-Jail cases are defined by the status of the defendant at arraignment.

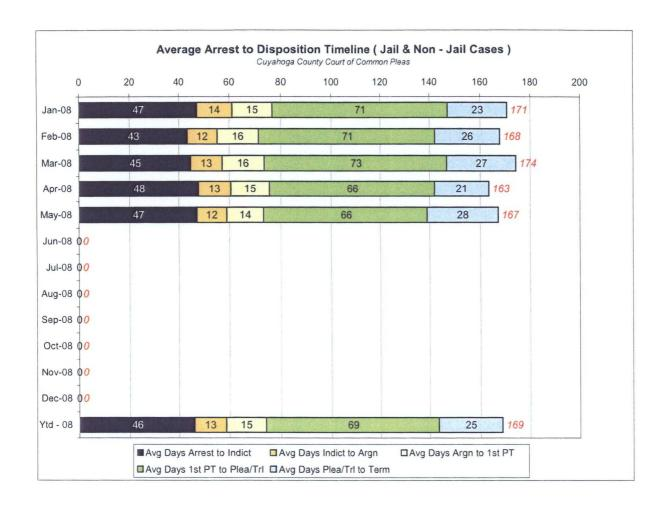
Average Arrest to Disposition Timeline (Jail Cases)



Average Arrest to Disposition timeline (Non-Jail Cases)

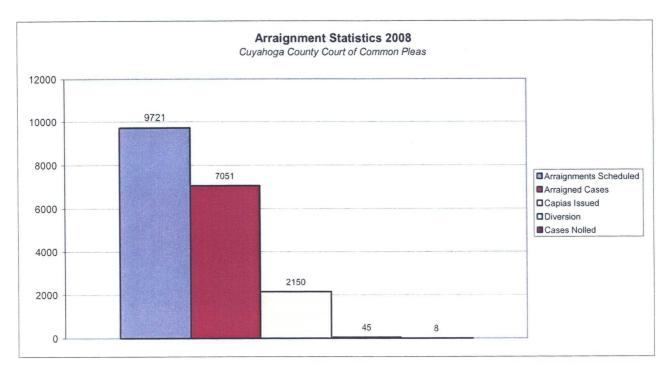


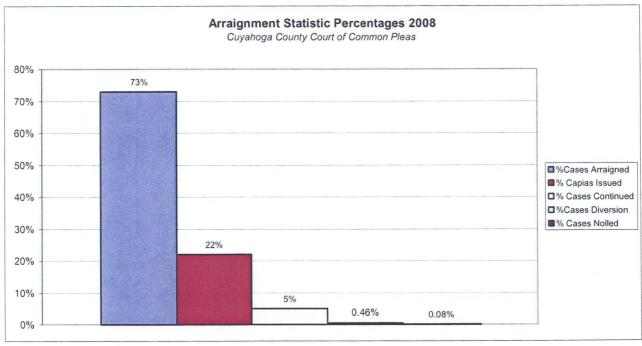
Average Arrest to disposition Timeline (Jail and Non-Jail Cases)



Arraignment Statistics

The arraignment statistics were provided by the Criminal Records Department. They are provided to give a representation of arraignment activity in the Court in 2008. These statistics include jail and non – jail arraignments.



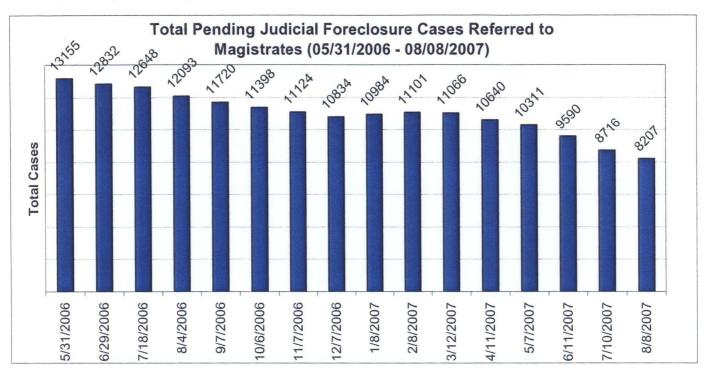


Judicial Foreclosure Statistics

¹ For clarification purposes, Foreclosure cases in this report are identified as Judicial Foreclosure filings (filing codes 1460 (Foreclosure Marsh. Of Lien), 1465(Tax Lien), 1466 (Tax Certificate), 1470 (Quiet Title), and 1480 (Partition)). These cases are different from Board of Revision Foreclosures, which are not reported here.

Total Pending Judicial Foreclosure Cases Referred to Magistrates (A)

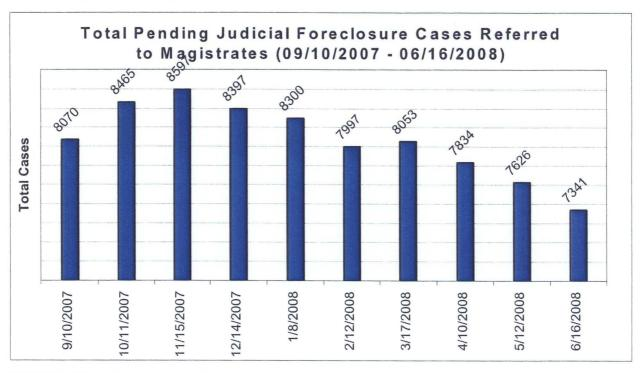
The following chart is a display of the total number of pending Judicial Foreclosure cases referred to the Magistrates on specific dates. The table below shows the number of these cases pending for each year since 1990.



	As of:	5/31/2006	6/29/2006	7/18/2006	8/4/2006	9/7/2006	10/6/2006	11/7/2006	12/7/2006	1/8/2007	2/8/2007	3/12/2007	4/11/2007	5/7/2007	6/11/2007	7/10/2007	8/8/2007
Year				-		-		-	-	-				-			
1990		0	0	0	0	0	0	0	0	0	0	0	0	0	0	0	0
1991		0	0	0	0	0	1	1	1	1	1	1	0	0	0	0	0
1992		0	0	0	0	0	0	0	0	0	0	0	0	0	0	0	0
1993		0	0	0	0	0	0	0	0	0	0	0	0	0	0	1	1
1994		0	0	0	0	0	0	0	0	0	0	0	0	0	0	1	1
1995		0	0	1	1	1	1	1	0	0	0	0	0	0	0	0	0
1996		2	1	1	2	2	1	1	1	1	1	1	1	1	1	1	0
1997		1	1	1	0	0	0	0	0	0	0	0	0	0	0	0	0
1998		3	2	2	1	1	1	1	1	1	1	1	1	1	1	1	1
1999		13	12	12	9	9	9	6	5	4	3	1	2	1	0	0	0
2000		43	39	34	29	23	20	18	15	8	9	4	6	5	4	3	1
2001		122	107	99	87	76	70	54	49	43	37	31	28	23	15	11	9
2002		405	351	325	278	248	210	172	157	144	122	112	95	81	75	64	55
2003		702	602	549	482	414	361	304	262	238	212	197	182	159	130	105	94
2004		1788	1549	1380	1224	1047	922	802	663	552	482	435	380	331	283	224	196
2005		5653	5004	4603	4057	3529	2884	2428	1897	1611	1329	1169	945	855	712	508	418
2006		4423	5164	5641	5923	6370	6918	7336	7783	8360	7478	6591	5336	4568	3538	2588	1972
2007		0	0	0	0	0	0	0	0	21	1426	2523	3664	4286	4831	5209	5459
2008																	
Total		13155	12832	12648	12093	11720	11398	11124	10834	10984	11101	11066	10640	10311	9590	8716	8207

Total Pending Judicial Foreclosure Cases Referred to Magistrates (B)


The following chart is a display of the total number of pending Judicial Foreclosure cases referred to the Magistrates on specific dates. The table below shows the number of these cases pending from each year since 1990.



	As of:	9/10/2007	10/11/2007	11/15/2007	12/14/2007	1/8/2008	2/12/2008	3/17/2008	4/10/2008	5/12/2008	6/16/2008
Year								- '			_
1990		0	0	0	0	0	0	0	0	0	0
1991		0	0	0	0	0	0	0	0	0	0
1992		0	0	0	0	0	0	0	0	0	0
1993		1	1	1	1	0	0	0	0	0	0
1994		1	1	1	1	0	0	0	0	0	0
1995		0	0	0	0	0	0	0	0	0	0
1996		0	0	0	0	0	0	0	0	0	0
1997		0	0	0	0	0	0	0	0	0	0
1998		1	1	1	1	0	0	0	0	0	0
1999		0	0	0	0	0	0	0	0	0	0
2000		1	1	1	2	2	2	2	2	0	0
2001		11	12	12	12	10	8	7	6	4	4
2002		48	51	47	45	37	34	22	21	20	18
2003		87	82	84	70	65	56	48	40	35	22
2004		174	160	163	144	134	111	90	80	74	58
2005		359	338	311	282	252	225	160	136	116	89
2006		1534	1341	1120	907	786	607	513	431	363	299
2007		5853	6477	6856	6932	6899	5504	4468	3533	2685	1975
2008						115	1450	2743	3585	4329	4876
Total		8070	8465	8597	8397	8300	7997	8053	7834	7626	7341

Pending Tax Lien & Certificate Cases Referred to Magistrates

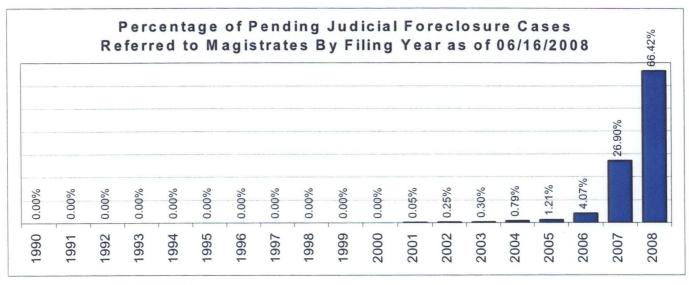
The following chart is a display of the number of pending tax Judicial Foreclosure cases referred to the Magistrates on specific dates. The table below shows the number of pending tax Judicial Foreclosure cases in each year since 1990.



	As of:	4/11/2007	5/7/2007	6/11/2007	7/10/2007	8/8/2007	9/10/2007	10/11/2007	11/15/2007	12/14/2007	1/8/2008	2/12/2008	3/17/2008	4/10/2008	5/12/2008	6/16/2008
Year																
1990		0	0	0	0	0	0	0	0	0	0	0	0	0	0	0
1991		0	0	0	0	0	0	0	0	0	0	0	0	0	0	0
1992		0	0	0	0	0	0	0	0	0	0	0	0	0	0	0
1993		0	0	0	0	0	0	0	0	0	0	0	0	0	0	0
1994		0	0	0	0	0	0	0	0	0	0	0	0	0	0	0
1995		0	0	0	0	0	0	0	0	0	0	0	0	0	0	0
1996		1	1	1	1	0	0	0	0	0	0	0	0	0	0	0
1997		0	0	0	0	0	0	0	0	0	0	0	0	0	0	0
1998		1	1	1	1	1	1	1	1	1	0	0	0	0	0	0
1999		0	0	0	0	0	0	0	0	0	0	0	0	0	0	0
2000		1	1	1	1	0	0	0	0	0	0	0	0	0	0	0
2001		10	7	7	7	6	6	6	6	6	6	5	4	4	4	4
2002		45	41	37	35	33	32	31	29	28	24	23	12	11	10	9
2003		78	70	65	51	46	42	38	36	32	29	26	17	14	13	8
2004		231	203	189	148	135	122	108	104	94	83	69	51	44	39	26
2005		520	491	453	325	272	244	224	209	193	176	159	104	87	73	52
2006		1202	1150	1056	892	770	673	604	533	484	424	344	274	219	175	136
2007		497	582	660	747	778	923	1003	1007	1007	962	791	654	532	424	350
2008											14	95	127	213	262	306
Total		2586	2547	2470	2208	2041	2043	2015	1925	1845	1718	1512	1243	1124	1000	891

Percentage of Pending Judicial Foreclosure Cases By Filing Year

The following chart is a representation of the total number of pending Judicial Foreclosure cases by filing year expressed as a percentage on a specific date. The table below is the supporting data for this chart.



	As of:	6/16/2008	% of Total
Year			
1990		0	0.00%
1991		0	0.00%
1992		0	0.00%
1993		0	0.00%
1994		0	0.00%
1995		0	0.00%
1996		0	0.00%
1997		0	0.00%
1998		0	0.00%
1999		0	0.00%
2000		0	0.00%
2001		4	0.05%
2002		18	0.25%
2003		22	0.30%
2004		58	0.79%
2005		89	1.21%
2006		299	4.07%
2007		1975	26.90%
2008	9	4876	66.42%
Total		7341	100.00%

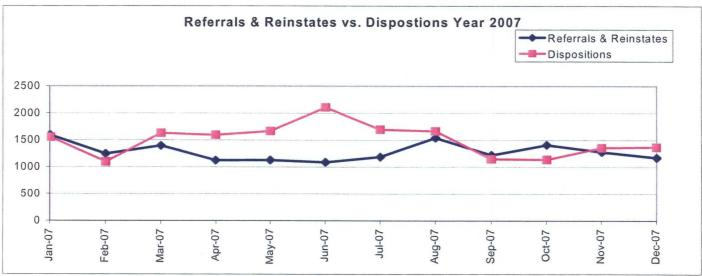
Judicial Foreclosure Clearance Rate Year 2006



	Referrals & Reinstates	Dispositions	Clearance Rate
Jan-06	1173	743	63%
Feb-06	1275	933	73%
Mar-06	1439	996	69%
Apr-06	997	1198	120%
May-06	1173	1643	140%
Jun-06	1205	1482	123%
Jul-06	970	1669	172%
Aug-06	1252	1616	129%
Sep-06	1246	1537	123%
Oct-06	1367	1619	118%
Nov-06	1352	1624	120%
Dec-06	1343	1193	89%
Avg	1233	1354	112%
Total	14792	16253	

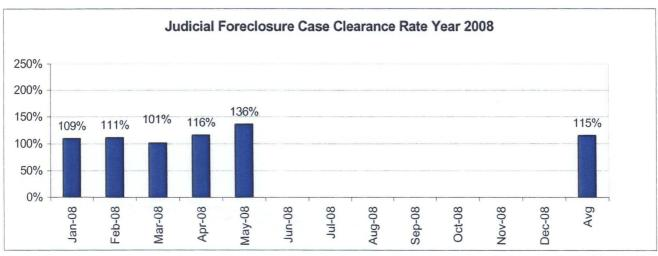
Judicial Foreclosure Clearance Rate Year 2007

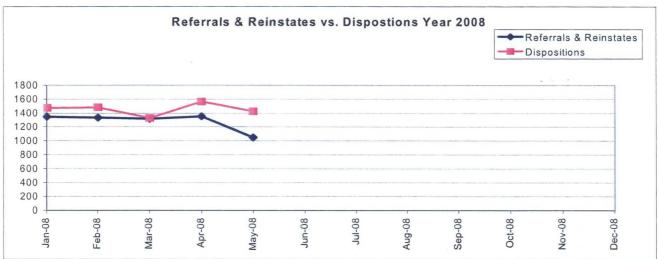




	Referrals & Reinstates	Dispositions	Clearance Rate
Jan-07	1591	1550	97%
Feb-07	1242	1095	88%
Mar-07	1393	1628	117%
Apr-07	1123	1592	142%
May-07	1126	1663	148%
Jun-07	1088	2109	194%
Jul-07	1187	1695	143%
Aug-07	1541	1666	108%
Sep-07	1222	1150	94%
Oct-07	1410	1138	81%
Nov-07	1280	1354	106%
Dec-07	1173	1365	116%
Avg	1281	1500	117%
Total	15376	18005	

Judicial Foreclosure Clearance Rate Year 2008

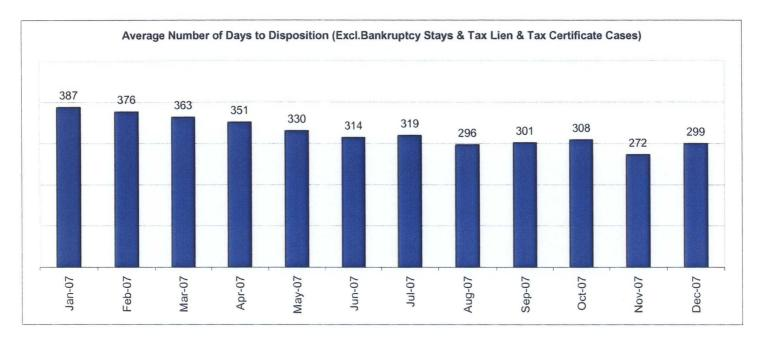


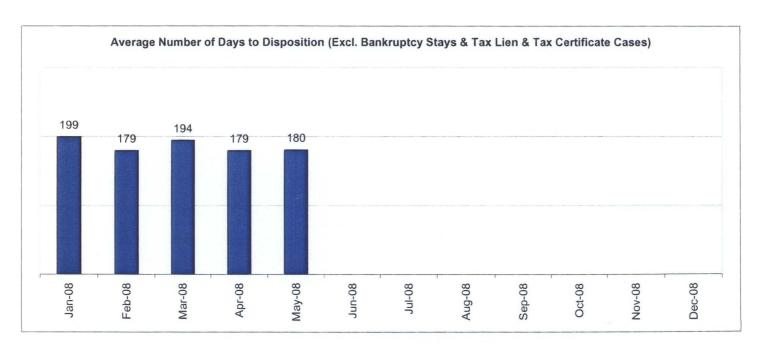


	Referrals & Reinstates	Dispositions	Clearance Rate
Jan-08	1346	1473	109%
Feb-08	1335	1483	111%
Mar-08	1317	1330	101%
Apr-08	1353	1567	116%
May-08	1048	1425	136%
Jun-08			
Jul-08			
Aug-08			
Sep-08			
Oct-08			
Nov-08			
Dec-08			
Avg	1280	1456	115%
Total	6399	7278	

Avg. Number of Days to Disp. (Excl. Bank. Stays & Tax Lien & Tax Cert.)

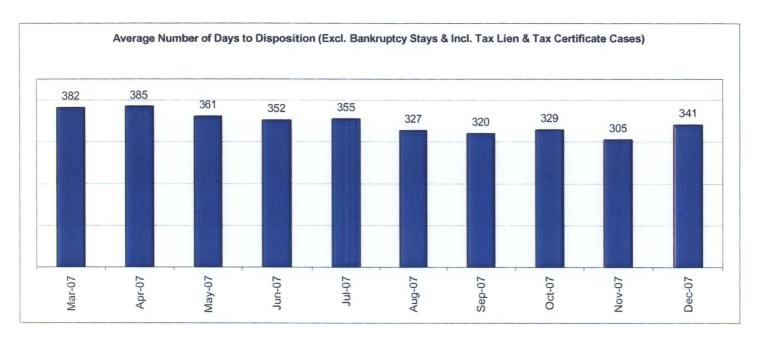
The average number of days to disposition is the number of days from filing to a final disposition entry being filed with the Clerk of Court. The data sample is based on all judicial foreclosure cases terminated by decree or dismissal (cases terminated by bankruptcy are not included) in a month. Each case is examined to determine the number of days between filing and termination with the periods that a case may have been in bankruptcy subtracted. Adding the total days of all of the cases minus bankruptcy periods and dividing by the total number of cases calculates the average. In the following chart, tax judicial foreclosure cases are excluded.

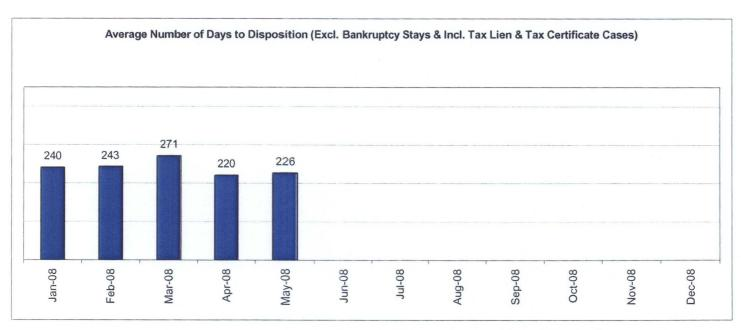




Avg. Number of Days to Disp. (Excl. Bank. Stays & Incl. Tax Lien & Tax Cert.)

The average number of days to disposition is the number of days from filing to a final disposition entry being filed with the Clerk of Court. The data sample is based on all Judicial Foreclosure cases terminated by decree or dismissal (cases terminated by bankruptcy are not included) in a month. Each case is examined to determine the number of days between filing and termination with the periods that a case may have been in bankruptcy subtracted. Adding the total days of all of the cases minus bankruptcy periods and dividing by the total number of cases calculates the average. In the following chart, all types of Judicial Foreclosure cases are included.

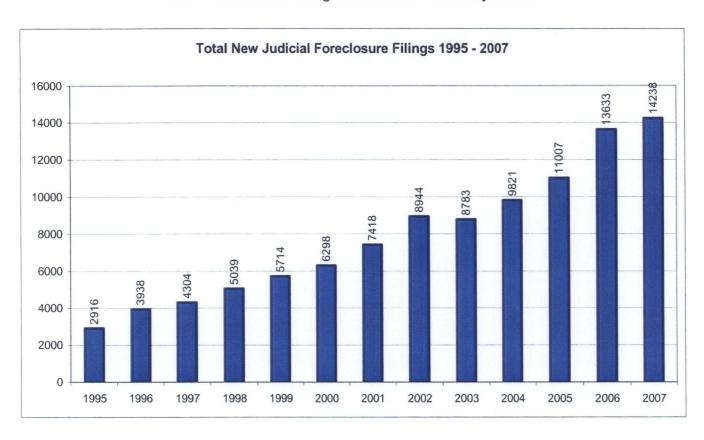




Total New Judicial Foreclosure Filings

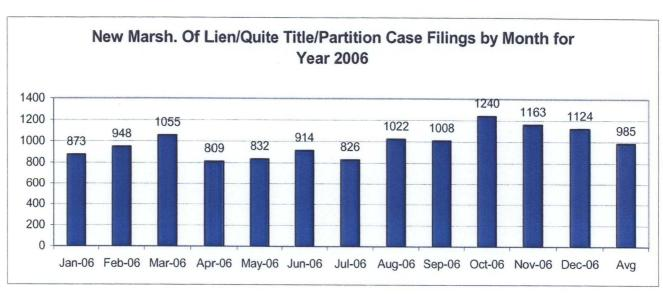
The following charts are provided as a historical view of new judicial foreclosure filings.

- 1. Total New Judicial Foreclosure Filings from 1995 2007
- 2. Total New Marsh of Lien/Quite Title/Partition Filings from 2006 2008 by Month
- 3. Total New Tax Lien & Tax Certificate Filings by Month for 2006 2008 by Month
- 4. Total New Judicial Foreclosure Filings from 2006 2008 by Month

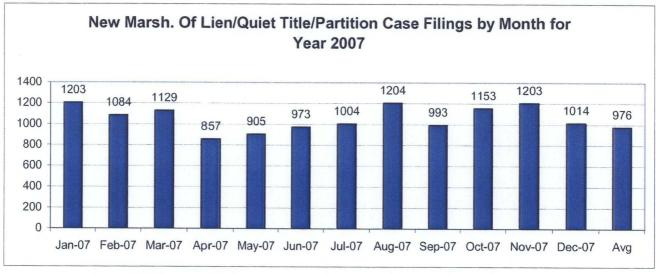


New Marsh of Lien./Quiet Title/Partition Filings by Month for 2006 - 2008 YTD

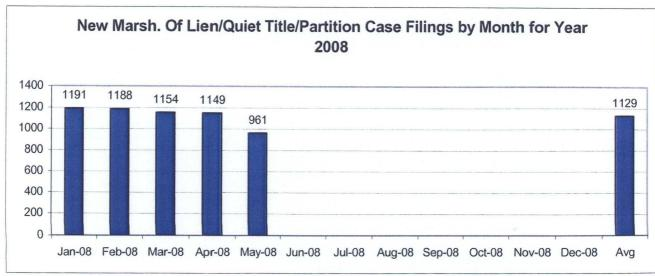
Month	# Filings
Jan-06	873
Feb-06	948
Mar-06	1055
Apr-06	809
May-06	832
Jun-06	914
Jul-06	826
Aug-06	1022
Sep-06	1008
Oct-06	1240
Nov-06	1163
Dec-06	1124
Avg	985
Total	11814





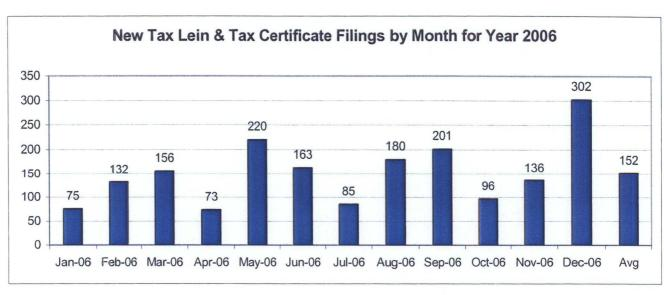






New Tax Lien & Certificate Filings by Month for Year 2006 - 2008 YTD

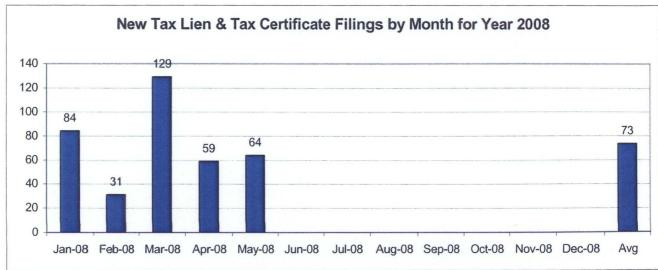
Month	#Filings
Jan-06	75
Feb-06	132
Mar-06	156
Apr-06	73
May-06	220
Jun-06	163
Jul-06	85
Aug-06	180
Sep-06	201
Oct-06	96
Nov-06	136
Dec-06	302
Avg	152
Total	1819



Month	# Filings
Jan-07	213
Feb-07	113
Mar-07	169
Apr-07	137
May-07	90
Jun-07	89
Jul-07	99
Aug-07	225
Sep-07	138
Oct-07	79
Nov-07	107
Dec-07	57
Avg	126
Total	1516







Total New Judicial Foreclosure Filings by Month for Year 2006 - 2008

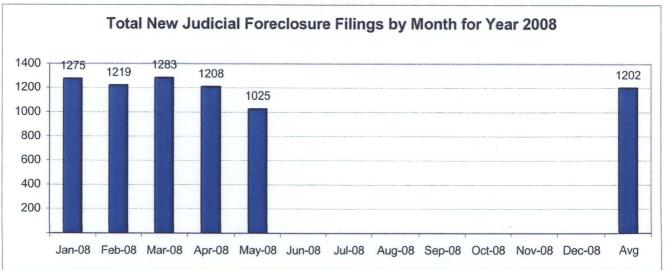
Month	# Filings
Jan-06	948
Feb-06	1080
Mar-06	1211
Apr-06	882
May-06	1052
Jun-06	1077
Jul-06	911
Aug-06	1202
Sep-06	1209
Oct-06	1336
Nov-06	1299
Dec-06	1426
Avg	1136
Total	13633











Magistrate's Monthly Report

The Magistrates' Monthly Report consists of 5 reports. Below is a description of each.

Magistrate's Monthly Supplemental Journal Entry Report (R415)

Retrieves total number of supplemental entries and Decrees of Confirmation of Sheriff's sale created during a specific period. A supplemental entry is any journal created by a magistrate, which does not close out a case. For example, any magistrate's order (MG) setting a hearing, any journal entry (JE) ruling on a motion, journals confirming Sheriff's sales, etc.).

Magistrate's Full Disposition Count by Magistrate Report (R413)

Retrieves total number of cases disposed of during a specific period. The dispositions are grouped by Magistrate and then broken down by the type of disposition (i. e. Default, Dismissed with Prejudice, Dismissed without Prejudice, etc.) This report can be printed three different ways. Including tax cases (Full Dispositions), excluding tax cases (Non-Tax Dispositions), and Tax cases only (Tax Dispositions).

Magistrate's Monthly Cases Referred/Reinstated Report (R418)

Retrieves newly field cases referred to the Magistrates Dept. and cases previously disposed by the Magistrates Dept. that are reinstated and re-referred to the magistrates. The cases are separated by Tax (filing code 1465; Tax Judicial Foreclosure & 1466; Tax Certificate Judicial Foreclosure) and Non-Tax (1460; Judicial Foreclosure Marsh. Of Lien, 1480; Partition, 1470; Quiet Title, misc. (i. e. 1391; Contract Other, etc.).

Magistrate's Monthly Hearing Totals Report (R3146)

Retrieves total number of hearings held during one month. The hearings are grouped by Magistrate and then broken down by what type hearing was held (i. e. Default, Pretrial, etc.).

Magistrate's Monthly Case Load Report (R3147)

Retrieves individual caseload totals for individual magistrates during a specific period. The cases are grouped by magistrate and then broken down by case type (i. e. tax judicial foreclosure, tax certificate judicial foreclosure and non-tax judicial foreclosure).

ATE: 06/27/2008 IME: 8:35 AM OFFICE OF THE MAGISTRATES
SUPPLEMENTAL FORECLOSURE STATISTICS MONTHLY REPORT
REPORTING PERIOD: MAY 2008

PAGE: 1 CMSR415

SUPPLEMENTALS		
AUGUSTYN		365
BAKER		542
BUCHA		463
CUTHBERT		562
DYKE		208
GAUNTNER		544
GONZALEZ		391
HALL		532
HIPPLEY		398
JACKSON		464
KLEIN		350
LUCAS		213
OLSZTYN		666
WEISS		233
UNACCOUNTED	FOR	
	TOTAL	5931
CONFIRMATIONS		
	TOTAL	548

ATE: 06/27/2008 ME: 8:40 AM CUYAHOGA COUNTY COURT OF COMMON PLEAS

OFFICE OF THE MAGISTRATES

Full Disposition Count by Magistrate REPORTING PERIOD: FROM 05/01/2008 TO 05/31/2008

Decrees **Defaults**

> Other **Court Trial**

Dismissals

Bankruptcy

Ref. Vacated

Grand Total

809

615 194

0

496

117

3

1425

PAGE: 1 CMSR413

MagID	Dispose Type	Tax Cert.	Tax Treas.	Total
KCA		0	0	
	Bank	0	0	10 36
	Def Dism	0	0	33
	Ref. Vacate	0	0	0
	Court Trial	0	0	0
	Other	0	0	7
MAG'S		0	0	86
GDB	D 1	0	0	1.2
	Bank Def	0	0	13
	Dism	0	0	61
	Ref. Vacate	0	0	(
	Court Trial	0	0	(
	Other	0	0	1:
MAG'S	<u> FOTAL</u>	0	0	134
CLAR				
SMB	Bank	0	0	
	Def	0	0	3
	Dism Def Vecete	0	0	2
	Ref. Vacate Court Trial	0	0	
	Other	0	0	
MAG'S		0	0	7
ARC	D 1	0	0	
	Bank Def	0	0	5
	Dism	0	0	3
	Ref. Vacate	0	0	3
	Court Trial	0	0	
	Other	0	0	1
MAG'S		0	0	11
ITO	The second secon			
JTD	Bank	0	0	
	Def	0	0	4
	Dism	1	0	2
	Ref. Vacate	0	0	_
	Court Trial	0	0	
	Other	0	2	1
MAG'S	TOTAL	1	2	8
TMC				
TMG	Bank	0	0	
	Def	0	0	3
	Dism	0	0	3
	Ref. Vacate	0	0	
	Court Trial Other	0	0	1
MAG'S		0	0 0	1
TG				
	Bank	0	0	1
	Def	0	0	7
	Dism Def Vecete	0	0	3
	Ref. Vacate Court Trial	0	0	
	Other	0	0	1
MAG'S		0	0	13
SNH	Bank	0	0	
	Def	0	0	6
	Dism	0	0	2

ATE: 06/27/2008 [**ME:** 08:40 AM

COMBINED TOTAL

OFFICE OF THE MAGISTRATES
MAGISTRATE'S MONTHLY REF/REIN CASES
FROM 05/01/2008 TO 05/31/2008

CMSR418

MAGISTRATE		NEW REFE	CRRALS			REINSTA	ATED	
	Tax Treas.	Tax Cert.	Non-Tax	Total	Tax Treas.	Tax Cert.	Non-Tax	Total
AUGUSTYN/KEVIN/C	0	0	61	61	0	0	6	6
BAKER/GAIL/D	0	0	86	86	0	0	4	4
BUCHA/STEPHEN/M	0	0	60	60	0	0	10	10
CUTHBERT/AMY/R	0	0	94	94	0	0	5	5
DYKE/JOHN/T	1	0	42	43	0	0	6	6
GAUNTNER/TIMOTHY/M	0	0	66	66	0	0	6	6
GONZALEZ/TRACEY/	0	0	82	82	0	0	8	8
HALL/STEPHANIE/N	0	0	84	84	0	0	0	0
HIPPLEY/KEVIN/	0	0	71	71	0	0	11	11
JACKSON/JIM/L	0	0	81	81	0	0	9	9
KLEIN/MONICA/	0	0	96	96	0	0	8	8
LUCAS/PAUL/	24	4	0	28	1	0	0	1
OLSZTYN/CHRISTOPHER/E	0	0	75	75	0	0	14	14
WEISS/CAROL/	27	3	0	30	2	1	0	3
TOTAL	52	7	898	957	3	1	87	91

1048

OFFICE OF THE MAGISTRATES MAG MONTHLY HEARING TOTALS

Reporting Period: May 2008

PAGE: 1 CMSR3146

Monthly Hearing Total 1,11

AUGUSTYN Default Hearings	64
Tax Hearings Pretrials	0
TOTAL:	78
BAKER	7.5
Default Hearings Tax Hearings	75 0
Pretrials	11
TOTAL:	86
BANKS	0
Default Hearings Tax Hearings	0
Pretrials	2
TOTAL:	2
BUCHA	61
Default Hearings Tax Hearings	61 0
Pretrials	23
TOTAL:	84
CUTHBERT	00
Default Hearings Tax Hearings	99 0
Pretrials	14
TOTAL:	113
DYKE	26
Default Hearings Tax Hearings	0
Pretrials	7
TOTAL:	33
GAUNTNER	
Default Hearings Tax Hearings	63
Pretrials	9
TOTAL:	72
GONZALEZ	
Default Hearings Tax Hearings	66 0
Pretrials	6
TOTAL:	72
HALL	
Default Hearings Tax Hearings	69 0
Pretrials	1
TOTAL:	70
HIPPLEY	
Default Hearings Tax Hearings	89
Pretrials	0
TOTAL:	89

ATE: 06/27/2008

IME: 08:40 AM

OFFICE OF THE MAGISTRATES MAG MONTHLY HEARING TOTALS

ATE: 06/27/2008 PAGE: 2 Reporting Period: May 2008 IME: 08:40 AM CMSR3146

JACKSON	
Default Hearings	114
Tax Hearings	0
Pretrials	11
TOTAL:	125
KLEIN	
Default Hearings	96
Tax Hearings	0
Pretrials	8
TOTAL:	104
LUCAS	
Default Hearings	0
Tax Hearings	5
Pretrials	8
TOTAL:	13
OLSZTYN	
Default Hearings	79
Tax Hearings	0
Pretrials	15
TOTAL:	94
WEISS	
Default Hearings	35
Tax Hearings	36
Pretrials	12
TOTAL:	83

CUTATIONA COUNTY COURT OF COMMON THEAD

DATE: 06/27/2008 TIME: 8:41 AM Office of the Magistrates Magistrate's Monthly Case Load MONTH: MAY 2008 PAGE: 1 CMSR3147

Magistrate Name	Non Tax Total	Tax Cert.	Tax Treas.	Total Tax	Total Cases
AUGUSTYN	292	0	0	0	292
BAKER	519	0	0	0	519
BUCHA	384	0	0	0	384
CUTHBERT	509	0	0	0	509
DYKE	287	5	5	10	297
GAUNTNER	384	0	0	0	384
GONZALEZ	619	0	0	0	619
HALL	653	0	0	0	653
HIPPLEY	810	0	0	0	810
JACKSON	677	0	0	0	677
KLEIN	732	0	0	0	732
LUCAS	3	193	297	490	493
OLSZTYN	500	0	1	1	501
WEISS	4	150	255	405	409
	Non Tax Total: 6373	Cert.Tax Total: 348	Fax Treas. Total: 558 To	tal Tax: 906 T	Total Cases: 7279

Report CMSR1062 - Judicial Foreclosure Statistics by Judge

Report CMSR1062 provides a list of judicial foreclosure case activity for each Judge. The report identifies how many cases were pending at the beginning of the period. The new cases filed and cases that were transferred in or reactivated are added to the number pending at the beginning of the period. It then shows the type and number of terminations for the period. The total terminations are subtracted from the total pending which provides the pending at the end of the period.

ATE: 06/27/2008 IME: 08:55 AM Foreclosure Statistics by Judge Reporting Period: May 2008

PAGE: 1 CMSR1062

udge						
.MBROSE, DICK Pending at Beg of Period 210		New Cases Filed 22	Cases Tran	sferred In / Reactiva 8	ted	Total 240
Terminations Bankruptcy 4	Default 21	RefVacated 0	Court Trial	Dismiss 13	Other	Total 49
				Total Pending at E	nd of Period	191
URNSIDE, JANET R Pending at Beg of Period 233 Terminations		New Cases Filed 38	Cases Tran	sferred In / Reactiva 2	ted	Total 273
Bankruptcy 0	Default 23	RefVacated 0	Court Trial 0	Dismiss 14	Other 5	Total 42
				Total Pending at E	nd of Period	231
Pending at Beg of Period 289 Terminations		New Cases Filed 35	Cases Tran	sferred In / Reactiva 5	ited	Total 329
Bankruptcy 3	Default 17	RefVacated 0	Court Trial 0	Dismiss 12	Other 5	Total 37
				Total Pending at E	and of Period	292
CORRIGAN, BRIAN J Pending at Beg of Period 251		New Cases Filed 31	Cases Transferred In / Reactivated 4			Total 286
Terminations Bankruptcy 2	Default 29	RefVacated 0	Court Trial 0	Dismiss 16	Other 9	Total 56
				Total Pending at E	and of Period	230
CORRIGAN, PETER J Pending at Beg of Period 242		New Cases Filed 27	Cases Tran	nsferred In / Reactiva 4	ated	Total 273
Terminations Bankruptcy 5	Default 20	RefVacated 0	Court Trial 0	Dismiss 22	Other 11	Total 58
				Total Pending at E	End of Period	215
DONNELLY, MICHAEL P Pending at Beg of Period 313		New Cases Filed 25	Cases Tran	nsferred In / Reactiva 5	nted	Total 343
Terminations Bankruptcy 4	Default 9	RefVacated 0	Court Trial 0	Dismiss 13	Other 6	Total 32
				Total Pending at E	End of Period	311
FRIEDLAND, CAROLYN B Pending at Beg of Period 208		New Cases Filed 22	Cases Tran	nsferred In / Reactive 7	ated	Total 237
Terminations Bankruptcy 4	Default 16	RefVacated 0	Court Trial 0	Dismiss 11	Other 9	Total 40
				Total Pending at E	End of Period	197

OATE: 06/27/2008 IME: 08:55 AM Foreclosure Statistics by Judge Reporting Period: May 2008

PAGE: 2 CMSR1062

udge							
	at Beg of Period 306		New Cases Filed 35	Cases Tran	sferred In / Reactive 2	ated	Total 343
Terminations	Bankruptcy 7	Default 11	RefVacated 0	Court Trial	Dismiss 16	Other 0	Total 34
					Total Pending at E	End of Period	309
	g at Beg of Period 237		New Cases Filed 30	Cases Tran	sferred In / Reactive 3	ated	Total 270
Terminations	Bankruptcy 3	Default 26	RefVacated 0	Court Trial 0	Dismiss 9	Other 8	Total 46
		_			Total Pending at E	End of Period	224
GALLAGHER, EILEEN Pending Terminations	N A g at Beg of Period 168		New Cases Filed 33	Cases Tran	nsferred In / Reactive 5	nted	Total 206
Terminations	Bankruptcy 2	Default 14	RefVacated 0	Court Trial 0	Dismiss 15	Other 4	Total 35
					Total Pending at E	End of Period	171
GALLAGHER, EILEEN T Pending at Beg of Period 227			New Cases Filed 30	Cases Transferred In / Reactivated			Total 276
Terminations	Bankruptcy 4	Default 17	RefVacated 0	Court Trial 0	Dismiss 15	Other 19	Total 55
					Total Pending at E	End of Period	221
	E L g at Beg of Period 210		New Cases Filed 37	Cases Tran	nsferred In / Reactive	ated	Total 254
Terminations	Bankruptcy 4	Default 34	RefVacated 0	Court Trial 0	Dismiss 14	Other 7	Total 59
					Total Pending at E	End of Period	195
GAUL, DANIEL Pending Terminations	g at Beg of Period 292		New Cases Filed 42	Cases Tran	nsferred In / Reactive	ated	Total 335
reminations	Bankruptcy 1	Default 18	RefVacated 0	Court Trial 0	Dismiss 13	Other 11	Total 43
					Total Pending at F	End of Period	292
	g at Beg of Period 270		New Cases Filed 32	Cases Tran	nsferred In / Reactive 3	ated	Total 305
Terminations	Bankruptcy 5	Default 18	RefVacated 0	Court Trial 0	Dismiss 14	Other 10	Total 47
					Total Pending at I	End of Period	258

ATE: 06/27/2008 IME: 08:55 AM Foreclosure Statistics by Judge Reporting Period: May 2008

PAGE: 3 CMSR1062

udge						
Pending at Beg of Period 255		New Cases Filed 35	Cases Tran	sferred In / Reactiva 7	ited	Total 297
Terminations Bankruptcy 0	Default 3	R efVacated 0	Court Trial	Dismiss 17	Other 4	Total 24
				Total Pending at E	nd of Period	273
IATIA, DAVID T Pending at Beg of Period 232		New Cases Filed 26	Cases Tran	asferred In / Reactiva	ited	Total 262
Terminations Bankruptcy 3	Default 14	R efVacated 0	Court Trial 0	Dismiss 25	Other 9	Total 51
				Total Pending at E	and of Period	211
1CCAFFERTY, BRIDGET M Pending at Beg of Period 165 Terminations		New Cases Filed 31	Cases Tran	nsferred In / Reactiva 2	ated	Total 198
Bankruptcy 4	Default 19	R efVacated 0	Court Trial 0	Dismiss 16	Other 3	Total 42
				Total Pending at E	End of Period	156
ACCORMICK, TIMOTHY Pending at Beg of Period 180		New Cases Filed 29	Cases Transferred In / Reactivated 2			Total 211
Terminations Bankruptcy 7	Default 20	RefVacated 0	Court Trial 0	Dismiss 19	Other 4	Total 50
				Total Pending at E	End of Period	161
ACDONNELL, NANCY R Pending at Beg of Period 62		New Cases Filed	Cases Trai	nsferred In / Reactive	ated	Total 69
Terminations Bankruptcy 1	Default 4	RefVacated 0	Court Trial 0	Dismiss 4	Other 2	Total 11
				Total Pending at E	End of Period	58
ACGINTY, TIMOTHY J Pending at Beg of Period 227		New Cases Filed 37	Cases Trai	nsferred In / Reactiva 15	ated	Total 279
Terminations Bankruptcy 4	Default 22	RefVacated 0	Court Trial	Dismiss 17	Other 16	Total 59
				Total Pending at E	End of Period	220
MCMONAGLE, RICHARD J Pending at Beg of Period 276		New Cases Filed 31	Cases Trai	nsferred In / Reactive	ated	Total 309
Terminations Bankruptcy 1	Default 18	RefVacated 0	Court Trial	Dismiss 21	Other 6	Total 46

ATE: 06/27/2008 IME: 08:55 AM

SUSTER, RONALD

Foreclosure Statistics by Judge Reporting Period: May 2008

PAGE: 4 CMSR1062

udge						
Pending at Beg of Period 285		New Cases Filed 27	Cases Tran	sferred In / Reactiva 2	ted	Total 314
Terminations Bankruptcy 8	Default 28	RefVacated 0	Court Trial	Dismiss 16	Other 5	Total 57
				Total Pending at E	nd of Period	257
)'DONNELL, JOHN P Pending at Beg of Period 253		New Cases Filed 29	Cases Tran	nsferred In / Reactiva	ited	Total 282
Terminations Bankruptcy 4	Default 23	RefVacated 0	Court Trial 0	Dismiss 13	Other 5	Total 45
				Total Pending at E	nd of Period	237
Pending at Beg of Period 194 Terminations		New Cases Filed 29	Cases Tran	nsferred In / Reactive 4	ated	Total 227
Bankruptcy 3	Default 15	RefVacated 0	Court Trial 0	Dismiss 21	Other 6	Total 45
				Total Pending at E	and of Period	182
RUSSO, JOSEPH D Pending at Beg of Period 199		New Cases Filed 35	Cases Transferred In / Reactivated 5			Total 239
Terminations Bankruptcy 3	Default 19	RefVacated 0	Court Trial	Dismiss 14	Other 8	Total 44
				Total Pending at E	End of Period	195
RUSSO, MICHAEL J Pending at Beg of Period 220		New Cases Filed 31	Cases Tran	nsferred In / Reactiva 4	ated	Total 255
Terminations Bankruptcy	Default 25	RefVacated 0	Court Trial	Dismiss 17	Other 7	Total 50
				Total Pending at E	End of Period	205
RUSSO, NANCY MARGARET Pending at Beg of Period 149		New Cases Filed 34	Cases Trai	nsferred In / Reactiva	ated	Total 184
Terminations Bankruptcy	Default 26	RefVacated 0	Court Trial 0	Dismiss 12	Other 8	Total 47
				Total Pending at E	End of Period	137
SAFFOLD, SHIRLEY STRICKL Pending at Beg of Period 262		New Cases Filed 36	Cases Trai	nsferred In / Reactive	ated	Total 301
Terminations Bankruptcy 5	Default 13	RefVacated 0	Court Trial 0	Dismiss 19	Other 12	Total 49
				Total Pending at I	End of Period	252

ATE: 06/27/2008 IME: 08:55 AM Foreclosure Statistics by Judge Reporting Period: May 2008

PAGE: 5 CMSR1062

ıdge						
Pending at Beg of Period 266		New Cases Filed 22	Cases Tran	sferred In / Reactiva 6	ted	Total 294
Terminations Bankruptcy 5	Default 26	RefVacated 0	Court Trial	Dismiss 12	Other 7	Total 50
				Total Pending at E	nd of Period	244
UTULA, JOHN D Pending at Beg of Period 319 Terminations		New Cases Filed 30	Cases Tran	sferred In / Reactiva	ted	Total 350
Bankruptcy 10	Default 7	RefVacated 0	Court Trial 0	Dismiss 10	Other 3	Total 30
				Total Pending at E	nd of Period	320
UTULA, KATHLEEN ANN Pending at Beg of Period 184		New Cases Filed 26	Cases Tran	Cases Transferred In / Reactivated 5		Total 215
Terminations Bankruptcy 4	Default 30	RefVacated 0	Court Trial 0	Dismiss 11	Other 10	Total 55
				Total Pending at E	nd of Period	160
YNENBERG, JOAN Pending at Beg of Period 276		New Cases Filed 27	Cases Tran	sferred In / Reactive	ited	Total 308
Terminations Bankruptcy 0	Default 18	RefVacated 0	Court Trial 0	Dismiss 17	Other 7	Total 42
				Total Pending at E	nd of Period	266
ERRY, STEVEN J Pending at Beg of Period 231		New Cases Filed 35	Cases Tran	sferred In / Reactive	nted	Total 271
Terminations Bankruptcy 3	Default 21	RefVacated 0	Court Trial	Dismiss 19	Other 11	Total 54
				Total Pending at E	and of Period	217
/ILLANUEVA, JOSE` A Pending at Beg of Period 271		New Cases Filed 29	Cases Tran	asferred In / Reactive	ated	Total 304
Terminations Bankruptcy 6	Default 21	RefVacated 0	Court Trial	Dismiss 10	Other 9	Total 46
				Total Pending at E	and of Period	258

Monthly Summary

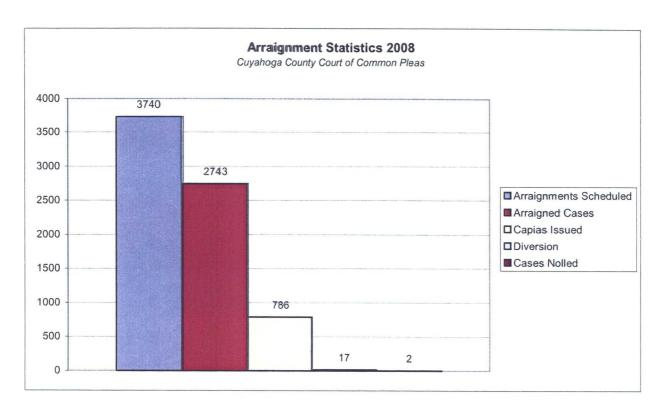
MONTHLY SUMMARY May 2008

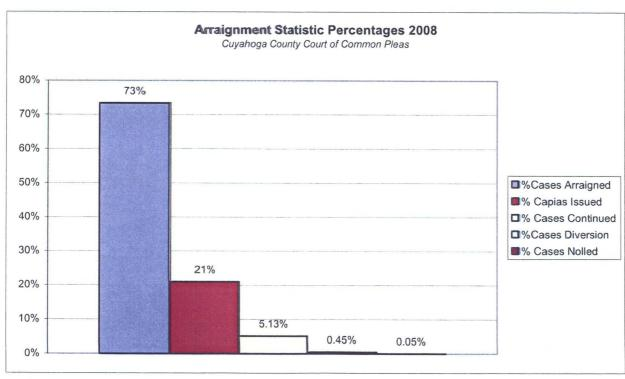
		AS	SIGNE	D	JUR	Y TR	IALS			PEN	DING		+
NAME	PEND	CV	CR 7	TOTAL	CV	CR	TOTAL	DISP	CV	FR	CR	TOTAL	•
Dick Ambrose	752	87	58	145	0	0	0	135	336	191	235	762	- 10
Janet R. Burnside	690	83	55	138	0	2	2	151	287	234	156	677	+ 13
Kenneth R. Callahan	875	86	51	137	0	2	2	96	418	323	175	916	- 41
Brian J. Corrigan	848	87	46	133	1	1	2	147	411	230	193	834	+ 14
Peter J. Corrigan	713	91	55	146	0	1	1	174	307	236	142	685	+ 28
Michael P. Donnelly	873	92	53	145	0	1	1	166	379	320	153	852	+ 21
Carolyn B. Friedland	750	91	57	148	0	0	0	129	380	209	180	769	- 19
Stuart A. Friedman	889	85	52	137	1	1	2	135	327	320	244	891	- 2
Nancy A. Fuerst	675	87	33	120	1	1	2	160	301	221	113	635	+ 40
Eileen A. Gallagher	787	87	42	129	0	0	0	137	407	208	164	779	+ 8
Eileen T. Gallagher	687	98	44	142	1	3	4	144	324	219	142	685	+ 2
Hollie L. Gallagher	688	87	39	126	1	3	4	164	296	195	159	650	+ 38
Daniel Gaul	906	78	51	129	0	1	1	147	361	313	214	888	+ 18
Lillian J. Greene	863	87	38	125	1	0	1	133	416	262	177	855	+8
Judith Kilbane Koch	862	88	40	128	0	1	1	131	428	273	158	859	+3
David T. Matia	663	87	40	127	0	1	1	163	309	210	108	627	+ 36
Bridget M. McCafferty	387	87	43	130	1	3	4	120	166	155	76	397	- 10
Timothy McCormick	664	86	37	123	1	0	1	145	357	161	124	642	+ 22
Nancy R. McDonnell	177	22	23	45	0	1	1	42	79	65	36	180	- 3
Timothy J. McGinty	679	100	36	136	0	1	1	143	293	263	116	672	+7
Richard J. McMonagle	783	84	52	136	0	0	0	141	361	264	153	778	+ 5
Timothy E. McMonagle	765	86	45	131	1	1	2	152	349	256	139	744	+ 21
John P. O'Donnell	713	82	32	114	2	2	4	133	317	273	104	694	+ 19
John J. Russo	620	85	24	109	2	0	2	156	291	191	91	573	+ 47
Joseph D. Russo	954	85	37	122	0	1	1	110	415	249	302	966	- 12
Michael J. Russo	732	85	44	129	0	4	4	148	313	212	188	713	+19
Nancy Margaret Russo	473	83	37	120	0	1	1	147	216	156	74	446	+ 27
Shirley Strickland Saffold	750	87	49	136	0	2	2	134	285	252	215	752	- 2
Ronald Suster	726	90	43	133	1	3	4	148	284	246	181	711	+ 15
John D. Sutula	835	86	58	144	1	0	1	119	311	318	231	860	- 25
Kathleen Ann Sutula	578	84	41	125	0	1	1	151	289	160	103	552	+ 26
Joan Synenberg	928	84	52	136	0	1	1	149	437	293	185	915	+ 13
Steven J. Terry	812	86	41	127	1	1	2	155	328	219	237	784	+ 28
José A. Villanueva	937	86	45	131	0	1	1	161	439	282	186	907	+ 30
TOTALS	25034	2889	1493	4382	16	4	1 57	4766	11217	7979	5454	24650	+ 384

Corrections/Adjustments

Corrections / Adjustments

There was an error in the Arraignment Statistics reported February 2008. Month to date figures were entered instead of year to date figures. The corrected charts below reflect year to date figures for February 2008.





ATE: 06/27/2008 [ME: 8:40 AM CUYAHOGA COUNTY COURT OF COMMON PLEAS

OFFICE OF THE MAGISTRATES Full Disposition Count by Magistrate REPORTING PERIOD: FROM 05/01/2008 TO 05/31/2008

PAGE: 2 CMSR413

MagID	Dispose Type	Tax Cert.	Tax Treas.	Total
	Court Trial	0	0	0
	Other	0	0	15
MAG'S TOTAL		0	0	121
KH				
KII	Bank	0	0	20
	Def	0	0	20
	Dism	0	0	34
	Ref. Vacate	0	0	0
	Court Trial	0	0	0
MAGICA	Other	0	0	0
MAG'S T	IUIAL		U	74
JLJ				
- 20	Bank	0	0	10
	Def	0	0	56
	Dism	0	0	32
	Ref. Vacate	0	0	0
	Court Trial	0	0	0
MACICA	Other	0 0	0	8
MAG'S	IOTAL			106
MK				
	Bank	0	0	4
	Def	0	0	37
	Dism	0	0	39
	Ref. Vacate	0	0	0
	Court Trial	0	0	0
MAG'S	Other	0 0	0 0	2 82
MAGS	IOTAL	U	U	02
PL				
	Bank	1	1	2
	Def	14	0	14
	Dism	23	21	45
	Ref. Vacate	0	0	0
	Court Trial	0	0	0
MACIE	Other	1 39	25	26
MAG'S	IOTAL	39	47	<u>87</u>
CEO				
	Bank	0	0	13
	Def	0	0	75
	Dism	0	0	43
	Ref. Vacate	0	0	0
	Court Trial	0	0	0
MAGICI	Other	0	0	10
MAG'S	<u>rotal</u>	0	0	141
CW				
	Bank	1	1	3
	Def	15	1	16
	Dism	12	10	22
	Ref. Vacate	0	0	0
	Course Trade 1	0	0	0
	Court Trial	0		
MAG'S	Other	8 36	46 58	55 96

There was an error in the data reported on page 20 of the Statistics Report for December 2007. The error existed in the Total field of the chart for New Tax Judicial Foreclosure Filings by Month for Year 2007.

The chart on the left reflects the error. The chart on the right reflects the correction.

Month	# Filings	Month	# Filings
Jan-07	213	Jan-07	213
Feb-07	113	Feb-07	113
Mar-07	169	Mar-07	169
Apr-07	137	Apr-07	137
May-07	90	May-07	90
Jun-07	89	Jun-07	89
Jul-07	99	Jul-07	99
Aug-07	225	Aug-07	225
Sep-07	138	Sep-07	138
Oct-07	79	Oct-07	79
Nov-07	107	Nov-07	107
Dec-07	57	Dec-07	57
Avg	126	Avg	126
Total	1459	Total	1516

The graph is correct. It does not show a yearly total so it was not impacted by the error.

