

Statistics Report November 2008

Nancy R. McDonnell
Administrative and Presiding Judge

TABLE OF CONTENTS

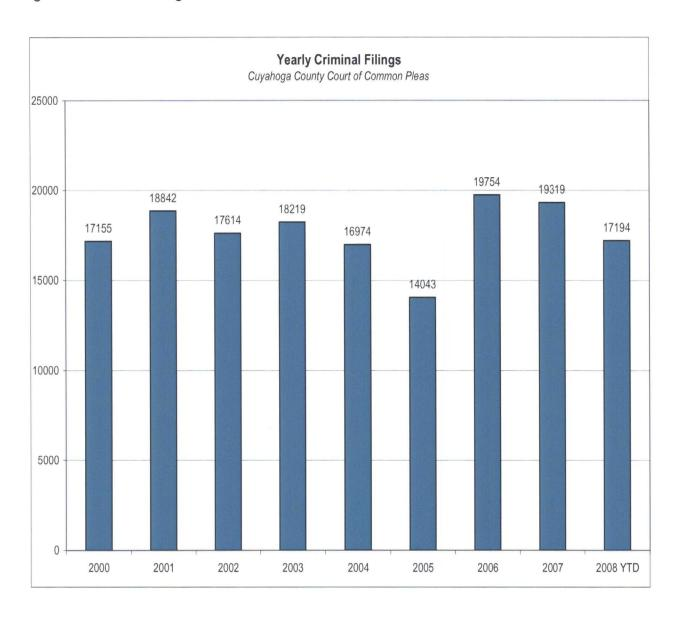
0 '		101	4	
(Trir	nına	I Sta	itici	SUL
VIII	111114	1 014	1000	103

Newly Filed, Re-Activated And Transferred In Cases	4
Yearly Criminal Terminations	5
Pending Criminal Cases End of Period	6
Clearance Rate	7
Arrest to Disposition Timeline	
Average Arrest to Disposition Timeline (Jail Cases)	9
Average Arrest to Disposition timeline (Non-Jail Cases)	10
Average Arrest to disposition Timeline (Jail and Non-Jail Cases)	11
Arraignment Statistics	12
Foreclosure Statistics	
Total Pending Judicial Foreclosure Cases Referred to Magistrates (A)	14
Total Pending Judicial Foreclosure Cases Referred to Magistrates (B)	15
Pending Tax Lien & Certificate Cases Referred to Magistrates (A)	16
Pending Tax Lien & Certificate Cases Referred to Magistrates (B)	17
Percentage of Pending Judicial Foreclosure Cases By Filing Year	18
Judicial Foreclosure Clearance Rate Year 2006	19
Judicial Foreclosure Clearance Rate Year 2007	20
Judicial Foreclosure Clearance Rate Year 2008	21
Avg. Number of Days to Disp. (Excl. Bank. Stays & Tax Lien & Tax Cert.)	22
Avg. Number of Days to Disp. (Excl. Bank. Stays & Incl. Tax Lien & Tax Cert.)	23
Total New Judicial Foreclosure Filings	24
New Marsh of Lien./Quiet Title/Partition Filings by Month for 2006 – 2008 YTD	25
New Tax Lien & Certificate Filings by Month for Year 2006 – 2008 YTD	26
Total New Judicial Foreclosure Filings by Month for Year 2006 – 2008	27
Magistrate's Monthly Report	28
Report CMSR1062 - Judicial Foreclosure Statistics by Judge	36
Monthly Summary	42
Year to Date Summary	44
Corrections/Adjustments	46

Criminal Case Statistics

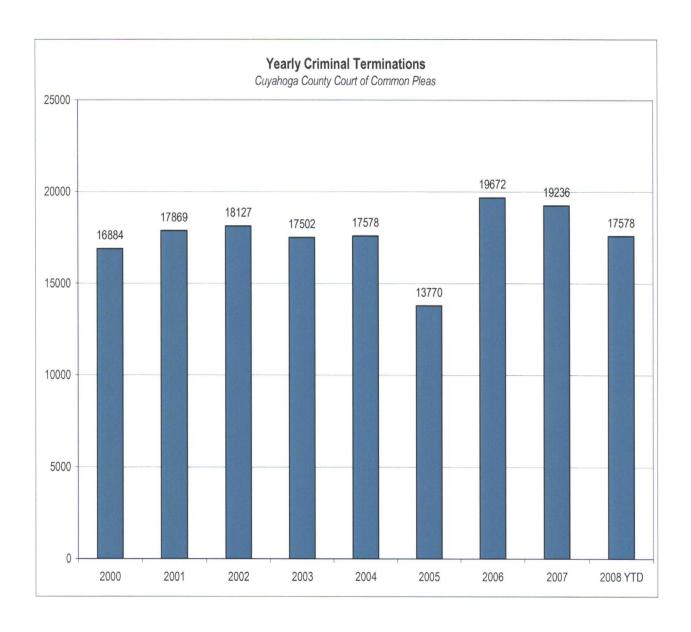
Newly Filed, Re-Activated And Transferred In Cases

The following chart is a representation of all newly filed cases in Cuyahoga County Court of Common Pleas from 2000 – November 2008. Newly filed cases are defined as having been arraigned and assigned to a Judge. Cases that are re-activated are cases where a defendant was unavailable for trial but has now become ready to proceed. Transferred cases are moved from one Judge's docket to another. This could be due to re-assignment to a mental health Judge or after additional information indicates that by Court rule, the case should have been assigned to another Judge.



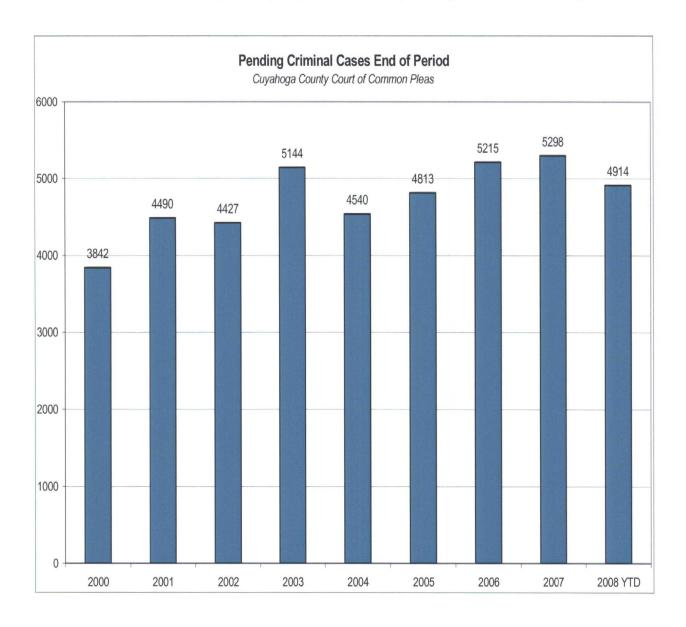
Yearly Criminal Terminations

The following chart represents the cases that have been terminated by the Court from 2000 – November 2008. These are all cases that have been terminated by trial, plea or dismissal. Also cases where a defendant has become unavailable for trial or sentencing are reported as terminated.

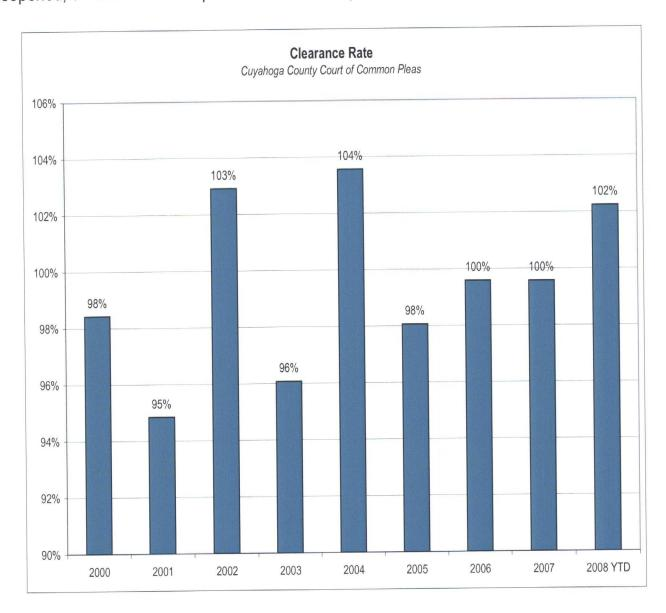


Pending Criminal Cases End of Period

The following chart represents the total number of cases pending at the end of the reporting period from 2000 – November 2008. Taking the total number of cases pending at the beginning of the period, adding all newly filed, re-activated and transferred in cases arrives at the total pending value. The total number of cases that have been terminated in the period are then subtracted from the total pending to give the value pending at the end of the period.



Clearance Rate



Arrest to Disposition Timeline

Arrest to disposition timeline is a method to measure how felony cases flow through the Cuyahoga County Criminal Justice System. By capturing how long a case takes to move from stage to stage, we can examine where problems may exist and where potential improvements in case processing can be made.

The source data was extracted from the Cuyahoga County Court of Common Pleas Case Management System. The overall population of sample data was based on cases terminated in a given month excluding cases that have gone through diversion programs. A case is defined as a defendant and all charges involved in a single incident. The time period for the extracted data is January thru November 2008.

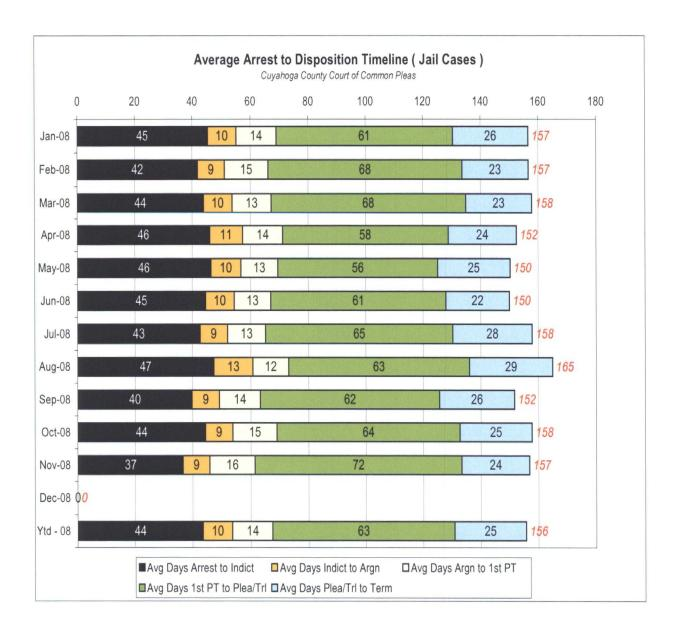
The stages examined were:

Arrest to Indictment
Indictment to Arraignment
Arraignment to 1st Pre-Trial
1st Pre-Trial to Plea/Trial
Plea/Trial to Termination

Due to the fact that each case may or may not have all of the stage date elements, a method to arrive at stage averages was applied. For a case to be included in the average for a stage there would need to be both dates for the given stage. A case would be included in the Arrest to Indictment stage if both arrest date and indictment date were available. This method was applied to each of the five stages. Next we calculated the total number of cases that met the date criteria for each of the ranges and also the total number of days between each date. To arrive at an average, the total number of days for each case in each range was calculated and divided by the total number of cases that met the date criteria. If a case had a time period or periods where the defendant was capiased or referred to the Psych Clinic, that amount of time was subtracted from the appropriate range.

The following three charts are for Jail, Non-Jail and combined Jail and Non-Jail cases. Jail and Non-Jail cases are defined by the status of the defendant at arraignment.

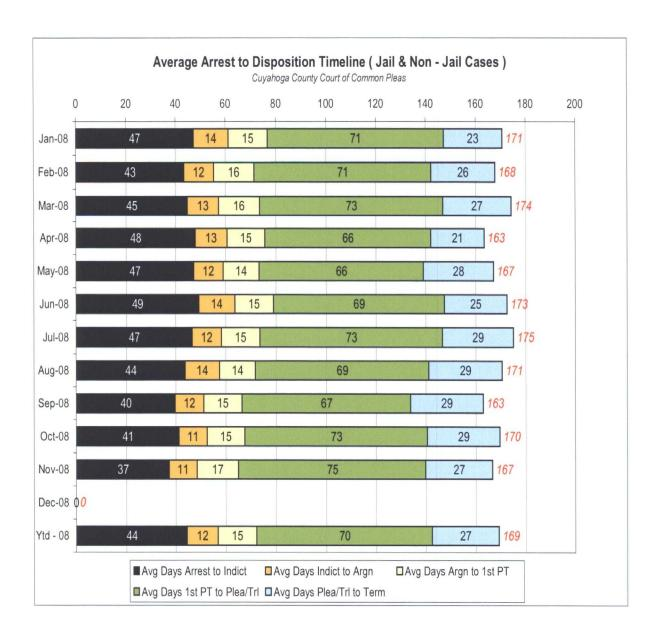
Average Arrest to Disposition Timeline (Jail Cases)



Average Arrest to Disposition timeline (Non-Jail Cases)

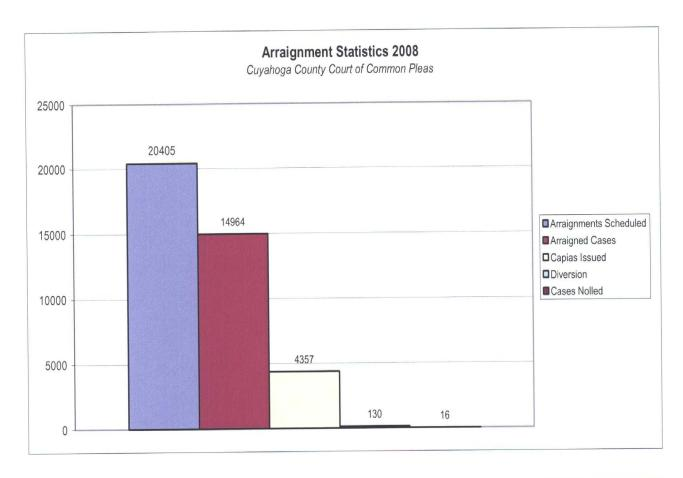


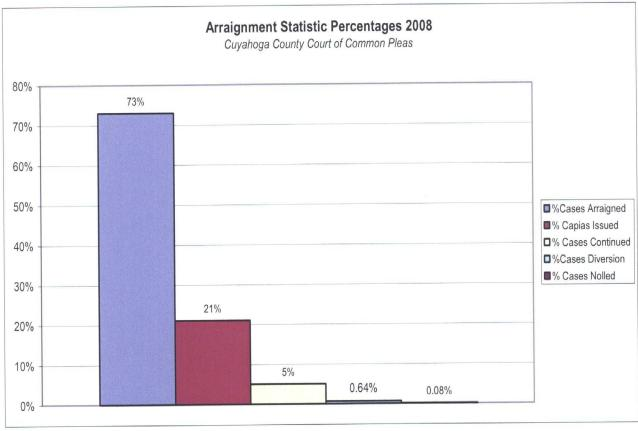
Average Arrest to disposition Timeline (Jail and Non-Jail Cases)



Arraignment Statistics

The arraignment statistics were provided by the Criminal Records Department. They are provided to give a representation of arraignment activity in the Court in 2008. These statistics include jail and non – jail arraignments.



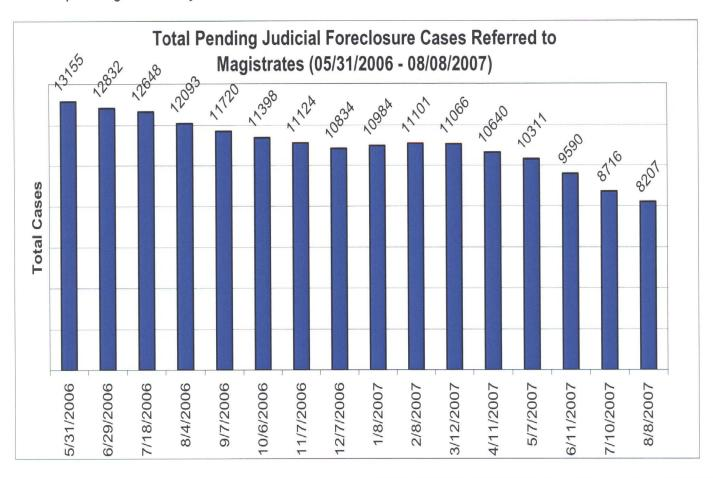


Judicial Foreclosure Statistics 1

¹ For clarification purposes, Foreclosure cases in this report are identified as Judicial Foreclosure filings (filing codes 1460 (Foreclosure Marsh. Of Lien), 1465(Tax Lien), 1466 (Tax Certificate), 1470 (Quiet Title), and 1480 (Partition)). These cases are different from Board of Revision Foreclosures, which are not reported here.

Total Pending Judicial Foreclosure Cases Referred to Magistrates (A)

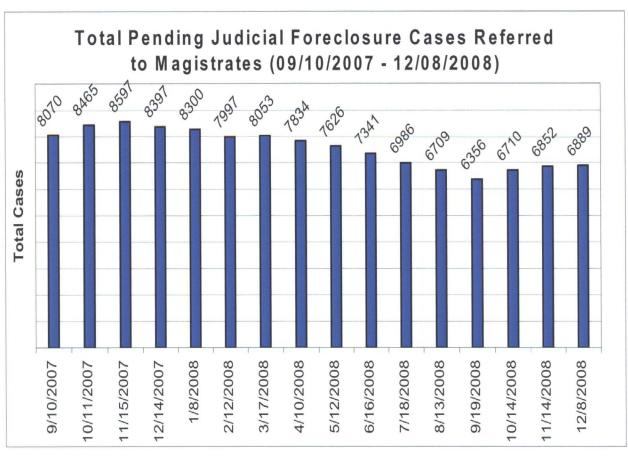
The following chart is a display of the total number of pending Judicial Foreclosure cases referred to the Magistrates on specific dates. The table below shows the number of these cases pending for each year since 1990.



	As of:	5/31/2006	6/29/2006	7/18/2006	8/4/2006	9/7/2006	10/6/2006	11/7/2006	12/7/2006	1/8/2007	2/8/2007	3/12/2007	4/11/2007	5/7/2007	6/11/2007	7/10/2007	8/8/2007
Year																	
1990		0	0	0	0	0	0	0	0	0	0	0	0	0	0	0	0
1991		0	0	0	0	0	1	1	1	1	1	1	0	0	0	0	0
1992		0	0	0	0	0	0	0	0	0	0	0	0	0	0	0	0
1993		0	0	0	0	0	0	0	0	0	0	0	0	0	0	1	1
1994		0	0	0	0	0	0	0	0	0	0	0	0	0	0	1	1
1995		0	0	1	1	1	1	1	0	0	0	0	0	0	0	0	0
1996		2	1	1	2	2	1	1	1	1	1	1	1	1	1	1	0
1997		1	1	1	0	0	0	0	0	0	0	0	0	0	0	0	0
1998		3	2	2	1	1	1	1	1	1	1	1	1	1	1	1	1
1999		13	12	12	9	9	9	6	5	4	3	1	2	1	0	0	0
2000		43	39	34	29	23	20	18	15	8	9	4	6	5	4	3	1
2001		122	107	99	87	76	70	54	49	43	37	31	28	23	15	11	9
2002		405	351	325	278	248	210	172	157	144	122	112	95	81	75	64	55
2003		702	602	549	482	414	361	304	262	238	212	197	182	159	130	105	94
2004		1788	1549	1380	1224	1047	922	802	663	552	482	435	380	331	283	224	196
2005		5653	5004	4603	4057	3529	2884	2428	1897	1611	1329	1169	945	855	712	508	418
2006		4423	5164	5641	5923	6370	6918	7336	7783	8360	7478	6591	5336	4568	3538	2588	1972
2007		0	0	0	0	0	0	0	0	21	1426	2523	3664	4286	4831	5209	5459
2008																	
Total		13155	12832	12648	12093	11720	11398	11124	10834	10984	11101	11066	10640	10311	9590	8716	8207

Total Pending Judicial Foreclosure Cases Referred to Magistrates (B)

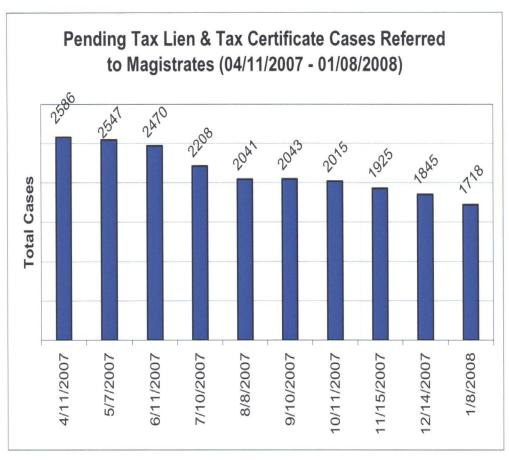
The following chart is a display of the total number of pending Judicial Foreclosure cases referred to the Magistrates on specific dates. The table below shows the number of these cases pending from each year since 1990.



	As of:	9/10/2007	10/11/2007	11/15/2007	12/14/2007	1/8/2008	2/12/2008	3/17/2008	4/10/2008	5/12/2008	6/16/2008	7/18/2008	8/13/2008	9/19/2008	10/14/2008	11/14/2008	12/8/2008
Year	к										9						
1990		0	0	0	0	0	0	0	0	0	0	0	0	0	0	0	0
1991		0	0	0	0	0	0	0	0	0	0	0	0	0	0	0	0
1992		0	0	0	0	0	0	0	0	0	0	0	0	0	0	0	0
1993		1	1	1	1	0	0	0	0	0	0	0	0	0	0	0	0
1994		1	1	1	1	0	0	0	0	0	0	0	0	0	0	0	0
1995		0	0	0	0	0	0	0	0	0	0	0	0	0	0	0	0
1996		0	0	0	0	0	0	0	0	0	0	0	0	0	0	0	0
1997		0	0	0	0	0	0	0	0	0	0	0	0	0	0	0	0
1998		1	1	1	1	0	0	0	0	0	0	0	0	0	0	0	0
1999		0	0	0	0	0	0	0	0	0	0	0	0	0	0	0	0
2000		1	1	1	2	2	2	2	2	0	0	0	0	0	0	2	3
2001		11	12	12	12	10	8	7	6	4	4	4	5	4	5	3	
2002		48	51	47	45	37	34	22	21	20	18	15	14	9	9	8	6
2003		87	82	84	70	65	56	48	40	35	22	19	16	15	12	8	9
2004		174	160	163	144	134	111	90	80	74	58	53	47	35	29	24	20
2005		359	338	311	282	252	225	160	136	116	89	76	72	52	49	39	36
2006		1534	1341	1120	907	786	607	513	431	363	299	254	224	192	180	158	136
2007		5853	6477	6856	6932	6899	5504	4468	3533	2685	1975	1479	1183	903	830	667	565
2008						115	1450	2743	3585	4329	4876	5086	5148	5146	5596	5943	6112
Total		8070	8465	8597	8397	8300	7997	8053	7834	7626	7341	6986	6709	6356	6710	6852	6889

Pending Tax Lien & Certificate Cases Referred to Magistrates (A)

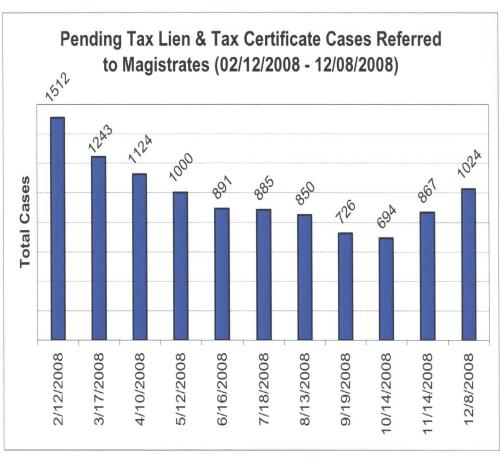
The following chart is a display of the number of pending tax Judicial Foreclosure cases referred to the Magistrates on specific dates. The table below shows the number of pending tax Judicial Foreclosure cases in each year since 1990.



	As of:	4/11/2007	5/7/2007	6/11/2007	7/10/2007	8/8/2007	9/10/2007	10/11/2007	11/15/2007	12/14/2007	1/8/2008
Year		7	47	9	17		0,	,			
1990		0	0	0	0	0	0	0	0	0	0
1991		0	0	0	0	0	0	0	0	0	0
1992		0	0	0	0	0	0	0	0	0	0
1993		0	0	0	0	0	0	0	0	0	0
1994		0	0	0	0	0	0	0	0	0	0
1995		0	0	0	0	0	0	0	0	0	0
1996		1	1	1	1	0	0	0	0	0	0
1997		0	0	0	0	0	0	0	0	0	0
1998		1	1	1	1	1	1	1	1	1	0
1999		0	0	0	0	0	0	0	0	0	0
2000		1	1	1	1	0	0	0	0	0	0
2001		10	7	7	7	6	6	6	6	6	6
2002		45	41	37	35	33	32	31	29	28	24
2003		78	70	65	51	46	42	38	36	32	29
2004		231	203	189	148	135	122	108	104	94	83
2005		520	491	453	325	272	244	224	209	193	176
2006		1202	1150	1056	892	770	673	604	533	484	424
2007		497	582	660	747	778	923	1003	1007	1007	962
2008											14
Total		2586	2547	2470	2208	2041	2043	2015	1925	1845	1718

Pending Tax Lien & Certificate Cases Referred to Magistrates (B)

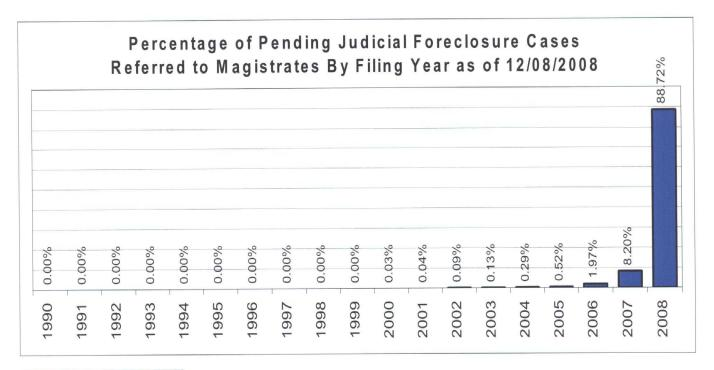
The following chart is a display of the number of pending tax Judicial Foreclosure cases referred to the Magistrates on specific dates. The table below shows the number of pending tax Judicial Foreclosure cases in each year since 1990.



	As of:	2/12/2008	3/17/2008	4/10/2008	5/12/2008	6/16/2008	7/18/2008	8/13/2008	9/19/2008	10/14/2008	11/14/2008	12/8/2008
Year												
1990		0	0	0	0	0	0	0	0	0	0	0
1991		0	0	0	0	0	0	0	0	0	0	0
1992		0	0	0	0	0	0	0	0	0	0	0
1993		0	0	0	0	0	0	0	0	0	0	0
1994		0	0	0	0	0	0	0	0	0	0	0
1995		0	0	0	0	0	0	0	0	0	0	0
1996		0	0	0	0	0	0	0	0	0	0	0
1997		0	0	0	0	0	0	0	0	0	0	0
1998		0	0	0	0	0	0	0	0	0	0	0
1999		0	0	0	0	0	0	0	0	0	0	0
2000		0	0	0	0	0	0	0	0	0	1	1
2001		5	4	4	4	4	4	4	3	4	3	3
2002		23	12	11	10	9	7	6	4	3	2	5
2003		26	17	14	13	8	5	3	1	0	0	0
2004		69	51	44	39	26	24	21	14	9	8	5
2005		159	104	87	73	52	42	35	22	17	10	10
2006		344	274	219	175	136	118	95	70	60	52	50
2007		791	654	532	424	350	304	262	211	193	150	131
2008		95	127	213	262	306	381	424	401	408	641	819
Total		1512	1243	1124	1000	891	885	850	726	694	867	1024

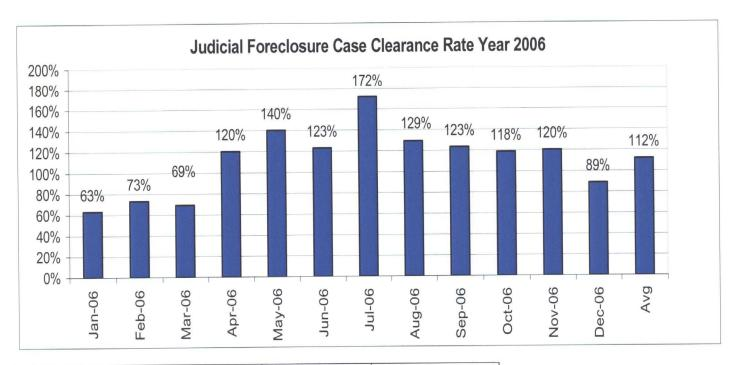
Percentage of Pending Judicial Foreclosure Cases By Filing Year

The following chart is a representation of the total number of pending Judicial Foreclosure cases by filing year expressed as a percentage on a specific date. The table below is the supporting data for this chart.



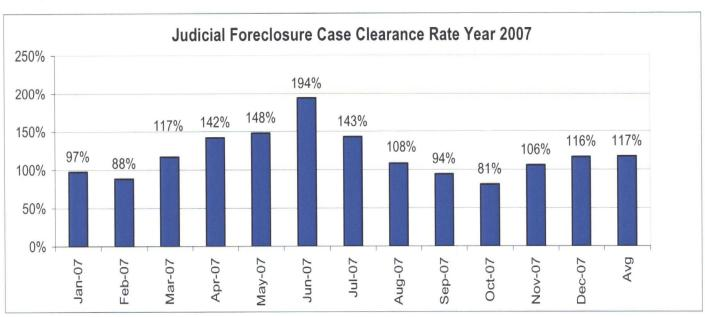
	As of:	11/14/2008 **	% of Total
Year			
1990		0	0.00%
1991		0	0.00%
1992		0	0.00%
1993		0	0.00%
1994		0 0	0.00%
1995		0	0.00%
1996			0.00%
1997		0	0.00%
1998		0	0.00%
1999		0	0.00%
2000		2	0.03%
2001		3	0.04%
2002		6	0.09%
2003		9	0.13%
2004		20	0.29%
2005		36	0.52%
2006		136	1.97%
2007		565	8.20%
2008		6112	88.72%
Total		6889	100.00%

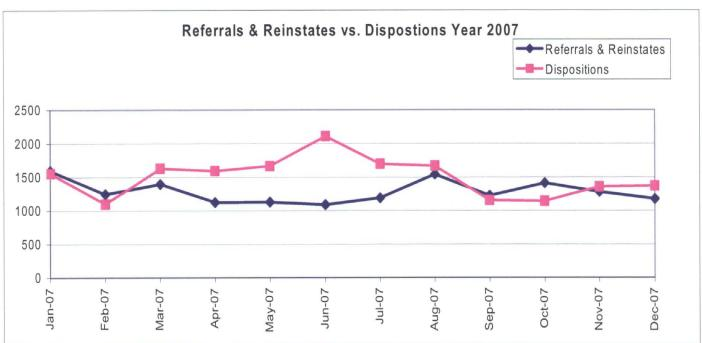
Judicial Foreclosure Clearance Rate Year 2006



	Referrals & Reinstates	Dispositions	Clearance Rate
Jan-06	1173	743	63%
Feb-06	1275	933	73%
Mar-06	1439	996	69%
Apr-06	997	1198	120%
May-06	1173	1643	140%
Jun-06	1205	1482	123%
Jul-06	970	1669	172%
Aug-06	1252	1616	129%
Sep-06	1246	1537	123%
Oct-06	1367	1619	118%
Nov-06	1352	1624	120%
Dec-06	1343	1193	89%
Avg	1233	1354	112%
Total	14792	16253	

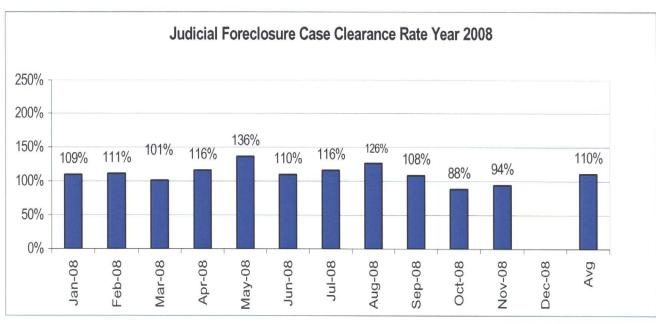
Judicial Foreclosure Clearance Rate Year 2007

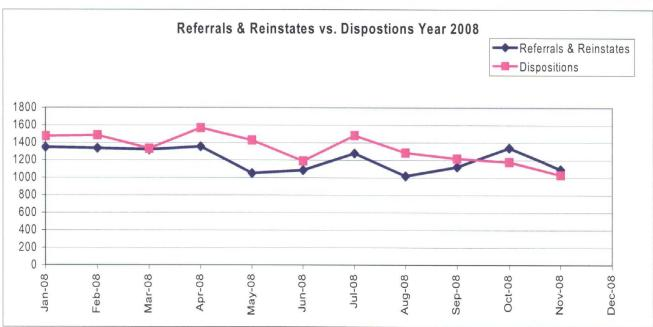




	Referrals & Reinstates	Dispositions	Clearance Rate
Jan-07	1591	1550	97%
Feb-07	1242	1095	88%
Mar-07	1393	1628	117%
Apr-07	1123	1592	142%
May-07	1126	1663	148%
Jun-07	1088	2109	194%
Jul-07	1187	1695	143%
Aug-07	1541	1666	108%
Sep-07	1222	1150	94%
Oct-07	1410	1138	81%
Nov-07	1280	1354	106%
Dec-07	1173	1365	116%
Avg	1281	1500	117%
Total	15376	18005	

Judicial Foreclosure Clearance Rate Year 2008

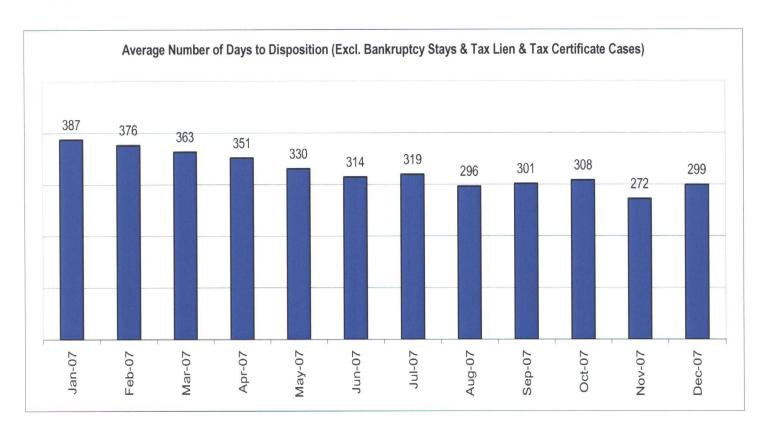


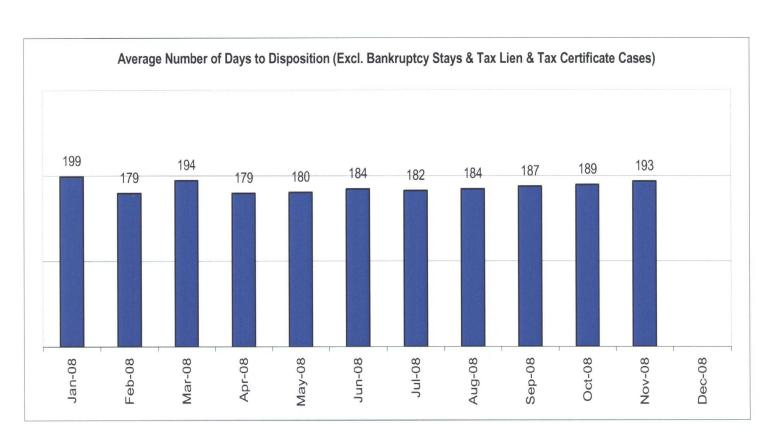


	Referrals & Reinstates	Dispositions	Clearance Rate
Jan-08	1346	1473	109%
Feb-08	1335	1483	111%
Mar-08	1317	1330	101%
Apr-08	1353	1567	116%
May-08	1048	1425	136%
Jun-08	1084	1188	110%
Jul-08	1276	1479	116%
Aug-08	1017	1283	126%
Sep-08	1121	1215	108%
Oct-08	1337	1177	88%
Nov-08	1093	1028	94%
Dec-08	1		
Avg	1212	1332	110%
Total	13327	14648	

Avg. Number of Days to Disp. (Excl. Bank. Stays & Tax Lien & Tax Cert.)

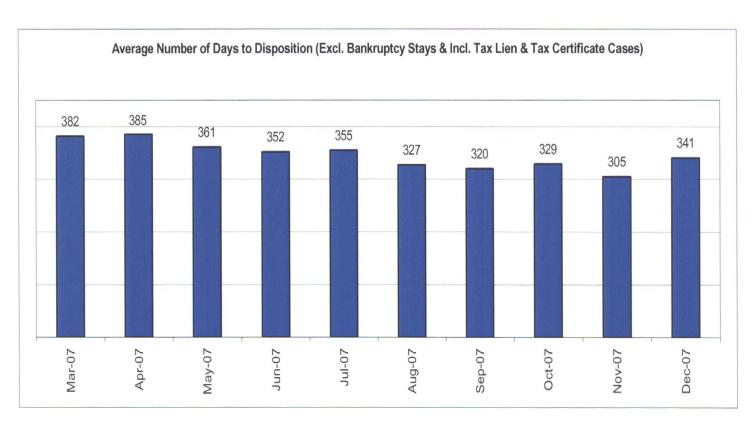
The average number of days to disposition is the number of days from filing to a final disposition entry being filed with the Clerk of Court. The data sample is based on all judicial foreclosure cases terminated by decree or dismissal (cases terminated by bankruptcy are not included) in a month. Each case is examined to determine the number of days between filing and termination with the periods that a case may have been in bankruptcy subtracted. Adding the total days of all of the cases minus bankruptcy periods and dividing by the total number of cases calculates the average. In the following chart, tax judicial foreclosure cases are excluded.

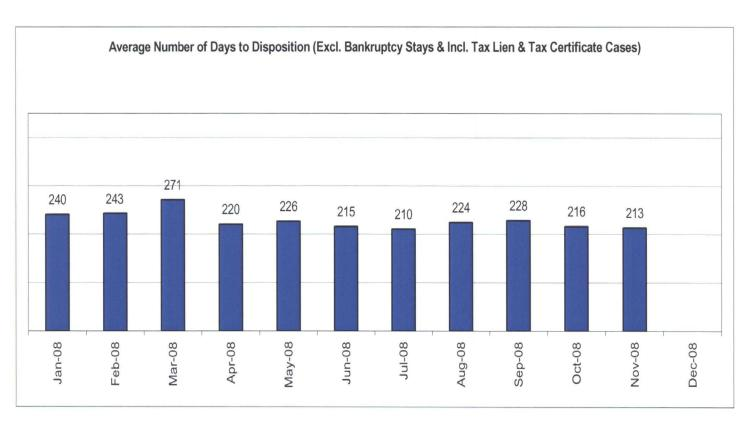




Avg. Number of Days to Disp. (Excl. Bank. Stays & Incl. Tax Lien & Tax Cert.)

The average number of days to disposition is the number of days from filing to a final disposition entry being filed with the Clerk of Court. The data sample is based on all Judicial Foreclosure cases terminated by decree or dismissal (cases terminated by bankruptcy are not included) in a month. Each case is examined to determine the number of days between filing and termination with the periods that a case may have been in bankruptcy subtracted. Adding the total days of all of the cases minus bankruptcy periods and dividing by the total number of cases calculates the average. In the following chart, all types of Judicial Foreclosure cases are included.

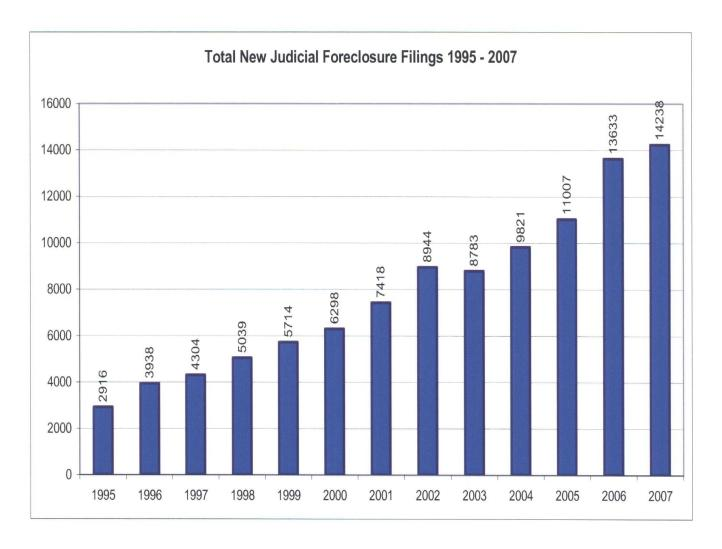




Total New Judicial Foreclosure Filings

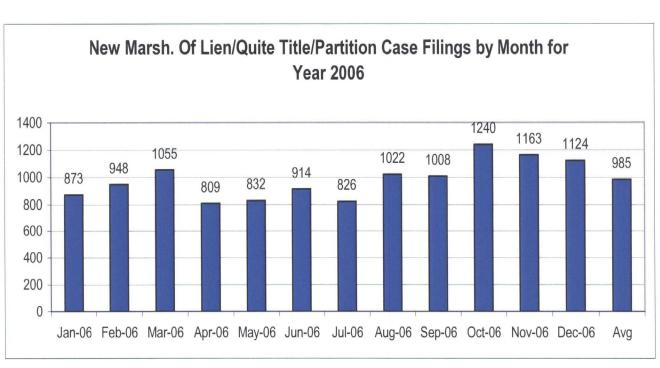
The following charts are provided as a historical view of new judicial foreclosure filings.

- 1. Total New Judicial Foreclosure Filings from 1995 2007
- 2. Total New Marsh of Lien/Quite Title/Partition Filings from 2006 2008 by Month
- 3. Total New Tax Lien & Tax Certificate Filings by Month for 2006 2008 by Month
- 4. Total New Judicial Foreclosure Filings from 2006 2008 by Month

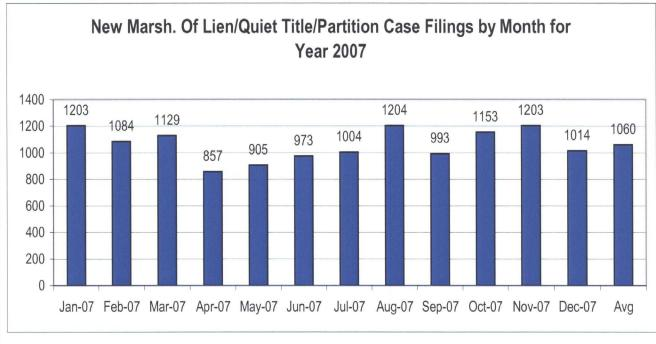


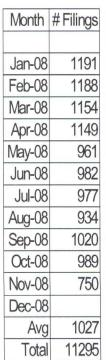
New Marsh of Lien./Quiet Title/Partition Filings by Month for 2006 - 2008 YTD

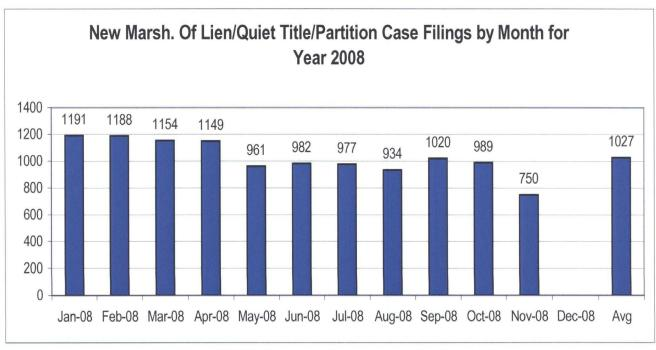






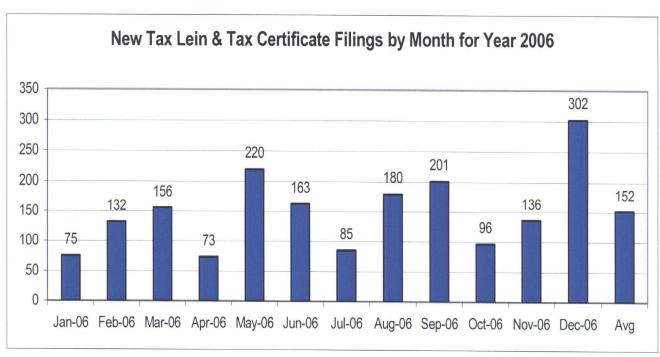






New Tax Lien & Certificate Filings by Month for Year 2006 - 2008 YTD











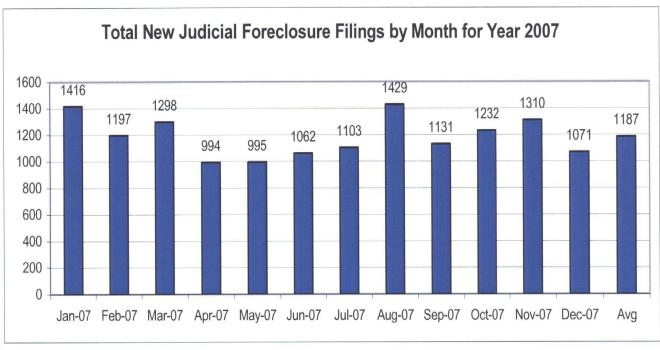


Total New Judicial Foreclosure Filings by Month for Year 2006 – 2008

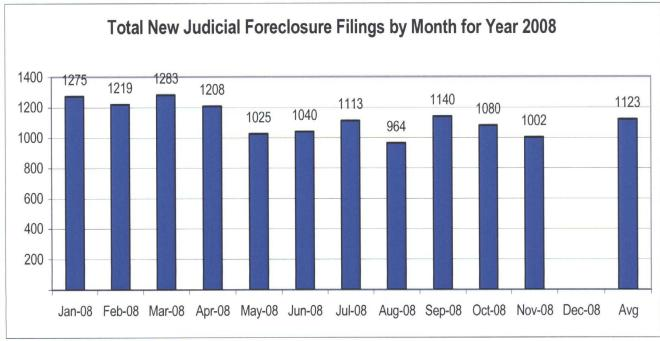








Total	14230
Month	#Filings
	10==
Jan-08	1275
Feb-08	1219
Mar-08	1283
Apr-08	1208
May-08	1025
Jun-08	1040
Jul-08	1113
Aug-08	964
Sep-08	1140
Oct-08	1080
Nov-08	1002
Dec-08	
Avg	1123
Total	12349



Magistrate's Monthly Report

The Magistrates' Monthly Report consists of 5 reports. Below is a description of each.

Magistrate's Monthly Supplemental Journal Entry Report (R415)

Retrieves total number of supplemental entries and Decrees of Confirmation of Sheriff's sale created during a specific period. A supplemental entry is any journal created by a magistrate, which does not close out a case. For example, any magistrate's order (MG) setting a hearing, any journal entry (JE) ruling on a motion, journals confirming Sheriff's sales, etc.).

Magistrate's Full Disposition Count by Magistrate Report (R413)

Retrieves total number of cases disposed of during a specific period. The dispositions are grouped by Magistrate and then broken down by the type of disposition (i. e. Default, Dismissed with Prejudice, Dismissed without Prejudice, etc.) This report can be printed three different ways. Including tax cases (Full Dispositions), excluding tax cases (Non-Tax Dispositions), and Tax cases only (Tax Dispositions).

Magistrate's Monthly Cases Referred/Reinstated Report (R418)

Retrieves newly field cases referred to the Magistrates Dept. and cases previously disposed by the Magistrates Dept. that are reinstated and re-referred to the magistrates. The cases are separated by Tax (filing code 1465; Tax Judicial Foreclosure & 1466; Tax Certificate Judicial Foreclosure) and Non-Tax (1460; Judicial Foreclosure Marsh. Of Lien, 1480; Partition, 1470; Quiet Title, misc. (i. e. 1391; Contract Other, etc.).

Magistrate's Monthly Hearing Totals Report (R3146)

Retrieves total number of hearings held during one month. The hearings are grouped by Magistrate and then broken down by what type hearing was held (i. e. Default, Pretrial, etc.).

Magistrate's Monthly Case Load Report (R3147)

Retrieves individual caseload totals for individual magistrates during a specific period. The cases are grouped by magistrate and then broken down by case type (i. e. tax judicial foreclosure, tax certificate judicial foreclosure and non-tax judicial foreclosure).

DATE: 02/11/2009 TIME: 9:19 AM OFFICE OF THE MAGISTRATES
MAGISTRATE'S MONTHLY SUPPLEMENTALS BY CASE
REPORTING PERIOD: NOVEMBER 2008

PAGE: 1 CMSR415D

BUCHA AUGUSTYN		335 258		
LUCAS		134		
KLEIN		249		
GAUNTNER		374		
CUTHBERT		465		
JACKSON		308		
GONZALEZ		83		
DYKE		249		
BAKER		495		
HALL		35		
OLSZTYN		435		
WEISS		184		
HIPPLEY		379		
VOZAR		152		
UNACCOUNTED	FOR	0		
	TOTAL	4135		
CONFIRMATIONS				
	TOTAL	442		
			TOTAL SUPPLEMENTALS	4135

OFFICE OF THE MAGISTRATES Full Disposition Count by Magistrate

REPORTING PERIOD: FROM 11/01/2008 TO 11/30/2008

Decrees Defaults

Dismissals

Bankruptcy

Ref. Vacated

Grand Total

Other Court Trial

637

521

116

312

78

1

1028

PAGE: 1 CMSR413

	Dispose Type	Tax Cert.	Tax Treas.	Tot
KCA	n . 1	0	0	
	Bank Def	0	0	
	Dism	0	0	
	Ref. Vacate	0	0	
	Court Trial	0	0	
	Other	0	0	
MAG'S T	<u>rotal</u>	0	0	
GDB	Bank	0	0	
	Def	0	0	
	Dism	0	0	
	Ref. Vacate Court Trial	0	0	
	Other	0	0	
MAG'S		0	0	
O. F.				
SMB	Bank	0	0	
	Def	0	0	
	Dism Ref. Vacate	0	0	
	Court Trial	0	0	
	Other	0	0	
MAG'S	<u>rotal</u>	0	0	
ARC				
· · ·	Bank	0	0	
	Def	0	0	
	Dism	0	0	
	Ref. Vacate	0	0	
	Court Trial Other	0	0	
MAG'S		0	0	
TED.				
JTD	Bank	0	0	
	Def	0	0	
	Dism	0	0	
	Ref. Vacate	0	0	
	Court Trial	0	0	
	Other	0	0	
MAG'S	<u>FOTAL</u>	0	0	
TMG				
	Bank	0	0	
	Def	0	0	
	Dism Ref. Vacate	0	0	
	Court Trial	0	0	
	Other	0	0	
MAG'S		0	0	
TG				
1.0	Bank	0	0	
	Def	0	0	
	Dism	0	0	
	Ref. Vacate	0	0	
	Court Trial	0	0	
MAG'S	Other <u>FOTAL</u>	0	0	
SNH	Bank	0	0	
SNH	Bank Def Dism	0 0 0	0 0 0	

DATE: 01/13/2009 TIME: 4:09 PM

OFFICE OF THE MAGISTRATES Full Disposition Count by Magistrate REPORTING PERIOD: FROM 11/01/2008 TO 11/30/2008

PAGE: 2 CMSR413

	Dispose Type	Tax Cert.	Tax Treas.	Total
	Court Trial	0	0	0
MACIO	Other	0	0	3
MAG'S	IUIAL	0	0	<u>14</u>
KH				
	Bank	0	0	11
	Def	0	0	97
	Dism	0	0	41
	Ref. Vacate Court Trial	0	0	0
	Other	0	0	15
MAG'S		0	0	<u>164</u>
** *				
JLJ	Bank	0	0	10
	Def	0	0	49
	Dism	0	0	22
	Ref. Vacate	0	0	0
	Court Trial	0	0	0
MACIO	Other	0	0	6
MAG'S	IUIAL	0	0	<u>87</u>
MK				
	Bank	0	0	2
	Def	0	0	70
	Dism	0	0	31
	Ref. Vacate Court Trial	0	0	1 0
	Other	0	0	17
MAG'S		0	0	121
DI				
PL	Daule	2	0	2
	Bank Def	5	0	2 5
	Dism	2 5 4	7	11
	Ref. Vacate	0	0	0
	Court Trial	0	0	0
	Other	0	22	22
MAG'S		11	29	40
CFO				
CEO	Bank	0	0	6
CEO	Bank Def	0	0	
CEO	Def Dism	0	0	34 12
CEO	Def Dism Ref. Vacate	0 0 0	0 0 0	34 12 0
CEO	Def Dism Ref. Vacate Court Trial	0 0 0	0 0 0	34 12 0 0
	Def Dism Ref. Vacate Court Trial Other	0 0 0 0	0 0 0 0	34 12 0 0 7
CEO	Def Dism Ref. Vacate Court Trial Other	0 0 0	0 0 0	34 12 0 0 7
	Def Dism Ref. Vacate Court Trial Other ΓΟΤΑL	0 0 0 0 0	0 0 0 0 0	34 12 0 0 7 59
MAG'S '	Def Dism Ref. Vacate Court Trial Other ΓΟΤΑL	0 0 0 0 0 0	0 0 0 0 0 0	34 12 0 0 7 59
MAG'S '	Def Dism Ref. Vacate Court Trial Other FOTAL Bank Def	0 0 0 0 0 0	0 0 0 0 0 0	344 122 0 0 7 59
MAG'S '	Def Dism Ref. Vacate Court Trial Other FOTAL Bank Def Dism	0 0 0 0 0 0	0 0 0 0 0 0	344 122 0 0 7 59 5 6 15
MAG'S '	Def Dism Ref. Vacate Court Trial Other FOTAL Bank Def Dism Ref. Vacate	0 0 0 0 0 0	0 0 0 0 0 0	344 122 0 0 77 599
MAG'S '	Def Dism Ref. Vacate Court Trial Other FOTAL Bank Def Dism Ref. Vacate Court Trial	0 0 0 0 0 0	0 0 0 0 0 0	344 122 0 0 7 59 5 6 15 0 0
MAG'S '	Def Dism Ref. Vacate Court Trial Other FOTAL Bank Def Dism Ref. Vacate Court Trial Other	0 0 0 0 0 0	0 0 0 0 0 0	344 122 0 0 0 77 59 55 66 15 0 0
MAG'S '	Def Dism Ref. Vacate Court Trial Other FOTAL Bank Def Dism Ref. Vacate Court Trial Other	0 0 0 0 0 0	0 0 0 0 0 0	344 122 0 0 7 59 5 6 15 0 0 0
MAG'S '	Def Dism Ref. Vacate Court Trial Other FOTAL Bank Def Dism Ref. Vacate Court Trial Other FOTAL	0 0 0 0 0 0	0 0 0 0 0 0 0 3 0 0 0 0 0 3 3	344 122 0 0 7 599 5 6 15 0 0 0 1 27
MAG'S '	Def Dism Ref. Vacate Court Trial Other FOTAL Bank Def Dism Ref. Vacate Court Trial Other FOTAL Bank	0 0 0 0 0 0 0 0 0	0 0 0 0 0 0 0 3 0 0 0 0 3 3	344 122 0 0 7 59 59 6 15 0 0 0 1 27
MAG'S '	Def Dism Ref. Vacate Court Trial Other FOTAL Bank Def Dism Ref. Vacate Court Trial Other FOTAL Bank Def	0 0 0 0 0 0 0 0 0 0	0 0 0 0 0 0 0 3 0 0 0 0 0 3 3	344 122 0 0 7 59 5 6 15 0 0 1 27
MAG'S '	Def Dism Ref. Vacate Court Trial Other FOTAL Bank Def Dism Ref. Vacate Court Trial Other FOTAL Bank Def Dism Ref. Vacate Court Trial Other FOTAL	0 0 0 0 0 0 0 0 0	0 0 0 0 0 0 0 3 0 0 0 0 3 3	344 122 0 0 7 59 59 27 27
MAG'S '	Def Dism Ref. Vacate Court Trial Other FOTAL Bank Def Dism Ref. Vacate Court Trial Other FOTAL Bank Def	0 0 0 0 0 0 0 0 0 0 0 0	0 0 0 0 0 0 0 0 0 0 0 0 3 3 0 0 0 0 0 0	344 122 0 0 7 59 5 6 15 0 0 0 1 27 24 13 0 0
MAG'S '	Def Dism Ref. Vacate Court Trial Other FOTAL Bank Def Dism Ref. Vacate Court Trial Other FOTAL Bank Def Dism Ref. Vacate Court Trial Other FOTAL Bank Def Dism Ref. Vacate	0 0 0 0 0 0 0 0 0 0 0	0 0 0 0 0 0 0 3 0 0 0 0 0 3 3	66 344 122 00 07 59 56 61 15 00 01 12 27

DATE: 01/13/2009

TIME: 4:09 PM

DATE: 01/13/2009 **TIME:** 04:09 PM

OFFICE OF THE MAGISTRATES
MAGISTRATE'S MONTHLY REF/REIN CASES
FROM 11/01/2008 TO 11/30/2008

CMSR418

MAGISTRATE	То	x Treas.	NEW REFE Tax Cert.	RRALS Non-Tax	Total	Tax Treas.	REINSTA Tax Cert.	ATED Non-Tax	Total
						100 J			
AUGUSTYN/KEVIN/C		0	0	41	41	0	0	5	5
BAKER/GAIL/D		0	0	71	71	0	0	10	10
BUCHA/STEPHEN/M		0	0	49	49	0	0	4	4
CUTHBERT/AMY/R		0	0	80	80	0	0	8	8
DYKE/JOHN/T		3	2	49	54	0	0	2	2
GAUNTNER/TIMOTHY/M		0	0	42	42	0	0	5	5
GONZALEZ/TRACEY/		0	0	73	73	0	0	7	7
HALL/STEPHANIE/N		1	0	19	20	0	0	3	3
HIPPLEY/KEVIN/		0	0	92	92	0	0	10	10
JACKSON/JIM/L		0	0	57	57	0	0	6	6
KLEIN/MONICA/		0	0	62	62	0	0	2	2
LUCAS/PAUL/		42	58	0	100	0	0	0	0
OLSZTYN/CHRISTOPHER/E		0	0	72	72	0	0	9	9
VOZAR/THOMAS/J		2	2	104	108	0	0	0	0
WEISS/CAROL/		43	56	0	99	1	1	0	2
TOTAL		91	118	811	1020	1	1	71	73
COMBINED TOTAL	1093								

OFFICE OF THE MAGISTRATES MAG MONTHLY HEARING TOTALS

DATE: 01/13/2009 TIME: 04:09 PM

Reporting Period: November 2008

PAGE: 1 CMSR3146

		Monthly Hearing Total	768
		Monthly Hearing Total	, 50
AUGUSTYN			
Default Hearings	32		
Tax Hearings	0		
Pretrials	11		
TOTAL:	43		
BAKER			
Default Hearings	42		
Tax Hearings	0		
Pretrials	3		
TOTAL:	45		
BUCHA			
Default Hearings	54		
Tax Hearings	0		
Pretrials	10		
TOTAL			
TOTAL:	64		
CUTHBERT			
Default Hearings	59		
Tax Hearings	0		
Pretrials	9		
TOTAL:	68		
DYKE			
Default Hearings	51		
Tax Hearings	0 7		
Pretrials			
TOTAL:	58		
GAUNTNER			
Default Hearings	57		
Tax Hearings	0		
Pretrials	10		
TOTAL:	67		
HIPPLEY			
Default Hearings	92		
Tax Hearings	0		
Pretrials	4		
TOTAL:	96		
	, 0		
JACKSON			
Default Hearings	51		
Tax Hearings Pretrials	0		
Premais	9		
TOTAL:	60		
KLEIN			
Default Hearings	43		
Tax Hearings	0		
Pretrials	7		
TOTAL:	50		
LUCAS			
Default Hearings	1		
Tax Hearings	39		
Pretrials	8		

OFFICE OF THE MAGISTRATES MAG MONTHLY HEARING TOTALS Reporting Period: November 2008

DATE: 01/13/2009

PAGE: 2 CMSR3146

TIME: 04:09 PM	Reporting Period: November 2008	CMSR3146
TOTAL:	48	
OLSZTYN		
Default Hearings	78	
Tax Hearings	0	
Pretrials	18	
TOTAL:	96	
VOZAR		
Default Hearings	13	
Tax Hearings	0	
Pretrials	0	
TOTAL:	13	
WEISS		
Default Hearings	15	
Tax Hearings	45	
Pretrials	0	
TOTAL:	60	

DATE: 01/13/2009 TIME: 4:10 PM Office of the Magistrates Magistrate's Monthly Case Load MONTH: NOVEMBER 2008

PAGE: 1 CMSR3147

Magistrate Name	e Non Tax Total	Tax Cert.	Tax Treas.	Total Tax	Total Cases
AUGUSTYN	274	1	0	1	275
BAKER	487	0	0	0	487
BUCHA	345	0	0	0	345
CUTHBERT	461	0	0	0	461
DYKE	371	8	9	17	388
GAUNTNER	357	0	0	0	357
GONZALEZ	658	0	0	0	658
HALL	2	0	0	0	2
HIPPLEY	654	0	0	0	654
JACKSON	589	0	0	0	589
KLEIN	548	0	0	0	548
LUCAS	5	202	284	486	491
OLSZTYN	471	0	1	1	472
VOZAR	623	4	11	15	638
WEISS	4	160	263	423	427
	Non Tax Total: 5849	Cert.Tax Total: 375	Tax Treas. Total: 568	Total Tax: 943	Total Cases: 6792

Report CMSR1062 - Judicial Foreclosure Statistics by Judge

Report CMSR1062 provides a list of judicial foreclosure case activity for each Judge. The report identifies how many cases were pending at the beginning of the period. The new cases filed and cases that were transferred in or reactivated are added to the number pending at the beginning of the period. It then shows the type and number of terminations for the period. The total terminations are subtracted from the total pending which provides the pending at the end of the period.

DATE: 01/13/2009 TIME: 10:06 AM Foreclosure Statistics by Judge Reporting Period: November 2008

PAGE: 1 CMSR1062

Judge								
AMBROSE, DICK Pending at Beg of Period 185		New Cases Filed 31	Cases Trai	Cases Transferred In / Reactivated 2				
Terminations Bankruptcy 1	Default 10	RefVacated 0	Court Trial 0	Dismiss 4	Other 3	Total 18		
				Total Pending at E	and of Period	200		
BURNSIDE, JANET R Pending at Beg of Period 220 Terminations		New Cases Filed 34	Cases Trai	nsferred In / Reactiv 7	vated	Total 261		
Bankruptcy 4	Default 22	RefVacated 0	Court Trial 0	Dismiss 10	Other 5	Total 41		
				Total Pending at E	and of Period	220		
CALLAHAN, KENNETH R Pending at Beg of Period 254 Terminations		New Cases Filed 25	Cases Trai	nsferred In / Reactiv 0	vated	Total 279		
Bankruptcy 0	Default 34	RefVacated 0	Court Trial 0	Dismiss 5	Other 9	Total 48		
				Total Pending at E	and of Period	231		
CORRIGAN, BRIAN J Pending at Beg of Period 240		New Cases Filed 31	Cases Tra	Cases Transferred In / Reactivated 1				
Terminations Bankruptcy 3	Default 0	RefVacated 0	Court Trial	Dismiss 12	Other 3	Total		
				Total Pending at E	and of Period	254		
CORRIGAN, PETER J Pending at Beg of Period 195		New Cases Filed 35	Cases Tra	Cases Transferred In / Reactivated 0				
Terminations Bankruptcy 5	Default 15	RefVacated 0	Court Trial 0	Dismiss 5	Other 7	Total		
				Total Pending at E	and of Period	198		
DONNELLY, MICHAEL P Pending at Beg of Period 258		New Cases Filed 31	Cases Trai	nsferred In / Reactiv 0	vated	Total 289		
Terminations Bankruptcy 3	Default 38	RefVacated 0	Court Trial 0	Dismiss 8	Other 5	Total 54		
				Total Pending at E	nd of Period	235		
RIEDLAND, CAROLYN B Pending at Beg of Period 188 Terminations		New Cases Filed 26	Cases Tran	nsferred In / Reactiv 0	rated	Total 214		
Bankruptcy 0	Default 18	RefVacated 0	Court Trial	Dismiss 8	Other 2	Total 28		
				Total Pending at E	nd of Period	186		

DATE: 01/13/2009 TIME: 10:06 AM Foreclosure Statistics by Judge Reporting Period: November 2008

PAGE: 2 CMSR1062

Judge							
	g at Beg of Period 286		New Cases Filed 30	Cases Tra	nsferred In / Reactiv	vated	Total
Terminations	Bankruptcy 3	Default 28	RefVacated 0	Court Trial 0	Dismiss 13	Other 3	Total
					Total Pending at E	End of Period	273
FUERST, NANCY A Pending Terminations	g at Beg of Period 245		New Cases Filed 40	Cases Tra	nsferred In / Reactiv 2	vated	Total 287
Terminations	Bankruptcy 4	Default 0	RefVacated 0	Court Trial 0	Dismiss 16	Other 6	Total 26
					Total Pending at E	End of Period	261
GALLAGHER, EILEEN A Pending at Beg of Period 153 Terminations			New Cases Filed 30	Cases Tra	nsferred In / Reactiv 2	vated	Total 185
	Bankruptcy 0	Default 5	RefVacated 0	Court Trial 0	Dismiss 7	Other 2	Total
					Total Pending at E	End of Period	171
GALLAGHER, EILEEN T Pending at Beg of Period 204			New Cases Filed Cases Transferred In 34			d In / Reactivated 18	
Terminations	Bankruptcy 2	Default 12	RefVacated 0	Court Trial	Dismiss 16	Other 6	Total
					Total Pending at E	End of Period	220
GALLAGHER, HOLLI Pending Terminations	IE L g at Beg of Period 177		New Cases Filed 34	Cases Tra	nsferred In / Reactiv 7	vated	Total 218
Terminations	Bankruptcy 1	Default 8	RefVacated 0	Court Trial 0	Dismiss 4	Other 7	Total
					Total Pending at E	and of Period	198
GAUL, DANIEL Pending Terminations	g at Beg of Period 280		New Cases Filed 35	Cases Trai	nsferred In / Reactiv 1	rated	Total 316
Terminations	Bankruptcy 2	Default 0	RefVacated 0	Court Trial 0	Dismiss 1	Other 4	Total 7
					Total Pending at E	nd of Period	309
KILBANE-KOCH, JUI Pending Terminations	OITH g at Beg of Period 228		New Cases Filed 32	Cases Trai	nsferred In / Reactiv 4	rated	Total 264
1 emmations	Bankruptcy 2	Default 20	RefVacated 0	Court Trial	Dismiss 21	Other 11	Total 54
					Total Pending at E	nd of Down d	210

DATE: 01/13/2009 TIME: 10:06 AM

MCMONAGLE, TIMOTHY E

Foreclosure Statistics by Judge Reporting Period: November 2008

PAGE: 3 CMSR1062

Judge							
	at Beg of Period 230		New Cases Filed 34	Cases Trai	nsferred In / Reactiv	rated	Total 267
Terminations	Bankruptcy 5	Default 19	RefVacated 0	Court Trial	Dismiss 10	Other 4	Total
					Total Pending at E	nd of Period	229
MATIA, DAVID T Pending Terminations	at Beg of Period 217		New Cases Filed 32	Cases Trai	nsferred In / Reactiv 4	rated	Total 253
Temmatons	Bankruptcy 2	Default 23	RefVacated 0	Court Trial 0	Dismiss 4	Other 2	Total
	***************************************				Total Pending at E	nd of Period	222
MCCAFFERTY, BRIDGET M Pending at Beg of Period 143 Terminations			New Cases Filed 33	Cases Transferred In / Reactivated 4			Total 180
Terminations	Bankruptcy 2	Default 13	RefVacated 0	Court Trial 0	Dismiss 10	Other 3	Total 28
					Total Pending at E	nd of Period	152
MCCORMICK, TIMOTHY Pending at Beg of Period 163			New Cases Filed Cases Transferred In / Reactivated 24 3				Total 190
Terminations	Bankruptcy 1	Default 11	RefVacated 0	Court Trial 0	Dismiss 13	Other 3	Total 28
					Total Pending at E	nd of Period	162
MCDONNELL, NANC Pending	Y R at Beg of Period 59		New Cases Filed 7	Cases Transferred In / Reactivated			Total 67
remmations	Bankruptcy 2	Default 2	RefVacated 0	Court Trial 0	Dismiss 2	Other 2	Total 8
					Total Pending at E	nd of Period	59
MCGINTY, TIMOTHY Pending	J at Beg of Period 185		New Cases Filed 23	Cases Tran	nsferred In / Reactiv 12	ated	Total 220
1 emiliauons	Bankruptcy 5	Default 27	RefVacated 0	Court Trial 0	Dismiss 5	Other 5	Total 42
					Total Pending at E	nd of Period	178
	ARD J at Beg of Period 211		New Cases Filed 25	Cases Trar	nsferred In / Reactiv	ated	Total 237
Terminations	Bankruptcy 0	Default 18	RefVacated 0	Court Trial 0	Dismiss 6	Other 5	Total 29
					Total Pending at E	nd of Period	208

DATE: 01/13/2009 TIME: 10:06 AM Foreclosure Statistics by Judge Reporting Period: November 2008

PAGE: 4 CMSR1062

Judge 							
Pending at Beg of P	eriod 230	1	New Cases Filed 35	Cases Tran	nsferred In / Reactiv	vated	Tota 266
Terminations Bankri	uptcy 1	Default 2	RefVacated 0	Court Trial	Dismiss 4	Other 4	Tota
					Total Pending at E	End of Period	25:
O'DONNELL, JOHN P Pending at Beg of P Terminations	eriod 183	1	New Cases Filed 25	Cases Tran	nsferred In / Reactiv 2	vated	Tota
Bankrı	uptcy 0	Default 10	RefVacated 0	Court Trial 0	Dismiss 17	Other 4	Tota
					Total Pending at E	and of Period	179
RUSSO, JOHN J Pending at Beg of P Terminations	eriod 185	1	New Cases Filed 31	Cases Tran	nsferred In / Reactiv 0	vated	Tota 216
Bankri	aptcy 3	Default 17	RefVacated 0	Court Trial 0	Dismiss 13	Other 3	Tota
					Total Pending at E	and of Period	180
RUSSO, JOSEPH D Pending at Beg of Period 181 Terminations]	New Cases Filed 26	Cases Trar	nsferred In / Reactiv	vated	Tota
Bankrı	aptcy 3	Default 9	RefVacated 0	Court Trial 0	Dismiss 14	Other 6	Tota
	****				Total Pending at E	and of Period	178
RUSSO, MICHAEL J Pending at Beg of Po	eriod 162	1	New Cases Filed 34	Cases Trar	vated	Tota	
Terminations Bankru	aptcy 3	Default 11	RefVacated 0	Court Trial 0	Dismiss 6	Other 0	Tota
					Total Pending at E	nd of Period	176
RUSSO, NANCY MARGARET Pending at Beg of Po	eriod 111	1	New Cases Filed 17	Cases Tran	rated	Tota 128	
Bankru	optcy 0	Default 18	RefVacated 0	Court Trial 0	Dismiss 13	Other 1	Tota
1					Total Pending at E	nd of Period	96
AFFOLD, SHIRLEY STRICKI Pending at Beg of Po	eriod 235	1	New Cases Filed 25	Cases Tran	sferred In / Reactiv	rated	Total
Terminations Bankru	eptcy 2	Default 27	RefVacated 0	Court Trial 0	Dismiss 11	Other 7	Tota 47
					Total Pending at E	nd of Period	216

DATE: 01/13/2009 TIME: 10:06 AM Foreclosure Statistics by Judge Reporting Period: November 2008

PAGE: 5 CMSR1062

Judge								
Pending at Beg of Period 221		New Cases Filed 29	Cases Tra	Cases Transferred In / Reactivated 5				
Terminations Bankruptcy 1	Default 2	RefVacated 0	Court Trial 0	Dismiss 10	Other 1	Total 14		
				Total Pending at En	nd of Period	241		
SUTULA, JOHN D Pending at Beg of Period 300 Terminations		New Cases Filed 35	Cases Tra	nsferred In / Reactiv 5	ated	Total 340		
Bankruptcy 6	Default 34	RefVacated 0	Court Trial 0	Dismiss 23	Other 13	Total 76		
		Total Pending at End of Period						
SUTULA, KATHLEEN ANN Pending at Beg of Period 174		New Cases Filed 30	Cases Tra	nsferred In / Reactiv 2	ated	Total 206		
Terminations Bankruptcy 0	Default 20	RefVacated 0	Court Trial 0	Dismiss 10	Other 2	Total 32		
				Total Pending at E	nd of Period	174		
SYNENBERG, JOAN Pending at Beg of Period 237 Terminations		New Cases Filed Cases Transferred In / Reacti			ated	Total 271		
Bankruptcy 5	Default 22	RefVacated 0	Court Trial 0	Dismiss 13	Other 3	Total 43		
				Total Pending at En	nd of Period	228		
FERRY, STEVEN J Pending at Beg of Period 207 Terminations		New Cases Filed 26	Cases Tra	nsferred In / Reactiv 5	ated	Total 238		
Bankruptcy 6	Default 24	RefVacated 0	Court Trial 0	Dismiss 8	Other 3	Total 41		
				Total Pending at En	nd of Period	197		
VILLANUEVA, JOSE` A Pending at Beg of Period 249		New Cases Filed 31	Cases Tra	nsferred In / Reactiv	ated	Total 280		
Terminations Bankruptcy 1	Default 11	RefVacated 0	Court Trial 0	Dismiss 1	Other 2	Total		
				Total Pending at En	nd of Period	265		

Monthly Summary

MONTHLY SUMMARY

November 2008

		AS	SSIGNI	ED	JUR	RY TRIA	LS			PEN	DING		+
NAME	PEND	CV		TOTAL	CV		TOTAL	DISP	CV	FR		TOTAL	T -
Dick Ambrose	672	81	38	119	0	2	2	117	335	197	142	674	- 2
Janet R. Burnside	695	87	32	119	0	0	0	145	324	223	122	669	+ 26
Kenneth R. Callahan	772	75	39	114	1	1	2	162	339	260	125	724	+ 48
Brian J. Corrigan	823	81	37	118	0	0	0	88	432	253	168	853	- 30
Peter J. Corrigan	664	76	43	119	2	0	2	134	308	218	123	649	+ 15
Michael P. Donnelly	707	80	31	111	0	0	0	130	351	246	91	688	+ 19
Carolyn B. Friedland	718	79	42	121	1	0	1	107	350	200	182	732	- 14
Stuart A. Friedman	878	79	52	131	0	0	0	166	329	284	230	843	+ 35
Nancy A. Fuerst	664	85	41	126	1	1	2	106	304	260	120	684	- 20
Eileen A. Gallagher	732	82	37	119	1	0	1	103	393	209	146	748	- 16
Eileen T. Gallagher	676	95	37	132	1	0	1	118	328	217	145	690	- 14
Hollie L. Gallagher	635	83	32	115	0	1	1	101	298	201	150	649	- 14
Daniel Gaul -	838	76	32	108	1	2	3	98	328	330	190	848	- 10
Judith Kilbane Koch	797	77	29	106	0	0	0	143	416	210	134	760	+ 37
ance T. Mason	_. 757	77	50	127	0	0	0	125	372	226	161	759	- 2
David T. Matia	619	79	41	120	1	1	2	108	302	221	108	631	- 12
Bridget M. McCafferty	368	85	33	118	1	1	2	104	154	139	89	382	- 14
Timothy McCormick	717	80	40	120	1	0	1	106	426	162	143	731	- 14
Nancy R. McDonnell	162	20	7	27	0	0	0	31	69	66	23	158	+ 4
Timothy J. McGinty	617	89	40	129	1	0	1	137	313	235	61	609	+ 8
Richard J. McMonagle	759	78	34	112	1	1	2	135	412	209	115	736	+ 23
Timothy E. McMonagle	721	84	42	126	0	1	1	115	348	255	129	732	- 11
John P. O'Donnell	576	81	22	103	0	2	2	100	299	179	101	579	- 3
John J. Russo	586	75	40	115	0	0	0	126	307	179	89	575	+ 11
Joseph D. Russo	853	78	39	117	0	0	0	143	356	176	295	827	+ 26
Michael J. Russo	642	77	47	124	0	1	1	113	308	175	170	653	- 11
Nancy Margaret Russo	420	78	34	112	1	0	1	110	233	118	71	422	- 2
Shirley Strickland Saffold	752	78	56	134	1	1	2	187	306	216	177	699	+ 53
Ronald Suster	723	83	34	117	0	1	1	104	293	243	200	736	- 13
John D. Sutula	929	76	47	123	0	0	0	154	405	262	231	898	+ 31
Kathleen Ann Sutula	573	75	37	112	0	3	3	108	265	172	140	577	- 4
Joan Synenberg	845	77	41	118	0	1	1	142	419	254	148	821	+ 24
Steven J. Terry	803	86	48	134	0	1	1	105	379	200	253	832	- 29
José A. Villanueva	854	75	26	101	0	0	0	65	461	287	142	890	- 36
TOTALS	23547	2667	1280	3947	15	21	36	4036	11262	7282	4914	23458	+ 89

Year to Date Summary

SUMMARY FOR THE COURT

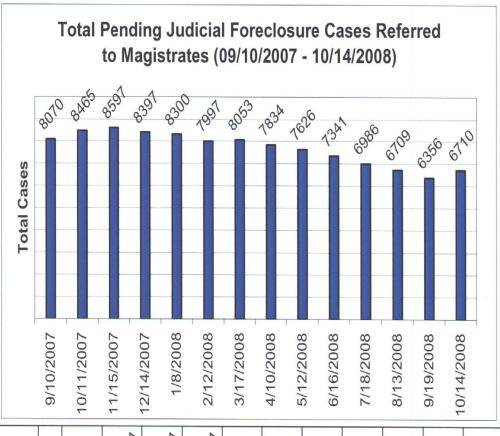
January - November 2008

		i AS	SSIGN	ED	JUI	RYTR	IALS			PEN	DING	ř	; +
NAME	PEND	CV		TOTAL	CV		TOTAL	DISP	CV	FR		TOTAL	-
Dick Ambrose	798	1029	573	1602	5	18	23	1726	335	197	142	674	+ 124
Janet R. Burnside	785	1005	506	1511	6	11	17	1627	324	223	122	669	+ 116
Kenneth R. Callahan	840	991	532	1523	5	9	14	1639	339	260	125	724	+ 116
Brian J. Corrigan	926	999	485	1484	9	5	14	1557	432	253	168	853	+ 73
Peter J. Corrigan	800	1016	527	1543	11	18	29	1694	308	218	123	649	+ 151
Michael P. Donnelly	754	1010	598	1608	2	17	19	1674	351	246	91	688	+ 66
Carolyn B. Friedland	758	1012	532	1544	6	9	15	1570	350	200	182	732	+ 26
Stuart A. Friedman	841	1003	629	1632	4	3	7	1630	329	284	230	843	- 2
Nancy A. Fuerst	717	1003	535	1538	4	9	13	1571	304	260	120	684	+ 33
Eileen A. Gallagher	825	1009	496	1505	5	8	13	1582	393	209	146	748	+ 77
Eileen T. Gallagher	718	1160	470	1630	7	22	29	1658	328	217	145	690	+ 28
Hollie L. Gallagher	767	1016	502	1518	9	14	23	1636	298	201	150	649	+ 118
Daniel Gaul	989	983	579	1562	6	10	16	1703	328	330	190	848	+ 141
Judith Kilbane Koch	943	1003	487	1490	2	6	8	1673	416	210	134	760	+ 183
ance T. Mason	937	1029	467	1496	5	5	10	1674	372	226	161	759	+ 178
David T. Matia	765	1006	517	1523	6	13	19	1657	302	221	108	631	+ 134
Bridget M. McCafferty	453	1012	434	1446	8	18	26	1517	154	139	89	382	+ 71
Fimothy McCormick	642	1001	519	1520	6	22	28	1431	426	162	143	731	- 89
Nancy R. McDonnell	203	252	166	418	2	8	10	463	69	66	23	158	+ 45
Fimothy J. McGinty	690	1131	506	1637	2	26	28	1718	313	235	61	609	+ 81
Richard J. McMonagle	751	989	514	1503	1	5	6	1518	412	209	115	736	+ 15
imothy E. McMonagle	796	1017	489	1506	3	5	8	1570	348	255	129	732	+ 64
John P. O'Donnell	721	980	398	1378	3	18	21	1520	299	179	101	579	+ 142
lohn J. Russo	627	998	467	1465	4	8	12	1517	307	179	89	575	+ 52
loseph D. Russo	911	1006	521	1527	6	5	11	1611	356	176	295	827	+ 84
/lichael J. Russo	763	1003	544	1547	5	15	20	1657	308	175	170	653	+ 110
Vancy Margaret Russo	494	1004	460	1464	4	4	8	1536	233	118	71	422	+ 72
Shirley Strickland Saffold	809	1006	602	1608	6	17	23	1718	306	216	177	699	+ 110
Ronald Suster	732	1005	517	1522	8	15	23	1518	293	243	200	736	- 4
ohn D. Sutula	834	1000	609	1609	6	21	27	1545	405	262	231	898	- 64
athleen Ann Sutula	625	1021	461	1482	2	21	23	1530	265	172	140	577	+ 48
oan Synenberg	922	980	567	1547	4	10	14	1648	419	254	148	821	+ 101
teven J. Terry	801	1017	528	1545	1	20	21	1514	379	200	253	832	- 31
osé A. Villanueva	899	987	457	1444	6	16	22	1453	461	287	142	890	+9

Corrections/Adjustments

Corrections / Adjustments

There was an error in the *Total Pending Judicial Foreclosure Cases Referred to Magistrates* for the Month of September 2008. Active cases that were referred to Foreclosure Mediation were erroneously excluded from the total. Below are the corrected charts.



	As of:	9/10/2007	10/11/2007	11/15/2007	12/14/2007	1/8/2008	2/12/2008	3/17/2008	4/10/2008	5/12/2008	6/16/2008	7/18/2008	8/13/2008	9/19/2008	10/14/2008
Year															
1990		0	0	0	0	0	0	0	0	0	0	0	0	0	0
1991		0	0	0	0	0	0	0	0	0	0	0	0	0	0
1992		0	0	0	0	0	0	0	0	0	0	0	0	0	0
1993		1	1	1	1	0	0	0	0	0	0	0	0	0	0
1994		1	1	1	1	0	0	0	0	0	0	0	0	0	0
1995		0	0	0	0	0	0	0	0	0	0	0	0	0	0
1996		0	0	0	0	0	0	0	0	0	0	0	0	0	0
1997		0	0	0	0	0	0	0	0	0	0	0	0	0	0
1998		1	1	1	1	0	0	0	0	0	0	0	0	0	0
1999		0	0	0	0	0	0	0	0	0	0	0	0	0	0
2000		1	1	1	2	2	2	2	2	0	0	0	0	0	0
2001		11	12	12	12	10	8	7	6	4	4	4	5	4	5
2002		48	51	47	45	37	34	22	21	20	18	15	14	9	9
2003		87	82	84	70	65	56	48	40	35	22	19	16	15	12
2004		174	160	163	144	134	111	90	80	74	58	53	47	35	29
2005		359	338	311	282	252	225	160	136	116	89	76	72	52	49
2006		1534	1341	1120	907	786	607	513	431	363	299	254	224	192	180
2007		5853	6477	6856	6932	6899	5504	4468	3533	2685	1975	1479	1183	903	830
2008						115	1450	2743	3585	4329	4876	5086	5148	5146	5596
Total		8070	8465	8597	8397	8300	7997	8053	7834	7626	7341	6986	6709	6356	6710

Corrections / Adjustments

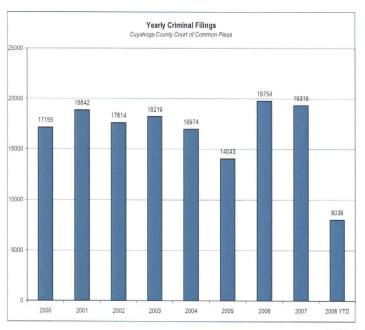
There was an error in the Yearly Criminal Filings and Clearance Rate statistics for the Months of May and June 2008.

Criminal cases that were transferred in, reactivated or redesignated were not included in the calculation for *Yearly Criminal Filings* total. Consequently, the *Clearance Rate* was affected as well.

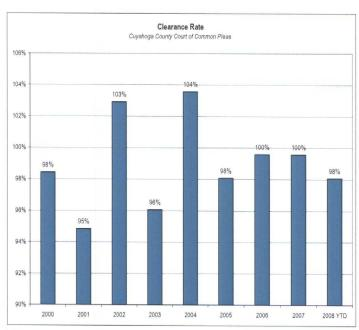
The following charts reflect the corrected numbers.

MAY 2008

Newly Filed, Re-Activated And Transferred In Cases

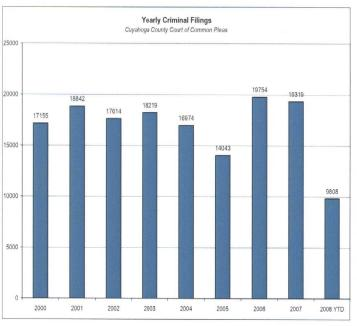


Clearance Rate

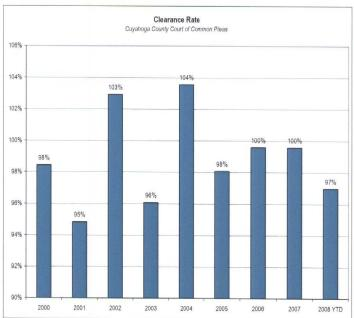


JUNE 2008

Newly Filed, Re-Activated And Transferred In Cases

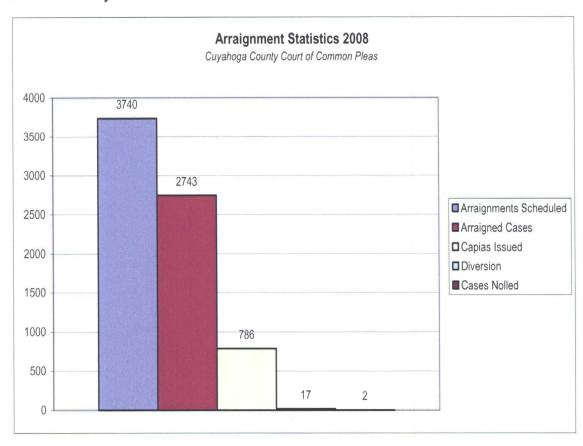


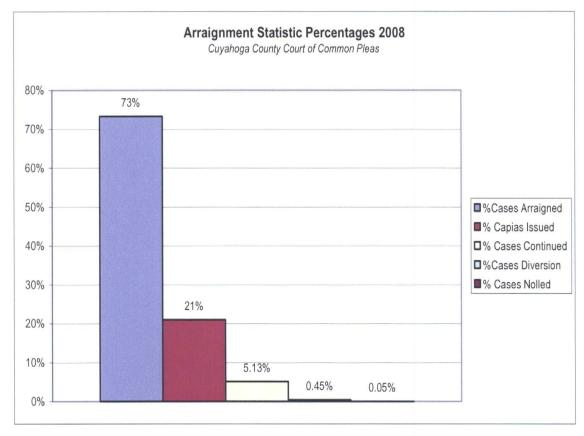
Clearance Rate



Corrections / Adjustments

There was an error in the Arraignment Statistics reported February 2008. Month to date figures were entered instead of year to date figures. The corrected charts below reflect year to date figures for February 2008.





Corrections / Adjustments

There was an error in the data reported on page 20 of the Statistics Report for December 2007. The error existed in the Total field of the chart for New Tax Judicial Foreclosure Filings by Month for Year 2007.

The chart on the left reflects the error. The chart on the right reflects the correction.

Month	# Filings	Month	# Filings
Jan-07	213	Jan-07	213
Feb-07	113	Feb-07	113
Mar-07	169	Mar-07	169
Apr-07	137	Apr-07	137
May-07	90	May-07	90
Jun-07	89	Jun-07	89
Jul-07	99	Jul-07	99
Aug-07	225	Aug-07	225
Sep-07	138	Sep-07	138
Oct-07	79	Oct-07	79
Nov-07	107	Nov-07	107
Dec-07	57	Dec-07	57
Avg	126	Avg	126
Total	1459	Total	1516

The graph is correct. It does not show a yearly total so it was not impacted by the error.

