

Statistics Report October 2008

Nancy R. McDonnell Administrative and Presiding Judge

TABLE OF CONTENTS

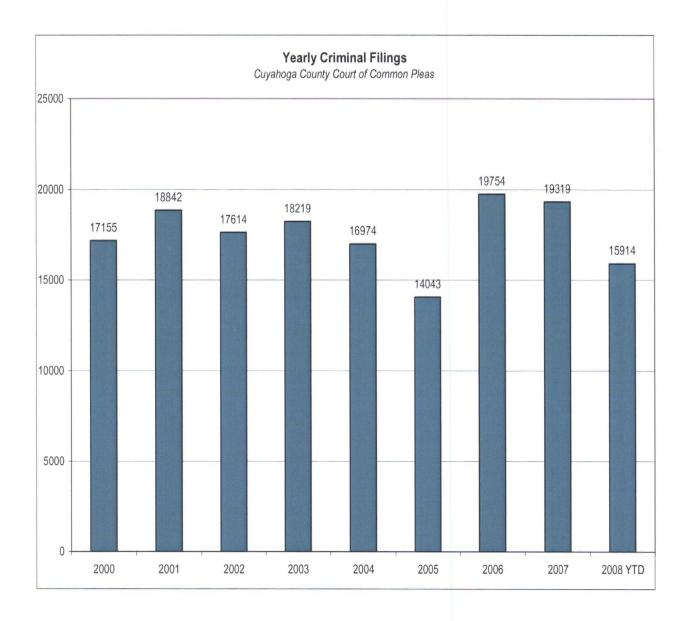
0 '		101	4 8	4 .
(rin	nina	I Cto	TIC	PICC
GHIII	IIIIa	l Sta	113	1163
			41.0	

Newly Filed, Re-Activated And Transferred In Cases	
Yearly Criminal Terminations	
Pending Criminal Cases End of Period	
Clearance Rate	
Arrest to Disposition Timeline	
Average Arrest to Disposition Timeline (Jail Cases)	
Average Arrest to Disposition timeline (Non-Jail Cases)	1
Average Arrest to disposition Timeline (Jail and Non-Jail Cases)	1
Arraignment Statistics	1
Foreclosure Statistics	
Total Pending Judicial Foreclosure Cases Referred to Magistrates (A)	1
Total Pending Judicial Foreclosure Cases Referred to Magistrates (B)	1
Pending Tax Lien & Certificate Cases Referred to Magistrates (A)	1
Pending Tax Lien & Certificate Cases Referred to Magistrates (B)	1
Percentage of Pending Judicial Foreclosure Cases By Filing Year	1
Judicial Foreclosure Clearance Rate Year 2006	1
Judicial Foreclosure Clearance Rate Year 2007	2
Judicial Foreclosure Clearance Rate Year 2008	2
Avg. Number of Days to Disp. (Excl. Bank. Stays & Tax Lien & Tax Cert.)	2
Avg. Number of Days to Disp. (Excl. Bank. Stays & Incl. Tax Lien & Tax Cert.)	2
Total New Judicial Foreclosure Filings	2
New Marsh of Lien./Quiet Title/Partition Filings by Month for 2006 – 2008 YTD	2
New Tax Lien & Certificate Filings by Month for Year 2006 – 2008 YTD	
Total New Judicial Foreclosure Filings by Month for Year 2006 – 2008	2
Magistrate's Monthly Report	2
Report CMSR1062 - Judicial Foreclosure Statistics by Judge	3
Monthly Summary	4
Year to Date Summary	4
Corrections/Adjustments	_

Criminal Case Statistics

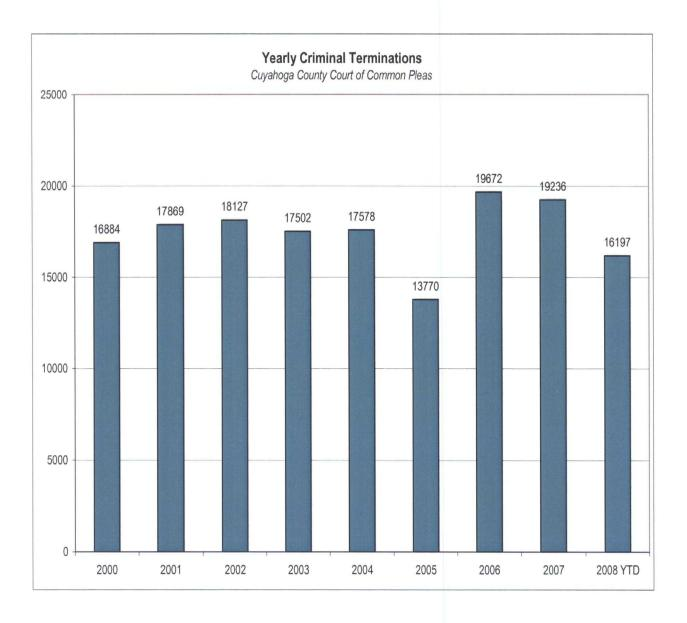
Newly Filed, Re-Activated And Transferred In Cases

The following chart is a representation of all newly filed cases in Cuyahoga County Court of Common Pleas from 2000 – October 2008. Newly filed cases are defined as having been arraigned and assigned to a Judge. Cases that are re-activated are cases where a defendant was unavailable for trial but has now become ready to proceed. Transferred cases are moved from one Judge's docket to another. This could be due to re-assignment to a mental health Judge or after additional information indicates that by Court rule, the case should have been assigned to another Judge.



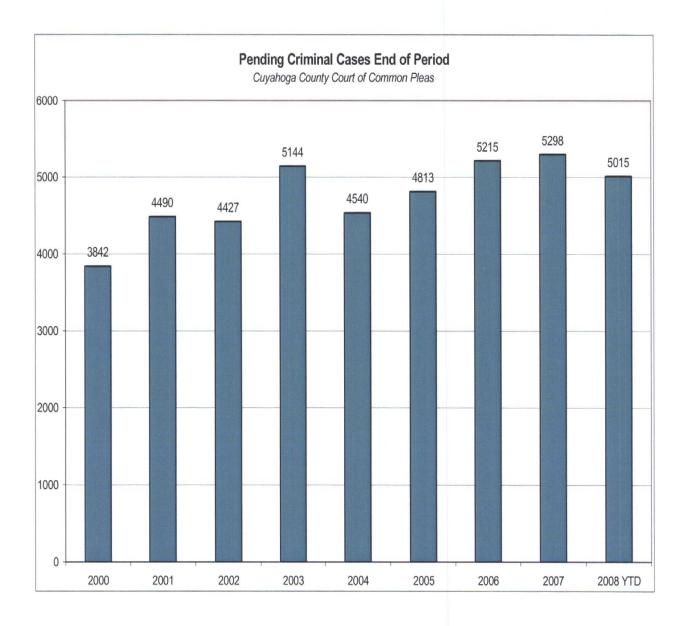
Yearly Criminal Terminations

The following chart represents the cases that have been terminated by the Court from 2000 – October 2008. These are all cases that have been terminated by trial, plea or dismissal. Also cases where a defendant has become unavailable for trial or sentencing are reported as terminated.

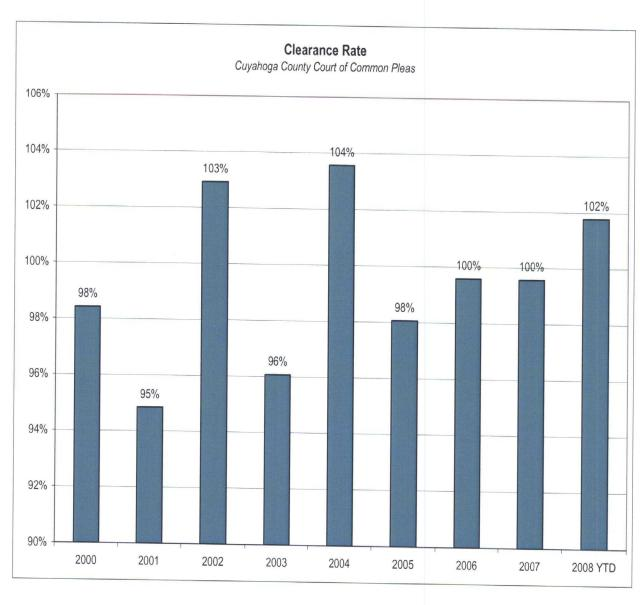


Pending Criminal Cases End of Period

The following chart represents the total number of cases pending at the end of the reporting period from 2000 – October 2008. Taking the total number of cases pending at the beginning of the period, adding all newly filed, re-activated and transferred in cases arrives at the total pending value. The total number of cases that have been terminated in the period are then subtracted from the total pending to give the value pending at the end of the period.



Clearance Rate



Arrest to Disposition Timeline

Arrest to disposition timeline is a method to measure how felony cases flow through the Cuyahoga County Criminal Justice System. By capturing how long a case takes to move from stage to stage, we can examine where problems may exist and where potential improvements in case processing can be made.

The source data was extracted from the Cuyahoga County Court of Common Pleas Case Management System. The overall population of sample data was based on cases terminated in a given month excluding cases that have gone through diversion programs. A case is defined as a defendant and all charges involved in a single incident. The time period for the extracted data is January thru October 2008.

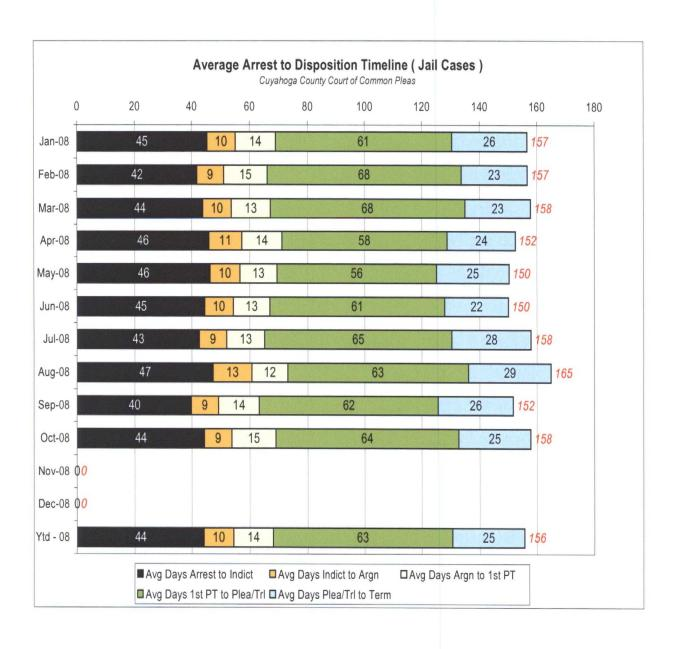
The stages examined were:

Arrest to Indictment
Indictment to Arraignment
Arraignment to 1st Pre-Trial
1st Pre-Trial to Plea/Trial
Plea/Trial to Termination

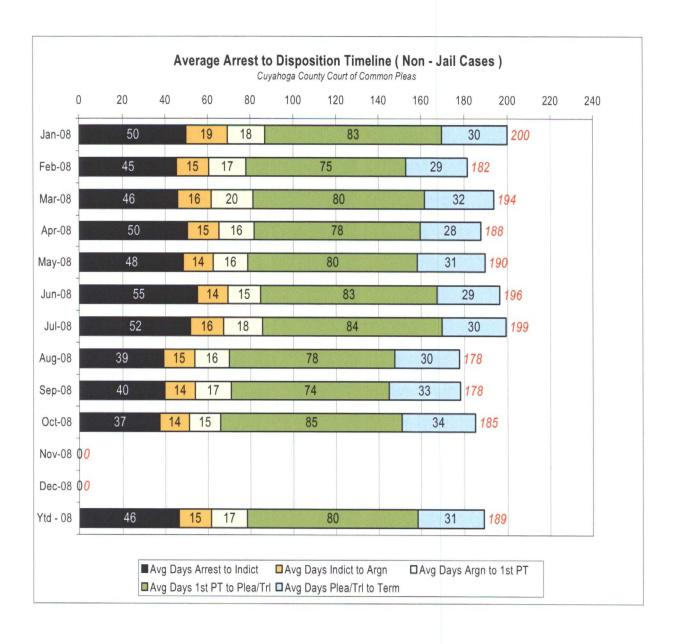
Due to the fact that each case may or may not have all of the stage date elements, a method to arrive at stage averages was applied. For a case to be included in the average for a stage there would need to be both dates for the given stage. A case would be included in the Arrest to Indictment stage if both arrest date and indictment date were available. This method was applied to each of the five stages. Next we calculated the total number of cases that met the date criteria for each of the ranges and also the total number of days between each date. To arrive at an average, the total number of days for each case in each range was calculated and divided by the total number of cases that met the date criteria. If a case had a time period or periods where the defendant was capiased or referred to the Psych Clinic, that amount of time was subtracted from the appropriate range.

The following three charts are for Jail, Non-Jail and combined Jail and Non-Jail cases. Jail and Non-Jail cases are defined by the status of the defendant at arraignment.

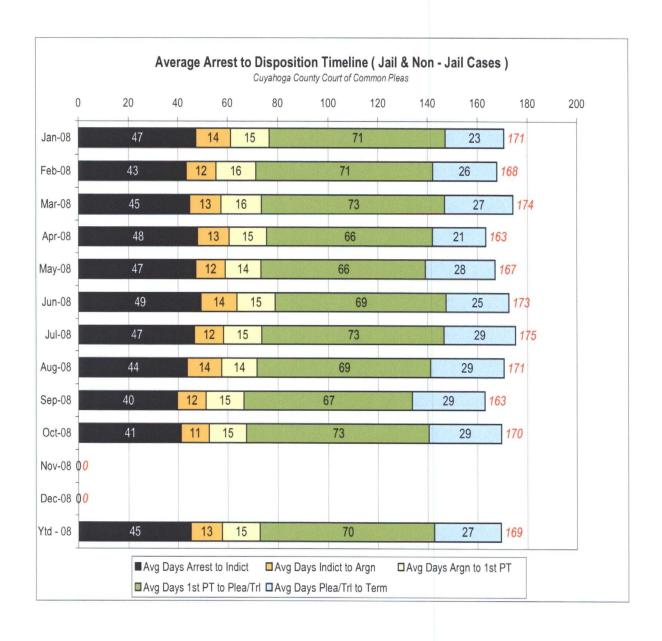
Average Arrest to Disposition Timeline (Jail Cases)



Average Arrest to Disposition timeline (Non-Jail Cases)

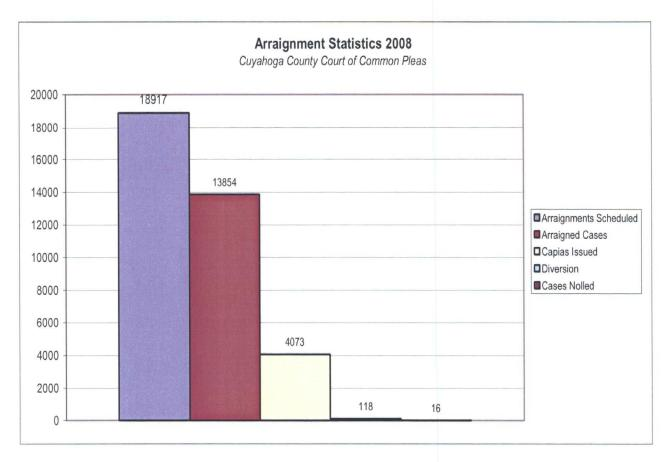


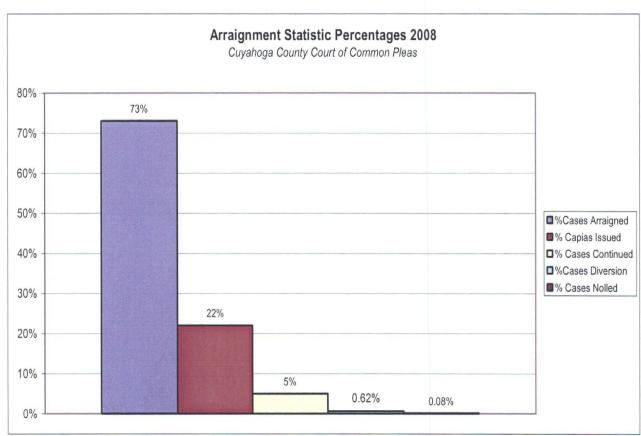
Average Arrest to disposition Timeline (Jail and Non-Jail Cases)



Arraignment Statistics

The arraignment statistics were provided by the Criminal Records Department. They are provided to give a representation of arraignment activity in the Court in 2008. These statistics include jail and non – jail arraignments.



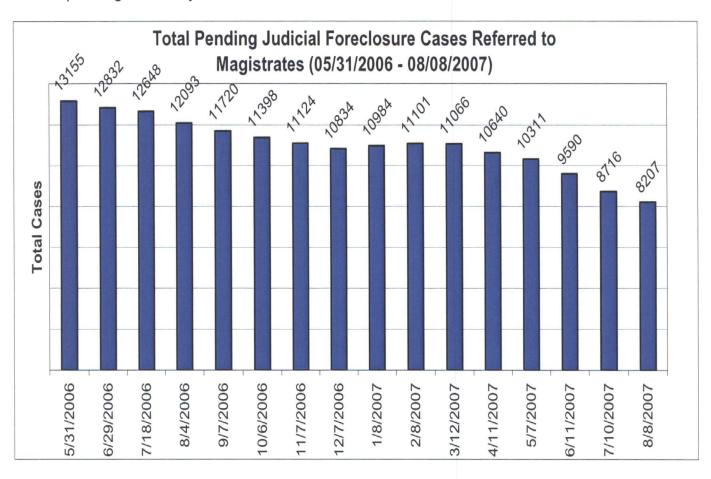


Judicial Foreclosure Statistics 1

¹ For clarification purposes, Foreclosure cases in this report are identified as Judicial Foreclosure filings (filing codes 1460 (Foreclosure Marsh. Of Lien), 1465(Tax Lien), 1466 (Tax Certificate), 1470 (Quiet Title), and 1480 (Partition)). These cases are different from Board of Revision Foreclosures, which are not reported here.

Total Pending Judicial Foreclosure Cases Referred to Magistrates (A)

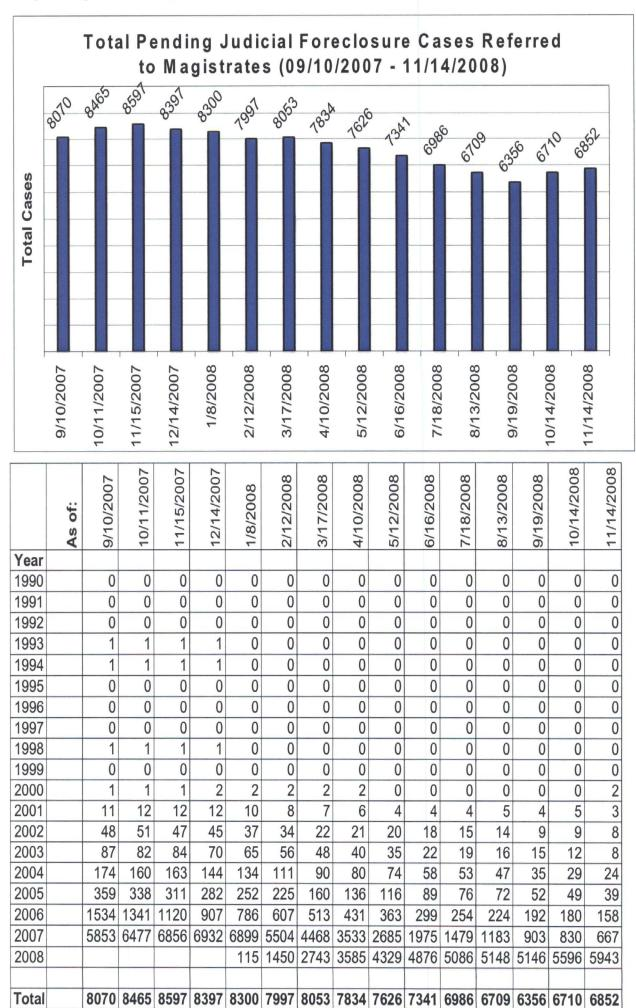
The following chart is a display of the total number of pending Judicial Foreclosure cases referred to the Magistrates on specific dates. The table below shows the number of these cases pending for each year since 1990.



	As of:	5/31/2006	6/29/2006	7/18/2006	8/4/2006	9/7/2006	10/6/2006	11/7/2006	12/7/2006	1/8/2007	2/8/2007	3/12/2007	4/11/2007	5/7/2007	6/11/2007	7/10/2007	8/8/2007
Year																	
1990		0	0	0	0	0	0	0	0	0	0	0	0	0	0	0	0
1991		0	0	0	0	0	1	1	1	1	1	1	0	0	0	0	0
1992		0	0	0	0	0	0	0	0	0	0	0	0	0	0	0	0
1993		0	0	0	0	0	0	0	0	0	0	0	0	0	0	1	1
1994		0	0	0	0	0	0	0	0	0	0	0	0	0	0	1	1
1995		0	0	1	1	1	1	1	0	0	0	0	0	0	0	0	0
1996		2	1	1	2	2	1	1	1	1	1	1	1	1	1	1	0
1997		1	1	1	0	0	0	0	0	0	0	0	0	0	0	0	0
1998		3	2	2	1	1	1	1	1	1	1	1	1	1	1	1	1
1999		13	12	12	9	9	9	6	5	4	3	1	2	1	0	0	0
2000		43	39	34	29	23	20	18	15	8	9	4	6	5	4	3	1
2001		122	107	99	87	76	70	54	49	43	37	31	28	23	15	11	9
2002	7	405	351	325	278	248	210	172	157	144	122	112	95	81	75	64	55
2003		702	602	549	482	414	361	304	262	238	212	197	182	159	130	105	94
2004		1788	1549	1380	1224	1047	922	802	663	552	482	435	380	331	283	224	196
2005		5653	5004	4603	4057	3529	2884	2428	1897	1611	1329	1169	945	855	712	508	418
2006		4423	5164	5641	5923	6370	6918	7336	7783	8360	7478	6591	5336	4568	3538	2588	1972
2007		0	0	0	0	0	0	0	0	21	1426	2523	3664	4286	4831	5209	5459
2008										1							
Total		13155	12832	12648	12093	11720	11398	11124	10834	10984	11101	11066	10640	10311	9590	8716	8207

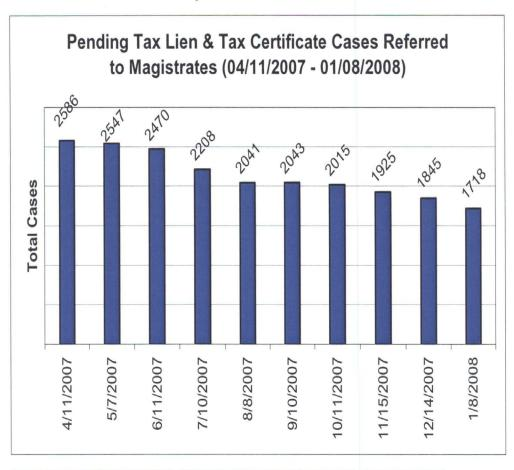
Total Pending Judicial Foreclosure Cases Referred to Magistrates (B)

The following chart is a display of the total number of pending Judicial Foreclosure cases referred to the Magistrates on specific dates. The table below shows the number of these cases pending from each year since 1990.



Pending Tax Lien & Certificate Cases Referred to Magistrates (A)

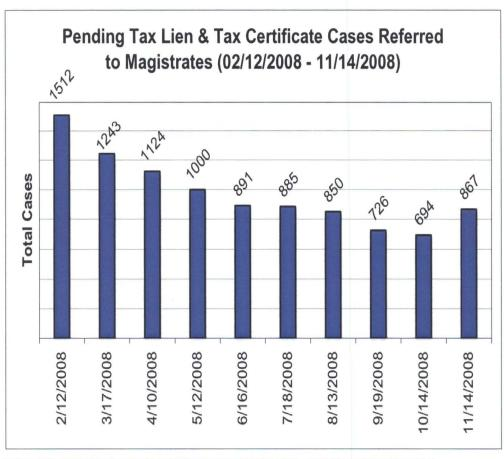
The following chart is a display of the number of pending tax Judicial Foreclosure cases referred to the Magistrates on specific dates. The table below shows the number of pending tax Judicial Foreclosure cases in each year since 1990.



	As of:	4/11/2007	5/7/2007	6/11/2007	7/10/2007	8/8/2007	9/10/2007	10/11/2007	11/15/2007	12/14/2007	1/8/2008
Year											
1990		0	0	0	0	0	0	0	0	0	0
1991		0	0	0	0	0	0	0	0	0	0
1992		0	0	0	0	0	0	0	0	0	0
1993		0	0	0	0	0	0	0	0	0	0
1994		0	0	0	0	0	0	0	0	0	0
1995		0	0	0	0	0	0	0	0	0	0
1996		1	1	1	1	0	0	0	0	0	0
1997		0	0	0	0	0	0	0	0	0	0
1998		1	1	1	1	1	1	1	1	1	0
1999		0	0	0	0	0	0	0	0	0	0
2000		1	1	1	1	0	0	0	0	0	0
2001		10	7	7	7	6	6	6	6	6	6
2002		45	41	37	35	33	32	31	29	28	24
2003		78	70	65	51	46	42	38	36	32	29
2004		231	203	189	148	135	122	108	104	94	83
2005		520	491	453	325	272	244	224	209	193	176
2006		1202	1150	1056	892	770	673	604	533	484	424
2007		497	582	660	747	778	923	1003	1007	1007	962
2008											14
Total		2586	2547	2470	2208	2041	2043	2015	1925	1845	1718

Pending Tax Lien & Certificate Cases Referred to Magistrates (B)

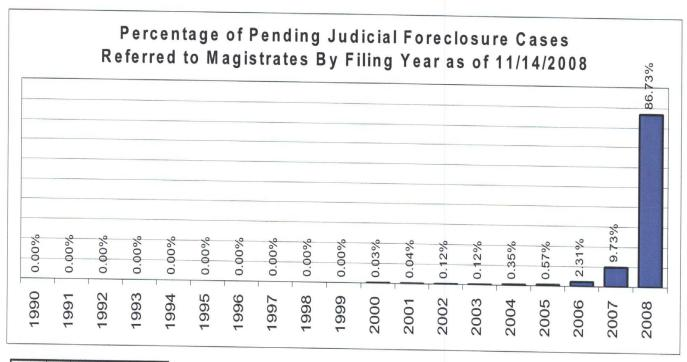
The following chart is a display of the number of pending tax Judicial Foreclosure cases referred to the Magistrates on specific dates. The table below shows the number of pending tax Judicial Foreclosure cases in each year since 1990.



	As of:	2/12/2008	3/17/2008	4/10/2008	5/12/2008	6/16/2008	7/18/2008	8/13/2008	9/19/2008	10/14/2008	11/14/2008
Year											
1990		0	0	0	0	0	0	0	0	0	0
1991		0	0	0	0	0	0	0	0	0	0
1992		0	0	0	0	0	0	0	0	0	0
1993		0	0	0	0	0	0	0	0	0	0
1994		0	0	0	0	0	0	0	0	0	0
1995		0	0	0	0	0	0	0	0	0	0
1996		0	0	0	0	0	0	0	0	0	0
1997		0	0	0	0	0	0	0	0	0	0
1998		0	0	0	0	0	0	0	0	0	0
1999		0	0	0	0	0	0	0	0	0	0
2000		0	0	0	0	0	0	0	0	0	1
2001		5	4	4	4	4	4	4	3	4	3
2002		23	12	11	10	9	7	6	4	3	
2003		26	17	14	13	8	5	3	1	0	0
2004		69	51	44	39	26	24	21	14	9	8
2005		159	104	87	73	52	42	35	22	17	10
2006		344	274	219	175	136	118	95	70	60	52
2007		791	654	532	424	350	304	262	211	193	150
2008		95	127	213	262	306	381	424	401	408	641
Total		1512	1243	1124	1000	891	885	850	726	694	867

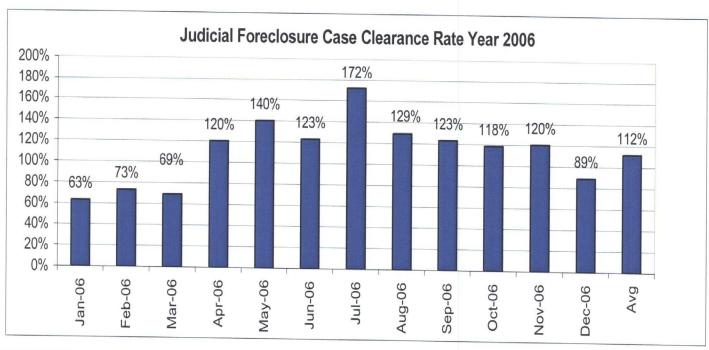
Percentage of Pending Judicial Foreclosure Cases By Filing Year

The following chart is a representation of the total number of pending Judicial Foreclosure cases by filing year expressed as a percentage on a specific date. The table below is the supporting data for this chart.



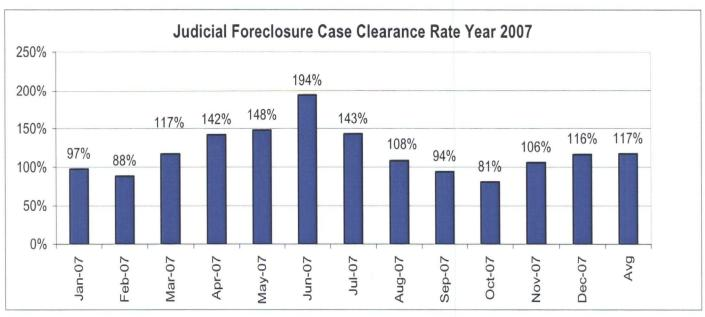
	As of:	11/14/2008 **	% of Total
Year			
1990		0	0.00%
1991		0	0.00%
1992		0	0.00%
1993			0.00%
1994		0	0.00%
1995		0	0.00%
1996		0	0.00%
1997		0	0.00%
1998		0	0.00%
1999		0	0.00%
2000		2	0.03%
2001		3	0.04%
2002		8	0.12%
2003		8	0.12%
2004		24	0.35%
2005		39	0.57%
2006		158	2.31%
2007		667	9.73%
2008		5943	86.73%
Total		6852	100.00%

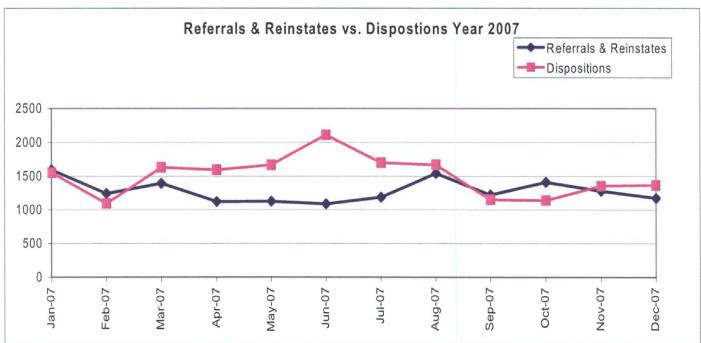
Judicial Foreclosure Clearance Rate Year 2006



	Referrals & Reinstates	Dispositions	Clearance Rate
Jan-06	1173	743	63%
Feb-06	1275	933	73%
Mar-06	1439	996	69%
Apr-06	997	1198	120%
May-06	1173	1643	140%
Jun-06	1205	1482	123%
Jul-06	970	1669	172%
Aug-06	1252	1616	129%
Sep-06	1246	1537	123%
Oct-06	1367	1619	118%
Nov-06	1352	1624	120%
Dec-06	1343	1193	89%
Avg	1233	1354	112%
Total	14792	16253	

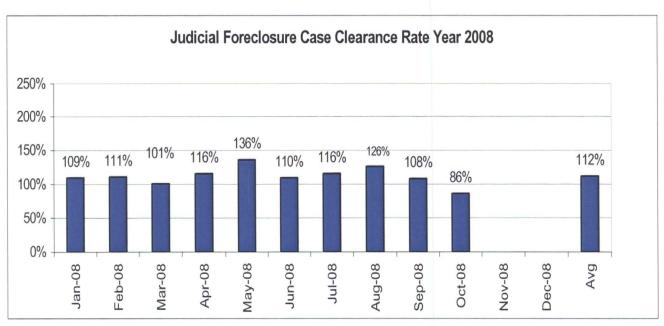
Judicial Foreclosure Clearance Rate Year 2007

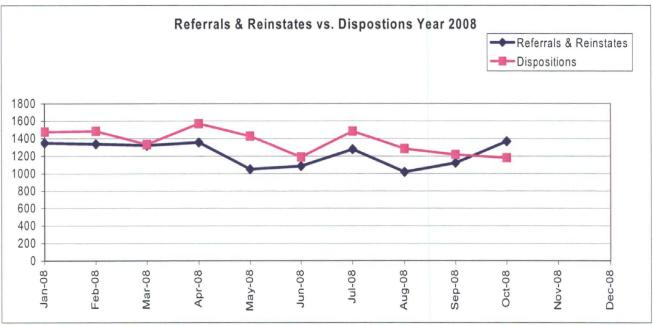




	Referrals & Reinstates	Dispositions	Clearance Rate
Jan-07	1591	1550	97%
Feb-07	1242	1095	88%
Mar-07	1393	1628	117%
Apr-07	1123	1592	142%
May-07	1126	1663	148%
Jun-07	1088	2109	194%
Jul-07	1187	1695	143%
Aug-07	1541	1666	108%
Sep-07	1222	1150	94%
Oct-07	1410	1138	81%
Nov-07	1280	1354	106%
Dec-07	1173	1365	116%
Avg	1281	1500	117%
Total	15376	18005	

Judicial Foreclosure Clearance Rate Year 2008

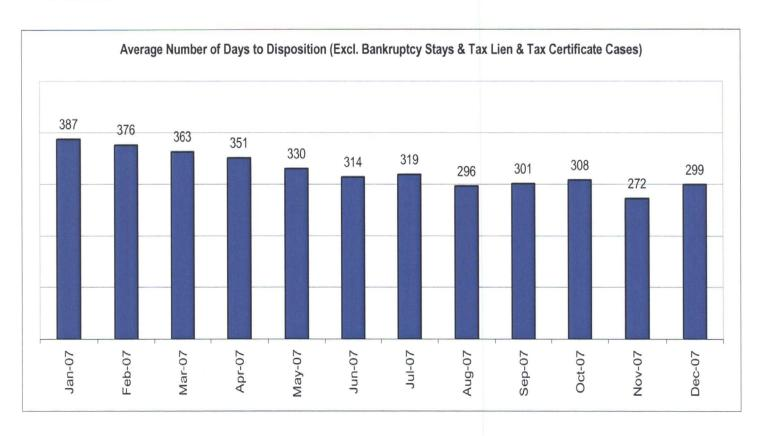


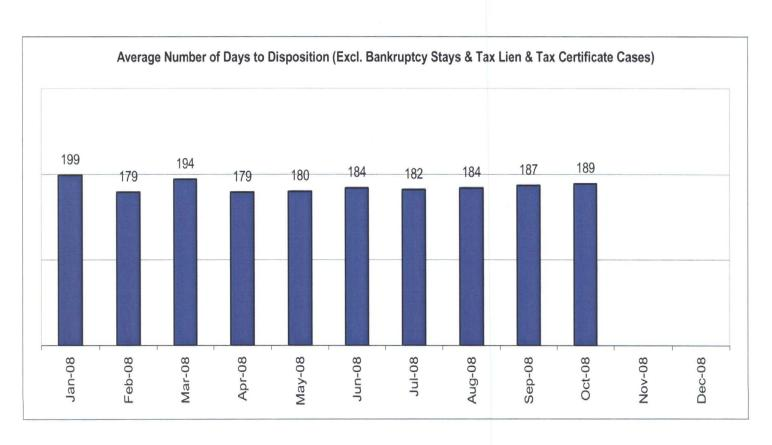


	Referrals & Reinstates	Dispositions	Clearance Rate
Jan-08	1346	1473	109%
Feb-08	1335	1483	111%
Mar-08	1317	1330	101%
Apr-08	1353	1567	116%
May-08	1048	1425	136%
Jun-08	1084	1188	110%
Jul-08	1276	1479	116%
Aug-08	1017	1283	126%
Sep-08	1121	1215	108%
Oct-08	1364	1178	86%
Nov-08			
Dec-08			
Avg	1226	1362	112%
Total	12261	13621	

Avg. Number of Days to Disp. (Excl. Bank. Stays & Tax Lien & Tax Cert.)

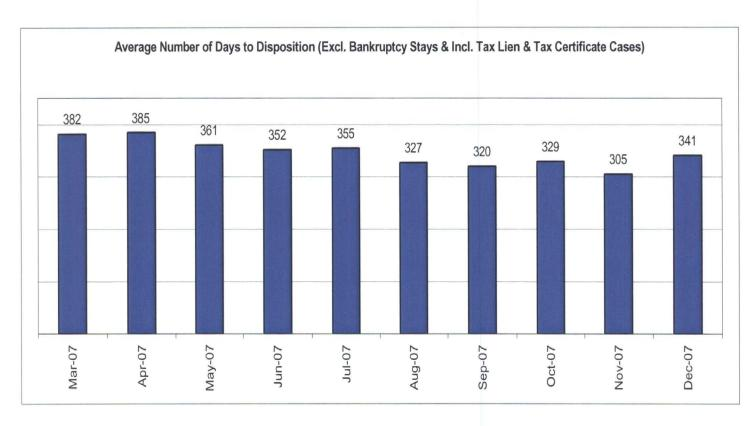
The average number of days to disposition is the number of days from filing to a final disposition entry being filed with the Clerk of Court. The data sample is based on all judicial foreclosure cases terminated by decree or dismissal (cases terminated by bankruptcy are not included) in a month. Each case is examined to determine the number of days between filing and termination with the periods that a case may have been in bankruptcy subtracted. Adding the total days of all of the cases minus bankruptcy periods and dividing by the total number of cases calculates the average. In the following chart, tax judicial foreclosure cases are excluded.

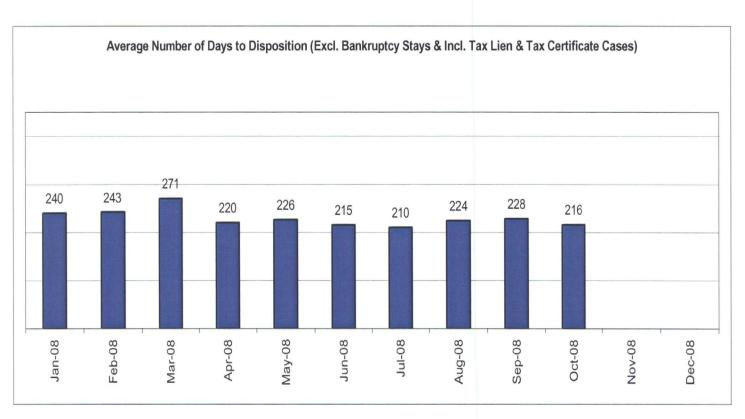




Avg. Number of Days to Disp. (Excl. Bank. Stays & Incl. Tax Lien & Tax Cert.)

The average number of days to disposition is the number of days from filing to a final disposition entry being filed with the Clerk of Court. The data sample is based on all Judicial Foreclosure cases terminated by decree or dismissal (cases terminated by bankruptcy are not included) in a month. Each case is examined to determine the number of days between filing and termination with the periods that a case may have been in bankruptcy subtracted. Adding the total days of all of the cases minus bankruptcy periods and dividing by the total number of cases calculates the average. In the following chart, all types of Judicial Foreclosure cases are included.

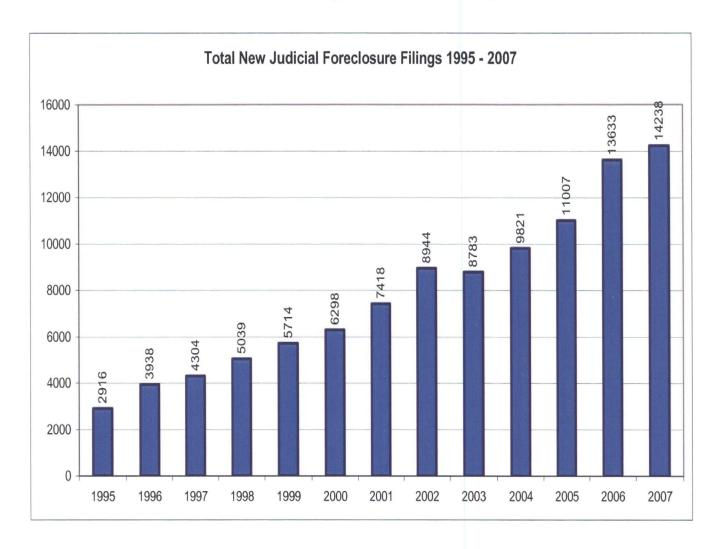




Total New Judicial Foreclosure Filings

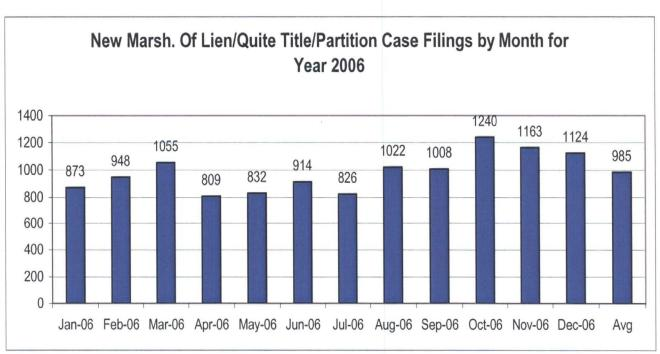
The following charts are provided as a historical view of new judicial foreclosure filings.

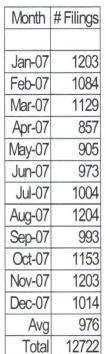
- 1. Total New Judicial Foreclosure Filings from 1995 2007
- 2. Total New Marsh of Lien/Quite Title/Partition Filings from 2006 2008 by Month
- 3. Total New Tax Lien & Tax Certificate Filings by Month for 2006 2008 by Month
- 4. Total New Judicial Foreclosure Filings from 2006 2008 by Month

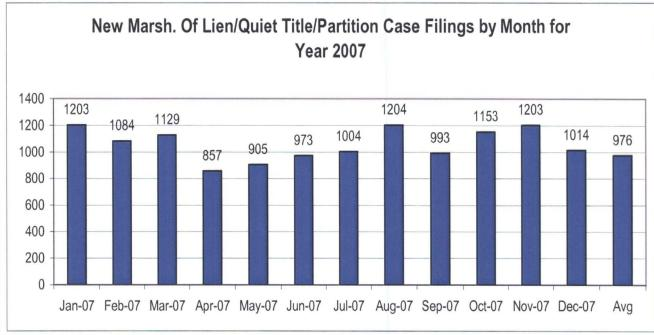


New Marsh of Lien./Quiet Title/Partition Filings by Month for 2006 - 2008 YTD

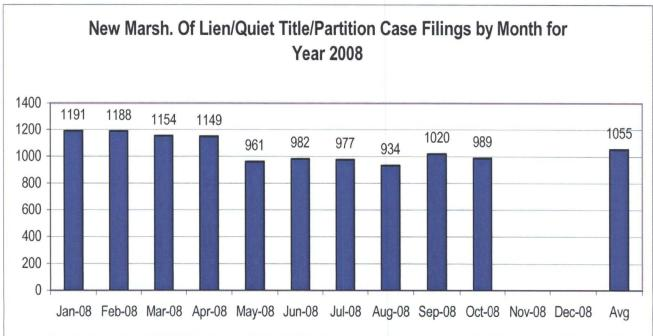






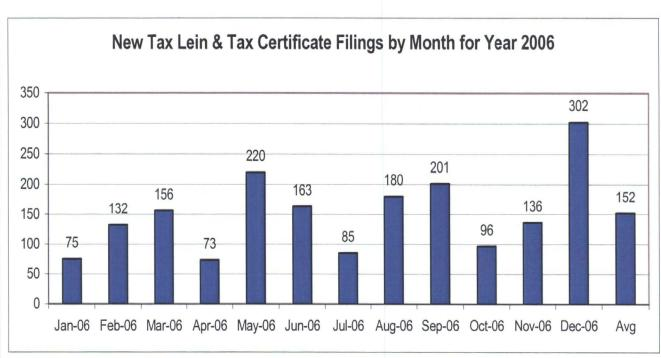


Month	# Filings
IVIOLIUT	πTillings
Jan-08	1191
Feb-08	1188
Mar-08	1154
Apr-08	1149
May-08	961
Jun-08	982
Jul-08	977
Aug-08	934
Sep-08	1020
Oct-08	989
Nov-08	
Dec-08	
Avg	1055
Total	10545



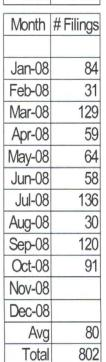
New Tax Lien & Certificate Filings by Month for Year 2006 - 2008 YTD

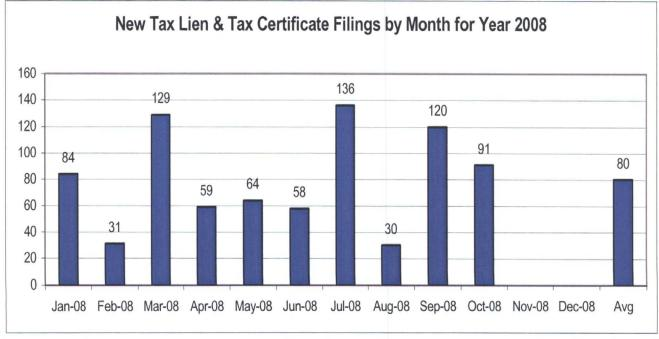
Month	# Filings
Jan-06	75
Feb-06	132
Mar-06	156
Apr-06	73
May-06	220
Jun-06	163
Jul-06	85
Aug-06	180
Sep-06	201
Oct-06	96
Nov-06	136
Dec-06	302
Avg	152
Total	1819











Total New Judicial Foreclosure Filings by Month for Year 2006 – 2008









TOtal	11200
Month	#Filings
Jan-08	1275
Feb-08	1219
Mar-08	1283
Apr-08	1208
May-08	1025
Jun-08	1040
Jul-08	1113
Aug-08	964
Sep-08	1140
Oct-08	1080
Nov-08	
Dec-08	
Avg	1135
Total	11347



Magistrate's Monthly Report

The Magistrates' Monthly Report consists of 5 reports. Below is a description of each.

Magistrate's Monthly Supplemental Journal Entry Report (R415)

Retrieves total number of supplemental entries and Decrees of Confirmation of Sheriff's sale created during a specific period. A supplemental entry is any journal created by a magistrate, which does not close out a case. For example, any magistrate's order (MG) setting a hearing, any journal entry (JE) ruling on a motion, journals confirming Sheriff's sales, etc.).

Magistrate's Full Disposition Count by Magistrate Report (R413)

Retrieves total number of cases disposed of during a specific period. The dispositions are grouped by Magistrate and then broken down by the type of disposition (i. e. Default, Dismissed with Prejudice, Dismissed without Prejudice, etc.) This report can be printed three different ways. Including tax cases (Full Dispositions), excluding tax cases (Non-Tax Dispositions), and Tax cases only (Tax Dispositions).

Magistrate's Monthly Cases Referred/Reinstated Report (R418)

Retrieves newly field cases referred to the Magistrates Dept. and cases previously disposed by the Magistrates Dept. that are reinstated and re-referred to the magistrates. The cases are separated by Tax (filing code 1465; Tax Judicial Foreclosure & 1466; Tax Certificate Judicial Foreclosure) and Non-Tax (1460; Judicial Foreclosure Marsh. Of Lien, 1480; Partition, 1470; Quiet Title, misc. (i. e. 1391; Contract Other, etc.).

Magistrate's Monthly Hearing Totals Report (R3146)

Retrieves total number of hearings held during one month. The hearings are grouped by Magistrate and then broken down by what type hearing was held (i. e. Default, Pretrial, etc.).

Magistrate's Monthly Case Load Report (R3147)

Retrieves individual caseload totals for individual magistrates during a specific period. The cases are grouped by magistrate and then broken down by case type (i. e. tax judicial foreclosure, tax certificate judicial foreclosure and non-tax judicial foreclosure).

DATE: 01/07/2009 TIME: 9:24 AM OFFICE OF THE MAGISTRATES
SUPPLEMENTAL FORECLOSURE STATISTICS MONTHLY REPORT
REPORTING PERIOD: OCTOBER 2008

PAGE: 1 CMSR415

SUPPLEMENTALS		
AUGUSTYN		355
BAKER		476
BUCHA		470
CUTHBERT		506
DYKE		351
GAUNTNER		446
GONZALEZ		311
HIPPLEY		345
JACKSON		424
KLEIN		475
LUCAS		244
OLSZTYN		655
VOZAR		0
WEISS		198
UNACCOUNTE	D FOR	169
	TOTAL	5425
CONFIRMATIONS		
	TOTAL	534

OFFICE OF THE MAGISTRATES

Full Disposition Count by Magistrate

REPORTING PERIOD: FROM 10/01/2008 TO 10/31/2008

Decrees Defaults

Other Court Trial

Dismissals

Bankruptcy

Ref. Vacated

Grand Total

736

581 154

1

359

82

0

1177

PAGE: 1 CMSR413

MagID	Dispose Type	Tax Cert.	Tax Treas.	Tota
KCA				
	Bank Def	0 2	0	3
	Dism	0	0	2
	Ref. Vacate	0	0	_
	Court Trial	0	0	
3.51.010.0	Other	0	0	
MAG'S	TOTAL	2	0	6
GDB	9.8			
	Bank	0	0	
	Def	0	0	5
	Dism Ref. Vacate	0	0	1
	Court Trial	0	0	
	Other	0	0	
MAG'S 7	TOTAL	0	0	7
SMB				
	Bank	0	0	1
	Def Dism	0	0	1 2
	Ref. Vacate	. 0	0	4
	Court Trial	0	0	
MAG'S T	Other COTAL	0 0	0	5
ARC	,			
	Bank	0	0	
	Def	0	0	7
	Dism	0	0	4
	Ref. Vacate	0	0	
	Court Trial Other	0	0	1
MAG'S T		0	0	12
JTD			7-1-1 November 201-201-201-201-201-201-201-201-201-201-	
	Bank	0	0	
	Def	0	0	4
	Dism Ref. Vacate	1 0	1 0	3
	Court Trial	0	0	
	Other	0	2	1
MAG'S T	OTAL	1	3	92
TMG				
	Bank	0	0	2
	Def Dism	0	0	3:
	Ref. Vacate	0	0	20
	Court Trial	0	0	(
MAG'S T	Other OTAL	0	0 0	<u>75</u>
TC		***		
TG	Bank	0	0	4
	Def	0	0	39
	Dism Def Venete	0	0	27
	Ref. Vacate Court Trial	0	0	(
	Other	0	0	8
MAG'S T		0	0	78
SNH	. *	11		
	Bank	0	0	4
	43 67			# 0
	Def Dism	0	0	. 58 12

DATE: 01/07/2009

TIME: 9:30 AM

OFFICE OF THE MAGISTRATES

Full Disposition Count by Magistrate REPORTING PERIOD: FROM 10/01/2008 TO 10/31/2008

PAGE: 2 CMSR413

M	[agID	Dispose Type	Tax Cert.	Tax Treas.	Total
		Ref. Vacate	0	0	0
		Court Trial	0	0	0
		Other	0	0	21
<u>M</u>	IAG'S T	OTAL	0	0	<u>95</u>
K	н				
		Bank	0	0	14
		Def	0	0	32
		Dism Ref. Vacate	0	0	22
		Court Trial	0	0	0
		Other	0	0	0
<u>M</u>	AG'S T	OTAL	0	0	<u>68</u>
Л	J				
3.	The state of the s	Bank	0	0	6
		Def	0	0	38
		Dism	0	0	28
		Ref. Vacate	0	0	0
		Court Trial Other	0	0	0
<u>M</u>	AG'S T		0	0	<u>78</u>
M	 К				
		Bank	0	0	11
		Def	0	0	79
		Dism Ref. Vacate	0	0	32
		Court Trial	0	0	0
		Other	0	0	13
<u>M</u>	AG'S T		0	0	<u>135</u>
PI	,	1	7		
		Bank	1	1	3
		Def	5	1	6
		Dism Ref. Vacate	8	9	17 0
		Court Trial	0	0	0
		Other	4	28	34
$\underline{\mathbf{M}}$	AG'S T		18	39	<u>60</u>
CE	O	8			
		Bank	0	0	9
		Def D'	0	0	62
		Dism Def Vecete	0	0	39
		Ref. Vacate Court Trial	0	0	0 1
		Other	0	0	10
MA	AG'S TO		0	0	<u>121</u>
CV	v				
		Bank	2	1	3
		Def	. 8	0	8
		Dism Ref. Vacate	10	10	20
		Court Trial	0	0	0
		Other	0	18	18
<u>M</u> 2	G'S TO		20	29	<u>49</u>

DATE: 01/07/2009

TIME: 9:30 AM

DATE: 01/07/2009 **TIME**: 09:30 AM

OFFICE OF THE MAGISTRATES
MAGISTRATE'S MONTHLY REF/REIN CASES
FROM 10/01/2008 TO 10/31/2008

CMSR418

						A 1			
MAGISTRATE		Tax Treas.	NEW REFE Tax Cert.		Total	Tax Treas.	REINSTA Tax Cert.	ATED Non-Tax	Total
AUGUSTYN/KEVIN/C	-	0	0	67	67	0	0	7	7
BAKER/GAIL/D		0	0	86	86	0	0	11	11
BUCHA/STEPHEN/M		0	0	71	71	0	0	11	11
CUTHBERT/AMY/R		0	0	88	88	0	0	13	13
DYKE/JOHN/T		2	2	87	91	0	0	6	6
GAUNTNER/TIMOTHY/M		0	0	69	69	0	0	7	7
GONZALEZ/TRACEY/		0	0	116	116	0	0	7	7
HALL/STEPHANIE/N		0	1	68	69	0	0	11	11
HIPPLEY/KEVIN/		0	0	73	73	0	0	8	8
JACKSON/JIM/L		0	0	108	108	0	0	10	10
KLEIN/MONICA/		0	0	87	87	0	0	7	7
LUCAS/PAUL/		55	47	0	102	2	4	0	6
OLSZTYN/CHRISTOPHER/E		0	0	94	94	0	0	9	9
WEISS/CAROL/		48	51	0	99	4	0	0	4
TOTAL		105	101	1014	1220	6	4	107	117
COMBINED TOTAL	337								

OFFICE OF THE MAGISTRATES MAG MONTHLY HEARING TOTALS Reporting Period: October 2008

DATE: 01/07/2009

TIME: 09:30 AM

PAGE: 1 CMSR3146

05.50 1111		reporting renous octobe	1 2000
		Monthly Hearing Total	927
AUGUSTYN			
Default Hearings	50		
Tax Hearings	0		
Pretrials	19		
TOTAL:	69		
BAKER			
Default Hearings	63		
Tax Hearings	0		
Pretrials	9		
TOTAL:	72		
BANKS			
Default Hearings	0		
Tax Hearings	0		
Pretrials	1		
TOTAL:	1		
BUCHA			
Default Hearings	40		
Tax Hearings	0		
Pretrials	18		
TOTAL:	58		
CUTHBERT			
Default Hearings	91		
Tax Hearings	0		
Pretrials	18		
TOTAL:	109		
DYKE			
Default Hearings	27		
Tax Hearings	0		
Pretrials	13		
TOTAL	40		
TOTAL:	40		
GAUNTNER			
Default Hearings	72		
Tax Hearings	0		
Pretrials	18		
TOTAL:	90		
GONZALEZ			
Default Hearings	61		
Tax Hearings	0		
Pretrials	2		
TOTAL:	63		
HIPPLEY			
Default Hearings	91		
Tax Hearings	0		
Pretrials	3		
TOTAL:	94		
JACKSON			
Default Hearings	78		
Tax Hearings	0		
Pretrials	16		

OFFICE OF THE MAGISTRATES MAG MONTHLY HEARING TOTALS

DATE: 01/07/2009 MAG MONTHLY HEARING TOT TIME: 09:30 AM Reporting Period: October 2008

PAGE: 2 CMSR3146

		•		
TOTAL:	94			×
KLEIN				
Default Hearings	103			
Tax Hearings	0			
Pretrials	8			
TOTAL:	111			
LUCAS				
Default Hearings	2			
Tax Hearings	37			
Pretrials	12			
TOTAL:	51			
OLSZTYN				
Default Hearings	16			
Tax Hearings	0			
Pretrials	12			
TOTAL:	28			
WEISS				
Default Hearings	9			
Tax Hearings	32			
Pretrials	6			
- 4 - 44.444.0				
TOTAL:	47			

DATE: 01/07/2009 TIME: 9:31 AM Office of the Magistrates Magistrate's Monthly Case Load MONTH: OCTOBER 2008

PAGE: 1 CMSR3147

Aggistrate Name	Non Tax Total	Ta	x Cert.	Tax Treas.	Total Ta	Total Cases
AUGUSTYN	267	MOI	1	0	1	268
AKER	506		0	0	0	506
UCHA	336		0	0	0	336
UTHBERT	461		0	0	0	461
YKE	403		6	6	12	415
AUNTNER	390		0	0	0	390
ONZALEZ	592		0	0	0	592
ALL	529		3	11	14	543
PPLEY	719		0	0	0	719
CKSON	614		0	0	0	614
LEIN	608		0	0	0	608
JCAS	4		155	271	426	430
LSZTYN	448		0	1	1	449
EISS	4		117	240	357	361
Non Tax	Total: 5881	Cert.Tax Total:	282 Tax	Treas. Total: 529	Total Tax: 811	Total Cases: 6692

Report CMSR1062 - Judicial Foreclosure Statistics by Judge

Report CMSR1062 provides a list of judicial foreclosure case activity for each Judge. The report identifies how many cases were pending at the beginning of the period. The new cases filed and cases that were transferred in or reactivated are added to the number pending at the beginning of the period. It then shows the type and number of terminations for the period. The total terminations are subtracted from the total pending which provides the pending at the end of the period.

DATE: 01/07/2009 TIME: 09:22 AM

FRIEDMAN, STUART A

Foreclosure Statistics by Judge Reporting Period: October 2008

PAGE: 1 CMSR1062

Judge							
	at Beg of Period 194		New Cases Filed 34	Cases Tra	nsferred In / Reactiv 6	rated	Total 234
Terminations	Bankruptcy 0	Default 23	RefVacated 0	Court Trial 0	Dismiss 20	Other 6	Total 49
					Total Pending at E	and of Period	185
	at Beg of Period 213		New Cases Filed 37	Cases Tra	nsferred In / Reactiv 7	vated	Total
Terminations	Bankruptcy 0	Default 24	RefVacated 0	Court Trial	Dismiss 9	Other 4	Total
					Total Pending at E	and of Period	220
CALLAHAN, KENNETH R Pending at Beg of Period 288			New Cases Filed 20	Cases Tra	nsferred In / Reactiv 4	vated	Total 312
Terminations Bankru	Bankruptcy 4	Default 33	RefVacated 0	Court Trial 0	Dismiss 13	Other 8	Total 58
					Total Pending at E	and of Period	254
CORRIGAN, BRIAN J Pending a	at Beg of Period 237		New Cases Filed 31	Cases Transferred In / Reactivated 4			Total
1 erminations	Bankruptcy 0	Default 18	RefVacated 0	Court Trial 0	Dismiss 7	Other 7	Total
					Total Pending at E	and of Period	240
CORRIGAN, PETER J Pending a Terminations	at Beg of Period 194		New Cases Filed 35	Cases Tra	nsferred In / Reactiv	vated	Total
1 emmauons	Bankruptcy 4	Default 20	RefVacated 0	Court Trial 0	Dismiss 13	Other 3	Total
					Total Pending at E	and of Period	195
DONNELLY, MICHAE Pending a Terminations	L P at Beg of Period 261		New Cases Filed 29	Cases Tra	Total 295		
Temmations	Bankruptcy 8	Default 18	RefVacated 0	Court Trial 0	Dismiss 10	Other 1	Total
					Total Pending at E	and of Period	258
	YN B at Beg of Period 179		New Cases Filed 28	Cases Tra	nsferred In / Reactiv	vated	Total
Terminations	Bankruptcy 2	Default 9	RefVacated 0	Court Trial 0	Dismiss 13	Other 1	Total
					Total Pending at E	and of Period	188

DATE: 01/07/2009 TIME: 09:22 AM

MASON, LANCE T

Foreclosure Statistics by Judge Reporting Period: October 2008

PAGE: 2 CMSR1062

Judge							
	g at Beg of Period 278		New Cases Filed 31	Cases Tra	nsferred In / Reactiv 5	rated	Total 314
Terminations	Bankruptcy 5	Default 14	RefVacated 0	Court Trial	Dismiss 8	Other 1	Total 28
					Total Pending at E	nd of Period	286
	g at Beg of Period 241		New Cases Filed 37	Cases Tra	nsferred In / Reactiv 7	vated	Total 285
Terminations	Bankruptcy 3	Default 21	RefVacated 0	Court Trial	Dismiss 7	Other 9	Total 40
					Total Pending at E	and of Period	245
GALLAGHER, EILEEN A Pending at Beg of Period 148 Terminations			New Cases Filed 41	Cases Tra	nsferred In / Reactiv 5	vated	Total 194
Terminations	Bankruptcy 2	Default 17	RefVacated 0	Court Trial 0	Dismiss 19	Other 3	Total 41
	80				Total Pending at E	and of Period	153
GALLAGHER, EILEEN T Pending at Beg of Period 202 Terminations Bankruptcy 2			New Cases Filed 35	Cases Transferred In / Reactivated 15			Total 252
		Default 9	RefVacated 0	Court Trial 0	Dismiss 11	Other 26	Total 48
					Total Pending at E	and of Period	204
GALLAGHER, HOLL Pending Terminations	IE L g at Beg of Period 187		New Cases Filed 27	Cases Tra	nsferred In / Reactiv 7	vated	Total 221
Temmadons	Bankruptcy 5	Default 18	RefVacated 0	Court Trial 0	Dismiss 12	Other 9	Total 44
					Total Pending at E	and of Period	177
GAUL, DANIEL Pending Terminations	g at Beg of Period 269		New Cases Filed 36	Cases Tra	nsferred In / Reactiv 5	vated	Total 310
Terminations	Bankruptcy 0	Default 16	RefVacated 0	Court Trial 0	Dismiss 4	Other 10	Total
					Total Pending at E	and of Period	280
	DITH g at Beg of Period 244		New Cases Filed 25	Cases Tra	nsferred In / Reactiv 6	vated	Total 275
Terminations	Bankruptcy 6	Default 24	RefVacated 0	Court Trial 0	Dismiss 14	Other 3	Total 47
					Total Pending at E	nd of Period	228

DATE: 01/07/2009 TIME: 09:22 AM Foreclosure Statistics by Judge Reporting Period: October 2008

PAGE: 3 CMSR1062

Judge 							
Pending at Beg of Period 219			New Cases Filed 42	Cases Tra	Total 267		
Terminations	Bankruptcy 4	Default 13	RefVacated 0	Court Trial	Dismiss 13	Other 7	Total
					Total Pending at E	nd of Period	230
	at Beg of Period 215		New Cases Filed 34	Cases Tra	nsferred In / Reactiv 6	rated	Total 255
Terminations	Bankruptcy 2	Default 20	RefVacated 0	Court Trial 0	Dismiss 8	Other 8	Total
					Total Pending at E	nd of Period	217
MCCAFFERTY, BRIDGET M Pending at Beg of Period 144			New Cases Filed 33	Cases Tra	nsferred In / Reactiv	rated	Total 180
Terminations	Bankruptcy 1	Default 23	RefVacated 0	Court Trial 0	Dismiss 6	Other 7	Total 37
					Total Pending at E	nd of Period	143
MCCORMICK, TIMOTHY Pending at Beg of Period 151 Terminations			New Cases Filed Cases Transferred In / Reactivated 37 4		rated	Total 192	
Terminations	Bankruptcy 1	Default 21	RefVacated 0	Court Trial 0	Dismiss 6	Other 1	Total 29
					Total Pending at End of Period		163
	NCY R ling at Beg of Period New Cases Filed Cases Transferred In / Reactivated 58 4 2		Total 64				
Terminations	Bankruptcy 0	Default 1	RefVacated 0	Court Trial 0	Dismiss 3	Other	Total 5
					Total Pending at E	nd of Period	59
MCGINTY, TIMOTHY Pending Terminations	Y J g at Beg of Period 192	New Cases Filed 29		Cases Transferred In / Reactivated 9			Total 230
Terminations	Bankruptcy 5	Default 10	RefVacated 0	Court Trial 0	Dismiss 11	Other 19	Total 45
					Total Pending at E	nd of Period	185
MCMONAGLE, RICHARD J Pending at Beg of Period 212			New Cases Filed 37	Cases Tra	nsferred In / Reactiv	rated	Total 252
Terminations	Bankruptcy 0	Default 23	RefVacated 0	Court Trial	Dismiss 10	Other 8	Total 41
					Total Pending at E	nd of Period	211

DATE: 01/07/2009 TIME: 09:22 AM

SUSTER, RONALD

Foreclosure Statistics by Judge Reporting Period: October 2008

PAGE: 4 CMSR1062

Judge								
	Beg of Period 225		New Cases Filed 33	Cases Tra	nsferred In / Reactiv	rated	Total 261	
Terminations	Bankruptcy 0	Default 10	RefVacated 0	Court Trial 0	Dismiss 17	Other 4	Total	
					Total Pending at E	nd of Period	230	
	Beg of Period 207		New Cases Filed 24	Cases Tra	nsferred In / Reactiv	rated	Total 234	
Terminations	Bankruptcy 2	Default 30	RefVacated 0	Court Trial 0	Dismiss 7	Other 12	Total	
					Total Pending at E	nd of Period	183	
RUSSO, JOHN J Pending at Beg of Period 192 Terminations			New Cases Filed 32	Cases Tra	nsferred In / Reactiv 2	rated	Total 226	
	Bankruptcy 5	Default 19	RefVacated 0	Court Trial 0	Dismiss 13	Other 4	Total 41	
	Total Pending at End of Period		nd of Period	185				
RUSSO, JOSEPH D Pending at Beg of Period 208 Terminations Bankruptcy 5			New Cases Filed 28	Cases Tra	vated	Total 243		
		Default 26	RefVacated 0	Court Trial	Dismiss 25	Other 6	Total 62	
					Total Pending at E	and of Period	181	
	Beg of Period 176		New Cases Filed 26	Cases Tra	Cases Transferred In / Reactivated 3			
Terminations	Bankruptcy 1	Default 23	RefVacated 0	Court Trial 0	Dismiss 12	Other 7	Total	
					Total Pending at E	and of Period	162	
	ARET Beg of Period 118		New Cases Filed 31	Cases Tra	nnsferred In / Reactiv 2	rated	Total 151	
Terminations	Bankruptcy 1	Default 20	RefVacated 0	Court Trial 0	Dismiss 10	Other 9	Total	
					Total Pending at E	nd of Period	111	
	RICKI Beg of Period 219		New Cases Filed 30	Cases Tra	nnsferred In / Reactiv 7	rated	Total 256	
Terminations	Bankruptcy 1	Default 10	RefVacated 0	Court Trial 0	Dismiss 6	Other 4	Total	
					Total Pending at E		235	

DATE: 01/07/2009 TIME: 09:22 AM Foreclosure Statistics by Judge Reporting Period: October 2008

PAGE: 5 CMSR1062

Judge								
Pending at Beg of Period 215		New Cases Filed 38	Cases Tra	Cases Transferred In / Reactivated 3				
Terminations Bankruptcy 5	Default 12	RefVacated 0	Court Trial 1	Dismiss 12	Other 5	Total 35		
				Total Pending at E	and of Period	221		
UTULA, JOHN D Pending at Beg of Period 277 Terminations		New Cases Filed 35	Cases Tra	nsferred In / Reactiv	vated	Total		
Bankruptcy 1	Default 5	RefVacated 0	Court Trial 0	Dismiss 5	Other 2	Total		
				Total Pending at E	and of Period	300		
UTULA, KATHLEEN ANN Pending at Beg of Period 170		New Cases Filed 36	Cases Tra	Cases Transferred In / Reactivated		Total 209		
Terminations Bankruptcy 1	Default 17	RefVacated 0	Court Trial 0	Dismiss 10	Other 7	Total		
				Total Pending at E	and of Period	174		
YNENBERG, JOAN Pending at Beg of Period New Cases Filed Cases Transferred In / Reactivated 226 36 6					vated	Total 268		
Terminations Bankruptcy 2	Default 12	RefVacated 0	Court Trial 0	Dismiss 11	Other 6	Total		
				Total Pending at E	and of Period	237		
ERRY, STEVEN J Pending at Beg of Period 199 Terminations		New Cases Filed 36	Cases Tra	Cases Transferred In / Reactivated 5		Total 240		
Bankruptcy 4	Default 16	RefVacated 0	Court Trial 0	Dismiss 12	Other 1	Total		
				Total Pending at E	End of Period	207		
TLLANUEVA, JOSE` A Pending at Beg of Period 238		New Cases Filed 33	Cases Tra	insferred In / Reactiv 7	vated	Total 278		
Terminations Bankruptcy 1	Default 16	RefVacated 0	Court Trial 0	Dismiss 8	Other 4	Total		
				Total Pending at E	End of Period	249		

Monthly Summary

MONTHLY SUMMARY October 2008

		AS	SIGNI	ED	JUR	Y TRL	ALS			PEN	DING	!	+
NAME	PEND	CV	CR	TOTAL	CV	CR :	TOTAL	DISP	CV	FR	CR	TOTAL	_
Dick Ambrose	708	96	49	145	1	2	3	181	330	182	160	672	+ 36
Janet R. Burnside	664	106	47	153	2	1	3	122	331	222	142	695	- 31
Kenneth R. Callahan	805	91	55	146	2	1	3	179	356	283	133	772	+ 33
Brian J. Corrigan	842	94	46	140	0	2	2	159	416	239	168	823	+ 19
Peter J. Corrigan	677	96	48	144	1	4	5	157	323	214	127	664	+ 13
Michael P. Donnelly	731	98	45	143	0	2	2	167	341	269	97	707	+ 24
Carolyn B. Friedland	721	97	46	143	1	5	6	146	332	202	184	718	+ 3
Stuart A. Friedman	859	100	47	147	1	0	1	128	353	297	228	878	- 19
Nancy A. Fuerst	674	98	46	144	0	3	3	154	301	244	119	664	+ 10
Eileen A. Gallagher	738	103	45	148	0	1	1	154	396	190	146	732	+6
Eileen T. Gallagher	711	109	42	151	1	1	2	186	343	202	131	676	+ 35
Hollie L. Gallagher	660	94	51	145	1	1	2	170	305	180	150	635	+ 25
Daniel Gaul	842	102	50	152	1	0	1	156	328	301	209	838	+ 4
Judith Kilbane Koch	815	99	51	150	0	0	0	168	421	228	148	797	+ 18
Lance T. Mason	751	102	48	150	0	0	0	144	365	227	165	757	- 6
David T. Matia	637	95	47	142	0	1	1	160	305	216	98	619	+ 18
Bridget M. McCafferty	363	101	39	140	0	0	0	135	152	130	86	368	- 5
Timothy McCormick	689	95	57	152	0	4	4	124	414	163	140	717	- 28
Nancy R. McDonnell	151	26	12	38	0	0	0	27	71	66	25	162	- 11
Timothy J. McGinty	630	100	45	145	0	4	4	158	313	242	62	617	+ 13
Richard J. McMonagle	759	95	36	131	0	0	0	131	419	212	128	759	0
Timothy E. McMonagle	700	99	49	148	0	1	1	127	358	230	133	721	- 21
John P. O'Donnell	604	94	35	129	0	2	2	157	279	183	114	576	+ 28
John J. Russo	597	96	46	142	1	0	1	153	319	183	84	586	+ 11
Joseph D. Russo	895	101	50	151	1	1	2	193	369	179	305	853	+ 42
Michael J. Russo	656	95	39	134	1	0	1	148	317	161	164	642	+ 14
Nancy Margaret Russo	424	97	37	134	0	1	1	138	225	130	65	420	+ 4
Shirley Strickland Saffold	747	101	64	165	1	2	3	160	305	235	212	752	- 5
Ronald Suster	729	93	56	149	0	1	1	155	294	223	206	723	+ 6
John D. Sutula	863	96	68	164	0	3	3	98	404	298	227	929	- 66
Kathleen Ann Sutula	556	99	44	143	0	1	1	126	273	172	128	573	- 17
Joan Synenberg	853	104	49	153	0	1	1	161	427	263	155	845	+ 8
Steven J. Terry	797	100	46	146	0	4	4	140	358	210	235	803	- 6
José A. Villanueva	833	96	44	140	1	1	2	119	442	271	. 141	854	- 21

Year to Date Summary

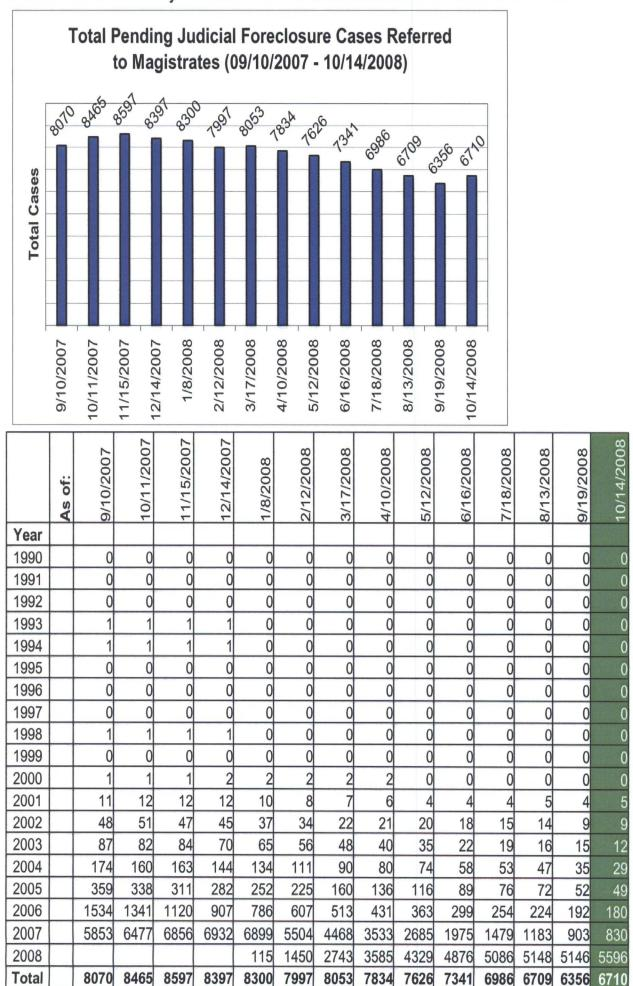
SUMMARY FOR THE COURT January - October 2008

		AS	SSIGN	ED	JUK	Y TRL	ALS			PEN	DING	!	+
NAME	PEND	CV	CR	TOTAL	CV	CR	TOTAL	DISP	CV	FR	CR	TOTAL	-
Dick Ambrose	798	948	535	1483	5	16	21	1609	330	182	160	672	+ 126
Janet R. Burnside	785	918	474	1392	6	11	17	1482	331	222	142	695	+ 90
Kenneth R. Callahan	840	916	493	1409	4	8	12	1477	356	283	133	772	+ 68
Brian J. Corrigan	926	918	448	1366	9	5	14	1469	416	239	168	823	+ 103
Peter J. Corrigan	800	940	484	1424	9	18	27	1560	323	214	127	664	+ 136
Michael P. Donnelly	754	930	567	1497	2	17	19	1544	341	269	97	707	+ 47
Carolyn B. Friedland	758	933	490	1423	5	9	14	1463	332	202	184	718	+ 40
Stuart A. Friedman	841	924	577	1501	4	3	7	1464	353	297	228	878	- 37
Nancy A. Fuerst	717	918	494	1412	3	8	11	1465	301	244	119	664	+ 53
Eileen A. Gallagher	825	927	459	1386	4	8	12	1479	396	190	146	732	+ 93
Eileen T. Gallagher	718	1065	433	1498	6	22	28	1540	343	202	131	676	+ 42
Hollie L. Gallagher	767	933	470	1403	9	13	22	1535	305	180	150	635	+ 132
Daniel Gaul	989	907	547	1454	5	8	13	1605	328	301	209	838	+ 151
udith Kilbane Koch	943	926	458	1384	2	6	8	1530	421	228	148	797	+ 146
ance T. Mason	937	952	417	1369	5	5	10	1549	365	227	165	757	+ 180
avid T. Matia	765	927	476	1403	5	12	17	1549	305	216	98	619	+ 146
Bridget M. McCafferty	453	927	401	1328	7	17	24	1413	152	130	86	368	+ 85
imothy McCormick	642	921	479	1400	5	22	27	1325	414	163	140	717	- 75
lancy R. McDonnell	203	232	159	391	2	8	10	432	71	66	25	162	+ 41
imothy J. McGinty	690	1042	466	1508	1	26	27	1581	313	242	62	617	+ 73
Richard J. McMonagle	751	911	480	1391	0	4	4	1383	419	212	128	759	- 8
imothy E. McMonagle	796	933	447	1380	3	4	7	1455	358	230	133	721	+ 75
ohn P. O'Donnell	721	899	376	1275	3	16	19	1420	279	183	114	576	+ 145
ohn J. Russo	627	923	427	1350	4	8	12	1391	319	183	84	586	+ 41
oseph D. Russo	911	928	482	1410	6	5	11	1468	369	179	305	853	+ 58
lichael J. Russo	763	926	497	1423	5	14	19	1544	317	161	164	642	+ 121
lancy Margaret Russo	494	926	426	1352	3	4	7	1426	225	130	65	420	+ 74
hirley Strickland Saffold	809	928	546	1474	5	16	21	1531	305	235	212	752	+ 57
onald Suster	732	922	483	1405	8	14	22	1414	294	223	206	723	+9
ohn D. Sutula	834	924	562	1486	6	21	27	1391	404	298	227	929	- 95
athleen Ann Sutula	625	946	424	1370	2	18	20	1422	273	172	128	573	+ 52
oan Synenberg	922	903	526	1429	4	9	13	1506	427	263	155	845	+ 77
teven J. Terry	801	931	480	1411	1	19	20	1409	358	210	235	803	- 2
osé A. Villanueva	899	912	431	1343	6	16	22	1388	442	271	141	854	+ 45
TOTALS	25836	31016	15914	46930	154	410	564	49219	11285	7247	5015	23547	+ 228

Corrections/Adjustments

Corrections / Adjustments

There was an error in the *Total Pending Judicial Foreclosure Cases Referred to Magistrates* for the Month of September 2008. Active cases that were referred to Foreclosure Mediation were erroneously excluded from the total. Below are the corrected charts.



Corrections / Adjustments

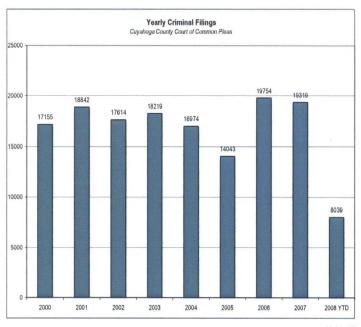
There was an error in the Yearly Criminal Filings and Clearance Rate statistics for the Months of May and June 2008.

Criminal cases that were transferred in, reactivated or redesignated were not included in the calculation for *Yearly Criminal Filings* total. Consequently, the *Clearance Rate* was affected as well.

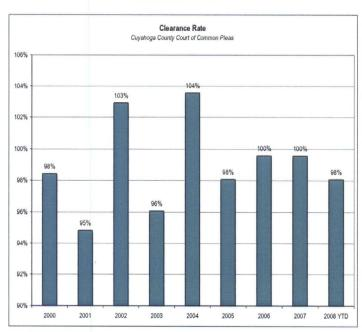
The following charts reflect the corrected numbers.

MAY 2008

Newly Filed, Re-Activated And Transferred In Cases

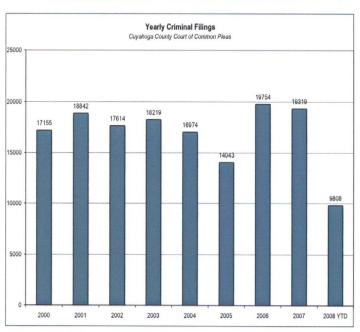


Clearance Rate

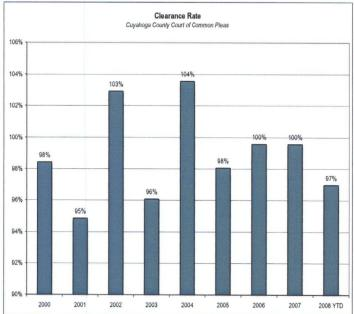


JUNE 2008

Newly Filed, Re-Activated And Transferred In Cases

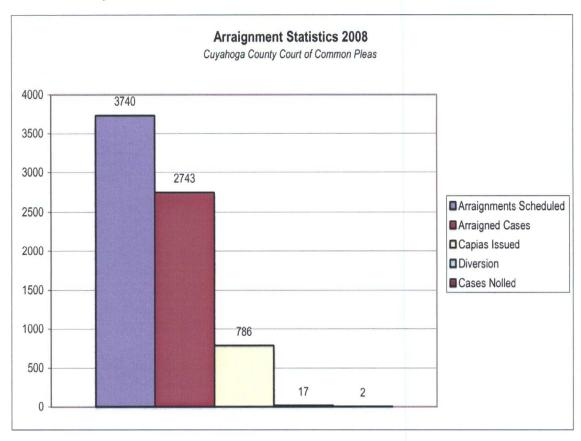


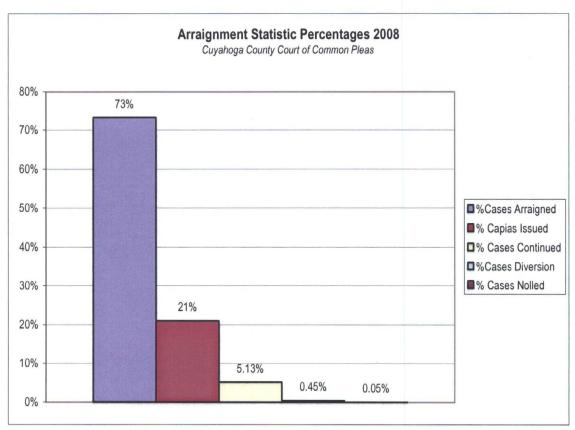
Clearance Rate



Corrections / Adjustments

There was an error in the Arraignment Statistics reported February 2008. Month to date figures were entered instead of year to date figures. The corrected charts below reflect year to date figures for February 2008.





Corrections / Adjustments

There was an error in the data reported on page 20 of the Statistics Report for December 2007. The error existed in the Total field of the chart for New Tax Judicial Foreclosure Filings by Month for Year 2007.

The chart on the left reflects the error. The chart on the right reflects the correction.

Month	# Filings	Month	# Filings
Jan-07	213	Jan-07	213
Feb-07	113	Feb-07	113
Mar-07	169	Mar-07	169
Apr-07	137	Apr-07	137
May-07	90	May-07	90
Jun-07	89	Jun-07	89
Jul-07	99	Jul-07	99
Aug-07	225	Aug-07	225
Sep-07	138	Sep-07	138
Oct-07	79	Oct-07	79
Nov-07	107	Nov-07	107
Dec-07	57	Dec-07	57
Avg	126	Avg	126
Total	1459	Total	1516

The graph is correct. It does not show a yearly total so it was not impacted by the error.

