

Statistics Report September 2008

Nancy R. McDonnell
Administrative and Presiding Judge

TABLE OF CONTENTS

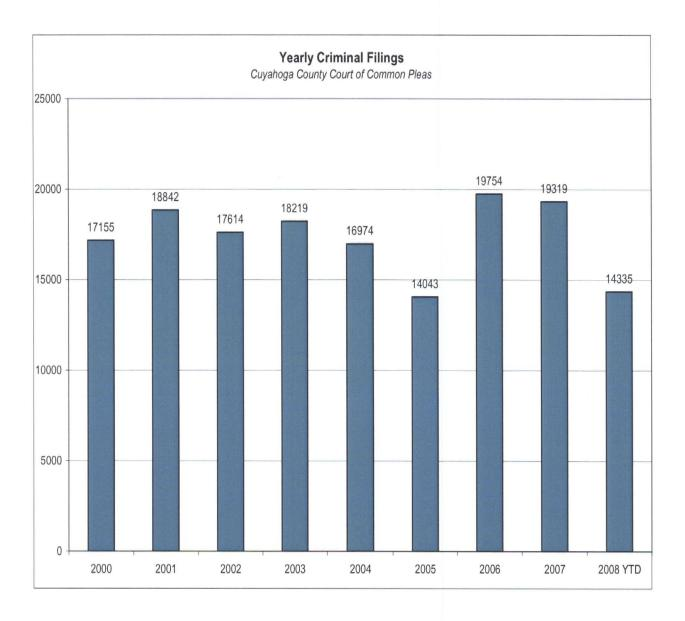
A !		101	4 .	4 8
('PIP	ning	I Sto	TIC	TICC
GIII	IIIIIa	ıl Sta	1113	1163
VIII	111114	1 0 60	110	

Newly Filed, Re-Activated And Transferred In Cases	4
Yearly Criminal Terminations	
Pending Criminal Cases End of Period	
Clearance Rate	7
Arrest to Disposition Timeline	8
Average Arrest to Disposition Timeline (Jail Cases)	9
Average Arrest to Disposition timeline (Non-Jail Cases)	10
Average Arrest to disposition Timeline (Jail and Non-Jail Cases)	11
Arraignment Statistics	12
Foreclosure Statistics	
Total Pending Judicial Foreclosure Cases Referred to Magistrates (A)	14
Total Pending Judicial Foreclosure Cases Referred to Magistrates (B)	15
Pending Tax Lien & Certificate Cases Referred to Magistrates (A)	16
Pending Tax Lien & Certificate Cases Referred to Magistrates (B)	
Percentage of Pending Judicial Foreclosure Cases By Filing Year	18
Judicial Foreclosure Clearance Rate Year 2006	19
Judicial Foreclosure Clearance Rate Year 2007	20
Judicial Foreclosure Clearance Rate Year 2008	21
Avg. Number of Days to Disp. (Excl. Bank. Stays & Tax Lien & Tax Cert.)	22
Avg. Number of Days to Disp. (Excl. Bank. Stays & Incl. Tax Lien & Tax Cert.)	23
Total New Judicial Foreclosure Filings	24
New Marsh of Lien./Quiet Title/Partition Filings by Month for 2006 – 2008 YTD	25
New Tax Lien & Certificate Filings by Month for Year 2006 – 2008 YTD	26
Total New Judicial Foreclosure Filings by Month for Year 2006 – 2008	27
Magistrate's Monthly Report	28
Report CMSR1062 - Judicial Foreclosure Statistics by Judge	36
Monthly Summary	43
Year to Date Summary	45
Corrections/Adjustments	47

Criminal Case Statistics

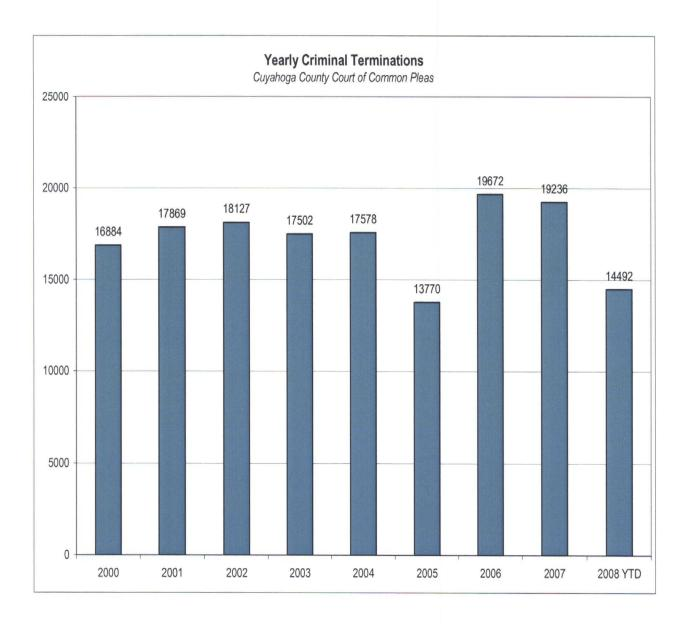
Newly Filed, Re-Activated And Transferred In Cases

The following chart is a representation of all newly filed cases in Cuyahoga County Court of Common Pleas from 2000 – September 2008. Newly filed cases are defined as having been arraigned and assigned to a Judge. Cases that are re-activated are cases where a defendant was unavailable for trial but has now become ready to proceed. Transferred cases are moved from one Judge's docket to another. This could be due to re-assignment to a mental health Judge or after additional information indicates that by Court rule, the case should have been assigned to another Judge.



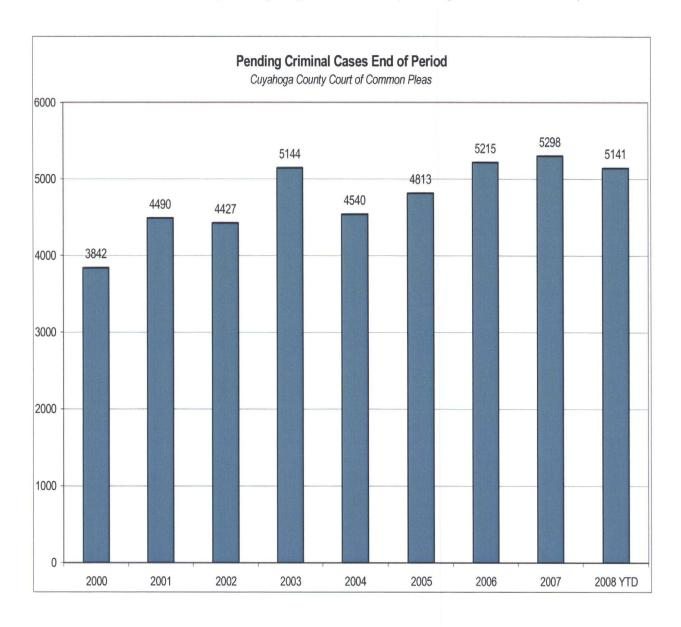
Yearly Criminal Terminations

The following chart represents the cases that have been terminated by the Court from 2000 – September 2008. These are all cases that have been terminated by trial, plea or dismissal. Also cases where a defendant has become unavailable for trial or sentencing are reported as terminated.

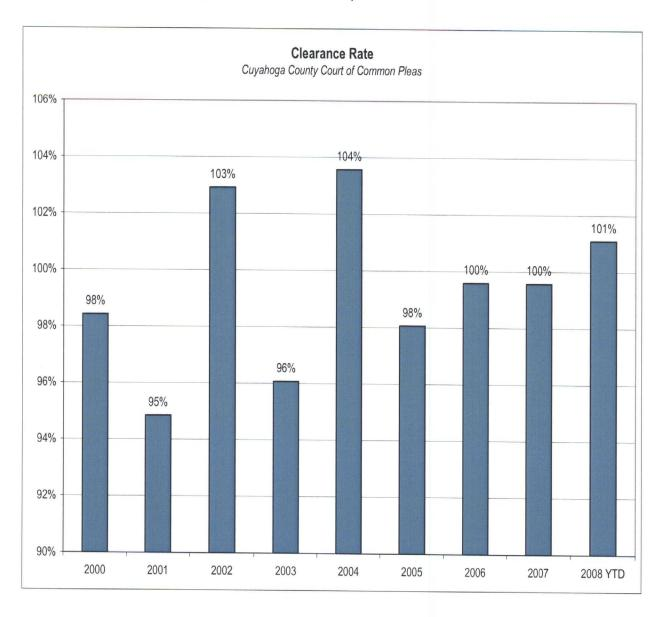


Pending Criminal Cases End of Period

The following chart represents the total number of cases pending at the end of the reporting period from 2000 – September 2008. Taking the total number of cases pending at the beginning of the period, adding all newly filed, re-activated and transferred in cases arrives at the total pending value. The total number of cases that have been terminated in the period are then subtracted from the total pending to give the value pending at the end of the period.



Clearance Rate



Arrest to Disposition Timeline

Arrest to disposition timeline is a method to measure how felony cases flow through the Cuyahoga County Criminal Justice System. By capturing how long a case takes to move from stage to stage, we can examine where problems may exist and where potential improvements in case processing can be made.

The source data was extracted from the Cuyahoga County Court of Common Pleas Case Management System. The overall population of sample data was based on cases terminated in a given month excluding cases that have gone through diversion programs. A case is defined as a defendant and all charges involved in a single incident. The time period for the extracted data is January thru September 2008.

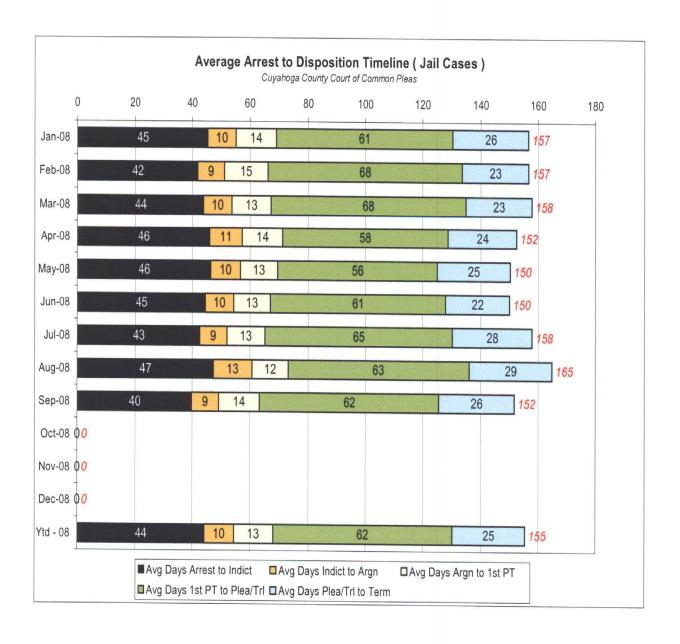
The stages examined were:

Arrest to Indictment
Indictment to Arraignment
Arraignment to 1st Pre-Trial
1st Pre-Trial to Plea/Trial
Plea/Trial to Termination

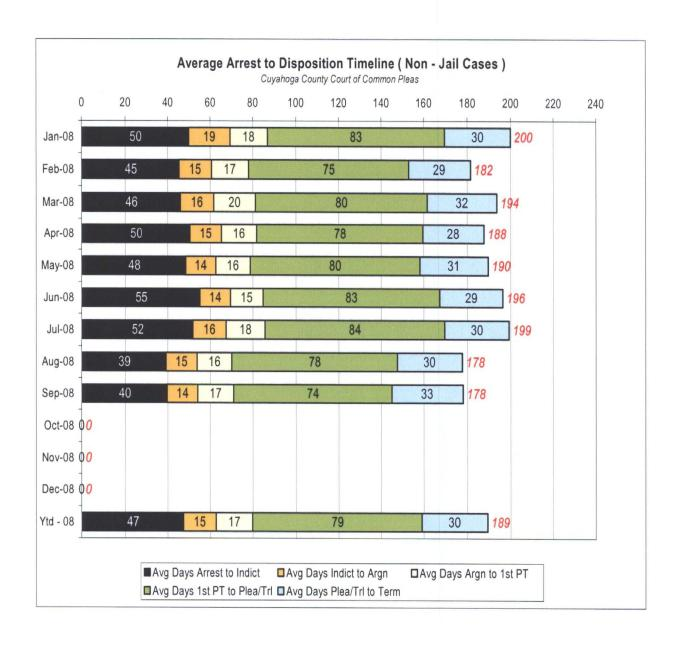
Due to the fact that each case may or may not have all of the stage date elements, a method to arrive at stage averages was applied. For a case to be included in the average for a stage there would need to be both dates for the given stage. A case would be included in the Arrest to Indictment stage if both arrest date and indictment date were available. This method was applied to each of the five stages. Next we calculated the total number of cases that met the date criteria for each of the ranges and also the total number of days between each date. To arrive at an average, the total number of days for each case in each range was calculated and divided by the total number of cases that met the date criteria. If a case had a time period or periods where the defendant was capiased or referred to the Psych Clinic, that amount of time was subtracted from the appropriate range.

The following three charts are for Jail, Non-Jail and combined Jail and Non-Jail cases. Jail and Non-Jail cases are defined by the status of the defendant at arraignment.

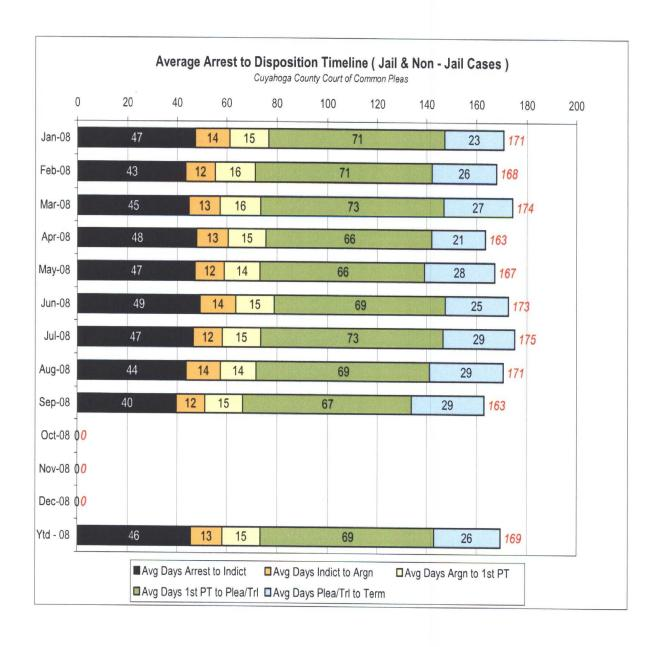
Average Arrest to Disposition Timeline (Jail Cases)



Average Arrest to Disposition timeline (Non-Jail Cases)

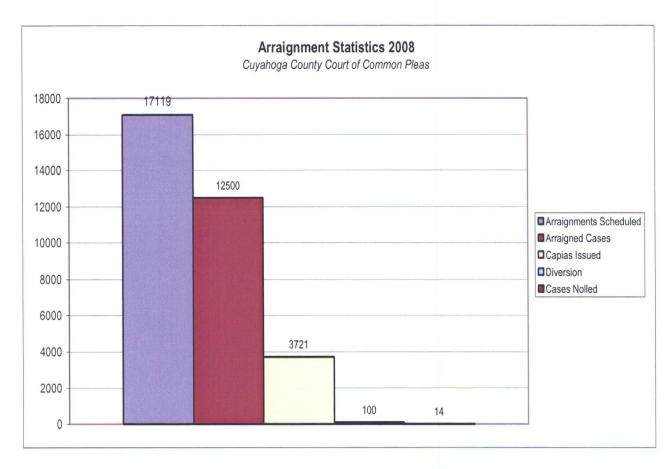


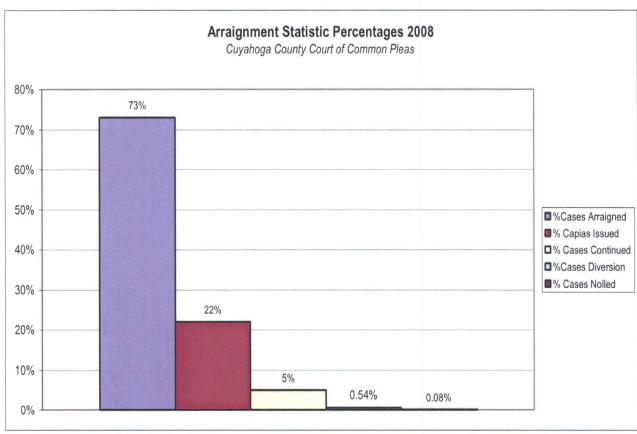
Average Arrest to disposition Timeline (Jail and Non-Jail Cases)



Arraignment Statistics

The arraignment statistics were provided by the Criminal Records Department. They are provided to give a representation of arraignment activity in the Court in 2008. These statistics include jail and non – jail arraignments.



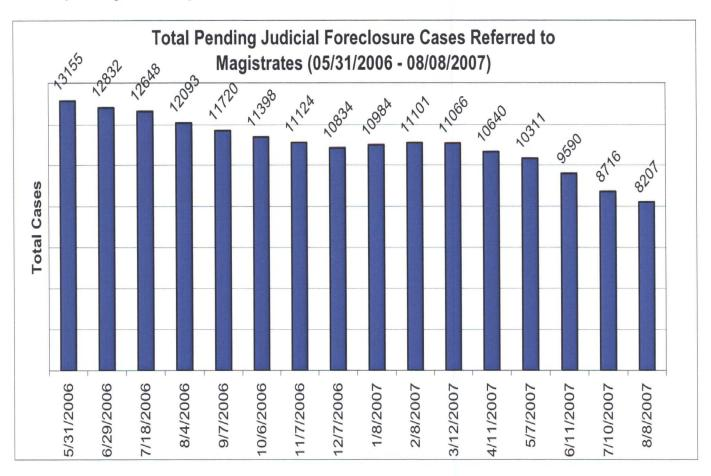


Judicial Foreclosure Statistics 1

¹ For clarification purposes, Foreclosure cases in this report are identified as Judicial Foreclosure filings (filing codes 1460 (Foreclosure Marsh. Of Lien), 1465(Tax Lien), 1466 (Tax Certificate), 1470 (Quiet Title), and 1480 (Partition)). These cases are different from Board of Revision Foreclosures, which are not reported here.

Total Pending Judicial Foreclosure Cases Referred to Magistrates (A)

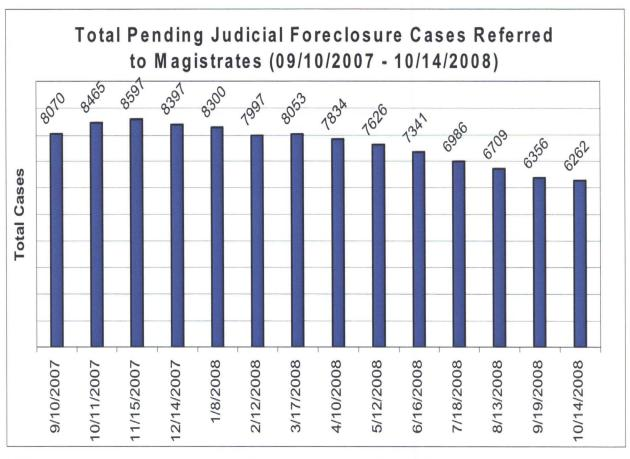
The following chart is a display of the total number of pending Judicial Foreclosure cases referred to the Magistrates on specific dates. The table below shows the number of these cases pending for each year since 1990.



	As of:	5/31/2006	6/29/2006	7/18/2006	8/4/2006	9/7/2006	10/6/2006	11/7/2006	12/7/2006	1/8/2007	2/8/2007	3/12/2007	4/11/2007	5/7/2007	6/11/2007	7/10/2007	8/8/2007
Year																	
1990		0	0	0	0	0	0	0	0	0	0	0	0	0	0	0	0
1991		0	0	0	0	0	1	1	1	1	1	1	0	0	0	0	0
1992		0	0	0	0	0	0	0	0	0	0	0	0	0	0	0	0
1993		0	0	0	0	0	0	0	0	0	0	0	0	0	0	1	1
1994		0	0	0	0	0	0	0	0	0	0	0	0	0	0	1	1
1995		0	0	1	1	1	1	1	0	0	0	0	0	0	0	0	0
1996		2	1	1	2	2	1	1	1	1	1	1	1	1	1	1	0
1997		1	1	1	0	0	0	0	0	0	0	0	0	0	0	0	0
1998		3	2	2	1	1	1	1	1	1	1	1	1	1	1	1	1
1999		13	12	12	9	9	9	6	5	4	3	1	2	1	0	0	0
2000		43	39	34	29	23	20	18	15	8	9	4	6	5	4	3	1
2001		122	107	99	87	76	70	54	49	43	37	31	28	23	15	11	9
2002		405	351	325	278	248	210	172	157	144	122	112	95	81	75	64	55
2003		702	602	549	482	414	361	304	262	238	212	197	182	159	130	105	94
2004		1788	1549	1380	1224	1047	922	802	663	552	482	435	380	331	283	224	196
2005		5653	5004	4603	4057	3529	2884	2428	1897	1611	1329	1169	945	855	712	508	418
2006		4423	5164	5641	5923	6370	6918	7336	7783	8360	7478	6591	5336	4568	3538	2588	1972
2007		0	0	0	0	0	0	0	0	21	1426	2523	3664	4286	4831	5209	5459
2008																	
Total		13155	12832	12648	12093	11720	11398	11124	10834	10984	11101	11066	10640	10311	9590	8716	8207

Total Pending Judicial Foreclosure Cases Referred to Magistrates (B)

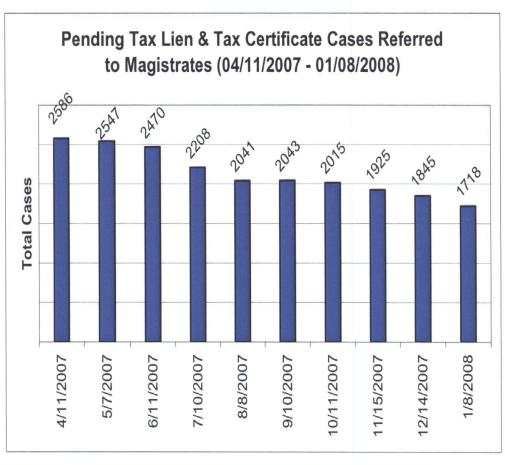
The following chart is a display of the total number of pending Judicial Foreclosure cases referred to the Magistrates on specific dates. The table below shows the number of these cases pending from each year since 1990.



	As of:	9/10/2007	10/11/2007	11/15/2007	12/14/2007	1/8/2008	2/12/2008	3/17/2008	4/10/2008	5/12/2008	6/16/2008	7/18/2008	8/13/2008	9/19/2008	10/14/2008
Year															
1990		0	0	0	0	0	0	0	0	0	0	0	0	0	0
1991		0	0	0	0	0	0	0	0	0	0	0	0	0	0
1992		0	0	0	0	0	0	0	0	0	0	0	0	0	0
1993		1	1	1	1	0	0	0	0	0	0	0	0	0	0
1994		1	1	1	1	0	0	0	0	0	0	0	0	0	0
1995		0	0	0	0	0	0	0	0	0	0	0	0	0	0
1996		0	0	0	0	0	0	0	0	0	0	0	0	0	0
1997		0	0	0	0	0	0	0	0	0	0	0	0	0	0
1998		1	1	1	1	0	0	0	0	0	0	0	0	0	0
1999		0	0	0	0	0	0	0	0	0	0	0	0	0	0
2000		1	1	1	2	2	2	2	2	0	0	0	0	0	0
2001		11	12	12	12	10	8	7	6	4	4	4	5	4	5
2002		48	51	47	45	37	34	22	21	20	18	15	14	9	8
2003		87	82	84	70	65	56	48	40	35	22	19	16	15	12
2004		174	160	163	144	134	111	90	80	74	58	53	47	35	26
2005		359	338	311	282	252	225	160	136	116	89	76	72	52	44
2006		1534	1341	1120	907	786	607	513	431	363	299	254	224	192	178
2007		5853	6477	6856	6932	6899	5504	4468	3533	2685	1975	1479	1183	903	787
2008						115	1450	2743	3585	4329	4876	5086	5148	5146	5202
Total		8070	8465	8597	8397	8300	7997	8053	7834	7626	7341	6986	6709	6356	6262

Pending Tax Lien & Certificate Cases Referred to Magistrates (A)

The following chart is a display of the number of pending tax Judicial Foreclosure cases referred to the Magistrates on specific dates. The table below shows the number of pending tax Judicial Foreclosure cases in each year since 1990.



	As of:	4/11/2007	5/7/2007	6/11/2007	7/10/2007	8/8/2007	9/10/2007	10/11/2007	11/15/2007	12/14/2007	1/8/2008
Year											
1990		0	0	0	0	0	0	0	0	0	0
1991		0	0	0	0	0	0	0	0	0	0
1992		0	0	0	0	0	0	0	0	0	0
1993		0	0	0	0	0	0	0	0	0	0
1994		0	0	0	0	0	0	0	0	0	0
1995		0	0	0	0	0	0	0	0	0	0
1996		1	1	1	1	0	0	0	0	0	0
1997		0	0	0	0	0	0	0	0	0	0
1998		1	1	1	1	1	1	1	1	1	0
1999		0	0	0	0	0	0	0	0	0	0
2000		1	1	1	1	0	0	0	0	0	0
2001		10	7	7	7	6	6	6	6	6	6
2002		45	41	37	35	33	32	31	29	28	24
2003		78	70	65	51	46	42	38	36	32	29
2004		231	203	189	148	135	122	108	104	94	83
2005		520	491	453	325	272	244	224	209	193	176
2006		1202	1150	1056	892	770	673	604	533	484	424
2007		497	582	660	747	778	923	1003	1007	1007	962
2008											14
Total		2586	2547	2470	2208	2041	2043	2015	1925	1845	1718

Pending Tax Lien & Certificate Cases Referred to Magistrates (B)

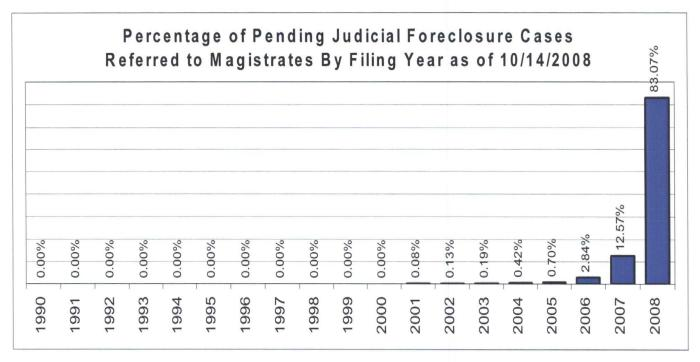
The following chart is a display of the number of pending tax Judicial Foreclosure cases referred to the Magistrates on specific dates. The table below shows the number of pending tax Judicial Foreclosure cases in each year since 1990.



	As of:	2/12/2008	3/17/2008	4/10/2008	5/12/2008	6/16/2008	7/18/2008	8/13/2008	9/19/2008	10/14/2008
Year										
1990		0	0	0	0	0	0	0	0	0
1991		0	0	0	0	0	0	0	0	0
1992		0	0	0	0	0	0	0	0	0
1993		0	0	0	0	0	0	0	0	0
1994		0	0	0	0	0	0	0	0	0
1995		0	0	0	0	0	0	0	0	0
1996		0	0	0	0	0	0	0	0	0
1997		0	0	0	0	0	0	0	0	0
1998		0	0	0	0	0	0	0	0	0
1999		0	0	0	0	0	0	0	0	0
2000		0	0	0	0	0	0	0	0	0
2001		5	4	4	4	4	4	4	3	4
2002		23	12	11	10	9	7	6	4	3
2003		26	17	14	13	8	5	3	1	0
2004		69	51	44	39	26	24	21	14	9
2005		159	104	87	73	52	42	35	22	17
2006		344	274	219	175	136	118	95	70	60
2007		791	654	532	424	350	304	262	211	193
2008		95	127	213	262	306	381	424	401	408
Total		1512	1243	1124	1000	891	885	850	726	694

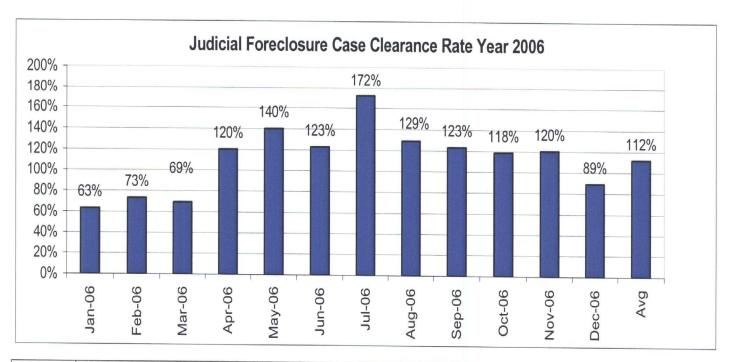
Percentage of Pending Judicial Foreclosure Cases By Filing Year

The following chart is a representation of the total number of pending Judicial Foreclosure cases by filing year expressed as a percentage on a specific date. The table below is the supporting data for this chart.



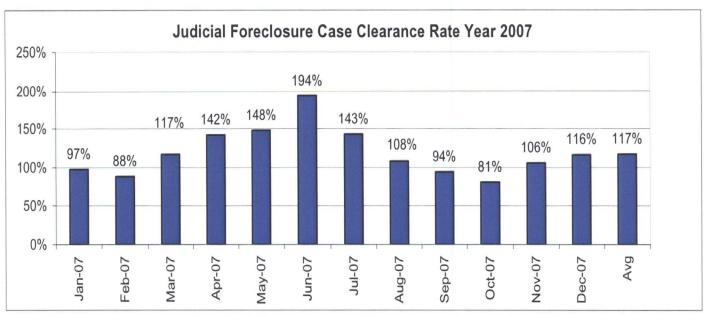
	As of:	9/19/2008	% of Total
Year			
1990		0	0.00%
1991		0	0.00%
1992		0	0.00%
1993		0	0.00%
1994		0	0.00%
1995		0	0.00%
1996		0	0.00%
1997		0	0.00%
1998		0	0.00%
1999		0	0.00%
2000		0	0.00%
2001		5	0.08%
2002		8	0.13%
2003		12	0.19%
2004		26	0.42%
2005		44	0.70%
2006		178	2.84%
2007		787	12.57%
2008		5202	83.07%
Total		6262	100.00%

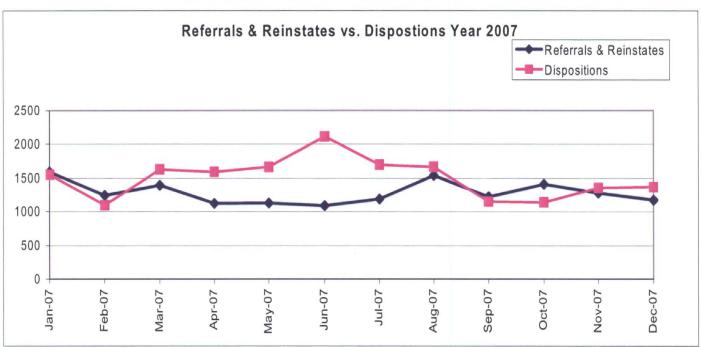
Judicial Foreclosure Clearance Rate Year 2006



	Referrals & Reinstates	Dispositions	Clearance Rate
Jan-06	1173	743	63%
Feb-06	1275	933	73%
Mar-06	1439	996	69%
Apr-06	997	1198	120%
May-06	1173	1643	140%
Jun-06	1205	1482	123%
Jul-06	970	1669	172%
Aug-06	1252	1616	129%
Sep-06	1246	1537	123%
Oct-06	1367	1619	118%
Nov-06	1352	1624	120%
Dec-06	1343	1193	89%
Avg	1233	1354	112%
Total	14792	16253	

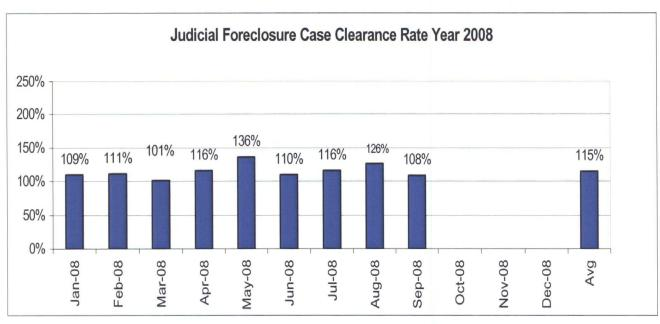
Judicial Foreclosure Clearance Rate Year 2007

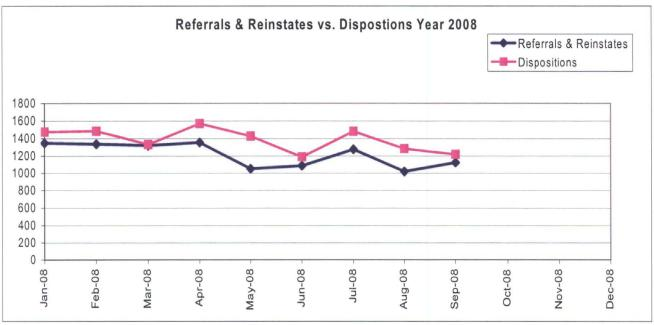




	Referrals & Reinstates	Dispositions	Clearance Rate
Jan-07	1591	1550	97%
Feb-07	1242	1095	88%
Mar-07	1393	1628	117%
Apr-07	1123	1592	142%
May-07	1126	1663	148%
Jun-07	1088	2109	194%
Jul-07	1187	1695	143%
Aug-07	1541	1666	108%
Sep-07	1222	1150	94%
Oct-07	1410	1138	81%
Nov-07	1280	1354	106%
Dec-07	1173	1365	116%
Avg	1281	1500	117%
Total	15376	18005	

Judicial Foreclosure Clearance Rate Year 2008

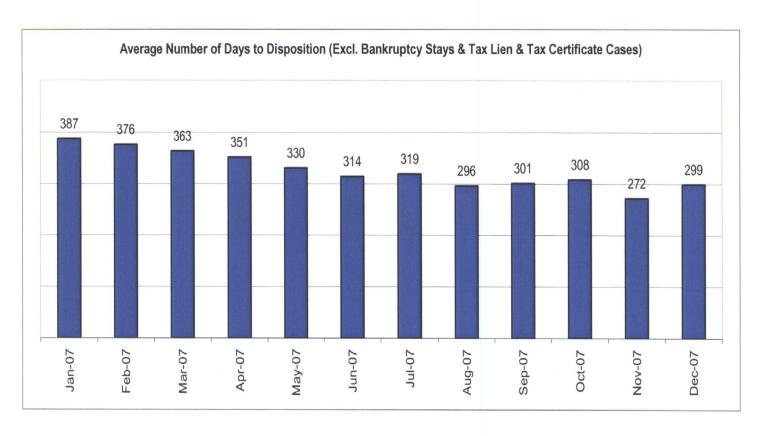


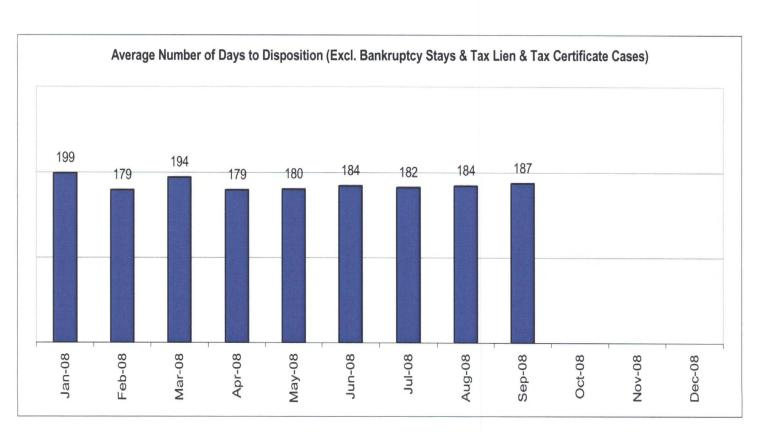


	Referrals & Reinstates	Dispositions	Clearance Rate
Jan-08	1346	1473	109%
Feb-08	1335	1483	111%
Mar-08	1317	1330	101%
Apr-08	1353	1567	116%
May-08	1048	1425	136%
Jun-08	1084	1188	110%
Jul-08	1276	1479	116%
Aug-08	1017	1283	126%
Sep-08	1121	1215	108%
Oct-08			
Nov-08			
Dec-08			
Avg	1211	1383	115%
Total	10897	12443	

Avg. Number of Days to Disp. (Excl. Bank. Stays & Tax Lien & Tax Cert.)

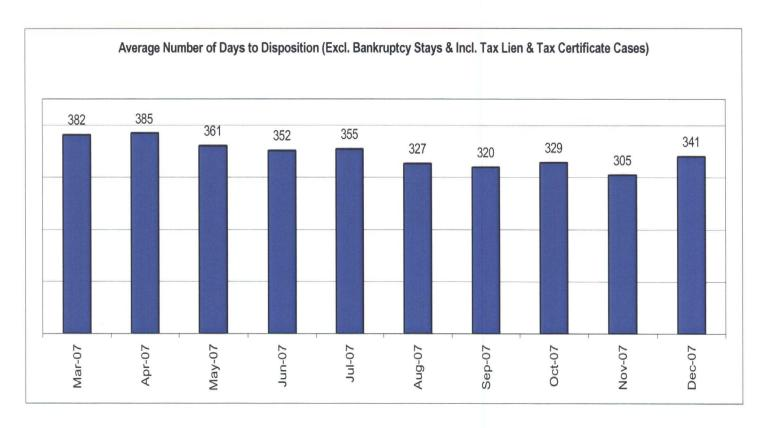
The average number of days to disposition is the number of days from filing to a final disposition entry being filed with the Clerk of Court. The data sample is based on all judicial foreclosure cases terminated by decree or dismissal (cases terminated by bankruptcy are not included) in a month. Each case is examined to determine the number of days between filing and termination with the periods that a case may have been in bankruptcy subtracted. Adding the total days of all of the cases minus bankruptcy periods and dividing by the total number of cases calculates the average. In the following chart, tax judicial foreclosure cases are excluded.

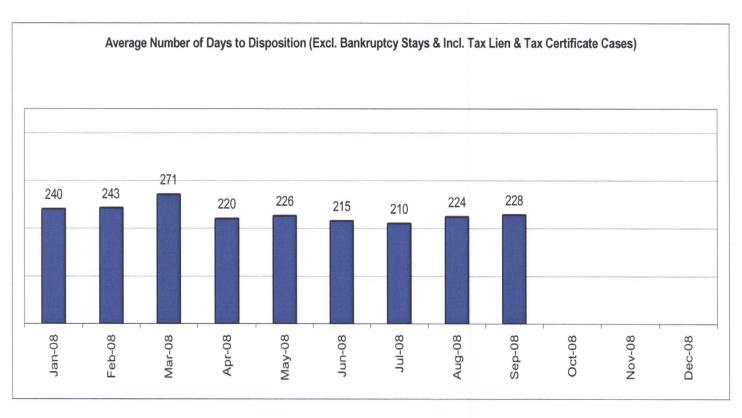




Avg. Number of Days to Disp. (Excl. Bank. Stays & Incl. Tax Lien & Tax Cert.)

The average number of days to disposition is the number of days from filing to a final disposition entry being filed with the Clerk of Court. The data sample is based on all Judicial Foreclosure cases terminated by decree or dismissal (cases terminated by bankruptcy are not included) in a month. Each case is examined to determine the number of days between filing and termination with the periods that a case may have been in bankruptcy subtracted. Adding the total days of all of the cases minus bankruptcy periods and dividing by the total number of cases calculates the average. In the following chart, all types of Judicial Foreclosure cases are included.

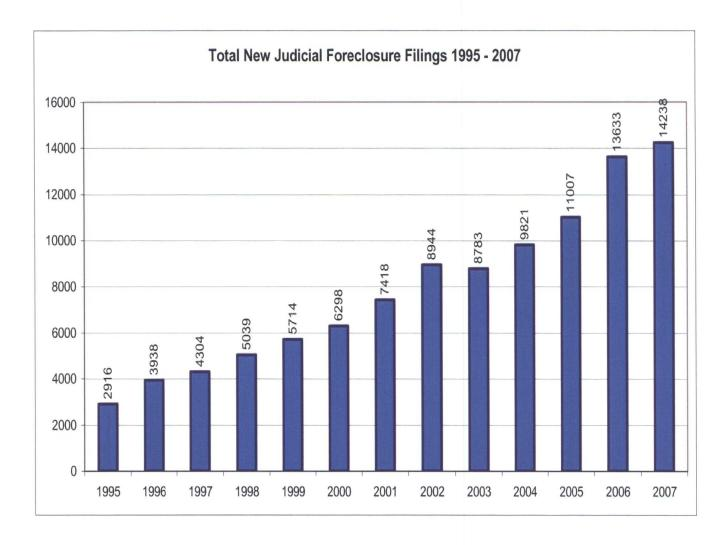




Total New Judicial Foreclosure Filings

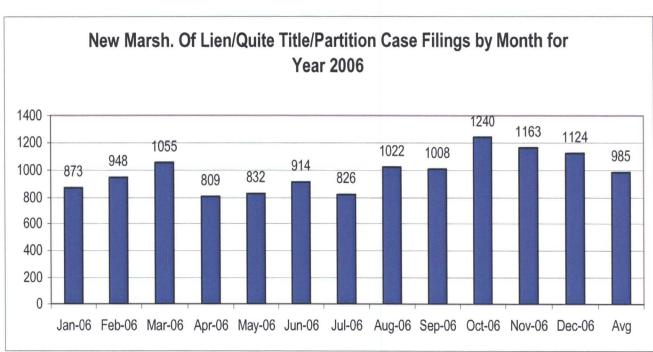
The following charts are provided as a historical view of new judicial foreclosure filings.

- 1. Total New Judicial Foreclosure Filings from 1995 2007
- 2. Total New Marsh of Lien/Quite Title/Partition Filings from 2006 2008 by Month
- 3. Total New Tax Lien & Tax Certificate Filings by Month for 2006 2008 by Month
- 4. Total New Judicial Foreclosure Filings from 2006 2008 by Month

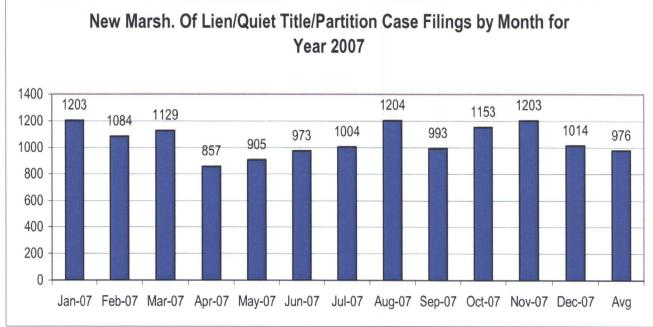


New Marsh of Lien./Quiet Title/Partition Filings by Month for 2006 - 2008 YTD

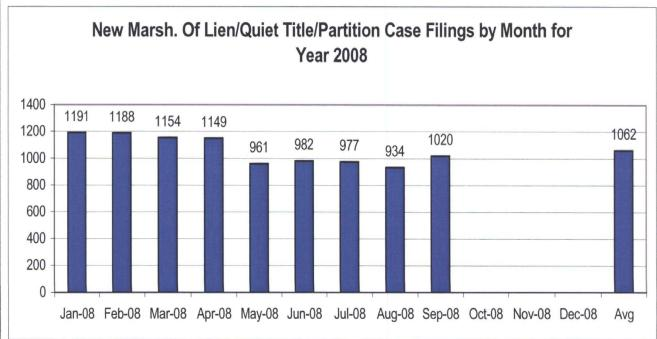






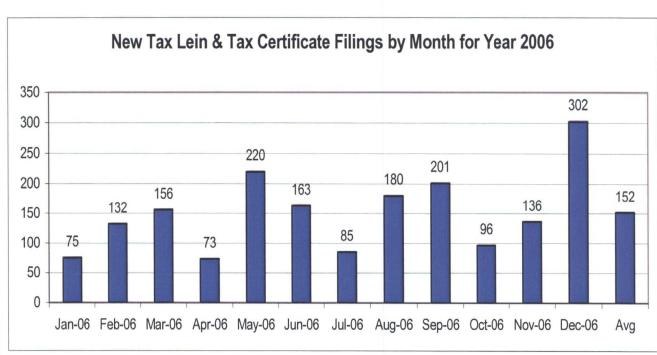


Total	12122
Month	#Filings
Jan-08	1191
Feb-08	1188
Mar-08	1154
Apr-08	1149
May-08	961
Jun-08	982
Jul-08	977
Aug-08	934
Sep-08	1020
Oct-08	
Nov-08	
Dec-08	
Avg	1062
Total	9556



New Tax Lien & Certificate Filings by Month for Year 2006 - 2008 YTD

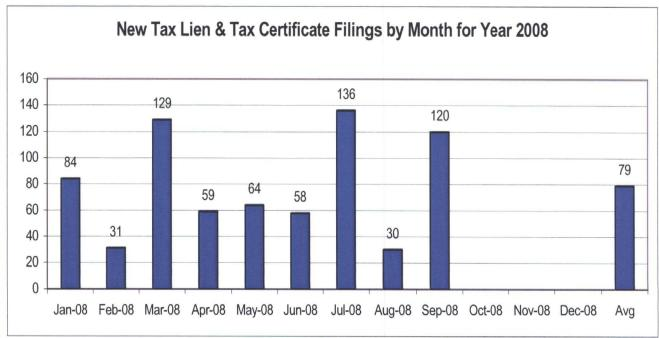
Month	# Filings
Jan-06	75
Feb-06	132
Mar-06	156
Apr-06	73
May-06	220
Jun-06	163
Jul-06	85
Aug-06	180
Sep-06	201
Oct-06	96
Nov-06	136
Dec-06	302
Avg	152
Total	1819







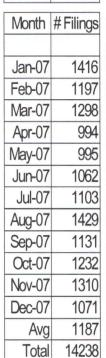
1000	1010
Month	# Filings
Jan-08	84
Feb-08	31
Mar-08	129
Apr-08	59
May-08	64
Jun-08	58
Jul-08	136
Aug-08	30
Sep-08	120
Oct-08	
Nov-08	
Dec-08	
Avg	79
Total	711



Total New Judicial Foreclosure Filings by Month for Year 2006 – 2008









Month	#Filings
Jan-08	1275
Feb-08	1219
Mar-08	1283
Apr-08	1208
May-08	1025
Jun-08	1040
Jul-08	1113
Aug-08	964
Sep-08	1140
Oct-08	
Nov-08	
Dec-08	
Avg	1141
Total	10267



Magistrate's Monthly Report

The Magistrates' Monthly Report consists of 5 reports. Below is a description of each.

Magistrate's Monthly Supplemental Journal Entry Report (R415)

Retrieves total number of supplemental entries and Decrees of Confirmation of Sheriff's sale created during a specific period. A supplemental entry is any journal created by a magistrate, which does not close out a case. For example, any magistrate's order (MG) setting a hearing, any journal entry (JE) ruling on a motion, journals confirming Sheriff's sales, etc.).

Magistrate's Full Disposition Count by Magistrate Report (R413)

Retrieves total number of cases disposed of during a specific period. The dispositions are grouped by Magistrate and then broken down by the type of disposition (i. e. Default, Dismissed with Prejudice, Dismissed without Prejudice, etc.) This report can be printed three different ways. Including tax cases (Full Dispositions), excluding tax cases (Non-Tax Dispositions), and Tax cases only (Tax Dispositions).

Magistrate's Monthly Cases Referred/Reinstated Report (R418)

Retrieves newly field cases referred to the Magistrates Dept. and cases previously disposed by the Magistrates Dept. that are reinstated and re-referred to the magistrates. The cases are separated by Tax (filing code 1465; Tax Judicial Foreclosure & 1466; Tax Certificate Judicial Foreclosure) and Non-Tax (1460; Judicial Foreclosure Marsh. Of Lien, 1480; Partition, 1470; Quiet Title, misc. (i. e. 1391; Contract Other, etc.).

Magistrate's Monthly Hearing Totals Report (R3146)

Retrieves total number of hearings held during one month. The hearings are grouped by Magistrate and then broken down by what type hearing was held (i. e. Default, Pretrial, etc.).

Magistrate's Monthly Case Load Report (R3147)

Retrieves individual caseload totals for individual magistrates during a specific period. The cases are grouped by magistrate and then broken down by case type (i. e. tax judicial foreclosure, tax certificate judicial foreclosure and non-tax judicial foreclosure).

DATE: 11/05/2008 TIME: 2:50 PM OFFICE OF THE MAGISTRATES
SUPPLEMENTAL FORECLOSURE STATISTICS MONTHLY REPORT
REPORTING PERIOD: SEPTEMBER 2008

PAGE: 1 CMSR415

SUPPLEMENTALS		
AUGUSTYN		304
BAKER		454
BUCHA		367
CUTHBERT		306
DYKE		265
GAUNTNER		324
GONZALEZ		328
HALL		292
HIPPLEY		225
JACKSON		379
KLEIN		571
LUCAS		160
OLSZTYN		431
WEISS		155
UNACCOUNTED	FOR	0
	TOTAL	4561
CONFIRMATIONS		
	TOTAL	442

OFFICE OF THE MAGISTRATES Full Disposition Count by Magistrate

REPORTING PERIOD: FROM 09

PAGE: 1 CMSR413

			KEFOKI	11011
MagID	Dispose Type	Tax Cert.	Tax Treas.	Total
KCA				
	Bank	0	0	
	Def	0	0	3
	Dism	1	0	2
	Ref. Vacate	0	0	
	Court Trial	0	0	
MACIET	Other	0 1	0	
MAG'S'	IOTAL	1	U	6
CDD				
GDB	Bank	0	0	
	Def	0	0	2
	Dism	0	0	2
	Ref. Vacate	0	0	
	Court Trial	0	0	
MACIG	Other	0	0	,
MAG'S	TOTAL	0	0	<u>(</u>
SMB				
51,125	Bank	0	0	
	Def	0	0	4
	Dism	0	0	1
	Ref. Vacate	0	0	
	Court Trial Other	0	0	
MAG'S		0	0	9

ARC	Bank	0	0	
	Def	0	0	2
	Dism	0	0	2
	Ref. Vacate	0	0	•
	Court Trial	0	0	
	Other	0	0	
MAG'S	<u> FOTAL</u>	0	0	5
WED				
JTD	Bank	0	0	
	Def	0	0	(
	Dism	0	0	
	Ref. Vacate	0	0	
	Court Trial	0	0	
	Other	0	0	
MAG'S	TOTAL	0	0	2
TMG				
21110	Bank	0	0	
	Def	0	0	3
	Dism	0	0	2
	Ref. Vacate	0	0	
	Court Trial Other	0	0	1
MAG'S		0	0	7
TG	Daule	0	0	
	Bank Dof	0	0	1
	Def Dism	0	0	3
	Ref. Vacate	0	0	
	Court Trial	0	0	
	Other	0	0	1
MAG'S		0	0	10
SNH	Bank	0	0	1
	Def	0	0	7
	Dism	0	0	2

DATE: 11/05/2008

TIME: 2:54 PM

by Magistra 9/01/2008 TO 09	te 0/30/2008	
Decrees Defaults Other Court Trial Dismissals Bankruptcy	759 606 152 1 372	
Ref. Vacated	0	
Grand Total	1215	
Giana Ioan	1213	

OFFICE OF THE MAGISTRATES Full Disposition Count by Magistrate REPORTING PERIOD: FROM 09/01/2008 TO 09/30/2008

PAGE: 2 CMSR413

MagID	Dispose Type	Tax Cert.	Tax Treas.	Total
MAG'S T	Ref. Vacate Court Trial Other OTAL	0 0 0	0 0 0 0	0 0 15 126
1711				
KH <u>MAG'S T</u>	Bank Def Dism Ref. Vacate Court Trial Other	0 0 0 0 0	0 0 0 0 0 0	8 55 27 0 0 10 100
JLJ	Bank Def Dism Ref. Vacate Court Trial Other	0 0 0 0	0 0 0 0	6 71 32 0 0
MAG'S T		0	0	10 119
MK MAG'S T	Bank Def Dism Ref. Vacate Court Trial Other	0 0 0 0 0 0	0 0 0 0 0	11 61 60 0 0 10 142
PL MAG'S T	Bank Def Dism Ref. Vacate Court Trial Other	1 13 8 0 0 3 25	1 0 9 0 0 24 34	2 13 17 0 0 27 <u>59</u>
CEO MAG'S T	Bank Def Dism Ref. Vacate Court Trial Other	0 0 0 0 0 0	0 0 0 0 0 0	6 48 37 0 0 6 97
CW MAG'S T	Bank Def Dism Ref. Vacate Court Trial Other	0 1 2 0 0 0 5	0 0 7 0 0 22 29	0 1 9 0 0 27 <u>37</u>

DATE: 11/05/2008

TIME: 2:54 PM

DATE: 11/05/2008 **TIME**: 02:54 PM

OFFICE OF THE MAGISTRATES
MAGISTRATE'S MONTHLY REF/REIN CASES
FROM 09/01/2008 TO 09/30/2008

CMSR418

MAGISTRATE	1	NEW REFE	RRAIC			REINSTA	TED	
MAGISTRATE	Tax Treas.		Non-Tax	Total	Tax Treas.	Tax Cert.		Total
AUGUSTYN/KEVIN/C	0	0	66	66	0	0	7	7
BAKER/GAIL/D	0	0	88	88	0	0	9	9
BUCHA/STEPHEN/M	0	0	42	42	0	0	2	2
CUTHBERT/AMY/R	0	0	102	102	0	0	9	9
DYKE/JOHN/T	2	3	98	103	0	0	10	10
GAUNTNER/TIMOTHY/M	0	0	73	73	0	0	5	5
GONZALEZ/TRACEY/	0	0	83	83	0	0	8	8
HALL/STEPHANIE/N	1	2	81	84	0	0	10	10
HIPPLEY/KEVIN/	0	0	93	93	0	0	10	10
JACKSON/JIM/L	0	0	102	102	0	0	7	7
KLEIN/MONICA/	0	0	89	89	0	0	10	10
LUCAS/PAUL/	0	0	0	0	1	4	0	5
OLSZTYN/CHRISTOPHER/E	0	0	85	85	0	0	12	12
WEISS/CAROL/	0	1	0	1	4	1	1	6
TOTAL	3	6	1002	1011	5	5	100	110
COMBINED TOTAL	121							

OFFICE OF THE MAGISTRATES MAG MONTHLY HEARING TOTALS Reporting Period: September 2008

PAGE: 1

CMSR3146

DATE: 11/05/2008

TIME: 02:54 PM

Pretrials

		Monthly Hearing Total	1,144
ALICHOTYAL			
AUGUSTYN Default Hearings	49		
Tax Hearings	0		
Pretrials	13		
TOTAL:	62		
BAKER			
Default Hearings	86		
Tax Hearings	0		
Pretrials	17		
TOTAL:	103		
BUCHA			
Default Hearings	42		
Tax Hearings	0		
Pretrials	21		
TOTAL:	63		
CI ETI IDEDE			
CUTHBERT	80		
Default Hearings Tax Hearings	0		
Pretrials	12		
Ticulais	12		
TOTAL:	92		
DYKE			
Default Hearings	53		
Tax Hearings	0		
Pretrials	10		
TOTAL:	63		
GAUNTNER			
Default Hearings	69		
Tax Hearings	0		
Pretrials	12		
TOTAL:	81		
TOTAL.	01		
GONZALEZ			
Default Hearings	95		
Tax Hearings	0		
Pretrials	4		
TOTAL:	99		
HALL			
Default Hearings	85		
Tax Hearings	0		
Pretrials	3		
TOTAL:	88		
LIDDI EA			
HIPPLEY Default Hearings	83		
Tax Hearings	0		
Pretrials	3		
TOTAL:	86		
	30		
JACKSON Default Hearings	90		
Default Hearings Tax Hearings	80		
Descripto	10		

10

OFFICE OF THE MAGISTRATES MAG MONTHLY HEARING TOTALS

DATE: 11/05/2008 TIME: 02:54 PM

Reporting Period: September 2008

PAGE: 2 CMSR3146

90						
94						
0						
10						
104						
24						
73						
88						
0						
12						
100						
12						
10						
	94 0 10 104 104 148 24 73 88 0 12	94 0 10 104 104 148 24 73 88 0 12 100	94 0 10 104 148 24 73 88 0 12 100	94 0 10 104 1 48 24 73 88 0 12 100	94 0 10 104 1 1 48 24 73 88 0 12 100	94 0 10 104 1 48 24 73 88 0 12 100

DATE: 11/05/2008 TIME: 2:55 PM Office of the Magistrates Magistrate's Monthly Case Load MONTH: SEPTEMBER 2008 PAGE: 1 CMSR3147

Magistrate Name	Non Tax Total	Tax Cert.	Tax Treas.	Total Tax	Total Cases
AUGUSTYN	264	3	0	3	267
BAKER	489	0	0	0	489
BUCHA	337	0	0	0	337
CUTHBERT	487	0	0	0	487
DYKE	403	5	7	12	415
GAUNTNER	396	0	0	0	396
GONZALEZ	551	0	0	0	551
HALL	544	2	11	13	557
HIPPLEY	709	0	0	0	709
JACKSON	574	0	0	0	574
KLEIN	646	0	0	0	646
LUCAS	4	121	253	374	378
OLSZTYN	465	0	1	1	466
WEISS	3	86	218	304	307
	Non Tax Total: 5872	Cert.Tax Total: 217	Tax Treas. Total: 490	Total Tax: 707	Total Cases: 6579

Report CMSR1062 - Judicial Foreclosure Statistics by Judge

Report CMSR1062 provides a list of judicial foreclosure case activity for each Judge. The report identifies how many cases were pending at the beginning of the period. The new cases filed and cases that were transferred in or reactivated are added to the number pending at the beginning of the period. It then shows the type and number of terminations for the period. The total terminations are subtracted from the total pending which provides the pending at the end of the period.

DATE: 11/04/2008 TIME: 04:19 PM

FRIEDMAN, STUART A

Foreclosure Statistics by Judge Reporting Period: September 2008

PAGE: 1 CMSR1062

Judge				4			
	at Beg of Period 187	1	New Cases Filed 39	Cases Tra	nsferred In / Reactiv	rated	Total 229
Terminations	Bankruptcy 1	Default 18	RefVacated 0	Court Trial	Dismiss 10	Other 6	Total 35
					Total Pending at E	nd of Period	194
BURNSIDE, JANET R Pending	at Beg of Period 198	,	New Cases Filed 41	Cases Tra	nsferred In / Reactiv 4	rated	Total 243
Terrimations	Bankruptcy 5	Default 11	RefVacated 0	Court Trial 0	Dismiss 11	Other 3	Total 30
					Total Pending at E	and of Period	213
CALLAHAN, KENNET Pending	TH R at Beg of Period 284		New Cases Filed 35	Cases Tra	nsferred In / Reactiv 6	vated	Total 325
Terrimations	Bankruptcy 4	Default 8	RefVacated 0	Court Trial 0	Dismiss 21	Other 4	Total 37
					Total Pending at E	and of Period	288
CORRIGAN, BRIAN J Pending at Beg of Period 224			New Cases Filed 39	Cases Tra	Cases Transferred In / Reactivated 6		
Terminations	Bankruptcy 3	Default 9	RefVacated 0	Court Trial 0	Dismiss 14	Other 6	Total 32
					Total Pending at E	and of Period	237
CORRIGAN, PETER J Pending Terminations	at Beg of Period 192		New Cases Filed 34	Cases Tra	nsferred In / Reactiv 5	vated	Total 231
Terminations	Bankruptcy 1	Default 16	RefVacated 0	Court Trial 0	Dismiss 15	Other 5	Total 37
					Total Pending at E	and of Period	194
-	ELP at Beg of Period 272		New Cases Filed 33	Cases Tra	nsferred In / Reactiv	vated	Total 306
Terminations	Bankruptcy 1	Default 25	RefVacated 0	Court Trial 0	Dismiss 12	Other 7	Total 45
					Total Pending at E	and of Period	261
	YN B at Beg of Period 158		New Cases Filed 40	Cases Tra	nnsferred In / Reactiv	vated	Total 201
Terminations	Bankruptcy 0	Default 15	RefVacated 0	Court Trial	Dismiss 5	Other 2	Total 22
					Total Pending at E	and of Period	179

DATE: 11/04/2008 TIME: 04:19 PM Foreclosure Statistics by Judge Reporting Period: September 2008

PAGE: 2 CMSR1062

ludge							
	g at Beg of Period 263		New Cases Filed 33	Cases Tra	nsferred In / Reactive 6	ated	Total
Terminations	Bankruptcy 4	Default 10	RefVacated 0	Court Trial 0	Dismiss 6	Other 4	Total
					Total Pending at E	nd of Period	278
	g at Beg of Period 248		New Cases Filed 29	Cases Tra	nsferred In / Reactiv 5	ated	Total
Terminations	Bankruptcy 5	Default 23	RefVacated 0	Court Trial 0	Dismiss 5	Other 7	Total
					Total Pending at E	nd of Period	242
GALLAGHER, EILEEN A Pending at Beg of Period 144			New Cases Filed 37	Cases Tra	nsferred In / Reactiv 3	ated	Total
Terminations	Bankruptcy 1	Default 23	RefVacated 0	Court Trial 0	Dismiss 10	Other 2	Total
					Total Pending at E	nd of Period	148
	N T g at Beg of Period 197		New Cases Filed 31	Cases Tra	nsferred In / Reactiv	ated	Total
Terminations	Bankruptcy 2	Default 18	RefVacated 0	Court Trial 0	Dismiss 5	Other 12	Total
					Total Pending at E	nd of Period	202
	IE L g at Beg of Period 185		New Cases Filed 28	Cases Tra	nnsferred In / Reactiv 9	ated	Total
Terminations	Bankruptcy 4	Default 12	RefVacated 0	Court Trial 0	Dismiss 15	Other 4	Total
					Total Pending at E	nd of Period	187
GAUL, DANIEL Pending Terminations	g at Beg of Period 289		New Cases Filed 41	Cases Tra	ansferred In / Reactiv 6	ated	Total
Terminations	Bankruptcy 7	Default 31	RefVacated 0	Court Trial 0	Dismiss 19	Other 10	Tota 67
					Total Pending at E	nd of Period	269
	g at Beg of Period 224		New Cases Filed 21	Cases Tra	ansferred In / Reactiv 4	ated	Total
Terminations	Bankruptcy 1	Default 8	RefVacated 0	Court Trial	Dismiss 6	Other 234	Total
					Total Pending at E	nd of Period	0

DATE: 11/04/2008 TIME: 04:19 PM

MCMONAGLE, RICHARD J

Foreclosure Statistics by Judge Reporting Period: September 2008

PAGE: 3 CMSR1062

Judge							
Pending a Terminations	t Beg of Period 252		New Cases Filed 39	Cases Tra	nsferred In / Reactiv 6	rated	Total 297
Terminations	Bankruptcy 4	Default 29	RefVacated 0	Court Trial 0	Dismiss 17	Other 3	Tota 53
					Total Pending at E	nd of Period	244
	nt Beg of Period 0		New Cases Filed 12	Cases Tra	nsferred In / Reactiv 235	rated	Total
Terminations	Bankruptcy 2	Default 18	RefVacated 0	Court Trial 0	Dismiss 4	Other 4	Total
		×			Total Pending at E	nd of Period	219
MATIA, DAVID T Pending a Terminations	at Beg of Period 199		New Cases Filed 36	Cases Tra	ansferred In / Reactiv 0	rated	Total
Terrimations	Bankruptcy 2	Default 10	RefVacated 0	Court Trial 0	Dismiss 5	Other 3	Total
					Total Pending at E	and of Period	215
	GET M at Beg of Period 136		New Cases Filed 22	Cases Tra	ansferred In / Reactiv 6	vated	Tota 164
Terminations	Bankruptcy 1	Default 6	RefVacated 0	Court Trial	Dismiss 10	Other 3	Tota 20
					Total Pending at E	and of Period	144
	HY at Beg of Period 147		New Cases Filed 32	Cases Tra	ansferred In / Reactiv	rated	Tota 181
Terminations	Bankruptcy 2	Default 9	RefVacated 0	Court Trial	Dismiss 13	Other 6	Tota
					Total Pending at E	and of Period	151
MCDONNELL, NANCY Pending a Terminations	Y R at Beg of Period 57		New Cases Filed 12	Cases Tra	ansferred In / Reactiv 6	vated	Tota
Temmatons	Bankruptcy 1	Default 5	RefVacated 0	Court Trial 0	Dismiss 7	Other 4	Tota
					Total Pending at E	and of Period	58
	J at Beg of Period 203		New Cases Filed 28	Cases Tra	ansferred In / Reactiv	vated	Tota 244
Terminations	Bankruptcy 3	Default 22	RefVacated 0	Court Trial	Dismiss 11	Other 16	Tota
					Total Pending at E	and of Period	192

DATE: 11/04/2008 TIME: 04:19 PM Foreclosure Statistics by Judge Reporting Period: September 2008

PAGE: 4 CMSR1062

Judge							
	g at Beg of Period 237		New Cases Filed 32	Cases Tra	nsferred In / Reactiv 3	ated	Total 272
Terminations	Bankruptcy 3	Default 26	RefVacated 0	Court Trial	Dismiss 23	Other 8	Total 60
					Total Pending at E	nd of Period	212
	OTHY E g at Beg of Period 224		New Cases Filed 36	Cases Tra	nsferred In / Reactiv 5	ated	Total 265
Terminations	Bankruptcy 4	Default 22	RefVacated 0	Court Trial 0	Dismiss 9	Other 5	Total 40
					Total Pending at E	nd of Period	225
	P g at Beg of Period 220		New Cases Filed 30	Cases Tra	nsferred In / Reactiv 1	rated	Total 251
Terminations	Bankruptcy 2	Default 27	RefVacated 0	Court Trial 0	Dismiss 7	Other 8	Total 44
,					Total Pending at E	nd of Period	207
	S J g at Beg of Period 1		New Cases Filed 0	Cases Tra	nsferred In / Reactiv 0	rated	Total
Terminations	Bankruptcy 0	Default 0	RefVacated 0	Court Trial 0	Dismiss 0	Other 1	Total 1
					Total Pending at E	nd of Period	0
	g at Beg of Period 182		New Cases Filed 37	Cases Tra	nsferred In / Reactiv	rated	Total
Terminations	Bankruptcy 1	Default 12	RefVacated 0	Court Trial 0	Dismiss 12	Other 5	Total
					Total Pending at E	nd of Period	192
	g at Beg of Period 183		New Cases Filed 39	Cases Tra	nsferred In / Reactiv	rated	Total 225
Terminations	Bankruptcy 0	Default 7	RefVacated 0	Court Trial 0	Dismiss 7	Other 3	Total
					Total Pending at E	nd of Period	208
	g at Beg of Period 176		New Cases Filed 29	Cases Tra	nsferred In / Reactiv 4	rated	Total
Terminations	Bankruptcy 1	Default 12	RefVacated 0	Court Trial 0	Dismiss 12	Other 8	Total
					Total Pending at E	nd of Period	176

DATE: 11/04/2008 TIME: 04:19 PM

VILLANUEVA, JOSE` A

Foreclosure Statistics by Judge Reporting Period: September 2008

PAGE: 5 CMSR1062

Judge							
	at Beg of Period 110		New Cases Filed 39	Cases Tra	ensferred In / Reactiv	rated	Total 152
Terminations	Bankruptcy 0	Default 23	RefVacated 0	Court Trial	Dismiss 8	Other 3	Total
					Total Pending at E	nd of Period	118
	TRICKI at Beg of Period 223		New Cases Filed 30	Cases Tra	ansferred In / Reactiv 7	rated	Total
Terminations	Bankruptcy 7	Default 15	RefVacated 0	Court Trial 0	Dismiss 13	Other 6	Total
					Total Pending at E	nd of Period	219
SUSTER, RONALD Pending at Beg of Period 221			New Cases Filed 34	Cases Tra	ansferred In / Reactiv 4	vated	Total 259
Terminations	Bankruptcy 2	Default 25	RefVacated 0	Court Trial 0	Dismiss 10	Other 7	Total
					Total Pending at E	and of Period	215
	at Beg of Period 280		New Cases Filed 33	Cases Tra	ansferred In / Reactiv 5	vated	Total
Terminations	Bankruptcy 3	Default 21	RefVacated 0	Court Trial 0	Dismiss 12	Other 5	Total
					Total Pending at E	and of Period	277
	ANN at Beg of Period 173		New Cases Filed 34	Cases Tra	ansferred In / Reactiv 4	vated	Total
Terminations	Bankruptcy 3	Default 27	RefVacated 0	Court Trial 0	Dismiss 8	Other 3	Total
					Total Pending at E	and of Period	170
SYNENBERG, JOAN Pending Terminations	at Beg of Period 232		New Cases Filed 35	Cases Tra	ansferred In / Reactiv 6	vated	Total
1 GIHIIIAUOHS	Bankruptcy 2	Default 24	RefVacated 0	Court Trial	Dismiss 11	Other 9	Total 47
					Total Pending at E	and of Period	226
-	at Beg of Period 216		New Cases Filed 30	Cases Tra	ansferred In / Reactiv	vated	Total 249
Terminations	Bankruptcy 1	Default 23	RefVacated 0	Court Trial 0	Dismiss 12	Other 14	Tota
					Total Pending at E	and of Period	199

DATE: 11/04/2008 TIME: 04:19 PM Foreclosure Statistics by Judge

Reporting Period: September 2008

PAGE: 6 CMSR1062

Judge							
	ng at Beg of Period 244	N	lew Cases Filed 40	Cases Tra	nsferred In / Reactiv 0	rated	Total 284
Terminations	Bankruptcy 1	Default 25	RefVacated 0	Court Trial 0	Dismiss 14	Other 6	Total 46
					Total Pending at E	and of Period	238

Monthly Summary

MONTHLY SUMMARY September 2008

		AS	SSIGNE	ED.	JUR	RY TRL	ALS			PEN	DING	!	+
NAME	PEND	CV	CR	TOTAL	CV	CR	TOTAL	DISP	CV	FR	CR	TOTAL	-
Dick Ambrose	738	92	47	139	1	1	2	169	328	192	188	708	+ 30
Janet R. Burnside	671	96	33	129	0	0	0	136	308	215	141	664	+ 7
Kenneth R. Callahan	812	94	37	131	0	0	0	138	343	317	145	805	+7
Brian J. Corrigan	818	93	47	140	1	0	1	116	443	235	164	842	- 24
Peter J. Corrigan	676	98	34	132	0	4	4	131	337	213	127	677	-1
Michael P. Donnelly	768	89	38	127	1	2	3	164	343	272	116	731	+ 37
Carolyn B. Friedland	711	96	40	136	0	0	0	126	337	193	191	721	- 10
Stuart A. Friedman	864	100	47	147	0	0	0	152	331	289	239	859	+ 5
Nancy A. Fuerst	679	89	32	121	1	0	1	126	306	240	128	674	+ 5
Eileen A. Gallagher	779	91	47	138	0	1	1	179	393	185	160	738	+ 41
Eileen T. Gallagher	691	103	32	135	1	0	1	115	359	200	152	711	- 20
Hollie L. Gallagher	656	98	39	137	0	2	2	133	306	187	167	660	- 4
Daniel Gaul	927	95	34	129	0	1	1	214	337	290	215	842	+ 85
Judith Kilbane Koch	843	97	41	138	0	0	0	166	418	244	153	815	+ 28
Lance T. Mason	755	112	41	153	0	1	1	157	387	216	148	751	+ 4
David T. Matia	641	94	38	132	1	4	5	136	316	214	107	637	+ 4
Bridget M. McCafferty	371	92	25	117	1	2	3	125	147	131	85	363	+ 8
Timothy McCormick	673	89	44	133	0	3	3	117	406	151	132	689	- 16
Nancy R. McDonnell	175	26	8	34	0	1	1	58	62	65	24	151	+ 24
Timothy J. McGinty	640	106	40	146	0	3	3	156	316	237	77	630	+ 10
Richard J. McMonagle	779	95	35	130	0	0	0	150	411	213	135	759	+ 20
Timothy E. McMonagle	700	91	32	123	2	0	2	123	353	225	122	700	0
John P. O'Donnell	709	91	30	121	0	1	1	226	277	207	120	604	+ 105
John J. Russo	591	93	36	129	0	1	1	123	325	190	82	597	- 6
Joseph D. Russo	828	89	44	133	1	0	1	66	380	206	309	895	- 67
Michael J. Russo	654	92	36	128	1	1	2	126	314	175	167	656	- 2
Nancy Margaret Russo	436	100	32	132	0	0	0	144	221	137	66	424	+ 12
Shirley Strickland Saffold	772	99	61	160	0	5	5	185	310	219	218	747	+ 25
Ronald Suster	723	96	46	142	0	0	0	136	302	217	210	729	- 6
John D. Sutula	901	96	50	146	0	0	0	184	380	275	208	863	+ 38
Kathleen Ann Sutula	555	99	32	131	0	0	0	130	268	168	120	556	- 1
Joan Synenberg	855	95	43	138	0	0	0	140	445	252	156	853	+ 2
Steven J. Terry	811	93	30	123	0	1	1	137	355	202	240	797	+ 14
José A. Villanueva	857	88	33	121	, 0	0	0	145	444	260	129	833	+ 24
TOTALS	24059	3167	1284	4451	11	34	45	4829	11308	7232	5141	23681	+ 378

Year to Date Summary

SUMMARY FOR THE COURT January - September 2008

		4.9	SSIGNE	D	JIJR	Y TRIA	LS			PEN	DING	, ,	
NAME	PEND	CV		TOTAL	CV		TOTAL	DISP	CV	FR		TOTAL	+
Dick Ambrose	798	852	486	1338	4	14	18	1428	328	192	188	708	+ 90
Janet R. Burnside	785	812	427	1239	4	10	14	1360	308	215	141	664	+ 121
Kenneth R. Callahan	840	825	438	1263	2	7	9	1298	343	317	145	805	+ 35
Brian J. Corrigan	926	824	402	1226	9	3	12	1310	443	235	164	842	+ 84
Peter J. Corrigan	800	844	436	1280	8	14	22	1403	337	213	127	677	+ 123
Michael P. Donnelly	754	832	522	1354	2	15	17	1377	343	272	116	731	+ 23
Carolyn B. Friedland	758	836	444	1280	4	4	8	1317	337	193	191	721	+ 37
Stuart A. Friedman	841	824	530	1354	3	3	6	1336	331	289	239	859	- 18
Nancy A. Fuerst	717	820	448	1268	3	5	8	1311	306	240	128	674	+ 43
Eileen A. Gallagher	825	824	414	1238	4	7	11	1325	393	185	160	738	+ 87
Eileen T. Gallagher	718	956	391	1347	5	21	26	1354	359	200	152	711	+ 7
Hollie L. Gallagher	767	839	419	1258	8	12	20	1365	306	187	167	660	+ 107
Daniel Gaul	989	805	497	1302	4	8	12	1449	337	290	215	842	+ 147
Judith Kilbane Koch	943	827	407	1234	2	6	8	1362	418	244	153	815	+ 128
Lance T. Mason	937	850	369	1219	5	5	10	1405	387	216	148	751	+ 186
David T. Matia	765	832	429	1261	5	11	16	1389	316	214	107	637	+ 128
Bridget M. McCafferty	453	826	362	1188	7	17	24	1278	147	131	85	363	+ 90
Timothy McCormick	642	826	422	1248	5	18	23	1201	406	151	132	689	- 47
Nancy R. McDonnell	203	206	147	353	2	8	10	405	62	65	24	151	+ 52
Timothy J. McGinty	690	942	421	1363	1	22	23	1423	316	237	77	630	+ 60
Richard J. McMonagle	751	816	444	1260	0	4	4	1252	411	213	135	759	- 8
Timothy E. McMonagle	796	834	398	1232	3	3	6	1328	353	225	122	700	+ 96
John P. O'Donnell	721	805	341	1146	3	14	17	1263	277	207	120	604	+ 117
John J. Russo	627	827	381	1208	3	8	11	1238	325	190	82	597	+ 30
Joseph D. Russo	911	827	432	1259	5	4	9	1275	380	206	309	895	+ 16
Michael J. Russo	763	831	458	1289	4	14	18	1396	314	175	167	656	+ 107
Nancy Margaret Russo	494	829	389	1218	. 3	3	6	1288	221	137	66	424	+ 70
Shirley Strickland Saffold	809	827	482	1309	4	14	18	1371	310	219	218	747	+ 62
Ronald Suster	732	829	427	1256	8	13	21	1259	302	217	210	729	+ 3
John D. Sutula	834	828	494	1322	6	18	24	1293	380	275	208	863	- 29
Kathleen Ann Sutula	625	847	380	1227	2	17	19	1296	268	168	120	556	+ 69
Joan Synenberg	922	799	477	1276	4	8	12	1345	445	252	156	853	+ 69
Steven J. Terry	801	831	434	1265	1	15	16	1269	355	202	240	797	+ 4
José A. Villanueva	899	816	387	1203	5	15	20	, 1269	444	260	129	833	+ 66
TOTALS	25836	27748	14335	42083	138	360	498	44238	11308	7232	5141	23681	+ 2155

Corrections/Adjustments

Corrections / Adjustments

There was an error in the Yearly Criminal Filings and Clearance Rate statistics for the Months of May and June 2008.

Criminal cases that were transferred in, reactivated or redesignated were not included in the calculation for *Yearly Criminal Filings* total. Consequently, the *Clearance Rate* was affected as well.

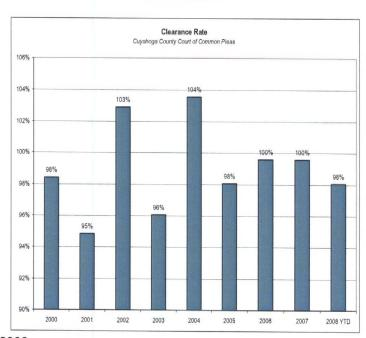
The following charts reflect the corrected numbers.

MAY 2008

Newly Filed, Re-Activated And Transferred In Cases

Yearly Criminal Filings Cuyahoga County Court of Common Pleas 25000 20000 18842 17155 17614 18219 16974 15000 10000 1

Clearance Rate



JUNE 2008

2008 YTD

Newly Filed, Re-Activated And Transferred In Cases

2004

2005

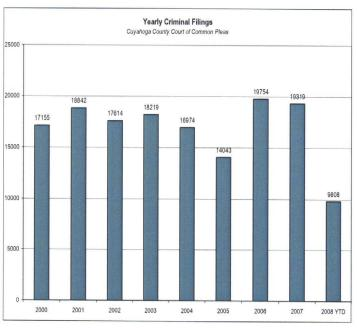
2006

2007

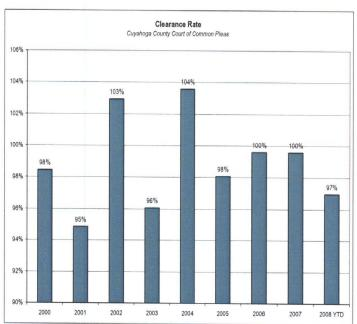
2001

2002

2003

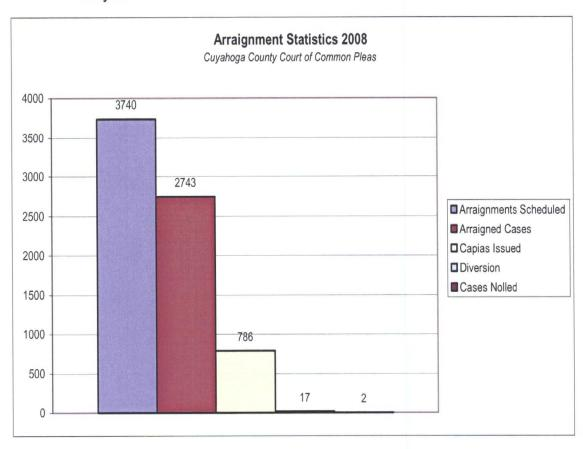


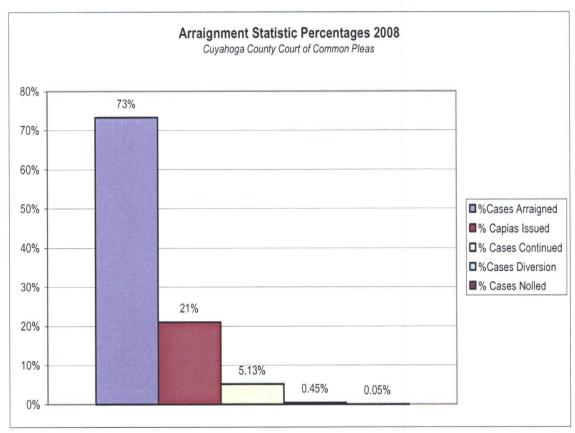
Clearance Rate



Corrections / Adjustments

There was an error in the Arraignment Statistics reported February 2008. Month to date figures were entered instead of year to date figures. The corrected charts below reflect year to date figures for February 2008.





Corrections / Adjustments

There was an error in the data reported on page 20 of the Statistics Report for December 2007. The error existed in the Total field of the chart for New Tax Judicial Foreclosure Filings by Month for Year 2007.

The chart on the left reflects the error. The chart on the right reflects the correction.

Month	# Filings
Jan-07	213
Feb-07	113
Mar-07	169
Apr-07	137
May-07	90
Jun-07	89
Jul-07	99
Aug-07	225
Sep-07	138
Oct-07	79
Nov-07	107
Dec-07	57
Avg	126
Total	1459

Month	# Filings
Jan-07	213
Feb-07	113
Mar-07	169
Apr-07	137
May-07	90
Jun-07	89
Jul-07	99
Aug-07	225
Sep-07	138
Oct-07	79
Nov-07	107
Dec-07	57
Avg	126
Total	1516

The graph is correct. It does not show a yearly total so it was not impacted by the error.

