

Statistics Report June 2009

Nancy R. McDonnell Administrative and Presiding Judge

TABLE OF CONTENTS

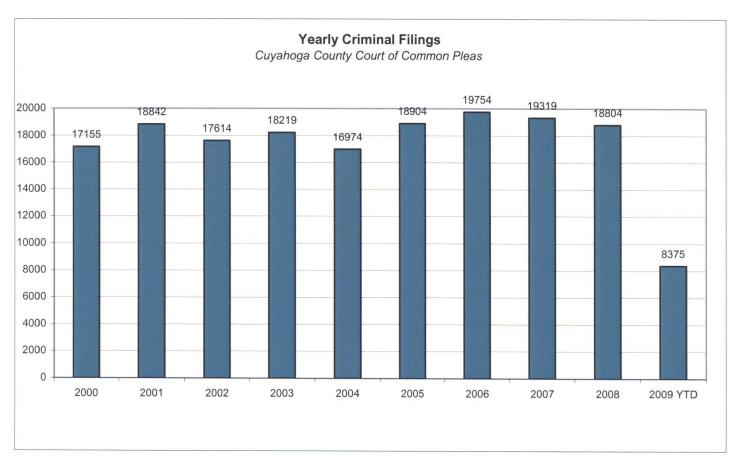
-					4.		
G_{I}	ım	iina	1 5	ita	tis	tic	S

Newly Filed, Re-Activated And Transferred In Cases	4
Yearly Criminal Terminations	
Pending Criminal Cases End of Period	
Clearance Rate	7
Arrest to Disposition Timeline	8
Average Arrest to Disposition Timeline (Jail Cases)	9
Average Arrest to Disposition Timeline (Non-Jail Cases)	10
Average Arrest to Disposition Timeline (Jail and Non-Jail Cases)	11
Yearly Average Arrest to Disposition Timeline	12
Arraignment Statistics	13
Foreclosure Statistics	
Total Pending Judicial Foreclosure Cases Referred to Magistrates (A)	15
Total Pending Judicial Foreclosure Cases Referred to Magistrates (B)	16
Total Pending Judicial Foreclosure Cases Referred to Magistrates (C)	17
Total Pending Judicial Foreclosure Cases Referred to Magistrates (D)	18
Pending Tax Lien & Certificate Cases Referred to Magistrates (A)	19
Pending Tax Lien & Certificate Cases Referred to Magistrates (B)	20
Pending Tax Lien & Certificate Cases Referred to Magistrates (C)	21
Percentage of Pending Judicial Foreclosure Cases By Filing Year	22
Judicial Foreclosure Clearance Rate Year 2006	23
Judicial Foreclosure Clearance Rate Year 2007	24
Judicial Foreclosure Clearance Rate Year 2008	25
Judicial Foreclosure Clearance Rate Year 2009	26
Avg. Number of Days to Disp. (Excl. Bank. Stays & Tax Lien & Tax Cert.)	27
Avg. Number of Days to Disp. (Excl. Bank. Stays & Incl. Tax Lien & Tax Cert.)	
Total New Judicial Foreclosure Filings	29
New Marsh. of Lien/Quiet Title/Partition Filings by Month for 2007 – 2009 YTD	30
New Tax Lien & Certificate Filings by Month for Year 2007 – 2009 YTD	31
Total New Judicial Foreclosure Filings by Month for Year 2007 – 2009 YTD	32
Magistrate's Monthly Report	
Report CMSR1062 - Judicial Foreclosure Statistics by Judge	
Monthly Summary	47
Year to Date Summary	49
Corrections/Adjustments	51

Criminal Case Statistics

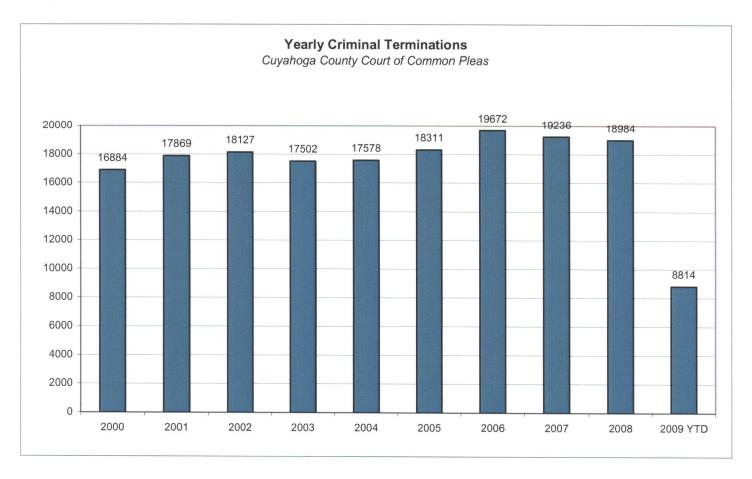
Newly Filed, Re-Activated And Transferred In Cases

The following chart is a representation of all newly filed cases in Cuyahoga County Court of Common Pleas from 2000 – June 2009. Newly filed cases are defined as having been arraigned and assigned to a Judge. Cases that are re-activated are cases where a defendant was unavailable for trial but has now become ready to proceed. Transferred cases are moved from one Judge's docket to another. This could be due to re-assignment to a mental health Judge or after additional information indicates that by Court rule, the case should have been assigned to another Judge.



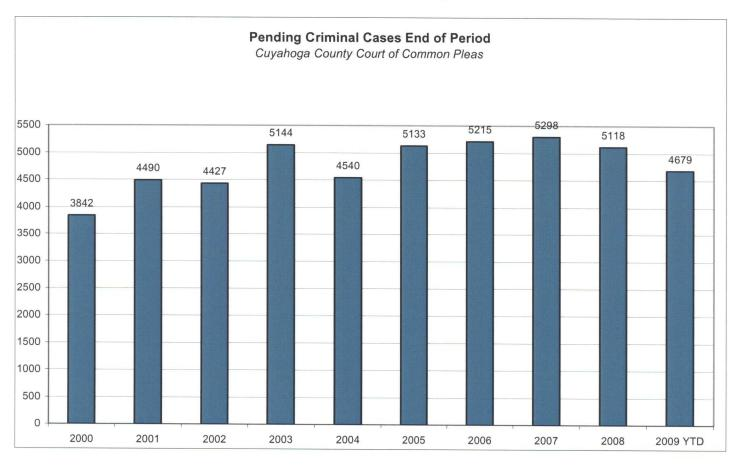
Yearly Criminal Terminations

The following chart represents the cases that have been terminated by the Court from 2000 – June 2009. These are all cases that have been terminated by trial, plea or dismissal. Also cases where a defendant has become unavailable for trial or sentencing are reported as terminated.

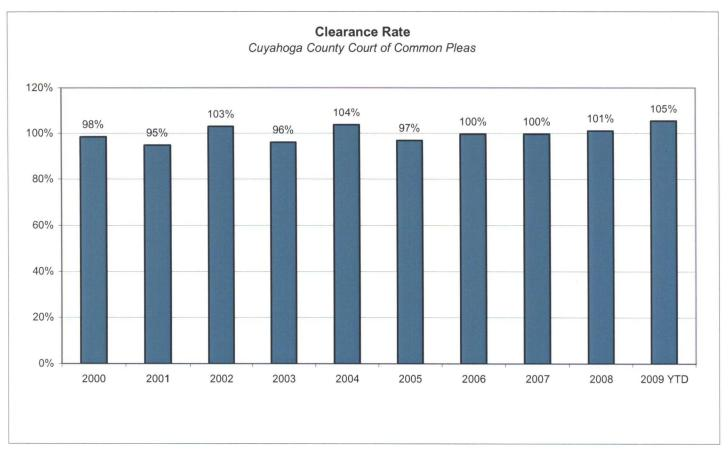


Pending Criminal Cases End of Period

The following chart represents the total number of cases pending at the end of the reporting period from 2000 – June 2009. Taking the total number of cases pending at the beginning of the period, adding all newly filed, re-activated and transferred in cases arrives at the total pending value. The total number of cases that have been terminated in the period are then subtracted from the total pending to give the value pending at the end of the period.



Clearance Rate



Arrest to Disposition Timeline

Arrest to disposition timeline is a method to measure how felony cases flow through the Cuyahoga County Criminal Justice System. By capturing how long a case takes to move from stage to stage, we can examine where problems may exist and where potential improvements in case processing can be made.

The source data was extracted from the Cuyahoga County Court of Common Pleas Case Management System. The overall population of sample data was based on cases terminated in a given month excluding cases that have gone through diversion programs. A case is defined as a defendant and all charges involved in a single incident. The time period for the extracted data is from June 2009.

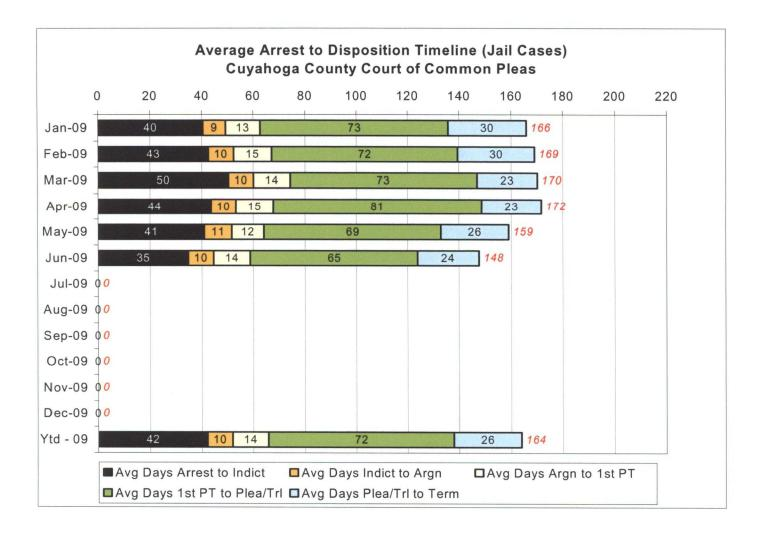
The stages examined were:

Arrest to Indictment
Indictment to Arraignment
Arraignment to 1st Pre-Trial
1st Pre-Trial to Plea/Trial
Plea/Trial to Termination

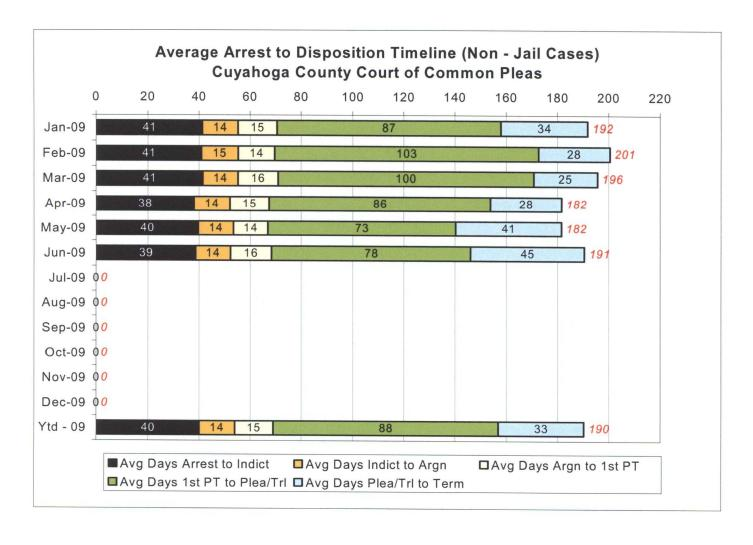
Due to the fact that each case may or may not have all of the stage date elements, a method to arrive at stage averages was applied. For a case to be included in the average for a stage there would need to be both dates for the given stage. A case would be included in the Arrest to Indictment stage if both arrest date and indictment date were available. This method was applied to each of the five stages. Next we calculated the total number of cases that met the date criteria for each of the ranges and also the total number of days between each date. To arrive at an average, the total number of days for each case in each range was calculated and divided by the total number of cases that met the date criteria. If a case had a time period or periods where the defendant was capiased or referred to the Psych Clinic, that amount of time was subtracted from the appropriate range.

The following three charts are for Jail, Non-Jail and combined Jail and Non-Jail cases. Jail and Non-Jail cases are defined by the status of the defendant at arraignment.

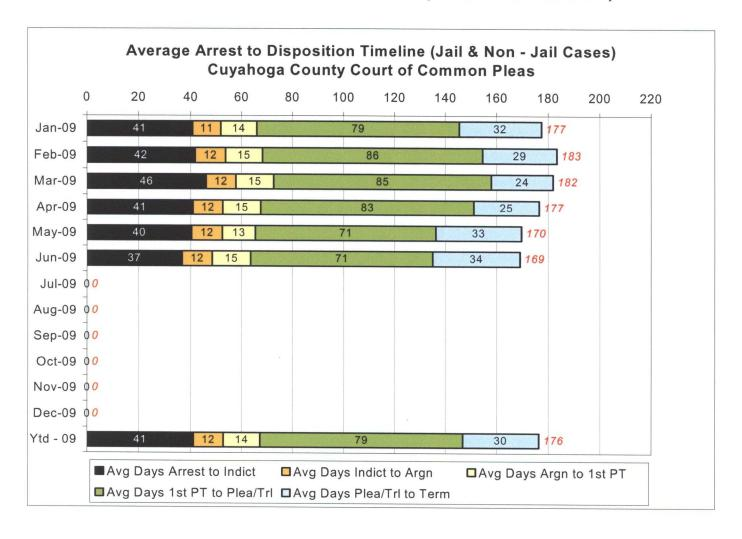
Average Arrest to Disposition Timeline (Jail Cases)



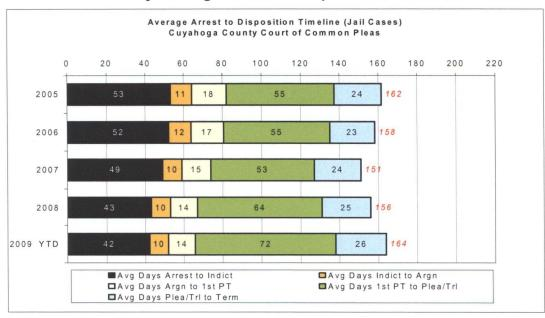
Average Arrest to Disposition Timeline (Non-Jail Cases)

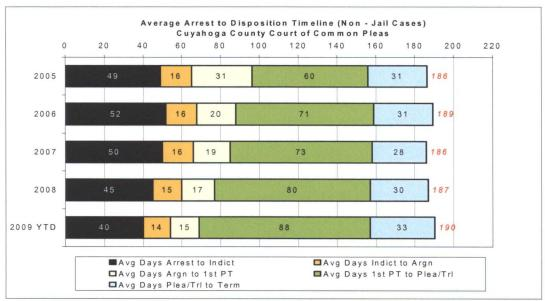


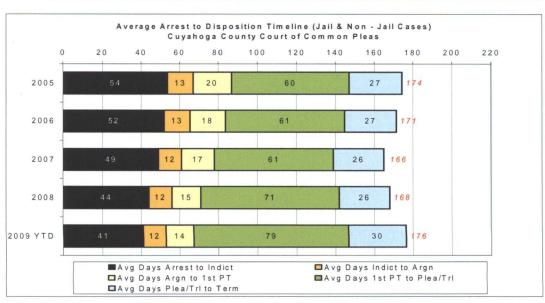
Average Arrest to Disposition Timeline (Jail and Non-Jail Cases)



Yearly Average Arrest to Disposition Timeline

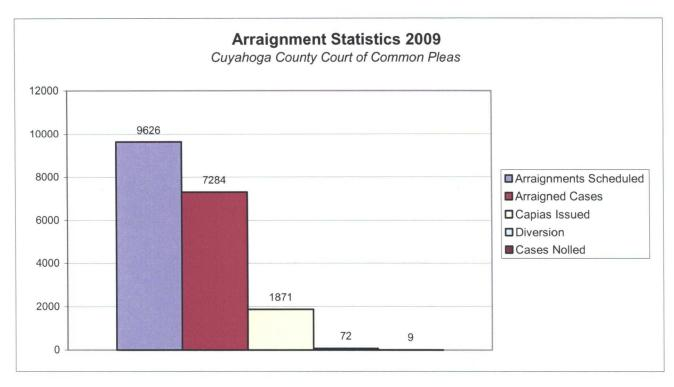


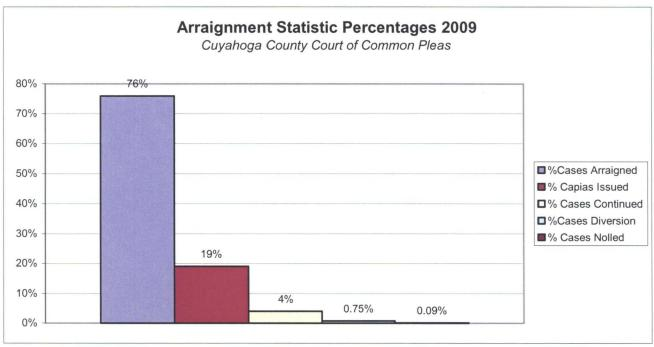




Arraignment Statistics

The arraignment statistics were provided by the Criminal Records Department. They are provided to give a representation of arraignment activity in the Court in 2009. These statistics include jail and non – jail arraignments.



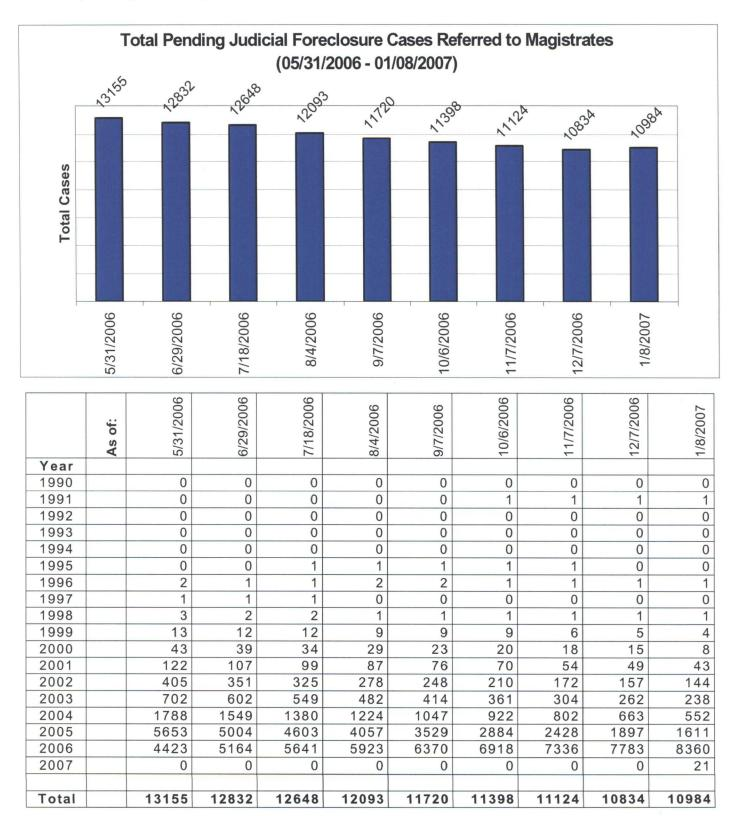


Judicial Foreclosure Statistics 1

¹ For clarification purposes, Foreclosure cases in this report are identified as Judicial Foreclosure filings (filing codes 1460 (Foreclosure Marsh. Of Lien), 1465(Tax Lien), 1466 (Tax Certificate), 1470 (Quiet Title), and 1480 (Partition)). These cases are different from Board of Revision Foreclosures, which are not reported here.

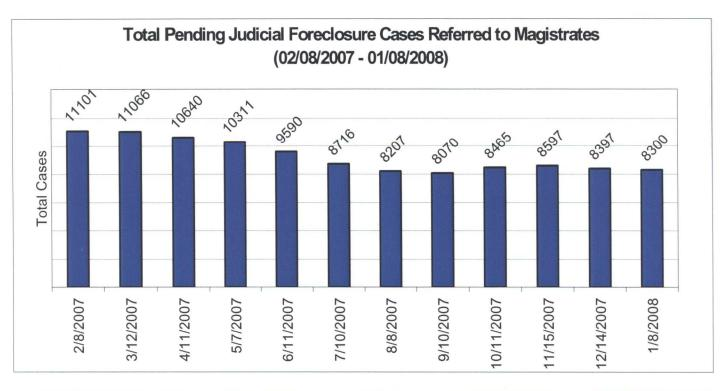
Total Pending Judicial Foreclosure Cases Referred to Magistrates (A)

The following chart is a display of the total number of pending Judicial Foreclosure cases referred to the Magistrates on specific dates. The table below shows the number of these cases pending for each year since 1990.



Total Pending Judicial Foreclosure Cases Referred to Magistrates (B)

The following chart is a display of the total number of pending Judicial Foreclosure cases referred to the Magistrates on specific dates. The table below shows the number of these cases pending from each year since 1990.



	As of:	2/8/2007	3/12/2007	4/11/2007	5/7/2007	6/11/2007	7/10/2007	8/8/2007	9/10/2007	10/11/2007	11/15/2007	12/14/2007	1/8/2008
Year													
1990		0	0	0	0	0	0	0	0	0	0	0	0
1991		1	1	0	0	0	0	0	0	0	0	0	0
1992		0	0	0	0	0	0	0	0	0	0	0	0
1993		0	0	0	0	0	1	1	1	1	1	1	0
1994		0	0	0	0	0	1	1	1	1	1	1	0
1995		0	0	0	0	0	0	0	0	0	0	0	0
1996		1	1	1	1	1	1	0	0	0	0	0	0
1997		0	0	0	0	0	0	0	0	0	0	0	0
1998		1	1	1	1	1	1	1	1	1	1	1	0
1999		3	1	2	1	0	0	0	0	0	0	0	0
2000		9	4	6	5	4	3	1	1	1	1	2	2
2001		37	31	28	23	15	11	9	11	12	12	12	10
2002		122	112	95	81	75	64	55	48	51	47	45	37
2003		212	197	182	159	130	105	94	87	82	84	70	65
2004		482	435	380	331	283	224	196	174	160	163	144	134
2005		1329	1169	945	855	712	508	418	359	338	311	282	252
2006		7478	6591	5336	4568	3538	2588	1972	1534	1341	1120	907	786
2007		1426	2523	3664	4286	4831	5209	5459	5853	6477	6856	6932	6899
2008													115
Total		11101	11066	10640	10311	9590	8716	8207	8070	8465	8597	8397	8300

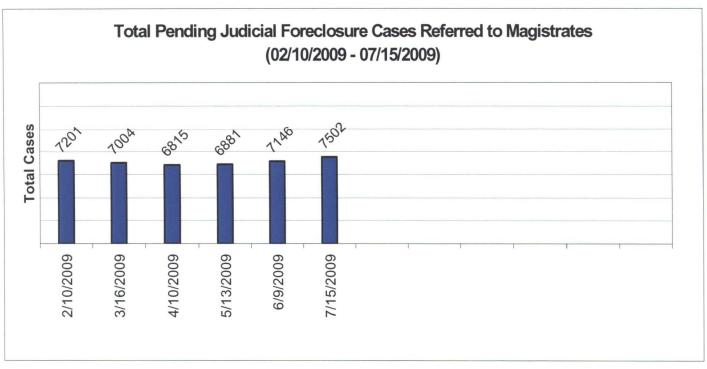
Total Pending Judicial Foreclosure Cases Referred to Magistrates (C)

The following chart is a display of the total number of pending Judicial Foreclosure cases referred to the Magistrates on specific dates. The table below shows the number of these cases pending from each year since 1990.



Total Pending Judicial Foreclosure Cases Referred to Magistrates (D)

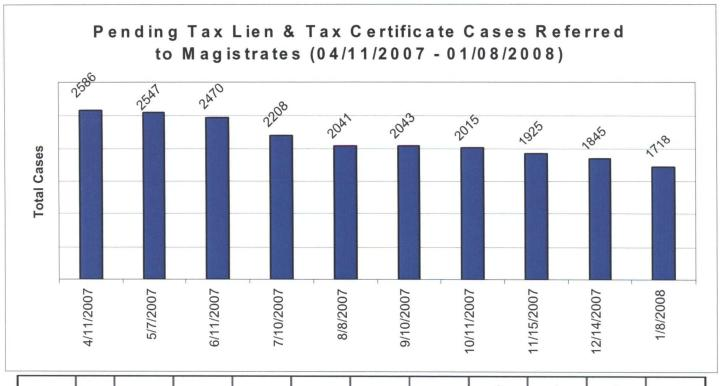
The following chart is a display of the total number of pending Judicial Foreclosure cases referred to the Magistrates on specific dates. The table below shows the number of these cases pending from each year since 1990.



	As of:	2/10/2009	3/16/2009	4/10/2009	5/13/2009	6/9/2009	7/15/2009			
Year										
1990		0	0	0	0	0	0			
1991		0	0	0	0	0	0			
1992		0	0	0	0	0	0			
1993		0	0	0	0	0	0			
1994		0	0	0	0	0	0			
1995		0	0	0	0	0	0			
1996		0	0	0	0	0	0			
1997		0	0	0	0	0	0			
1998		0	0	0	1	0	0			
1999		0	0	0	0	0	0			
2000		2	2	2	2	2	2			
2001		2	1	1	1	1	1			
2002		3	2	3	3	3	3			
2003		10	12	14	11	11	11			
2004		20	16	15	16	16	16			
2005		22	19	20	19	18	16			
2006		106	90	84	65	62	56			
2007		399	314	263	231	203	165			
2008		5533	4356	3585	2980	2510	2030			
2009		1104	2192	2828	3552	4320	5202			
Total		7201	7004	6815	6881	7146	7502			

Pending Tax Lien & Certificate Cases Referred to Magistrates (A)


The following chart is a display of the number of pending tax Judicial Foreclosure cases referred to the Magistrates on specific dates. The table below shows the number of pending tax Judicial Foreclosure cases in each year since 1990.



	As of:	4/11/2007	5/7/2007	6/11/2007	7/10/2007	8/8/2007	9/10/2007	10/11/2007	11/15/2007	12/14/2007	1/8/2008
Year											
1990		0	0	0	0	0	0	0	0	0	0
1991		0	0	0	0	0	0	0	0	0	0
1992		0	0	0	0	0	0	0	0	0	0
1993		0	0	0	0	0	0	0	0	0	0
1994		0	0	0	0	0	0	0	0	0	0
1995		0	0	0	0	0	0	0	0	0	0
1996		1	1	1	1	0	0	0	0	0	0
1997		0	0	0	0	0	0	0	0	0	0
1998		1	1	1	1	1	1	1	1	1	0
1999		0	0	0	0	0	0	0	0	0	0
2000		1	1	1	1	0	0	0	0	0	0
2001		1 0	7	7	7	6	6	6	6	6	6
2002		4 5	4 1	3 7	3 5	3 3	3 2	3 1	2 9	2 8	2 4
2003		7 8	7 0	6 5	5 1	4 6	4 2	3 8	3 6	3 2	2 9
2004		2 3 1	203	189	1 4 8	1 3 5	1 2 2	108	104	9 4	8 3
2005		5 2 0	491	4 5 3	3 2 5	272	2 4 4	224	209	193	176
2006		1202	1150	1056	892	770	6 7 3	6 0 4	5 3 3	484	4 2 4
2007		497	582	660	7 4 7	778	9 2 3	1003	1007	1007	962
2008											1 4
Total		2586	2547	2470	2208	2041	2043	2015	1925	1845	1718

Pending Tax Lien & Certificate Cases Referred to Magistrates (B)

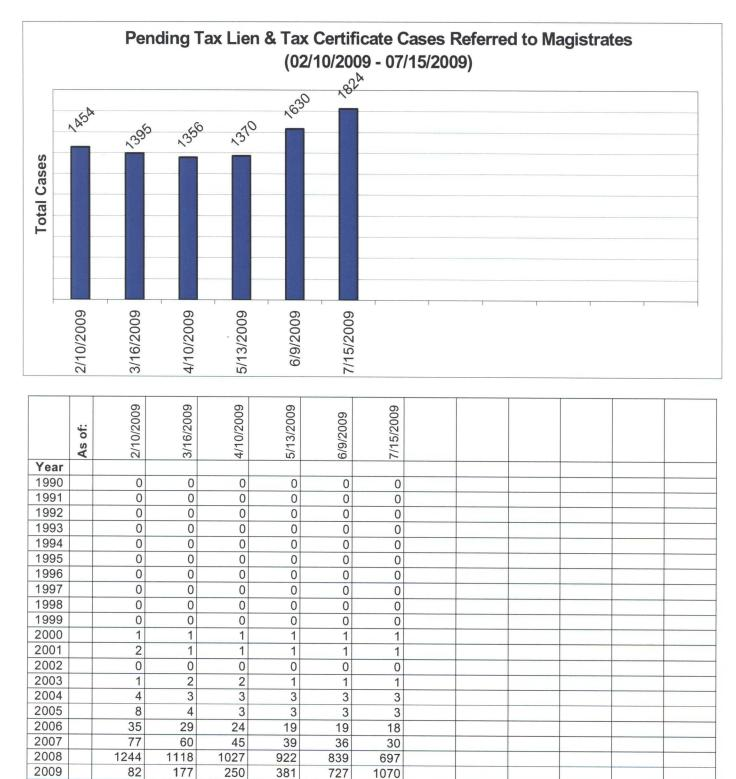
The following chart is a display of the number of pending tax Judicial Foreclosure cases referred to the Magistrates on specific dates. The table below shows the number of pending tax Judicial Foreclosure cases in each year since 1990.



	As of:	2/12/2008	3/17/2008	4/10/2008	5/12/2008	6/16/2008	7/18/2008	8/13/2008	9/19/2008	10/14/2008	11/14/2008	12/8/2008	1/15/2009
Year		6											
1990		0	0	0	0	0	0	0	0	0	0	0	0
1991		0	0	0	0	0	0	0	0	0	0	0	0
1992		0	0	0	0	0	0	0	0	0	0	0	0
1993		0	0	0	0	0	0	0	0	0	0	0	0
1994		0	0	0	0	0	0	0	0	0	0	0	0
1995		0	0	0	0	0	0	0	0	0	0	0	0
1996		0	0	0	0	0	0	0	0	0	0	0	0
1997		0	0	0	0	0	0	0	0	0	0	0	0
1998		0	0	0	0	0	0	0	0	0	0	0	0
1999		0	0	0	0	0	0	0	0	0	0	0	0
2000		0	0	0	0	0	0	0	0	0	1	1	1
2001		5	4	4	4	4	4	4	3	4	3	3	2
2002		2 3	1 2	1 1	1 0	9	7	6	4	3	2	5	0
2003		2 6	17	1 4	1 3	8	5	3	1	0	0	0	1
2004		6 9	5 1	4 4	3 9	2 6	2 4	2 1	1 4	9	8	5	5
2005		159	104	8 7	7 3	5 2	4 2	3 5	22	17	1 0	1 0	9
2006		3 4 4	274	2 1 9	175	136	118	9 5	7 0	6 0	5 2	5 0	3 9
2007		7 9 1	6 5 4	5 3 2	424	350	304	262	211	193	150	1 3 1	8 8
2008		9 5	127	2 1 3	262	306	381	424	401	408	641	8 1 9	1305
Total		1512	1243	1124	1000	891	885	850	726	694	867	1024	1450

Pending Tax Lien & Certificate Cases Referred to Magistrates (C)

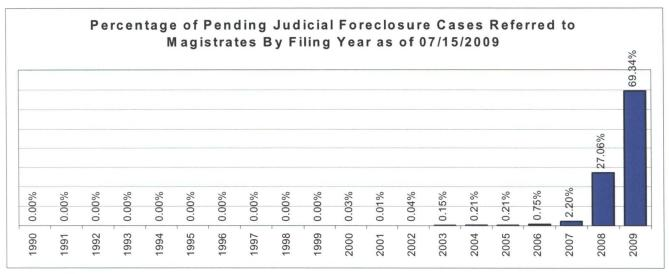
The following chart is a display of the number of pending tax Judicial Foreclosure cases referred to the Magistrates on specific dates. The table below shows the number of pending tax Judicial Foreclosure cases in each year since 1990.



Total

Percentage of Pending Judicial Foreclosure Cases By Filing Year

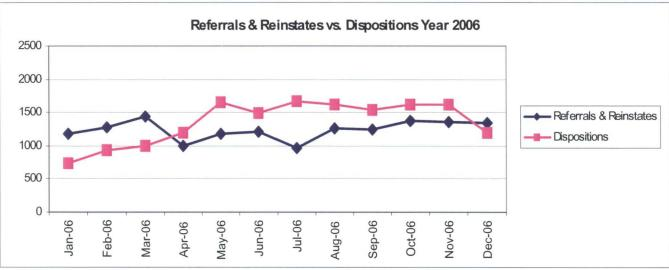
The following chart is a representation of the total number of pending Judicial Foreclosure cases by filing year expressed as a percentage on a specific date. The table below is the supporting data for this chart.



	As of:	7/15/2009	% of Total
Year			
1990		0	0.00%
1991		0	0.00%
1992		0	0.00%
1993		0	0.00%
1994		0	0.00%
1995		0	0.00%
1996		0	0.00%
1997		0	0.00%
1998		0	0.00%
1999		0	0.00%
2000		2	0.03%
2001		1	0.01%
2002		3	0.04%
2003		11	0.15%
2004		16	0.21%
2005		16	0.21%
2006		56	0.75%
2007		165	2.20%
2008		2030	27.06%
2009		5202	69.34%
Total		7502	100.00%

Judicial Foreclosure Clearance Rate Year 2006

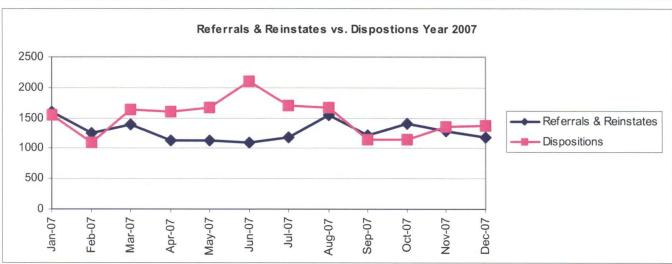




	Referrals & Reinstates	Dispositions	Clearance Rate
Jan-06	1173	743	63%
Feb-06	1275	933	73%
Mar-06	1439	996	69%
Apr-06	997	1198	120%
May-06	1173	1643	140%
Jun-06	1205	1482	123%
Jul-06	970	1669	172%
Aug-06	1252	1616	129%
Sep-06	1246	1537	123%
Oct-06	1367	1619	118%
Nov-06	1352	1624	120%
Dec-06	1343	1193	89%
Avg	1233	1354	112%
Total	14792	16253	

Judicial Foreclosure Clearance Rate Year 2007

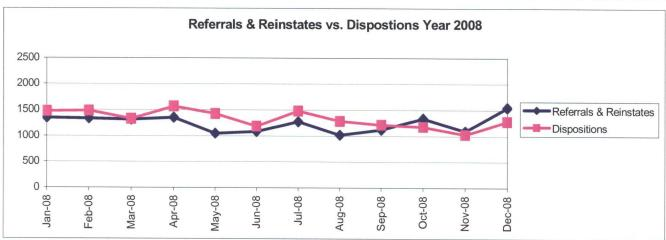




	Referrals & Reinstates	Dispositions	Clearance Rate
Jan-07	1591	1550	97%
Feb-07	1242	1095	88%
Mar-07	1393	1628	117%
Apr-07	1123	1592	142%
May-07	1126	1663	148%
Jun-07	1088	2109	194%
Jul-07	1187	1695	143%
Aug-07	1541	1666	108%
Sep-07	1222	1150	94%
Oct-07	1410	1138	81%
Nov-07	1280	1354	106%
Dec-07	1173	1365	116%
Avg	1281	1500	117%
Total	15376	18005	

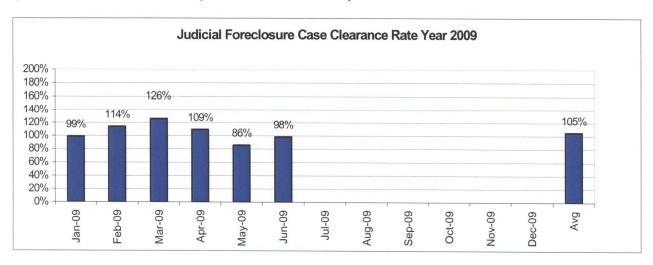
Judicial Foreclosure Clearance Rate Year 2008

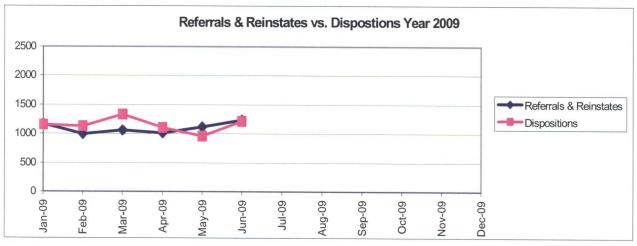




	Referrals & Reinstates	Dispositions	Clearance Rate
Jan-08	1346	1473	109%
Feb-08	1335	1483	111%
Mar-08	1317	1330	101%
Apr-08	1353	1567	116%
May-08	1048	1425	136%
Jun-08	1084	1188	110%
Jul-08	1276	1479	116%
Aug-08	1017	1283	126%
Sep-08	1121	1215	108%
Oct-08	1337	1177	88%
Nov-08	1093	1028	94%
Dec-08	1545	1282	83%
Avg	1239	1328	107%
Total	14872	15930	

Judicial Foreclosure Clearance Rate Year 2009

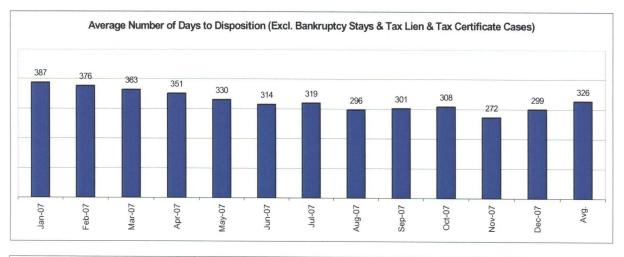


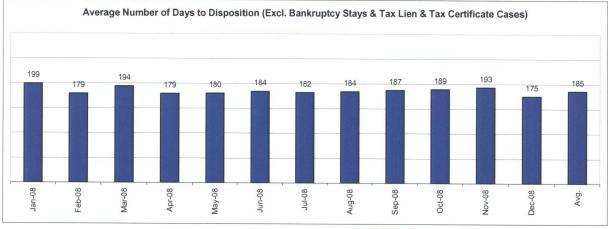


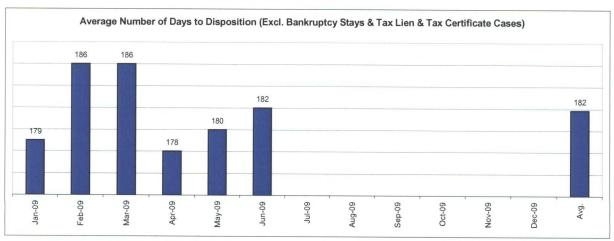
	Referrals & Reinstates	Dispositions	Clearance Rate
Jan-09	1167	1154	99%
Feb-09	991	1127	114%
Mar-09	1058	1331	126%
Apr-09	1010	1102	109%
May-09	1116	955	86%
Jun-09	1238	1214	98%
Jul-09			
Aug-09			
Sep-09			
Oct-09			
Nov-09			
Dec-09	*		
Avg	1097	1147	105%
Total	6580	6883	

Avg. Number of Days to Disp. (Excl. Bank. Stays & Tax Lien & Tax Cert.)

The average number of days to disposition is the number of days from filing to a final disposition entry being filed with the Clerk of Court. The data sample is based on all judicial foreclosure cases terminated by decree or dismissal (cases terminated by bankruptcy are not included) in a month. Each case is examined to determine the number of days between filing and termination with the periods that a case may have been in bankruptcy subtracted. Adding the total days of all of the cases minus bankruptcy periods and dividing by the total number of cases calculates the average. In the following chart, tax judicial foreclosure cases are excluded.

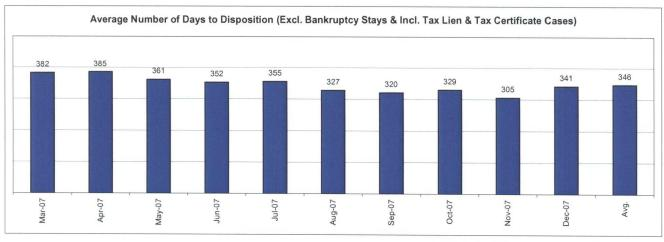


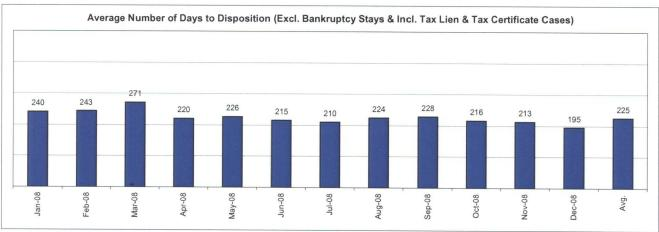


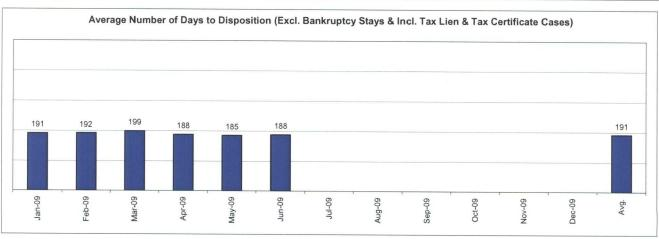


Avg. Number of Days to Disp. (Excl. Bank. Stays & Incl. Tax Lien & Tax Cert.)

The average number of days to disposition is the number of days from filing to a final disposition entry being filed with the Clerk of Court. The data sample is based on all Judicial Foreclosure cases terminated by decree or dismissal (cases terminated by bankruptcy are not included) in a month. Each case is examined to determine the number of days between filing and termination with the periods that a case may have been in bankruptcy subtracted. Adding the total days of all of the cases minus bankruptcy periods and dividing by the total number of cases calculates the average. In the following chart, all types of Judicial Foreclosure cases are included.



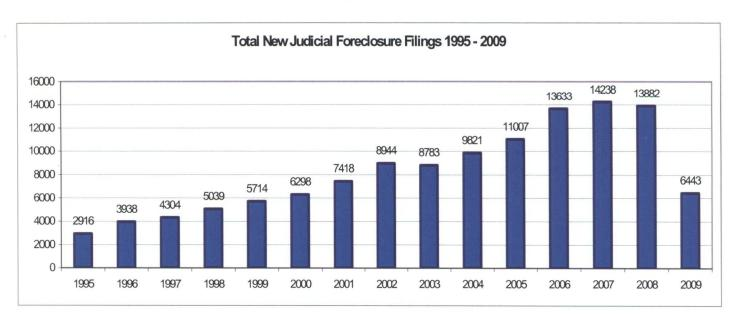




Total New Judicial Foreclosure Filings

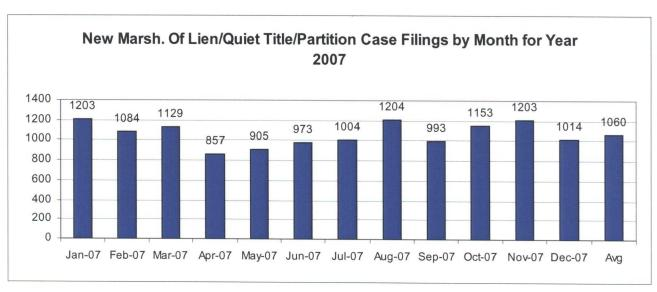
The following charts are provided as a historical view of new judicial foreclosure filings.

- 1. Total New Judicial Foreclosure Filings from 1995 2009
- 2. Total New Marsh of Lien/Quite Title/Partition Filings from 2007 2009 by Month
- 3. Total New Tax Lien & Tax Certificate Filings by Month for 2007 2009 by Month
- 4. Total New Judicial Foreclosure Filings from 2007 2009 by Month

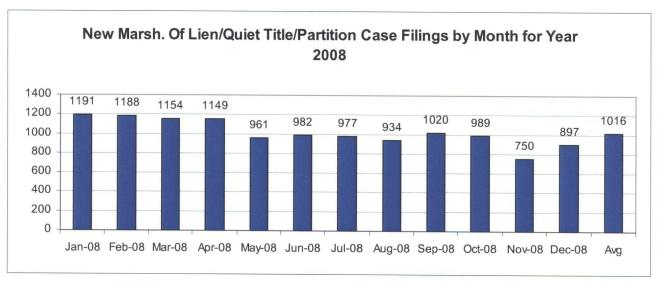


New Marsh. of Lien/Quiet Title/Partition Filings by Month for 2007 - 2009 YTD

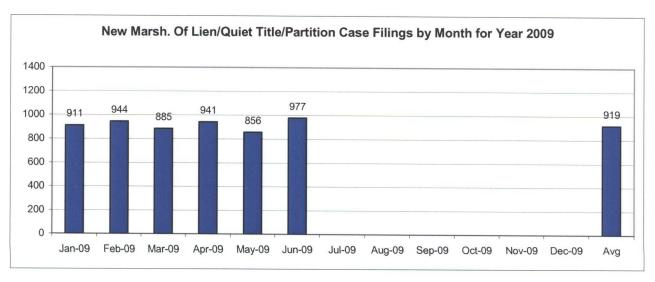
Month	# Filings
Jan-07	1203
Feb-07	1084
Mar-07	1129
Apr-07	857
May-07	905
Jun-07	973
Jul-07	1004
Aug-07	1204
Sep-07	993
Oct-07	1153
Nov-07	1203
Dec-07	1014
Avg	1060
Total	12722



Month	# Filings
Jan-08	1191
Feb-08	1188
Mar-08	1154
Apr-08	1149
May-08	961
Jun-08	982
Jul-08	977
Aug-08	934
Sep-08	1020
Oct-08	989
Nov-08	750
Dec-08	897
Avg	1016
Total	12192

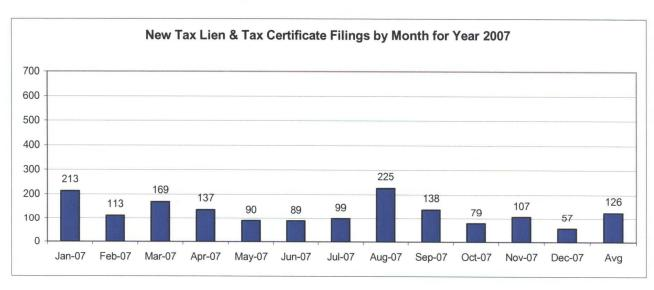


Month	# Filings			
Jan-09	911			
Feb-09	944			
Mar-09	885			
Apr-09	941			
May-09	856			
Jun-09	977			
Jul-09				
Aug-09				
Sep-09				
Oct-09				
Nov-09				
Dec-09				
Avg	919			
Total	5514			

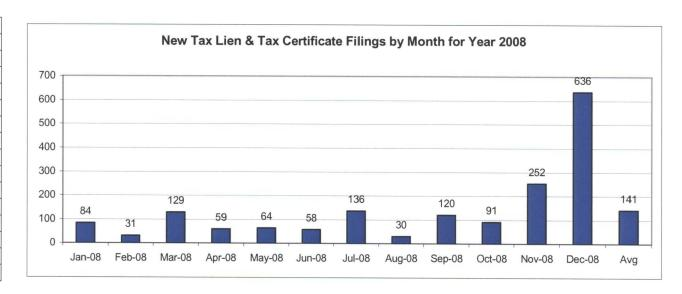


New Tax Lien & Certificate Filings by Month for Year 2007 - 2009 YTD

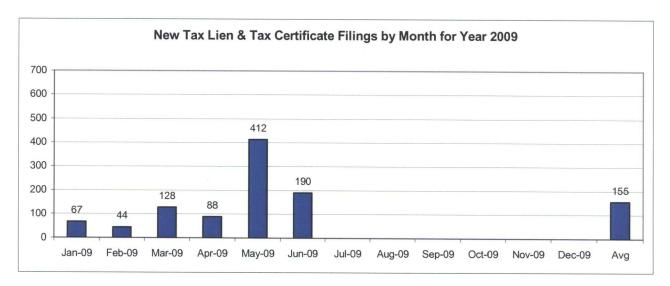
Month	# Filings	
	1000	
Jan-07	1203	
Feb-07	1084	
Mar-07	1129	
Apr-07	857	
May-07	905	
Jun-07	973	
Jul-07	1004	
Aug-07	1204	
Sep-07	993	
Oct-07	1153	
Nov-07	1203	
Dec-07	1014	
Avg	1060	
Total	12722	



Month	# Filings		
Jan-08	84		
Feb-08	31		
Mar-08	129		
Apr-08	59		
May-08	64		
Jun-08	58		
Jul-08	136		
Aug-08	30		
Sep-08	120		
Oct-08	91		
Nov-08	252		
Dec-08	636		
Avg	141		
Total	1690		



Month	# Filings
Jan-09	67
Feb-09	44
Mar-09	128
Apr-09	88
May-09	412
Jun-09	190
Jul-09	
Aug-09	
Sep-09	
Oct-09	
Nov-09	
Dec-09	
Avg	155
Total	929

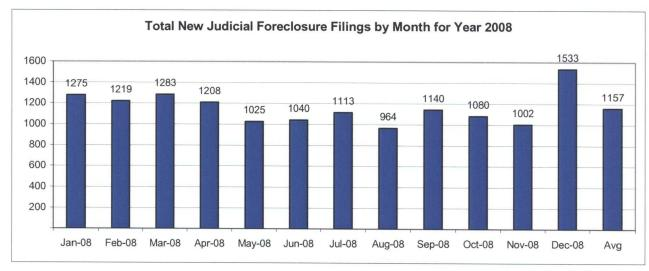


Total New Judicial Foreclosure Filings by Month for Year 2007 - 2009 YTD

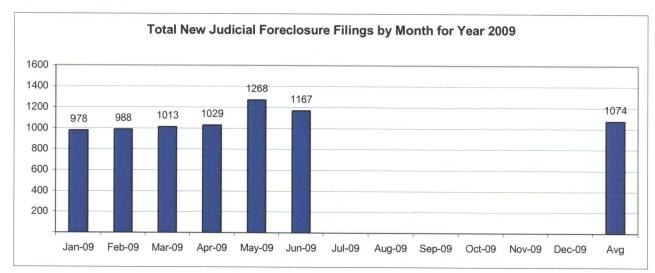
Month	# Filings		
Jan-07	1416		
Feb-07	1197 1298		
Mar-07			
Apr-07	994		
May-07	995		
Jun-07	1062		
Jul-07	1103		
Aug-07	1429		
Sep-07	1131		
Oct-07	1232		
Nov-07	1310		
Dec-07	1071		
Avg	1187		
Total	14238		











Magistrate's Monthly Report

The Magistrates' Monthly Report consists of 5 reports. Below is a description of each.

Magistrate's Monthly Supplemental Journal Entry Report (R415)

Retrieves total number of supplemental entries and Decrees of Confirmation of Sheriff's sale created during a specific period. A supplemental entry is any journal created by a magistrate, which does not close out a case. For example, any magistrate's order (MG) setting a hearing, any journal entry (JE) ruling on a motion, journals confirming Sheriff's sales, etc.).

Magistrate's Full Disposition Count by Magistrate Report (R413)

Retrieves total number of cases disposed of during a specific period. The dispositions are grouped by Magistrate and then broken down by the type of disposition (i. e. Default, Dismissed with Prejudice, Dismissed without Prejudice, etc.) This report can be printed three different ways. Including tax cases (Full Dispositions), excluding tax cases (Non-Tax Dispositions), and Tax cases only (Tax Dispositions).

Magistrate's Monthly Cases Referred/Reinstated Report (R418)

Retrieves newly filed cases referred to the Magistrates Dept. and cases previously disposed by the Magistrates Dept. that are reinstated and re-referred to the magistrates. The cases are separated by Tax (filing code 1465; Tax Judicial Foreclosure & 1466; Tax Certificate Judicial Foreclosure) and Non-Tax (1460; Judicial Foreclosure Marsh. Of Lien, 1480; Partition, 1470; Quiet Title, misc. (i. e. 1391; Contract Other, etc.).

Magistrate's Monthly Hearing Totals Report (R3146)

Retrieves total number of hearings held during one month. The hearings are grouped by Magistrate and then broken down by what type hearing was held (i. e. Default, Pretrial, etc.).

Magistrate's Monthly Case Load Report (R3147)

Retrieves individual caseload totals for individual magistrates during a specific period. The cases are grouped by magistrate and then broken down by case type (i. e. tax judicial foreclosure, tax certificate judicial foreclosure and non-tax judicial foreclosure).

CUYAHOGA COUNTY COURT OF COMMON PLEAS

DATE: 07/28/2009 TIME: 9:22 AM OFFICE OF THE MAGISTRATES
MAGISTRATE'S MONTHLY SUPPLEMENTALS BY CASE
REPORTING PERIOD: JUNE 2009

PAGE: 1 CMSR415D

SUPPLEMENTA	ALS	
BUCHA		360
AUGUSTY	'N	266
CUTHBER	T.	535
JACKSON		316
GONZALE	\mathbb{Z}	297
DYKE		289
BAKER		478
OLSZTYN		543
WEISS		242
HIPPLEY		360
VOZAR		337
LUCAS		240
KLEIN		349
GAUNTNE	ER	432
UNACCOU	JNTED FOR	0
	TOTAL	5044
CONFIRMATIO	ONS	
	TOTAL	481

CUYAHOGA COUNTY COURT OF COMMON PLEAS

OFFICE OF THE MAGISTRATES Full Disposition Count by Magistrate REPORTING PERIOD: FROM 06/01/2009 TO 06/30/2009

PAGE: 1 CMSR413

MagID	Dispose Type	Tax Cert.	Tax Treas.	Total
KCA				
	Bank	0	0	
	Def	0	0	2:
	Dism Ref. Vacate	0	0	26
	Court Trial	0	0	(
	Other	0	0	(
MAG'S		0	0	54
		···		
GDB	Bank	0	0	10
	Def	0	0	60
	Dism	0	0	33
	Ref. Vacate	0	0	(
	Court Trial	0	0	(
MAG'S T	Other	0 0	0	104
MAGS		0		105
SMB				
	Bank	0	0	20
	Def Dism	0	0	30
	Ref. Vacate	0	0	23
	Court Trial	0	0	(
	Other	0	0	4
MAG'S T	TOTAL	0	0	<u>67</u>
ARC			-	
	Bank	0	0	9
	Def	0	0	3:
	Dism	0	0	40
	Ref. Vacate Court Trial	0	0	(
	Other	0	0	3
MAG'S T		0	0	93
JTD	Dowle	0	0	10
	Bank Def	0 2	0	10
	Dism	1	ő	30
	Ref. Vacate	0	0	(
	Court Trial	0	0	(
*	Other	1	2	4
MAG'S T	OTAL	4	2	<u>8</u> 4
TMG				
	Bank	0	0	4
	Def	0	0	20
	Dism Ref. Vacate	0	0	33
	Court Trial	0	0	(
	Other	Ő	0	5
MAG'S T		0	0	<u>62</u>
TG				
	Bank	0	0	11
	Def	0	0	41
	Dism	0	0	32
	Ref. Vacate	0	0	0
	Court Trial Other	0	0	5
MAG'S T		0	0	89
KH	Bank	0	0	6
	Def	0	Ö	29
	Dism	0	0	30

DATE: 07/28/2009

TIME: 9:24 AM

Decrees	622
Defaults	491
Other	131
Court Trial	0
Dismissals	499
Bankruptcy	93
Ref. Vacated	0
Grand Total	1214

CUYAHOGA COUNTY COURT OF COMMON PLEAS

OFFICE OF THE MAGISTRATES

Full Disposition Count by Magistrate REPORTING PERIOD: FROM 06/01/2009 TO 06/30/2009

PAGE: 2 CMSR413

M	agID	Dispose Type	Tax Cert.	Tax Treas.	Total
		Ref. Vacate	0	0	0
		Court Trial	0	0	0
		Other	0	0	4
<u>M</u>	AG'S T	OTAL	0	0	<u>69</u>
Л	J				3
-		Bank	0	0	15
		Def	0	0	40
		Dism	0	0	61
		Ref. Vacate	0	0	0
		Court Trial Other	0	0	0
M	AG'S T		0	0	125
					120
M	K				
		Bank	0	0	7
		Def Dism	0	0	32 46
		Ref. Vacate	0	0	0
		Court Trial	Õ	0	0
		Other	0	0	4
\mathbf{M}	AG'S TO	OTAL	0	0	<u>89</u>
PL	,	Bank	1	0	1
		Def	8	0	1 8
		Dism	8	3	11
		Ref. Vacate	0	0	0
		Court Trial	0	0	0
		Other	4	25	29
<u>M</u> 2	AG'S TO	<u> JTAL</u>	21	28	<u>49</u>
CE	EO				
		Bank	0	0	5
		Def	0	0	43
		Dism Ref. Vacate	0	0	53
		Court Trial	0	0	0
		Other	0	0	11
<u>M</u>	AG'S TO	OTAL	0	0	<u>112</u>
TJ	v			-	_
		Bank	0	0	7
		Def Dism	0 2	1	67 46
		Ref. Vacate	0	0	0
		Court Trial	0	0	0
		Other	0	2	11
<u>M</u> 2	AG'S TO	<u>OTAL</u>	2	3	<u>131</u>
CV					
		Bank	1	2	3
		Def Dism	24 14	0	25
		Ref. Vacate	0	9	23
		Court Trial	0	0	0
		Other	3	31	34
MA	G'S TO		42	42	85

DATE: 07/28/2009

TIME: 9:24 AM

DATE: 07/28/2009 **TIME:** 09:24 AM

OFFICE OF THE MAGISTRATES MAGISTRATE'S MONTHLY REF/REIN CASES FROM 06/01/2009 TO 06/30/2009

CMSR418

MAGISTRATE		NEW REFE			REINSTATED					
	Tax Treas.	Tax Cert.	Non-Tax	Total	Tax Treas.	Tax Cert.	Non-Tax	Total		
AUGUSTYN/KEVIN/C	0	0	37	37	0	0	2	2		
BAKER/GAIL/D	0	0	76	76	0	0	6	6		
BUCHA/STEPHEN/M	0	0	58	58	0	0	3	3		
CUTHBERT/AMY/R	0	0	84	84	0	0	5	5		
DYKE/JOHN/T	5	0	68	73	0	0	7	7		
GAUNTNER/TIMOTHY/M	0	0	55	55	0	0	6	6		
GONZALEZ/TRACEY/	0	0	148	148	0	0	6	6		
HIPPLEY/KEVIN/	0	0	82	82	0	0	3	3		
JACKSON/JIM/L	0	0	87	87	0	0	4	4		
KLEIN/MONICA/	0	0	77	77	0	0	2	2		
LUCAS/PAUL/	45	64	0	109	0	2	0	2		
OLSZTYN/CHRISTOPHER/E	0	0	79	79	0	0	9	9		
VOZAR/THOMAS/J	4	1	89	94	0	0	13	13		
WEISS/CAROL/	47	63	0	110	0	1	0	1		
TOTAL	101	128	940	1169	0	3	66	69		
COMBINED TOTAL 1238										

COMBINED TOTAL

1238

OFFICE OF THE MAGISTRATES MAG MONTHLY HEARING TOTALS Percenting Periods Agree 2000

TIME: 09:25 AM Reporting Period: June 2009

DATE: 07/28/2009

Pretrials

8

PAGE: 1 CMSR3146

0).25 Hivi		Reporting Ferrou. Suite 2007	CMSK3140
		Monthly Hearing Total 930	
AUGUSTYN			
Default Hearings	38		
Tax Hearings	0		
Pretrials	13		
TOTAL:	51		
BAKER			
Default Hearings	68		
Tax Hearings	0		
Pretrials	3		
TOTAL:	71		
BUCHA			
Default Hearings	36		
Tax Hearings	0		
Pretrials	24		
TOTAL:	60		
CUTHBERT			
Default Hearings	61		
Tax Hearings	0		
Pretrials	21		
TOTAL:	82		
DYKE			
Default Hearings	38		
Tax Hearings	0		
Pretrials	8		
TOTAL:	46		
GAUNTNER			
Default Hearings	36		
Tax Hearings	0		
Pretrials	19		
TOTAL:	55		
GONZALEZ			
Default Hearings	47		
Tax Hearings	0		
Pretrials	8		
TOTAL:	55		
HIPPLEY			
Default Hearings	58		
Tax Hearings	0		
Pretrials	10		
TOTAL:	68		
JACKSON			
Default Hearings	70		
Tax Hearings	0		
Pretrials	17		
TOTAL:	87		
KLEIN			
Default Hearings	58		
Tax Hearings	0		
Pretrials	Q		

OFFICE OF THE MAGISTRATES MAG MONTHLY HEARING TOTALS Reporting Period: June 2009

DATE: 07/28/2009 TIME: 09:25 AM

PAGE: 2 **CMSR3146**

TOTAL:	66		
LUCAS			
Default Hearings	3		
Tax Hearings	45		
Pretrials	22		
TOTAL:	70		
OLSZTYN			
Default Hearings	55		
Tax Hearings	0		
Pretrials	14		
7			
TOTAL:	69		
VOZAR			
Default Hearings	80		
Tax Hearings	0		
Pretrials	18		
TOTAL:	98		
WEISS			
Default Hearings	4		
Tax Hearings	42		
Pretrials	6		
TOTAL:	52		

DATE: 07/28/2009 TIME: 9:25 AM Office of the Magistrates Magistrate's Monthly Case Load MONTH: JUNE 2009

PAGE: 1 CMSR3147

Magistrate Name	Non Tax Total	Tax Cert.	Tax Treas.	Total Tax	Total Cases
AUGUSTYN	250	0	0	0	250
BAKER	438	0	0	0	438
BUCHA	344	0	0	0	344
CUTHBERT	499	0	0	0	499
DYKE	341	11	25	36	377
AUNTNER	343	0	0	0	343
ONZALEZ	459	0	0	0	459
IPPLEY	655	0	0	0	655
CKSON	596	0	0	0	596
LEIN	506	0	0	0	506
JCAS	5	288	548	836	841
LSZTYN	418	0	0	0	418
OZAR	552	12	32	44	596
ÆISS	2	241	459	700	702
	Non Tax Total: 5408	Cert.Tax Total: 552 Tax Trea	s. Total: 1064 T	Cotal Tax: 1616 To	otal Cases: 7024

Report CMSR1062 - Judicial Foreclosure Statistics by Judge

Report CMSR1062 provides a list of judicial foreclosure case activity for each Judge. The report identifies how many cases were pending at the beginning of the period. The new cases filed and cases that were transferred in or reactivated are added to the number pending at the beginning of the period. It then shows the type and number of terminations for the period. The total terminations are subtracted from the total pending which provides the pending at the end of the period.

DATE: 08/05/2009 TIME: 01:43 PM Foreclosure Statistics by Judge Reporting Period: June 2009

PAGE: 1 CMSR1062

Judge							
AMBROSE, DICK	(D (D : 1	El El); G F! 1				
	g at Beg of Period 204		New Cases Filed 36	Cases Tra	ansferred In / Reactivate 11	d	Tota
Terminations	Bankruptcy	Default	RefVacated	Court Trial	Dismiss	Other	Tota
	1	14	0	0	19	12	46
					Total Pending at End	of Period	205
BURNSIDE, JANET I							
Pendin Terminations	g at Beg of Period 227		New Cases Filed 44	Cases Tra	ansferred In / Reactivate 11	d	Tota 282
	Bankruptcy 2	Default 12	RefVacated 0	Court Trial 0	Dismiss 14	Other 9	Total
2					Total Pending at End	of Period	245
CALABRESE, DEEN.			New Constitut	О Т	6 11 /D /		
	g at Beg of Period 237		New Cases Filed 38	Cases Ira	nsferred In / Reactivate 2	d	Total
Terminations	Bankruptcy	Default	RefVacated	Court Trial	Dismiss	Other	Total
	5	11	0	0	10	6	32
		THE STATE OF THE S			Total Pending at End	of Period	245
CALLAHAN, KENNE Pendinį	ETH R g at Beg of Period		New Cases Filed	Cases Tra	nsferred In / Reactivate	d	Total
Terminations	1		0		0		1
	Bankruptcy 0	Default 0	RefVacated 0	Court Trial 0	Dismiss 0	Other 0	Total 0
					Total Pending at End	of Period	1
CORRIGAN, BRIAN J	J g at Beg of Period		Nove Const Eiled	O	6 11 (7)		
	249		New Cases Filed 45	Cases Ira	nsferred In / Reactivated 2	1	Total 296
Terminations	Bankruptcy	Default	RefVacated	Court Trial	Dismiss	Other	Total
	6	18	0	0	12	9	45
			3	n 1 1 1 1 1 1 1 1 1 1 1 1 1 1 1 1 1 1 1	Total Pending at End	of Period	251
CORRIGAN, PETER J	J g at Beg of Period		New Cases Filed	Cogog Tro	nsferred In / Reactivated	1	T 1
	207		38	Cases IIa	3	1	Total 248
Terminations	Bankruptcy	Default	RefVacated	Court Trial	Dismiss	Other	Total
	3	20	0	0	24	9	56
					Total Pending at End	of Period	192
OONNELLY, MICHAI Pending	EL P g at Beg of Period		New Cases Filed	Cases Tra	nsferred In / Reactivated		Total
Terminations	258		27	Cusco 11a	5		290
i cilimiations	Bankruptcy	Default	RefVacated	Court Trial	Dismiss	Other	Total
	3	8	0	0	10	8	29
					Total Pending at End of	of Period	261

DATE: 08/05/2009 TIME: 01:43 PM Foreclosure Statistics by Judge Reporting Period: June 2009

PAGE: 2 CMSR1062

Judge		ž					
	at Beg of Period 179		New Cases Filed 30	Cases Tra	nsferred In / Reacti	vated	Total 216
Terminations	Bankruptcy 4	Default 15	RefVacated 0	Court Trial Dismiss 0 15		Other 4	Total
					Total Pending at I	End of Period	178
	A at Beg of Period 292		New Cases Filed 38	Cases Tra	nsferred In / Reacti	vated	Total
Terminations	Bankruptcy 2	Default 14	RefVacated 0	Court Trial 0	Dismiss 12	Other 1	Total 29
					Total Pending at I	End of Period	304
FUERST, NANCY A Pending Terminations	at Beg of Period 249		New Cases Filed 40	Cases Tra	nsferred In / Reacti	vated	Total 294
	Bankruptcy 5	Default 30	RefVacated 0	Court Trial 0	Dismiss 15	Other 10	Total 60
				****	Total Pending at I	End of Period	234
	NA at Beg of Period 185		New Cases Filed 34	Cases Tran	nsferred In / Reactiv	vated	Total 225
Terminations	Bankruptcy 0	Default 12	RefVacated 0	Court Trial 0	Dismiss 15	Other 15	Total 42
					Total Pending at E	and of Period	183
GALLAGHER, EILEEN Pending Terminations	N T at Beg of Period 224		New Cases Filed 28	Cases Trai	nsferred In / Reactiv	vated	Total 264
Terrinagons	Bankruptcy 3	Default 12	RefVacated 0	Court Trial 0	Dismiss 10	Other 12	Total 37
					Total Pending at E	and of Period	227
GALLAGHER, HOLLII Pending Terminations	E L at Beg of Period 206		New Cases Filed 35	Cases Tran	nsferred In / Reactiv 5	rated	Total 246
1 chimatons	Bankruptcy 1	Default 11	RefVacated 0	Court Trial 0	Dismiss 13	Other 10	Total 35
					Total Pending at E	nd of Period	211
	at Beg of Period 261		New Cases Filed 39	Cases Trar	nsferred In / Reactiv 10	rated	Total 310
Terminations	Bankruptcy 3	Default 25	RefVacated 0	Court Trial 0	Dismiss 16	Other 14	Total 58
					Total Pending at E	nd of Period	252

DATE: 08/05/2009 TIME: 01:43 PM Foreclosure Statistics by Judge Reporting Period: June 2009

PAGE: 3 CMSR1062

Judge ————————————————————————————————————							
	at Beg of Period 259		New Cases Filed 38	Cases Tra	nsferred In / Reactiv 11	rated	Total 308
Terminations	Bankruptcy 7	Default 14	RefVacated 0	Court Trial 0	Dismiss 12	Other 4	Total
					Total Pending at E	and of Period	271
	at Beg of Period 213		New Cases Filed 34	Cases Tra	nsferred In / Reactiv	vated	Total 250
Terminations	Bankruptcy 4	Default 15	RefVacated 0	Court Trial 0	Dismiss 13	Other 6	Total 38
					Total Pending at E	and of Period	212
MCCAFFERTY, BRID Pending Terminations	GET M g at Beg of Period 166		New Cases Filed 40	Cases Tra	nsferred In / Reactiv 6	vated	Total 212
1 emmadons	Bankruptcy 2	Default 12	RefVacated 0	Court Trial 0	Dismiss 14	Other 9	Total 37
					Total Pending at E	End of Period	175
	THY g at Beg of Period 193		New Cases Filed 34	Cases Tra	nsferred In / Reactiv	vated	Total 227
Terminations	Bankruptcy 1	Default 10	RefVacated 0	Court Trial	Dismiss 15	Other 8	Total
					Total Pending at E	End of Period	193
MCDONNELL, NANC Pending Terminations	CY R s at Beg of Period 54		New Cases Filed 2	Cases Tra	nsferred In / Reactiv 2	vated	Total 58
Tenniadons	Bankruptcy 0	Default 4	RefVacated 0	Court Trial 0	Dismiss 2	Other 2	Total 8
					Total Pending at E	End of Period	50
	Y J at Beg of Period 228		New Cases Filed 45	Cases Tra	nsferred In / Reactiv	vated	Total 283
Terminations	Bankruptcy 1	Default 20	RefVacated 0	Court Trial 0	Dismiss 23	Other 17	Total 61
					Total Pending at E	End of Period	222
	ARD J at Beg of Period 213		New Cases Filed 32	Cases Tra	nsferred In / Reactiv 4	vated	Total 249
Terminations	Bankruptcy 2	Default 16	RefVacated 0	Court Trial 0	Dismiss 12	Other 9	Total
					Total Pending at E	and of Period	210

DATE: 08/05/2009 TIME: 01:43 PM Foreclosure Statistics by Judge Reporting Period: June 2009

PAGE: 4 CMSR1062

Judge						
Pending at Beg of Pe	eriod 231	New Cases Filed 32	Cases Tra	nsferred In / Reactiv	vated	Total 273
Terminations Bankru	uptcy Default		Court Trial	Other 7	Total	
				Total Pending at I	End of Period	223
O'DONNELL, JOHN P Pending at Beg of Po	eriod 228	New Cases Filed 38	Cases Tra	nsferred In / Reacti	vated	Total 271
Terminations Bankru	optcy Default 0 15		Court Trial 0	Dismiss 18	Other 11	Total
				Total Pending at I	End of Period	227
RUSSO, JOHN J Pending at Beg of Po	eriod 229	New Cases Filed 33	Cases Tra	nsferred In / Reacti 5	vated	Total 267
Bankru	nptcy Default		Court Trial 0	Dismiss 22	Other 13	Total 51
				Total Pending at I	End of Period	216
RUSSO, JOSEPH D Pending at Beg of Po	eriod 211	New Cases Filed	Cases Tra	nsferred In / Reacti	vated	Total 252
Terminations Bankru	Default 3		Court Trial 0	Dismiss 18	Other 5	Total
				Total Pending at I	End of Period	212
RUSSO, MICHAEL J Pending at Beg of Po	eriod 211	New Cases Filed 32	Cases Tra	nsferred In / Reacti	vated	Total 250
Terminations Bankru	pptcy Default 3		Court Trial 0	Dismiss 16	Other 6	Total
				Total Pending at E	End of Period	211
RUSSO, NANCY MARGARET Pending at Beg of Pe	eriod 136	New Cases Filed 30	Cases Tra	nsferred In / Reactiv	vated	Total 175
Bankru	ptcy Default 3 15		Court Trial 0	Dismiss 6	Other 6	Total
				Total Pending at E	End of Period	145
	eriod 241	New Cases Filed 38	Cases Tra	nsferred In / Reactiv	vated	Total 282
Terminations Bankru	ptcy Default 5 36		Court Trial 0	Dismiss 7	Other 7	Total
				Total Pending at E	End of Period	227

DATE: 08/05/2009 TIME: 01:43 PM Foreclosure Statistics by Judge

Reporting Period: June 2009

PAGE: 5 CMSR1062

Judge						
Pending at Beg of Pe	eriod 241	New Cases Filed 28	Cases Tra	nsferred In / Reactiv 4	vated	Total 273
	Bankruptcy Default 1 9		Court Trial 0	Dismiss 27	Other 4	Total
				Total Pending at E	End of Period	232
SUSTER, RONALD Pending at Beg of Pe	eriod 183	New Cases Filed 32	Cases Tra	nsferred In / Reactiv	vated	Total 216
1 erminacions Bankru	ptcy Default 1 2		Court Trial 0	Dismiss 7	Other 6	Total
				Total Pending at E	End of Period	200
SUTULA, JOHN D Pending at Beg of Pe Terminations	eriod 258	New Cases Filed 35	Cases Tra	nsferred In / Reactiv 4	vated	Total 297
Bankru	ptcy Default 2 13		Court Trial 0	Dismiss 7	Other 8	Total 30
				Total Pending at E	and of Period	267
	riod 180	New Cases Filed 31	Cases Tra	nsferred In / Reactiv	7ated	Total 220
Terminations Bankru	ptcy Default 4 12	RefVacated 0	Court Trial	Dismiss 11	Other 9	Total
				Total Pending at E	and of Period	184
YNENBERG, JOAN Pending at Beg of Pe Terminations	riod 258	New Cases Filed 34	Cases Tra	nsferred In / Reactiv 4	vated	Total 296
Bankru	ptcy Default 5 11	RefVacated 0	Court Trial 0	Dismiss 28	Other 9	Total
				Total Pending at E	nd of Period	243
TERRY, STEVEN J Pending at Beg of Pe Terminations	riod 189	New Cases Filed 39	Cases Tra	nsferred In / Reactiv	rated	Total 239
Bankruj	ptcy Default 6	RefVacated 0	Court Trial 0	Dismiss 14	Other 6	Total 29
				Total Pending at E	nd of Period	210
	riod 269	New Cases Filed 38	Cases Tran	nsferred In / Reactiv 10	rated	Total 317
Terminations Bankrup	otcy Default 3 16	RefVacated 0	Court Trial 0	Dismiss 26	Other 6	Total 51
				Total Pending at En	nd of Period	266

Monthly Summary

MONTHLY SUMMARY June 2009

TRIALS
URV COURT

		AS	SIGN	ED		JU	RY	CO	OURT	r			PEND	ING		+
NAME	PEND	CV	CR	TOT	CV	CR	TOT	CV	CR	TOT	DISP	CV	FR	CR	TOT	-
Dick Ambrose	672	103	52	155	1	3	4	0	0	0	168	289	205	165	659	+ 13
Janet R. Burnside	705	106	43	149	0	2	2	2	1	3	147	318	248	141	707	- 2
Deena R. Calabrese	774	96	45	141	1	2	3	1	0	1	154	323	245	193	761	+ 13
Brian J. Corrigan	865	95	37	132	2	0	2	0	1	1	138	424	250	185	859	+ 6
Peter J. Corrigan	647	94	44	138	2	1	3	0	0	0	156	305	212	112	629	+ 18
Michael P. Donnelly	677	93	57	150	2	1	3	0	0	0	125	314	271	117	702	- 25
Carolyn B. Friedland	758	101	46	147	0	0	0	0	2	2	172	362	192	179	733	+ 25
Stuart A. Friedman	835	97	45	142	0	1	1	0	1	1	157	323	315	182	820	+ 15
Nancy A. Fuerst	662	101	49	150	1	0	1	0	0	0	145	292	234	141	667	- 5
Eileen A. Gallagher	697	105	35	140	0	1	1	0	1	1	154	355	224	104	683	+ 14
Eileen T. Gallagher	650	105	53	158	1	0	1	1	1	2	139	296	226	147	669	- 19
Hollie L. Gallagher	627	99	51	150	1	0	1	0	0	0	123	303	213	138	654	- 27
Daniel Gaul	799	103	64	167	0	0	0	0	0	0	148	350	273	195	818	- 19
Lance T. Mason	823	99	44	143	0	2	2	0	2	2	163	355	281	167	803	+ 20
David T. Matia	605	95	54	149	0	1	1	0	0	0	134	283	212	125	620	- 15
Bridget M. McCafferty	375	96	41	137	2	3	5	0	0	0	136	150	143	83	376	- 1
Timothy McCormick	608	94	50	144	0	1	1	0	0	0	111	346	194	101	641	- 33
Nancy R. McDonnell	162	11	8	19	0	0	0	0	0	0	25	79	58	19	156	+6
Timothy J. McGinty	569	103	42	145	0	1	1	0	0	0	142	274	222	76	572	- 3
Richard J. McMonagle	774	94	51	145	0	1	1	0	0	0	143	437	218	121	776	- 2
Timothy E. McMonagle	671	102	45	147	1	0	1	1	0	1	139	339	223	117	679	- 8
John P. O'Donnell	596	96	46	142	0	3	3	0	0	0	124	284	227	103	614	- 18
John J. Russo	616	99	55	154	2	1	3	0	2	2	169	294	216	91	601	+ 15
Joseph D. Russo	792	104	50	154	1	0	1	2	1	3	181	339	211	215	765	+ 27
Michael J. Russo	640	101	52	153	1	1	2	0	0	0	139	296	210	148	654	- 14
Nancy Margaret Russo	478	103	40	143	0	0	0	0	1	1	144	253	164	60	477	+ 1
Shirley Strickland Saffold	694	97	44	141	0	2	2	0	0	0	157	282	228	168	678	+ 16
Brendan J. Sheehan	733	99	52	151	1	3	4	0	1	1	161	370	232	121	723	+ 10
Ronald Suster	718	96	43	139	0	0	0	0	2	2	136	320	202	199	721	- 3
John D. Sutula	857	95	71	166	1	0	1	6	3	9	198	348	265	212	825	+ 32
Kathleen Ann Sutula	535	105	47	152	1	0	1	0	1	1	119	265	184	119	568	- 33
Joan Synenberg	825	98	58	156	1	1	2	0	1	1	172	427	271	111	809	+ 16
Steven J. Terry	779	104	33	137	0	1	1	0	1	1	138	361	213	204	778	+ 1
José A. Villanueva	778	101	45	146	0	1	1	0	0	0	161	353	290	120	763	+ 15
TOTALS	22996	3290	1592	4882	22	33	55	13	22	35	4918	10709	7572	4679	22960	+ 36

Year to Date Summary

SUMMARY FOR THE COURT

January - June 2009

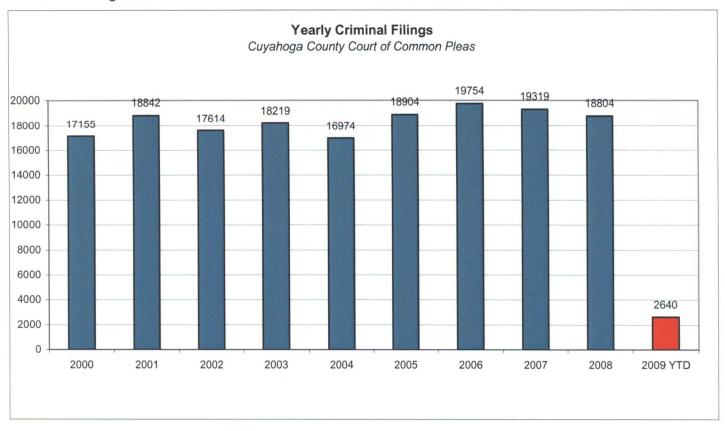
		16	SIGN	ED.		JU		ALS	OURT	r			PEND	TNC		***************************************
NAME	PEND	CV	CR	TOT	CV	CR	TOT	CV		TOT	DISP	CV	FR	CR	TOT	+
Dick Ambrose	717	566	286	852	4	11	15	3	5	8	910	289	205	165	659	+ 58
Janet R. Burnside	683	563	247	810	1	10	11	2	10	12	786	318	248	141	707	- 24
Deena R. Calabrese	762	592	335	927	4	8	12	1	2	3	928	323	245	193	761	+1
Brian J. Corrigan	885	551	249	800	8	5	13	0	10	10	826	424	250	185	859	+ 26
Peter J. Corrigan	675	550	247	797	5	11	16	0	0	0	843	305	212	112	629	+ 46
Michael P. Donnelly	719	546	266	812	3	8	11	2	3	5	829	314	271	117	702	+ 17
Carolyn B. Friedland	740	565	256	821	2	6	8	0	8	8	828	362	192	179	733	+7
Stuart A. Friedman	851	565	277	842	3	7	10	0	8	8	873	323	315	182	820	+ 31
Nancy A. Fuerst	710	552	287	839	4	5	9	0	3	3	882	292	234	141	667	+ 43
Eileen A. Gallagher	729	565	238	803	1	4	5	4	8	12	849	355	224	104	683	+ 46
Eileen T. Gallagher	711	611	243	854	6	6	12	1	3	4	896	296	226	147	669	+ 42
Hollie L. Gallagher	650	556	173	729	3	11	14	0	1	1	725	303	213	138	654	- 4
Daniel Gaul	913	551	291	842	3	2	5	0	2	2	937	350	273	195	818	+ 95
Lance T. Mason	819	546	263	809	0	9	9	0	4	4	825	355	281	167	803	+ 16
David T. Matia	676	556	256	812	1	5	6	1	3	4	868	283	212	125	620	+ 56
Bridget M. McCafferty	399	551	218	769	4	16	20	1	2	3	792	150	143	83	376	+ 23
Timothy McCormick	728	542	243	785	5	7	12	1	12	13	872	346	194	101	641	+ 87
Nancy R. McDonnell	172	123	48	171	0	5	5	0	0	0	187	79	58	19	156	+ 16
Timothy J. McGinty	552	607	215	822	3	15	18	1	0	1	802	274	222	76	572	- 20
Richard J. McMonagle	776	544	239	783	0	6	6	0	3	3	783	437	218	121	776	0
Timothy E. McMonagle	698	563	241	804	5	7	12	1	3	4	823	339	223	117	679	+ 19
John P. O'Donnell	610	546	194	740	4	11	15	9	2	11	736	284	227	103	614	- 4
John J. Russo	605	551	277	828	5	7	12	1	5	6	832	294	216	91	601	+ 4
Joseph D. Russo	853	577	283	860	3	5	8	3	6	9	948	339	211	215	765	+ 88
Michael J. Russo	652	566	258	824	1	9	10	2	2	4	822	296	210	148	654	- 2
Nancy Margaret Russo	450	566	232	798	2	2	4	1	10	11	771	253	164	60	477	- 27
Shirley Strickland Saffold	726	554	249	803	4	8	12	0	2	2	851	282	228	168	678	+ 48
Brendan J. Sheehan	759	571	246	817	4	14	18	0	10	10	853	370	232	121	723	+ 36
Ronald Suster	712	550	264	814	2	4	6	1	12	13	805	320	202	199	721	- 9
John D. Sutula	899	536	307	843	3	9	12	11	14	25	917	348	265	212	825	+ 74
Kathleen Ann Sutula	603	550	211	761	1	20	21	1	6	7	796	265	184	119	568	+ 35
Joan Synenberg	837	550	243	793	1	5	6	0	6	6	821	427	271	111	809	+ 28
Steven J. Terry	865	566	267	833	2	9	11	0	1	1	920	361	213	204	778	+ 87
José A. Villanueva	868	560	226	786	2	5	7	0	3	3	891	353	290	120	763	+ 105
TOTALS	24004	18608	8375	26983	99	272	371	47	169	216	28027	10709	7572	4679	22960	+ 1044

Corrections/Adjustments

Corrections / Adjustments

There was an error in the Yearly Criminal Filings statistics for the month of February 2009.

The following chart reflects the corrected number.

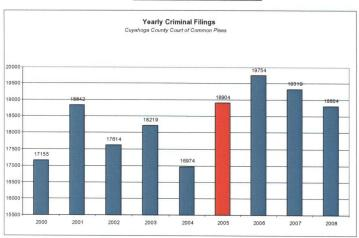


Corrections / Adjustments

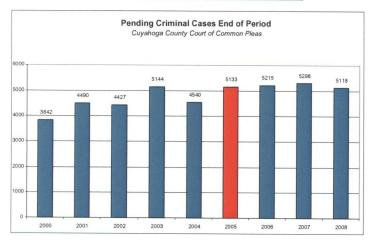
There was an error in the Yearly Criminal Filings, Yearly Criminal Terminations, Pending Criminal Cases End of Period, and Clearance Rate statistics for the year 2005.

The following charts reflect the corrected numbers.

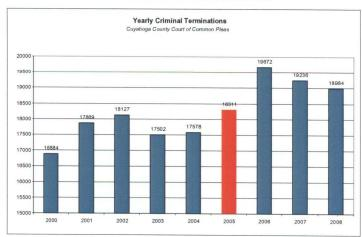
Yearly Criminal Filings



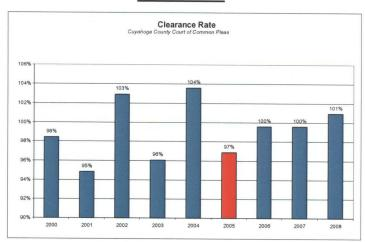
Pending Criminal Cases End of Period



Yearly Criminal Terminations

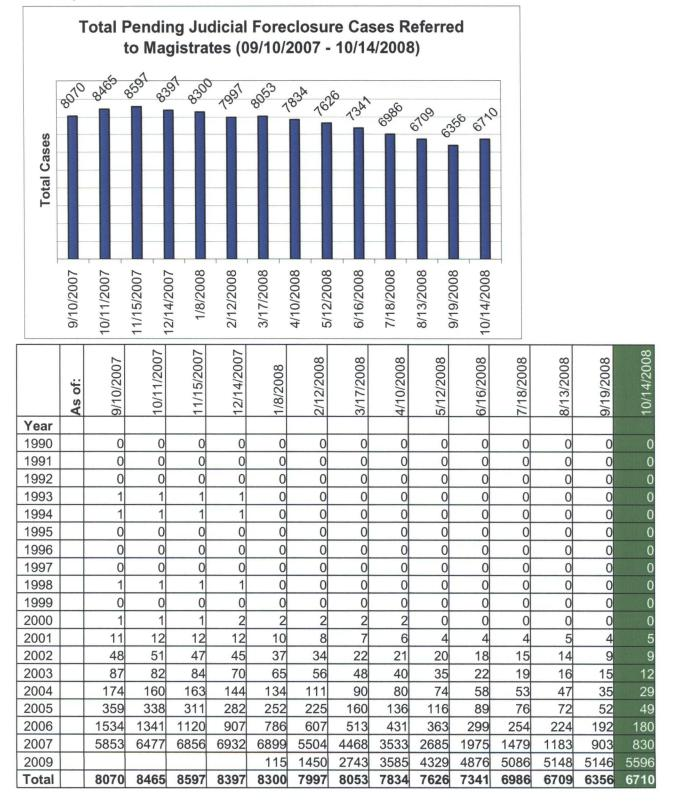


Clearance Rate



Corrections / Adjustments

There was an error in the *Total Pending Judicial Foreclosure Cases Referred to Magistrates* for the Month of September 2008. Active cases that were referred to Foreclosure Mediation were erroneously excluded from the total. Below are the corrected charts.



Corrections / Adjustments

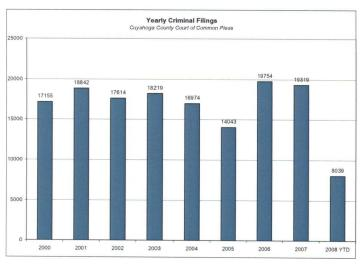
There was an error in the Yearly Criminal Filings and Clearance Rate statistics for the Months of May and June 2008.

Criminal cases that were transferred in, reactivated or re-designated were not included in the calculation for *Yearly Criminal Filings* total. Consequently, the *Clearance Rate* was affected as well.

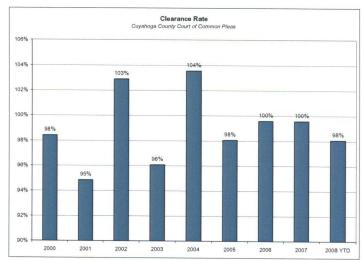
The following charts reflect the corrected numbers.

MAY 2008

Newly Filed, Re-Activated And Transferred In Cases

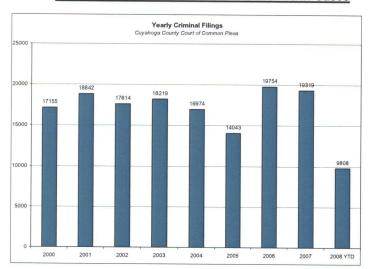


Clearance Rate

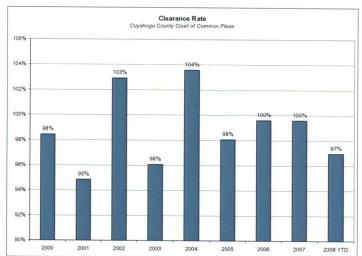


JUNE 2008

Newly Filed, Re-Activated And Transferred In Cases

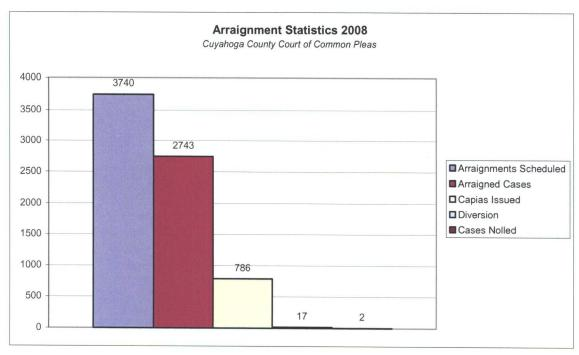


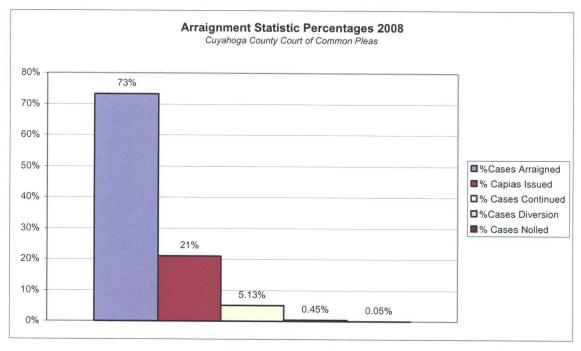
Clearance Rate



Corrections / Adjustments

There was an error in the *Arraignment Statistics* reported March 2008. Month to date figures were entered instead of year to date figures. The corrected charts below reflect year to date figures for March 2008.





Corrections / Adjustments

There was an error in the data reported on page 20 of the Statistics Report for January 2007. The error existed in the Total field of the chart for New Tax Judicial Foreclosure Filings by Month for Year 2007.

The chart on the left reflects the error. The chart on the right reflects the correction.

Month	# Filings
Jan-07	213
Feb-07	113
Mar-07	169
Apr-07	137
May-07	90
Jun-07	89
Jul-07	99
Aug-07	225
Sep-07	138
Oct-07	79
Nov-07	107
Dec-07	57
Avg	126
Total	1459

Month	# Filings
Jan-07	213
Feb-07	113
Mar-07	169
Apr-07	137
May-07	90
Jun-07	89
Jul-07	99
Aug-07	225
Sep-07	138
Oct-07	79
Nov-07	107
Dec-07	57
Avg	126
Total	1516

The graph is correct. It does not show a yearly total so it was not impacted by the error.

