

Statistics Report May 2009

Nancy R. McDonnell Administrative and Presiding Judge

TABLE OF CONTENTS

Criminal Statistics

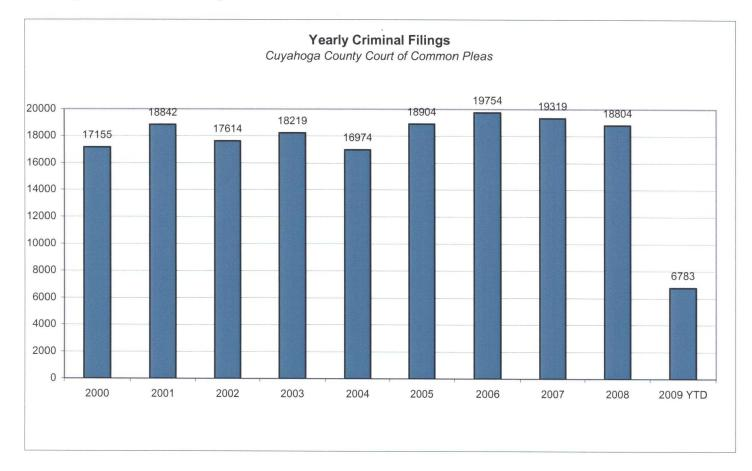
Newly Filed, Re-Activated And Transferred In Cases	4
Yearly Criminal Terminations	5
Pending Criminal Cases End of Period	6
Clearance Rate	7
Arrest to Disposition Timeline	
Average Arrest to Disposition Timeline (Jail Cases)	9
Average Arrest to Disposition Timeline (Non-Jail Cases)	10
Average Arrest to Disposition Timeline (Jail and Non-Jail Cases)	11
Yearly Average Arrest to Disposition Timeline	12
Arraignment Statistics	13
Foreclosure Statistics	
Total Pending Judicial Foreclosure Cases Referred to Magistrates (A)	15
Total Pending Judicial Foreclosure Cases Referred to Magistrates (B)	16

Total Pending Judicial Foreclosure Cases Referred to Magistrates (C) _____ 17 Total Pending Judicial Foreclosure Cases Referred to Magistrates (D) _____ 18 Pending Tax Lien & Certificate Cases Referred to Magistrates (A) 19 Pending Tax Lien & Certificate Cases Referred to Magistrates (B) _____ 20 Pending Tax Lien & Certificate Cases Referred to Magistrates (C) _____ 21 Percentage of Pending Judicial Foreclosure Cases By Filing Year 22 Judicial Foreclosure Clearance Rate Year 2006 _____ 23 Judicial Foreclosure Clearance Rate Year 2007 _____ 24 Judicial Foreclosure Clearance Rate Year 2008 _____ 25 Judicial Foreclosure Clearance Rate Year 2009 _____ 26 Avg. Number of Days to Disp. (Excl. Bank. Stays & Tax Lien & Tax Cert.) _____ 27 Avg. Number of Days to Disp. (Excl. Bank. Stays & Incl. Tax Lien & Tax Cert.) 28 Total New Judicial Foreclosure Filings 29 New Marsh. of Lien/Quiet Title/Partition Filings by Month for 2007 – 2009 YTD _____ 30 New Tax Lien & Certificate Filings by Month for Year 2007 – 2009 YTD______ 31 Total New Judicial Foreclosure Filings by Month for Year 2007 – 2009 YTD 32 Magistrate's Monthly Report _____ 33 Report CMSR1062 - Judicial Foreclosure Statistics by Judge 41 Monthly Summary _____ 48 Year to Date Summary _____ 50 Corrections/Adjustments

Criminal Case Statistics

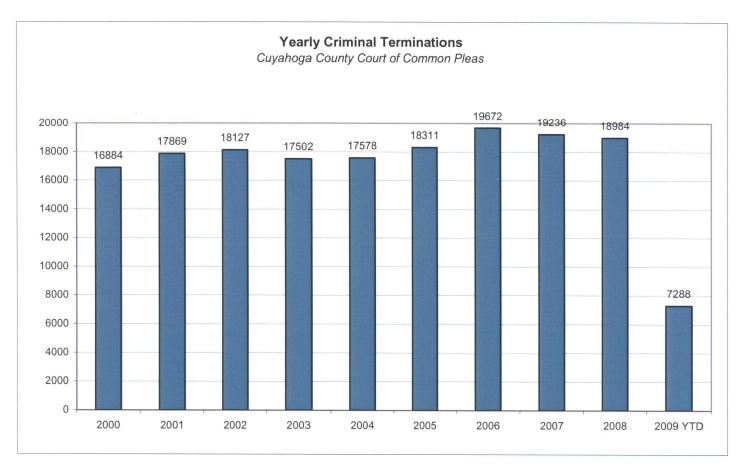
Newly Filed, Re-Activated And Transferred In Cases

The following chart is a representation of all newly filed cases in Cuyahoga County Court of Common Pleas from 2000 – May 2009. Newly filed cases are defined as having been arraigned and assigned to a Judge. Cases that are re-activated are cases where a defendant was unavailable for trial but has now become ready to proceed. Transferred cases are moved from one Judge's docket to another. This could be due to re-assignment to a mental health Judge or after additional information indicates that by Court rule, the case should have been assigned to another Judge.



Yearly Criminal Terminations

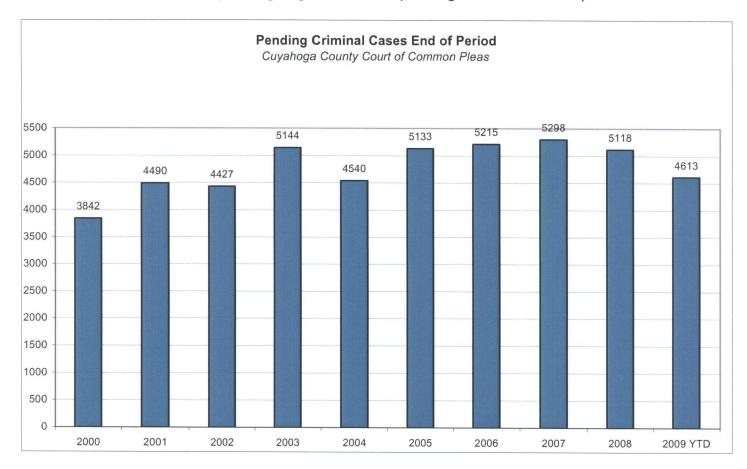
The following chart represents the cases that have been terminated by the Court from 2000 - May 2009. These are all cases that have been terminated by trial, plea or dismissal. Also cases where a defendant has become unavailable for trial or sentencing are reported as terminated.



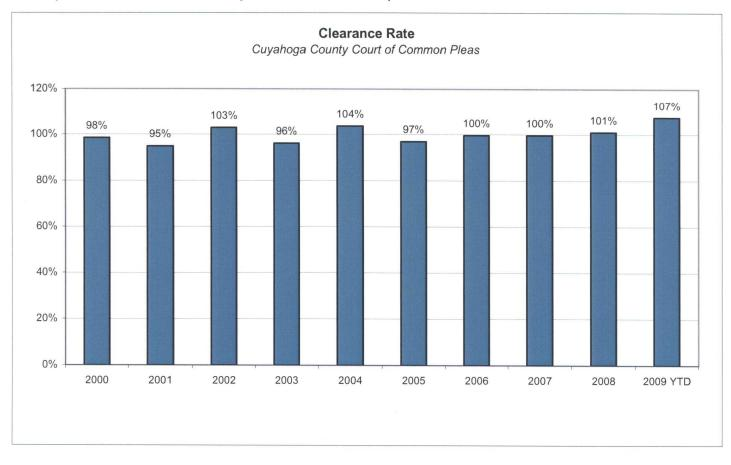


Pending Criminal Cases End of Period

The following chart represents the total number of cases pending at the end of the reporting period from 2000 – May 2009. Taking the total number of cases pending at the beginning of the period, adding all newly filed, re-activated and transferred in cases arrives at the total pending value. The total number of cases that have been terminated in the period are then subtracted from the total pending to give the value pending at the end of the period.



Clearance Rate



Arrest to Disposition Timeline

Arrest to disposition timeline is a method to measure how felony cases flow through the Cuyahoga County Criminal Justice System. By capturing how long a case takes to move from stage to stage, we can examine where problems may exist and where potential improvements in case processing can be made.

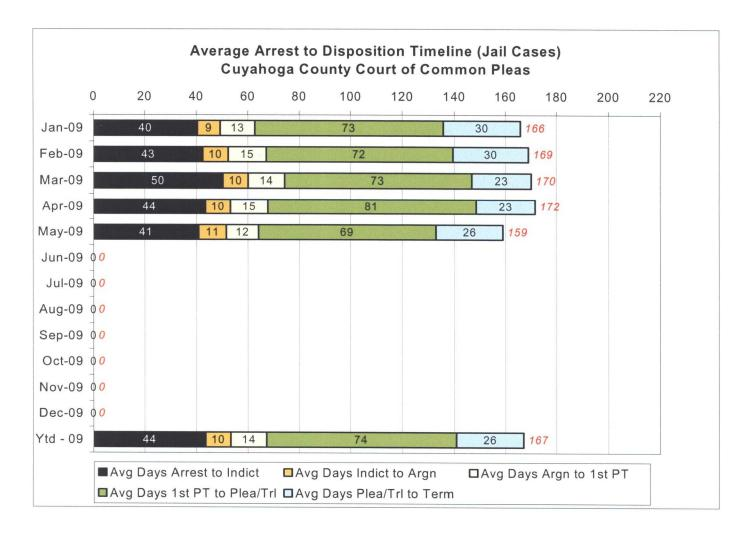
The source data was extracted from the Cuyahoga County Court of Common Pleas Case Management System. The overall population of sample data was based on cases terminated in a given month excluding cases that have gone through diversion programs. A case is defined as a defendant and all charges involved in a single incident. The time period for the extracted data is from May 2009.

The stages examined were:

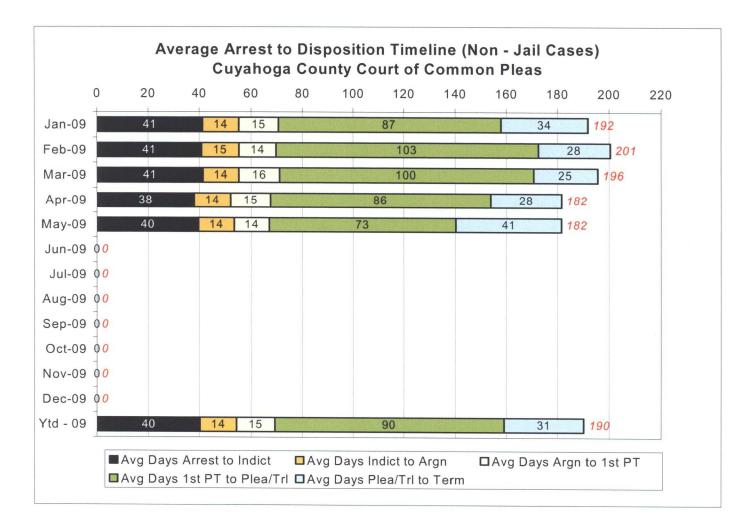
Arrest to Indictment Indictment to Arraignment Arraignment to 1st Pre-Trial 1st Pre-Trial to Plea/Trial Plea/Trial to Termination

Due to the fact that each case may or may not have all of the stage date elements, a method to arrive at stage averages was applied. For a case to be included in the average for a stage there would need to be both dates for the given stage. A case would be included in the Arrest to Indictment stage if both arrest date and indictment date were available. This method was applied to each of the five stages. Next we calculated the total number of cases that met the date criteria for each of the ranges and also the total number of days between each date. To arrive at an average, the total number of days for each case in each range was calculated and divided by the total number of cases that met the date criteria. If a case had a time period or periods where the defendant was capiased or referred to the Psych Clinic, that amount of time was subtracted from the appropriate range.

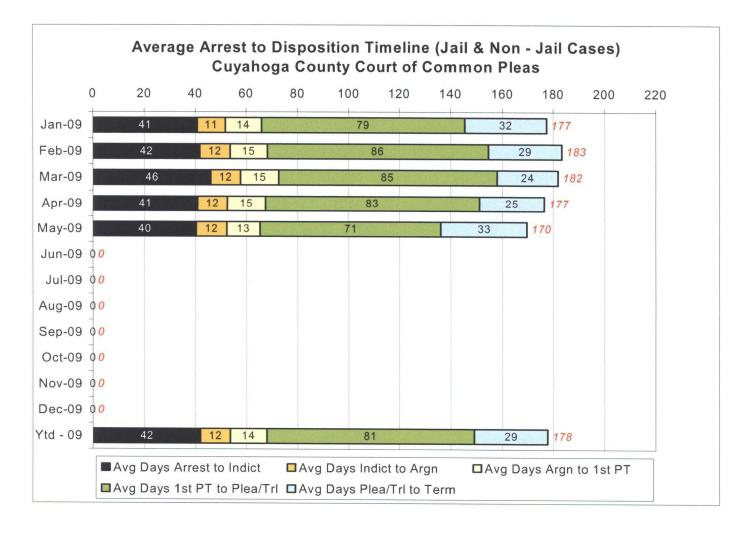
The following three charts are for Jail, Non-Jail and combined Jail and Non-Jail cases. Jail and Non-Jail cases are defined by the status of the defendant at arraignment.



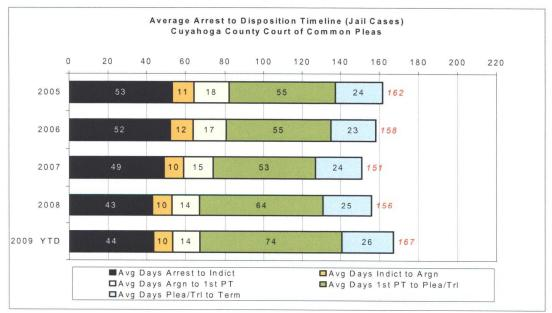
Average Arrest to Disposition Timeline (Jail Cases)



Average Arrest to Disposition Timeline (Non-Jail Cases)

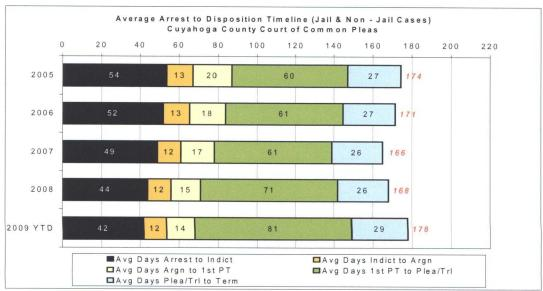


Average Arrest to Disposition Timeline (Jail and Non-Jail Cases)



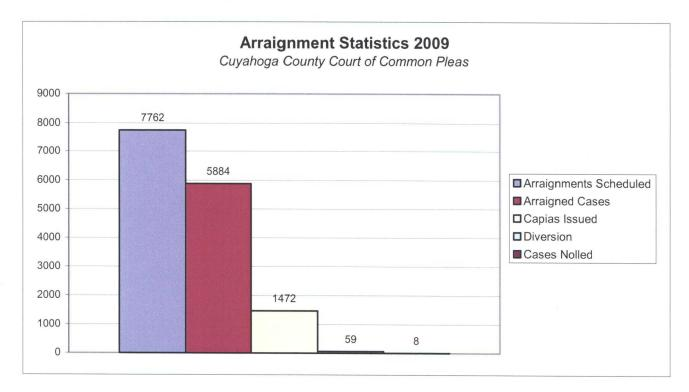


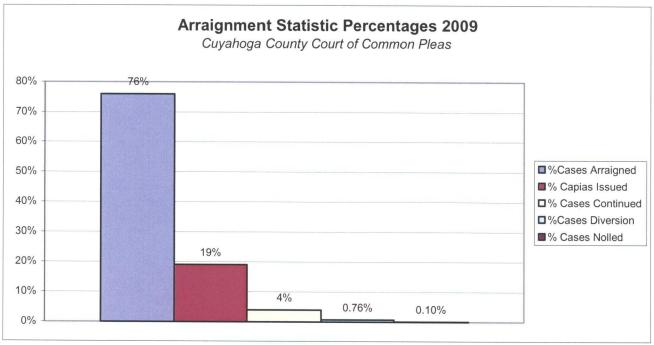




Arraignment Statistics

The arraignment statistics were provided by the Criminal Records Department. They are provided to give a representation of arraignment activity in the Court in 2009. These statistics include jail and non – jail arraignments.



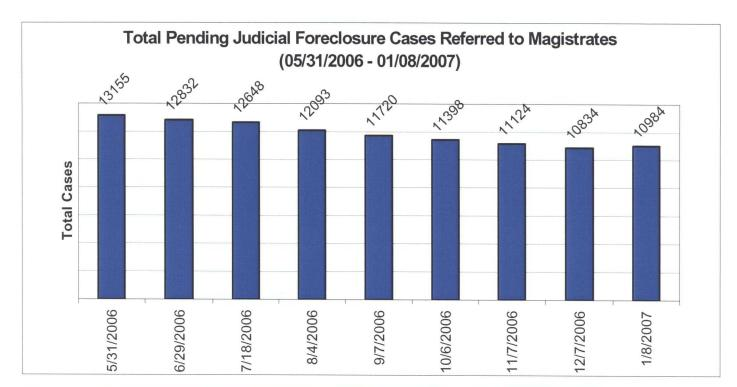


Judicial Foreclosure Statistics1

¹ For clarification purposes, Foreclosure cases in this report are identified as Judicial Foreclosure filings (filing codes 1460 (Foreclosure Marsh. Of Lien), 1465(Tax Lien), 1466 (Tax Certificate), 1470 (Quiet Title), and 1480 (Partition)). These cases are different from Board of Revision Foreclosures, which are not reported here.

Total Pending Judicial Foreclosure Cases Referred to Magistrates (A)

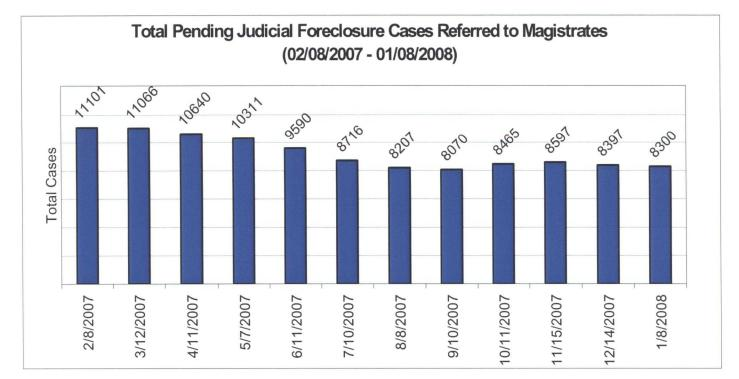
The following chart is a display of the total number of pending Judicial Foreclosure cases referred to the Magistrates on specific dates. The table below shows the number of these cases pending for each year since 1990.



	As of:	5/31/2006	6/29/2006	7/18/2006	8/4/2006	9/7/2006	10/6/2006	11/7/2006	12/7/2006	1/8/2007
Year										
1990		0	0	0	0	0	0	0	0	0
1991		0	0	0	0	0	1	1	1	1
1992		0	0	0	0	0	0	0	0	0
1993		0	0	0	0	0	0	0	0	0
1994		0	0	0	0	0	0	0	0	0
1995		0	0	1	1	1	1	1	0	0
1996		2	1	1	2	2	1	1	1	1
1997		1	1	1	0	0	0	0	0	0
1998		3	2	2	1	1	1	1	1	1
1999		13	12	12	9	9	9	6	5	4
2000		43	39	34	29	23	20	18	15	8
2001		122	107	99	87	76	70	54	49	43
2002		405	351	325	278	248	210	172	157	144
2003		702	602	549	482	414	361	304	262	238
2004		1788	1549	1380	1224	1047	922	802	663	552
2005		5653	5004	4603	4057	3529	2884	2428	1897	1611
2006		4423	5164	5641	5923	6370	6918	7336	7783	8360
2007		0	0	0	0	0	0	0	0	21
Total		13155	12832	12648	12093	11720	11398	11124	10834	10984

Total Pending Judicial Foreclosure Cases Referred to Magistrates (B)

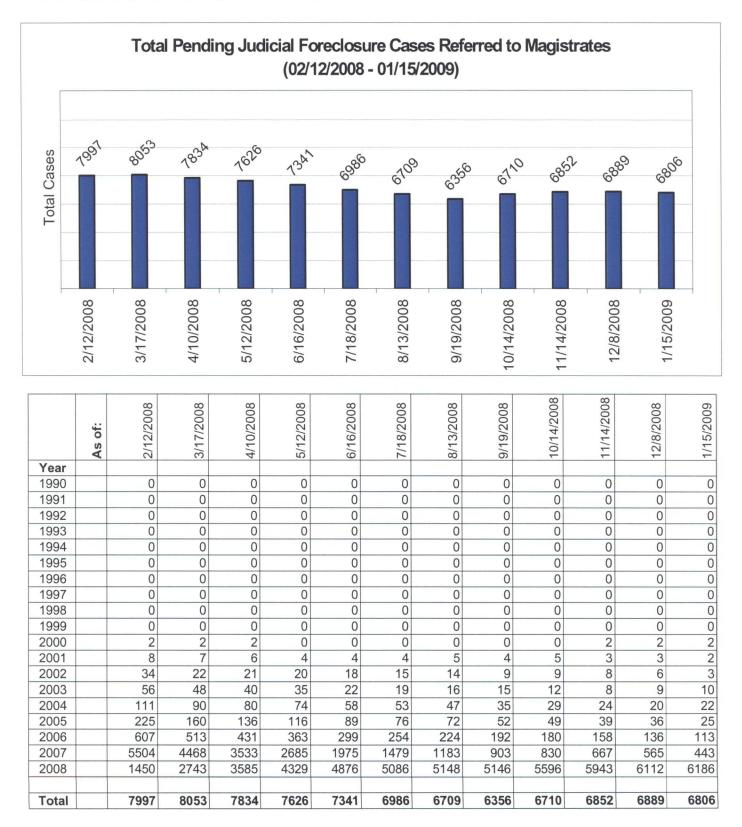
The following chart is a display of the total number of pending Judicial Foreclosure cases referred to the Magistrates on specific dates. The table below shows the number of these cases pending from each year since 1990.



	As of:	2/8/2007	3/12/2007	4/11/2007	5/7/2007	6/11/2007	7/10/2007	8/8/2007	9/10/2007	10/11/2007	11/15/2007	12/14/2007	1/8/2008
Year													
1990		0	0	0	0	0	0	0	0	0	0	0	0
1991		1	1	0	0	0	0	0	0	0	0	0	0
1992		0	0	0	0	0	0	0	0	0	0	0	0
1993		0	0	0	0	0	1	1	1	1	1	1	0
1994		0	0	0	0	0	1	1	1	1	1	1	0
1995		0	0	0	0	0	0	0	0	0	0	0	0
1996		1	1	1	1	1	1	0	0	0	0	0	0
1997		0	0	0	0	0	0	0	0	0	0	0	0
1998		1	1	1	1	1	1	1	1	1	1	1	0
1999		3	1	2	1	0	0	0	0	0	0	0	0
2000	1	9	4	6	5	4	3	1	1	1	1	2	2
2001		37	31	28	23	15	11	9	11	12	12	12	10
2002		122	112	95	81	75	64	55	48	51	47	45	37
2003	I	212	197	182	159	130	105	94	87	82	84	70	65
2004		482	435	380	331	283	224	196	174	160	163	144	134
2005		1329	1169	945	855	712	508	418	359	338	311	282	252
2006		7478	6591	5336	4568	3538	2588	1972	1534	1341	1120	907	786
2007		1426	2523	3664	4286	4831	5209	5459	5853	6477	6856	6932	6899
2008													115
Total		11101	11066	10640	10311	9590	8716	8207	8070	8465	8597	8397	8300

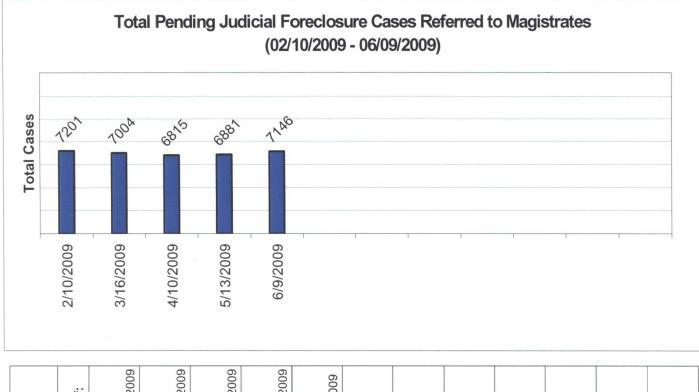
Total Pending Judicial Foreclosure Cases Referred to Magistrates (C)

The following chart is a display of the total number of pending Judicial Foreclosure cases referred to the Magistrates on specific dates. The table below shows the number of these cases pending from each year since 1990.



Total Pending Judicial Foreclosure Cases Referred to Magistrates (D)

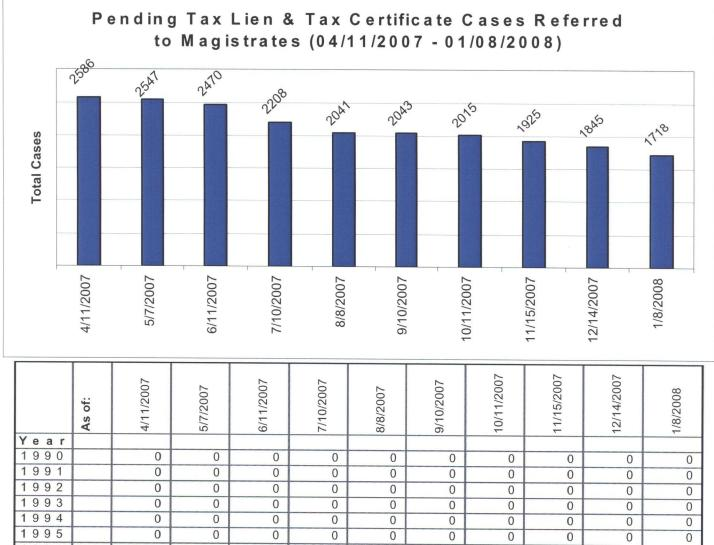
The following chart is a display of the total number of pending Judicial Foreclosure cases referred to the Magistrates on specific dates. The table below shows the number of these cases pending from each year since 1990.



	s of:	2/10/2006	3/16/2009	4/10/2009	5/13/2006	6/9/2009				
	As	2/	3/	4/	2/	6/		 	 	
Year										
1990		0	0	0	0	0				
1991		0	0	0	0	0				
1992		0	0	0	0	0				
1993		0	0	0	0	0				
1994		0	0	0	0	0				
1995		0	0	0	0	0				
1996		0	0	0	0	0	C			
1997		0	0	0	0	0				
1998		0	0	0	1	0				
1999		0	0	0	0	0				
2000		2	2	2	2	2				
2001		2	1	1	1	1				
2002		3	2	3	3	3				
2003		10	12	14	11	11				
2004		20	16	15	16	16				
2005		22	19	20	19	18				
2006		106	90	84	65	62				
2007		399	314	263	231	203				
2008		5533	4356	3585	2980	2510				
2009		1104	2192	2828	3552	4320				
Total		7201	7004	6815	6881	7146				

Pending Tax Lien & Certificate Cases Referred to Magistrates (A)


The following chart is a display of the number of pending tax Judicial Foreclosure cases referred to the Magistrates on specific dates. The table below shows the number of pending tax Judicial Foreclosure cases in each year since 1990.



Total	2586	2547	2470	2208	2041	2043	2015	1925	1845	1718
2008										14
2007	 497	582	660	747	778	923	1003	1007	1007	962
2006	1202	1150	1056	892	770	673	604	533	484	424
2005	520	491	453	325	272	244	224	209	193	176
2004	231	203	189	148	135	122	108	104	94	83
2003	78	70	65	5 1	4 6	4 2	38	36	32	29
2002	 4 5	4 1	37	35	33	3 2	3 1	29	28	24
2001	 10	7	7	7	6	6	6	6	6	6
2000	1	1	1	1	0	0	0	0	0	0
1999	0	0	0	0	0	0	0	0	0	0
1998	1	1	1	1	1	1	1	1	1	0
1997	0	0	0	0	0	0	0	0	0	0
1996	1	1	1	1	0	0	0	0	0	0
1995	0	0	0	0	0	0	0	0	0	0

Pending Tax Lien & Certificate Cases Referred to Magistrates (B)


The following chart is a display of the number of pending tax Judicial Foreclosure cases referred to the Magistrates on specific dates. The table below shows the number of pending tax Judicial Foreclosure cases in each year since 1990.



	As of:	2/12/2008	3/17/2008	4/10/2008	5/12/2008	6/16/2008	7/18/2008	8/13/2008	9/19/2008	10/14/2008	11/14/2008	12/8/2008	1/15/2009
Year													
1990		0	0	0	0	0	0	0	0	0	0	0	0
1991		0	0	0	0	0	0	0	0	0	0	0	0
1992		0	0	0	0	0	0	0	0	0	0	0	0
1993		0	0	0	0	0	0	0	0	0	0	0	0
1994		0	0	0	0	0	0	0	0	0	0	0	0
1995		0	0	0	0	0	0	0	0	0	0	0	0
1996		0	0	0	0	0	0	0	0	0	0	0	0
1997		0	0	0	0	0	0	0	0	0	0	0	0
1998		0	0	0	0	0	0	0	0	0	0	0	0
1999		0	0	0	0	0	0	0	0	0	0	0	0
2000		0	0	0	0	0	0	0	0	0	1	1	1
2001		5	4	4	4	4	4	4	3	4	3	3	2
2002		23	12	11	10	9	7	6	4	3	2	5	0
2003		26	17	14	13	8	5	3	1	0	0	0	1
2004		69	51	44	39	26	24	21	14	9	8	5	5
2005		159	104	87	73	52	4 2	35	22	17	10	10	9
2006		344	274	219	175	136	118	95	70	60	52	50	39
2007		791	654	532	424	350	304	262	211	193	150	131	88
2008		95	127	213	262	306	381	424	401	408	641	819	1305
Tabal		4.5.4.0	1010		1.0.0.0								
Total		1512	1243	1124	1000	891	885	850	726	694	867	1024	1450

Pending Tax Lien & Certificate Cases Referred to Magistrates (C)

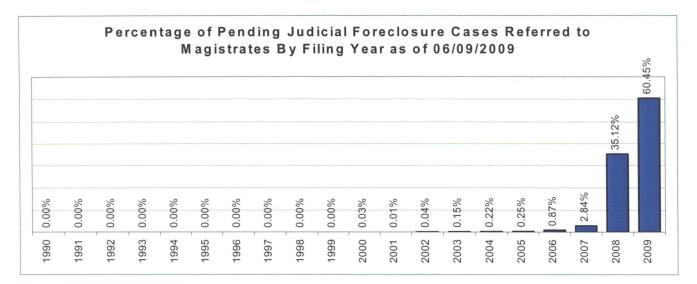
The following chart is a display of the number of pending tax Judicial Foreclosure cases referred to the Magistrates on specific dates. The table below shows the number of pending tax Judicial Foreclosure cases in each year since 1990.



Total		1454	1395	1356	1370	1630				
2009		02	177	250	301	121		 		
2008		82	177	250	381	727		 	 	
2007		1244	1118	1027	922	839		 	 	
2000		77	60	45	39	36		 	 	
2005		35	29	24	19	19			 	
2004		8	4	3	3	3		 	 	
2003		4	3	3	3	3			 	
2002		1	2	2	1	1		 		
2002		0	0	0	0	0	 	 	 	
2000		2	1	1	1	1		 	 	
2000		1	1	1	1	1		 	 	
1999		0	0	0	0	0		 	 	
1998		0	0	0	0	0	 	-	 	
1997		0	0	0	0	0		 	 	
1996		0	0	0	0	0			 	
1995		0	0	0	0	0	 	 		
1994		0	0	0	0	0	 	 	 	
1993		0	0	0	0	0	 			
1991		0	0	0	0	0			 	
1990 1991		0	0	0	0	0	 	-	 	
Year		0	0	0	0	0			 	
	As of:	2/10/2009	3/16/2009	4/10/2009	5/13/2009	6/9/2009				
		0	0	0	0					

Percentage of Pending Judicial Foreclosure Cases By Filing Year

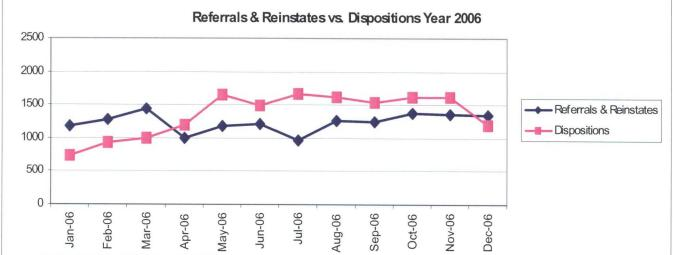
The following chart is a representation of the total number of pending Judicial Foreclosure cases by filing year expressed as a percentage on a specific date. The table below is the supporting data for this chart.



	As of:	6/9/2009	% of Total
Year			
1990		0	0.00%
1991		0	0.00%
1992		0	0.00%
1993		0	0.00%
1994		0	0.00%
1995		0	0.00%
1996			0.00%
1997		0	0.00%
1998		0	0.00%
1999		0	0.00%
2000		2	0.03%
2001		1	0.01%
2002		3	0.04%
2003		11	0.15%
2004		16	0.22%
2005		18	0.25%
2006		62	0.87%
2007		203	2.84%
2008		2510	35.12%
2009		4320	60.45%
Total		7146	100.00%

Judicial Foreclosure Clearance Rate Year 2006

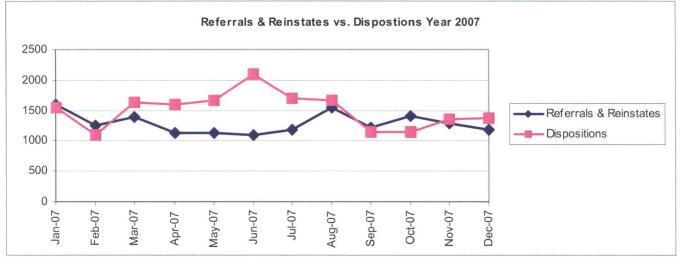




	Referrals & Reinstates	Dispositions	Clearance Rate
Jan-06	1173	743	63%
Feb-06	1275	933	73%
Mar-06	1439	996	69%
Apr-06	997	1198	120%
May-06	1173	1643	140%
Jun-06	1205	1482	123%
Jul-06	970	1669	172%
Aug-06	1252	1616	129%
Sep-06	1246	1537	123%
Oct-06	1367	1619	118%
Nov-06	1352	1624	120%
Dec-06	1343	1193	89%
Avg	1233	1354	112%
Total	14792	16253	

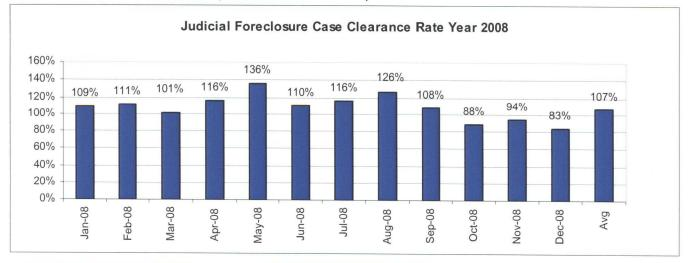
Judicial Foreclosure Clearance Rate Year 2007

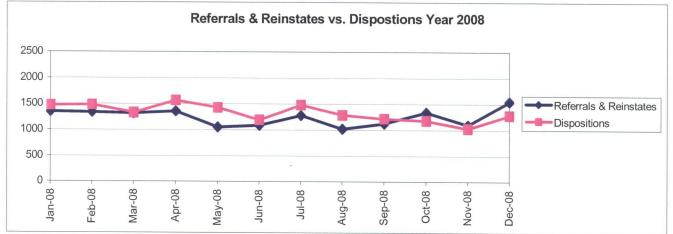




	Referrals & Reinstates	Dispositions	Clearance Rate
Jan-07	1591	1550	97%
Feb-07	1242	1095	88%
Mar-07	1393	1628	117%
Apr-07	1123	1592	142%
May-07	1126	1663	148%
Jun-07	1088	2109	194%
Jul-07	1187	1695	143%
Aug-07	1541	1666	108%
Sep-07	1222	1150	94%
Oct-07	1410	1138	81%
Nov-07	1280	1354	106%
Dec-07	1173	1365	116%
Avg	1281	1500	117%
Total	15376	18005	

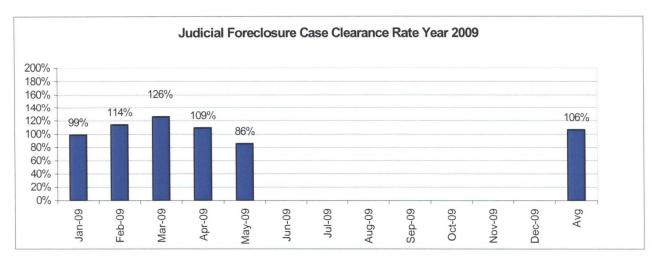
Judicial Foreclosure Clearance Rate Year 2008

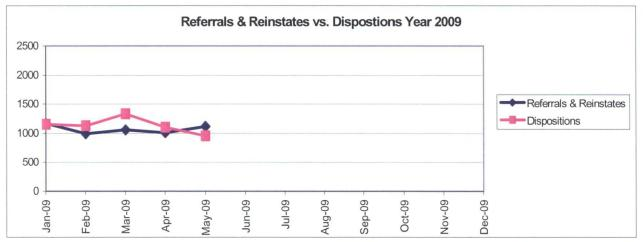




	Referrals & Reinstates	Dispositions	Clearance Rate
Jan-08	1346	1473	109%
Feb-08	1335	1483	111%
Mar-08	1317	1330	101%
Apr-08	1353	1567	116%
May-08	1048	1425	136%
Jun-08	1084	1188	110%
Jul-08	1276	1479	116%
Aug-08	1017	1283	126%
Sep-08	1121	1215	108%
Oct-08	1337	1177	88%
Nov-08	1093	1028	94%
Dec-08	1545	1282	83%
Avg	1239	1328	107%
Total	14872	15930	

Judicial Foreclosure Clearance Rate Year 2009

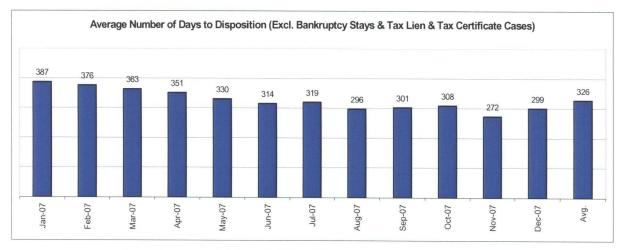


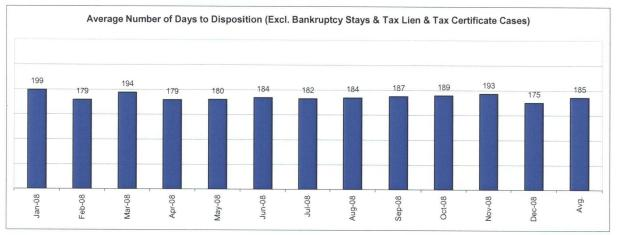


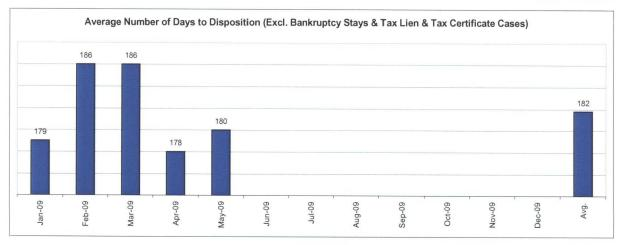
	Referrals & Reinstates	Dispositions	Clearance Rate
Jan-09	1167	1154	99%
Feb-09	991	1127	114%
Mar-09	1058	1331	126%
Apr-09	1010	1102	109%
May-09	1116	955	86%
Jun-09			
Jul-09			
Aug-09			
Sep-09			
Oct-09			
Nov-09			
Dec-09			
Avg	1068	1134	106%
Total	5342	5669	

Avg. Number of Days to Disp. (Excl. Bank. Stays & Tax Lien & Tax Cert.)

The average number of days to disposition is the number of days from filing to a final disposition entry being filed with the Clerk of Court. The data sample is based on all judicial foreclosure cases terminated by decree or dismissal (cases terminated by bankruptcy are not included) in a month. Each case is examined to determine the number of days between filing and termination with the periods that a case may have been in bankruptcy subtracted. Adding the total days of all of the cases minus bankruptcy periods and dividing by the total number of cases calculates the average. In the following chart, tax judicial foreclosure cases are excluded.

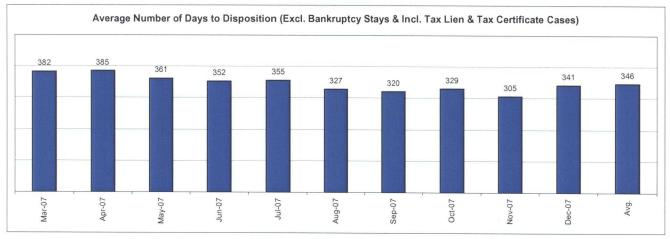


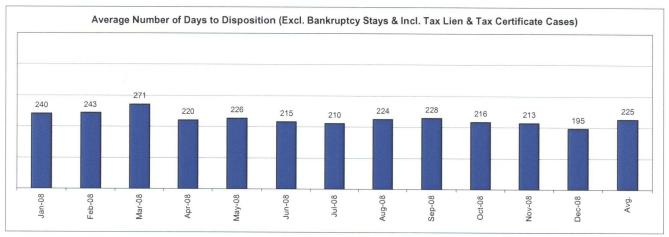


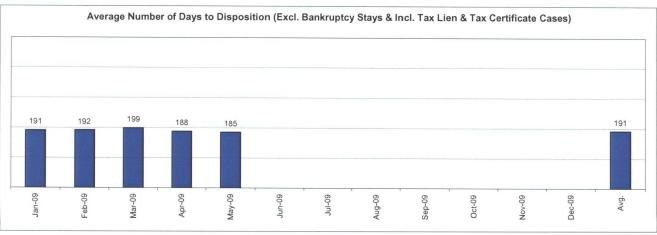


Avg. Number of Days to Disp. (Excl. Bank. Stays & Incl. Tax Lien & Tax Cert.)

The average number of days to disposition is the number of days from filing to a final disposition entry being filed with the Clerk of Court. The data sample is based on all Judicial Foreclosure cases terminated by decree or dismissal (cases terminated by bankruptcy are not included) in a month. Each case is examined to determine the number of days between filing and termination with the periods that a case may have been in bankruptcy subtracted. Adding the total days of all of the cases minus bankruptcy periods and dividing by the total number of cases calculates the average. In the following chart, all types of Judicial Foreclosure cases are included.



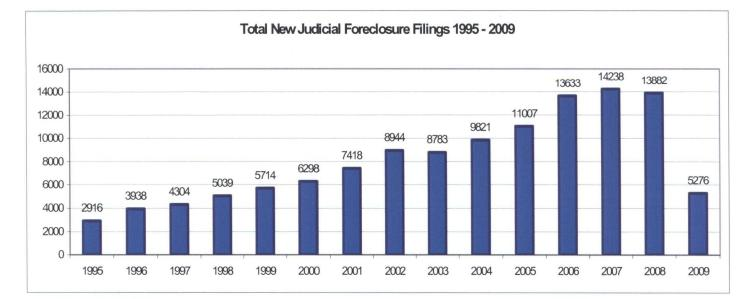




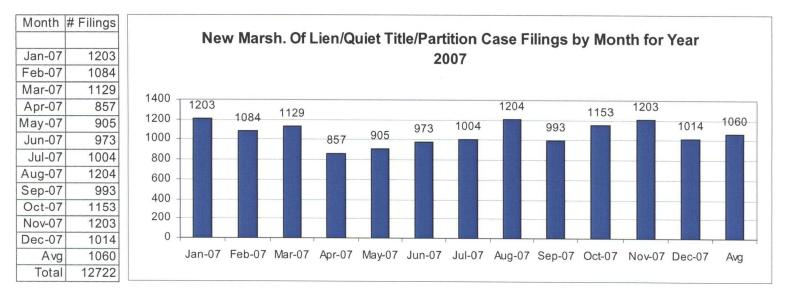
Total New Judicial Foreclosure Filings

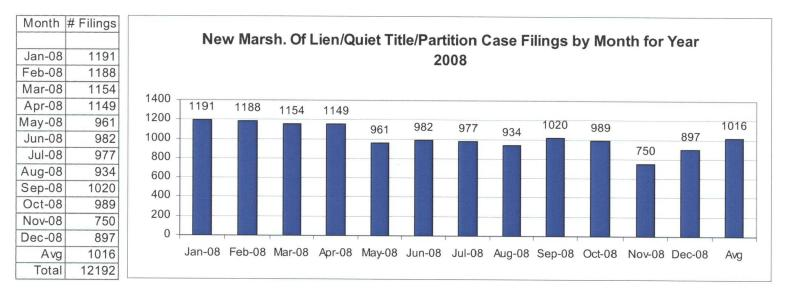
The following charts are provided as a historical view of new judicial foreclosure filings.

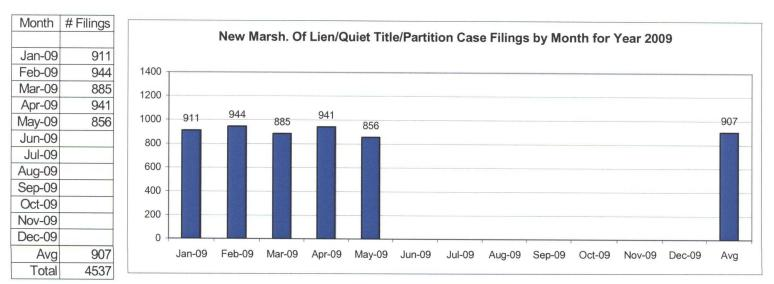
- 1. Total New Judicial Foreclosure Filings from 1995 2009
- 2. Total New Marsh of Lien/Quite Title/Partition Filings from 2007 2009 by Month
- 3. Total New Tax Lien & Tax Certificate Filings by Month for 2007 2009 by Month
- 4. Total New Judicial Foreclosure Filings from 2007 2009 by Month



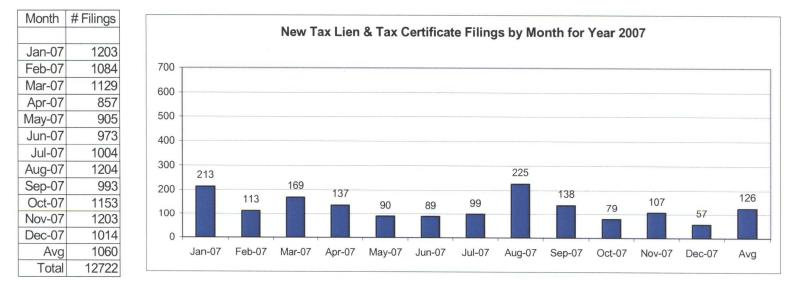
New Marsh. of Lien/Quiet Title/Partition Filings by Month for 2007 – 2009 YTD

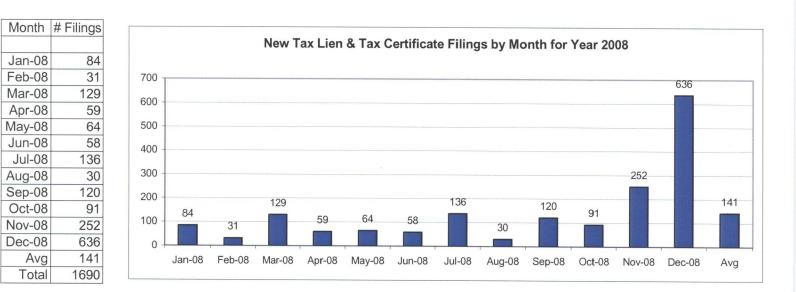


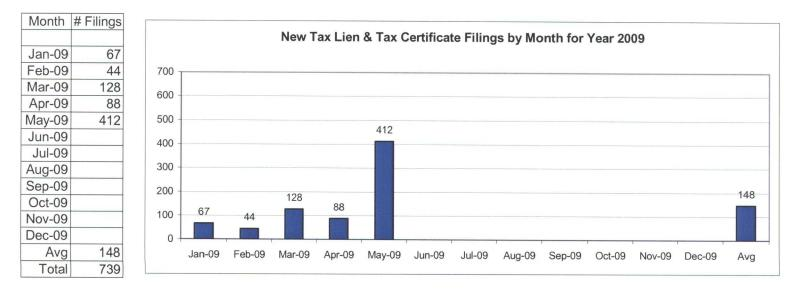




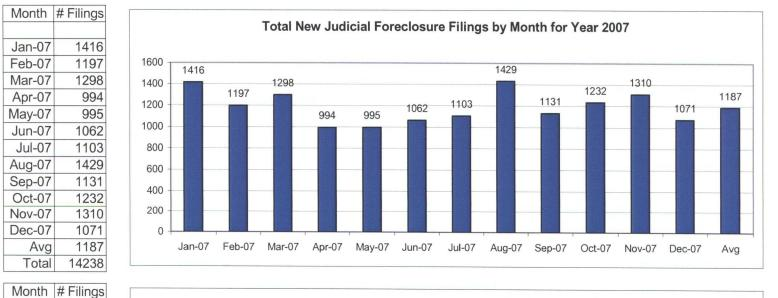
New Tax Lien & Certificate Filings by Month for Year 2007 – 2009 YTD







Total New Judicial Foreclosure Filings by Month for Year 2007 – 2009 YTD



Jan-08

Feb-08

Mar-08

Apr-08

May-08

Jun-08

Jul-08

Aug-08

Sep-08

Oct-08

Nov-08

Dec-08

Avg

Total

Jan-09

Feb-09

Mar-09

Apr-09

May-09

Jun-09 Jul-09

Aug-09

Sep-09

Oct-09

Nov-09 Dec-09 Avg

Total

1275

1219

1283

1208

1025

1040

1113

964

1140

1080

1002

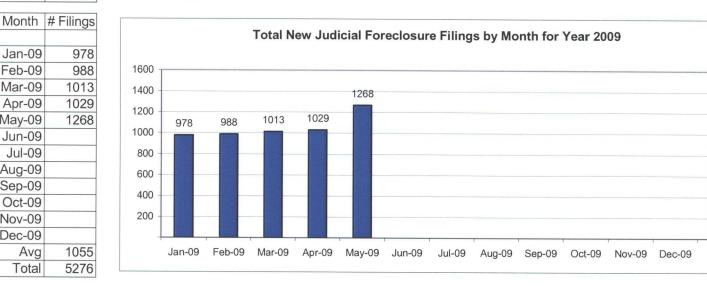
1533 1157

13882



1055

Avg



Magistrate's Monthly Report

The Magistrates' Monthly Report consists of 5 reports. Below is a description of each.

Magistrate's Monthly Supplemental Journal Entry Report (R415)

Retrieves total number of supplemental entries and Decrees of Confirmation of Sheriff's sale created during a specific period. A supplemental entry is any journal created by a magistrate, which does not close out a case. For example, any magistrate's order (MG) setting a hearing, any journal entry (JE) ruling on a motion, journals confirming Sheriff's sales, etc.).

Magistrate's Full Disposition Count by Magistrate Report (R413)

Retrieves total number of cases disposed of during a specific period. The dispositions are grouped by Magistrate and then broken down by the type of disposition (i. e. Default, Dismissed with Prejudice, Dismissed without Prejudice, etc.) This report can be printed three different ways. Including tax cases (Full Dispositions), excluding tax cases (Non-Tax Dispositions), and Tax cases only (Tax Dispositions).

Magistrate's Monthly Cases Referred/Reinstated Report (R418)

Retrieves newly field cases referred to the Magistrates Dept. and cases previously disposed by the Magistrates Dept. that are reinstated and re-referred to the magistrates. The cases are separated by Tax (filing code 1465; Tax Judicial Foreclosure & 1466; Tax Certificate Judicial Foreclosure) and Non-Tax (1460; Judicial Foreclosure Marsh. Of Lien, 1480; Partition, 1470; Quiet Title, misc. (i. e. 1391; Contract Other, etc.).

Magistrate's Monthly Hearing Totals Report (R3146)

Retrieves total number of hearings held during one month. The hearings are grouped by Magistrate and then broken down by what type hearing was held (i. e. Default, Pretrial, etc.).

Magistrate's Monthly Case Load Report (R3147)

Retrieves individual caseload totals for individual magistrates during a specific period. The cases are grouped by magistrate and then broken down by case type (i. e. tax judicial foreclosure, tax certificate judicial foreclosure and non-tax judicial foreclosure).

CUYAHOGA COUNTY COURT OF COMMON PLEAS

DATE: 06/09/2009 TIME: 9:39 AM OFFICE OF THE MAGISTRATES MAGISTRATE'S MONTHLY SUPPLEMENTALS BY CASE REPORTING PERIOD: MAY 2009

PAGE: 1 CMSR415D

SUPPLEMENTALS		
BUCHA		338
AUGUSTYN		231
LUCAS		233
KLEIN		343
GAUNTNER		315
CUTHBERT		458
JACKSON		318
GONZALEZ		264
DYKE		190
BAKER		396
OLSZTYN		451
WEISS		219
HIPPLEY		263
VOZAR		397
UNACCOUNTED	FOR	0
	TOTAL	4416
CONFIRMATIONS	TOTAL	337

DATE: 06/09/2009

TIME: 9:46 AM

CUYAHOGA COUNTY COURT OF COMMON PLEAS OFFICE OF THE MAGISTRATES Full Disposition Count by Magistrate REPORTING PERIOD: FROM 05/01/2009 TO 05/31/2009

Decrees

Defaults

Other Court Trial

Dismissals

Bankruptcy

Ref. Vacated

Grand Total

401

305 96

0

495

58

1

955

PAGE: 1 CMSR413

MagID	Dispose Type	Tax Cert.	Tax Treas.	Total
KCA <u>MAG'S I</u>	Bank Def Dism Ref. Vacate Court Trial Other <u>OTAL</u>	0 0 0 0 0 0 0	0 0 0 0 0 0 0	3 24 31 0 0 3 <u>61</u>
GDB <u>MAG'S T</u>	Bank Def Dism Ref. Vacate Court Trial Other <u>OTAL</u>	0 0 0 0 0 0 0 0	0 0 0 0 0 0 0 0	3 34 31 0 0 3 7 <u>1</u>
SMB <u>MAG'S T</u>	Bank Def Dism Ref. Vacate Court Trial Other <u>OTAL</u>	0 0 0 0 0 0 0 0	0 0 0 0 0 0 0 0	3 7 27 0 0 2 39
ARC <u>MAG'S T</u>	Bank Def Dism Ref. Vacate Court Trial Other OTAL	0 0 0 0 0 0 0	0 0 0 0 0 0 0	5 22 57 0 0 4 88
JTD <u>MAG'S T</u> e	Bank Def Dism Ref. Vacate Court Trial Other DTAL	0 1 1 0 0 0 2	0 0 0 5 5	3 31 29 0 0 14 77
TMG <u>MAG'S TO</u>	Bank Def Dism Ref. Vacate Court Trial Other DTAL	0 0 0 0 0 0 0	0 0 0 0 0 0 0	6 21 34 0 5 <u>66</u>
	Bank Def Dism Ref. Vacate Court Trial Other <u>DTAL</u>	0 0 0 0 0 0 0	0 0 0 0 0 0 0 0	1 31 29 0 0 3 64
	Bank Def Dism	0 0 0	0 0 0	7 18 29

DATE: 06/09/2009

TIME: 9:46 AM

CUYAHOGA COUNTY COURT OF COMMON PLEAS OFFICE OF THE MAGISTRATES Full Disposition Count by Magistrate REPORTING PERIOD: FROM 05/01/2009 TO 05/31/2009

PAGE: 2 CMSR413

MagID	Dispose Type	Tax Cert.	Tax Treas.	Total
	Ref. Vacate	0	0	0
	Court Trial	0	0	0
	Other	0	0	3
MAG'S	TOTAL	0	0	57
JLJ				
JLJ	Bank	0	0	5
	Def	0	0	15
	Dism	0	Ő	36
	Ref. Vacate	0	0	0
	Court Trial	0	0	0
	Other	0	0	4
MAG'S I	TOTAL	0	0	<u>60</u>
MK				
1144k	Bank	0	0	4
	Def	0	0	22
	Dism	0	0	52
	Ref. Vacate	0	0	1
	Court Trial	0	0	0
	Other	0	0	6
<u>MAG'S 1</u>	OTAL	0	0	<u>85</u>
PL				
	Bank	3	2	5
	Def	13	0	13
	Dism	15	17	32
	Ref. Vacate	0	0	0
	Court Trial Other	0 2	0 18	0 20
MAG'S T		33	18 37	<u>70</u>
11110 5 1			57	70
CEO				
	Bank	0	0	6
	Def	0	0	34
	Dism	0	0	60
	Ref. Vacate	0	0	0
	Court Trial Other	0	0	0 7
MAG'S T		0	0	<u>107</u>
TJV		604H		
	Bank	0	0	7
	Def	0	0	24
	Dism	0	0	34
	Ref. Vacate Court Trial	0	0 0	0 0
	Other	0	0	4
MAG'S T		0	0	<u>69</u>
CW	Deele	C	~	-
	Bank	0	0	0
	Def Dism	8 7	0	9 14
	Ref. Vacate	0	0	14
	Court Trial	0	0	0
	Other	2	16	18
MAG'S TO		17	22	<u>41</u>

DATE: 06/09/2009 **TIME:** 09:46 AM

OFFICE OF THE MAGISTRATES MAGISTRATE'S MONTHLY REF/REIN CASES FROM 05/01/2009 TO 05/31/2009

CMSR418

MAGISTRATE		NEW REFE			REINST	ATED		
	Tax Treas.	Tax Cert.	Non-Tax	Total	Tax Treas.	Tax Cert.	Non-Tax	Total
AUGUSTYN/KEVIN/C	0	0	54	54	0	0	3	3
BAKER/GAIL/D	0	0	65	65	0	0	9	9
BUCHA/STEPHEN/M	0	0	47	47	0	0	4	4
CUTHBERT/AMY/R	0	0	69	69	0	0	11	11
DYKE/JOHN/T	5	7	64	76	0	0	2	2
GAUNTNER/TIMOTHY/M	0	0	54	54	0	0	2	2
GONZALEZ/TRACEY/	0	0	52	52	0	0	4	4
HIPPLEY/KEVIN/	0	0	70	70	0	0	4	4
JACKSON/JIM/L	0	0	70	70	0	0	5	5
KLEIN/MONICA/	0	0	66	66	0	0	0	0
LUCAS/PAUL/	76	65	0	141	0	0	0	0
OLSZTYN/CHRISTOPHER/E	0	0	72	72	0	0	3	3
VOZAR/THOMAS/J	6	4	72	82	0	0	6	6
WEISS/CAROL/	78	65	0	143	1	1	0	2
TOTAL	165	141	755	1061	1	1	53	55
COMBINED TOTAL 11	16							

904

OFFICE OF THE MAGISTRATES MAG MONTHLY HEARING TOTALS Reporting Period: May 2009

Monthly Hearing Total

PAGE: 1 **CMSR3146**

AUGUSTYN Default Hearings	35
Tax Hearings	0
Pretrials	12
TOTAL:	47
BAKER Default Hearings	45
Tax Hearings	0
Pretrials	2
TOTAL:	47
BUCHA Default Hearings	39
Tax Hearings	0
Pretrials	23
TOTAL:	62
CUTHBERT	50
Default Hearings Tax Hearings	59 0
Pretrials	12
TOTAL:	71
DYKE	
Default Hearings Tax Hearings	44 0
Pretrials	9
TOTAL:	53
GAUNTNER	
Default Hearings Tax Hearings	40 0
Pretrials	18
TOTAL:	58
GONZALEZ Default Hearings	20
Tax Hearings	29 0
Pretrials	2
TOTAL:	31
HIPPLEY	
Default Hearings Tax Hearings	53 0
Pretrials	8
TOTAL:	61
JACKSON	
Default Hearings Tax Hearings	77 0
Pretrials	6
TOTAL:	83
KLEIN	
Default Hearings Tax Hearings	50 0
Pretrials	6

DATE: 06/09/2009 TIME: 09:46 AM

DATE: 06/09/2009

TIME: 09:46 AM

OFFICE OF THE MAGISTRATES MAG MONTHLY HEARING TOTALS Reporting Period: May 2009

PAGE: 2 CMSR3146

TOTAL:	56
LUCAS	
Default Hearings	4
Tax Hearings	43
Pretrials	20
TOTAL:	67
OLSZTYN	
Default Hearings	63
Tax Hearings	0
Pretrials	10
TOTAL:	73
VOZAR	
Default Hearings	93
Tax Hearings	5
Pretrials	19
TOTAL:	117
WEISS	
Default Hearings	36
Tax Hearings	37
Pretrials	5
TOTAL:	78

CUYAHOGA COUNTY COURT OF COMMON PLEAS Office of the Magistrates

PAGE: 1

DATE: 06/09/2009

TIME: 9:47 AM		Magistrate's MONT	CMSR3147		
Magistrate Name	Non Tax Total	Tax Cert.	Tax Treas.	Total Tax	Total Cases
AUGUSTYN	273	0	0	0	273
BAKER	464	0	0	0	464
BUCHA	347	0	0	0	347
CUTHBERT	480	0	0	0	480
DYKE	331	14	22	36	367
GAUNTNER	340	0	0	0	340
GONZALEZ	390	0	0	0	390
HIPPLEY	646	0	0	0	646
JACKSON	614	0	0	0	614
KLEIN	518	0	0	0	518
LUCAS	5	244	532	776	781
OLSZTYN	437	0	0	0	437
VOZAR	568	13	31	44	612
WEISS	3	218	454	672	675
Non	Tax Total: 5416 Cer	t.Tax Total: 489 I	ax Treas. Total: 1039	Total Tax: 1528	Total Cases: 6944

Report CMSR1062 - Judicial Foreclosure Statistics by Judge

Report CMSR1062 provides a list of judicial foreclosure case activity for each Judge. The report identifies how many cases were pending at the beginning of the period. The new cases filed and cases that were transferred in or reactivated are added to the number pending at the beginning of the period. It then shows the type and number of terminations for the period. The total terminations are subtracted from the total pending which provides the pending at the end of the period.

DATE: 06/09/2009 TIME: 09:49 AM

Foreclosure Statistics by Judge

Reporting Period: May 2009

PAGE: 1 CMSR1062

Judge						
AMBROSE, DICK Pending at Beg of Period 204		New Cases Filed 0	Cases Tra	nsferred In / Reactiv 0	vated	Total 204
Terminations Bankruptcy 0	Default 0	RefVacated 0	Court Trial 0	Dismiss 0	Other 0	Total 0
				Total Pending at E	End of Period	204
BURNSIDE, JANET R Pending at Beg of Period 229 Terminations		New Cases Filed	Cases Tra	nsferred In / Reactiv 0	vated	Total 229
Bankruptcy 0	Default 0	RefVacated 0	Court Trial 0	Dismiss 0	Other 1	Total 1
		ν.		Total Pending at E	End of Period	228
CALLAHAN, KENNETH R Pending at Beg of Period 1 Terminations		New Cases Filed 0	Cases Tra	nsferred In / Reactiv 0	vated	Total 1
Bankruptcy 0	Default 0	RefVacated 0	Court Trial 0	Dismiss 0	Other 0	Total 0
				Total Pending at E	End of Period	1
CORRIGAN, BRIAN J Pending at Beg of Period 229 Terminations		New Cases Filed 0	Cases Tra	nsferred In / Reactiv 0	vated	Total 229
Bankruptcy 0	Default 0	RefVacated 0	Court Trial 0	Dismiss 0	Other 1	Total 1
				Total Pending at E	and of Period	228
CORRIGAN, PETER J Pending at Beg of Period 216 Terminations		New Cases Filed 0	Cases Tra	nsferred In / Reactiv 0	vated	Total 216
Bankruptcy 0	Default 0	RefVacated 0	Court Trial 0	Dismiss 0	Other 0	Total 0
				Total Pending at E	nd of Period	216
DONNELLY, MICHAEL P Pending at Beg of Period 224 Terminations		New Cases Filed 0	Cases Tra	nsferred In / Reactiv 0	vated	Total 224
Bankruptcy 0	Default 0	RefVacated 0	Court Trial 0	Dismiss 0	Other 0	Total 0
				Total Pending at E	nd of Period	224
RIEDLAND, CAROLYN B Pending at Beg of Period 178		New Cases Filed 1	Cases Tran	nsferred In / Reactiv 0	rated	Total 179
Terminations Bankruptcy 0	Default 0	RefVacated 0	Court Trial 0	Dismiss 0	Other 0	Total 0
				Total Pending at E	nd of Period	179

DATE: 06/09/2009 TIME: 09:49 AM

Foreclosure Statistics by Judge

Reporting Period: May 2009

PAGE: 2 CMSR1062

Judge									
Pending at Beg of I	Period 279		New Cases Filed 0	Cases Tra	nsferred In / Reactiv 0	ated	Total 279		
Terminations Bankı	uptcy 0	Default 0	RefVacated 0	Court Trial	Dismiss 0	Other 0	Total 0		
					Total Pending at E	nd of Period	279		
FUERST, NANCY A Pending at Beg of I Terminations	Period 257		New Cases Filed 1	Cases Tra	nsferred In / Reactiv 0	rated	Total 258		
	ruptcy 0	Default 1	RefVacated 0	Court Trial 0	Dismiss 0	Other 0	Total 1		
-					Total Pending at E	nd of Period	257		
GALLAGHER, EILEEN A Pending at Beg of I Terminations	Period 167		New Cases Filed 1	Cases Tran	nsferred In / Reactiv 0	rated	Total 168		
	ouptcy 0	Default 0	RefVacated 0	Court Trial 0	Dismiss 0	Other 0	Total 0		
					Total Pending at E	nd of Period	168		
ALLAGHER, EILEEN T Pending at Beg of Period 218 Terminations			New Cases Filed 0	Cases Tra	Cases Transferred In / Reactivated 0				
	ruptcy 0	Default 0	RefVacated 0	Court Trial Dismiss 0 0		Other 0	Total 0		
					Total Pending at E	nd of Period	218		
GALLAGHER, HOLLIE L Pending at Beg of I	Period 204		New Cases Filed 0	Cases Tra	nsferred In / Reactiv 0	rated	Total 204		
Terminations Bank	ruptcy 0	Default 0	RefVacated 0	Court Trial 0	Dismiss 0	Other 0	Total 0		
					Total Pending at E	nd of Period	204		
GAUL, DANIEL Pending at Beg of I Terminations	Period 273		New Cases Filed 0	Cases Tra	nsferred In / Reactiv 0	rated	Total 273		
	o nuptcy	Default 0	RefVacated 0	Court Trial 0	Dismiss 0	Other 0	Total 0		
			<		Total Pending at E	nd of Period	273		
KILBANE-KOCH, JUDITH Pending at Beg of I	Period 1		New Cases Filed 0	Cases Tra	nsferred In / Reactiv 0	rated	Total 1		
Terminations Bankı	cuptcy 0	Default 0	RefVacated 0	Court Trial 0	Dismiss 0	Other 0	Total 0		
					Total Pending at E	nd of Period	1		

DATE: 06/09/2009 TIME: 09:49 AM

Foreclosure Statistics by Judge

Reporting Period: May 2009

PAGE: 3 CMSR1062

Judge						
Pending at Beg of Period 237		New Cases Filed 0	Cases Tran	nsferred In / Reactiv 0	rated	Total 237
Terminations Bankruptcy 0	Default 0	RefVacated 0	Court Trial 0	Dismiss 0	Other 0	Total 0
				Total Pending at E	nd of Period	237
MATIA, DAVID T Pending at Beg of Period 220		New Cases Filed 0	Cases Tra	nsferred In / Reactiv 0	vated	Total 220
Terminations Bankruptcy 0	Default 0	RefVacated 0	Court Trial 0	Dismiss 0	Other 0	Total 0
				Total Pending at E	nd of Period	220
MCCAFFERTY, BRIDGET M Pending at Beg of Period 158 Terminations		New Cases Filed 1	Cases Tran	nsferred In / Reactiv 0	vated	Total 159
Bankruptcy 0	Default 0	RefVacated 0	Court Trial 0	Dismiss 0	Other 0	Total 0
				Total Pending at E	and of Period	159
MCCORMICK, TIMOTHY Pending at Beg of Period 189		New Cases Filed 0	Cases Tra	nsferred In / Reactiv 0	vated	Total 189
Terminations Bankruptcy 0	Default 0	RefVacated 0	Court Trial Dismiss 0 0		Other 0	Total 0
				Total Pending at E	and of Period	189
MCDONNELL, NANCY R Pending at Beg of Period 60		New Cases Filed 0	Cases Tra	nsferred In / Reactiv 0	vated	Total 60
Terminations Bankruptcy 0	Default 0	RefVacated 0	Court Trial 0	Dismiss 0	Other 0	Total 0
				Total Pending at E	and of Period	60
MCGINTY, TIMOTHY J Pending at Beg of Period 201		New Cases Filed 0	Cases Tra	nsferred In / Reactiv 0	vated	Total 201
Terminations Bankruptcy 0	Default 0	RefVacated 0	Court Trial 0	Dismiss 0	Other 0	Total 0
				Total Pending at E	and of Period	201
MCMONAGLE, RICHARD J Pending at Beg of Period 227		New Cases Filed 0	Cases Tra	nsferred In / Reactiv 1	vated	Total 228
Terminations Bankruptcy 0	Default 0	RefVacated 0	Court Trial 0	Dismiss 0	Other 0	Total 0
				Total Pending at E	and of Period	228

DATE: 06/09/2009 TIME: 09:49 AM

Foreclosure Statistics by Judge

Reporting Period: May 2009

PAGE: 4 CMSR1062

Judge						
Pending at Beg of Period 227 Terminations		New Cases Filed 0	Cases Tra	nsferred In / Reactiv 0	vated	Total 227
Bankruptcy 0	Default 0	RefVacated 0	Court Trial 0	Dismiss 0	Other 0	Total 0
				Total Pending at E	End of Period	227
NESTER, KEVIN Pending at Beg of Period 241 Terminations	x	New Cases Filed 0	Cases Tra	nsferred In / Reactiv 0	vated	Total 241
Bankruptcy 0	Default 0	RefVacated 0	Court Trial 0	Dismiss 0	Other 0	Total 0
				Total Pending at E	End of Period	241
O'DONNELL, JOHN P Pending at Beg of Period 219 Terminations		New Cases Filed 0	Cases Tra	nsferred In / Reactiv 0	vated	Total 219
Bankruptcy 0	Default 0	RefVacated 0	Court Trial 0	Dismiss 0	Other 0	Total 0
				Total Pending at E	End of Period	219
RUSSO, JOHN J Pending at Beg of Period 208		New Cases Filed 0	Cases Tra	nsferred In / Reactiv 0	vated	Total 208
Terminations Bankruptcy 0	Default 0	RefVacated 0	Court Trial 0			Total 0
				Total Pending at E	End of Period	208
RUSSO, JOSEPH D Pending at Beg of Period 196 Terminations		New Cases Filed 2	Cases Tra	nsferred In / Reactiv 0	vated	Total 198
Bankruptcy 0	Default 0	RefVacated 0	Court Trial 0	Dismiss 0	Other 0	Total 0
				Total Pending at E	and of Period	198
RUSSO, MICHAEL J Pending at Beg of Period 182 Terminations		New Cases Filed 0	Cases Tra	nsferred In / Reactiv 0	vated	Total 182
Bankruptcy 0	Default 0	RefVacated 0	Court Trial 0	Dismiss 0	Other 0	Total 0
				Total Pending at E	nd of Period	182
RUSSO, NANCY MARGARET Pending at Beg of Period 125		New Cases Filed	Cases Trar	nsferred In / Reactiv 0	vated	Total 126
Terminations Bankruptcy 0	Default 0	RefVacated 0	Court Trial 0	Dismiss 0	Other 0	Total 0
				Total Pending at E	nd of Period	126

DATE: 06/09/2009 TIME: 09:49 AM Foreclosure Statistics by Judge

Reporting Period: May 2009

PAGE: 5 CMSR1062

Judge						
Pending at Beg of Period 235		New Cases Filed 0	Cases Tra	nsferred In / Reactiv 1	ated	Total 236
Terminations Bankruptcy 0	Default 0	RefVacated 0	Court Trial 0	Dismiss 0	Other 0	Total 0
				Total Pending at E	nd of Period	236
HEEHAN, BRENDAN J Pending at Beg of Period 233	÷	New Cases Filed	Cases Tra	nsferred In / Reactiv 0	ated	Total 233
Terminations Bankruptcy 0	Default 0	RefVacated 0	Court Trial 0	Dismiss 0	Other 0	Total 0
				Total Pending at E	nd of Period	233
SUSTER, RONALD Pending at Beg of Period 205 Terminations		New Cases Filed 0	Cases Tra	nsferred In / Reactiv 1	ated	Total 206
Bankruptcy 0	Default 0	RefVacated 0	Court Trial 0	Dismiss 0	Other 0	Total 0
				Total Pending at E	nd of Period	206
SUTULA, JOHN D Pending at Beg of Period 252		New Cases Filed 0	Cases Tra	nsferred In / Reactiv 0	ated	Total 252
Terminations Bankruptcy 0	Default 0	RefVacated 0	Court Trial Dismiss 0 0 0		Other 0	Total 0
				Total Pending at E	nd of Period	252
SUTULA, KATHLEEN ANN Pending at Beg of Period 193		New Cases Filed 0	Cases Tra	nsferred In / Reactiv 0	ated	Total 193
Terminations Bankruptcy 0	Default 0	RefVacated 0	Court Trial 0	Dismiss 0	Other 0	Total 0
				Total Pending at E	nd of Period	193
SYNENBERG, JOAN Pending at Beg of Period 239		New Cases Filed 0	Cases Tra	nsferred In / Reactiv 0	ated	Total 239
Terminations Bankruptcy 0	Default 0	RefVacated 0	Court Trial 0	Dismiss 0	Other 0	Total 0
				Total Pending at E	nd of Period	239
TERRY, STEVEN J Pending at Beg of Period 199		New Cases Filed 0	Cases Tra	nsferred In / Reactiv 0	ated	Total 199
Terminations Bankruptcy 0	Default 0	RefVacated 0	Court Trial 0	Dismiss 0	Other 0	Total 0
				Total Pending at E	nd of Period	199

DATE: 06/09/2009 TIME: 09:49 AM

Foreclosure Statistics by Judge

Reporting Period: May 2009

PAGE: 6 CMSR1062

ıdge									
	Pending at Beg of Period 259 Terminations Bankruptcy 0	Ν	Jew Cases Filed 2	Cases Tra	nsferred In / Reactiv 0	vated	Total 261		
1 eminadons		Default 1	RefVacated 0	Court Trial 0	Dismiss 0	Other 0	Tota 1		
					Total Pending at E	nd of Period	260		

Monthly Summary

MONTHLY SUMMARY May 2009

	ł	45	SIGNE	7D		JU		ALS	OURT	Г			PEND	ING		
NAME	PEND	CV	CR	TOT	CV	CR	TOT	CV	CR	ΤΟΤ	DISP	CV	FR	CR	TOT	+ -
Dick Ambrose	649	98	54	152	0	1	1	2	0	2	129	292	204	176	672	- 23
Janet R. Burnside	696	99	37	136	1	3	4	1	0	1	127	330	230	145	705	- 9
Deena R. Calabrese	758	93	53	146	0	1	1	2	0	2	130	326	237	211	774	- 16
Brian J. Corrigan	857	90	43	133	1	0	1	0	0	0	125	427	248	190	865	- 8
Peter J. Corrigan	660	92	39	131	0	1	1	0	0	0	144	312	227	108	647	+ 13
Michael P. Donnelly	676	90	44	134	0	2	2	1	1	2	133	309	268	100	677	- 1
Carolyn B. Friedland	725	93	39	132	0	3	3	2	0	2	99	376	193	189	758	- 33
Stuart A. Friedman	818	95	42	137	2	0	2	0	0	0	120	327	303	205	835	- 17
Nancy A. Fuerst	675	94	48	142	0	2	2	0	0	0	155	286	249	127	662	+ 13
Eileen A. Gallagher	696	98	43	141	1	0	1	0	0	0	140	347	226	124	697	- 1
Eileen T. Gallagher	641	107	38	145	1	1	2	0	0	0	136	294	222	134	650	- 9
Hollie L. Gallagher	641	93	34	127	2	0	2	1	0	1	141	298	208	121	627	+ 14
Daniel Gaul	817	100	40	140	1	2	3	0	0	0	158	348	282	169	799	+ 18
Lance T. Mason	803	96	41	137	0	0	0	0	0	0	117	373	268	182	823	- 20
David T. Matia	625	97	34	131	0	0	0	2	0	2	151	278	213	114	605	+ 20
Bridget M. McCafferty	369	98	29	127	0	3	3	1	1	2	121	157	134	84	375	- 6
Timothy McCormick	648	97	30	127	2	0	2	5	0	5	167	344	194	70	608	+ 40
Nancy R. McDonnell	163	22	6	28	0	0	0	0	0	0	29	78	62	22	162	+ 1
Timothy J. McGinty	560	109	29	138	0	1	1	0	0	0	129	279	228	62	569	- 9
Richard J. McMonagle	796	92	28	120	0	1	1	3	0	3	142	431	215	128	774	+ 22
Timothy E. McMonagle	693	99	34	133	0	1	1	0	0	0	155	335	231	105	671	+ 22
John P. O'Donnell	592	95	26	121	1	2	3	0	1	1	117	274	228	94	596	- 4
John J. Russo	618	94	37	131	3	1	4	0	1	1	133	305	229	82	616	+ 2
Joseph D. Russo	775	101	34	135	0	3	3	1	1	2	118	360	210	222	792	- 17
Michael J. Russo	635	97	27	124	0	0	0	1	1	2	119	294	210	136	640	- 5
Nancy Margaret Russo	472	94	36	130	1	1	2	0	1	1	124	246	155	77	478	- 6
Shirley Strickland Saffold	672	92	29	121	1	3	4	0	0	0	99	274	242	178	694	- 22
Brendan J. Sheehan	736	99	29	128	1	2	3	1	0	1	131	379	241	113	733	+ 3
Ronald Suster	753	87	40	127	2	0	2	0	0	0	162	318	185	215	718	+ 35
John D. Sutula	855	92	34	126	1	3	4	2	2	4	124	393	255	209	857	- 2
Kathleen Ann Sutula	526	93	26	119	0	5	5	0	0	0	110	265	180	90	535	- 9
Joan Synenberg	791	91	29	120	0	0	0	0	0	0	86	450	285	90	825	- 34
Steven J. Terry	798	93	35	128	0	3	3	0	0	0	147	378	192	209	779	+ 19
José A. Villanueva	762	98	35	133	0	1	1	0	0	0	117	353	293	132	778	- 16
TOTALS	22951	3178	1202	4380	21	46	67	9	25	34	4335	10836	7547	4613	22996	- 45

Year to Date Summary

SUMMARY FOR THE COURT January - May 2009

TDTITO

						JU		ALS	OURI	r						
NAME	PEND	AS CV	SIGNI CR	ED TOT	CV	CR	TOT	CV		ΤΟΤ	DISP	CV	PEND FR	ING CR	ТОТ	+
Dick Ambrose	717	463	234	697	3	8	11	5	3	8	742	292	204	176	672	+ 45
Janet R. Burnside	683	457	204	661	1	8	9	9	0	9	639	330	230	145	705	- 22
Deena R. Calabrese	762	496	290	786	3	6	9	2	0	2	774	326	237	211	774	- 12
Brian J. Corrigan	885	456	212	668	6	5	11	9	0	9	688	427	248	190	865	+ 20
Peter J. Corrigan	675	456	203	659	3	10	13	0	0	0	687	312	227	108	647	+ 28
Michael P. Donnelly	719	453	209	662	1	7	8	3	2	5	704	309	268	100	677	+ 42
Carolyn B. Friedland	740	464	210	674	2	6	8	6	0	6	656	376	193	189	758	- 18
Stuart A. Friedman	851	468	232	700	3	6	9	7	0	7	716	327	303	205	835	+ 16
Nancy A. Fuerst	710	451	238	689	3	5	8	3	0	3	737	286	249	127	662	+ 48
Eileen A. Gallagher	729	460	203	663	1	3	4	7	4	11	695	347	226	124	697	+ 32
Eileen T. Gallagher	711	506	190	696	5	6	11	2	0	2	757	294	222	134	650	+ <mark>6</mark> 1
Hollie L. Gallagher	650	457	122	579	2	11	13	1	0	1	602	298	208	121	627	+ 23
Daniel Gaul	913	448	227	675	3	2	5	2	0	2	789	348	282	169	799	+ 114
Lance T. Mason	819	447	219	666	0	7	7	2	0	2	662	373	268	182	823	- 4
David T. Matia	676	461	202	663	1	4	5	ą	1	4	734	278	213	114	605	+ 71
Bridget M. McCafferty	399	455	177	632	2	13	15	2	1	3	656	157	134	84	375	+ 24
Timothy McCormick	728	448	193	641	5	6	11	12	1	13	761	344	194	70	608	+ 120
Nancy R. McDonnell	172	112	40	152	0	5	5	0	0	0	162	78	62	22	162	+ 10
Timothy J. McGinty	552	504	173	677	3	14	17	0	1	1	660	279	228	62	569	- 17
Richard J. McMonagle	776	450	188	638	0	5	5	3	0	3	640	431	215	128	774	+ 2
Timothy E. McMonagle	698	461	196	657	4	7	11	3	0	3	684	335	231	105	671	+ 27
John P. O'Donnell	610	450	148	598	4	8	12	2	9	11	612	274	228	94	596	+ 14
John J. Russo	605	452	222	674	3	6	9	3	1	4	663	305	229	82	616	- 11
Joseph D. Russo	853	473	233	706	2	5	7	5	1	6	767	360	210	222	792	+ 61
Michael J. Russo	652	465	206	671	0	8	8	2	2	4	683	294	210	136	640	+ 12
Nancy Margaret Russo	450	463	192	655	2	2	4	9	1	10	627	246	155	77	478	- 28
Shirley Strickland Saffold	726	457	205	662	4	6	10	2	0	2	694	274	242	178	694	+ 32
Brendan J. Sheehan	759	472	194	666	3	11	14	9	0	9	692	379	241	113	733	+ 26
Ronald Suster	712	454	221	675	2	4	6	10	1	11	669	318	185	215	718	- 6
John D. Sutula	899	441	236	677	2	9	11	11	5	16	719	393	255	209	857	+ 42
Kathleen Ann Sutula	603	445	164	609	0	20	20	5	1	6	677	265	180	90	535	+ 68
Joan Synenberg	837	452	185	637	0	4	4	5	0	5	649	450	285	90	825	+ 12
Steven J. Terry	865	462	234	696	2	8	10	0	0	0	782	378	192	209	779	+ 86
José A. Villanueva	868	459	181	640	2	4	6	3	0	3	730	353	293	132	778	+ 90
TOTALS	24004		6783		77	220	316		147		23109		7547		22996	
		15318		22101		239		34		181		10836		4613		+ 1008

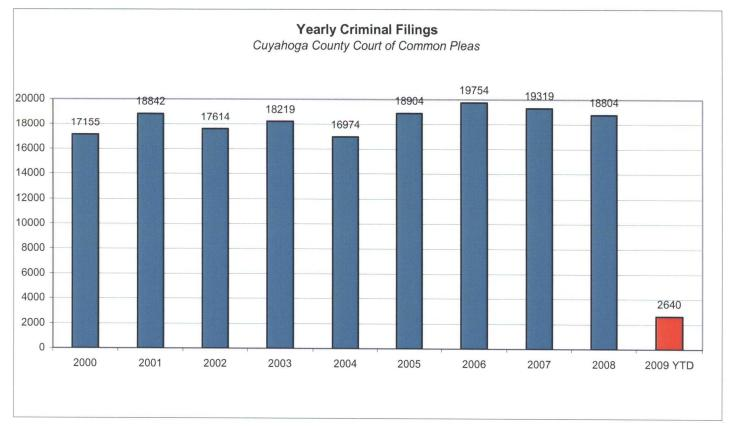
et transference states and the second

Corrections/Adjustments

Corrections / Adjustments

There was an error in the Yearly Criminal Filings statistics for the month of February 2009.

The following chart reflects the corrected number.

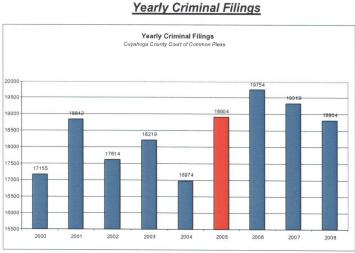




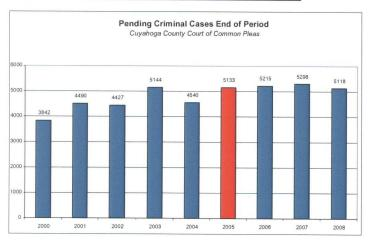
Corrections / Adjustments

There was an error in the Yearly Criminal Filings, Yearly Criminal Terminations, Pending Criminal Cases End of Period, and Clearance Rate statistics for the year 2005.

The following charts reflect the corrected numbers.



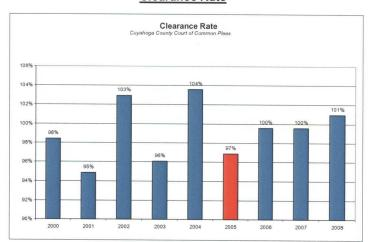
Pending Criminal Cases End of Period



Yearly Criminal Terminations Cu

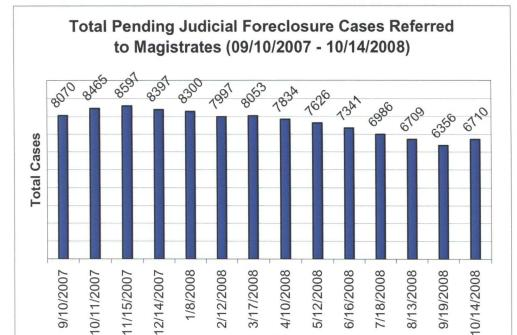
Yearly Criminal Terminations

⁰² 2003 2004 200 Clearance Rate



Corrections / Adjustments

There was an error in the *Total Pending Judicial Foreclosure Cases Referred to Magistrates* for the Month of September 2008. Active cases that were referred to Foreclosure Mediation were erroneously excluded from the total. Below are the corrected charts.



	As of:	9/10/2007	10/11/2007	11/15/2007	12/14/2007	1/8/2008	2/12/2008	3/17/2008	4/10/2008	5/12/2008	6/16/2008	7/18/2008	8/13/2008	9/19/2008	10/14/2008
Year		0,								47				0,	
1990		0	0	0	0	0	0	0	0	0	0	0	0	0	0
1991		0	0	0	0	0	0	0	0	0	0	0	0	0	0
1992		0	0	0	0	0	0	0	0	0	0	0	0	0	0
1993		1	1	1	1	0	0	0	0	0	0	0	0	0	0
1994		1	1	1	1	0	0	0	0	0	0	0	0	0	0
1995		0	0	0	0	0	0	0	0	0	0	0	0	0	0
1996		0	0	0	0	0	0	0	0	0	0	0	0	0	0
1997		0	0	0	0	0	0	0	0	0	0	0	0	0	0
1998		1	1	1	1	0	0	0	0	0	0	0	0	0	0
1999		0	0	0	0	0	0	0	0	0	0	0	0	0	0
2000		1	1	1	2	2	2	2	2	0	0	0	0	0	0
2001		11	12	12	12	10	8	7	6	4	4	4	5	4	5
2002		48	51	47	45	37	34	22	21	20	18	15	14	9	9
2003		87	82	84	70	65	56	48	40	35	22	19	16	15	12
2004		174	160	163	144	134	111	90	80	74	58	53	47	35	29
2005		359	338	311	282	252	225	160	136	116	89	76	72	52	49
2006		1534	1341	1120	907	786	607	513	431	363	299	254	224	192	180
2007		5853	6477	6856	6932	6899	5504	4468	3533	2685	1975	1479	1183	903	830
2009						115	1450	2743	3585	4329	4876	5086	5148	5146	5596
Total		8070	8465	8597	8397	8300	7997	8053	7834	7626	7341	6986	6709	6356	6710



Corrections / Adjustments

There was an error in the Yearly Criminal Filings and Clearance Rate statistics for the Months of May and June 2008.

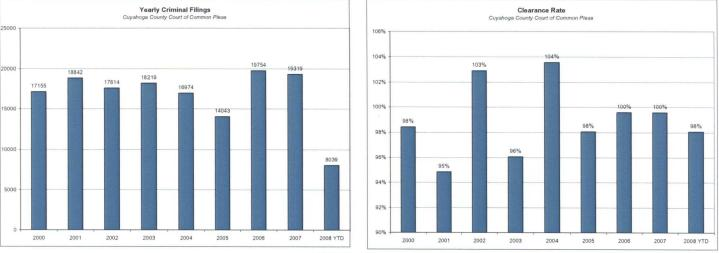
Criminal cases that were transferred in, reactivated or re-designated were not included in the calculation for *Yearly Criminal Filings* total. Consequently, the *Clearance Rate* was affected as well.

The following charts reflect the corrected numbers.

MAY 2008

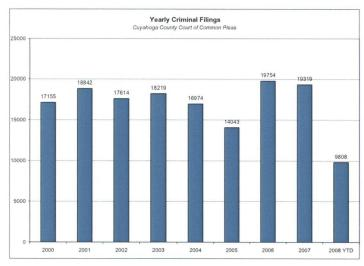
Newly Filed, Re-Activated And Transferred In Cases

Clearance Rate

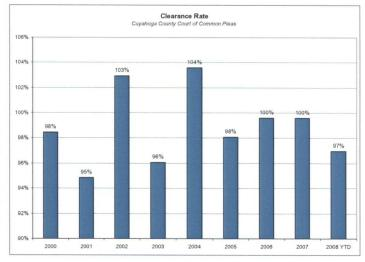


JUNE 2008

Newly Filed, Re-Activated And Transferred In Cases



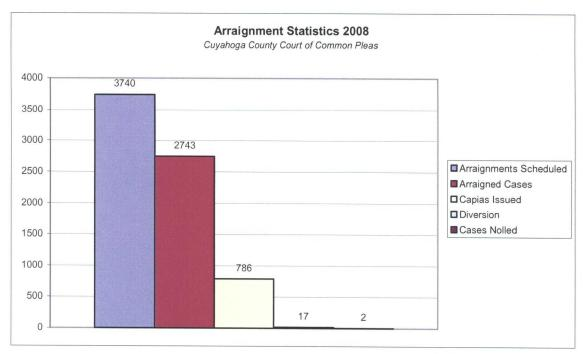
Clearance Rate

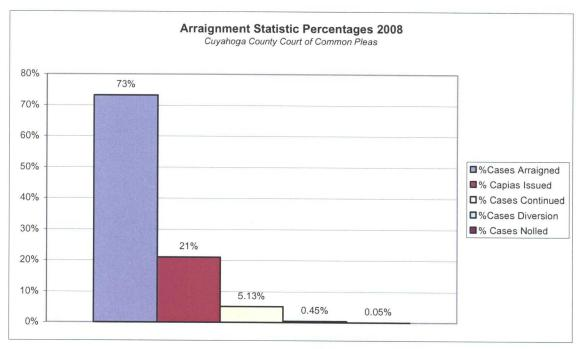




Corrections / Adjustments

There was an error in the *Arraignment Statistics* reported March 2008. Month to date figures were entered instead of year to date figures. The corrected charts below reflect year to date figures for March 2008.





Corrections / Adjustments

There was an error in the data reported on page 20 of the Statistics Report for January 2007. The error existed in the Total field of the chart for New Tax Judicial Foreclosure Filings by Month for Year 2007.

The chart on the left reflects the error. The chart on the right reflects the correction.

Month	# Filings	Month	# Filings
Jan-07	213	Jan-07	213
Feb-07	113	Feb-07	113
Mar-07	169	Mar-07	169
Apr-07	137	Apr-07	137
May-07	90	May-07	90
Jun-07	89	Jun-07	89
Jul-07	99	Jul-07	99
Aug-07	225	Aug-07	225
Sep-07	138	Sep-07	138
Oct-07	79	Oct-07	79
Nov-07	107	Nov-07	107
Dec-07	57	Dec-07	57
Avg	126	Avg	126
Total	1459	Total	1516

The graph is correct. It does not show a yearly total so it was not impacted by the error.

