

Statistics Report July 2018

John J. Russo Administrative and Presiding Judge

TABLE OF CONTENTS

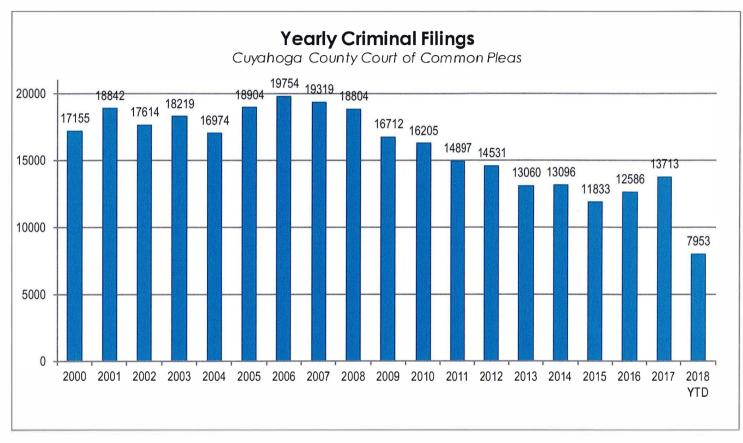
Criminal Statistics

Newly Filed, Re-Activated and Transferred in Cases	4
Yearly Criminal Terminations	
Pending Criminal Cases End of Period	6
Clearance Rate	7
Arrest to Disposition Timeline	8
Average Arrest to Disposition Timeline (Jail Cases)	9
Average Arrest to Disposition Timeline (Non-Jail Cases)	10
Average Arrest to Disposition Timeline (Jail and Non-Jail Cases)	11
Yearly Average Arrest to Disposition Timeline	12
Indictments and Informations Filed With the Clerk of Courts	13
Bail Case Arraignment Activity	14
Overall Arraignment Statistics	15
Foreclosure Statistics	
Total Pending Judicial Foreclosure Cases Referred to Magistrates	17
Total Pending Tax Lien & Certificate Cases Referred to Magistrates	18
Percentage of Pending Judicial Foreclosure Cases By Filing Year	19
Judicial Foreclosure Clearance Rate Year 2018	20
Avg. Number of Days to Disp. (Excl. Bank. Stays & Tax Lien & Tax Cert.)	21
Avg. Number of Days to Disp. (Excl. Bank. Stays & Incl. Tax Lien & Tax Cert.)	22
Total New Judicial Foreclosure Filings	23
New Marsh of Lien/Quiet Title/Partition Case Filings for Years 2005 – 2018 YTD	24
New Marsh of Lien/Quiet Title/Partition Case Filings by month for 2018 YTD	24
New Tax Lien & Certificate Filings for Years 2005 – 2018 YTD	25
New Tax Lien & Certificate Filings by Month for Year 2018 YTD	25
Total New Judicial Foreclosure Filings Years 2005 – 2018 YTD	26
Total New Judicial Foreclosure Filings by Month for Year 2018 YTD	26
Magistrate's Monthly Reports	27
Report CMSR1062 - Judicial Foreclosure Statistics by Judge	35
Monthly Summary	41
Year to Date Summary	
Corrections/Adjustments	45

Criminal Case Statistics

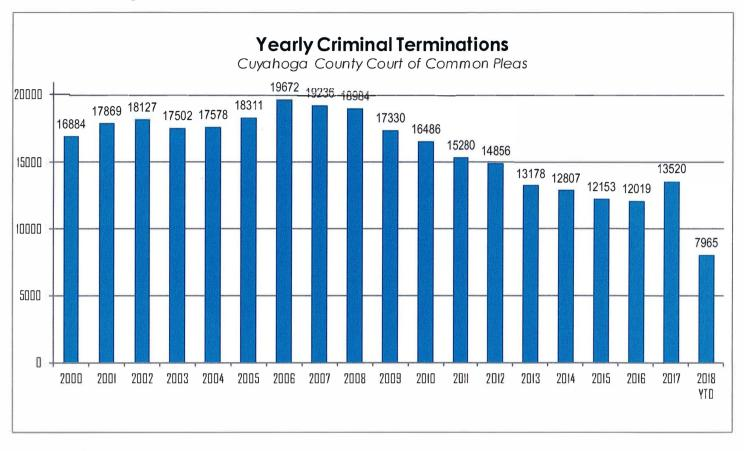
Newly Filed, Re-Activated and Transferred in Cases

The following chart is a representation of all filed cases in Cuyahoga County Court of Common Pleas from 2000 – July 2018. Newly filed cases are defined as having been arraigned and assigned to a Judge. Re-activated cases are defined as cases where a defendant was unavailable for trial and has now become ready to proceed. Transferred cases are defined as cases moved from one judge's docket to another. This could be due to re-assignment to a Mental Health Judge or after additional information indicates that by Court rule, the case should have been assigned to another Judge.



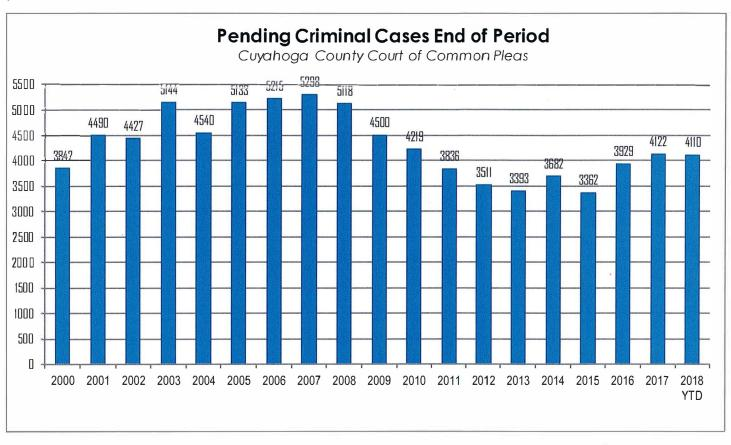
Yearly Criminal Terminations

The following chart represents cases that have been terminated by the court from 2000 – July 2018. These cases have been terminated either by trial; plea, dismissal or a defendant is unavailable for trial or sentencing.



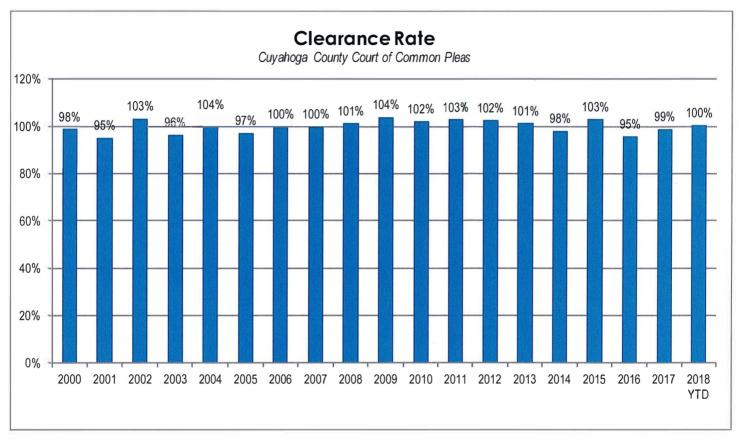
Pending Criminal Cases End of Period

The following chart represents the total number of cases pending at the end of the reporting period from 2000 – July 2018. Pending criminal cases at the end of the period is determined by adding the total number of pending cases at the beginning of the reporting period, and all newly filed, reactivated and transferred in cases. The total number of cases terminated in the period is subtracted from the sum total pending at the beginning of the period to give the value pending at the end of the period.



Clearance Rate

The Clearance Rate is the total number of outgoing cases as a percentage of the number of incoming cases. Clearance rate measures whether the court is keeping up with its incoming caseload. If cases are not disposed in a timely manner, a backlog of cases awaiting disposition will grow. A Clearance Rate of 100% indicates that at least as many cases have been filed, reopened, or reactivated in a period have been disposed.



Arrest to Disposition Timeline

Arrest to disposition timeline is a method to measure how felony cases flow through the Cuyahoga County Criminal Justice System. By capturing how long a case takes to move from stage to stage, we can examine where problems may exist and where potential improvements in case processing can be made.

The source data was extracted from the Cuyahoga County Court of Common Pleas Case Management System. The overall population of sample data was based on cases terminated in a given month excluding cases that have gone through diversion programs. A case is defined as a defendant and all charges involved in a single incident. The period for the extracted data is from July 2018.

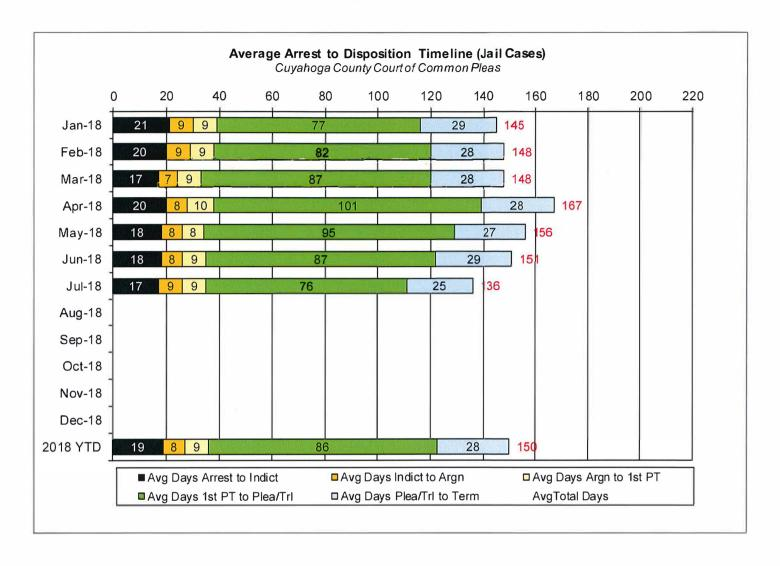
The stages examined were:

Arrest to Indictment
Indictment to Arraignment
Arraignment to 1st Pre-Trial
1st Pre-Trial to Plea/Trial
Plea/Trial to Termination

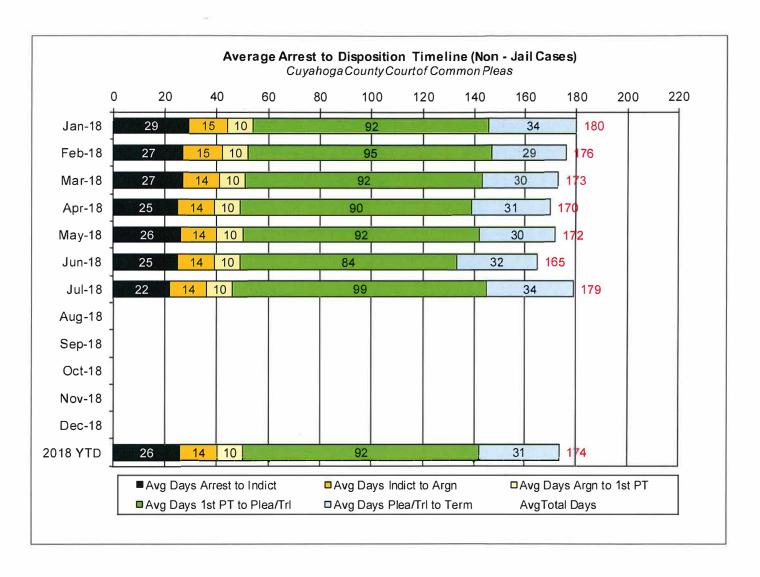
Due to the fact that each case may or may not have all of the stage date elements, a method to arrive at stage averages was applied. For a case to be included in the average for a stage there would need to be both dates for the given stage. A case would be included in the Arrest to Indictment stage if both arrest date and indictment date were available. This method was applied to each of the five stages. Next we calculated the total number of cases that met the date criteria for each of the ranges and also the total number of days between each date. To arrive at an average, the total number of days for each case in each range was calculated and divided by the total number of cases that met the date criteria. If a case had a time period or periods where the defendant was capiased or referred to the Psych Clinic, that amount of time was subtracted from the appropriate range. For re-indicted cases, the original arrest date is used.

The following three charts are for Jail, Non-Jail and combined Jail and Non-Jail cases. Jail and Non-Jail cases are defined by the posting of bond prior to plea or trial.

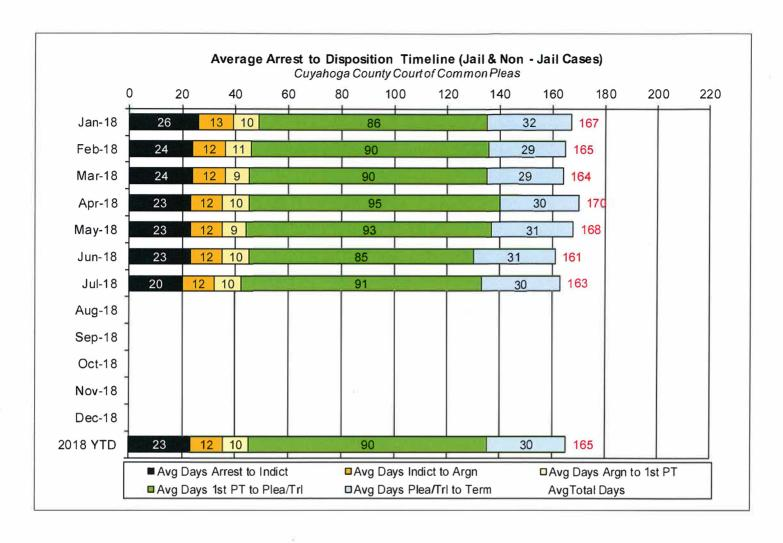
Average Arrest to Disposition Timeline (Jail Cases)



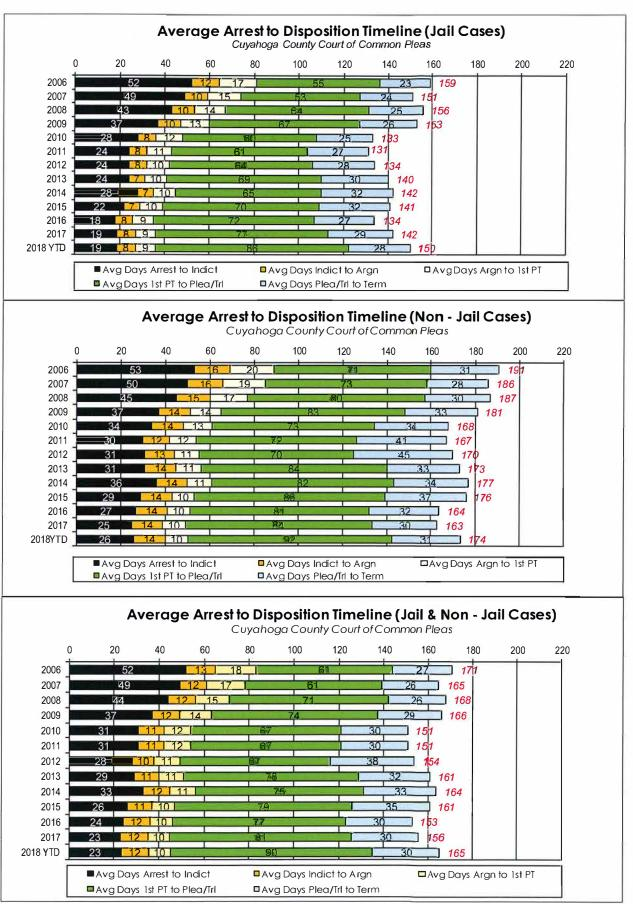
Average Arrest to Disposition Timeline (Non-Jail Cases)



Average Arrest to Disposition Timeline (Jail and Non-Jail Cases)

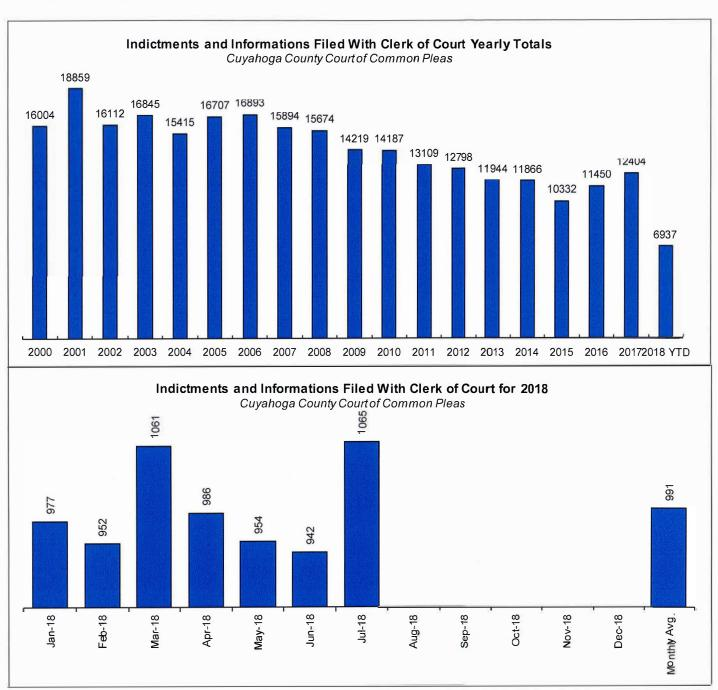


Yearly Average Arrest to Disposition Timeline



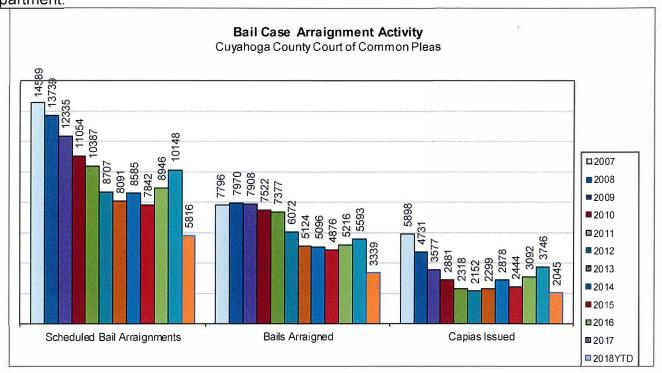
Indictments and Informations Filed With the Clerk of Courts

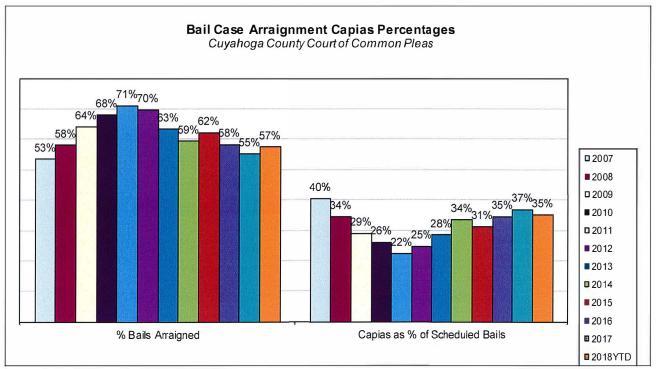
The following charts are reflective of Indictments and Informations filed with the Criminal Clerk of Courts from 2000. The source for this information was the Criminal Clerk's Office.



Bail Case Arraignment Activity

The following charts are reflective of arraignment activity where the defendant was not incarcerated at the time of arraignment. The source for this information was the Criminal Records Department.

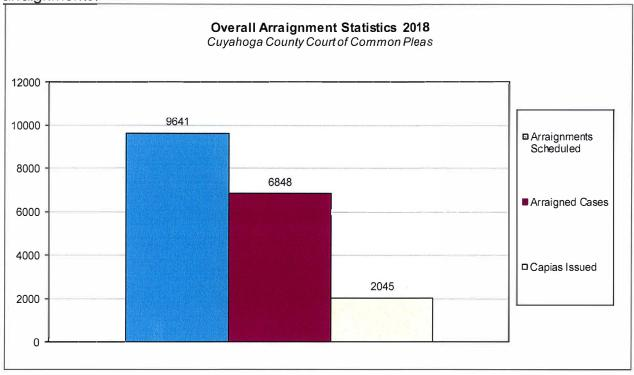


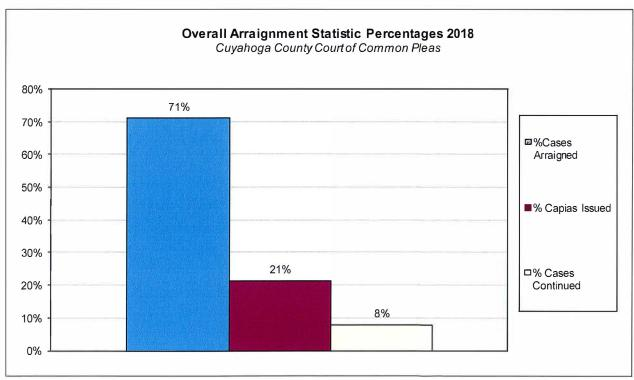


Overall Arraignment Statistics

The arraignment statistics were provided by the Criminal Records Department. They are provided to give a representation of arraignment activity in the Court in 2018. These statistics include jail and non

- jail arraignments.



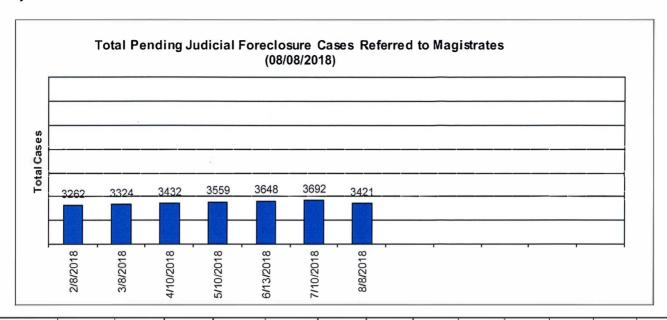


Judicial Foreclosure Statistics

¹ For clarification purposes, Foreclosure cases in this report are identified as Judicial Foreclosure filings (filing codes 1460 (Foreclosure Marsh. Of Lien), 1465(Tax Lien), 1466 (Tax Certificate), 1470 (Quiet Title), and 1480 (Partition)). These cases are different from Board of Revision Foreclosures, which are not reported here.

Total Pending Judicial Foreclosure Cases Referred to Magistrates

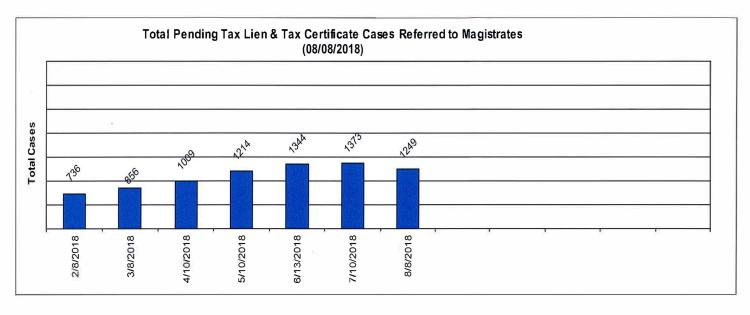
The following chart is a display of the total number of pending Judicial Foreclosure cases referred to the Magistrates on specific dates. The table below shows the number of these cases pending from each year since 2000.



	As of:	2/8/2018	3/8/2018	4/10/2018	5/10/2018	6/13/2018	7/10/2018	8/8/2018			
Year											
1992		1	1	1	1	1	1	1			
2000		0	0	0	0	0	1	1			
2001		0	0	0	0	0	0	0			
2002		0	0	0	0	0	0	0			
2003		0	0	0	0	0	0	0			
2004		0	0	0	0	0	0	0			
2005		0	0	0	0	1	1	1			
2006		1	0	0	0	0	0	0			
2007		1	1	0	0	0	0	0			j
2008		0	0	0	0	0	0	0			
2009		1	1	2	2	1	2	2			
2010		0	1	2	1	1	1	2			
2011		2	3	3	3	3	2	2			
2012		5	6	7	6	8	10	8			
2013		3	5	4	3	4	5	6			
2014		18	16	15	16	17	18	17			
2015		62	59	43	37	34	36	31			
2016		263	204	155	135	119	102	91			
2017		2498	2149	1703	1390	1092	924	738			
2018		407	878	1497	1965	2367	2589	2521			
Total		3262	3324	3432	3559	3648	3692	3421			

Total Pending Tax Lien & Certificate Cases Referred to Magistrates

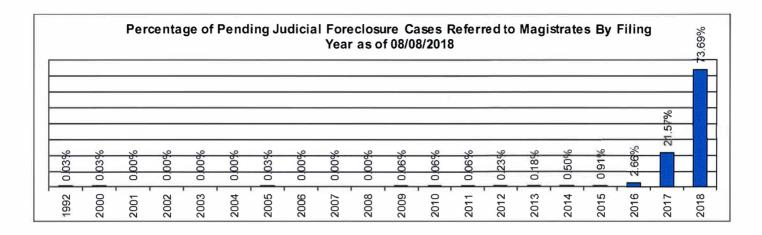
The following chart is a display of the number of pending tax Judicial Foreclosure cases referred to the Magistrates on specific dates. The table below shows the number of pending tax Judicial Foreclosure cases in each year since 2000.



	As of:	2/8/2018	3/8/2018	4/10/2018	5/10/2018	6/13/2018	7/10/2018	8/8/2018			8	
Year												
2000		0	0	0	0	0	0	0				
2001		0	0	0	0	0	0	0				
2002		0	0	0	0	0	0	0				
2003		0	0	0	0	0	0	0				
2004		0	0	0	0	0	0	0				
2005		0	0	0	0	0	0	0				
2006		1	0	0	0	0	0	0				
2007		0	0	0	0	0	0	0				
2008		0	0	0	0	0	0	0				
2009		1	1	2	2	1	2	2				
2010		0	1	1	1	0	0	0				
2011		1	2	2	3	3	2	1		- 8	¢:	
2012		3	4	5	4	5	6	6				
2013		1	1	1	1	2	2	3				
2014		5	4	4	5	4	5	5				
2015		9	9	6	7	3	6	5				
2016		31	21	14	14	12	11	11				
2017		675	581	462	387	291	238	180				
2018		9	232	512	790	1023	1101	1036				
Total		736	856	1009	1214	1344	1373	1249	e			

Percentage of Pending Judicial Foreclosure Cases By Filing Year

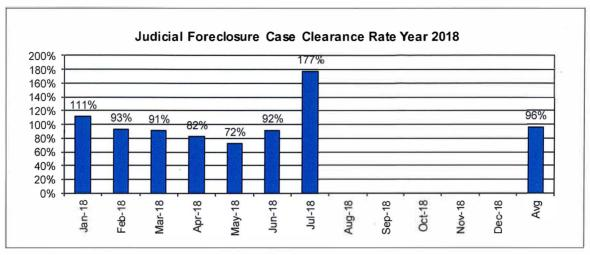
The following chart is a representation of the total number of pending Judicial Foreclosure cases by filing year expressed as a percentage on a specific date. The table below is the supporting data for this chart.

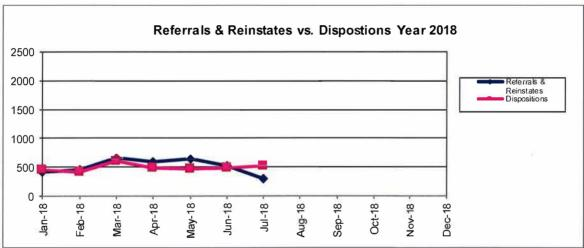


	As of:	8/8/2018	% of Total
Year			
1992		1	0.03%
2000		1	0.03%
2001		0	0.00%
2002		0	0.00%
2003		0	0.00%
2004		0	0.00%
2005		1	0.03%
2006		0	0.00%
2007		0	0.00%
2008		0	0.00%
2009		2	0.06%
2010		2	0.06%
2011		2	0.06%
2012		8	0.23%
2013		6	0.18%
2014		17	0.50%
2015		31	0.91%
2016		91	2.66%
2017		738	21.57%
2018		2521	73.69%
Total		3421	100.00%

Judicial Foreclosure Clearance Rate Year 2018

The Clearance Rate is the number of outgoing cases as a percentage of the number of incoming cases. Clearance rate measures whether the court is keeping up with its incoming caseload. If cases are not disposed in a timely manner, a backlog of cases awaiting disposition will grow. A Clearance Rate of 100% indicates that at least as many cases as have been filed, reopened, or reactivated in a period have been disposed.

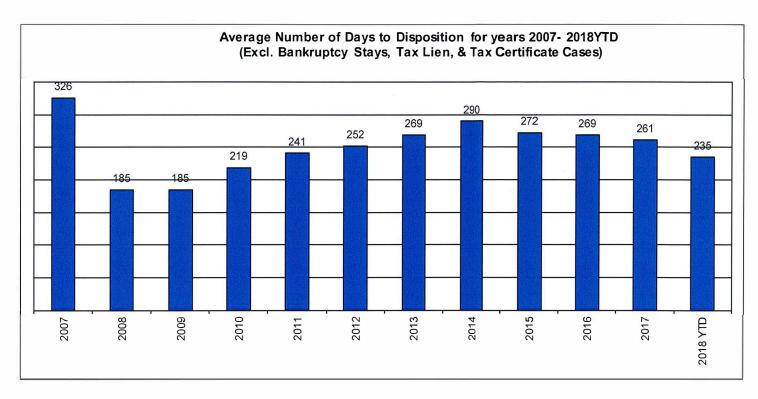


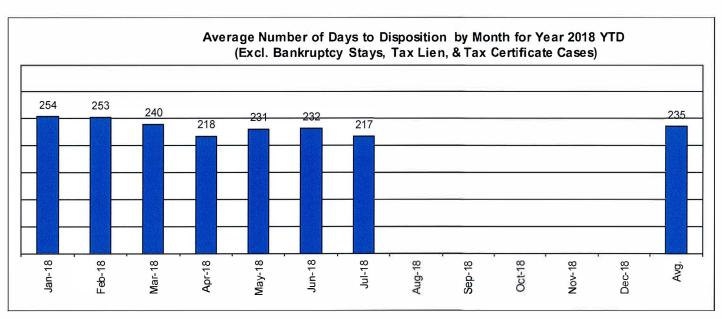


	Referrals & Reinstates	Disposition s	Clearance Rate
Jan-18	412	459	111%
Feb-18	454	422	93%
Mar-18	670	610	91%
Apr-18	588	483	82%
May-18	643	466	72%
Jun-18	527	484	92%
Jul-18	292	518	177%
Aug-18			
Sep-18			
Oct-18			
Nov-18			
Dec-18			
Avg	512	492	96%
Total	3586	3442	

Avg. Number of Days to Disp. (Excl. Bank. Stays & Tax Lien & Tax Cert.)

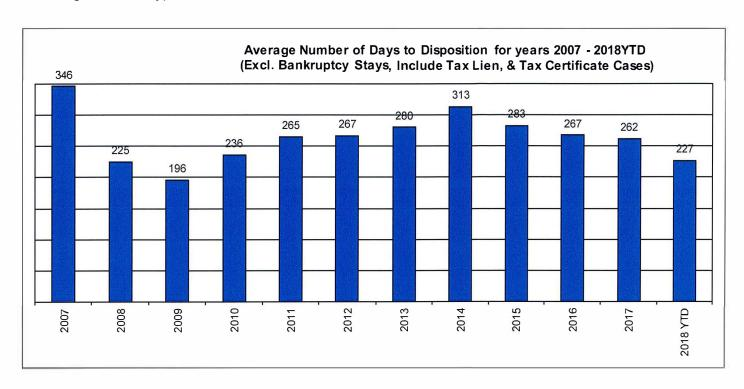
The average number of days to disposition is the number of days from filing to a final disposition entry being filed with the Clerk of Court. The data sample is based on all judicial foreclosure cases terminated by decree or dismissal (cases terminated by bankruptcy are not included) in a month. Each case is examined to determine the number of days between filing and termination with the periods that a case may have been in bankruptcy subtracted. Adding the total days of all of the cases minus bankruptcy periods and dividing by the total number of cases calculates the average. In the following chart, tax judicial foreclosure cases are excluded.

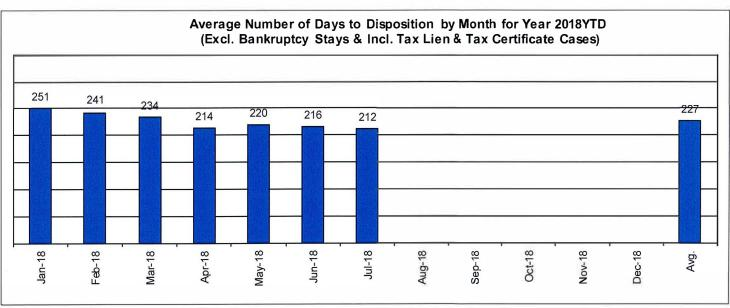




Avg. Number of Days to Disp. (Excl. Bank. Stays & Incl. Tax Lien & Tax Cert.)

The average number of days to disposition is the number of days from filing to a final disposition entry being filed with the Clerk of Court. The data sample is based on all Judicial Foreclosure cases terminated by decree or dismissal (cases terminated by bankruptcy are not included) in a month. Each case is examined to determine the number of days between filing and termination with the periods that a case may have been in bankruptcy subtracted. Adding the total days of all of the cases minus bankruptcy periods and dividing by the total number of cases calculates the average. In the following chart, all types of Judicial Foreclosure cases are included.

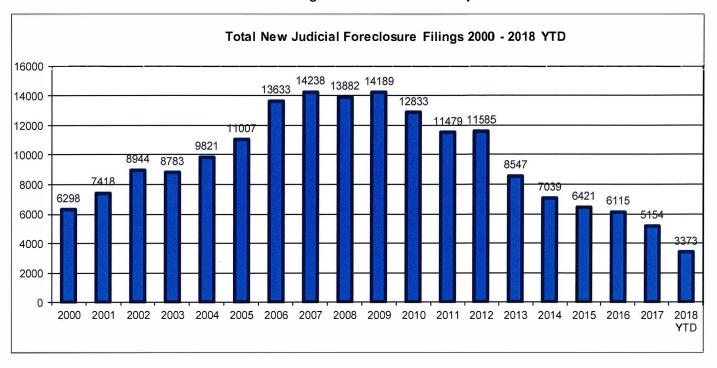




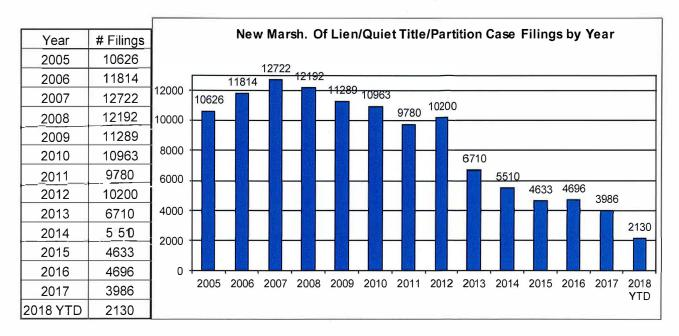
Total New Judicial Foreclosure Filings

The following charts are provided as a historical view of new judicial foreclosure filings.

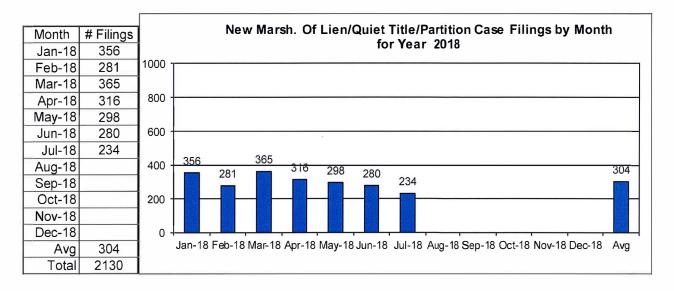
- 1. Total New Judicial Foreclosure Filings from 2000 2018 by year
- 2. Total New Marsh of Lien/Quiet Title/Partition Filings from 2005 2018 by month
- 3. Total New Tax Lien & Tax Certificate Filings for 2005 2018 by month
- 4. Total New Judicial Foreclosure Filings from 2005 2018 by month



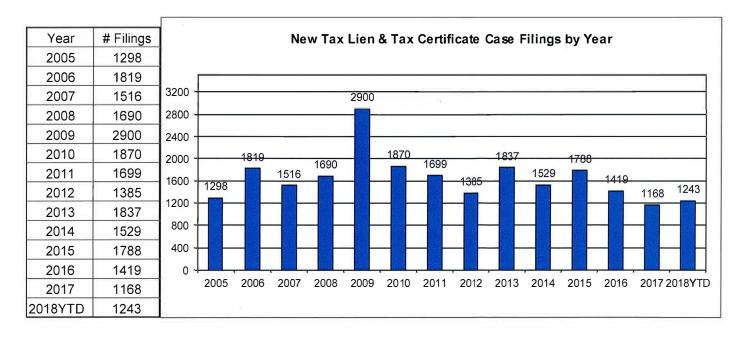
New Marsh of Lien/Quiet Title/Partition Case Filings for Years 2005 - 2018 YTD



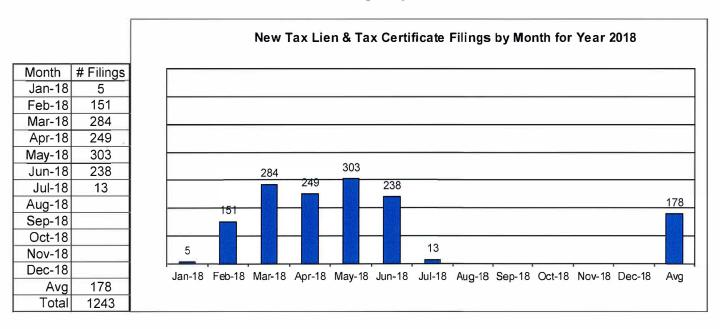
New Marsh of Lien/Quiet Title/Partition Case Filings by month for 2018 YTD



New Tax Lien & Certificate Filings for Years 2005 – 2018 YTD

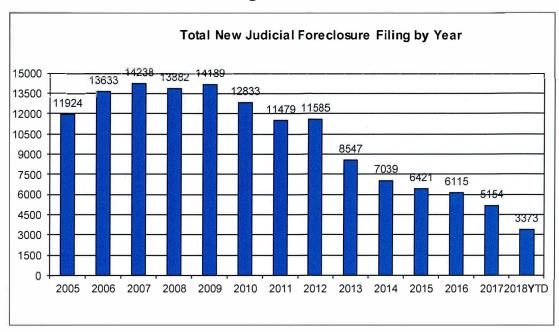


New Tax Lien & Certificate Filings by Month for Year 2018 YTD

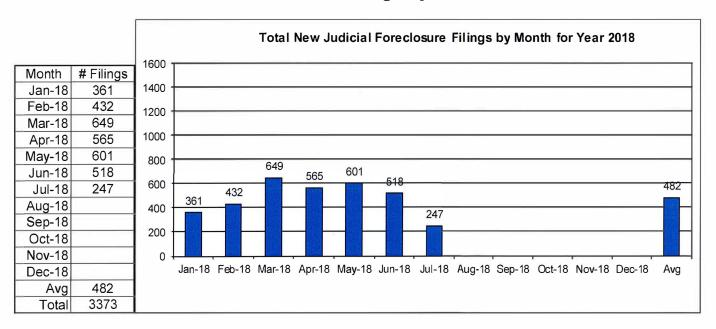


Total New Judicial Foreclosure Filings Years 2005 – 2018 YTD

Year	# Filings
2005	11924
2006	13633
2007	14238
2008	13882
2009	14189
2010	12833
2011	11479
2012	11585
2013	8547
2014	7039
2015	6421
2016	6115
2017	5154
2018 YTD	3373



Total New Judicial Foreclosure Filings by Month for Year 2018 YTD



Magistrate's Monthly Reports

The Magistrates' Monthly Report consists of 5 reports. Below is a description of each.

Magistrate's Monthly Supplemental Journal Entry Report (R415)

Retrieves total number of supplemental entries and Decrees of Confirmation of Sheriff's sale created during a specific period. A supplemental entry is any journal created by a magistrate, which does not close out a case. For example, any magistrate's order (MG) setting a hearing, any journal entry (JE) ruling on a motion, journals confirming Sheriff's sales, etc.).

Magistrate's Full Disposition Count by Magistrate Report (R413)

Retrieves total number of cases disposed of during a specific period. The dispositions are grouped by Magistrate and then broken down by the type of disposition (i. e. Default, Dismissed with Prejudice, Dismissed without Prejudice, etc.) This report can be printed three different ways. Including tax cases (Full Dispositions), excluding tax cases (Non-Tax Dispositions), and Tax cases only (Tax Dispositions).

Magistrate's Monthly Cases Referred/Reinstated Report (R418)

Retrieves newly filed cases referred to the Magistrates Dept. and cases previously disposed by the Magistrates Dept. that are reinstated and re-referred to the magistrates. The cases are separated by Tax (filing code 1465; Tax Judicial Foreclosure & 1466; Tax Certificate Judicial Foreclosure) and Non-Tax (1460; Judicial Foreclosure Marsh. Of Lien, 1480; Partition, 1470; Quiet Title, misc. (i. e. 1391; Contract Other, etc.).

Magistrate's Monthly Hearing Totals Report (R3146)

Retrieves total number of hearings held during one month. The hearings are grouped by Magistrate and then broken down by what type hearing was held (i. e. Default, Pretrial, etc.).

Magistrate's Monthly Case Load Report (R3147)

Retrieves individual caseload totals for individual magistrates during a specific period. The cases are grouped by magistrate and then broken down by case type (i. e. tax judicial foreclosure, tax certificate judicial foreclosure and non-tax judicial foreclosure).

CUYAHUGA CUUNTY CUURT OF CUMMUN PLEAS

DATE: 08/08/2018 TIME: 7:50 AM

OFFICE OF THE MAGISTRATES MAGISTRATE'S MONTHLY SUPPLEMENTALS BY CASE REPORTING PERIOD: JULY 2018

PAGE: 1 CMSR415D

SUPPLEMENTALS AUGUSTYN 169 **BAKER** 307 **BUCHA** 134 DAY 330 DYKE 226 **GONZALEZ** 210 HIPPLEY 134 195 **JACKSON KLEIN** 236 **LUCAS** 173 **VOZAR** 44 159 WEISS UNACCOUNTED FOR 0 **TOTAL** 2317

TOTAL

4

CONFIRMATIONS

DATE: 08/08/2018 TIME: 7:51 AM

CUYAHOGA COUNTY COURT OF COMMON PLEAS OFFICE OF THE MAGISTRATES

Full Disposition Count by Magistrate REPORTING PERIOD: FROM 07/01/2018 TO 07/31/2018

PAGE: 1 CMSR413

MagID	Dispose Type	Tax Cert.	Tax Treas.	Total		
	Бізрозс Турс	Tax CCT G	Tax II cas.		_	200
KCA	Dani.	0		6	Decrees	320
	Bank	0	1	6	Defaults	168
	Def	0	0	14	Other	152
	Dism	0	2	8	Court Trial	0
	Ref. Vacate	0	0	0	Dismissals	170
	Court Trial		0	0	D. L	20
MAG'S T	Other FOTAL	0 0	2 5	5 33	Bankruptcy	28
					Ref. Vacated	0
					Grand Total	518
GDB	Bank	0	0	1		
	Def	0	0	21		
	Dism	0	ő	11		
	Ref. Vacate	Ő	Ö	0		
	Court Trial	0	0	0		
	Other	0	12	18		
MAG'S T	<u>rotal</u>	0	12	<u>51</u>		
SMB						
	Bank	0	0	1		
	Def	0	0	7		
	Dism	0	2	10		
	Ref. Vacate	0	0	0		,
	Court Trial Other	0	0 6	0 7		
MAG'S T	COTAL	0	8			
MAG 3 I	IOIAL	U	6	<u>25</u>		*
CED						
CED	Bank	0	0	0		
	Def	0	0	17		
	Dism	0	4	14		
	Ref. Vacate	0	0	0		
	Court Trial	0	Ö	0		
	Other	0	6	10		
MAG'S T	TOTAL	0	10	41		
JTD						
	Bank	0	0	5		
	Def	0	0	13		
	Dism	0	4	20		
	Ref. Vacate	0	0	0		
	Court Trial	0	0	0		
	Other	0	13	17		
MAG'S T	TOTAL	0	17	<u>55</u>		
TG	Bank	0	0	7		
	Def	1	Ő	20		
	Dism	Ô	2	16		
	Ref. Vacate	0	0	0		
	Court Trial	0	0	0		
	Other	0	17	22		
MAG'ST	TOTAL	1	19	<u>65</u>		
KH	Doels	0	0	0		
	Bank	0 1	1	15		
	Def Dism	-	3	15		
	Dism Def Vecate	0	0	0		
	Ref. Vacate Court Trial	0	0	0		
	Other	0	7	8		
	Outel		11	<u>35</u>		
MAG'S T	TOTAL	1				
MAG'S T	TOTAL	1				
MAG'S T	<u>COTAL</u>					
	<u>FOTAL</u> Bank	0	0	2		
	Bank Def	0 0	0	2 21		
	<u>FOTAL</u> Bank	0	0	2	U9703	

DATE: 08/08/2018 TIME: 7:51 AM

OFFICE OF THE MAGISTRATES

Full Disposition Count by Magistrate
REPORTING PERIOD: FROM 07/01/2018 TO 07/31/2018

PAGE: 2 CMSR413

Ref. Vacate	MagID	Dispose Type	Tax Cert.	Tax Treas.	Total
Other MAG'S TOTAL 0 15 17 MAG'S TOTAL 0 19 61 MK Bank Def O O O O O O O O O O O O O O O O O O O		Ref. Vacate	0	0	0
MAG'S TOTAL 0 19 61 MK Bank 0 0 1 Def 0 0 15 Dism 1 6 24 Ref. Vacate 0 0 0 Court Trial 0 0 0 Other 0 7 9 MAG'S TOTAL 1 13 49 PL Bank 0 0 4 Def 0 0 7 Dism 0 5 14 Ref. Vacate 0 0 0 Court Trial 0 0 0 Def 0 0 0 Doism 0 0 0 Ref. Vacate 0 0 0 Court Trial 0 0 0 Other 0 11 15 MAG'S TOTAL 0 1 1 CW Bank 0		Court Trial			
MK Bank 0					
Bank 0	MAG'S 1	<u>rotal</u>	0	19	<u>61</u>
Def 0	MK				
Dism		Bank	0	0	1
Ref. Vacate		Def	0	0	15
Court Trial O			-		24
Other 0 7 9 MAG'S TOTAL 1 13 49 PL Bank 0 0 0 4 Def 0 0 0 7 Dism 0 5 14 Ref. Vacate 0 0 0 0 Court Trial 0 0 8 28 TJV Bank 0 0 0 0 6 Dism 0 0 5 Ref. Vacate 0 0 0 0 Def 0 0 0 6 Dism 0 0 5 Ref. Vacate 0 0 0 0 Court Trial 0 0 0 0 Ref. Vacate 0 0 0 0 Court Trial 0 0 0 0 Court Trial 0 0 0 0 11 Court Trial 0 0 0 0 12 Dism 0 2 15 Ref. Vacate 0 0 0 0 Court Trial 0 0 0 0 Cother 2 12			_	-	
MAG'S TOTAL 1 13 49			-	-	
PL Bank			-		-
Bank 0	MAG'S 1	<u>rotal</u>	1	13	<u>49</u>
Def 0	PL				
Dism		Bank	0	0	4
Ref. Vacate					7
Court Trial 0			_		
Other 0 3 3 3 MAG'S TOTAL 0 8 28 TJV Bank 0 0 0 0 0 Def 0 0 0 6 Dism 0 0 0 5 Ref. Vacate 0 0 0 0 Court Trial 0 0 11 15 MAG'S TOTAL 0 11 26 CW Bank 0 0 1 1 26 CW Bank 0 0 0 12 Dism 0 2 15 Ref. Vacate 0 0 0 0 COURT Trial 0 0 0 0 COURT Dism 0 0 0 12 Dism 0 0 0 0 0 COURT Dism 0 0 0 0 COURT Dism 0 0 0 0 COURT Trial 0 0 0 0 Other 0 0 0 0					
MAG'S TOTAL 0 8 28 28			_		
TJV Bank 0 0 0 0 Def					
Bank 0 0 0 0 Def	MAG'S 1	TOTAL	0	8	<u>28</u>
Def 0 0 6 6 Dism	TJV				
Dism 0 0 5 Ref. Vacate 0 0 0 Court Trial 0 0 0 Other 0 11 15 MAG'S TOTAL 0 11 26 CW Bank 0 0 1 Def 0 0 12 Dism 0 2 15 Ref. Vacate 0 0 0 Court Trial 0 0 0 Other 2 12 21		Bank	0	0	0
Ref. Vacate		Def	0	0	
Court Trial 0 0 0 0 0 0 0 0 11 15 15		Dism	0	0	5
Other MAG'S TOTAL 0 11 15 MAG'S TOTAL 0 11 26 CW Bank O O 1 Def O 0 0 1 Def 0 0 1 Dism 0 2 15 Ref. Vacate Court Trial 0 0 0 Other 2 12 21		Ref. Vacate	0	0	0
MAG'S TOTAL 0 11 26		Court Trial	0	0	0
CW Bank		Other	0	11	15
Bank 0 0 1 Def 0 0 12 Dism 0 2 15 Ref. Vacate 0 0 0 Court Trial 0 0 0 Other 2 12 21	MAG'S 1	OTAL	0	11	<u>26</u>
Bank 0 0 1 Def 0 0 12 Dism 0 2 15 Ref. Vacate 0 0 0 Court Trial 0 0 0 Other 2 12 21	CW				
Def 0 0 12 Dism 0 2 15 Ref. Vacate 0 0 0 Court Trial 0 0 0 Other 2 12 21	0	Bank	0	0	1
Dism 0 2 15 Ref. Vacate 0 0 0 Court Trial 0 0 0 Other 2 12 21			_		
Court Trial 0 0 0 Other 2 12 21			0		15
Other 2 12 21		Ref. Vacate	0	0	0
C.I.I.C.		Court Trial	• 0	0	0
<u>MAG'S TOTAL</u> 2 14 <u>49</u>		Other		12	
	MAG'S T	OTAL	2	14	<u>49</u>

L'9703

DATE: 08/08/2018 **TIME:** 07:51 AM

OFFICE OF THE MAGISTRATES MAGISTRATE'S MONTHLY REF/REIN CASES FROM 07/01/2018 TO 07/31/2018

CMSR418

MACICTDATE	NAME AND ASSOCIATION OF THE STATE OF THE STA					REINSTATED			
MAGISTRATE	Tax Treas.	NEW REFE Tax Cert.	Non-Tax	Total	Tax Treas.	Tax Cert.	Non-Tax	Total	
AUGUSTYN/KEVIN/C	0	0	24	24	0	0	3	3	
BAKER/GAIL/D	1	0	21	22	0	0	1	1	
BUCHA/STEPHEN/M	0	0	11	11	0	0	0	0	
DAY/CHRISTOPHER/E	1	0	29	30	0	1	2	3	
DYKE/JOHN/T	1	0	27	28	0	: 1	1	2	
GONZALEZ/TRACEY/	2	0	26	28	0	0	5	5	
HIPPLEY/KEVIN/	0	0	15	15	0	1	0	1	
JACKSON/AMY/R	0	0	18	18	0	0	4	4	
KLEIN/MONICA/	2	1	21	24	1	0	0	1	
LUCAS/PAUL/	1	0	18	19	0	0	0	0	
VOZAR/THOMAS/J	2	1	17	20	0	. 0	1	1	
WEISS/CAROL/	ĺ	0	30	31	0	0	1	1	
TOTAL	11	2	257	270	Ĩ	3	18	22	

COMBINED TOTAL

292

OFFICE OF THE MAGISTRATES MAG MONTHLY HEARING TOTALS

408

Reporting Period: July 2018

PAGE: 1 CMSR3146

Monthly Hearing Total **AUGUSTYN Default Hearings** 12 Tax Hearings 7 5 Pretrials TOTAL: 24 **BAKER** Default Hearings 26 Tax Hearings 16 Pretrials 0 TOTAL: 42 **BUCHA** Default Hearings 10 Tax Hearings 9 Pretrials 9 TOTAL: 28 DAY 31 Default Hearings Tax Hearings 10 Pretrials 0 TOTAL: 41 DYKE Default Hearings 12 Tax Hearings 15 Pretrials 1 TOTAL: 28 **GONZALEZ** 20 Default Hearings Tax Hearings 16 Pretrials 4 40 TOTAL: HIPPLEY Default Hearings 28 15 Tax Hearings Pretrials 0 TOTAL: 43 **JACKSON** 17 Default Hearings 18 Tax Hearings Pretrials 21 56 TOTAL: **KLEIN** 9 Default Hearings 8 Tax Hearings Pretrials 2 TOTAL: 19 **LUCAS** Default Hearings 30 Tax Hearings 10 Pretrials 5

(19703

DATE: 08/08/2018

TIME: 07:51 AM

OFFICE OF THE MAGISTRATES MAG MONTHLY HEARING TOTALS

DATE: 08/08/2018 TIME: 07:51 AM Reporting Period: July 2018

PAGE: 2 CMSR3146

TOTAL:	45			
VOZAR				
Default Hearings	8			
Tax Hearings	1			
Pretrials	8			
TOTAL:	17			
WEISS				
Default Hearings	18			
Tax Hearings	6			
Pretrials	1			
TOTAL:	25			

U9703 © PROWARE 1997 - 2018

COMMINGO COUNTY COUNT OF COMMINGO PERSON

DATE: 08/08/2018 TIME: 8:19 AM

Office of the Magistrates Magistrate's Monthly Case Load MONTH: JULY 2018

PAGE: 1 CMSR3147

Magistrate Name	Non Tax Total	Tax Cert.	Tax Treas.	Total Tax	Total Cases
AUGUSTYN	117	2	75	77	194
AKER	181	0	116	116	297
UCHA	99	0	63	63	162
AY	153	3	81	84	237
YKE	128	4	85	89	217
ONZALEZ	141	2	107	109	250
IPPLEY	179	5	122	127	306
ACKSON	183	2	99	101	284
LEIN	139	3	115	118	257
UCAS	203	3	145	148	351
OZAR	152	$\frac{1}{2}1$	96	97	249
'EISS	209	5	116	121	330
Non 7		Tax Total: 30 Tax	Treas. Total: 1220 To	tal Tax: 1250 Tot	ral Cases: 3134

U9703

Report CMSR1062 - Judicial Foreclosure Statistics by Judge

Report CMSR1062 provides a list of judicial foreclosure case activity for each Judge. The report identifies how many cases were pending at the beginning of the period. The new cases filed and cases that were transferred in or reactivated are added to the number pending at the beginning of the period. It then shows the type and number of terminations for the period. The total terminations are subtracted from the total pending which provides the pending at the end of the period.

DATE: 08/08/2018 TIME: 07:47 AM

Foreclosure Statistics by Judge Reporting Period: July 2018

PAGE: 1 CMSR1062

Judge							
AMBROSE, DICK Pendin	g at Beg of Period 93		New Cases Filed	Cases Tran	nsferred In / Reactiv	rated	Tota
Terminations	Bankruptcy 0	Default 6	RefVacated 0	Court Trial 0	Dismiss 3	Other 8	Tota
					Total Pending at E	End of Period	89
	g at Beg of Period 123		New Cases Filed 9	Cases Trai	nsferred In / Reactiv 4	ated	Tota 136
Terminations	Bankruptcy 2	Default 2	RefVacated 0	Court Trial 0	Dismiss 5	Other 3	Tota 12
					Total Pending at E	End of Period	124
	g at Beg of Period 99	*	New Cases Filed 5	Cases Tran	nsferred In / Reactiv 4	ated	Total
Terminations	Bankruptcy 0	Default 8	RefVacated 0	Court Trial	Dismiss 7	Other 8	Total
					Total Pending at E	End of Period	85
	A R g at Beg of Period 105		New Cases Filed 6	Cases Tran	Cases Transferred In / Reactivated 3		
Terminations	Bankruptcy 0	Default 5	RefVacated 0	Court Trial 0	Dismiss 8	Other 9	Total
					Total Pending at E	and of Period	92
	g at Beg of Period 89		New Cases Filed 7	Cases Tran	Cases Transferred In / Reactivated 7		Total 103
Terminations	Bankruptcy 1	Default 5	RefVacated 0	Court Trial 0	Dismiss 4	Other 8	Total
					Total Pending at E	and of Period	85
	, CASSANDRA g at Beg of Period 110		New Cases Filed	Cases Tran	nsferred In / Reactive 1	ated	Total 122
Terminations	Bankruptcy 0	Default 4	RefVacated 0	Court Trial 0	Dismiss 5	Other 8	Total 17
					Total Pending at E	nd of Period	105
·	g at Beg of Period 102	1	New Cases Filed	Cases Tran	nsferred In / Reactive 6	ated	Total
Terminations	Bankruptcy 5	Default 10	RefVacated 0	Court Trial	Dismiss 9	Other 20	Total 44
					Total Pending at E	and of Dowland	74

CORRIGAN, PETER J

DATE: 08/08/2018 TIME: 07:47 AM Foreclosure Statistics by Judge Reporting Period: July 2018

PAGE: 2 CMSR1062

Judge							
	g at Beg of Period 96		New Cases Filed 11	Cases Trai	Total 112		
Terminations	Bankruptcy 0	Default 3	Ref V acated 0	Court Trial 0	Dismiss 7	Other 14	Total 24
					Total Pending at F	End of Period	88
	L P g at Beg of Period 109		New Cases Filed 5	Cases Tran	nsferred In / Reactiv 3	ated	Total 117
Terminations	Bankruptcy 1	Default 3	RefVacated 0	Court Trial 0	Dismiss 4	Other 3	Total 11
					Total Pending at F	End of Period	106
FRIEDLAND, CAROLYN B Pending at Beg of Period 94 Terminations			New Cases Filed 9	Cases Trar	Total 104		
Tommations	Bankruptcy 1	Default 3	RefVacated 0	Court Trial 0	Dismiss 6	Other 5	Total 15
					Total Pending at E	and of Period	89
	A g at Beg of Period 108		New Cases Filed 8	Cases Tran	nsferred In / Reactive 2	ated	Total 118
Terminations	Bankruptcy 0	Default 4	RefVacated 0	Court Trial 0	Dismiss 4	Other 4	Total 12
					Total Pending at E	and of Period	106
	g at Beg of Period 103		New Cases Filed 9	Cases Tran	nsferred In / Reactive 2	ated	Total 114
Terminations	Bankruptcy 0	Default 2	RefVacated 0	Court Trial 0	Dismiss 3	Other 7	Total 12
					Total Pending at E	and of Period	102
	g at Beg of Period 127		New Cases Filed	Cases Tran	nsferred In / Reactive 2	ated	Total 140
Terminations	Bankruptcy 1	Default 3	Ref V acated 0	Court Trial 0	Dismiss 3	Other 8	Total 15
					Total Pending at E	nd of Period	125
	E L g at Beg of Period 81		New Cases Filed 8	Cases Tran	nsferred In / Reactive 6	ated	Total 95
Terminations	Bankruptcy 0	Default 6	RefVacated 0	Court Trial 0	Dismiss 4	Other 7	Total 17
					Total Pending at E	nd of Period	78

GALLAGHER, KELLY ANN

DATE: 08/08/2018 TIME: 07:47 AM

Foreclosure Statistics by Judge Reporting Period: July 2018

PAGE: 3 CMSR1062

Judge							
	g at Beg of Period 119		New Cases Filed 5	Cases Tra	ns ferred In / Reactiv 2	Total 126	
Terminations	Bankruptcy 0	Default 8	RefVacated 0	Court Trial 0	Dismiss 4	Other 8	Total 20
					Total Pending at 1	End of Period	106
	NON M g at Beg of Period 124		New Cases Filed	Cases Trai	nsferred In / Reactiv 6	rated	Total 137
Terminations	Bankruptcy 1	Default 4	RefVacated 0	Court Trial 0	Dismiss 2	Other 6	Total 13
					Total Pending at I	End of Period	124
GAUL, DANIEL Pending at Beg of Period 103 Terminations			New Cases Filed 5				Total 109
Terminations	Bankruptcy 0	Default 2	RefVacated 0	Court Trial 0	Dismiss 1	Other 7	Total 10
					Total Pending at I	End of Period	99
JACKSON, MICHAEL F Pending Terminations	E g at Beg of Period 102		New Cases Filed 7	Cases Tran	nsferred In / Reactiv 1	ated	Total 110
	Bankruptcy 1	Default 5	RefVacated 0	Court Trial	Dismiss 3	Other 4	Total 13
					Total Pending at I	End of Period	97
	g at Beg of Period 113		New Cases Filed 7	Cases Tran	nsferred In / Reactiv 2	ated	Total 122
Terminations	Bankruptcy 0	Default 7	RefVacated 0	Court Trial 0	Dismiss 4	Other 10	Total 21
					Total Pending at F	End of Period	101
	ERT C g at Beg of Period 96		New Cases Filed	Cases Tran	nsferred In / Reactiv 4	ated	Total 111
Terminations	Bankruptcy 2	Default 9	RefVacated 0	Court Trial 0	Dismiss 3	Other 2	Total 16
					Total Pending at F	End of Period	95
	THY g at Beg of Period 87		New Cases Filed 8	Cases Tran	nsferred In / Reactiv	ated	Total 98
Terminations	Bankruptcy 4	Default 5	RefVacated 0	Court Trial	Dismiss 5	Other	Total 21
					Total Pending at E	End of Period	77

MCDONNELL, NANCY R

DATE: 08/08/2018 TIME: 07:47 AM Foreclosure Statistics by Judge Reporting Period: July 2018

PAGE: 4 CMSR1062

Judge							
	g at Beg of Period 114		New Cases Filed 5	Cases Trai	nsferred In / Reactiv 1	Total 120	
Terminations	Bankruptcy 0	Default 4	RefVacated 0	Court Trial 0	Dismiss 5	Other 7	Total 16
					Total Pending at I	End of Period	104
MIDAY, SHERRIE Pending	g at Beg of Period 116		New Cases Filed 4	Cases Trai	nsferred In / Reactiv 4	ated	Total 124
Tommatons	Bankruptcy 0	Default 2	RefVacated 0	Court Trial 0	Dismiss 1	Other 5	Total 8
					Total Pending at I	End of Period	116
O'DONNELL, JOHN P Pending at Beg of Period 82 Terminations			New Cases Filed 8	Cases Trai	Total 94		
Terminations	Bankruptcy 0	Default 5	RefVacated 0	Court Trial 0	Dismiss 7	Other 2	Total 14
				X	Total Pending at F	End of Period	80
	g at Beg of Period 43		New Cases Filed 3	Cases Tran	nsferred In / Reactiv 1	ated	Total 47
Terminations	Bankruptcy 1	Default 1	RefVacated 0	Court Trial 0	Dismiss 4	Other 3	Total 9
					Total Pending at E	End of Period	38
	g at Beg of Period 105		New Cases Filed 4	Cases Tran	nsferred In / Reactive 5	ated	Total 114
Terminations	Bankruptcy 2	Default 1	RefVacated 0	Court Trial 0	Dismiss 5	Other 9	Total 17
					Total Pending at E	and of Period	97
	g at Beg of Period 119		New Cases Filed 6	Cases Tran	nsferred In / Reactive	ated	Total 128
Terminations	Bankruptcy 0	Default 12	RefVacated 0	Court Trial 0	Dismiss 8	Other 6	Total 26
					Total Pending at E	End of Period	102
	RGARET g at Beg of Period 79		New Cases Filed 10	Cases Tran	nsferred In / Reactive	ated	Total 90
Terminations	Bankruptcy 2	Default 7	RefVacated 0	Court Trial	Dismiss 5	Other 4	Total 18
					Total Pending at E	and of Period	72

SAFFOLD, SHIRLEY STRICKLAND

DATE: 08/08/2018 TIME: 07:47 AM Foreclosure Statistics by Judge Reporting Period: July 2018

PAGE: 5 CMSR1062

Judge						
Pending at Beg of Period 121		New Cases Filed 7	Cases Tra	rated	Total 129	
Terminations Bankruptcy 0	Default 11	RefVacated 0	Court Trial 0	Dismiss 3	Other 11	Total 25
				Total Pending at I	End of Period	104
SHAUGHNESSY, MICHAEL P Pending at Beg of Period 102		New Cases Filed	Cases Trai	nsferred In / Reactiv	rated	Total 112
Terminations Bankruptcy 1	Default 1	RefVacated 0	Court Trial 0	Dismiss 5	Other 3	Total 10
				Total Pending at I	End of Period	102
SHEEHAN, BRENDAN J Pending at Beg of Period 96		New Cases Filed 6	Cases Tran	nsferred In / Reactiv 2	ated	Total 104
Terminations Bankruptcy 0	Default 7	RefVacated 0	Court Trial 0	Dismiss 10	Other 7	Total 24
				Total Pending at I	End of Period	80
SUTULA, JOHN D Pending at Beg of Period 111		New Cases Filed 3	Cases Tran	nsferred In / Reactiv 2	ated	Total 116
Terminations Bankruptcy 0	Default 3	RefVacated 0	Court Trial 0	Dismiss 4	Other 3	Total 10
				Total Pending at F	End of Period	106
SUTULA, KATHLEEN ANN Pending at Beg of Period 70		New Cases Filed	Cases Tran	nsferred In / Reactiv 5	ated	Total 84
Terminations Bankruptcy 3	Default 2	RefVacated 0	Court Trial	Dismiss 7	Other 5	Total 17
				Total Pending at F	End of Period	67
SYNENBERG, JOAN Pending at Beg of Period 103		New Cases Filed 6	Cases Trar	nsferred In / Reactiv 2	ated	Total 111
Terminations Bankruptcy 0	Default 6	RefVacated 0	Court Trial 0	Dismiss 5	Other 5	Total 16
				Total Pending at E	End of Period	95

Monthly Summary

MONTHLY SUMMARY July 2018

TRIALS

Dick Ambrose 492 48 35 83 0 0 0 2 0 2 91 226 87 Pamela A. Barker 400 41 30 71 0 0 0 0 0 0 78 158 124 Janet R. Burnside 422 45 39 84 0 0 0 0 0 91 216 84	71 484 11 393 15 415 28 431 69 353 46 440	+ 8 + 7 + 7 + 14 + 9
Pamela A. Barker 400 41 30 71 0 0 0 0 0 0 78 158 124 Janet R. Burnside 422 45 39 84 0 0 0 0 0 91 216 84 Deena R. Calabrese 445 44 32 76 0 1 1 0 0 90 211 92	11 393 15 415 28 431 69 353	+ 7 + 7 + 14
Janet R. Burnside 422 45 39 84 0 0 0 0 0 91 216 84 Deena R. Calabrese 445 44 32 76 0 1 1 0 0 0 90 211 92	15 415 28 431 69 353	+ 7 + 14
Deena R. Calabrese 445 44 32 76 0 1 1 0 0 0 90 211 92	28 431 69 353	+ 14
	69 353	
Maureen Clancy 362 43 31 74 0 3 3 0 0 0 83 199 85		+ 9
	46 440	
Cassandra Collier-Willia 448 39 39 78 0 0 0 0 0 86 189 105		+ 8
Brian J. Corrigan 507 47 23 70 0 0 0 1 1 113 257 74	33 464	+ 43
Peter J. Corrigan 448 46 31 77 0 1 1 1 0 1 89 203 88	45 436	+ 12
Michael P. Donnelly 459 43 41 84 0 1 1 0 4 4 65 211 105	62 478	- 19
Carolyn B. Friedland 440 38 35 73 0 0 0 0 0 79 228 89	17 434	+ 6
Stuart A. Friedman 485 50 33 83 0 0 0 0 0 74 271 105	18 494	- 9
Nancy A. Fuerst 451 40 40 80 1 0 1 0 0 82 231 102	16 449	+ 2
Steven E. Gall 446 42 35 77 0 2 2 0 0 0 75 193 125	30 448	- 2
Hollie L. Gallagher 361 44 33 77 0 0 0 0 0 63 201 78	96 375	- 14
Kelly A. Gallagher 435 45 34 79 0 3 3 0 0 0 84 233 106	91 430	+ 5
Shannon M. Gallagher 456 44 44 88 0 0 0 0 0 91 207 124	22 453	+ 3
Daniel Gaul 444 39 48 87 0 2 2 1 1 2 94 194 98	45 437	+ 7
Michael E Jackson 561 43 46 89 0 2 2 0 0 0 77 255 97	21 573	- 12
David T. Matia 399 47 40 87 0 0 0 0 0 95 205 101	85 391	+ 8
Robert C. McClelland 488 41 33 74 0 0 0 0 1 1 79 247 95	41 483	+ 5
Timothy McCormick 393 41 35 76 0 0 0 0 1 1 86 206 77	00 383	+ 10
Nancy R. McDonnell 378 40 35 75 0 0 0 0 0 85 184 104	80 368	+ 10
Sherrie Miday 449 47 33 80 0 0 0 0 0 74 228 114	13 455	- 6
John P. O'Donnell 389 43 31 74 1 0 1 1 0 1 65 191 80	27 398	- 9
John J. Russo 172 25 9 34 0 1 1 0 0 0 34 109 38	25 172	0
Joseph D. Russo 505 46 33 79 0 0 0 0 0 79 227 97	81 505	0
Michael J. Russo 391 49 33 82 0 0 0 0 0 94 170 101	08 379	+ 12
Nancy Margaret Russo 253 41 31 72 0 0 0 0 0 81 107 72	65 244	+ 9
Shirley Strickland Saffold 465 41 31 72 0 1 1 0 0 0 79 209 104	45 458	+ 7
Michael P. Shaughnessy 427 43 33 76 0 0 0 0 0 82 206 98	17 421	+ 6
Brendan J. Sheehan 346 41 33 74 0 0 0 0 0 92 161 80	87 328	+ 18
John D. Sutula 594 41 43 84 1 0 1 0 0 0 73 299 106 2	00 605	- 11
Kathleen Ann Sutula 379 52 30 82 0 2 2 0 0 0 75 194 67	25 386	- 7
Joan Synenberg 367 44 32 76 0 0 0 0 0 83 190 95	75 360	+ 7
TOTALS 14457 1463 1164 2627 3 19 22 8 2761 3197 2 13 7016 2	14323 110	+ 134

Year to Date Summary

SUMMARY FOR THE COURT

January - July 2018

TR	IΑ	L	2.

		AS	SIGNE	ED		JU		ALS C(OUR	Γ			PEND	ING		+
NAME	PEND	CV	CR	TOT	CV	CR	TOT	CV	CR	TOT	DISP	CV	FR	CR	TOT	-
Dick Ambrose	441	362	244	606	1	2	3	2	4	6	563	226	87	171	484	- 43
Pamela A. Barker	437	356	224	580	0	1	1	0	0	0	624	158	124	111	393	+ 44
Janet R. Burnside	421	364	254	618	1	7	8	4	3	7	624	216	84	115	415	+ 6
Deena R. Calabrese	440	361	210	571	2	7	9	0	1	1	580	211	92	128	431	+ 9
Maureen Clancy	363	358	212	570	1	4	5	0	0	0	580	199	85	69	353	+ 10
Cassandra Collier-Willia	454	381	246	627	1	0	1	0	1	1	641	189	105	146	440	+ 14
Brian J. Corrigan	494	360	250	610	1	7	8	1	6	7	640	257	74	133	464	+ 30
Peter J. Corrigan	415	367	227	594	1	6	7	1	0	1	573	203	88	145	436	- 21
Michael P. Donnelly	469	355	265	620	2	9	11	0	11	11	611	211	105	162	478	- 9
Carolyn B. Friedland	479	354	189	543	1	3	4	0	2	2	588	228	89	117	434	+ 45
Stuart A. Friedman	450	420	236	656	1	0	1	0	4	4	612	271	105	118	494	- 44
Nancy A. Fuerst	385	368	233	601	1	3	4	0	1	1	537	231	102	116	449	- 64
Steven E. Gall	427	359	252	611	0	3	3	2	2	4	590	193	125	130	448	- 21
Hollie L. Gallagher	373	359	206	565	2	1	3	0	2	2	563	201	78	96	375	- 2
Kelly A. Gallagher	395	375	189	564	0	5	5	1	3	4	529	233	106	91	430	- 35
Shannon M. Gallagher	457	361	255	616	1	1	2	0	7	7	620	207	124	122	453	+ 4
Daniel Gaul	465	344	265	609	2	6	8	1	1	2	637	194	98	145	437	+ 28
Michael E Jackson	484	355	289	644	1	5	6	0	5	5	555	255	97	221	573	- 89
David T. Matia	410	352	237	589	1	3	4	0	0	0	608	205	101	85	391	+ 19
Robert C. McClelland	463	365	271	636	1	0	1	1	5	6	616	247	95	141	483	- 20
Timothy McCormick	404	362	230	592	0	4	4	0	1	1	613	206	77	100	383	+ 21
Nancy R. McDonnell	354	354	230	584	1	2	3	0	2	2	570	184	104	80	368	- 14
Sherrie Miday	453	362	238	600	1	6	7	0	2	2	598	228	114	113	455	- 2
John P. O'Donnell	391	351	218	569	4	3	7	5	2	7	562	191	80	127	398	- 7
John J. Russo	165	191	90	281	0	1	1	1	0	1	274	109	38	25	172	- 7
Joseph D. Russo	457	389	241	630	0	0	0	0	9	9	582	227	97	181	505	- 48
Michael J. Russo	370	366	239	605	0	5	5	1	2	3	596	170	101	108	379	- 9
Nancy Margaret Russo	276	348	220	568	0	2	2	0	1	1	600	107	7 2	65	244	+ 32
Shirley Strickland Saffold	386	374	244	618	1	3	4	0	1	1	546	209	104	145	458	- 72
Michael P. Shaughnessy	433	345	253	598	2	5	7	0	5	5	610	206	98	117	421	+ 12
Brendan J. Sheehan	353	346	200	546	4	9	13	1	2	3	571	161	80	87	328	+ 25
John D. Sutula	538	357	316	673	2	1	3	2	3	5	606	299	106	200	605	- 67
Kathleen Ann Sutula	373	363	219	582	0	8	8	0	0	0	569	194	67	125	386	- 13
Joan Synenberg	387	376	261	637	0	1	1	0	0	0	664	190	95	75	360	+ 27
TOTALS	14062	12160	7953	20113	36	123	159	23	88	111	19852	7016	3197	4110	14323	- 261

Corrections/Adjustments