

Statistics Report June 2018

John J. Russo Administrative and Presiding Judge

TABLE OF CONTENTS

Criminal Statistics

Newly Filed, Re-Activated and Transferred in Cases	4		
Yearly Criminal Terminations	5		
Pending Criminal Cases End of Period	6		
Clearance Rate	7		
Arrest to Disposition Timeline	8		
Average Arrest to Disposition Timeline (Jail Cases)	9		
Average Arrest to Disposition Timeline (Non-Jail Cases)	10		
Average Arrest to Disposition Timeline (Jail and Non-Jail Cases)	11		
Yearly Average Arrest to Disposition Timeline	12		
Indictments and Informations Filed With the Clerk of Courts	13		
Bail Case Arraignment Activity	14		
Overall Arraignment Statistics			

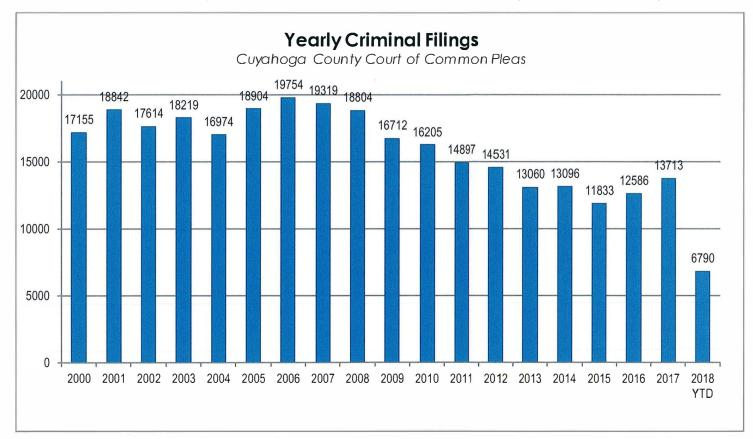
Foreclosure Statistics

Total Pending Judicial Foreclosure Cases Referred to Magistrates1	7
Total Pending Tax Lien & Certificate Cases Referred to Magistrates	8
Percentage of Pending Judicial Foreclosure Cases By Filing Year1	9
Judicial Foreclosure Clearance Rate Year 20182	0
Avg. Number of Days to Disp. (Excl. Bank. Stays & Tax Lien & Tax Cert.)2	1
Avg. Number of Days to Disp. (Excl. Bank. Stays & Incl. Tax Lien & Tax Cert.)2	2
Total New Judicial Foreclosure Filings2	3
New Marsh of Lien/Quiet Title/Partition Case Filings for Years 2005 – 2018 YTD2	4
New Marsh of Lien/Quiet Title/Partition Case Filings by month for 2018 YTD2	4
New Tax Lien & Certificate Filings for Years 2005 – 2018 YTD2	5
New Tax Lien & Certificate Filings by Month for Year 2018 YTD2	5
Total New Judicial Foreclosure Filings Years 2005 – 2018 YTD2	6
Total New Judicial Foreclosure Filings by Month for Year 2018 YTD2	6
Magistrate's Monthly Reports2	7
Report CMSR1062 - Judicial Foreclosure Statistics by Judge3	5
Monthly Summary4	1
Year to Date Summary4	3
Corrections/Adjustments4	5

Criminal Case Statistics

Newly Filed, Re-Activated and Transferred in Cases

The following chart is a representation of all filed cases in Cuyahoga County Court of Common Pleas from 2000 – June 2018. Newly filed cases are defined as having been arraigned and assigned to a Judge. Re-activated cases are defined as cases where a defendant was unavailable for trial and has now become ready to proceed. Transferred cases are defined as cases moved from one judge's docket to another. This could be due to re-assignment to a Mental Health Judge or after additional information indicates that by Court rule, the case should have been assigned to another Judge.



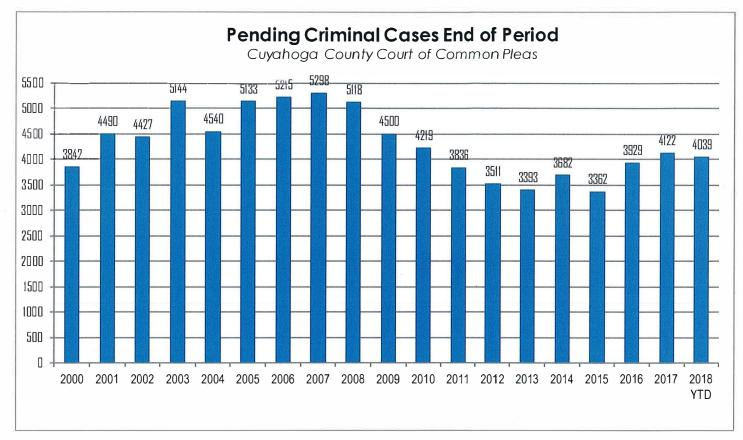
Yearly Criminal Terminations

The following chart represents cases that have been terminated by the court from 2000 – June 2018. These cases have been terminated either by trial; plea, dismissal or a defendant is unavailable for trial or sentencing.



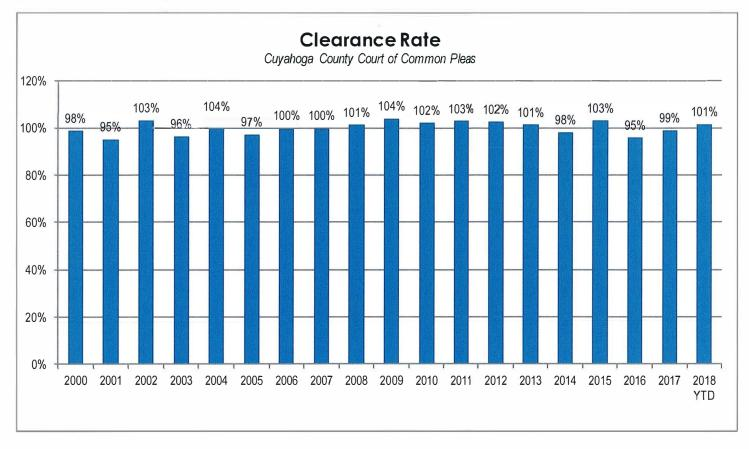
Pending Criminal Cases End of Period

The following chart represents the total number of cases pending at the end of the reporting period from 2000 – June 2018. Pending criminal cases at the end of the period is determined by adding the total number of pending cases at the beginning of the reporting period, and all newly filed, reactivated and transferred in cases. The total number of cases terminated in the period is subtracted from the sum total pending at the beginning of the period to give the value pending at the end of the period.



Clearance Rate

The Clearance Rate is the total number of outgoing cases as a percentage of the number of incoming cases. Clearance rate measures whether the court is keeping up with its incoming caseload. If cases are not disposed in a timely manner, a backlog of cases awaiting disposition will grow. A Clearance Rate of 100% indicates that at least as many cases have been filed, reopened, or reactivated in a period have been disposed.



Arrest to Disposition Timeline

Arrest to disposition timeline is a method to measure how felony cases flow through the Cuyahoga County Criminal Justice System. By capturing how long a case takes to move from stage to stage, we can examine where problems may exist and where potential improvements in case processing can be made.

The source data was extracted from the Cuyahoga County Court of Common Pleas Case Management System. The overall population of sample data was based on cases terminated in a given month excluding cases that have gone through diversion programs. A case is defined as a defendant and all charges involved in a single incident. The period for the extracted data is from June 2018.

The stages examined were:

Arrest to Indictment Indictment to Arraignment Arraignment to 1st Pre-Trial 1st Pre-Trial to Plea/Trial Plea/Trial to Termination

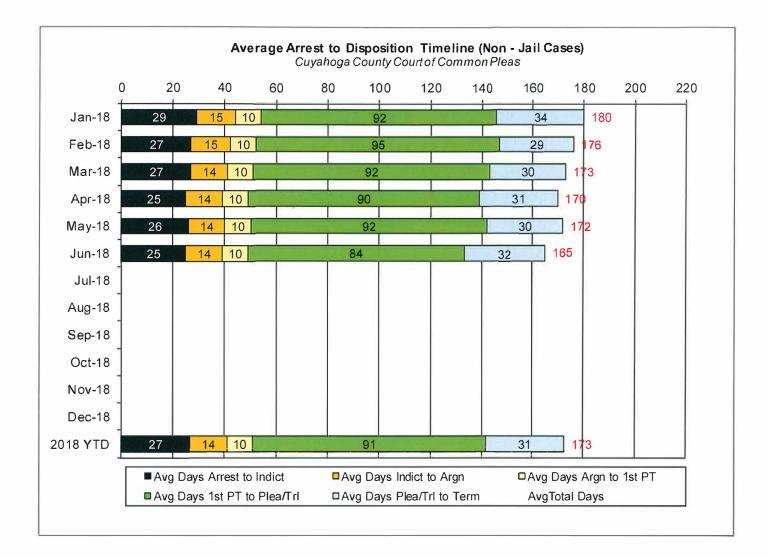
Due to the fact that each case may or may not have all of the stage date elements, a method to arrive at stage averages was applied. For a case to be included in the average for a stage there would need to be both dates for the given stage. A case would be included in the Arrest to Indictment stage if both arrest date and indictment date were available. This method was applied to each of the five stages. Next we calculated the total number of cases that met the date criteria for each of the ranges and also the total number of days between each date. To arrive at an average, the total number of days for each case in each range was calculated and divided by the total number of cases that met the date criteria. If a case had a time period or periods where the defendant was capiased or referred to the Psych Clinic, that amount of time was subtracted from the appropriate range. For re-indicted cases, the original arrest date is used.

The following three charts are for Jail, Non-Jail and combined Jail and Non-Jail cases. Jail and Non-Jail cases are defined by the posting of bond prior to plea or trial.

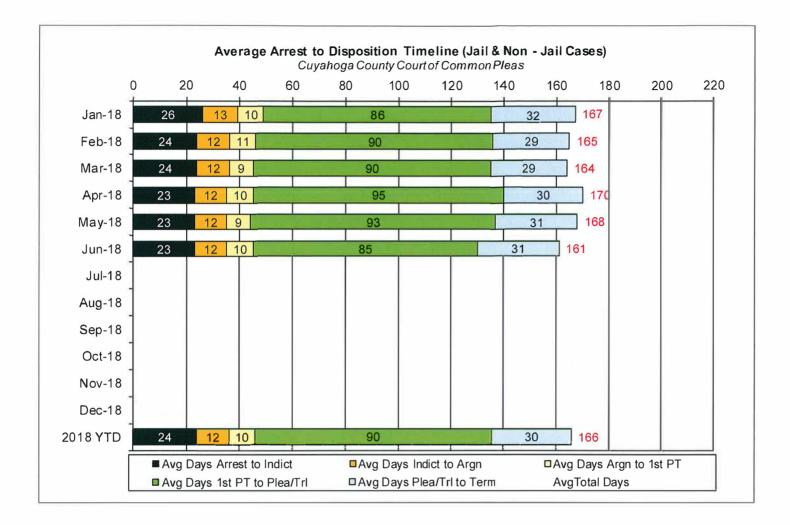
Average Arrest to Disposition Timeline (Jail Cases) Cuyahoga County Court of Common Pleas Jan-18 Feb-18 Mar-18 Apr-18 8 10 May-18 8 8 Jun-18 8 9 Jul-18 Aug-18 Sep-18 Oct-18 Nov-18 Dec-18 2018 YTD 8 9 Avg Days Argn to 1st PT Avg Days Arrest to Indict Avg Days Indict to Argn Avg Days 1st PT to Plea/Trl □ Avg Days Plea/Trl to Term AvgTotal Days

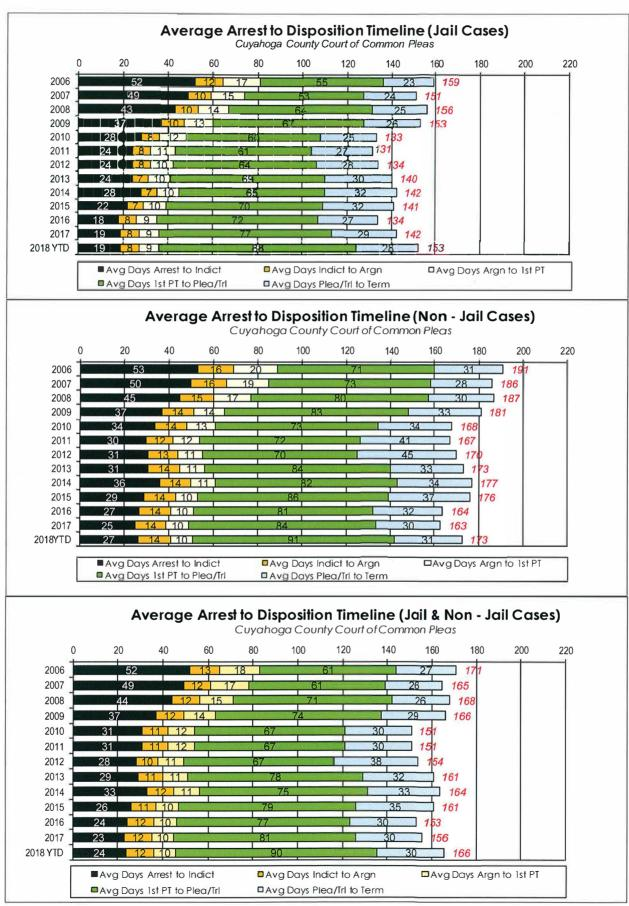
Average Arrest to Disposition Timeline (Jail Cases)

Average Arrest to Disposition Timeline (Non-Jail Cases)



Average Arrest to Disposition Timeline (Jail and Non-Jail Cases)

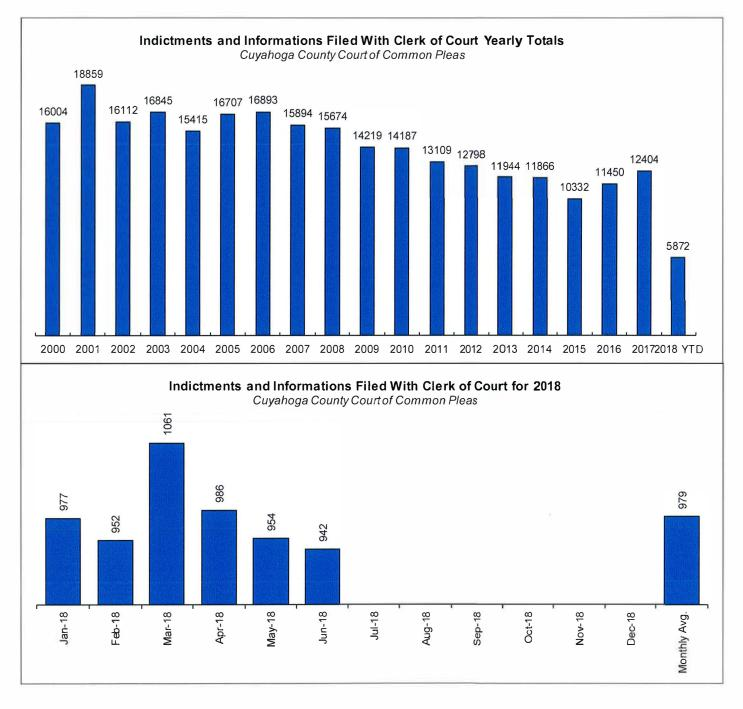




Yearly Average Arrest to Disposition Timeline

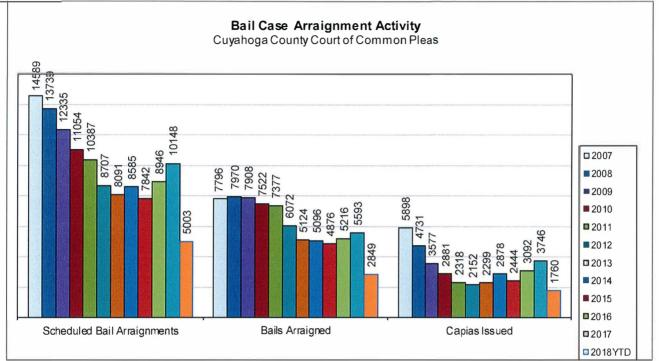
Indictments and Informations Filed With the Clerk of Courts

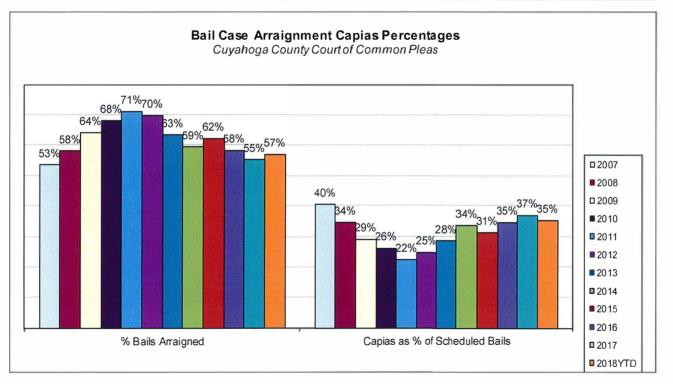
The following charts are reflective of Indictments and Informations filed with the Criminal Clerk of Courts from 2000. The source for this information was the Criminal Clerk's Office.



Bail Case Arraignment Activity

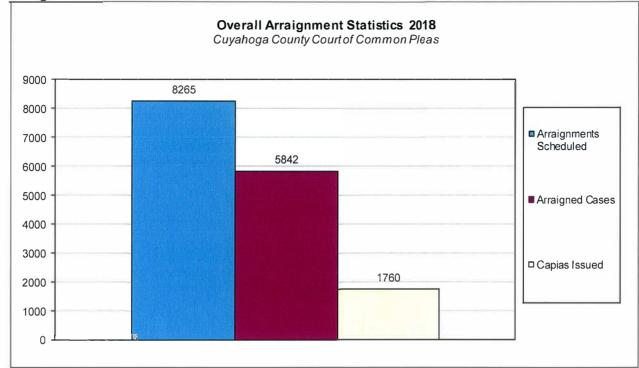
The following charts are reflective of arraignment activity where the defendant was not incarcerated at the time of arraignment. The source for this information was the Criminal Records Department.

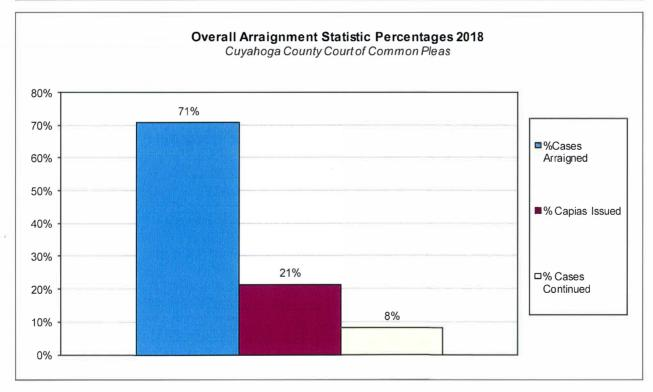




Overall Arraignment Statistics

The arraignment statistics were provided by the Criminal Records Department. They are provided to give a representation of arraignment activity in the Court in 2018. These statistics include jail and non – jail arraignments.



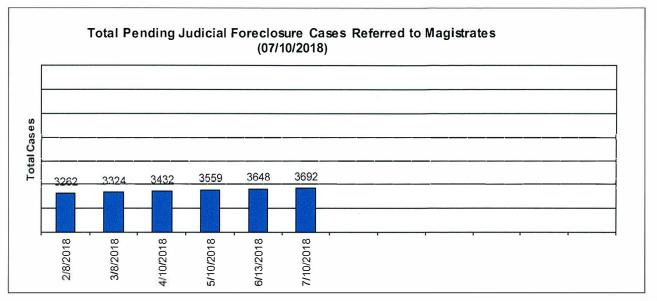


Judicial Foreclosure Statistics

¹ For clarification purposes, Foreclosure cases in this report are identified as Judicial Foreclosure filings (filing codes 1460 (Foreclosure Marsh. Of Lien), 1465(Tax Lien), 1466 (Tax Certificate), 1470 (Quiet Title), and 1480 (Partition)). These cases are different from Board of Revision Foreclosures, which are not reported here.

Total Pending Judicial Foreclosure Cases Referred to Magistrates

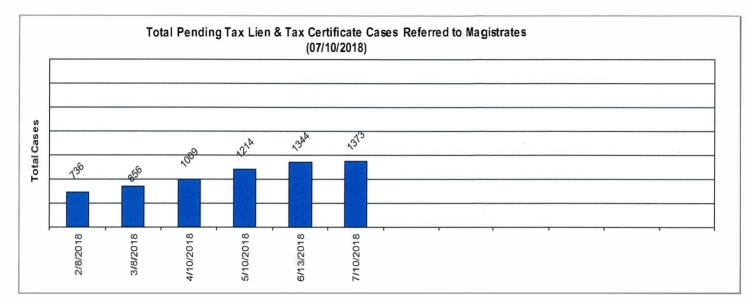
The following chart is a display of the total number of pending Judicial Foreclosure cases referred to the Magistrates on specific dates. The table below shows the number of these cases pending from each year since 2000.



	As of:	2/8/2018	3/8/2018	4/10/2018	5/10/2018	6/13/2018	7/10/2018			
Year										
1992		1	1	1	1	1	1			
2000		0	0	0	0	0	1			
2001		0	0	0	0	0	0			
2002		0	0	0	0	0	0			
2003		0	0	0	0	0	0			
2004		0	0	0	0	0	0			
2005		0	0	0	0	1	1			
2006		1	0	0	0	0	0			
2007		1	1	0	0	0	0			
2008		0	0	0	0	• 0	0			
2009		1	1	2	2	1	2			
2010		0	1	2	1	1	1			
2011		2	3	3	3	3	2			
2012		5	6	7	6	8	10			
2013		3	5	4	3	4	5			
2014		18	16	15	16	17	18			
2015		62	59	43	37	34	36			
2016		263	204	155	135	119	102			
2017		2498	2149	1703	1390	1092	924			
2018		407	878	1497	1965	2367	2589			
Total		3262	3324	3432	3559	3648	3692			

Total Pending Tax Lien & Certificate Cases Referred to Magistrates

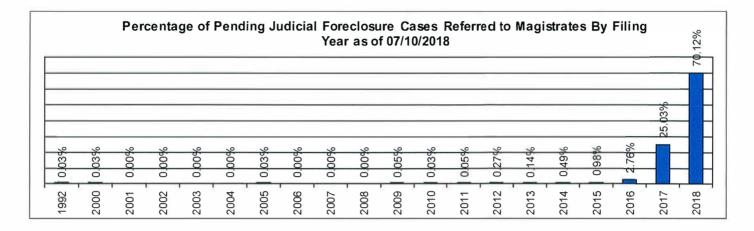
The following chart is a display of the number of pending tax Judicial Foreclosure cases referred to the Magistrates on specific dates. The table below shows the number of pending tax Judicial Foreclosure cases in each year since 2000.



	As of:	2/8/2018	3/8/2018	4/10/2018	5/10/2018	6/13/2018	7/10/2018			i N	
Year											
2000		0	0	0	0	0	0				
2001		0	0	0	0	0	0	 			
2002		0	0	0	0	0	0				
2003		0	0	0	0	0	0				
2004		0	0	0	0	0	0				_
2005		0	0	0	0	0	0				 ,
2006		1	0	0	0	0	0		2		
2007		0	0	0	0	0	0				
2008		0	0	0	0	0	0				
2009		1	1	2	2	1	2				
2010		0	1	1	1	0	0				
2011		1	2	2	3	3	2				
2012		3	4	5	4	5	6				
2013		1	1	1	1	2	2				
2014		5	4	4	5	4	5				
2015		9	9	6	7	3	6				
2016		31	21	14	14	12	11			1	
2017		675	581	462	387	291	238				
2018		9	232	512	790	1023	1101				
Total		736	856	1009	1214	1344	1373				

Percentage of Pending Judicial Foreclosure Cases By Filing Year

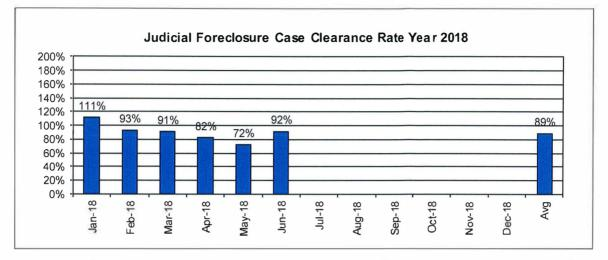
The following chart is a representation of the total number of pending Judicial Foreclosure cases by filing year expressed as a percentage on a specific date. The table below is the supporting data for this chart.

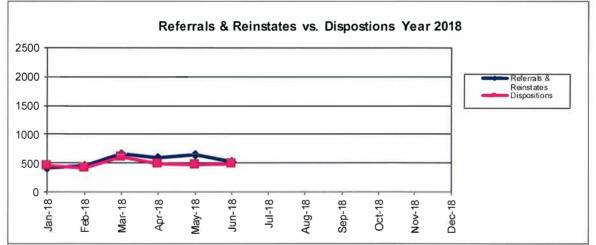


	As of:	7/10/2018	% of Total
Year			
1992		1	0.03%
2000		1	0.03%
2001		0	0.00%
2002		0	0.00%
2003		0	0.00%
2004		0	0.00%
2005		1	0.03%
2006		0	0.00%
2007		0	0.00%
2008		0	0.00%
2009		2	0.05%
2010		1	0.03%
2011		2	0.05%
2012		10	0.27%
2013		5	0.14%
2014		18	0.49%
2015		36	0.98%
2016		102	2.76%
2017		924	25.03%
2018		2589	70.12%
Total		3692	100.00%

Judicial Foreclosure Clearance Rate Year 2018

The Clearance Rate is the number of outgoing cases as a percentage of the number of incoming cases. Clearance rate measures whether the court is keeping up with its incoming caseload. If cases are not disposed in a timely manner, a backlog of cases awaiting disposition will grow. A Clearance Rate of 100% indicates that at least as many cases as have been filed, reopened, or reactivated in a period have been disposed.

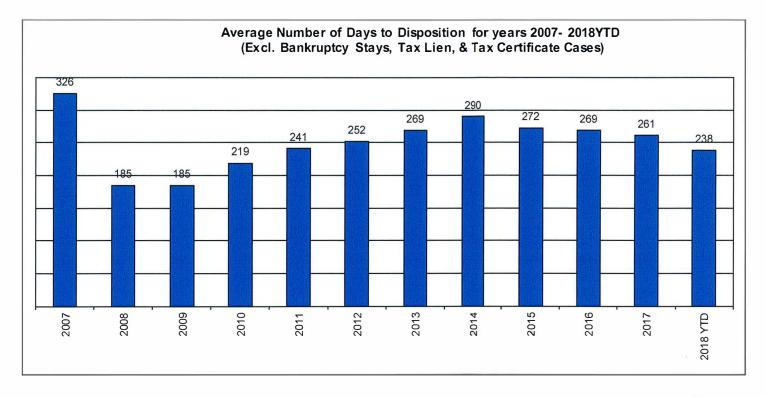


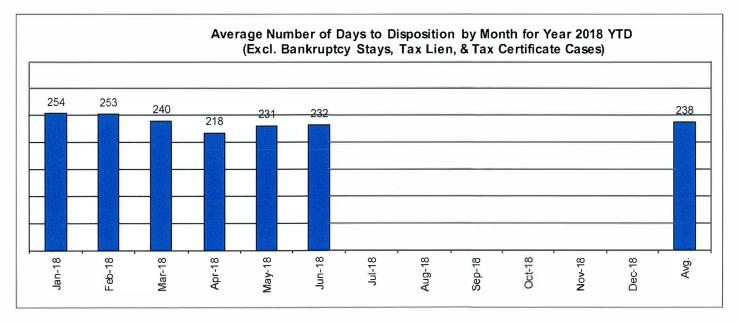


	Referrals &	Disposition	Clearance
	Reinstates	S	Rate
Jan-18	412	459	111%
Feb-18	454	422	93%
Mar-18	670	610	91%
Apr-18	588	483	82%
May-18	643	466	72%
Jun-18	527	484	92%
Jul-18			
Aug-18			
Sep-18			
Oct-18			
Nov-18			
Dec-18			
Avg	549	487	89%
Total	3294	2924	

Avg. Number of Days to Disp. (Excl. Bank. Stays & Tax Lien & Tax Cert.)

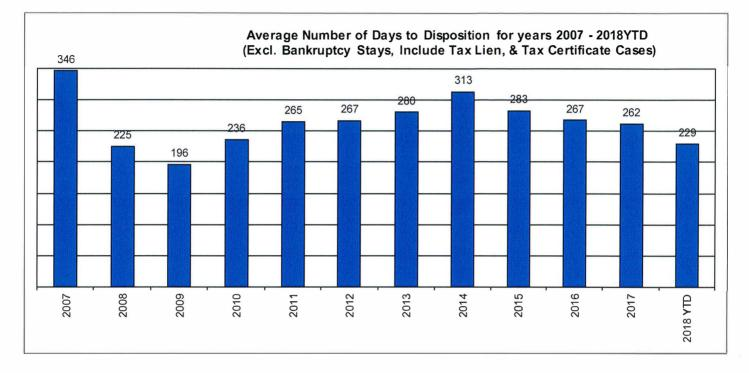
The average number of days to disposition is the number of days from filing to a final disposition entry being filed with the Clerk of Court. The data sample is based on all judicial foreclosure cases terminated by decree or dismissal (cases terminated by bankruptcy are not included) in a month. Each case is examined to determine the number of days between filing and termination with the periods that a case may have been in bankruptcy subtracted. Adding the total days of all of the cases minus bankruptcy periods and dividing by the total number of cases calculates the average. In the following chart, tax judicial foreclosure cases are excluded.

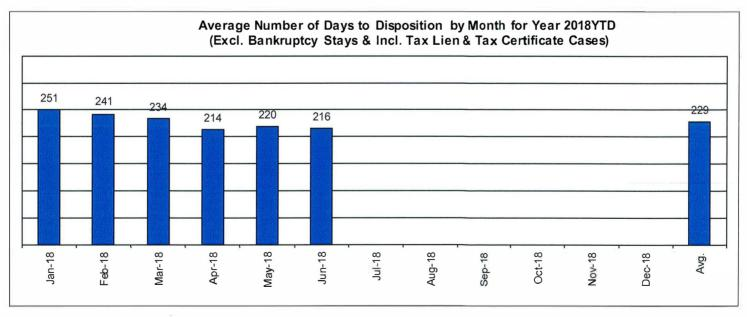




Avg. Number of Days to Disp. (Excl. Bank. Stays & Incl. Tax Lien & Tax Cert.)

The average number of days to disposition is the number of days from filing to a final disposition entry being filed with the Clerk of Court. The data sample is based on all Judicial Foreclosure cases terminated by decree or dismissal (cases terminated by bankruptcy are not included) in a month. Each case is examined to determine the number of days between filing and termination with the periods that a case may have been in bankruptcy subtracted. Adding the total days of all of the cases minus bankruptcy periods and dividing by the total number of cases calculates the average. In the following chart, all types of Judicial Foreclosure cases are included.



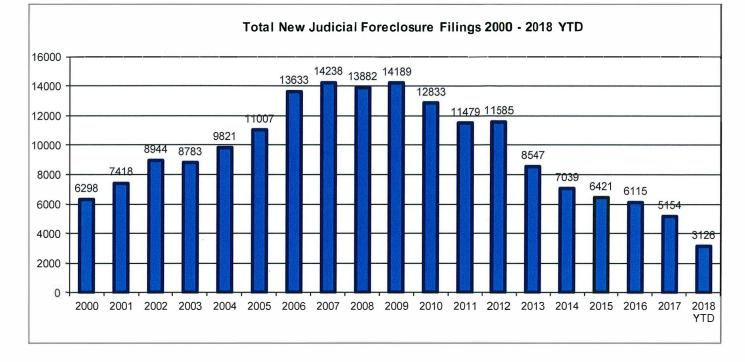


22]

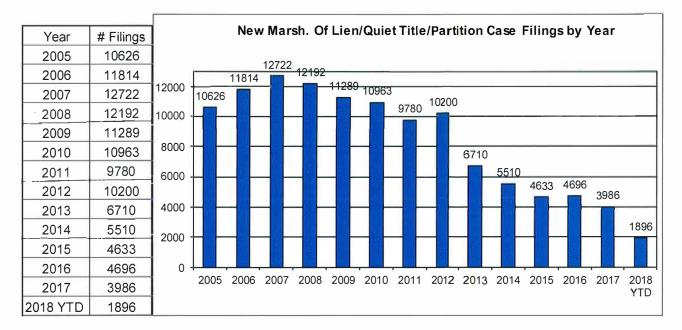
Total New Judicial Foreclosure Filings

The following charts are provided as a historical view of new judicial foreclosure filings.

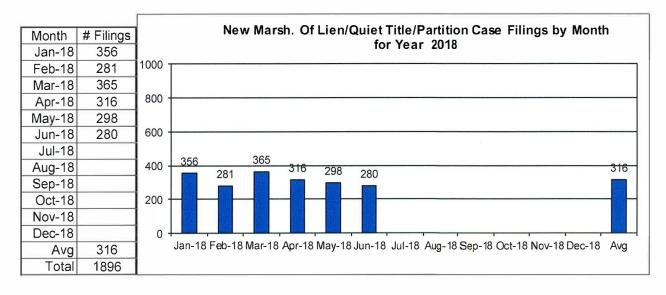
- 1. Total New Judicial Foreclosure Filings from 2000 2018 by year
- 2. Total New Marsh of Lien/Quiet Title/Partition Filings from 2005 2018 by month
- 3. Total New Tax Lien & Tax Certificate Filings for 2005 2018 by month
- 4. Total New Judicial Foreclosure Filings from 2005 2018 by month

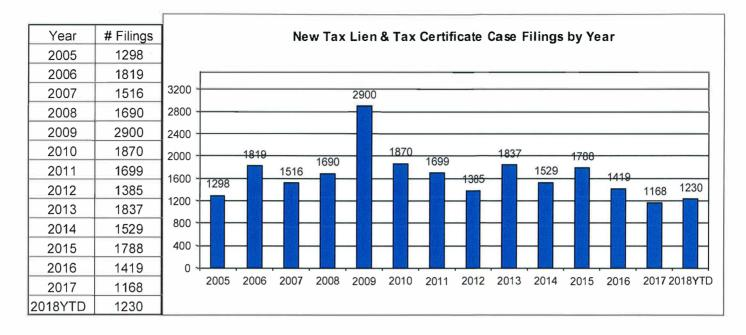


New Marsh of Lien/Quiet Title/Partition Case Filings for Years 2005 – 2018 YTD



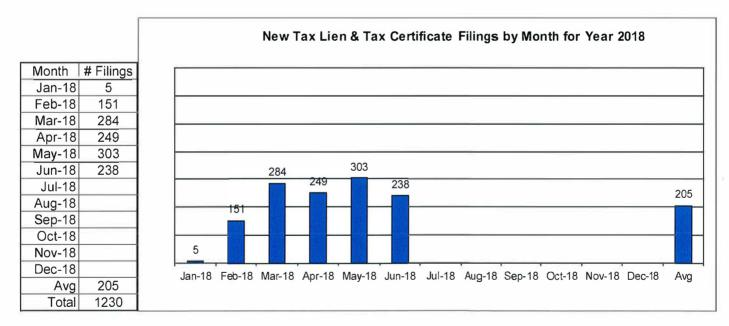
New Marsh of Lien/Quiet Title/Partition Case Filings by month for 2018 YTD

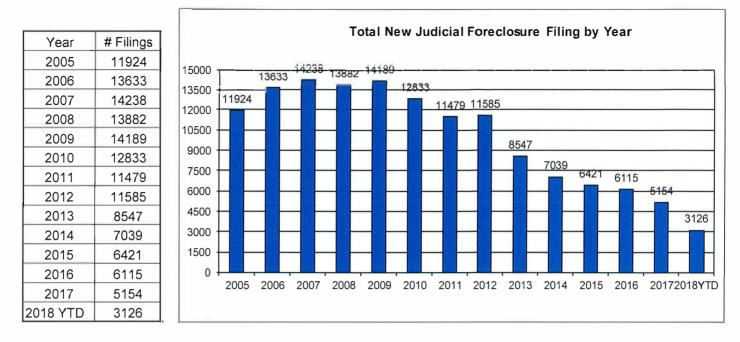




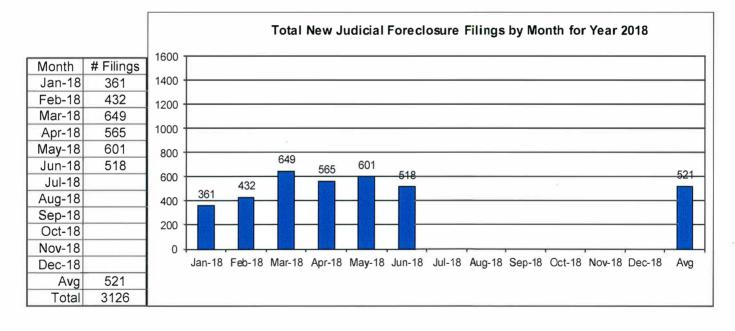
New Tax Lien & Certificate Filings for Years 2005 – 2018 YTD

New Tax Lien & Certificate Filings by Month for Year 2018 YTD





Total New Judicial Foreclosure Filings by Month for Year 2018 YTD



Total New Judicial Foreclosure Filings Years 2005 – 2018 YTD

Magistrate's Monthly Reports

The Magistrates' Monthly Report consists of 5 reports. Below is a description of each.

Magistrate's Monthly Supplemental Journal Entry Report (R415)

Retrieves total number of supplemental entries and Decrees of Confirmation of Sheriff's sale created during a specific period. A supplemental entry is any journal created by a magistrate, which does not close out a case. For example, any magistrate's order (MG) setting a hearing, any journal entry (JE) ruling on a motion, journals confirming Sheriff's sales, etc.).

Magistrate's Full Disposition Count by Magistrate Report (R413)

Retrieves total number of cases disposed of during a specific period. The dispositions are grouped by Magistrate and then broken down by the type of disposition (i. e. Default, Dismissed with Prejudice, Dismissed without Prejudice, etc.) This report can be printed three different ways. Including tax cases (Full Dispositions), excluding tax cases (Non-Tax Dispositions), and Tax cases only (Tax Dispositions).

Magistrate's Monthly Cases Referred/Reinstated Report (R418)

Retrieves newly filed cases referred to the Magistrates Dept. and cases previously disposed by the Magistrates Dept. that are reinstated and re-referred to the magistrates. The cases are separated by Tax (filing code 1465; Tax Judicial Foreclosure & 1466; Tax Certificate Judicial Foreclosure) and Non-Tax (1460; Judicial Foreclosure Marsh. Of Lien, 1480; Partition, 1470; Quiet Title, misc. (i. e. 1391; Contract Other, etc.).

Magistrate's Monthly Hearing Totals Report (R3146)

Retrieves total number of hearings held during one month. The hearings are grouped by Magistrate and then broken down by what type hearing was held (i. e. Default, Pretrial, etc.).

Magistrate's Monthly Case Load Report (R3147)

Retrieves individual caseload totals for individual magistrates during a specific period. The cases are grouped by magistrate and then broken down by case type (i. e. tax judicial foreclosure, tax certificate judicial foreclosure and non-tax judicial foreclosure).

DATE: 07/10/2018 TIME: 7:33 AM

CUYAHOGA COUNTY COURT OF COMMON PLEAS OFFICE OF THE MAGISTRATES MAGISTRATE'S MONTHLY SUPPLEMENTALS BY CASE REPORTING PERIOD: JUNE 2018

PAGE: 1 CMSR415D

SUPPLEMENTALS	
AUGUSTYN	221
BAKER	197
BUCHA	172
DAY	287
DYKE	232
GONZALEZ	176
HIPPLEY	150
JACKSON	245
KLEIN	164
LUCAS	187
VOZAR	231
WEISS	249
UNACCOUNTED FOR	0
TOTAL	2511
CONFIRMATIONS	

TOTAL

6

© PROWARE 1997 - 2018

TIME: 7:34 AM

CUYAHOGA COUNTY COURT OF COMMON PLEAS OFFICE OF THE MAGISTRATES Full Disposition Count by Magistrate REPORTING PERIOD: FROM 06/01/2018 TO 06/30/2018

PAGE: 1 CMSR413

MagID	Dispose Type	Tax Cert.	Tax Treas.	Total
КСА				
	Bank	0	0	2
	Def	0	5	25
	Dism Ref. Vacate	0	1	12
	Court Trial	0	0 0	0
	Other	0	25	25
MAG'S 1		Ő	31	<u>64</u>
_				
GDB				
	Bank	0	1	4
	Def	0	0	5
	Dism	0	2	10
	Ref. Vacate	0	0	0
	Court Trial Other	0 0	0	0 3
MAG'S 1		0	4	<u>22</u>
SMB				
	Bank	1	0	3
	Def	0	0	4
	Dism Def Vegete	0	4	13
	Ref. Vacate Court Trial	0 0	0 0	0
	Other	0	7	10
MAG'S 1		ĩ	11	<u>30</u>
CED	Donk	0	1	
	Bank	0 0	1	5 10
	Def Dism	0	0 2	10
	Ref. Vacate	0	0	0
	Court Trial	0 0	0	0
	Other	0	5	7
MAG'S 1		0	8	<u>40</u>
JTD	Donk	0	2	A
	Bank Def	0	2 0	4
	Dism	0	2	9
	Ref. Vacate	0	0	Ó
	Court Trial	0	0	0
	Other	0	5	8
MAG'S 1	OTAL	0	9	<u>27</u>
TG	Bank	0	0	3
	Def	0	0	6
	Dism	0	2	16
	Ref. Vacate	0	0	0
	Court Trial	0	0	0
MACIE	Other	0	3	9
MAG'S 1	UTAL	0	5	<u>34</u>
КН				
	Bank	0	0	1
	Def	0	0	9
	Dism	0	5	13
	Ref. Vacate	0	0	0
	Court Trial Other	0 0	0 3	0 8
MAG'S 1	Other <u>OTAL</u>	0	3 8	8 <u>31</u>
ARJ				
	Bank	0	1	2
	Def Dism	0 0	0 2	25 17
1997 - 2018	Disin	v	2	.,

Decrees	283
Defaults	147
Other	134
Court Trial	2
Dismissals	165
Bankruptcy	36
Ref. Vacated	0
Grand Total	484

DATE: 07/10/2018

TIME: 7:34 AM

CUYAHOGA COUNTY COURT OF COMMON PLEAS OFFICE OF THE MAGISTRATES Full Disposition Count by Magistrate REPORTING PERIOD: FROM 06/01/2018 TO 06/30/2018

MagID	Dispose Type	Tax Cert.	Tax Treas.	Total
	Ref. Vacate	0	0	0
	Court Trial	0	0	0
	Other	0	14	18
MAG'S T	OTAL	0	17	62
_				
МК				
	Bank	0	0	5
	Def	0	0	21
	Dism	0	4	11
	Ref. Vacate	0	0	0
	Court Trial	0	0	2
	Other	0	11	16
MAG'S T	OTAL	0	15	<u>55</u>
PL				
	Bank	0	1	5
	Def	Ő	1	11
	Dism	1	3	13
	Ref. Vacate	0	0	0
	Court Trial	0	0 0	0
	Other	0	8	12
MAG'S T		1	13	41
MAGSI			15	
TJV				
	Bank	0	1	2
	Def	1	0	15
	Dism	0	1	18
	Ref. Vacate	0	0	0
	Court Trial	0	0	0
	Other	0	13	16
MAG'S T		1	15	<u>51</u>
CIV				
CW	Bank	0	0	0
	Def	0	0	10
		-	3	10
	Dism	0		
	Ref. Vacate	0	0	0
	Court Trial	0	0	0
MAG'S T	Other	0	0	27

PAGE: 2 CMSR413

CUYAHOGA COUNTY COURT OF COMMON PLEAS

DATE: 07/10/2018 **TIME:** 07:34 AM

OFFICE OF THE MAGISTRATES MAGISTRATE'S MONTHLY REF/REIN CASES FROM 06/01/2018 TO 06/30/2018

CMSR418

MAGISTRATE		NEW REFE		_		REINSTATED		
,	Tax Treas	. Tax Cert.	Non-Tax	Total	Tax Treas.	Tax Cert.	Non-Tax	Total
AUGUSTYN/KEVIN/C	19	0	14	33	0	0	1	1
BAKER/GAIL/D	17	0	26	43	0	0	1	1
BUCHA/STEPHEN/M	12	0	15	27	0	0	2	2
DAY/CHRISTOPHER/E	25	1	31	57	0	0	2	2
DYKE/JOHN/T	22	0	21	43	0	0	0	0
GONZALEZ/TRACEY/	21	0	18	39	0	0	3	3
HIPPLEY/KEVIN/	22	0	19	41	2	0	0	2
JACKSON/AMY/R	18	0	27	45	0	0	2	2
KLEIN/MONICA/	23	0	24	47	0	0	0	0
LUCAS/PAUL/	19	0	26	45	4	0	I	5
VOZAR/THOMAS/J	18	0	22	40	0	0	2	2
WEISS/CAROL/	22	1	24	47	0	0	0	0
TOTAL	238	2	267	507	6	0	14	20
COMBINED TOTAL	527							

UUYAHUGA CUUNTY CUUKT OF CUMIMUN PLEAS

497

OFFICE OF THE MAGISTRATES MAG MONTHLY HEARING TOTALS Reporting Period: June 2018

PAGE: 1 CMSR3146

		Monthly Hearing Total
AUGUSTYN		
Default Hearings	21	
Tax Hearings	25	
Pretrials	17	
TOTAL:	63	
BAKER		
Default Hearings	23	
Tax Hearings	14	
Pretrials	0	
TOTAL:	37	
BUCHA	12	
Default Hearings Tax Hearings	13	
Pretrials	14	
TOTAL:	36	
OAY		
Default Hearings	25	
Tax Hearings	10	
Pretrials	4	
TOTAL:	39	
DYKE		
Default Hearings	6	
Tax Hearings	15	
Pretrials	5	
TOTAL:	26	
GONZALEZ		
Default Hearings	34	
Tax Hearings Pretrials	13 5	
TOTAL:	52	
HIPPLEY Default Hearings	25	
Tax Hearings	23 7	
Pretrials	4	
TOTAL:	36	
JACKSON		
Default Hearings	44	
Tax Hearings	15	
Pretrials	21	1
TOTAL:	80	
KLEIN		
Default Hearings	22	
Tax Hearings	15	
Pretrials	10	
TOTAL:	47	
LUCAS		
Default Hearings	9	
Tax Hearings	1 7	
Pretrials	/	

CUYAHOGA COUNTY COURT OF COMMON PLEAS

DATE: 07/10/2018 TIME: 07:35 AM

OFFICE OF THE MAGISTRATES MAG MONTHLY HEARING TOTALS Reporting Period: June 2018

TOTAL:	17
VOZAR	
Default Hearings	8
Tax Hearings	11
Pretrials	10
TOTAL:	29
WEISS	
Default Hearings	11
Tax Hearings	15
Pretrials	9
TOTAL:	35

PAGE: 2 CMSR3146

DATE: 07/10/2018 TIME: 7:39 AM

Office of the Magistrates Magistrate's Monthly Case Load MONTH: JUNE 2018

PAGE: 1 CMSR3147

Magistrate Name	Non Tax Total	Tax Cert.	Tax Trea	s. Total Ta	x Total Cases
AUGUSTYN	99	1	74	75	174
BAKER	198	0	128	128	326
BUCHA	88	0	58	58	146
DAY	153	1	90	91	244
DYKE	132	3	101	104	236
GONZALEZ	160	3	125	128	288
HIPPLEY	191	5	132	137	328
JACKSON	196	2	118	120	316
KLEIN	155	3	126	129	284
LUCAS	197	3	151	154	351
VOZAR	190	2	124	126	316
WEISS	213	7	128	135	348
No	on Tax Total: 1972	Cert.Tax Total: 30	Tax Treas. Total: 1355	Total Tax: 1385	Total Cases: 3357

×

Report CMSR1062 - Judicial Foreclosure Statistics by Judge

Report CMSR1062 provides a list of judicial foreclosure case activity for each Judge. The report identifies how many cases were pending at the beginning of the period. The new cases filed and cases that were transferred in or reactivated are added to the number pending at the beginning of the period. It then shows the type and number of terminations for the period. The total terminations are subtracted from the total pending which provides the pending at the end of the period.

UUYAHUGA CUUNTY COURT OF COMMON PLEAS

DATE: 07/10/2018 TIME: 07:31 AM Foreclosure Statistics by Judge Reporting Period: June 2018

PAGE: 1 CMSR1062

Judge									
	g at Beg of Period 88		New Cases Filed 19	Cases Tra	nsferred In / Reactiv 3	rated	Total 110		
Terminations	Bankruptcy 2	Default 5	RefVacated 0	Court Trial 0	Dismiss Other 7 3		Total 17		
					Total Pending at E	End of Period	93		
	g at Beg of Period 123		New Cases Filed 18	Cases Tra	nsferred In / Reactiv 4	ated	Total 145		
Terminations	Bankruptcy 1	Default 4	RefVacated 0	Court Trial 0	Dismiss 7	Other 10	Total 22		
					Total Pending at E	End of Period	123		
BURNSIDE, JANET R Pending Terminations	g at Beg of Period 110		New Cases Filed 10	Cases Trai	nsferred In / Reactiv 5	ated	Total 125		
Terminations	Bankruptcy 0	Default 13	RefVacated 0	Court Trial 0	Dismiss 7	Other 6	Total 26		
					Total Pending at E	End of Period	99		
CALABRESE, DEENA R Pending at B Terminations	R g at Beg of Period 109		New Cases Filed 13	Cases Trai	Cases Transferred In / Reactivated 3				
	Bankruptcy 1	Default 7	RefVacated 0	Court Trial 0	Dismiss 2	Other 10	Total 20		
					Total Pending at E	End of Period	105		
	g at Beg of Period 93		New Cases Filed 9	Cases Tran	ated	Total 103			
Terminations	Bankruptcy 1	Default 2	RefVacated 0	Court Trial 0	Dismiss 5	Other 6	Total 14		
					Total Pending at E	end of Period	89		
	CASSANDRA g at Beg of Period 107		New Cases Filed 14	Cases Trar	nsferred In / Reactive 4	ated	Total 125		
Terminations	Bankruptcy 0	Default 5	RefVacated 0	Court Trial 0	Dismiss 6	Other 4	Total 15		
					Total Pending at E	end of Period	110		
	g at Beg of Period 95		New Cases Filed 12	Cases Trar	ated	Total 112			
Terminations	Bankruptcy 1	Default 1	RefVacated 0	Court Trial 0	Dismiss 5	Other 3	Total 10		
					Total Pending at E	and of Period	102		

CORRIGAN, PETER J

CUYAHOGA COUNTY COURT OF COMMON PLEAS

DATE: 07/10/2018 TIME: 07:31 AM

Foreclosure Statistics by Judge

PAGE: 2 CMSR1062

1 of consolite sta	noneo og ouuge
Reporting Period:	June 2018

Judge							
	g at Beg of Period 88	1	New Cases Filed 16	Cases Trai	nsferred In / Reactiv	ated	Total 105
Terminations	Bankruptcy 1	Default 3	RefVacated 0	Court Trial 0	Dismiss Other 1 4		Total 9
					Total Pending at E	End of Period	96
	EL P g at Beg of Period 99	1	New Cases Filed 17	Cases Tra	nsferred In / Reactiv 3	ated	Total 119
Terminations	Bankruptcy 1	Default 1	RefVacated 0	Court Trial 0	Dismiss 5	Other 3	Total 10
					Total Pending at E	End of Period	109
FRIEDLAND, CAROL Pending Terminations	YN B g at Beg of Period 104	New Cases Filed 15		Cases Tra	ated	Total 122	
Terminations	Bankruptcy 2	Default 11	RefVacated 0	Court Trial 2	Dismiss 4	Other 9	Total 28
					Total Pending at E	End of Period	94
RIEDMAN, STUART A Pending at Beg of Period 111 Terminations		1	New Cases Filed 10	Cases Trai	ated	Total 124	
Terminations Ba	Bankruptcy 0	Default 1	RefVacated 0	Court Trial 0	Dismiss 6	Other 9	Total 16
					Total Pending at E	End of Period	108
	g at Beg of Period 101	1	New Cases Filed 14	Cases Trar	ated	Total 117	
Terminations	Bankruptcy 0	Default 5	RefVacated 0	Court Trial 0	Dismiss 4	Other 5	Total 14
					Total Pending at E	End of Period	103
	g at Beg of Period 115	1	New Cases Filed 18	Cases Trai	nsferred In / Reactive 3	ated	Total 136
Terminations	Bankruptcy 0	Default 3	RefVacated 0	Court Trial 0	Dismiss 3	Other 3	Total 9
					Total Pending at E	End of Period	127
	IE L g at Beg of Period 74	1	New Cases Filed 16	Cases Trar	ated	Total 95	
Terminations	Bankruptcy 2	Default 1	RefVacated 0	Court Trial 0	Dismiss 5	Other 6	Total 14
					Total Pending at E	ind of Period	81

GALLAGHER, KELLY ANN

CUYAHOGA COUNTY COURT OF COMMON PLEAS

DATE: 07/10/2018 TIME: 07:31 AM Foreclosure Statistics by Judge Reporting Period: June 2018

PAGE: 3 CMSR1062

Judge										
	g at Beg of Period 111		New Cases Filed 17	Cases Trai	rated	Tota 132				
Terminations	Bankruptcy 0	Default RefVacated 3 0		Court Trial 0	Dismiss 1	Other 9	Tota 13			
					Total Pending at I	End of Period	119			
	NON M g at Beg of Period 119		New Cases Filed 15	Cases Trai	Cases Transferred In / Reactivated					
Terminations	Bankruptcy 4	Default 3	RefVacated 0	Court Trial 0	Dismiss 2	Other 8	Total 17			
					End of Period	124				
GAUL, DANIEL Pending Terminations	g at Beg of Period 113		New Cases Filed 13	Cases Trai	nsferred In / Reactiv I	ated	Total 127			
reminations	Bankruptcy 2	Default 6	RefVacated 0	Court Trial 0	Dismiss 5	Other 11	Tota 24			
					Total Pending at E	End of Period	103			
ACKSON, MICHAEL E Pending at Beg of Period 97			New Cases Filed 19	Cases Trar	ated	Total 120				
Terminations	Bankruptcy 1	Default 3	RefVacated 0	Court Trial 0	Dismiss 6	Other 8	Total 18			
					Total Pending at E	End of Period	102			
	g at Beg of Period 106		New Cases Filed 15	Cases Trar	ated	Total 124				
Terminations	Bankruptcy 1	Default 1	RefVacated 0	Court Trial 0	Dismiss 1	Other 8	Total 11			
					Total Pending at E	End of Period	113			
	ERT C g at Beg of Period 114		New Cases Filed 16	Cases Trar	nsferred In / Reactive 2	ated	Total 132			
Terminations	Bankruptcy 1	Default 13	RefVacated 0	Court Trial 0	Dismiss 7	Other 15	Total 36			
					Total Pending at E	End of Period	96			
	THY g at Beg of Period 98		New Cases Filed 17	Cases Trar	ated	Total 120				
Terminations	Bankruptcy 1	Default 12	RefVacated 0	Court Trial 0	Dismiss Other 5 15		Total 33			
					Total Pending at E	and of Period	87			

MCDONNELL, NANCY R

CUYAHUGA COUNTY COURT OF COMMON PLEAS

DATE: 07/10/2018 TIME: 07:31 AM

Foreclosure Statistics by Judge Reporting Period: June 2018

PAGE: 4 CMSR1062

Judge							
	g at Beg of Period 101		New Cases Filed 21	Cases Tra	rated	Total 125	
Terminations	Bankruptcy 0	Default 2	RefVacated 0	Court Trial 0	Dismiss 3	Other 6	Tota 11
					Total Pending at E	End of Period	114
	g at Beg of Period 112		New Cases Filed 16	Cases Tra	nsferred In / Reactiv 3	rated	Total 131
Terminations	Bankruptcy 0	Default 4	RefVacated 0	Court Trial 0	Dismiss 7	Other 4	Tota 15
					End of Period	116	
O'DONNELL, JOHN P Pendin Terminations	g at Beg of Period 74		New Cases Filed 17	Cases Trai	ated	Total 96	
Terminations	Bankruptcy 1	Default 3	RefVacated 0	Court Trial 0	Dismiss 7	Other 3	Tota 14
					Total Pending at E	End of Period	82
USSO, JOHN J Pending at Beg of Period 49			New Cases Filed 7	Cases Trai	ated	Total 56	
Terminations Bankrupto	Bankruptcy 1	Default 2	RefVacated 0	Court Trial 0	Dismiss 5	Other 5	Total 13
					Total Pending at E	End of Period	43
	g at Beg of Period 110		New Cases Filed 17	Cases Trai	ated	Total 130	
Terminations	Bankruptcy 2	Default 10	RefVacated 0	Court Trial 0	Dismiss 5	Other 8	Total 25
					Total Pending at E	End of Period	105
	g at Beg of Period 107		New Cases Filed 16	Cases Trar	nsferred In / Reactive 7	ated	Total 130
Terminations	Bankruptcy 0	Default 1	RefVacated 0	Court Trial 0	Dismiss 1	Other 9	Total 11
					Total Pending at E	end of Period	119
	RGARET g at Beg of Period 73		New Cases Filed 13	Cases Trai	ated	Total 87	
Terminations	Bankruptcy 0	Default 1	RefVacated 0	Court Trial 0	Dismiss 4	Other 3	Total 8
					Total Pending at E	and of Period	79

SAFFOLD, SHIRLEY STRICKLAND

CUYAHOGA COUNTY COURT OF COMMON PLEAS

DATE: 07/10/2018 TIME: 07:31 AM Foreclosure Statistics by Judge Reporting Period: June 2018

PAGE: 5 CMSR1062

Judge									
	t Beg of Period 116		New Cases Filed 16	Cases Tran	nsferred In / Reactiv 5				
Terminations	Bankruptcy 2	Default 3	RefVacated 0	Court Trial 0	Dismiss 4	Other 7	Total 16		
					Total Pending at E	End of Period	121		
	AEL P t Beg of Period 102		New Cases Filed 10	Cases Tra	nsferred In / Reactive 2	ated	Total 114		
Terminations	Bankruptcy 0	Default 3	RefVacated 0	Court Trial 0	Dismiss 3	Other 6	Tota 12		
					ind of Period	102			
SHEEHAN, BRENDAN J Pending a Terminations	t Beg of Period 87		New Cases Filed	Cases Trai	nsferred In / Reactive l	ated	Total 106		
Terminations	Bankruptcy 2	Default 2	RefVacated 0	Court Trial 0	Dismiss 2	Other 4	Total 10		
					Total Pending at E	nd of Period	96		
UTULA, JOHN D Pending at Bo Terminations	t Beg of Period 105		New Cases Filed 19	Cases Tran	Cases Transferred In / Reactivated 5				
Terminations	Bankruptcy 1	Default 6	RefVacated 0	Court Trial 0	Dismiss 6	Other 5	Total 18		
					Total Pending at E	nd of Period	111		
	NN t Beg of Period 67		New Cases Filed 15	Cases Trar	nsferred In / Reactive 3	ated	Total 85		
Terminations	Bankruptcy 3	Default 2	RefVacated 0	Court Trial 0	Dismiss 3	Other 7	Total 15		
					Total Pending at E	nd of Period	70		
	t Beg of Period 98		New Cases Filed 20	Cases Tran	nsferred In / Reactive 7	ated	Total 125		
Terminations	Bankruptcy 2	Default 2	RefVacated 0	Court Trial 0	Dismiss 8	Other 10	Total 22		
					Total Pending at E	nd of Period	103		

Monthly Summary

MONTHLY SUMMARY June 2018

TRIALS																
	1	AS	SIGNE	ED	JURY COURT								PEND	ING		+
NAME	PEND	CV	CR	ΤΟΤ	CV	CR	ΤΟΤ	CV	CR	ΤΟΤ	DISP	CV	FR	CR	ΤΟΤ	-
Dick Ambrose	470	53	28	81	0	0	0	0	0	0	59	222	91	179	492	- 22
Pamela A. Barker	407	56	31	87	0	0	0	0	0	0	94	163	123	114	400	+ 7
Janet R. Burnside	436	51	28	79	0	2	2	4	0	4	93	214	98	110	422	+ 14
Deena R. Calabrese	431	52	32	84	0	4	4	0	0	0	70	206	105	134	445	- 14
Maureen Clancy	374	52	26	78	0	1	1	0	0	0	90	204	89	69	362	+ 12
Cassandra Collier-Willia	440	51	34	85	0	0	0	0	0	0	77	200	110	138	448	- 8
Brian J. Corrigan	498	54	34	88	0	1	1	0	0	0	79	262	102	143	507	- 9
Peter J. Corrigan	422	51	41	92	0	1	1	0	0	0	66	209	96	143	448	- 26
Michael P. Donnelly	450	54	37	91	0	1	1	0	3	3	82	195	109	155	459	- 9
Carolyn B. Friedland	432	51	34	85	0	0	0	0	1	1	77	239	94	107	440	- 8
Stuart A. Friedman	466	63	35	98	0	0	0	0	0	0	79	268	107	110	485	- 19
Nancy A. Fuerst	427	56	30	86	0	0	0	0	0	0	62	234	103	114	451	- 24
Steven E. Gall	436	49	34	83	0	0	0	1	1	2	73	190	127	129	446	- 10
Hollie L. Gallagher	354	56	25	81	0	0	0	0	0	0	74	192	81	88	361	- 7
Kelly A. Gallagher	414	61	30	91	0	1	1	0	1	1	70	229	119	87	435	- 21
Shannon M. Gallagher	464	59	30	89	0	1	1	0	2	2	97	214	124	118	456	+ 8
Daniel Gaul	449	51	41	92	0	0	0	0	0	0	97	200	102	142	444	+ 5
Michael E Jackson	521	56	51	107	0	1	1	0	0	0	67	244	102	215	561	- 40
David T. Matia	384	54	28	82	0	0	0	0	0	0	67	202	113	84	399	- 15
Robert C. McClelland	515	59	42	101	0	0	0	0	0	0	128	243	96	149	488	+ 27
Timothy McCormick	384	53	27	80	0	0	0	0	0	0	71	214	87	92	393	- 9
Nancy R. McDonnell	363	53	30	83	0	0	0	0	1	1	68	182	114	82	378	- 15
Sherrie Miday	463	54	23	77	0	0	0	0	0	0	91	228	114	107	449	+ 14
John P. O'Donnell	381	56	36	92	0	0	0	3	1	4	84	190	82	117	389	- 8
John J. Russo	173	28	8	36	0	0	0	0	0	0	37	109	43	20	172	+ 1
Joseph D. Russo	522	56	27	83	0	0	0	0	1	1	100	221	105	179	505	+ 17
Michael J. Russo	383	57	30	87	0	1	1	0	1	1	79	171	118	102	391	- 8
Nancy Margaret Russo	255	56	29	85	0	0	0	0	0	0	87	111	79	63	253	+ 2
Shirley Strickland Saffold	463	59	30	89	0	0	0	0	0	0	87	206	121	138	465	- 2
Michael P. Shaughnessy	426	53	32	85	1	0	1	0	0	0	84	209	99	119	427	- 1
Brendan J. Sheehan	341	52	26	78	1	2	3	0	0	0	72	162	96	89	347	- 6
John D. Sutula	587	56	49	105	0	0	0	1	0	1	98	284	111	199	594	- 7
Kathleen Ann Sutula	356	56	44	100	0	0	0	0	0	0	77	188	70	121	379	- 23
Joan Synenberg	361	57	39	96	0	0	0	0	0	0	90	181	103	83	367	- 6
TOTALS	14248	1835	1101	2936	2	16	18	9	12	21	2726	6986	3433	4039	14458	- 210

Year to Date Summary

SUMMARY FOR THE COURT January - June 2018

		TRIALS ASSIGNED JURY COURT PENDING												1		
NAME	PEND	AS CV	SIGNE CR		CV						DISP	CV	PEND. FR		тот	+
			_	TOT	CV	CR	TOT	CV	CR	TOT				CR		
Dick Ambrose	441	314	209	523	1	2	3	0	4	4	472	222	91	179	492	- 51
Pamela A. Barker	437	315	194	509	0	1	1	0	0	0	546	163	123	114	400	+ 37
Janet R. Burnside	421	319	215	534	1	7	8	4	3	7	533	214	98	110	422	- 1
Deena R. Calabrese	440	317	178	495	2	6	8	0	1	1	490	206	105	134	445	- 5
Maureen Clancy	363	315	181	496	1	1	2	0	0	0	497	204	89	69	362	+ 1
Cassandra Collier-Willia	454	342	207	549	1	0	1	0	1	1	555	200	110	138	448	+ 6
Brian J. Corrigan	494	313	227	540	1	7	8	1	5	6	527	262	102	143	507	- 13
Peter J. Corrigan	415	321	196	517	1	5	6	0	0	0	484	209	96	143	448	- 33
Michael P. Donnelly	469	312	224	536	2	8	10	0	7	7	546	195	109	155	459	+ 10
Carolyn B. Friedland	479	316	154	470	1	3	4	0	2	2	509	239	94	107	440	+ 39
Stuart A. Friedman	450	370	203	573	1	0	1	0	4	4	538	268	107	110	485	- 35
Nancy A. Fuerst	385	328	193	521	0	3	3	0	1	1	455	234	103	114	451	- 66
Steven E. Gall	427	317	217	534	0	1	1	2	2	4	515	190	127	129	446	- 19
Hollie L. Gallagher	373	315	173	488	2	1	3	0	2	2	500	192	81	88	361	+ 12
Kelly A. Gallagher	395	330	155	485	0	2	2	1	3	4	445	229	119	87	435	- 40
Shannon M. Gallagher	457	317	211	528	1	1	2	0	7	7	529	214	124	118	456	+ 1
Daniel Gaul	465	305	217	522	2	4	6	0	0	0	543	200	102	142	444	+ 21
Michael E Jackson	484	312	243	555	1	3	4	0	5	5	478	244	102	215	561	- 77
David T. Matia	410	305	197	502	1	3	4	0	0	0	513	202	113	84	399	+ 11
Robert C. McClelland	463	324	238	562	1	0	1	1	4	5	537	243	96	149	488	- 25
Timothy McCormick	404	321	195	516	0	4	4	0	0	0	527	214	87	92	393	+ 11
Nancy R. McDonnell	354	314	195	509	1	2	3	0	2	2	485	182	114	82	378	- 24
Sherrie Miday	453	315	205	520	1	6	7	0	2	2	524	228	114	107	449	+ 4
John P. O'Donnell	391	308	187	495	3	3	6	4	2	6	497	190	82	117	389	+ 2
John J. Russo	165	166	81	247	0	0	0	1	0	1	240	109	43	20	172	- 7
Joseph D. Russo	457	343	208	551	0	0	0	0	9	9	503	221	105	179	505	- 48
Michael J. Russo	370	317	206	523	0	5	5	1	2	3	502	171	118	102	391	- 21
Nancy Margaret Russo	276	307	189	496	0	2	2	0	1	1	519	111	79	63	253	+ 23
Shirley Strickland Saffold	386	333	213	546	1	2	3	0	1	1	467	206	121	138	465	- 79
Michael P. Shaughnessy	433	302	220	522	2	5	7	0	5	5	528	209	99	119	427	+ 6
Brendan J. Sheehan	353	305	168	473	4	9	13	1	2	3	479	162	96	89	347	+ 6
John D. Sutula	538	316	273	589	1	1	2	2	3	5	533	284	111	199	594	- 56
Kathleen Ann Sutula	373	311	189	500	0	6	6	0	0	0	494	188	70	121	379	- 6
Joan Synenberg	387	332	229	561	0	1	1	0	0	0	581	181	103	83	367	+ 20
TOTALS	14062	10697	6790	17487	33	104	137	18	80	98	17091	6986	3433	4039	14458	- 396

Corrections/Adjustments