



***Statistics Report
December 2018***

***John J. Russo
Administrative and Presiding Judge***

TABLE OF CONTENTS

Criminal Statistics

Newly Filed, Re-Activated and Transferred in Cases _____ 4

Yearly Criminal Terminations _____ 5

Pending Criminal Cases End of Period _____ 6

Clearance Rate _____ 7

Arrest to Disposition Timeline _____ 8

Average Arrest to Disposition Timeline (Jail Cases) _____ 9

Average Arrest to Disposition Timeline (Non-Jail Cases) _____ 10

Average Arrest to Disposition Timeline (Jail and Non-Jail Cases) _____ 11

Yearly Average Arrest to Disposition Timeline _____ 12

Indictments and Informations Filed With the Clerk of Courts _____ 13

Bail Case Arraignment Activity _____ 14

Overall Arraignment Statistics _____ 15

Foreclosure Statistics

Total Pending Judicial Foreclosure Cases Referred to Magistrates _____ 17

Total Pending Tax Lien & Certificate Cases Referred to Magistrates _____ 18

Percentage of Pending Judicial Foreclosure Cases By Filing Year _____ 19

Judicial Foreclosure Clearance Rate Year 2018 _____ 20

Avg. Number of Days to Disp. (Excl. Bank. Stays & Tax Lien & Tax Cert.) _____ 21

Avg. Number of Days to Disp. (Excl. Bank. Stays & Incl. Tax Lien & Tax Cert.) _____ 22

Total New Judicial Foreclosure Filings _____ 23

New Marsh of Lien/Quiet Title/Partition Case Filings for Years 2005 – 2018 YTD _____ 24

New Marsh of Lien/Quiet Title/Partition Case Filings by month for 2018 YTD _____ 24

New Tax Lien & Certificate Filings for Years 2005 – 2018 YTD _____ 25

New Tax Lien & Certificate Filings by Month for Year 2018 YTD _____ 25

Total New Judicial Foreclosure Filings Years 2005 – 2018 YTD _____ 26

Total New Judicial Foreclosure Filings by Month for Year 2018 YTD _____ 26

Magistrate’s Monthly Reports _____ 27

Report CMSR1062 - Judicial Foreclosure Statistics by Judge _____ 35

Monthly Summary _____ 41

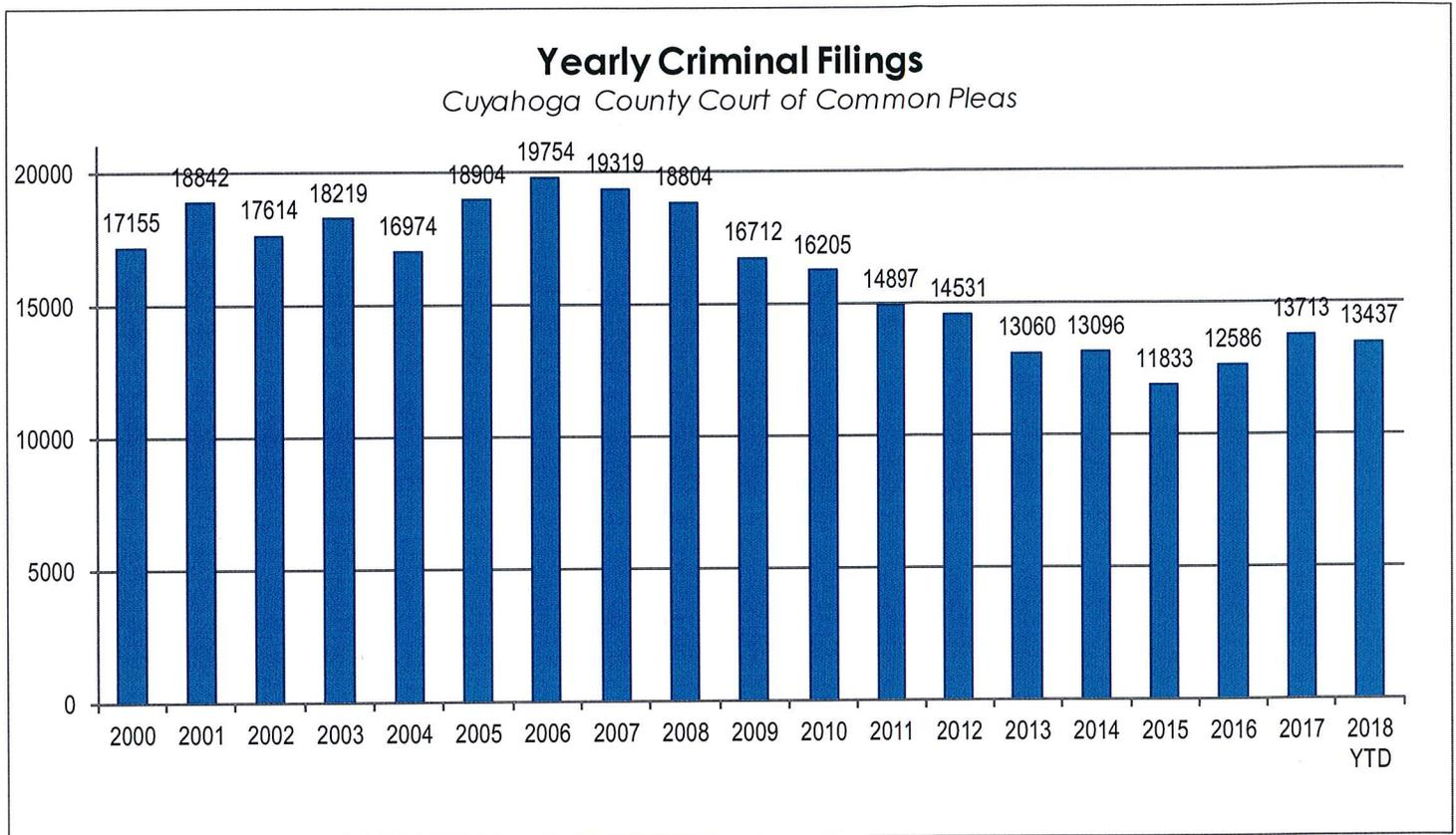
Year to Date Summary _____ 43

Corrections/Adjustments _____ 45

Criminal Case Statistics

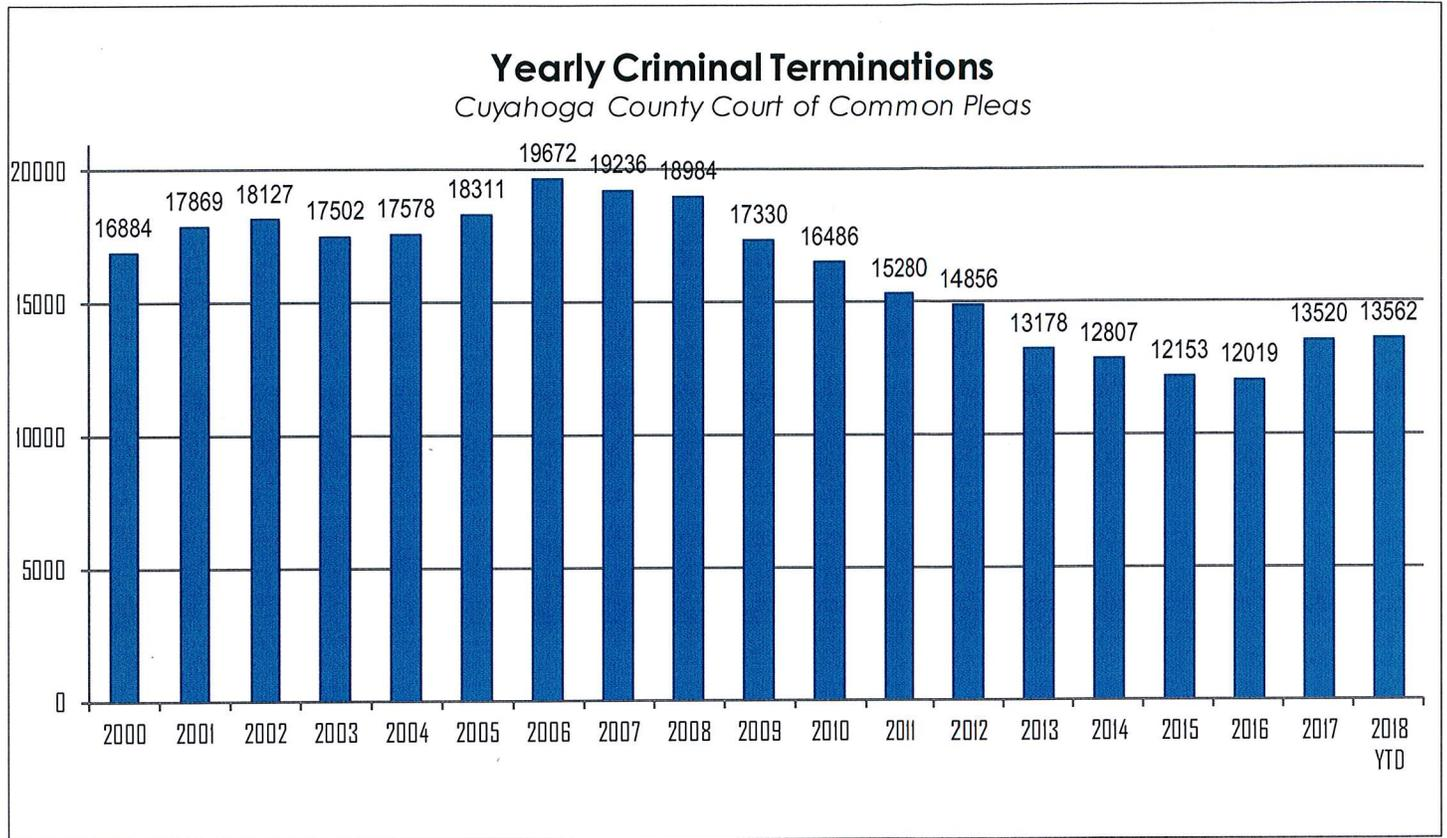
Newly Filed, Re-Activated and Transferred in Cases

The following chart is a representation of all filed cases in Cuyahoga County Court of Common Pleas from 2000 – December 2018. Newly filed cases are defined as having been arraigned and assigned to a Judge. Re-activated cases are defined as cases where a defendant was unavailable for trial and has now become ready to proceed. Transferred cases are defined as cases moved from one judge’s docket to another. This could be due to re-assignment to a Mental Health Judge or after additional information indicates that by Court rule, the case should have been assigned to another Judge.



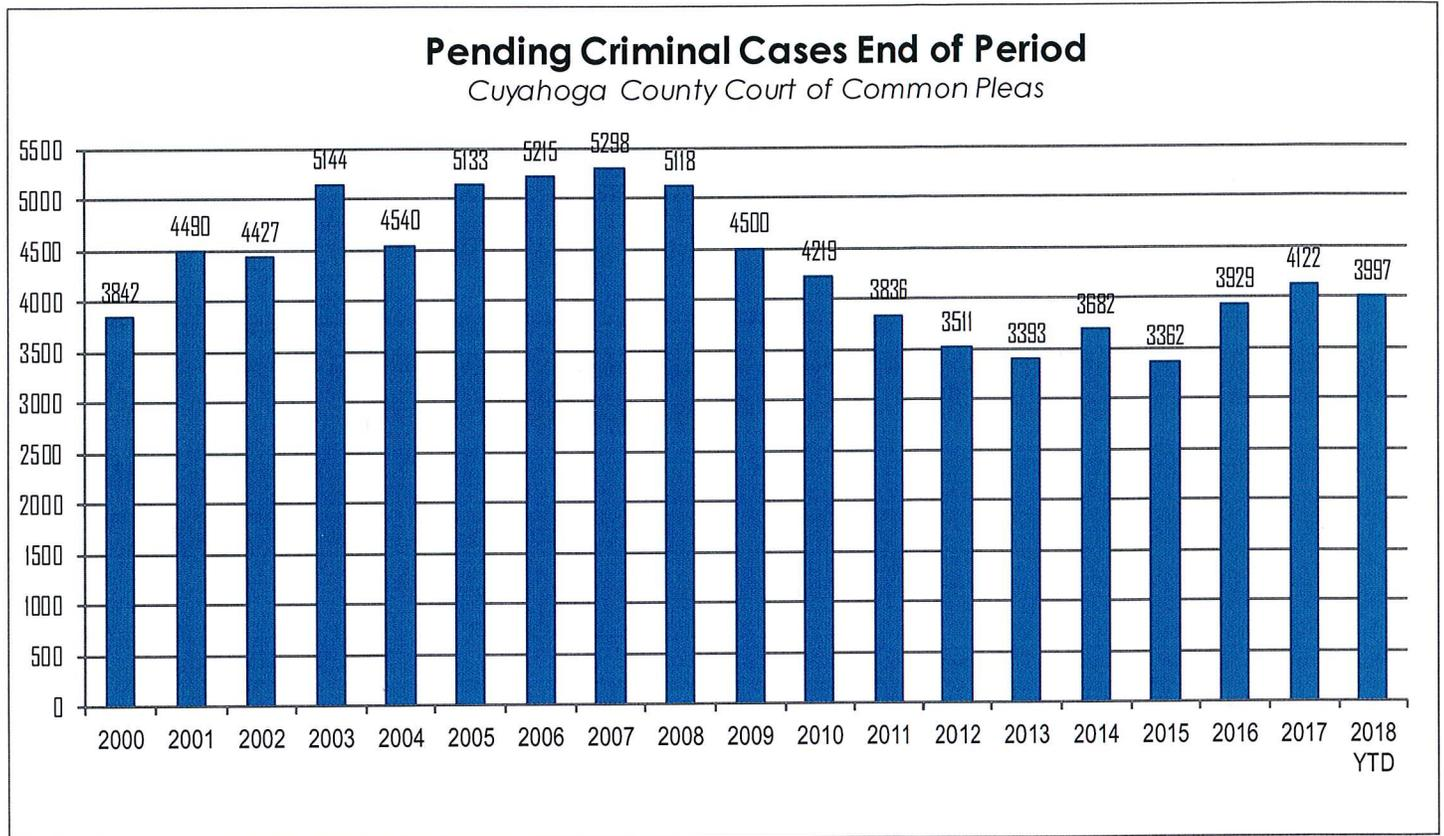
Yearly Criminal Terminations

The following chart represents cases that have been terminated by the court from 2000 – December 2018. These cases have been terminated either by trial; plea, dismissal or a defendant is unavailable for trial or sentencing.



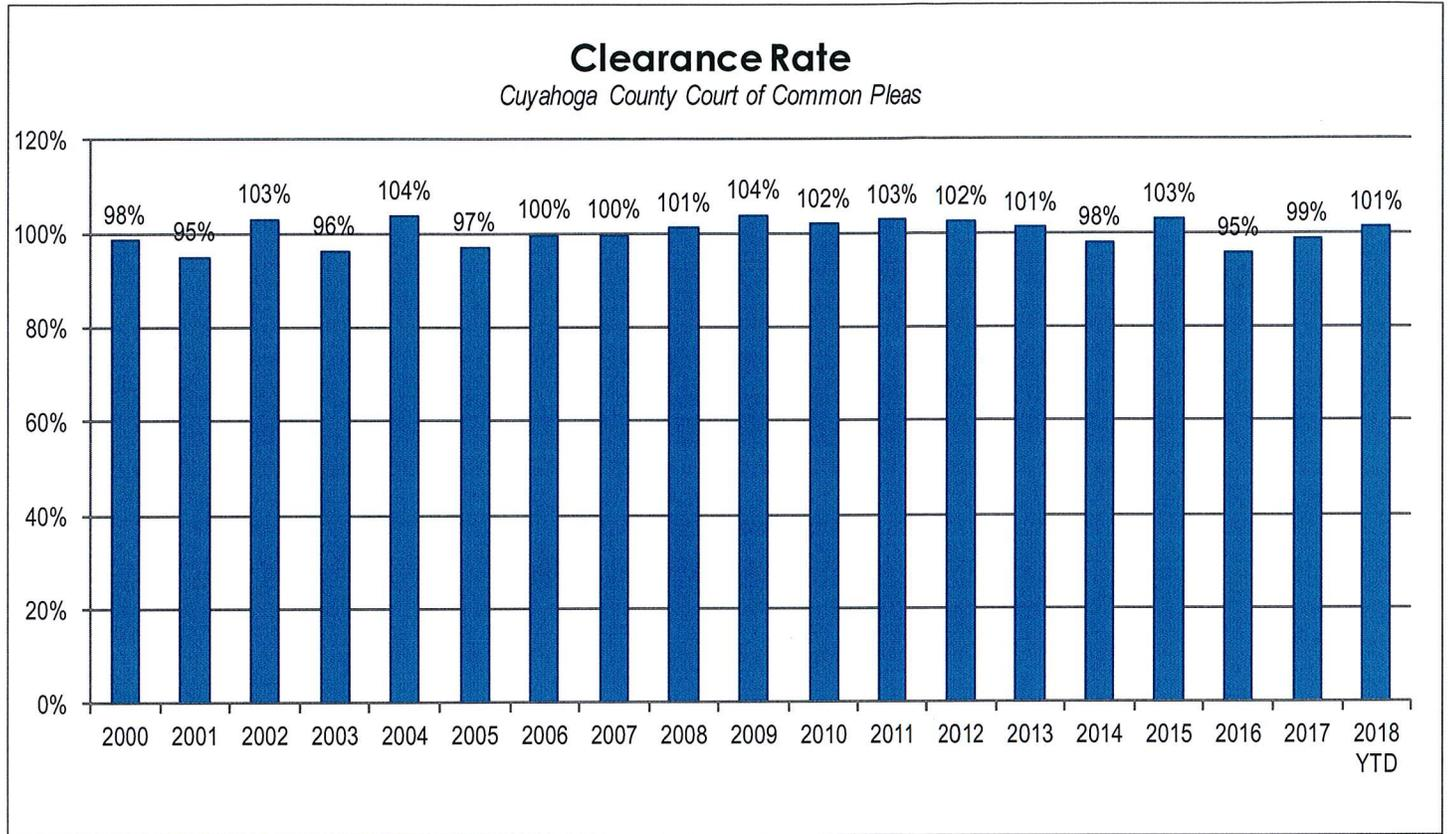
Pending Criminal Cases End of Period

The following chart represents the total number of cases pending at the end of the reporting period from 2000 – December 2018. Pending criminal cases at the end of the period is determined by adding the total number of pending cases at the beginning of the reporting period, and all newly filed, re-activated and transferred in cases. The total number of cases terminated in the period is subtracted from the sum total pending at the beginning of the period to give the value pending at the end of the period.



Clearance Rate

The Clearance Rate is the total number of outgoing cases as a percentage of the number of incoming cases. Clearance rate measures whether the court is keeping up with its incoming caseload. If cases are not disposed in a timely manner, a backlog of cases awaiting disposition will grow. A Clearance Rate of 100% indicates that at least as many cases have been filed, reopened, or reactivated in a period have been disposed.



Arrest to Disposition Timeline

Arrest to disposition timeline is a method to measure how felony cases flow through the Cuyahoga County Criminal Justice System. By capturing how long a case takes to move from stage to stage, we can examine where problems may exist and where potential improvements in case processing can be made.

The source data was extracted from the Cuyahoga County Court of Common Pleas Case Management System. The overall population of sample data was based on cases terminated in a given month excluding cases that have gone through diversion programs. A case is defined as a defendant and all charges involved in a single incident. The period for the extracted data is from December 2018.

The stages examined were:

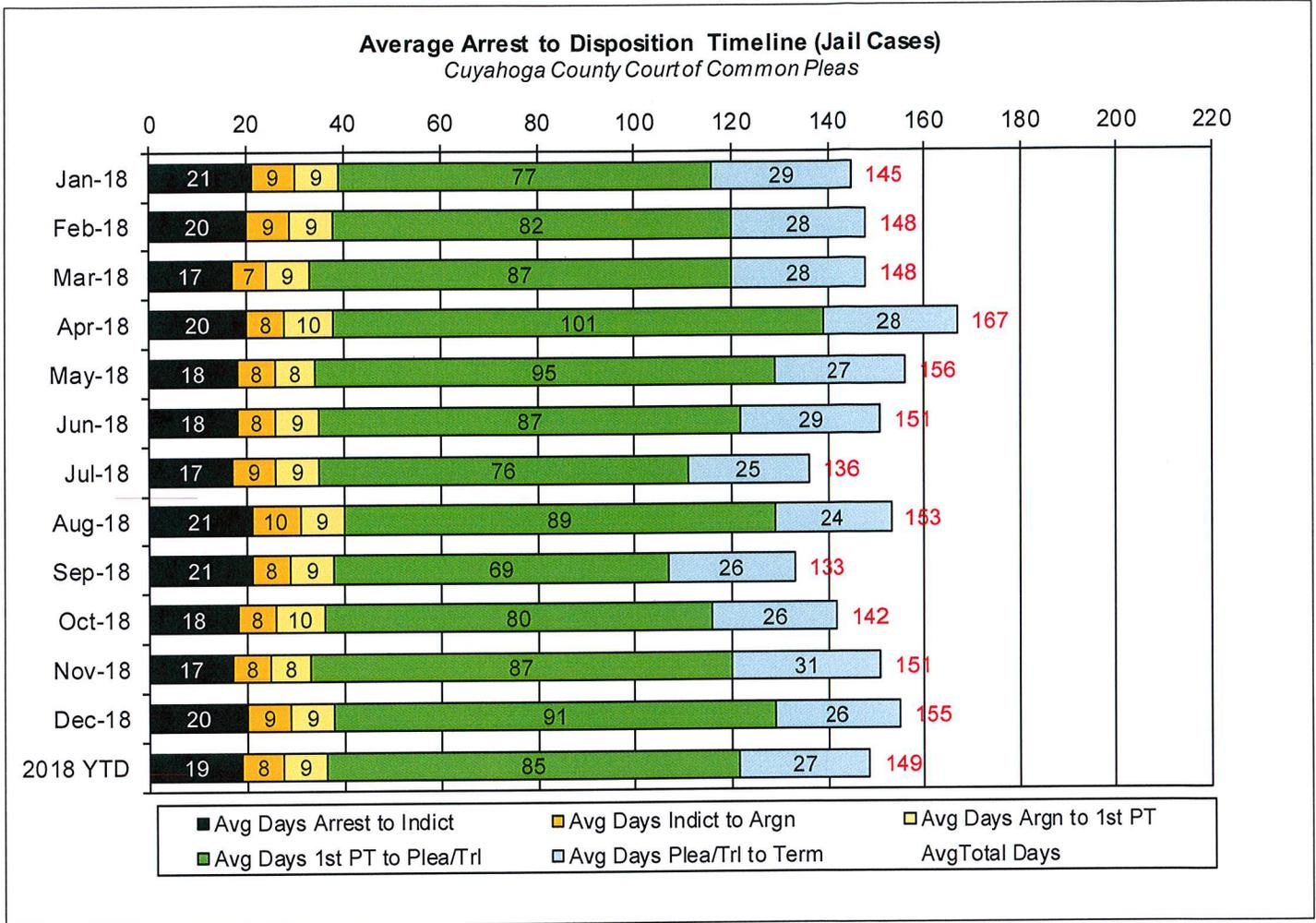
Arrest to Indictment
Indictment to Arraignment
Arraignment to 1st Pre-Trial
1st Pre-Trial to Plea/Trial
Plea/Trial to Termination

Due to the fact that each case may or may not have all of the stage date elements, a method to arrive at stage averages was applied. For a case to be included in the average for a stage there would need to be both dates for the given stage. A case would be included in the Arrest to Indictment stage if both arrest date and indictment date were available. This method was applied to each of the five stages. Next we calculated the total number of cases that met the date criteria for each of the ranges and also the total number of days between each date. To arrive at an average, the total number of days for each case in each range was calculated and divided by the total number of cases that met the date criteria. If a case had a time period or periods where the defendant was capiased or referred to the Psych Clinic, that amount of time was subtracted from the appropriate range. For re-indicted cases, the original arrest date is used.

The following three charts are for Jail, Non-Jail and combined Jail and Non-Jail cases. Jail and Non-Jail cases are defined by the posting of bond prior to plea or trial.

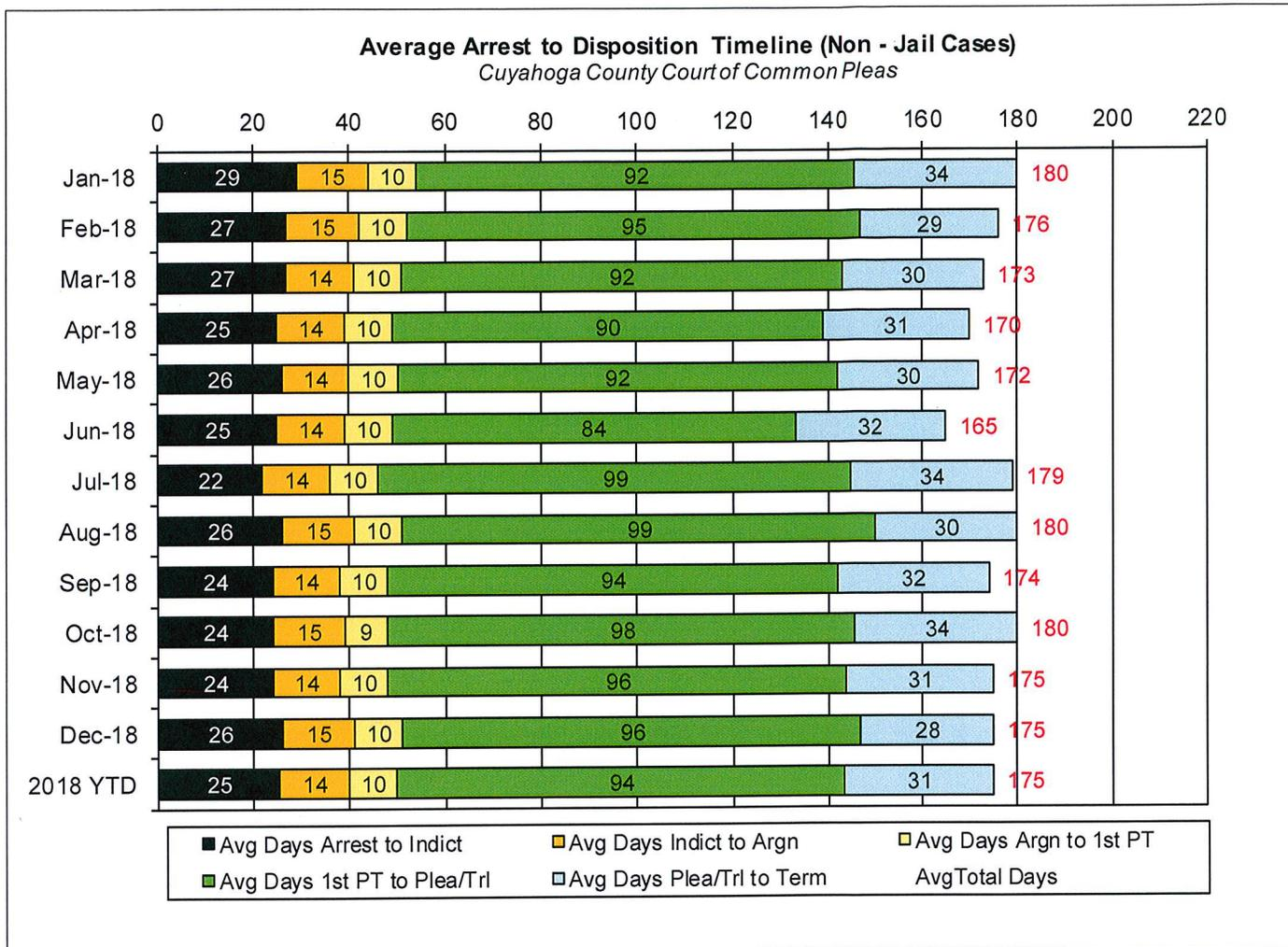
CUYAHOGA COUNTY COMMON PLEAS COURT

Average Arrest to Disposition Timeline (Jail Cases)



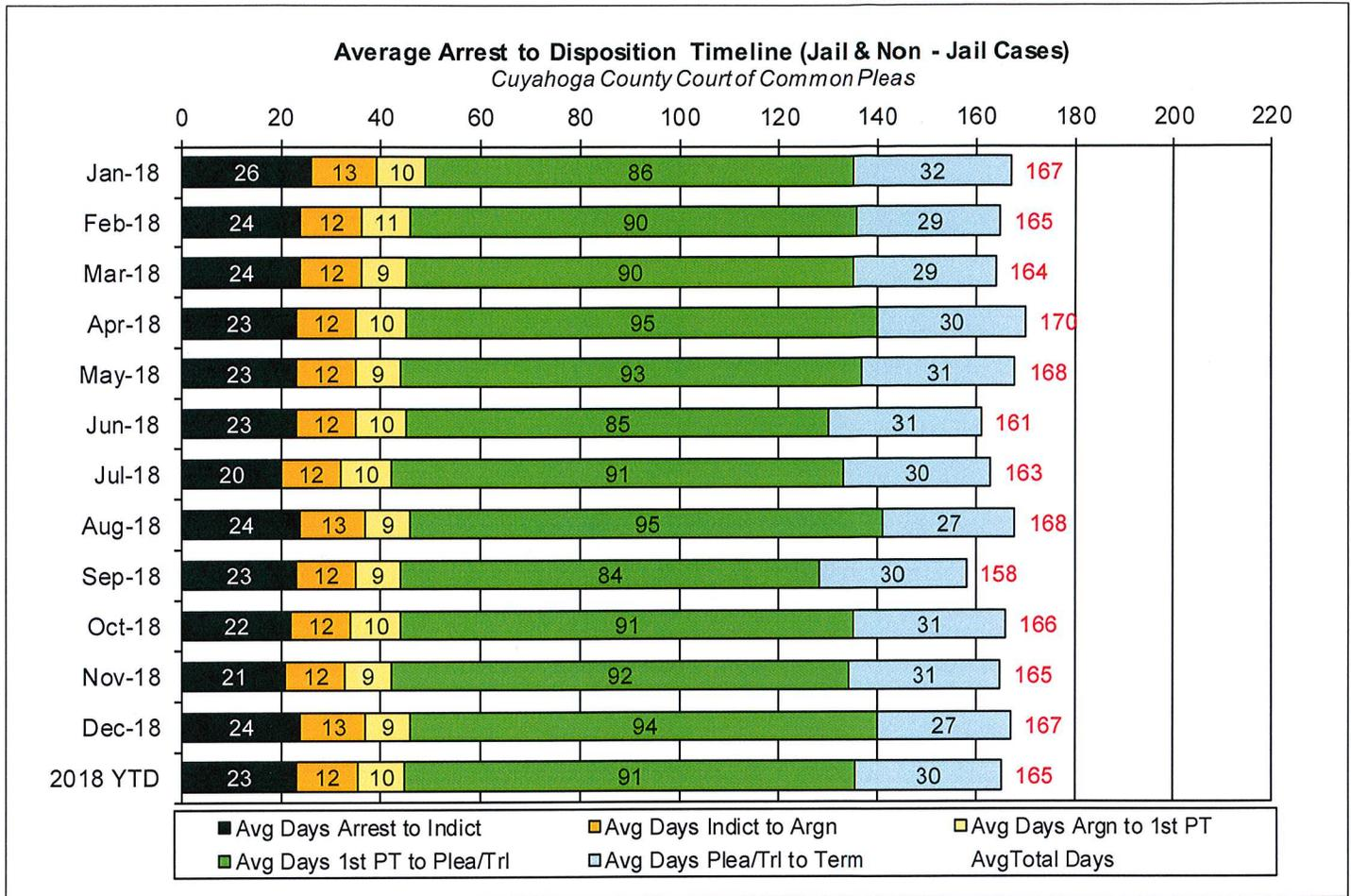
CUYAHOGA COUNTY COMMON PLEAS COURT

Average Arrest to Disposition Timeline (Non-Jail Cases)



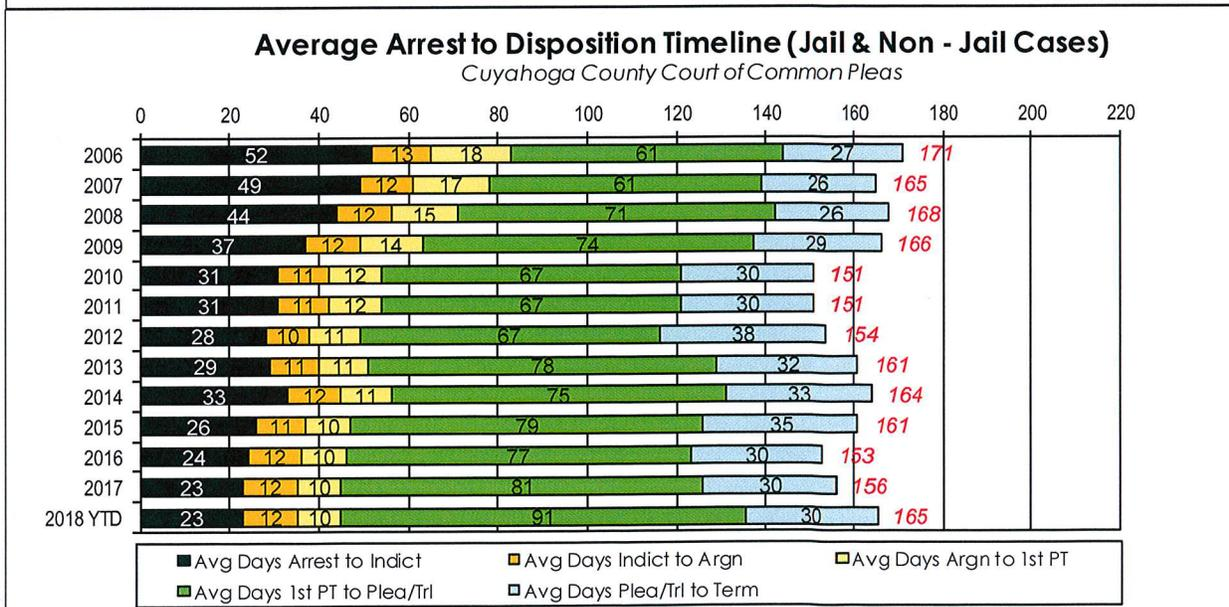
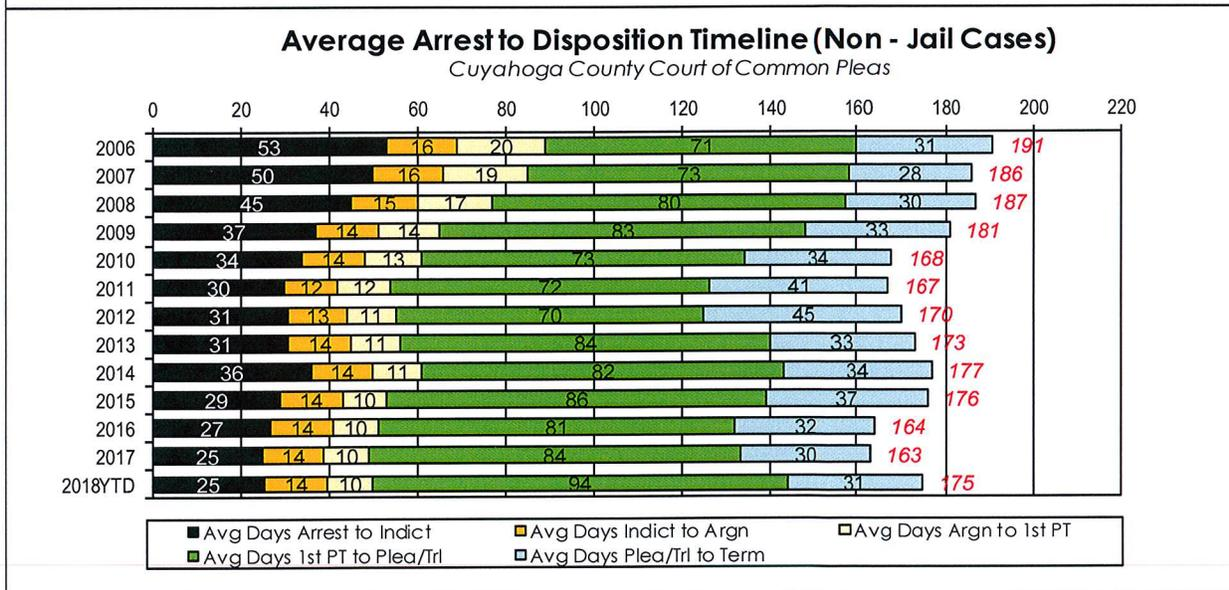
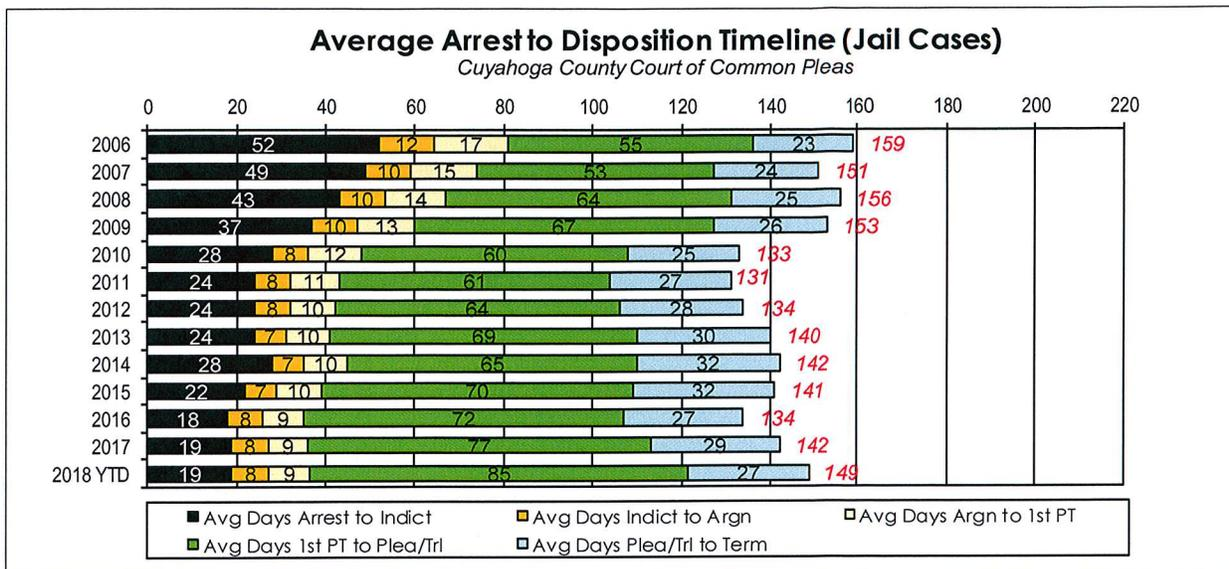
CUYAHOGA COUNTY COMMON PLEAS COURT

Average Arrest to Disposition Timeline (Jail and Non-Jail Cases)



CUYAHOGA COUNTY COMMON PLEAS COURT

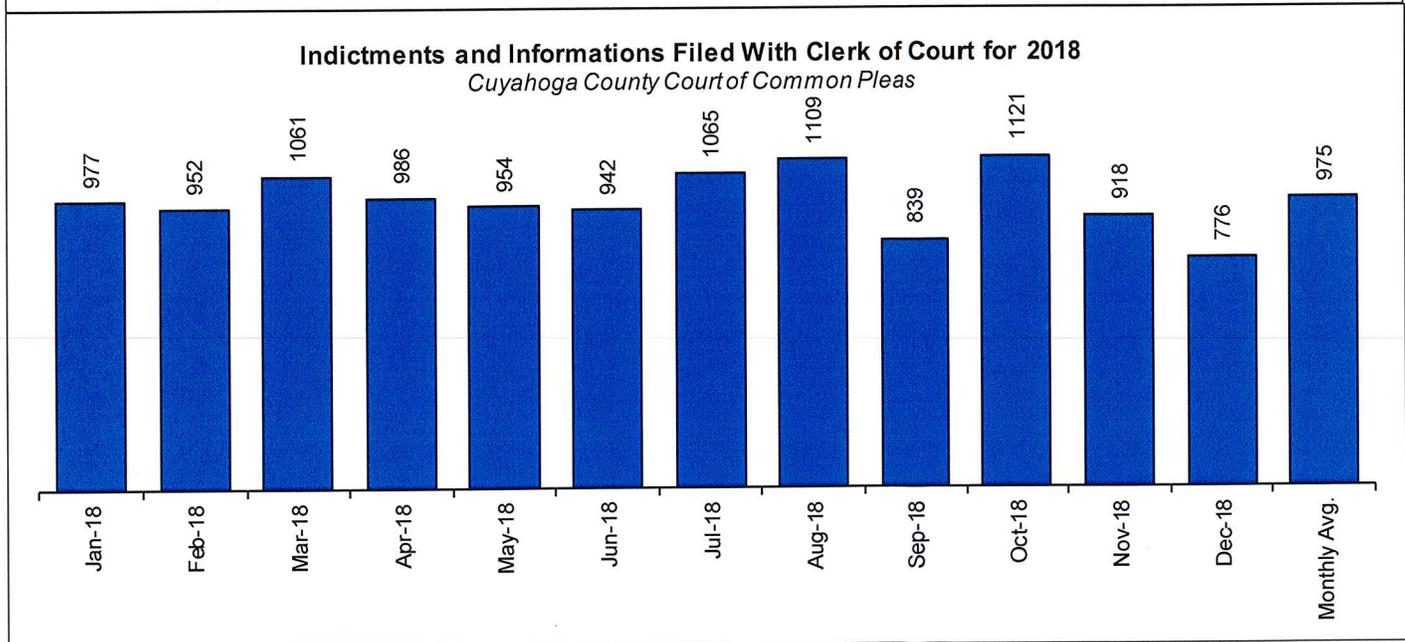
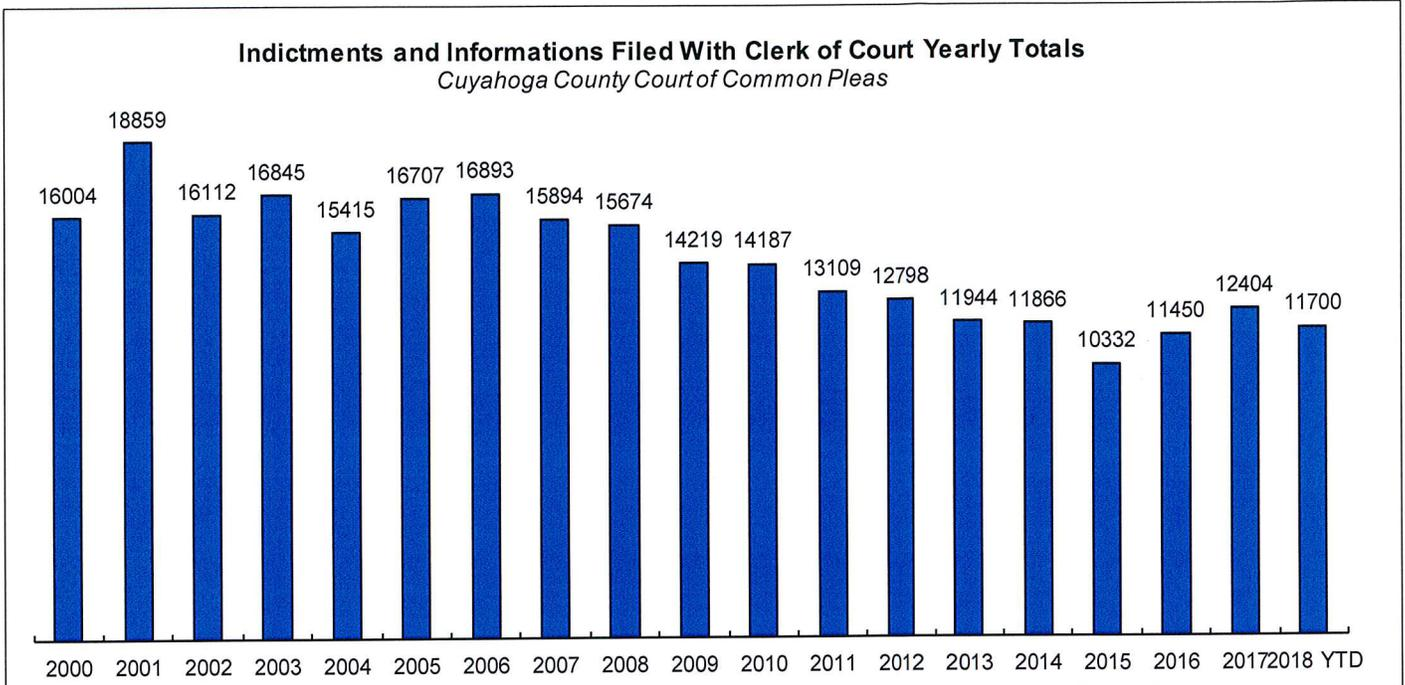
Yearly Average Arrest to Disposition Timeline



CUYAHOGA COUNTY COMMON PLEAS COURT

Indictments and Informations Filed With the Clerk of Courts

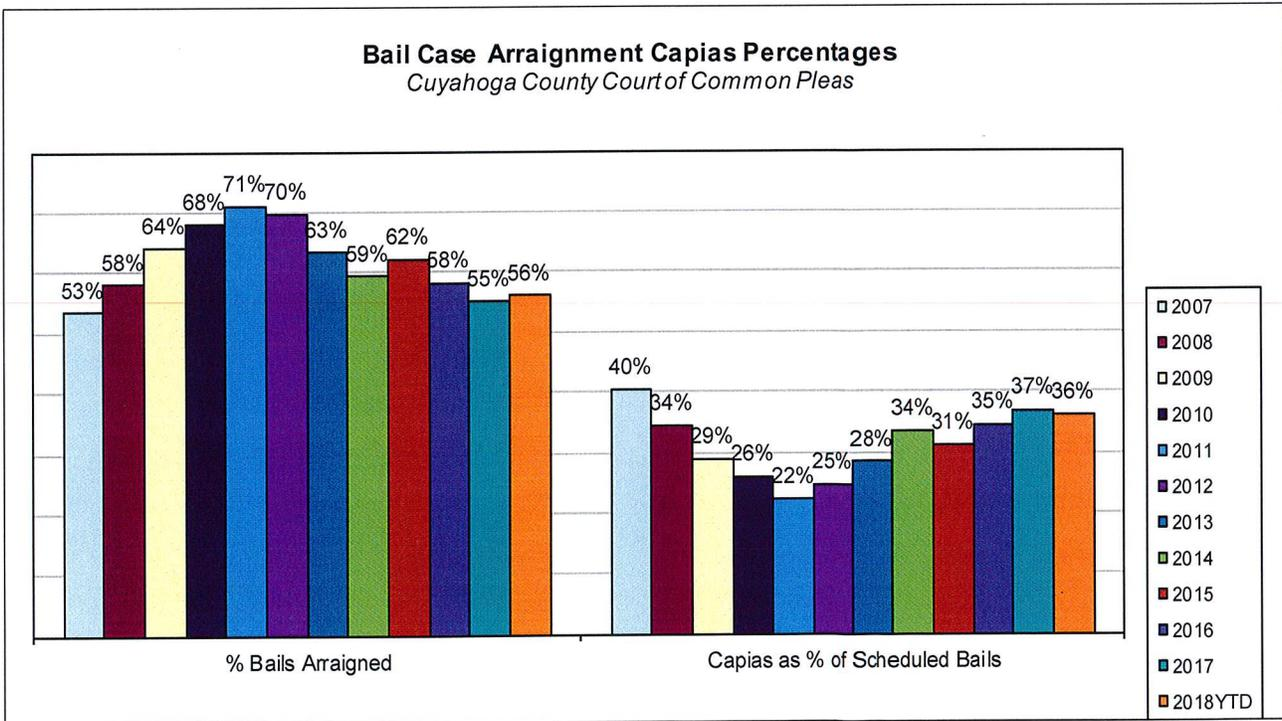
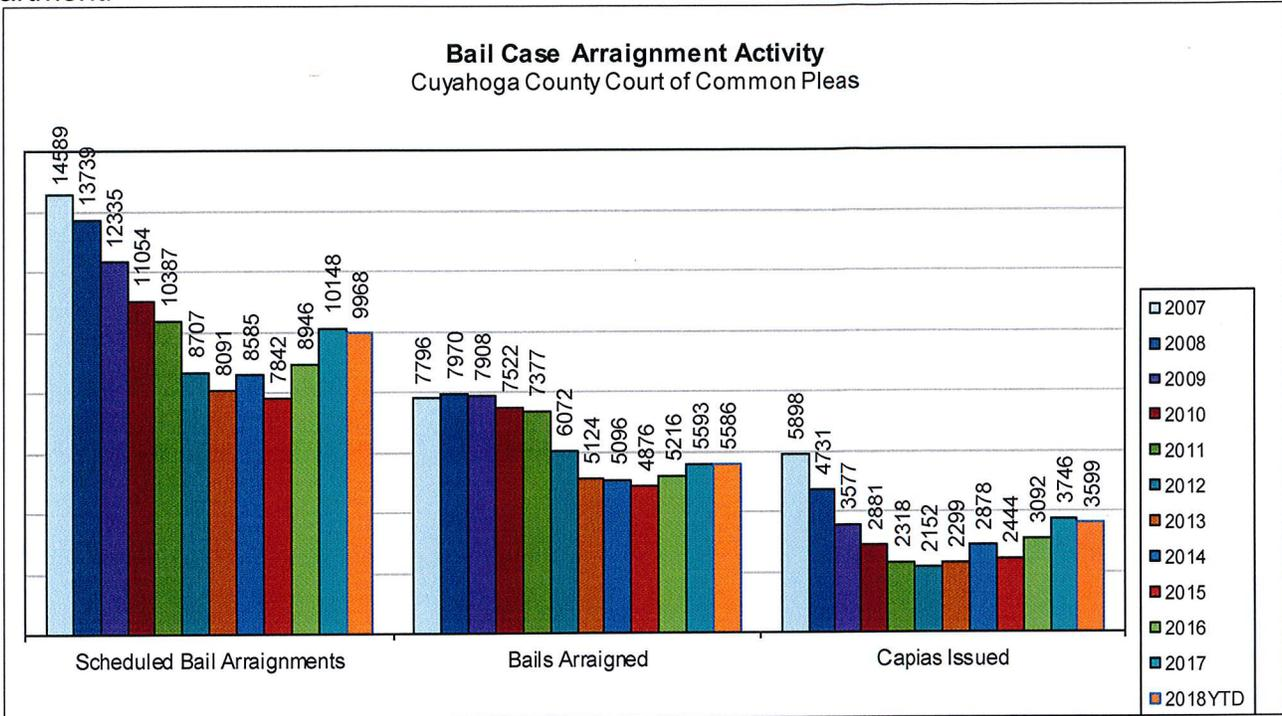
The following charts are reflective of Indictments and Informations filed with the Criminal Clerk of Courts from 2000. The source for this information was the Criminal Clerk's Office.



CUYAHOGA COUNTY COMMON PLEAS COURT

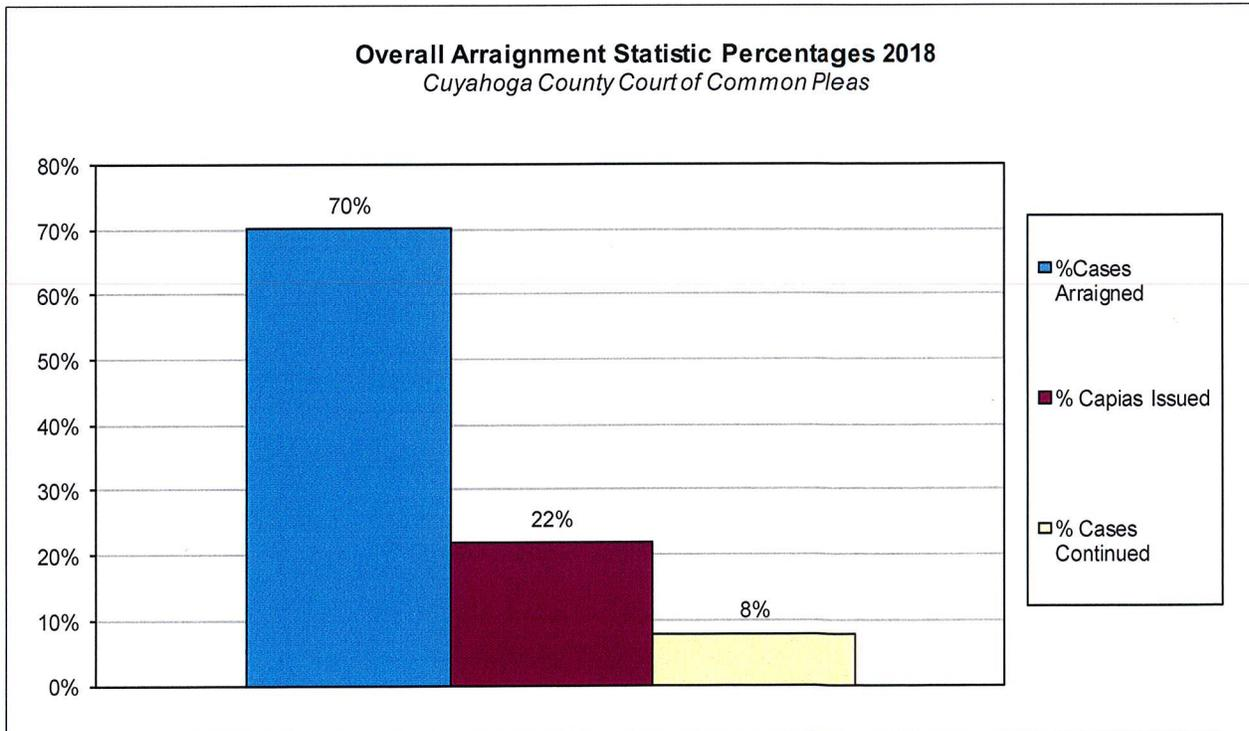
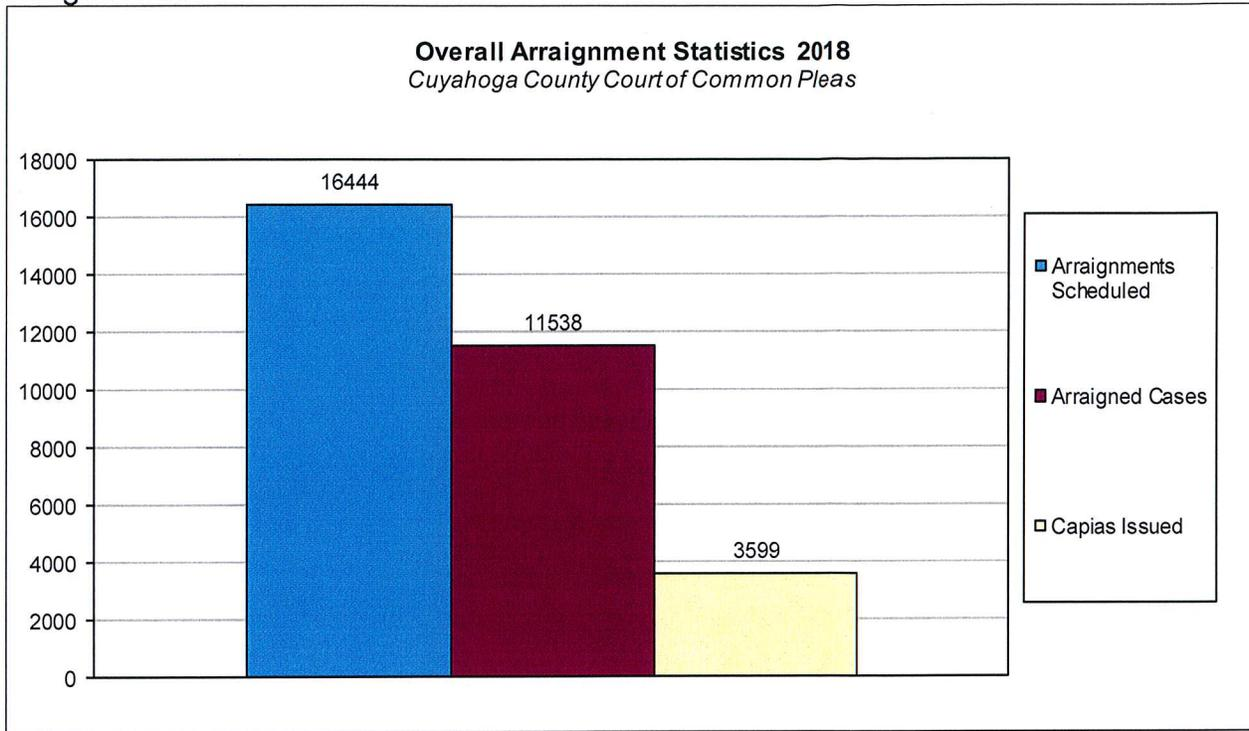
Bail Case Arraignment Activity

The following charts are reflective of arraignment activity where the defendant was not incarcerated at the time of arraignment. The source for this information was the Criminal Records Department.



Overall Arraignment Statistics

The arraignment statistics were provided by the Criminal Records Department. They are provided to give a representation of arraignment activity in the Court in 2018. These statistics include jail and non – jail arraignments.



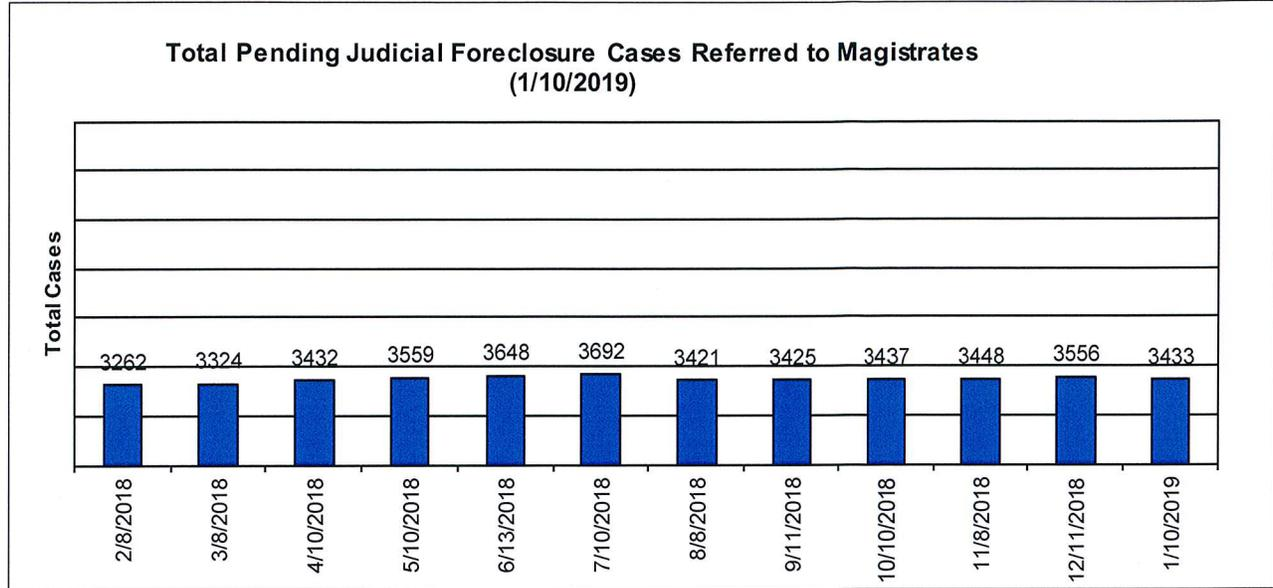
Judicial Foreclosure Statistics¹

¹ For clarification purposes, Foreclosure cases in this report are identified as Judicial Foreclosure filings (filing codes 1460 (Foreclosure Marsh. Of Lien), 1465(Tax Lien), 1466 (Tax Certificate), 1470 (Quiet Title), and 1480 (Partition)). These cases are different from Board of Revision Foreclosures, which are not reported here.

CUYAHOGA COUNTY COMMON PLEAS COURT

Total Pending Judicial Foreclosure Cases Referred to Magistrates

The following chart is a display of the total number of pending Judicial Foreclosure cases referred to the Magistrates on specific dates. The table below shows the number of these cases pending from each year since 2000.




	As of:	2/8/2018	3/8/2018	4/10/2018	5/10/2018	6/13/2018	7/10/2018	8/8/2018	9/11/2018	10/10/2018	11/8/2018	12/11/2018	1/10/2019
Year													
1992		1	1	1	1	1	1	1	1	1	1	0	0
2000		0	0	0	0	0	1	1	0	0	0	0	0
2001		0	0	0	0	0	0	0	0	0	0	0	0
2002		0	0	0	0	0	0	0	0	0	0	0	0
2003		0	0	0	0	0	0	0	0	0	0	0	0
2004		0	0	0	0	0	0	0	0	0	0	0	0
2005		0	0	0	0	1	1	1	1	1	1	1	1
2006		1	0	0	0	0	0	0	0	0	0	0	0
2007		1	1	0	0	0	0	0	0	0	0	0	0
2008		0	0	0	0	0	0	0	0	0	0	0	0
2009		1	1	2	2	1	2	2	2	2	2	2	2
2010		0	1	2	1	1	1	2	1	1	1	1	1
2011		2	3	3	3	3	2	2	3	3	3	3	3
2012		5	6	7	6	8	10	8	8	8	5	3	4
2013		3	5	4	3	4	5	6	6	5	5	4	4
2014		18	16	15	16	17	18	17	16	15	13	13	14
2015		62	59	43	37	34	36	31	31	27	27	25	25
2016		263	204	155	135	119	102	91	81	76	69	65	59
2017		2498	2149	1703	1390	1092	924	738	580	472	398	311	275
2018		407	878	1497	1965	2367	2589	2521	2695	2826	2923	3128	2969
2019													76
Total		3262	3324	3432	3559	3648	3692	3421	3425	3437	3448	3556	3433

CUYAHOGA COUNTY COMMON PLEAS COURT

Total Pending Tax Lien & Certificate Cases Referred to Magistrates

The following chart is a display of the number of pending tax Judicial Foreclosure cases referred to the Magistrates on specific dates. The table below shows the number of pending tax Judicial Foreclosure cases in each year since 2000.




	As of:	2/8/2018	3/8/2018	4/10/2018	5/10/2018	6/13/2018	7/10/2018	8/8/2018	9/11/2018	10/10/2018	11/8/2018	12/11/2018	1/10/2019
Year													
2000		0	0	0	0	0	0	0	0	0	0	0	0
2001		0	0	0	0	0	0	0	0	0	0	0	0
2002		0	0	0	0	0	0	0	0	0	0	0	0
2003		0	0	0	0	0	0	0	0	0	0	0	0
2004		0	0	0	0	0	0	0	0	0	0	0	0
2005		0	0	0	0	0	0	0	0	0	0	0	0
2006		1	0	0	0	0	0	0	0	0	0	0	0
2007		0	0	0	0	0	0	0	0	0	0	0	0
2008		0	0	0	0	0	0	0	0	0	0	0	0
2009		1	1	2	2	1	2	2	2	2	2	2	2
2010		0	1	1	1	0	0	0	0	0	0	0	0
2011		1	2	2	3	3	2	1	2	2	2	2	2
2012		3	4	5	4	5	6	6	6	6	4	3	3
2013		1	1	1	1	2	2	3	3	3	3	2	2
2014		5	4	4	5	4	5	5	5	4	4	4	4
2015		9	9	6	7	3	6	5	7	5	5	4	4
2016		31	21	14	14	12	11	11	9	9	8	9	10
2017		675	581	462	387	291	238	180	140	95	79	64	52
2018		9	232	512	790	1023	1101	1036	1143	1186	1224	1378	1235
2019													20
Total		736	856	1009	1214	1344	1373	1249	1317	1312	1331	1468	1334

CUYAHOGA COUNTY COMMON PLEAS COURT

Percentage of Pending Judicial Foreclosure Cases By Filing Year

The following chart is a representation of the total number of pending Judicial Foreclosure cases by filing year expressed as a percentage on a specific date. The table below is the supporting data for this chart.

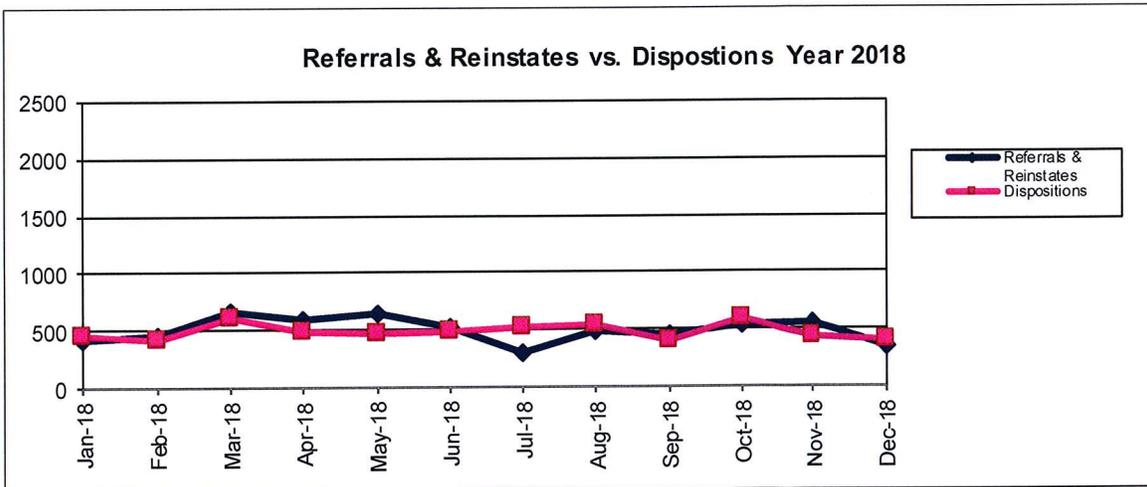
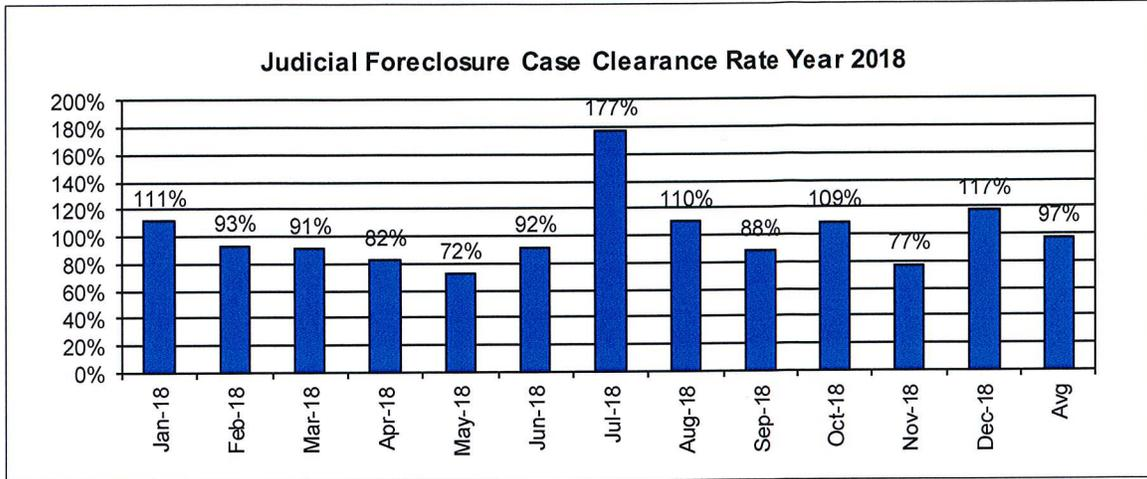


	As of:	1/10/2019	% of Total
Year			
1992		0	0.00%
2000		0	0.00%
2001		0	0.00%
2002		0	0.00%
2003		0	0.00%
2004		0	0.00%
2005		1	0.03%
2006		0	0.00%
2007		0	0.00%
2008		0	0.00%
2009		2	0.06%
2010		1	0.03%
2011		3	0.09%
2012		4	0.12%
2013		4	0.12%
2014		14	0.41%
2015		25	0.73%
2016		59	1.72%
2017		275	8.01%
2018		2969	86.48%
2019		76	2.21%
Total		3433	100.00%

CUYAHOGA COUNTY COMMON PLEAS COURT

Judicial Foreclosure Clearance Rate Year 2018

The Clearance Rate is the number of outgoing cases as a percentage of the number of incoming cases. Clearance rate measures whether the court is keeping up with its incoming caseload. If cases are not disposed in a timely manner, a backlog of cases awaiting disposition will grow. A Clearance Rate of 100% indicates that at least as many cases as have been filed, reopened, or reactivated in a period have been disposed.

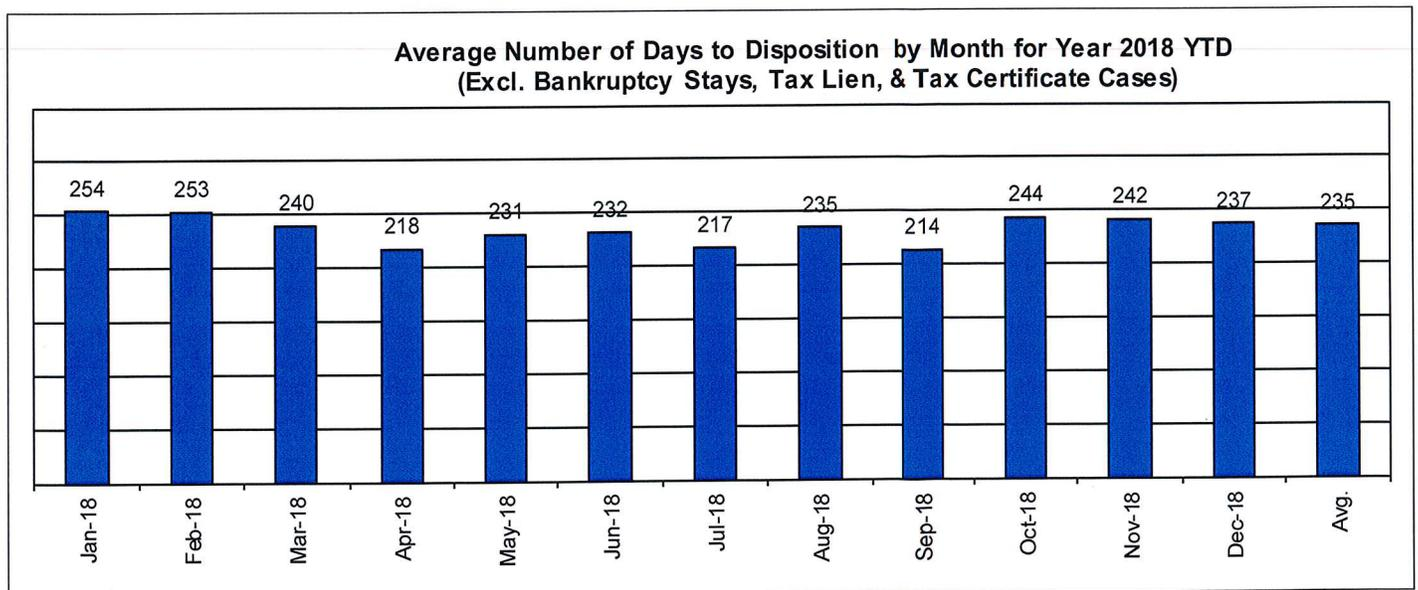
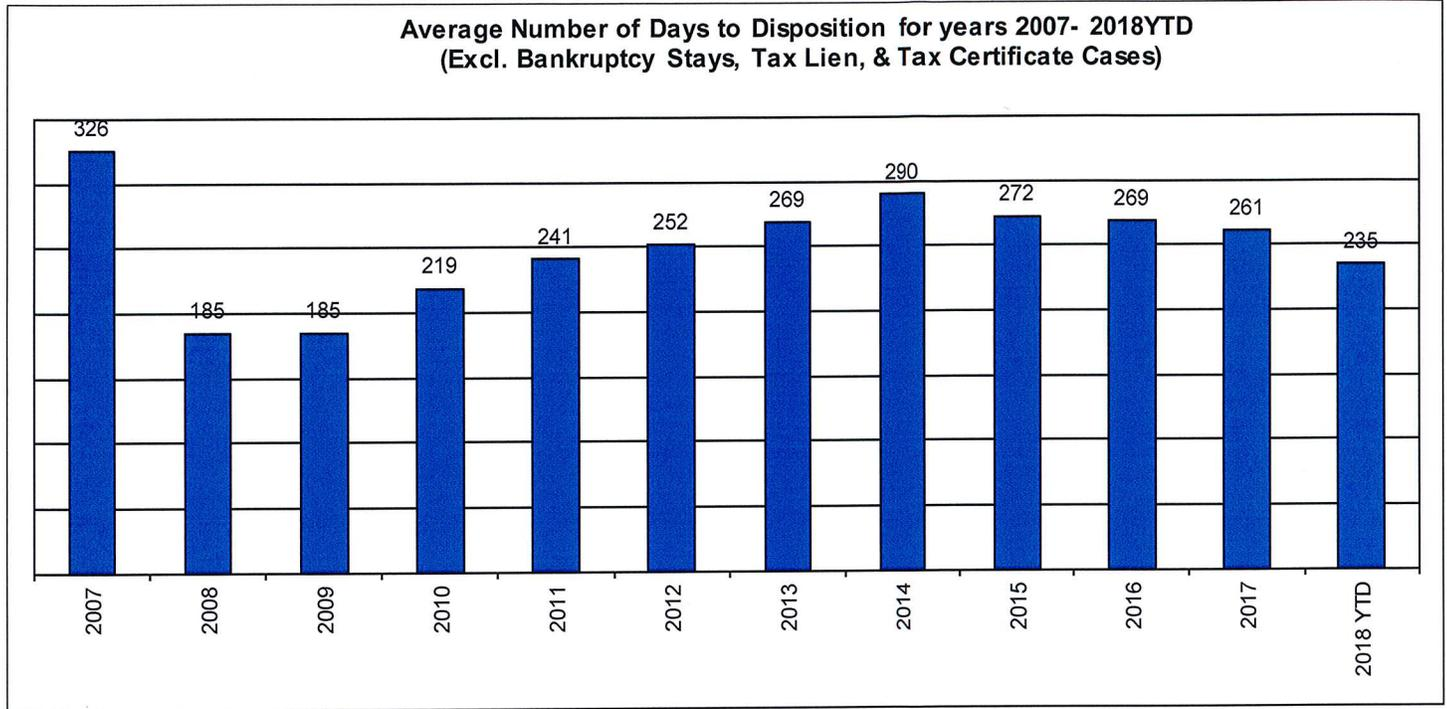


	Referrals & Reinstates	Dispositions	Clearance Rate
Jan-18	412	459	111%
Feb-18	454	422	93%
Mar-18	670	610	91%
Apr-18	588	483	82%
May-18	643	466	72%
Jun-18	527	484	92%
Jul-18	292	518	177%
Aug-18	490	539	110%
Sep-18	457	402	88%
Oct-18	543	594	109%
Nov-18	566	438	77%
Dec-18	350	411	117%
Avg	499	486	97%
Total	5992	5826	

CUYAHOGA COUNTY COMMON PLEAS COURT

Avg. Number of Days to Disp. (Excl. Bank. Stays & Tax Lien & Tax Cert.)

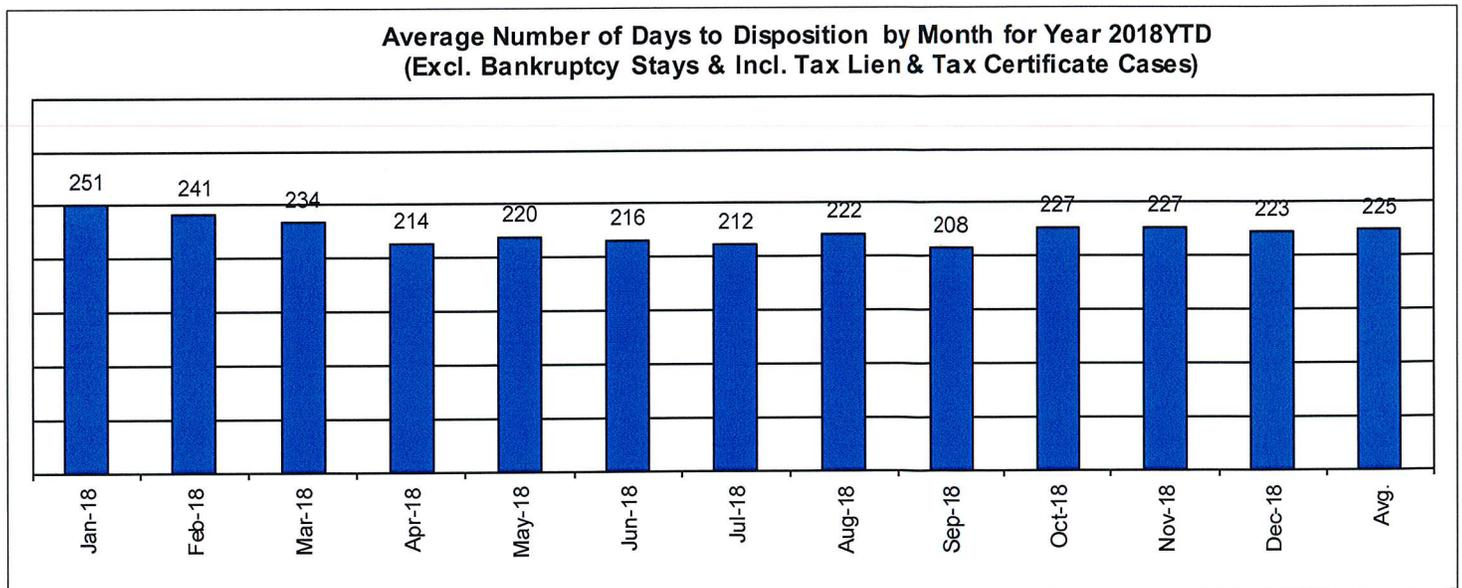
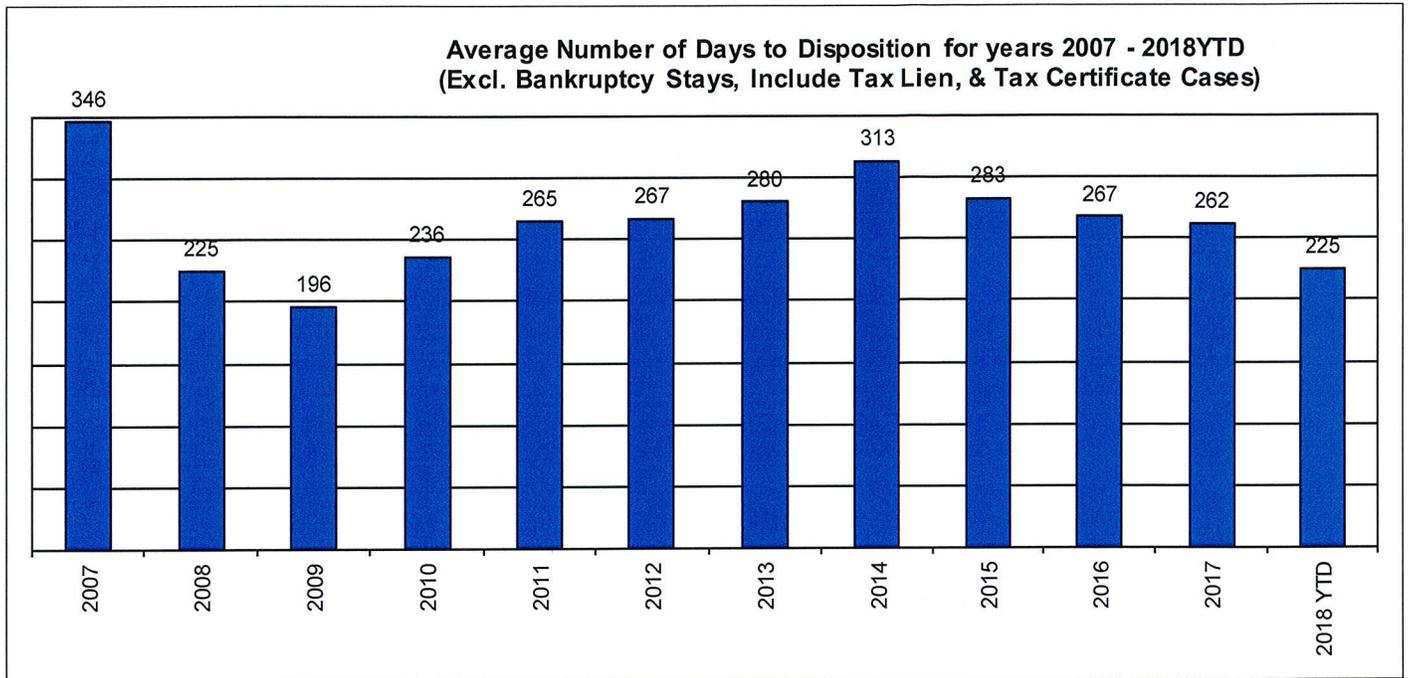
The average number of days to disposition is the number of days from filing to a final disposition entry being filed with the Clerk of Court. The data sample is based on all judicial foreclosure cases terminated by decree or dismissal (cases terminated by bankruptcy are not included) in a month. Each case is examined to determine the number of days between filing and termination with the periods that a case may have been in bankruptcy subtracted. Adding the total days of all of the cases minus bankruptcy periods and dividing by the total number of cases calculates the average. In the following chart, tax judicial foreclosure cases are excluded.



CUYAHOGA COUNTY COMMON PLEAS COURT

Avg. Number of Days to Disp. (Excl. Bank. Stays & Incl. Tax Lien & Tax Cert.)

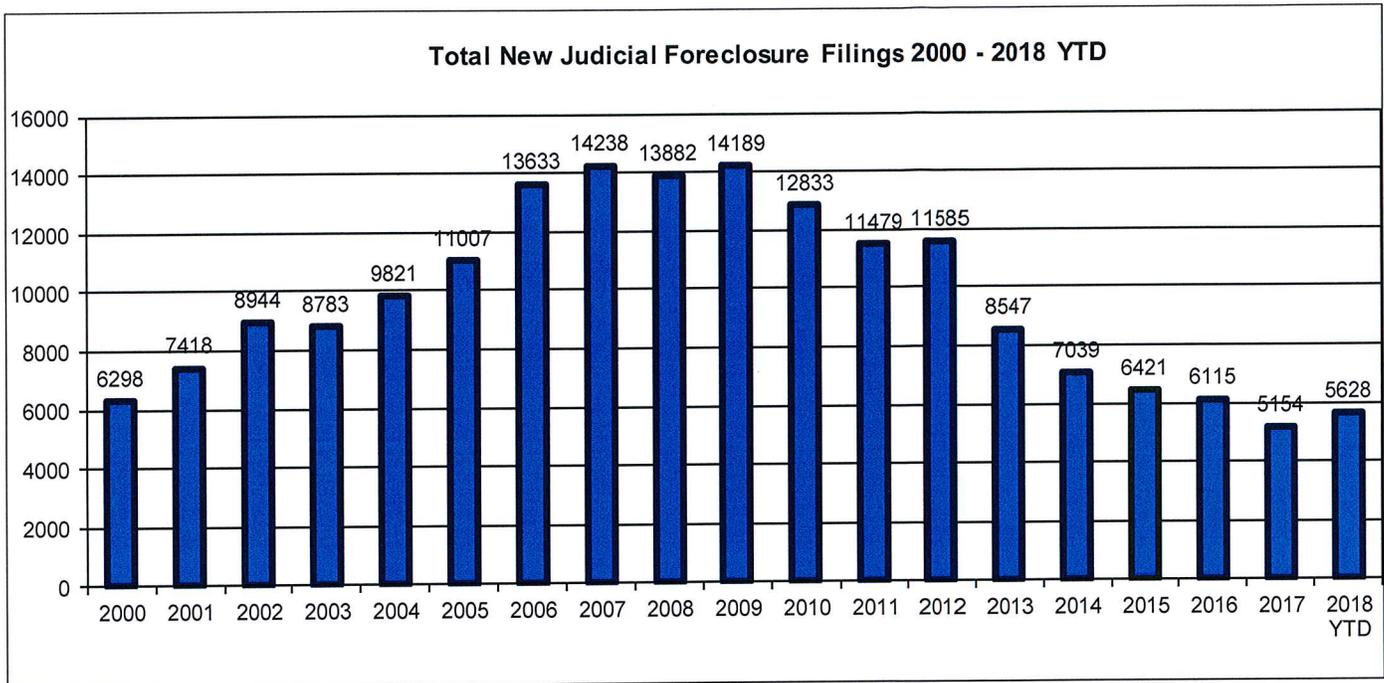
The average number of days to disposition is the number of days from filing to a final disposition entry being filed with the Clerk of Court. The data sample is based on all Judicial Foreclosure cases terminated by decree or dismissal (cases terminated by bankruptcy are not included) in a month. Each case is examined to determine the number of days between filing and termination with the periods that a case may have been in bankruptcy subtracted. Adding the total days of all of the cases minus bankruptcy periods and dividing by the total number of cases calculates the average. In the following chart, all types of Judicial Foreclosure cases are included.



Total New Judicial Foreclosure Filings

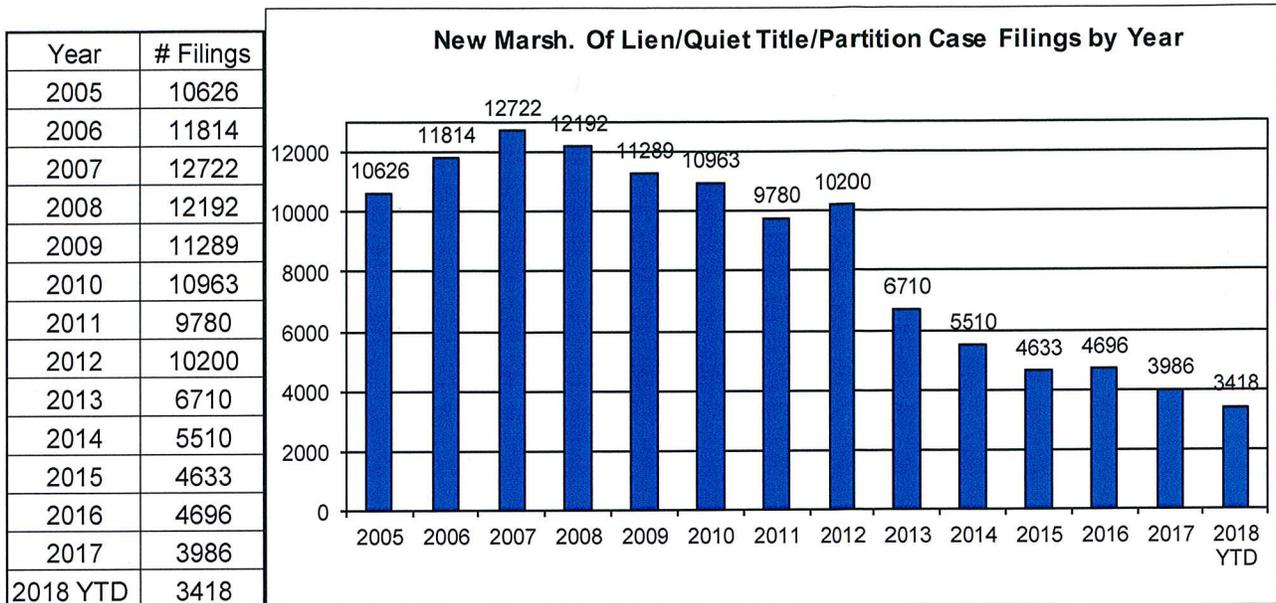
The following charts are provided as a historical view of new judicial foreclosure filings.

1. Total New Judicial Foreclosure Filings from 2000 – 2018 by year
2. Total New Marsh of Lien/Quiet Title/Partition Filings from 2005 – 2018 by month
3. Total New Tax Lien & Tax Certificate Filings for 2005 – 2018 by month
4. Total New Judicial Foreclosure Filings from 2005 – 2018 by month

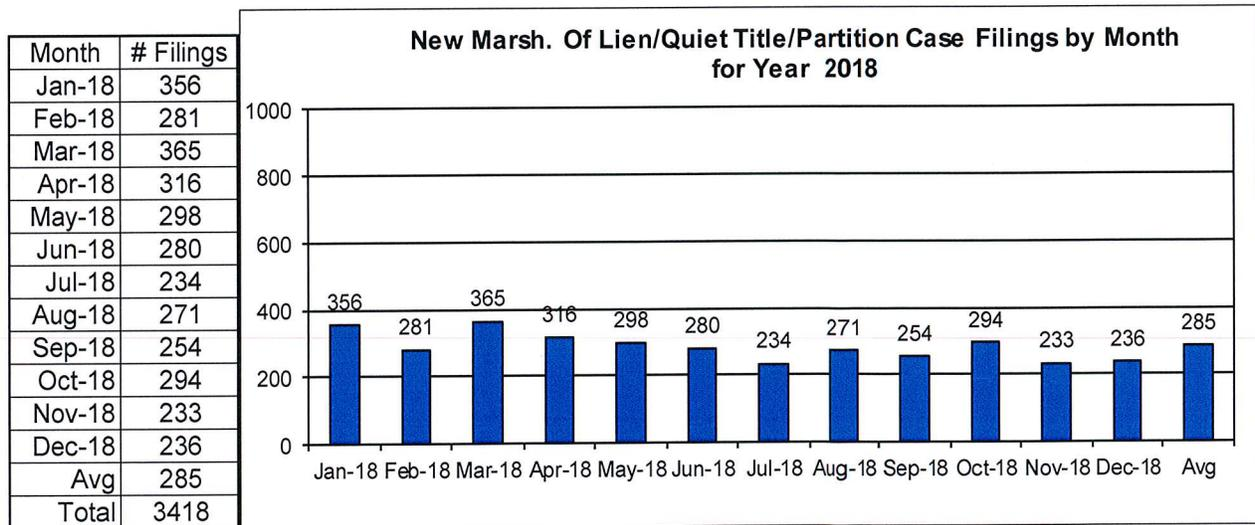


CUYAHOGA COUNTY COMMON PLEAS COURT

New Marsh of Lien/Quiet Title/Partition Case Filings for Years 2005 – 2018 YTD

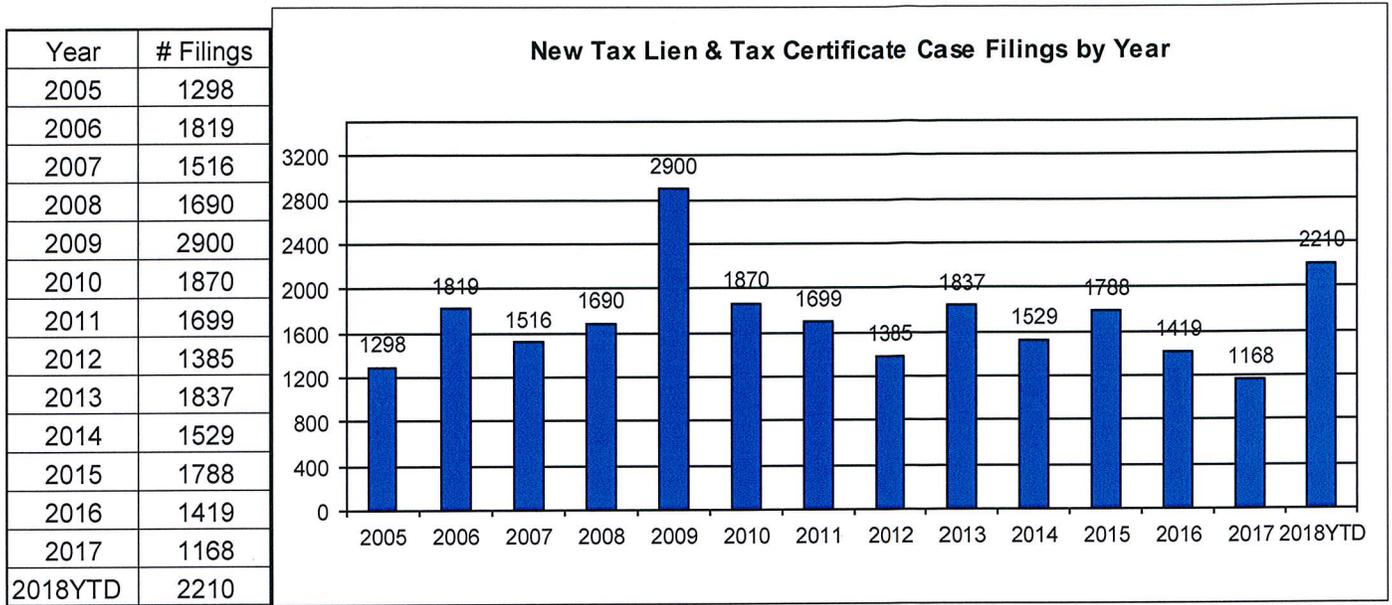


New Marsh of Lien/Quiet Title/Partition Case Filings by month for 2018 YTD

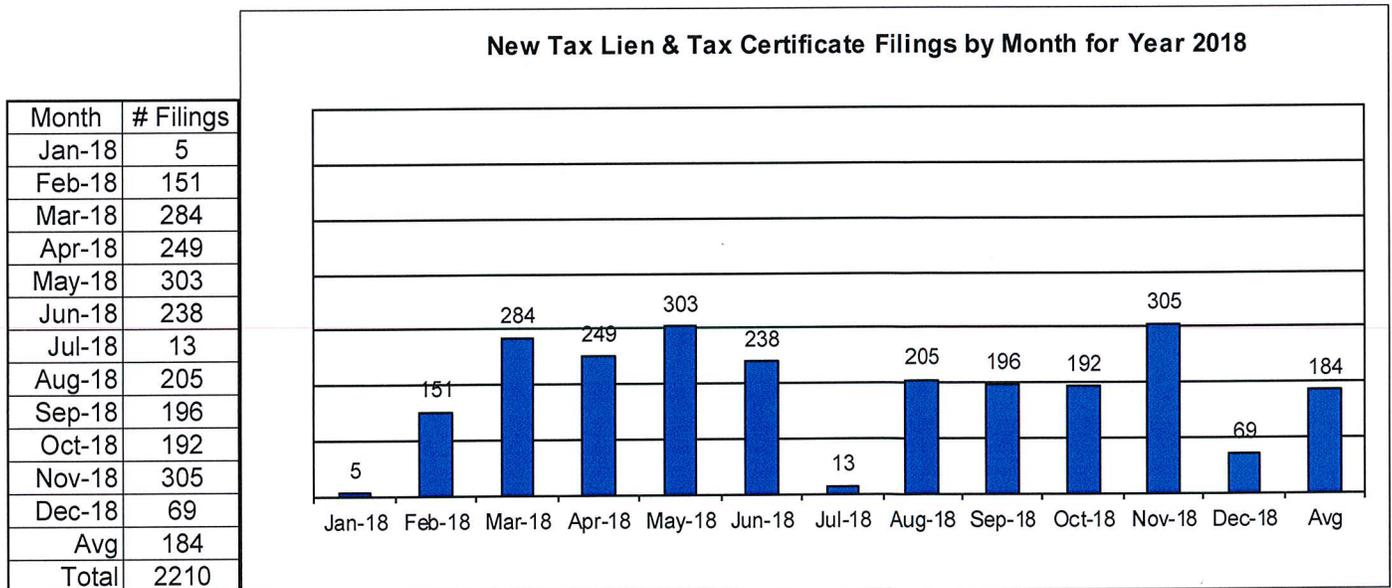


CUYAHOGA COUNTY COMMON PLEAS COURT

New Tax Lien & Certificate Filings for Years 2005 – 2018 YTD



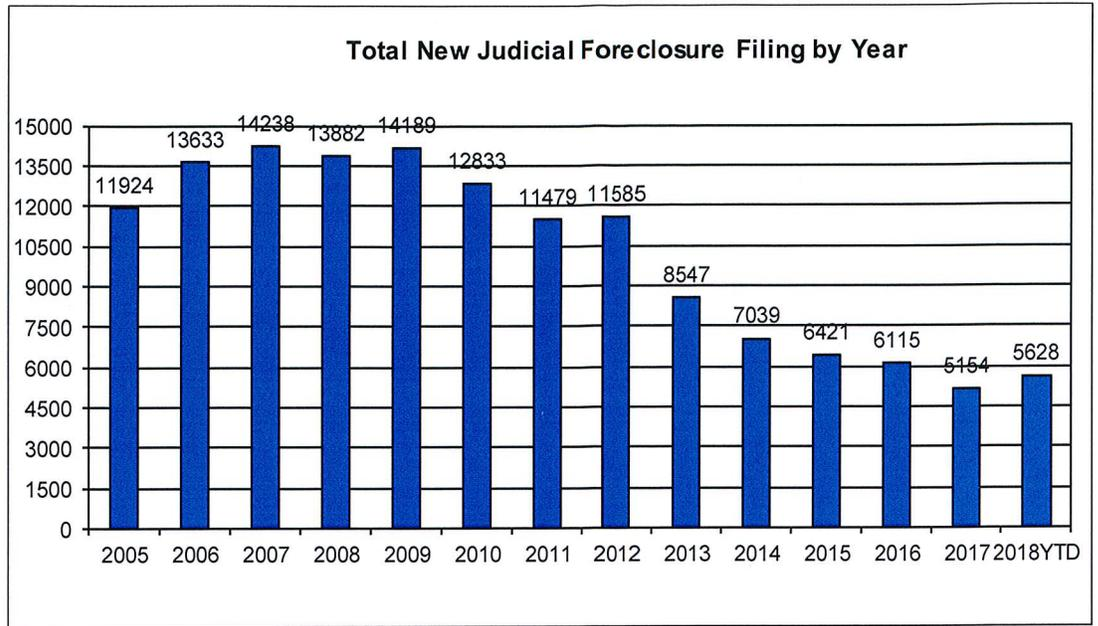
New Tax Lien & Certificate Filings by Month for Year 2018 YTD



CUYAHOGA COUNTY COMMON PLEAS COURT

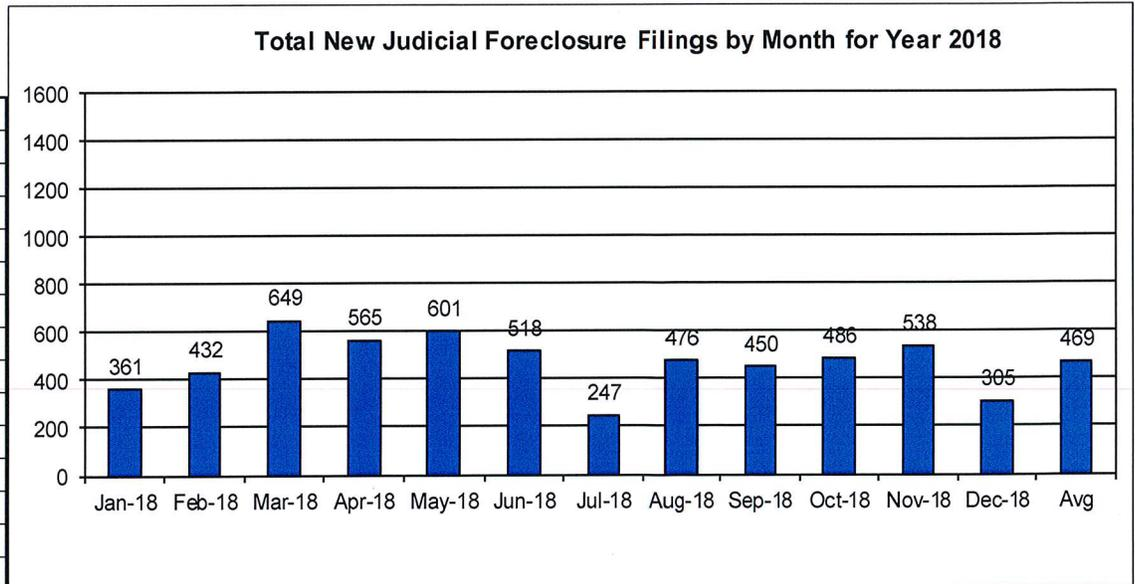
Total New Judicial Foreclosure Filings Years 2005 – 2018 YTD

Year	# Filings
2005	11924
2006	13633
2007	14238
2008	13882
2009	14189
2010	12833
2011	11479
2012	11585
2013	8547
2014	7039
2015	6421
2016	6115
2017	5154
2018 YTD	5628



Total New Judicial Foreclosure Filings by Month for Year 2018 YTD

Month	# Filings
Jan-18	361
Feb-18	432
Mar-18	649
Apr-18	565
May-18	601
Jun-18	518
Jul-18	247
Aug-18	476
Sep-18	450
Oct-18	486
Nov-18	538
Dec-18	305
Avg	469
Total	5628



Magistrate's Monthly Reports

The Magistrates' Monthly Report consists of 5 reports. Below is a description of each.

Magistrate's Monthly Supplemental Journal Entry Report (R415)

Retrieves total number of supplemental entries and Decrees of Confirmation of Sheriff's sale created during a specific period. A supplemental entry is any journal created by a magistrate, which does not close out a case. For example, any magistrate's order (MG) setting a hearing, any journal entry (JE) ruling on a motion, journals confirming Sheriff's sales, etc.).

Magistrate's Full Disposition Count by Magistrate Report (R413)

Retrieves total number of cases disposed of during a specific period. The dispositions are grouped by Magistrate and then broken down by the type of disposition (i. e. Default, Dismissed with Prejudice, Dismissed without Prejudice, etc.) This report can be printed three different ways. Including tax cases (Full Dispositions), excluding tax cases (Non-Tax Dispositions), and Tax cases only (Tax Dispositions).

Magistrate's Monthly Cases Referred/Reinstated Report (R418)

Retrieves newly filed cases referred to the Magistrates Dept. and cases previously disposed by the Magistrates Dept. that are reinstated and re-referred to the magistrates. The cases are separated by Tax (filing code 1465; Tax Judicial Foreclosure & 1466; Tax Certificate Judicial Foreclosure) and Non-Tax (1460; Judicial Foreclosure Marsh. Of Lien, 1480; Partition, 1470; Quiet Title, misc. (i. e. 1391; Contract Other, etc.).

Magistrate's Monthly Hearing Totals Report (R3146)

Retrieves total number of hearings held during one month. The hearings are grouped by Magistrate and then broken down by what type hearing was held (i. e. Default, Pretrial, etc.).

Magistrate's Monthly Case Load Report (R3147)

Retrieves individual caseload totals for individual magistrates during a specific period. The cases are grouped by magistrate and then broken down by case type (i. e. tax judicial foreclosure, tax certificate judicial foreclosure and non-tax judicial foreclosure).

CUYAHOGA COUNTY COURT OF COMMON PLEAS

DATE: 01/10/2019
TIME: 7:43 AM

OFFICE OF THE MAGISTRATES
MAGISTRATE'S MONTHLY SUPPLEMENTALS BY CASE
REPORTING PERIOD: DECEMBER 2018

PAGE: 1
CMSR415D

SUPPLEMENTALS

AUGUSTYN	120
BAKER	272
BUCHA	198
DAY	221
DYKE	221
GONZALEZ	102
HIPPLEY	179
JACKSON	157
KLEIN	176
LUCAS	150
VOZAR	0
WEISS	102
UNACCOUNTED FOR	0

TOTAL 1898

CONFIRMATIONS

TOTAL 2

CUYAHOGA COUNTY COURT OF COMMON PLEAS

OFFICE OF THE MAGISTRATES

Full Disposition Count by Magistrate

REPORTING PERIOD: FROM 12/01/2018 TO 12/31/2018

DATE: 01/10/2019

TIME: 7:44 AM

PAGE: 1

CMSR413

MagID	Dispose Type	Tax Cert.	Tax Treas.	Total
KCA	Bank	0	1	1
	Def	1	0	10
	Dism	1	2	16
	Ref. Vacate	0	0	0
	Court Trial	0	0	0
	Other	0	9	9
	MAG'S TOTAL		2	12

Decrees	261
Defaults	109
Other	150
Court Trial	2
Dismissals	129
Bankruptcy	21
Ref. Vacated	0
Grand Total	411

GDB	Bank	1	0	2
	Def	0	0	18
	Dism	0	0	8
	Ref. Vacate	0	0	0
	Court Trial	0	0	0
	Other	0	14	19
	MAG'S TOTAL		1	14

SMB	Bank	0	1	2
	Def	0	0	6
	Dism	0	0	4
	Ref. Vacate	0	0	0
	Court Trial	0	0	1
	Other	0	6	10
	MAG'S TOTAL		0	7

CED	Bank	0	0	2
	Def	0	0	7
	Dism	2	0	12
	Ref. Vacate	0	0	0
	Court Trial	0	0	0
	Other	0	12	12
	MAG'S TOTAL		2	12

JTD	Bank	0	2	3
	Def	2	0	13
	Dism	0	3	15
	Ref. Vacate	0	0	0
	Court Trial	0	0	0
	Other	0	19	20
	MAG'S TOTAL		2	24

TG	Bank	0	1	1
	Def	0	0	17
	Dism	0	0	3
	Ref. Vacate	0	0	0
	Court Trial	0	0	0
	Other	0	12	16
	MAG'S TOTAL		0	13

KH	Bank	0	0	0
	Def	0	0	15
	Dism	1	2	15
	Ref. Vacate	0	0	0
	Court Trial	0	0	0
	Other	0	23	26
	MAG'S TOTAL		1	25

ARJ	Bank	0	0	3
	Def	1	0	8
	Dism	2	1	13

CUYAHOGA COUNTY COURT OF COMMON PLEAS

OFFICE OF THE MAGISTRATES

Full Disposition Count by Magistrate

REPORTING PERIOD: FROM 12/01/2018 TO 12/31/2018

DATE: 01/10/2019

TIME: 7:44 AM

PAGE: 2

CMSR413

MagID	Dispose Type	Tax Cert.	Tax Treas.	Total
	Ref. Vacate	0	0	0
	Court Trial	0	0	0
	Other	0	5	11
	<u>MAG'S TOTAL</u>	3	6	<u>35</u>
<hr/>				
MK				
	Bank	1	0	2
	Def	0	0	5
	Dism	2	2	14
	Ref. Vacate	0	0	0
	Court Trial	0	0	1
	Other	0	6	7
	<u>MAG'S TOTAL</u>	3	8	<u>29</u>
<hr/>				
PL				
	Bank	0	1	2
	Def	0	0	0
	Dism	0	2	20
	Ref. Vacate	0	0	0
	Court Trial	0	0	0
	Other	0	0	2
	<u>MAG'S TOTAL</u>	0	3	<u>24</u>
<hr/>				
TJV				
	Bank	0	0	0
	Def	0	0	0
	Dism	2	0	5
	Ref. Vacate	0	0	0
	Court Trial	0	0	0
	Other	0	0	0
	<u>MAG'S TOTAL</u>	2	0	<u>5</u>
<hr/>				
CW				
	Bank	0	1	3
	Def	0	0	10
	Dism	0	0	4
	Ref. Vacate	0	0	0
	Court Trial	0	0	0
	Other	0	13	18
	<u>MAG'S TOTAL</u>	0	14	<u>35</u>

CUYAHOGA COUNTY COURT OF COMMON PLEAS

DATE: 01/10/2019
 TIME: 07:44 AM

OFFICE OF THE MAGISTRATES
 MAGISTRATE'S MONTHLY REF/REIN CASES
 FROM 12/01/2018 TO 12/31/2018

CMSR418

MAGISTRATE	NEW REFERRALS				REINSTATED			
	Tax Treas.	Tax Cert.	Non-Tax	Total	Tax Treas.	Tax Cert.	Non-Tax	Total
<u>AUGUSTYN/KEVIN/C</u>	6	0	19	25	0	1	1	2
<u>BAKER/GAIL/D</u>	7	0	18	25	0	0	1	1
<u>BUCHA/STEPHEN/M</u>	5	0	14	19	0	0	1	1
<u>DAY/CHRISTOPHER/E</u>	8	0	17	25	0	0	0	0
<u>DYKE/JOHN/T</u>	4	0	32	36	0	0	1	1
<u>GONZALEZ/TRACEY/</u>	15	0	16	31	0	0	0	0
<u>HIPPLEY/KEVIN/</u>	10	0	22	32	0	0	4	4
<u>JACKSON/AMY/R</u>	9	0	23	32	0	0	3	3
<u>KLEIN/MONICA/</u>	4	0	17	21	0	0	0	0
<u>LUCAS/PAUL/</u>	8	0	19	27	0	0	1	1
<u>VOZAR/THOMAS/J</u>	8	0	25	33	0	0	2	2
<u>WEISS/CAROL/</u>	5	0	23	28	0	0	1	1
TOTAL	89	0	245	334	0	1	15	16
COMBINED TOTAL	350							

CUYAHOGA COUNTY COURT OF COMMON PLEAS

OFFICE OF THE MAGISTRATES MAG MONTHLY HEARING TOTALS Reporting Period: December 2018

DATE: 01/10/2019
TIME: 07:44 AM

PAGE: 1
CMSR3146

Monthly Hearing Total 311

AUGUSTYN
 Default Hearings 8
 Tax Hearings 11
 Pretrials 11

 TOTAL: 30

BAKER
 Default Hearings 16
 Tax Hearings 4
 Pretrials 4

 TOTAL: 24

BUCHA
 Default Hearings 7
 Tax Hearings 11
 Pretrials 18

 TOTAL: 36

DAY
 Default Hearings 14
 Tax Hearings 11
 Pretrials 4

 TOTAL: 29

DYKE
 Default Hearings 5
 Tax Hearings 8
 Pretrials 7

 TOTAL: 20

GONZALEZ
 Default Hearings 13
 Tax Hearings 10
 Pretrials 4

 TOTAL: 27

JACKSON
 Default Hearings 10
 Tax Hearings 15
 Pretrials 17

 TOTAL: 42

KLEIN
 Default Hearings 13
 Tax Hearings 17
 Pretrials 3

 TOTAL: 33

LUCAS
 Default Hearings 2
 Tax Hearings 22
 Pretrials 8

 TOTAL: 32

WEISS
 Default Hearings 14
 Tax Hearings 20
 Pretrials 4

 TOTAL: 38

CUYAHOGA COUNTY COURT OF COMMON PLEAS

OFFICE OF THE MAGISTRATES

MAG MONTHLY HEARING TOTALS

Reporting Period: December 2018

DATE: 01/10/2019
TIME: 07:44 AM

PAGE: 2
CMSR3146

TOTAL: 38

CUYAHOGA COUNTY COURT OF COMMON PLEAS

DATE: 01/10/2019
 TIME: 7:45 AM

Office of the Magistrates
 Magistrate's Monthly Case Load
 MONTH: DECEMBER 2018

PAGE: 1
 CMSR3147

Magistrate Name	Non Tax Total	Tax Cert.	Tax Treas.	Total Tax	Total Cases
AUGUSTYN	101	8	68	76	177
BAKER	165	16	103	119	284
BUCHA	83	7	61	68	151
DAY	120	15	76	91	211
DYKE	145	8	64	72	217
GONZALEZ	163	15	119	134	297
HIPPLEY	184	18	118	136	320
JACKSON	186	12	125	137	323
KLEIN	154	12	114	126	280
LUCAS	225	15	172	187	412
VOZAR	83	9	58	67	150
WEISS	207	15	134	149	356
Non Tax Total:	1816	Cert.Tax Total: 150	Tax Treas. Total: 1212	Total Tax: 1362	Total Cases: 3178

Report CMSR1062 - Judicial Foreclosure Statistics by Judge

Report CMSR1062 provides a list of judicial foreclosure case activity for each Judge. The report identifies how many cases were pending at the beginning of the period. The new cases filed and cases that were transferred in or reactivated are added to the number pending at the beginning of the period. It then shows the type and number of terminations for the period. The total terminations are subtracted from the total pending which provides the pending at the end of the period.

CUYAHOGA COUNTY COURT OF COMMON PLEAS

DATE: 01/10/2019
TIME: 07:42 AM

Foreclosure Statistics by Judge
Reporting Period: December 2018

PAGE: 1
CMSR1062

Judge

AMBROSE, DICK							
Pending at Beg of Period			New Cases Filed		Cases Transferred In / Reactivated		Total
	79		6		3		88
Terminations							
	Bankruptcy	Default	RefVacated	Court Trial	Dismiss	Other	Total
	0	2	0	0	6	5	13
	Total Pending at End of Period						75

BARKER, PAMELA A							
Pending at Beg of Period			New Cases Filed		Cases Transferred In / Reactivated		Total
	125		1		2		128
Terminations							
	Bankruptcy	Default	RefVacated	Court Trial	Dismiss	Other	Total
	1	0	0	0	9	0	10
	Total Pending at End of Period						118

BURNSIDE, JANET R							
Pending at Beg of Period			New Cases Filed		Cases Transferred In / Reactivated		Total
	96		9		5		110
Terminations							
	Bankruptcy	Default	RefVacated	Court Trial	Dismiss	Other	Total
	2	1	0	0	5	1	9
	Total Pending at End of Period						101

CALABRESE, DEENA R							
Pending at Beg of Period			New Cases Filed		Cases Transferred In / Reactivated		Total
	108		4		6		118
Terminations							
	Bankruptcy	Default	RefVacated	Court Trial	Dismiss	Other	Total
	0	0	0	1	6	1	8
	Total Pending at End of Period						110

CLANCY, MAUREEN							
Pending at Beg of Period			New Cases Filed		Cases Transferred In / Reactivated		Total
	87		5		3		95
Terminations							
	Bankruptcy	Default	RefVacated	Court Trial	Dismiss	Other	Total
	0	8	0	0	0	5	13
	Total Pending at End of Period						82

COLLIER-WILLIAMS, CASSANDRA							
Pending at Beg of Period			New Cases Filed		Cases Transferred In / Reactivated		Total
	101		7		1		109
Terminations							
	Bankruptcy	Default	RefVacated	Court Trial	Dismiss	Other	Total
	1	3	0	0	2	3	9
	Total Pending at End of Period						100

CORRIGAN, BRIAN J							
Pending at Beg of Period			New Cases Filed		Cases Transferred In / Reactivated		Total
	103		10		2		115
Terminations							
	Bankruptcy	Default	RefVacated	Court Trial	Dismiss	Other	Total
	0	4	0	0	1	8	13
	Total Pending at End of Period						102

CORRIGAN, PETER J

CUYAHOGA COUNTY COURT OF COMMON PLEAS

DATE: 01/10/2019
TIME: 07:42 AM

Foreclosure Statistics by Judge
Reporting Period: December 2018

PAGE: 2
CMSR1062

Judge

Pending at Beg of Period		New Cases Filed		Cases Transferred In / Reactivated			Total
67		12		2			81
Terminations	Bankruptcy	Default	RefVacated	Court Trial	Dismiss	Other	Total
	1	4	0	0	4	7	16
Total Pending at End of Period							65
<hr/>							
Pending at Beg of Period		New Cases Filed		Cases Transferred In / Reactivated			Total
108		8		1			117
Terminations	Bankruptcy	Default	RefVacated	Court Trial	Dismiss	Other	Total
	0	6	0	0	4	15	25
Total Pending at End of Period							92
<hr/>							
Pending at Beg of Period		New Cases Filed		Cases Transferred In / Reactivated			Total
88		4		0			92
Terminations	Bankruptcy	Default	RefVacated	Court Trial	Dismiss	Other	Total
	2	2	0	0	5	5	14
Total Pending at End of Period							78
<hr/>							
Pending at Beg of Period		New Cases Filed		Cases Transferred In / Reactivated			Total
119		13		3			135
Terminations	Bankruptcy	Default	RefVacated	Court Trial	Dismiss	Other	Total
	0	6	0	0	9	12	27
Total Pending at End of Period							108
<hr/>							
Pending at Beg of Period		New Cases Filed		Cases Transferred In / Reactivated			Total
94		13		1			108
Terminations	Bankruptcy	Default	RefVacated	Court Trial	Dismiss	Other	Total
	0	4	0	0	2	9	15
Total Pending at End of Period							93
<hr/>							
Pending at Beg of Period		New Cases Filed		Cases Transferred In / Reactivated			Total
130		13		1			144
Terminations	Bankruptcy	Default	RefVacated	Court Trial	Dismiss	Other	Total
	0	2	0	0	1	12	15
Total Pending at End of Period							129
<hr/>							
Pending at Beg of Period		New Cases Filed		Cases Transferred In / Reactivated			Total
75		11		3			89
Terminations	Bankruptcy	Default	RefVacated	Court Trial	Dismiss	Other	Total
	1	1	0	0	4	3	9
Total Pending at End of Period							80

GALLAGHER, KELLY ANN

CUYAHOGA COUNTY COURT OF COMMON PLEAS

DATE: 01/10/2019
TIME: 07:42 AM

Foreclosure Statistics by Judge
Reporting Period: December 2018

PAGE: 3
CMSR1062

Judge

Pending at Beg of Period		New Cases Filed		Cases Transferred In / Reactivated		Total
114		4		2		120
Terminations						
Bankruptcy	Default	RefVacated	Court Trial	Dismiss	Other	Total
0	7	0	0	1	7	15
Total Pending at End of Period						105

GALLAGHER, SHANNON M

Pending at Beg of Period		New Cases Filed		Cases Transferred In / Reactivated		Total
137		11		5		153
Terminations						
Bankruptcy	Default	RefVacated	Court Trial	Dismiss	Other	Total
0	0	0	0	6	2	8
Total Pending at End of Period						145

GAUL, DANIEL

Pending at Beg of Period		New Cases Filed		Cases Transferred In / Reactivated		Total
116		13		4		133
Terminations						
Bankruptcy	Default	RefVacated	Court Trial	Dismiss	Other	Total
1	6	0	0	5	5	17
Total Pending at End of Period						116

JACKSON, MICHAEL E

Pending at Beg of Period		New Cases Filed		Cases Transferred In / Reactivated		Total
100		15		2		117
Terminations						
Bankruptcy	Default	RefVacated	Court Trial	Dismiss	Other	Total
1	5	0	0	1	4	11
Total Pending at End of Period						106

MATIA, DAVID T

Pending at Beg of Period		New Cases Filed		Cases Transferred In / Reactivated		Total
89		5		5		99
Terminations						
Bankruptcy	Default	RefVacated	Court Trial	Dismiss	Other	Total
1	7	0	0	1	5	14
Total Pending at End of Period						85

MCCLELLAND, ROBERT C

Pending at Beg of Period		New Cases Filed		Cases Transferred In / Reactivated		Total
82		12		4		98
Terminations						
Bankruptcy	Default	RefVacated	Court Trial	Dismiss	Other	Total
0	3	0	0	7	5	15
Total Pending at End of Period						83

MCCORMICK, TIMOTHY

Pending at Beg of Period		New Cases Filed		Cases Transferred In / Reactivated		Total
92		8		4		104
Terminations						
Bankruptcy	Default	RefVacated	Court Trial	Dismiss	Other	Total
1	6	0	0	8	4	19
Total Pending at End of Period						85

MCDONNELL, NANCY R

CUYAHOGA COUNTY COURT OF COMMON PLEAS

DATE: 01/10/2019
TIME: 07:42 AM

Foreclosure Statistics by Judge
Reporting Period: December 2018

PAGE: 4
CMSR1062

Judge

Pending at Beg of Period		New Cases Filed		Cases Transferred In / Reactivated			Total
109		10		1			120
Terminations							
Bankruptcy	Default	RefVacated	Court Trial	Dismiss	Other		Total
2	3	0	0	1	3		9
Total Pending at End of Period							111

MIDAY, SHERRIE

Pending at Beg of Period		New Cases Filed		Cases Transferred In / Reactivated			Total
102		8		5			115
Terminations							
Bankruptcy	Default	RefVacated	Court Trial	Dismiss	Other		Total
1	1	0	0	4	8		14
Total Pending at End of Period							101

O'DONNELL, JOHN P

Pending at Beg of Period		New Cases Filed		Cases Transferred In / Reactivated			Total
64		5		2			71
Terminations							
Bankruptcy	Default	RefVacated	Court Trial	Dismiss	Other		Total
0	4	0	0	1	5		10
Total Pending at End of Period							61

RUSSO, JOHN J

Pending at Beg of Period		New Cases Filed		Cases Transferred In / Reactivated			Total
50		3		3			56
Terminations							
Bankruptcy	Default	RefVacated	Court Trial	Dismiss	Other		Total
0	3	0	0	2	3		8
Total Pending at End of Period							48

RUSSO, JOSEPH D

Pending at Beg of Period		New Cases Filed		Cases Transferred In / Reactivated			Total
95		10		3			108
Terminations							
Bankruptcy	Default	RefVacated	Court Trial	Dismiss	Other		Total
1	3	0	0	4	4		12
Total Pending at End of Period							96

RUSSO, MICHAEL J

Pending at Beg of Period		New Cases Filed		Cases Transferred In / Reactivated			Total
101		9		0			110
Terminations							
Bankruptcy	Default	RefVacated	Court Trial	Dismiss	Other		Total
0	3	0	0	4	3		10
Total Pending at End of Period							100

RUSSO, NANCY MARGARET

Pending at Beg of Period		New Cases Filed		Cases Transferred In / Reactivated			Total
72		9		2			83
Terminations							
Bankruptcy	Default	RefVacated	Court Trial	Dismiss	Other		Total
1	4	0	0	6	5		16
Total Pending at End of Period							67

SAFFOLD, SHIRLEY STRICKLAND

CUYAHOGA COUNTY COURT OF COMMON PLEAS

DATE: 01/10/2019
TIME: 07:42 AM

Foreclosure Statistics by Judge Reporting Period: December 2018

PAGE: 5
CMSR1062

Judge							
	Pending at Beg of Period	New Cases Filed		Cases Transferred In / Reactivated			Total
	97		11		5		113
Terminations	Bankruptcy	Default	RefVacated	Court Trial	Dismiss	Other	Total
	1	1	0	0	2	4	8
Total Pending at End of Period							105
SHAUGHNESSY, MICHAEL P							
	Pending at Beg of Period	New Cases Filed		Cases Transferred In / Reactivated			Total
	126		10		3		139
Terminations	Bankruptcy	Default	RefVacated	Court Trial	Dismiss	Other	Total
	0	0	0	0	3	2	5
Total Pending at End of Period							134
SHEEHAN, BRENDAN J							
	Pending at Beg of Period	New Cases Filed		Cases Transferred In / Reactivated			Total
	78		12		4		94
Terminations	Bankruptcy	Default	RefVacated	Court Trial	Dismiss	Other	Total
	0	2	0	0	2	5	9
Total Pending at End of Period							85
SUTULA, JOHN D							
	Pending at Beg of Period	New Cases Filed		Cases Transferred In / Reactivated			Total
	101		11		1		113
Terminations	Bankruptcy	Default	RefVacated	Court Trial	Dismiss	Other	Total
	0	1	0	0	5	7	13
Total Pending at End of Period							100
SUTULA, KATHLEEN ANN							
	Pending at Beg of Period	New Cases Filed		Cases Transferred In / Reactivated			Total
	86		14		6		106
Terminations	Bankruptcy	Default	RefVacated	Court Trial	Dismiss	Other	Total
	1	3	0	0	4	9	17
Total Pending at End of Period							89
SYNENBERG, JOAN							
	Pending at Beg of Period	New Cases Filed		Cases Transferred In / Reactivated			Total
	87		9		1		97
Terminations	Bankruptcy	Default	RefVacated	Court Trial	Dismiss	Other	Total
	2	3	0	0	1	7	13
Total Pending at End of Period							84

Monthly Summary

MONTHLY SUMMARY

December 2018

NAME	PEND	ASSIGNED			TRIALS						DISP	PENDING				+	-
		CV	CR	TOT	JURY			COURT				CV	FR	CR	TOT		
Dick Ambrose	419	41	28	69	0	0	0	0	0	0	60	220	72	136	428	-9	
Pamela A. Barker	394	42	21	63	0	0	0	0	0	0	67	165	118	107	390	+4	
Janet R. Burnside	429	47	23	70	0	0	0	1	1	2	65	222	100	112	434	-5	
Deena R. Calabrese	465	43	15	58	1	1	2	0	0	0	71	225	110	117	452	+13	
Maureen Clancy	385	38	31	69	0	0	0	0	0	0	79	208	82	85	375	+10	
Cassandra Collier-Willia	426	42	27	69	0	0	0	0	2	2	43	202	100	150	452	-26	
Brian J. Corrigan	503	42	23	65	0	1	1	0	0	0	59	274	102	133	509	-6	
Peter J. Corrigan	451	41	26	67	0	0	0	0	1	1	68	226	65	159	450	+1	
Michael P. Donnelly	458	41	33	74	0	0	0	0	1	1	75	227	92	138	457	+1	
Carolyn B. Friedland	485	39	29	68	1	0	1	0	0	0	99	250	78	126	454	+31	
Stuart A. Friedman	515	43	25	68	0	0	0	0	0	0	97	285	106	95	486	+29	
Nancy A. Fuerst	409	38	22	60	0	0	0	0	0	0	77	230	93	69	392	+17	
Steven E. Gall	462	38	35	73	0	0	0	0	0	0	85	192	128	130	450	+12	
Hollie L. Gallagher	374	44	16	60	0	0	0	0	0	0	62	222	79	71	372	+2	
Kelly A. Gallagher	433	41	33	74	0	0	0	0	0	0	55	239	105	108	452	-19	
Shannon M. Gallagher	474	42	17	59	1	0	1	0	1	1	47	215	145	126	486	-12	
Daniel Gaul	478	46	35	81	0	2	2	0	0	0	77	205	115	162	482	-4	
Michael E Jackson	553	38	38	76	0	2	2	0	1	1	101	242	106	180	528	+25	
David T. Matia	398	41	43	84	0	0	0	0	0	0	66	226	85	105	416	-18	
Robert C. McClelland	511	46	17	63	0	0	0	0	0	0	82	283	83	126	492	+19	
Timothy McCormick	385	41	27	68	0	1	1	0	1	1	73	211	85	84	380	+5	
Nancy R. McDonnell	398	39	25	64	0	0	0	0	0	0	54	215	110	83	408	-10	
Sherrie Miday	484	41	30	71	0	0	0	0	0	0	71	222	99	163	484	0	
John P. O'Donnell	403	41	28	69	0	1	1	2	0	2	64	215	61	132	408	-5	
John J. Russo	191	22	10	32	1	0	1	0	0	0	34	116	48	25	189	+2	
Joseph D. Russo	545	36	27	63	0	0	0	0	1	1	81	236	96	195	527	+18	
Michael J. Russo	398	36	31	67	0	1	1	0	1	1	57	205	99	104	408	-10	
Nancy Margaret Russo	243	40	24	64	0	0	0	0	0	0	84	102	67	54	223	+20	
Shirley Strickland Saffold	441	46	26	72	0	2	2	0	0	0	55	223	104	131	458	-17	
Michael P. Shaughnessy	449	40	24	64	0	0	0	0	1	1	54	221	132	106	459	-10	
Brendan J. Sheehan	365	44	27	71	0	1	1	0	0	0	66	180	84	106	370	-5	
John D. Sutula	589	42	37	79	0	0	0	0	0	0	85	301	100	182	583	+6	
Kathleen Ann Sutula	404	45	27	72	0	2	2	0	1	1	70	198	89	119	406	-2	
Joan Synenberg	380	42	27	69	0	1	1	0	0	0	75	212	84	78	374	+6	
TOTALS	14697	1388	907	2295	4	15	19	3	12	15	2358	7415	3222	3997	14634	+63	

Year to Date Summary

SUMMARY FOR THE COURT

January - December 2018

NAME	PEND	ASSIGNED			TRIALS						DISP	PENDING				+	-
		CV	CR	TOT	JURY			COURT				CV	FR	CR	TOT		
Dick Ambrose	441	622	419	1041	1	2	3	6	8	14	1054	220	72	136	428	+ 13	
Pamela A. Barker	437	615	368	983	2	5	7	0	1	1	1030	165	118	107	390	+ 47	
Janet R. Burnside	421	624	406	1030	1	11	12	5	5	10	1017	222	100	112	434	- 13	
Deena R. Calabrese	440	628	357	985	4	11	15	0	1	1	973	225	110	117	452	- 12	
Maureen Clancy	363	608	368	976	1	5	6	0	1	1	964	208	82	85	375	- 12	
Cassandra Collier-Willia	454	650	414	1064	1	2	3	0	4	4	1066	202	100	150	452	+ 2	
Brian J. Corrigan	494	623	411	1034	1	9	10	1	7	8	1019	274	102	133	509	- 15	
Peter J. Corrigan	415	626	402	1028	1	10	11	1	1	2	993	226	65	159	450	- 35	
Michael P. Donnelly	469	617	442	1059	3	10	13	0	14	14	1071	227	92	138	457	+ 12	
Carolyn B. Friedland	479	607	359	966	2	3	5	0	2	2	991	250	78	126	454	+ 25	
Stuart A. Friedman	450	687	402	1089	1	0	1	0	8	8	1053	285	106	95	486	- 36	
Nancy A. Fuerst	385	624	371	995	1	6	7	0	1	1	988	230	93	69	392	- 7	
Steven E. Gall	427	610	429	1039	2	5	7	2	4	6	1016	192	128	130	450	- 23	
Hollie L. Gallagher	373	623	343	966	2	5	7	1	5	6	967	222	79	71	372	+ 1	
Kelly A. Gallagher	395	630	352	982	1	6	7	2	5	7	925	239	105	108	452	- 57	
Shannon M. Gallagher	457	619	431	1050	2	1	3	5	8	13	1021	215	145	126	486	- 29	
Daniel Gaul	465	598	461	1059	2	13	15	1	1	2	1042	205	115	162	482	- 17	
Michael E Jackson	484	610	470	1080	2	9	11	2	6	8	1036	242	106	180	528	- 44	
David T. Matia	410	614	431	1045	1	3	4	0	1	1	1039	226	85	105	416	- 6	
Robert C. McClelland	463	633	434	1067	3	1	4	2	6	8	1038	283	83	126	492	- 29	
Timothy McCormick	404	625	379	1004	0	8	8	0	4	4	1028	211	85	84	380	+ 24	
Nancy R. McDonnell	354	609	403	1012	1	4	5	0	2	2	958	215	110	83	408	- 54	
Sherrie Miday	453	617	437	1054	2	11	13	0	3	3	1023	222	99	163	484	- 31	
John P. O'Donnell	391	618	378	996	6	5	11	8	3	11	979	215	61	132	408	- 17	
John J. Russo	165	320	133	453	2	2	4	1	0	1	429	116	48	25	189	- 24	
Joseph D. Russo	457	643	413	1056	0	0	0	0	10	10	986	236	96	195	527	- 70	
Michael J. Russo	370	618	388	1006	0	6	6	2	4	6	968	205	99	104	408	- 38	
Nancy Margaret Russo	276	599	355	954	1	3	4	0	4	4	1007	102	67	54	223	+ 53	
Shirley Strickland Saffold	386	638	402	1040	1	7	8	0	1	1	968	223	104	131	458	- 72	
Michael P. Shaughnessy	433	600	404	1004	3	7	10	0	8	8	978	221	132	106	459	- 26	
Brendan J. Sheehan	353	602	355	957	4	13	17	1	4	5	940	180	84	106	370	- 17	
John D. Sutula	538	611	514	1125	2	2	4	3	3	6	1080	301	100	182	583	- 45	
Kathleen Ann Sutula	373	630	366	996	0	11	11	0	1	1	963	198	89	119	406	- 33	
Joan Synenberg	387	634	440	1074	0	3	3	0	0	0	1087	212	84	78	374	+ 13	
TOTALS	14062	20832	13437	34269	56	199	255	43	136	179	33697	7415	3222	3997	14634	- 572	

Corrections/Adjustments