

Statistics Report August 2019

John J. Russo Administrative and Presiding Judge

TABLE OF CONTENTS

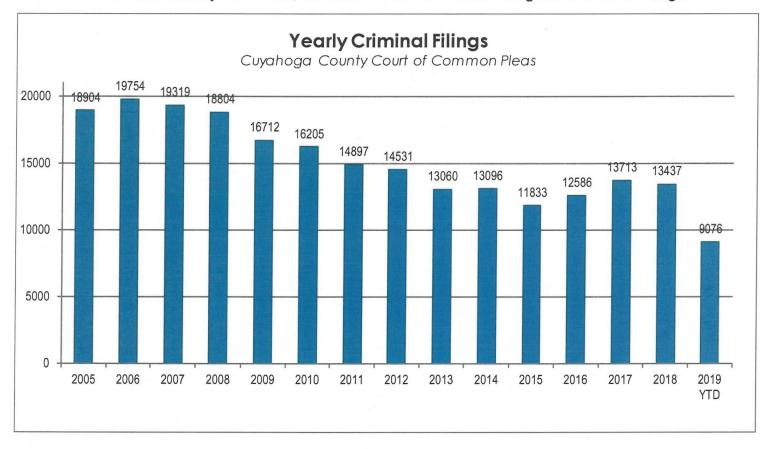
Criminal Statistics

Newly Filed, Re-Activated and Transferred in Cases	4
Yearly Criminal Terminations	5
Pending Criminal Cases End of Period	
Clearance Rate	7
Arrest to Disposition Timeline	8
Average Arrest to Disposition Timeline (Jail Cases)	9
Average Arrest to Disposition Timeline (Non-Jail Cases)	10
Average Arrest to Disposition Timeline (Jail and Non-Jail Cases)	11
Yearly Average Arrest to Disposition Timeline	12
Indictments and Informations Filed With the Clerk of Courts	13
Bail Case Arraignment Activity	14
Overall Arraignment Statistics	15
Foreclosure Statistics	
Total Pending Judicial Foreclosure Cases Referred to Magistrates	17
Total Pending Tax Lien & Certificate Cases Referred to Magistrates	18
Percentage of Pending Judicial Foreclosure Cases By Filing Year	19
Judicial Foreclosure Clearance Rate Year 2019	20
Avg. Number of Days to Disp. (Excl. Bank. Stays & Tax Lien & Tax Cert.)	21
Avg. Number of Days to Disp. (Excl. Bank. Stays & Incl. Tax Lien & Tax Cert.)	22
Total New Judicial Foreclosure Filings	23
New Marsh of Lien/Quiet Title/Partition Case Filings for Years 2005 – 2019 YTD	24
New Marsh of Lien/Quiet Title/Partition Case Filings by month for 2019 YTD	24
New Tax Lien & Certificate Filings for Years 2005 – 2019 YTD	25
New Tax Lien & Certificate Filings by Month for Year 2019 YTD	25
Total New Judicial Foreclosure Filings Years 2005 – 2019 YTD	26
Total New Judicial Foreclosure Filings by Month for Year 2019 YTD	26
Magistrate's Monthly Reports	27
Report CMSR1062 - Judicial Foreclosure Statistics by Judge	35
Monthly Summary	41
Year to Date Summary	43
Corrections/Adjustments	45

Criminal Case Statistics

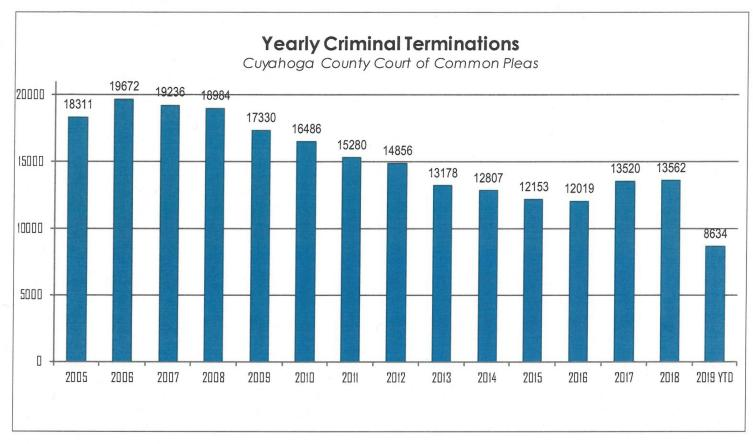
Newly Filed, Re-Activated and Transferred in Cases

The following chart is a representation of all filed cases in Cuyahoga County Court of Common Pleas from 2005 – August 2019. Newly filed cases are defined as having been arraigned and assigned to a Judge. Re-activated cases are defined as cases where a defendant was unavailable for trial and has now become ready to proceed. Transferred cases are defined as cases moved from one judge's docket to another. This could be due to re-assignment to a Mental Health Judge or after additional information indicates that by Court rule, the case should have been assigned to another Judge.



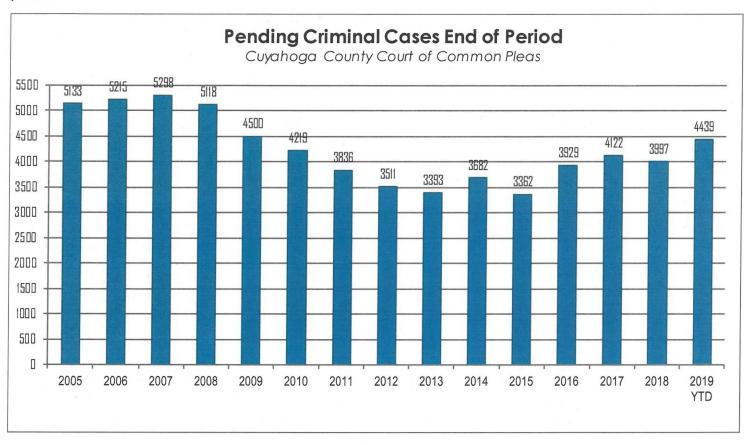
Yearly Criminal Terminations

The following chart represents cases that have been terminated by the court from 2005 – August 2019. These cases have been terminated either by trial; plea, dismissal or a defendant is unavailable for trial or sentencing.



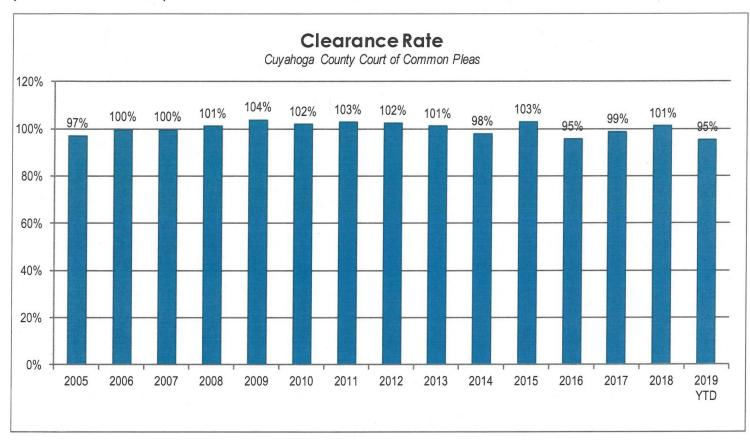
Pending Criminal Cases End of Period

The following chart represents the total number of cases pending at the end of the reporting period from 2005 – August 2019. Pending criminal cases at the end of the period is determined by adding the total number of pending cases at the beginning of the reporting period, and all newly filed, reactivated and transferred in cases. The total number of cases terminated in the period is subtracted from the sum total pending at the beginning of the period to give the value pending at the end of the period.



Clearance Rate

The Clearance Rate is the total number of outgoing cases as a percentage of the number of incoming cases. Clearance rate measures whether the court is keeping up with its incoming caseload. If cases are not disposed in a timely manner, a backlog of cases awaiting disposition will grow. A Clearance Rate of 100% indicates that at least as many cases have been filed, reopened, or reactivated in a period have been disposed.



Arrest to Disposition Timeline

Arrest to disposition timeline is a method to measure how felony cases flow through the Cuyahoga County Criminal Justice System. By capturing how long a case takes to move from stage to stage, we can examine where problems may exist and where potential improvements in case processing can be made.

The source data was extracted from the Cuyahoga County Court of Common Pleas Case Management System. The overall population of sample data was based on cases terminated in a given month excluding cases that have gone through diversion programs. A case is defined as a defendant and all charges involved in a single incident. The period for the extracted data is from August 2019.

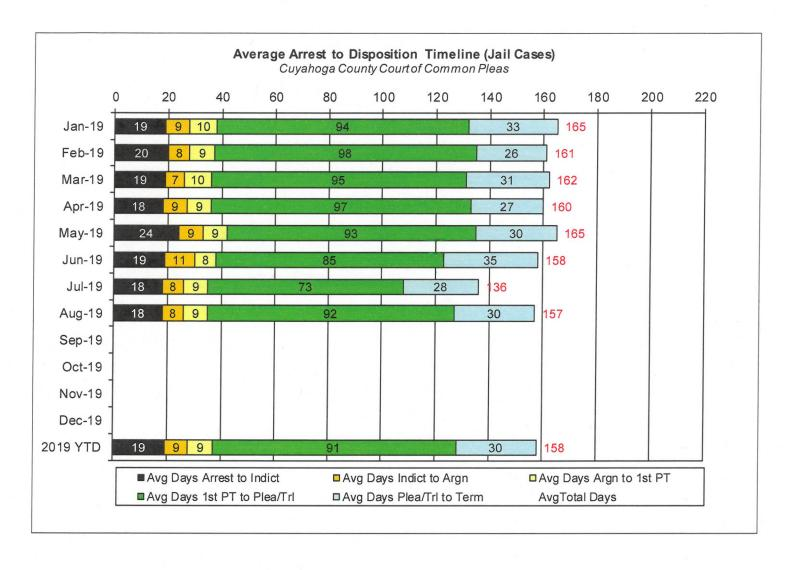
The stages examined were:

Arrest to Indictment
Indictment to Arraignment
Arraignment to 1st Pre-Trial
1st Pre-Trial to Plea/Trial
Plea/Trial to Termination

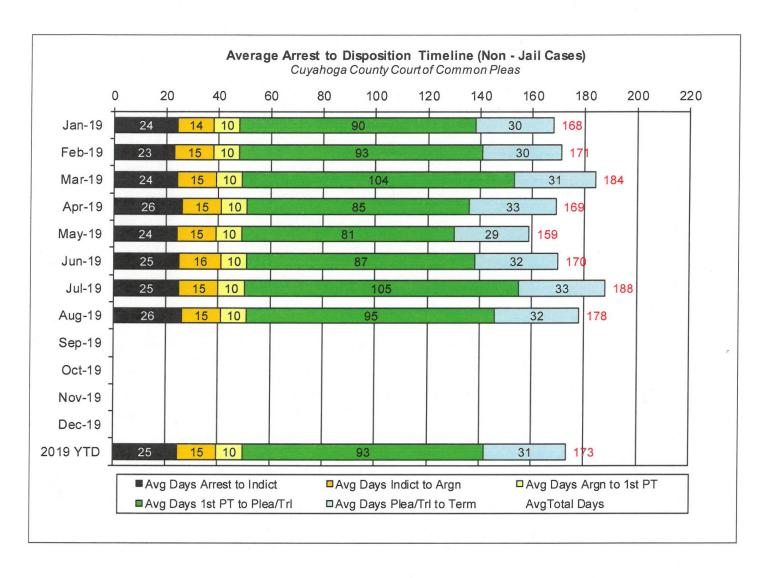
Due to the fact that each case may or may not have all of the stage date elements, a method to arrive at stage averages was applied. For a case to be included in the average for a stage there would need to be both dates for the given stage. A case would be included in the Arrest to Indictment stage if both arrest date and indictment date were available. This method was applied to each of the five stages. Next we calculated the total number of cases that met the date criteria for each of the ranges and also the total number of days between each date. To arrive at an average, the total number of days for each case in each range was calculated and divided by the total number of cases that met the date criteria. If a case had a time period or periods where the defendant was capiased or referred to the Psych Clinic, that amount of time was subtracted from the appropriate range. For re-indicted cases, the original arrest date is used.

The following three charts are for Jail, Non-Jail and combined Jail and Non-Jail cases. Jail and Non-Jail cases are defined by the posting of bond prior to plea or trial.

Average Arrest to Disposition Timeline (Jail Cases)



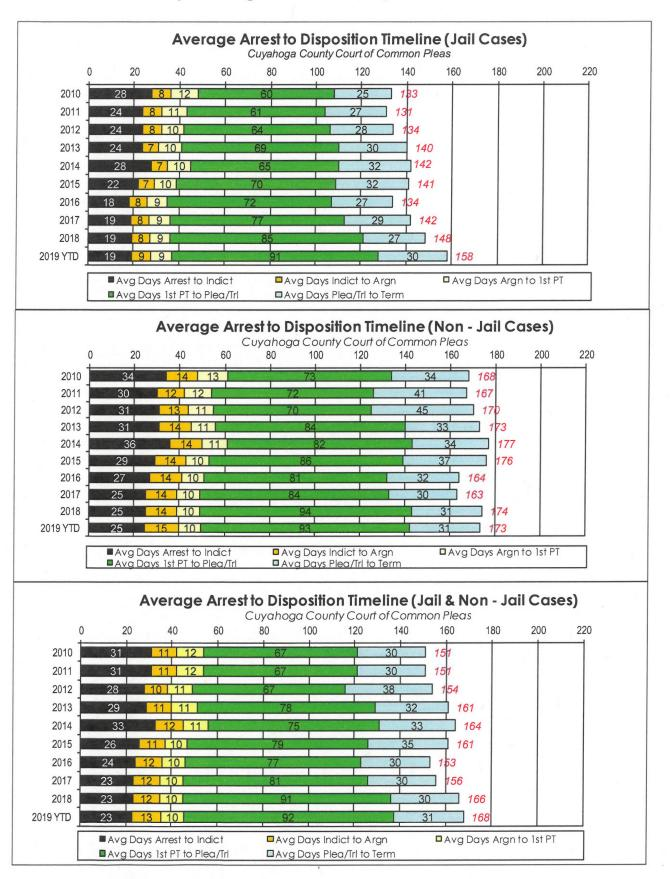
Average Arrest to Disposition Timeline (Non-Jail Cases)



Average Arrest to Disposition Timeline (Jail and Non-Jail Cases)

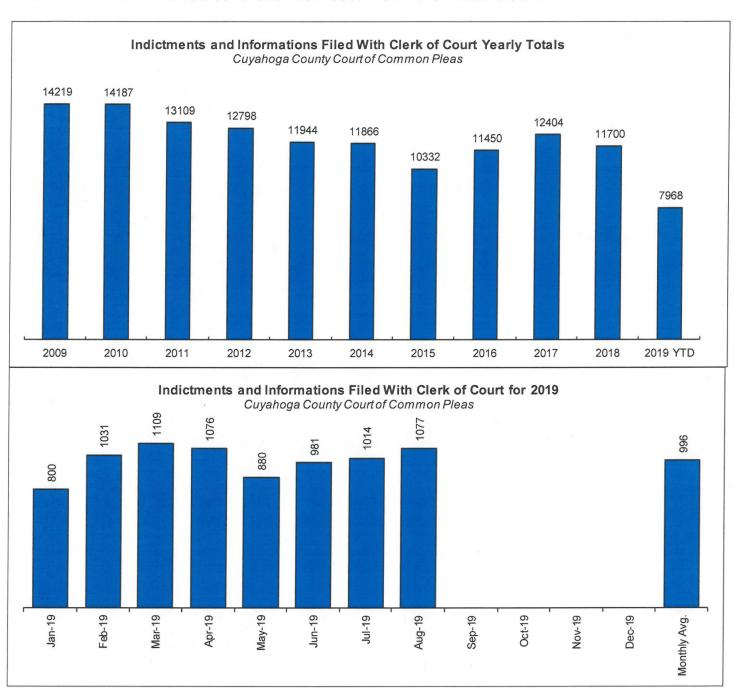


Yearly Average Arrest to Disposition Timeline



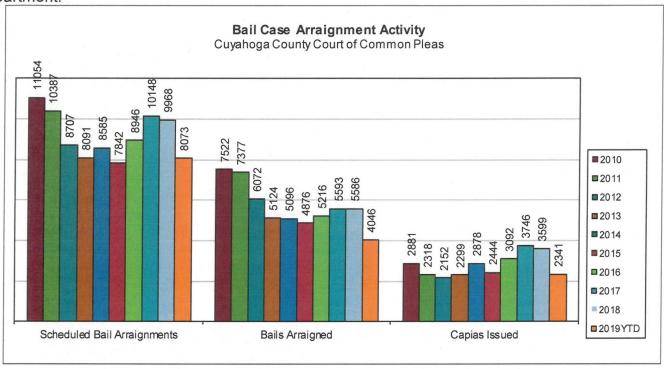
Indictments and Informations Filed With the Clerk of Courts

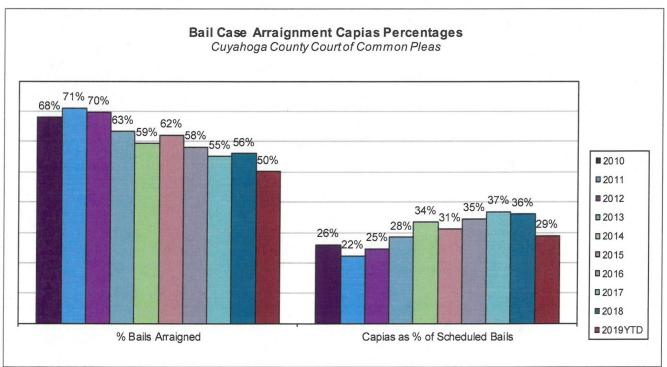
The following charts are reflective of Indictments and Informations filed with the Criminal Clerk of Courts from 2000. The source for this information was the Criminal Clerk's Office.



Bail Case Arraignment Activity

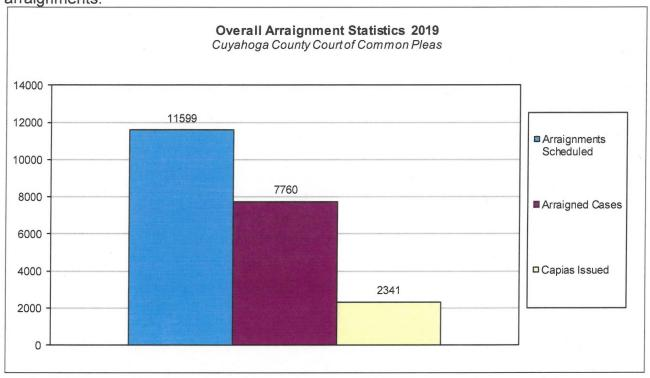
The following charts are reflective of arraignment activity where the defendant was not incarcerated at the time of arraignment. The source for this information was the Criminal Records Department.

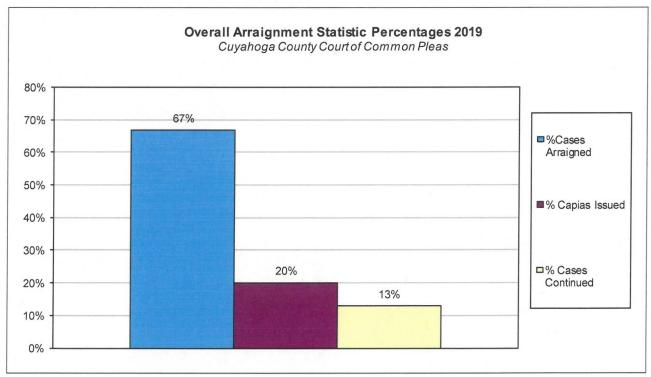




Overall Arraignment Statistics

The arraignment statistics were provided by the Criminal Records Department. They are provided to give a representation of arraignment activity in the Court in 2019. These statistics include jail and non – jail arraignments.



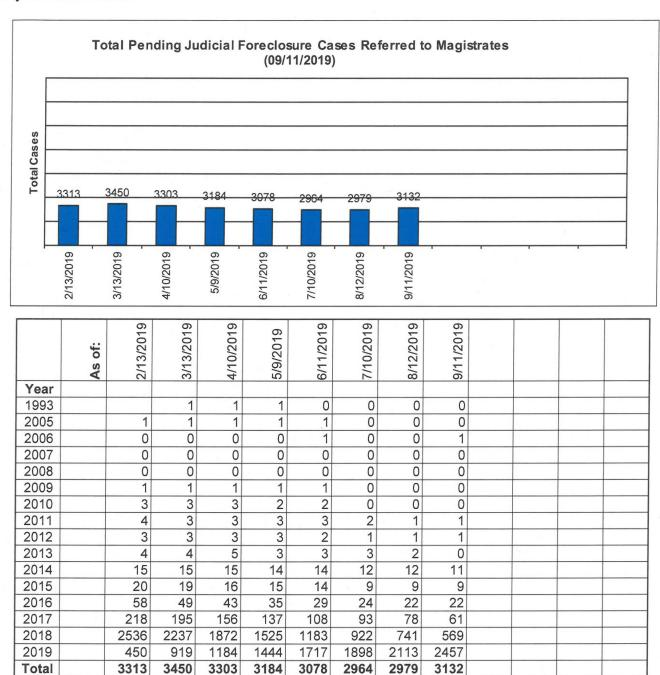


Judicial Foreclosure Statistics 1

¹ For clarification purposes, Foreclosure cases in this report are identified as Judicial Foreclosure filings (filing codes 1460 (Foreclosure Marsh. Of Lien), 1465(Tax Lien), 1466 (Tax Certificate), 1470 (Quiet Title), and 1480 (Partition)). These cases are different from Board of Revision Foreclosures, which are not reported here.


Total Pending Judicial Foreclosure Cases Referred to Magistrates

The following chart is a display of the total number of pending Judicial Foreclosure cases referred to the Magistrates on specific dates. The table below shows the number of these cases pending from each year since 2005.



Total Pending Tax Lien & Certificate Cases Referred to Magistrates

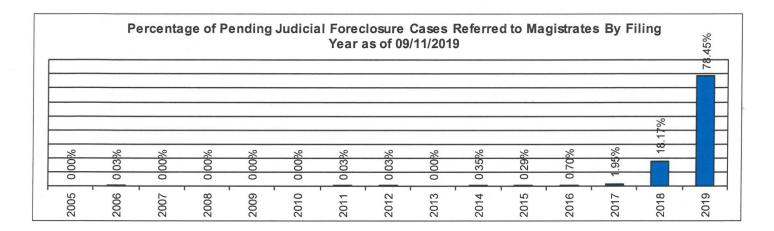
The following chart is a display of the number of pending tax Judicial Foreclosure cases referred to the Magistrates on specific dates. The table below shows the number of pending tax Judicial Foreclosure cases in each year since 2005.



	As of:	2/13/2019	3/13/2019	4/10/2019	5/9/2019	6/11/2019	7/10/2019	8/12/2019	9/11/2019)
Year		*										
2005		0	0	0	0	0	0	0	0			
2006		0	0	0	0	0	0	0	0			
2007		0	0	0	0	- 0	0	0	0			
2008		0	0	0	0	0	0	0	0			
2009	9	1	1	1	1	1	0	0	0			
2010		1	1	1	0	0	0	0	0			
2011		3	2	2	2	2	1	1	1			
2012		3	3	3	3	2	1	1	1			
2013		2	2	3	2	1	1	1	0	3		
2014		5	6	6	6	7	5	5	4			
2015		3	4	3	4	4	2	2	3		,	
2016		9	7	6	4	3	1	1	3			
2017		28	26	20	12	9	10	10	8			
2018		1047	903	730	607	460	349	270	202			
2019		60	291	355	453	613	693	811	1084			
Total		1162	1246	1130	1094	1102	1063	1102	1306			

Percentage of Pending Judicial Foreclosure Cases By Filing Year

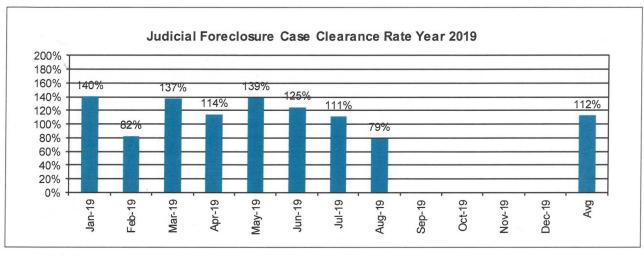
The following chart is a representation of the total number of pending Judicial Foreclosure cases by filing year expressed as a percentage on a specific date. The table below is the supporting data for this chart.

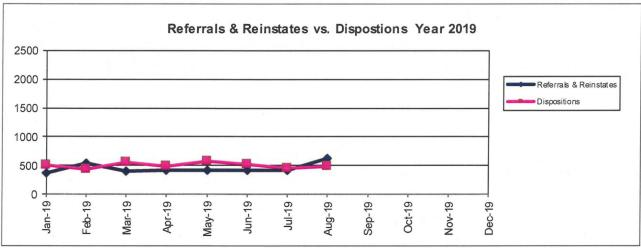


	As of:	9/11/2019	% of Total
Year			
1993		0	0.00%
2005		0	0.00%
2006		1	0.03%
2007		0	0.00%
2008		0	0.00%
2009		0	0.00%
2010		0	0.00%
2011		1	0.03%
2012		1	0.03%
2013		0	0.00%
2014		11	0.35%
2015		9	0.29%
2016		22	0.70%
2017		61	1.95%
2018		569	18.17%
2019		2457	78.45%
Total		3132	100.00%

Judicial Foreclosure Clearance Rate Year 2019

The Clearance Rate is the number of outgoing cases as a percentage of the number of incoming cases. Clearance rate measures whether the court is keeping up with its incoming caseload. If cases are not disposed in a timely manner, a backlog of cases awaiting disposition will grow. A Clearance Rate of 100% indicates that at least as many cases as have been filed, reopened, or reactivated in a period have been disposed.

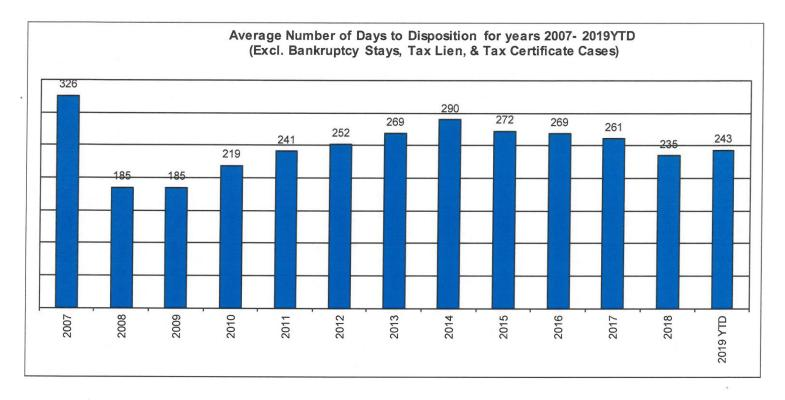


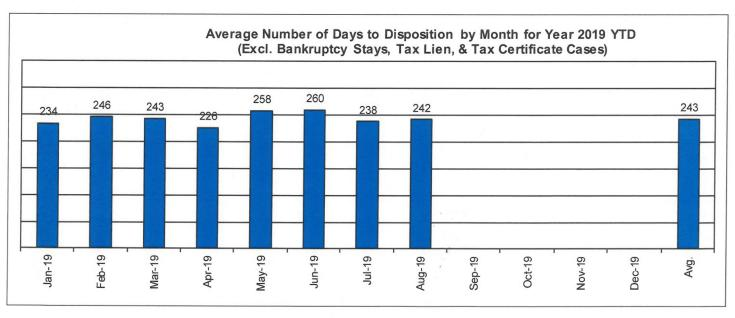


	Referrals & Reinstates	Dispositions	Clearance Rate
Jan-19	363	508	140%
Feb-19	537	441	82%
Mar-19	406	555	137%
Apr-19	421	481	114%
May-19	416	578	139%
Jun-19	415	518	125%
Jul-19	413	458	111%
Aug-19	623	494	79%
Sep-19			
Oct-19			
Nov-19			
Dec-19			
Avg	449	504	112%
Total	3594	4033	

Avg. Number of Days to Disp. (Excl. Bank. Stays & Tax Lien & Tax Cert.)

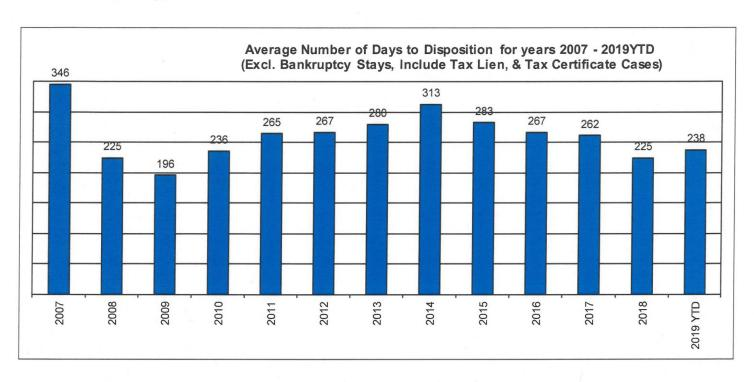
The average number of days to disposition is the number of days from filing to a final disposition entry being filed with the Clerk of Court. The data sample is based on all judicial foreclosure cases terminated by decree or dismissal (cases terminated by bankruptcy are not included) in a month. Each case is examined to determine the number of days between filing and termination with the periods that a case may have been in bankruptcy subtracted. Adding the total days of all of the cases minus bankruptcy periods and dividing by the total number of cases calculates the average. In the following chart, tax judicial foreclosure cases are excluded.

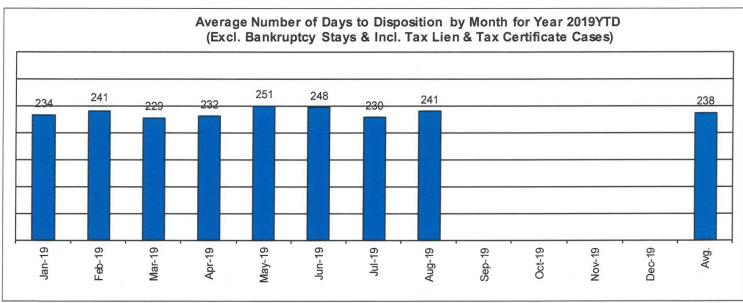




Avg. Number of Days to Disp. (Excl. Bank. Stays & Incl. Tax Lien & Tax Cert.)

The average number of days to disposition is the number of days from filing to a final disposition entry being filed with the Clerk of Court. The data sample is based on all Judicial Foreclosure cases terminated by decree or dismissal (cases terminated by bankruptcy are not included) in a month. Each case is examined to determine the number of days between filing and termination with the periods that a case may have been in bankruptcy subtracted. Adding the total days of all of the cases minus bankruptcy periods and dividing by the total number of cases calculates the average. In the following chart, all types of Judicial Foreclosure cases are included.

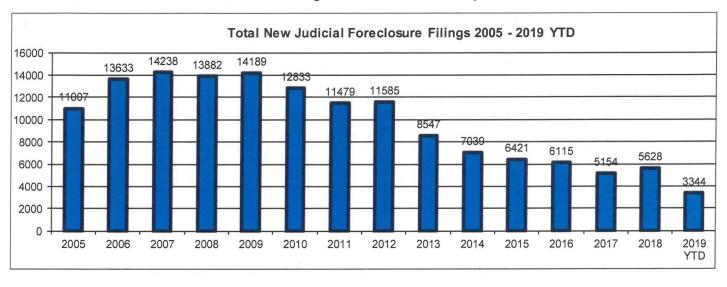




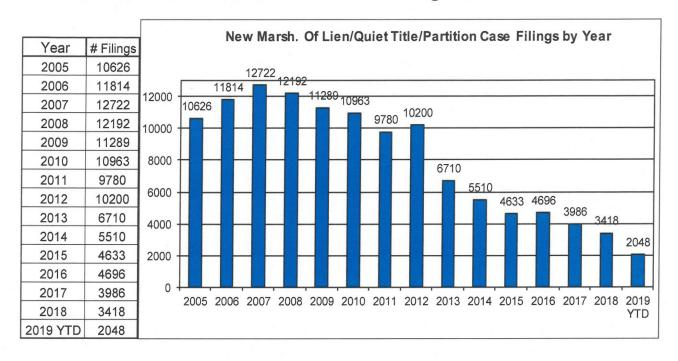
Total New Judicial Foreclosure Filings

The following charts are provided as a historical view of new judicial foreclosure filings.

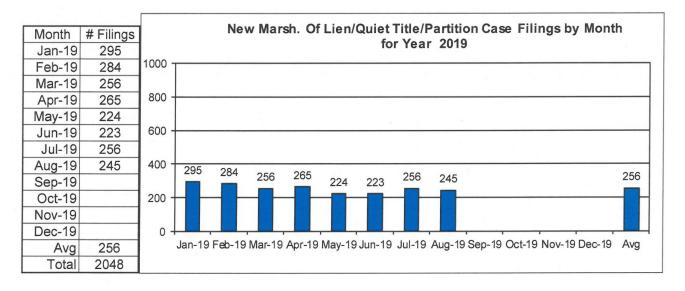
- 1. Total New Judicial Foreclosure Filings from 2005 2019 by year
- 2. Total New Marsh of Lien/Quiet Title/Partition Filings from 2005 2019 by month
- 3. Total New Tax Lien & Tax Certificate Filings for 2005 2019 by month
- 4. Total New Judicial Foreclosure Filings from 2005 2019 by month



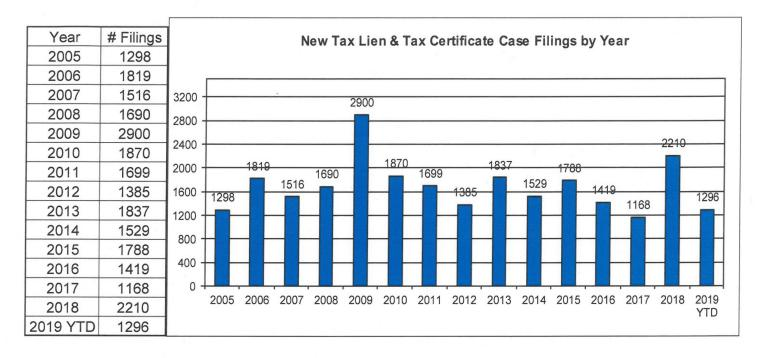
New Marsh of Lien/Quiet Title/Partition Case Filings for Years 2005 – 2019 YTD



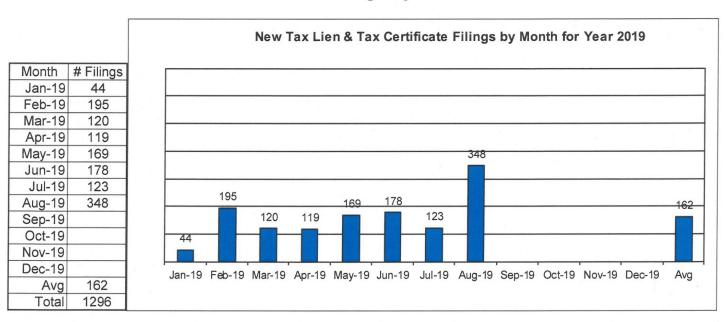
New Marsh of Lien/Quiet Title/Partition Case Filings by month for 2019 YTD



New Tax Lien & Certificate Filings for Years 2005 – 2019 YTD

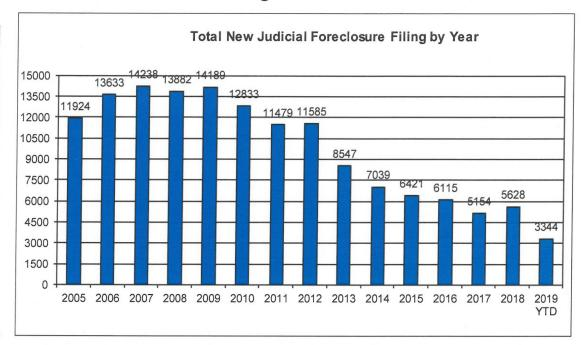


New Tax Lien & Certificate Filings by Month for Year 2019 YTD

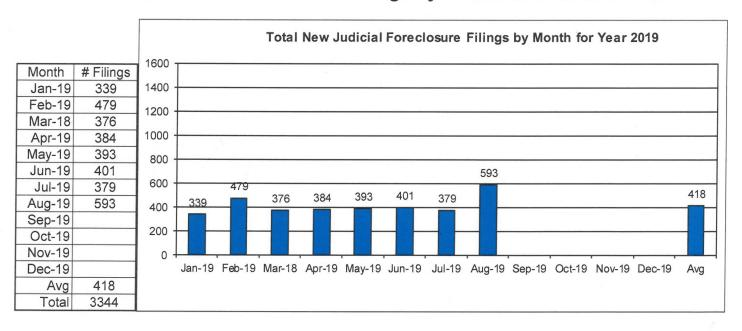


Total New Judicial Foreclosure Filings Years 2005 – 2019 YTD

Year	# Filings
2005	11924
2006	13633
2007	14238
2008	13882
2009	14189
2010	12833
2011	11479
2012	11585
2013	8547
2014	7039
2015	6421
2016	6115
2017	5154
2018	5628
2019YTD	3344



Total New Judicial Foreclosure Filings by Month for Year 2019 YTD



Magistrate's Monthly Reports

The Magistrates' Monthly Report consists of 5 reports. Below is a description of each.

Magistrate's Monthly Supplemental Journal Entry Report (R415)

Retrieves total number of supplemental entries and Decrees of Confirmation of Sheriff's sale created during a specific period. A supplemental entry is any journal created by a magistrate, which does not close out a case. For example, any magistrate's order (MG) setting a hearing, any journal entry (JE) ruling on a motion, journals confirming Sheriff's sales, etc.).

Magistrate's Full Disposition Count by Magistrate Report (R413)

Retrieves total number of cases disposed of during a specific period. The dispositions are grouped by Magistrate and then broken down by the type of disposition (i. e. Default, Dismissed with Prejudice, Dismissed without Prejudice, etc.) This report can be printed three different ways. Including tax cases (Full Dispositions), excluding tax cases (Non-Tax Dispositions), and Tax cases only (Tax Dispositions).

Magistrate's Monthly Cases Referred/Reinstated Report (R418)

Retrieves newly filed cases referred to the Magistrates Dept. and cases previously disposed by the Magistrates Dept. that are reinstated and re-referred to the magistrates. The cases are separated by Tax (filing code 1465; Tax Judicial Foreclosure & 1466; Tax Certificate Judicial Foreclosure) and Non-Tax (1460; Judicial Foreclosure Marsh. Of Lien, 1480; Partition, 1470; Quiet Title, misc. (i. e. 1391; Contract Other, etc.).

Magistrate's Monthly Hearing Totals Report (R3146)

Retrieves total number of hearings held during one month. The hearings are grouped by Magistrate and then broken down by what type hearing was held (i. e. Default, Pretrial, etc.).

Magistrate's Monthly Case Load Report (R3147)

Retrieves individual caseload totals for individual magistrates during a specific period. The cases are grouped by magistrate and then broken down by case type (i. e. tax judicial foreclosure, tax certificate judicial foreclosure and non-tax judicial foreclosure).

DATE: 09/11/2019 TIME: 7:48 AM OFFICE OF THE MAGISTRATES
MAGISTRATE'S MONTHLY SUPPLEMENTALS BY CASE
REPORTING PERIOD: AUGUST 2019

PAGE: 1 CMSR415D

SUPPLEMENTALS	
AUGUSTYN	170
BAKER	292
BUCHA	152
DAY	234
DYKE	217
GONZALEZ	157
HIPPLEY	213
JACKSON	210
JACKSON	129
KLEIN	167
LUCAS	208
WEISS	205
UNACCOUNTED FOR	0
TOTAL	2354
CONFIRMATIONS	
TOTAL	1

OFFICE OF THE MAGISTRATES

Full Disposition Count by Magistrate

REPORTING PERIOD: FROM 08/01/2019 TO 08/31/2019

Decrees Defaults Other

Dismissals

Bankruptcy

Ref. Vacated

Grand Total

Court Trial

329 150

173

141

24

0

494

6

PAGE: 1 CMSR413

MagID	Dispose Type	Tax Cert.	Tax Treas.	Total
KCA	Dispose Type	Tax Ceru	Tax Titas.	Total
NCA	Bank	0	0	
	Def	0	0	
	Dism	0	1	
	Ref. Vacate	0	0	
	Court Trial	0	0 5	1:
MAG'S T	Other	1 1	6	2:
MAGSI	OIAL			
GDB				
	Bank	0	1	2
	Def Dism	0	1	25
	Ref. Vacate	0	1	10
	Court Trial	Ő	0	(
	Other	0	14	25
MAG'S T	OTAL	0	17	68
SMB				
	Bank	1	0	2
	Def	0	0	1
	Dism	0	1	15
	Ref. Vacate Court Trial	0	0	2
	Other	0	5	6
MAG'S T		1	6	26
CED				
CLD	Bank	0	0	1
	Def	1	0	15
	Dism	1	3	17
	Ref. Vacate	0	0	0
	Court Trial Other	0	0 7	3
MAG'S TO		3	10	45
MATO				10
JTD	D1	0	0	
	Bank Def	0	0	13
	Dism	2	3	16
	Ref. Vacate	0	0	0
	Court Trial	0	0	0
MA CIC TO	Other	0	5	7
MAG'S TO	<u>)TAL</u>	2	8	41
TG				
	Bank Def	0	0	2 17
	Dism	1	2	6
	Ref. Vacate	0	0	0
	Court Trial	0	0	0
	Other	1	14	19
MAG'S TO	<u>PIAL</u>	2	16	44
кн				,
	Bank	0	1	3
	Def	0	1	7
	Dism Ref. Vacate	2	1	10
	Court Trial	0	0	1
	Other	3	12	19
MAG'S TO		5	15	40
ARJ				
1	Bank	0	0	2
	Def	0	0	12
]	Dism	1	1	20

DATE: 09/11/2019

TIME: 7:49 AM

© PROWARE 1997 - 2019

F	ł	<	U

110703

OFFICE OF THE MAGISTRATES

Full Disposition Count by Magistrate
REPORTING PERIOD: FROM 08/01/2019 TO 08/31/2019

PAGE: 2 CMSR413

MagID	Dispose Type	Tax Cert.	Tax Treas.	Total
	Ref. Vacate	0	0	0
	Court Trial	0	0	0
	Other	0	14	24
MAG'S T	TOTAL	1	15	<u>58</u>
JLJ				
	Bank	0	0	0
	Def	0	0	6
	Dism	1	0	8
	Ref. Vacate	0	0	0
	Court Trial	0	0	0
	Other	0	14	15
MAG'S T	OTAL	1	14	<u>29</u>
MK				
	Bank	0	1	5
	Def	0	. 0	4
	Dism	0	. 1	6
	Ref. Vacate	0	0	0
	Court Trial	0	0	0
	Other	0	6	10
MAG'S T	OTAL	0	8	<u>25</u>
PL				
	Bank	0	0	1
	Def	0	0	26
	Dism	0	3	15
	Ref. Vacate	0	0	0
	Court Trial	0	0	0
	Other	0	17	20
MAG'S TO	OTAL	0	20	<u>62</u>
CW				
	Bank	0	0	0
	Def	Ō	ő	17
	Dism	1	1	7
	Ref. Vacate	Ô	Ô	ó
	Court Trial	Ö	0	0
	Other	0	6	7

DATE: 09/11/2019

TIME: 7:49 AM

DATE: 09/11/2019 **TIME:** 07:49 AM

OFFICE OF THE MAGISTRATES
MAGISTRATE'S MONTHLY REF/REIN CASES
FROM 08/01/2019 TO 08/31/2019

CMSR418

MAGISTRATE		NEW REFE	RRALS			REINSTA	ATED	
	Tax Treas.	Tax Cert.	Non-Tax	Total	Tax Treas.	Tax Cert.	Non-Tax	Total
AUGUSTYN/KEVIN/C	18	6	23	47	1	0	0	1
BAKER/GAIL/D	25	9	20	54	0	0	0	0
BUCHA/STEPHEN/M	11	4	17	32	0	0	1	1
DAY/CHRISTOPHER/E	29	10	17	56	0	0	2	2
DYKE/JOHN/T	25	2	30	57	0	0	0	0
GONZALEZ/TRACEY/	25	4	22	51	0	0	0	0
HIPPLEY/KEVIN/	22	5	20	47	0	0	1	1
JACKSON/AMY/R	26	9	27	62	0	0	1	1
JACKSON/JIM/L	21	5	19	45	0	0	2	2
KLEIN/MONICA/	25	4	24	53	0	0	0	0
LUCAS/PAUL/	26	9	21	56	0	0	3	3
WEISS/CAROL/	27	4	18	49	2	0	1	3
TOTAL	280	71	258	609	3	0	11	14

COMBINED TOTAL

623

OFFICE OF THE MAGISTRATES MAG MONTHLY HEARING TOTALS Reporting Period: August 2019

Monthly Hearing Total

446

DATE: 09/11/2019 MAG MONTHLY HEARING TIME: 07:50 AM Reporting Period: August 20

PAGE: 1 CMSR3146

AUGUSTYN Default Hearings	9
Tax Hearings Pretrials	10 13
TOTAL:	32
BAKER	
Default Hearings	21
Tax Hearings Pretrials	4
TOTAL:	25
BUCHA Default Hearings	13
Tax Hearings	3
Pretrials	9
TOTAL:	25
DAY Default Hearings	9
Tax Hearings	4
Pretrials	2
TOTAL:	15
DYKE	
Default Hearings Tax Hearings	19 11
Pretrials	3
TOTAL:	33
GONZALEZ	
Default Hearings	22
Tax Hearings Pretrials	17
Pretriais	2
TOTAL:	41
HIPPLEY	
Default Hearings Tax Hearings	21 19
Pretrials	3
TOTAL:	43
JACKSON	
Default Hearings	12
Tax Hearings Pretrials	13 17
TOTAL:	42
JACKSON Default Hearings	29
Tax Hearings	15
Pretrials	15
TOTAL:	59
KLEIN D. G. da Hanning	21
Default Hearings Tax Hearings	21 11
Pretrials	13

OFFICE OF THE MAGISTRATES MAG MONTHLY HEARING TOTALS

DATE: 09/11/2019 MAG MONTHLY HEARING TO TIME: 07:50 AM Reporting Period: August 2019

PAGE: 2 CMSR3146

TOTAL:	45	
LUCAS		
Default Hearings	15	
Tax Hearings	9	
Pretrials	3	
TOTAL:	27	
WEISS		
Default Hearings	41	
Tax Hearings	13	
Pretrials	5	
TOTAL:	59	

DATE: 09/11/2019 TIME: 7:50 AM Office of the Magistrates Magistrate's Monthly Case Load MONTH: AUGUST 2019

PAGE: 1 CMSR3147

Magistrate Name	Non T	ax Total		Tax Cert.		Tax Treas.		Total Tax		Total Cases	
AUGUSTYN	12	6		11		66		77		203	
BAKER	16	4		14		93		107		271	
BUCHA	7:)		10		44		54		133	
DAY	13	1		16		69		85		216	
DYKE	13	4		2		77		79		213	
GONZALEZ	15	1		7		108		115		266	
HIPPLEY	20	1		10		121		131		332	
JACKSON	18	7		17		112		129		316	
JACKSON	12	3		7		74		81		209	
KLEIN	16	7		14		97		111		278	
LUCAS	182	2		15		135		150		332	
WEISS	186	5		16		100		116		302	
N	on Tax Total: 183	5	Cert.Tax Total:	139	Tax Treas. Total:	1096	Total Tax:	1235	Total Cases:	3071	

Report CMSR1062 - Judicial Foreclosure Statistics by Judge

Report CMSR1062 provides a list of judicial foreclosure case activity for each Judge. The report identifies how many cases were pending at the beginning of the period. The new cases filed and cases that were transferred in or reactivated are added to the number pending at the beginning of the period. It then shows the type and number of terminations for the period. The total terminations are subtracted from the total pending which provides the pending at the end of the period.

DATE: 09/11/2019 TIME: 07:46 AM Foreclosure Statistics by Judge Reporting Period: August 2019

PAGE: 1 CMSR1062

Judge					(2) R 8	. 122	
AMBROSE, DICK Pending at	Beg of Period 62		New Cases Filed 15	Cases Tra	Tota		
Terminations	Bankruptcy 0	Default 6	RefVacated 0	Court Trial	Dismiss 3	Other 2	Total
					Total Pending at	End of Period	66
CALABRESE, DEENA R Pending at		New Cases Filed 19	Cases Tra	nsferred In / Reactive	vated	Total 97	
Terminations	Bankruptcy 0	Default 1	RefVacated 0	Court Trial 0	Dismiss 2	Other 4	Total
					Total Pending at	End of Period	90
CALABRESE, J. PHILIP Pending at 1 Terminations	Beg of Period 108		New Cases Filed 22	Cases Trai	nsferred In / Reactiv	vated	Total 131
Terminations	Bankruptcy 0	Default 7	RefVacated 0	Court Trial 0	Dismiss 6	Other 5	Total 18
					Total Pending at I	End of Period	113
CLANCY, MAUREEN Pending at I	Beg of Period 69	1	New Cases Filed 18	Cases Tran	Total 87		
reminations	Bankruptcy 0	Default 4	RefVacated 0	Court Trial 0	Dismiss 2	Other 7	Total 13
					Total Pending at E	and of Period	. 74
COLLIER-WILLIAMS, CASPending at E	SSANDRA Beg of Period 81	1	New Cases Filed	Cases Tran	sferred In / Reactive	ated	Total 94
Terminations	Bankruptcy 0	Default 4	RefVacated 0	Court Trial 0	Dismiss 3	Other 3	Total 10
					Total Pending at E	nd of Period	84
CORRIGAN, BRIAN J Pending at B Terminations	eg of Period 94	N	lew Cases Filed	Cases Trans	sferred In / Reactiva	ited	Total 115
Totalianion	Bankruptcy 1	Default 10	RefVacated 0	Court Trial 0	Dismiss 2	Other 9	Total 22
		,			Total Pending at En	nd of Period	93
ORRIGAN, PETER J Pending at B	eg of Period 75	N	ew Cases Filed 19	Cases Trans	eferred In / Reactiva	ted	Total 95
Terminations	Bankruptcy 2	Default 3	RefVacated 0	Court Trial 0	Dismiss 7	Other	Total 13
					Total Pending at Er	nd of Period	82

DATE: 09/11/2019 TIME: 07:46 AM Foreclosure Statistics by Judge Reporting Period: August 2019

PAGE: 2 CMSR1062

Judge	(4			1200	J. E.	
Pending at Beg of Period 67		New Cases Filed 9	Cases Tra	Tota 78		
Terminations Bankruptcy 0	Default 2	RefVacated 0	Court Trial	Dismiss 5	Other 2	Tota
				Total Pending at	End of Period	69
GALL, STEVEN E Pending at Beg of Period 88		New Cases Filed	Cases Tra	ansferred In / Reacti	vated	Total
Terminations Bankruptcy 0	Default 7	RefVacated 0	Court Trial	Dismiss 2	Other 4	Total
				Total Pending at	End of Period	93
GALLAGHER, HOLLIE L Pending at Beg of Period 74 Terminations	25	New Cases Filed 22	Cases Tra	vated	Total 97	
Bankruptcy 0	Default 5	RefVacated 0	Court Trial 0	Dismiss 7	Other 4	Total 16
				Total Pending at	End of Period	81
GALLAGHER, KELLY ANN Pending at Beg of Period 114	52 E	New Cases Filed 14	Cases Trai	rated	Total 130	
Terminations Bankruptcy 0	Default 4	RefVacated 0	Court Trial	Dismiss 4	Other 5	Total
				Total Pending at I	End of Period	117
GALLAGHER, SHANNON M Pending at Beg of Period 103	. 1	New Cases Filed	Cases Tran	Total 119		
Terminations Bankruptcy 1	Default 6	RefVacated 0	Court Trial 0	Dismiss 4	Other 4	Total 15
				Total Pending at E	and of Period	104
GAUL, DANIEL Pending at Beg of Period 88	1	New Cases Filed	Cases Tran	sferred In / Reactive	ated	Total 107
Terminations Bankruptcy 0	Default 6	RefVacated 0	Court Trial 0	Dismiss 3	Other 11	Total 20
				Total Pending at E	nd of Period	87
IAGAN, EMILY Pending at Beg of Period 80	N	lew Cases Filed 15	Cases Trans	Total 97		
Terminations Bankruptcy 3	Default 1	RefVacated 0	Court Trial	Dismiss 2	Other 3	Total 9
				Total Pending at En	nd of Period	88

DATE: 09/11/2019 TIME: 07:46 AM Foreclosure Statistics by Judge Reporting Period: August 2019

PAGE: 3 CMSR1062

Judge	xe.			9_					
Pending at Beg of Period 100 Terminations		New Cases Filed 16	Cases Tra	Tota 11					
Bankruptcy 0	Default 7	RefVacated 0	Court Trial 0	Dismiss 6	Other 8	Tota			
				Total Pending at	End of Period	9:			
KILBANE, ASHLEY		N. G. Bil. I	C T	C 17 /D .:		T			
Pending at Beg of Period 99		New Cases Filed 16	Cases Ira	nnsferred In / Reactiv 0	rated	Tota 115			
Terminations Bankruptcy	Default	RefVacated	Court Trial	Dismiss	Other	Tota			
1	2	0	0	3	6	12			
				Total Pending at I	End of Period	103			
MATIA, DAVID T					8				
Pending at Beg of Period 92		New Cases Filed 21	Cases Tra	Total					
Terminations	D.C. I		CT: 1	2	Other				
Bankruptcy 1	Default 7	RefVacated 0	Court Trial 0	Dismiss 4	Other 10	Total 22			
				Total Pending at E	and of Period	93			
MCCLELLAND, ROBERT C									
Pending at Beg of Period 95 Terminations	1	New Cases Filed 28	Cases Tran	Cases Transferred In / Reactivated					
Bankruptcy 0	Default 1	RefVacated 0	Court Trial	Dismiss 2	Other 6	Total 9			
				Total Pending at E	nd of Period	115			
MCCORMICK, TIMOTHY Pending at Beg of Period 87	1	New Cases Filed	Cases Tran	nsferred In / Reactive	ted	Total 105			
Terminations Bankruptcy	Default 6	RefVacated 0	Court Trial	Dismiss 3	Other 5	Total 15			
				Total Pending at E		90			
ACDONNELL MANCY D									
MCDONNELL, NANCY R Pending at Beg of Period 103	N	lew Cases Filed 22	Cases Trans	sferred In / Reactiva 0	ted	Total 125			
Terminations Bankruptcy 0	Default 5	RefVacated 0	Court Trial 0	Dismiss 2	Other 0	Total 7			
				Total Pending at En	d of Period	118			
ICGINTY, WILLIAM T	2								
Pending at Beg of Period 94	N	ew Cases Filed 15	Cases Trans	sferred In / Reactivat	ed	Total 110			
Terminations	Dofault		Court Trial	Dismiss	Other	Total			
Bankruptcy 1	Default 3	RefVacated 0	0	Dismiss 2	4	10			

MIDAY, SHERRIE

DATE: 09/11/2019 TIME: 07:46 AM Foreclosure Statistics by Judge Reporting Period: August 2019

PAGE: 4 CMSR1062

Judge				7			
Pending at Beg of	Period 81		New Cases Filed 19	Cases Tra	Tota 101		
Terminations Bank	cruptcy 0	Default 3	RefVacated 0	Court Trial	Dismiss 4	Other 7	Total
					Total Pending at	End of Period	87
O'DONNELL, JOHN P	Daniad		New Cases Filed	Coope Tro	nsferred In / Reactiv	entod	Total
Pending at Beg of	65		New Cases Filed 19	Cases Ira	nsierred in / Reactiv	aled	85
Terminations Bank	ruptcy	Default	RefVacated	Court Trial	Dismiss	Other	Total
	1	3	0	1	6	3	. 14
9					Total Pending at I	End of Period	71
RUSSO, JOHN J Pending at Beg of	Pending at Beg of Period New Cases Filed Cases Transferred In / Reactivated 7 0						
Terminations Bankı	ruptcy 0	Default 0	RefVacated 0	Court Trial	Dismiss 2	Other 2	Total 4
					Total Pending at E	nd of Period	33
RUSSO, JOSEPH D					4		
Pending at Beg of I	Period 90		New Cases Filed 18	Cases Tran	nsferred In / Reactive 1	ated	Total 109
Bankr	uptcy 0	Default 3	RefVacated 0	Court Trial	Dismiss 6	Other 5	Total 14
					Total Pending at E	nd of Period	95
RUSSO, MICHAEL J Pending at Beg of P	eriod 103		New Cases Filed	Cases Tran	sferred In / Reactiva	ted	Total 119
Terminations		D.C. II		C T: 1		0.1	
Bankr	uptcy 1	Default 4	RefVacated 0	Court Trial 0	Dismiss 6	Other 6	Total 17
					Total Pending at Er	nd of Period	102
RUSSO, NANCY MARGARET Pending at Beg of P	eriod 48	1	New Cases Filed 19	Cases Trans	sferred In / Reactiva	ted	Total 68
Terminations Bankru	optcy 0	Default 2	RefVacated 0	Court Trial 0	Dismiss 5	Other 1	Total 8
					Total Pending at En	d of Period	60
AFFOLD, SHIRLEY STRICKLAN					0 17 /- 3		
Pending at Beg of Pe	eriod 100	,	New Cases Filed 15	Cases Trans	ferred In / Reactivat 0	ed	Total 115
Terminations Bankru	ptcy 1	Default 11	RefVacated 0	Court Trial	Dismiss 6	Other 11	Total 29

DATE: 09/11/2019 TIME: 07:46 AM Foreclosure Statistics by Judge Reporting Period: August 2019

PAGE: 5 CMSR1062

Judge						
Pending at Beg of Period		New Cases Filed	Cases Tra	Tota		
Terminations						
Bankruptcy 0	Default 12	RefVacated 0	Court Trial	Dismiss 6	Other 10	Total
				Total Pending at 1	End of Period	113
SHEEHAN, BRENDAN J						
Pending at Beg of Period 88		New Cases Filed	Cases Tra	nsferred In / Reactiv 0	rated	Total 107
Terminations		17		U		107
Bankruptcy 2	Default 1	RefVacated 0	Court Trial 0	Dismiss 2	Other 4	Total 9
				Total Pending at F	End of Period	98
SUTULA, JOHN D			1			
Pending at Beg of Period		New Cases Filed	Cases Trai	nsferred In / Reactiv	ated	Total
106		20		1		127
Terminations Bankruptcy	Default	RefVacated	Court Trial	Dismiss	Other	Total
2	0	0	, 1	2	8	13
				Total Pending at E	nd of Period	114
SUTULA, KATHLEEN ANN						
Pending at Beg of Period	1	New Cases Filed	Cases Tran	nsferred In / Reactiva	ated	Total
75 Terminations		15		1		91
Bankruptcy	Default	RefVacated	Court Trial	Dismiss	Other	Total
3	7	0	0	4	7	21
				Total Pending at E	nd of Period	70
SYNENBERG, JOAN						
Pending at Beg of Period	1	New Cases Filed	Cases Tran	sferred In / Reactiva	ted	Total
90 Terminations		16		1		107
Bankruptcy	Default	RefVacated	Court Trial	Dismiss	Other	Total
2	1	0	0	9	4	16
	4			Total Pending at Er	nd of Period	91
TURNER, DEBORAH M						
Pending at Beg of Period	N	lew Cases Filed	Cases Trans	sferred In / Reactiva	ted	Total
99 Terminations		22		1		122
Bankruptcy	Default	RefVacated	Court Trial	Dismiss	Other	Total
1	4	0	0	5	9	19

Monthly Summary

MONTHLY SUMMARY August 2019

TRIALS

		ASSIGNED				JURY COURT						PENDING				
NAME	PEND	CV	CR	TOT	CV	CR	TOT	CV	CR	TOT	DISP	CV	FR	CR	TOI	1
Dick Ambrose	423	57	40	97	0	0	0	0	0	0	84	207	64	165	436	- 13
Deena R. Calabrese	412	52	32	84	0	2	2	0	0	0	72	228	90	106	424	- 12
J. Philip Calabrese	390	55	23	78	0	0	0	0	0	0	66	182	112	108	402	- 12
Maureen Clancy	391	57	34	91	0	0	0	0	0	0	83	213	74	112	399	- 8
Cassandra Collier-Willia	426	50	33	83	0	0	0	0	0	0	83	188	84	154	426	0
Brian J. Corrigan	468	56	37	93	0	0	0	0	0	0	66	285	93	117	495	- 27
Peter J. Corrigan	441	54	36	90	0	0	0	0	0	0	83	205	82	161	448	- 7
Nancy A. Fuerst	395	49	27	76	1	1	2	0	0	0	87	224	69	91	384	+ 11
Steven E. Gall	454	51	39	90	0	1	1	0	0	0	88	214	93	149	456	- 2
Hollie L. Gallagher	403	52	35	87	0	2	2	0	0	0	93	209	80	108	397	+ 6
Kelly A. Gallagher	439	52	42	94	0	1	1	0	0	0	87	198	117	131	446	- 7
Shannon M. Gallagher	413	53	32	85	0	0	0	0	0	0	80	205	104	109	418	- 5
Daniel Gaul	451	53	27	80	0	1	1	0	0	0	97	189	86	159	434	+ 17
Emily Hagan	448	53	37	90	0	0	0	0	0	0	91	207	86	154	447	+ 1
Wanda C. Jones	475	54	50	104	0	0	0	0	0	0	99	204	94	182	480	- 5
Ashley Kilbane	527	54	28	82	0	3	3	0	0	0	105	246	102	156	504	+ 23
David T. Matia	444	49	49	98	0	0	0	0	0	0	103	210	93	136	439	+ 5
Robert C. McClelland	490	54	29	83	0	0	0	0	0	0	81	244	113	135	492	- 2
Timothy McCormick	349	54	28	82	0	0	0	0	0	0	71	190	90	80	360	- 11
Nancy R. McDonnell	417	55	42	97	0	1	1	1	0	1	59	221	118	116	455	- 38
William T. McGinty	513	52	27	79	0	0	0	1	1	2	96	240	95	161	496	+ 17
Sherrie Miday	459	52	40	92	0	0	0	0	0	0	91	257	85	118	460	- 1
John P. O'Donnell	419	56	37	93	0	0	0	1	0	1	103	201	71	137	409	+ 10
John J. Russo	127	30	10	40	0	0	0	0	1	1	35	62	33	37	132	- 5
Joseph D. Russo	578	48	37	85	0	0	0	0	0	0	93	243	95	232	570	+ 8
Michael J. Russo	389	49	36	85	0	0	0	0	0	0	53	213	102	106	421	- 32
Nancy Margaret Russo	248	53	27	80	0	0	0	0	1	1	75	119	59	75	253	- 5
Shirley Strickland Saffold	463	53	40	93	0	0	0	0	0	0	113	222	85	136	443	+ 20
Michael P. Shaughnessy	441	56	34	90	0	1	1	0	1	1	90	208	113	120	441	0
Brendan J. Sheehan	360	50	21	71	0	2	2	0	2	2	59	168	98	106	372	- 12
John D. Sutula	619	52	49	101	0	0	0	0	2	2	100	307	114	199	620	- 1
Kathleen Ann Sutula	422	53	38	91	0	1	1	0	0	0	101	196	70	146	412	+ 10
Joan Synenberg	359	53	46	99	0	0	0	0	0	0	84	197	90	87	374	- 15
Deborah M. Turner	464	56	40	96	0	1	1	0	1	1	89	221	100	150	471	- 7
TOTALS	14517	1777	1182	2959	1	17	18	3	9	12	2860	7123	3054	4439	14616	- 99
		30.50				5.00		3		12		1123		4438		- 33

Year to Date Summary

SUMMARY FOR THE COURT January - August 2019

TRIALS

		A	SSIG!	VED		JURY COURT						PENDING				
NAME	PEND	CV	CR	TOT	C	V CR	TOT	CV	CR	TOT	DISP	CV	FR	CR	TO	
Dick Ambrose	428	401	293	694	1	3	4	1	3	4	686	207	64	165	436	- 8
Deena R. Calabrese	452	399	200	599	2	2	4	0	2	2	627	228	90	106	424	+ 28
J. Philip Calabrese	390	412	223	635	0	1	1	0	0	0	623	182	112	108	402	- 12
Maureen Clancy	375	405	261	666	2	4	6	0	0	0	642	213	74	112	399	- 24
Cassandra Collier-Willia	452	391	287	678	0	2	2	0	2	2	704	188	84	154	426	+ 26
Brian J. Corrigan	509	401	222	623	1	4	5	0	2	2	637	285	93	117	495	+ 14
Peter J. Corrigan	450	395	291	686	2	4	6	0	3	3	688	205	82	161	448	+ 2
Nancy A. Fuerst	392	385	262	647	2	8	10	0	0	0	655	224	69	91	384	+ 8
Steven E. Gall	450	384	305	689	1	5	6	1	2	3	683	214	93	149	456	- 6
Hollie L. Gallagher	372	397	247	644	. 1	4	5	1	0	1	619	209	80	108	397	- 25
Kelly A. Gallagher	452	396	278	674	0	2	2	0	1	1	680	198	117	131	446	+ 6
Shannon M. Gallagher	486	399	263	662	1	0	1	3	5	8	730	205	104	109	418	+ 68
Daniel Gaul	482	389	306	695	2	2	4	3	1	4	743	189	86	159	434	+ 48
Emily Hagan	454	382	291	673	0	4	4	0	1	1	680	207	86	154	447	+ 7
Wanda C. Jones	457	399	304	703	1	2	3	1	2	3	680	204	94	182	480	- 23
Ashley Kilbane	486	414	266	680	1	4	5	1	0	1	662	246	102	156	504	- 18
David T. Matia	416	400	337	737	0	7	7	1	2	3	714	210	93	136	439	- 23
Robert C. McClelland	492	391	263	654	0	1	1	6	5	11	654	244	113	135	492	0
Timothy McCormick	380	396	232	628	0	5	5	1	2	3	648	190	90	80	360	+ 20
Nancy R. McDonnell	408	410	288	698	1	6	7	2	1	3	651	221	118	116	455	- 47
William T. McGinty	528	399	300	699	0	2	2	4	4	8	731	240	95	161	496	+ 32
Sherrie Miday	484	404	294	698	0	3	3	1	3	4	722	257	85	118	460	+ 24
John P. O'Donnell	408	406	280	686	2	12	14	8	3	11	685	201	71	137	409	- 1
John J. Russo	189	. 88	117	205	3	1	4	0	2	2	262	62	33	37	132	+ 57
Joseph D. Russo	527	398	300	698	0	0	0	3	3	6	655	243	95	232	570	- 43
Michael J. Russo	408	404	241	645	3	3	6	2	4	6	632	213	102	106	421	- 13
Nancy Margaret Russo	223	415	229	644	0	1	1	0	7	7	614	119	59	75	253	- 30
Shirley Strickland Saffold	458	402	249	651	0	8	8	1	1	2	666	222	85	136	443	+ 15
Michael P. Shaughnessy	459	395	261	656	1	1	2	0	2	2	674	208	113	120	441	+ 18
Brendan J. Sheehan	370	385	239	624	2	7	9	1	3	4	622	168	98	106	372	- 2
John D. Sutula	583	403	344	747	1	3	4	3	5	8	710	307	114	199	620	- 37
Kathleen Ann Sutula	406	399	258	657	0	8	8	0	2	2	651	196	70	146	412	- 6
Joan Synenberg	374	412	299	711	1	2	3	0	1	1	711	197	90	87	374	0
Deborah M. Turner	434	387	246	633	1	2	3	0	1	1	596	221	100	150	471	- 37
TOTALS	14634	13243	9076	22319	32	123	155	44	75	119	22337	7123	3054	4439	14616	+ 18

Corrections/Adjustments