

Statistics Report November 2019

# John J. Russo Administrative and Presiding Judge

# TABLE OF CONTENTS

### **Criminal Statistics**

Newly Filed, Re-Activated and Transferred in Cases	4
Yearly Criminal Terminations	5
Pending Criminal Cases End of Period	
Clearance Rate	7
Arrest to Disposition Timeline	8
Average Arrest to Disposition Timeline (Jail Cases)	9
Average Arrest to Disposition Timeline (Non-Jail Cases)	10
Average Arrest to Disposition Timeline (Jail and Non-Jail Cases)	11
Yearly Average Arrest to Disposition Timeline	12
Indictments and Informations Filed With the Clerk of Courts	13
Bail Case Arraignment Activity	14
Overall Arraignment Statistics	15
Foreclosure Statistics	
Total Pending Judicial Foreclosure Cases Referred to Magistrates	17
Total Pending Tax Lien & Certificate Cases Referred to Magistrates	18
Percentage of Pending Judicial Foreclosure Cases By Filing Year	19
Judicial Foreclosure Clearance Rate Year 2019	20
Avg. Number of Days to Disp. (Excl. Bank. Stays & Tax Lien & Tax Cert.)	21
Avg. Number of Days to Disp. (Excl. Bank. Stays & Incl. Tax Lien & Tax Cert.)	22
Total New Judicial Foreclosure Filings	23
New Marsh of Lien/Quiet Title/Partition Case Filings for Years 2005 – 2019 YTD	24
New Marsh of Lien/Quiet Title/Partition Case Filings by month for 2019 YTD	24
New Tax Lien & Certificate Filings for Years 2005 – 2019 YTD	25
New Tax Lien & Certificate Filings by Month for Year 2019 YTD	25
Total New Judicial Foreclosure Filings Years 2005 – 2019 YTD	26
Total New Judicial Foreclosure Filings by Month for Year 2019 YTD	26
Magistrate's Monthly Reports	27
Report CMSR1062 - Judicial Foreclosure Statistics by Judge	35
Monthly Summary	41
Year to Date Summary	
Corrections/Adjustments	45

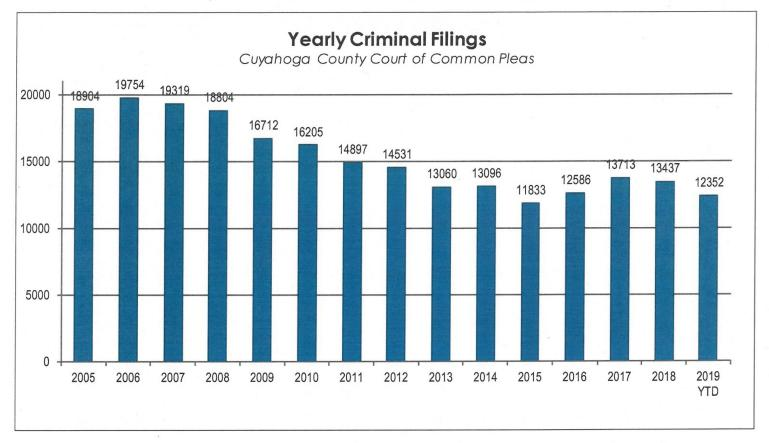


# **Criminal Case Statistics**



## Newly Filed, Re-Activated and Transferred in Cases

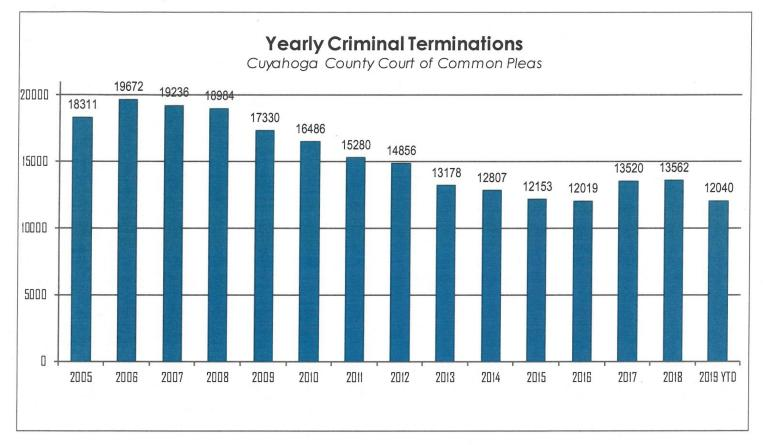
The following chart is a representation of all filed cases in Cuyahoga County Court of Common Pleas from 2005 – November 2019. Newly filed cases are defined as having been arraigned and assigned to a Judge. Re-activated cases are defined as cases where a defendant was unavailable for trial and has now become ready to proceed. Transferred cases are defined as cases moved from one judge's docket to another. This could be due to re-assignment to a Mental Health Judge or after additional information indicates that by Court rule, the case should have been assigned to another Judge.





# Yearly Criminal Terminations

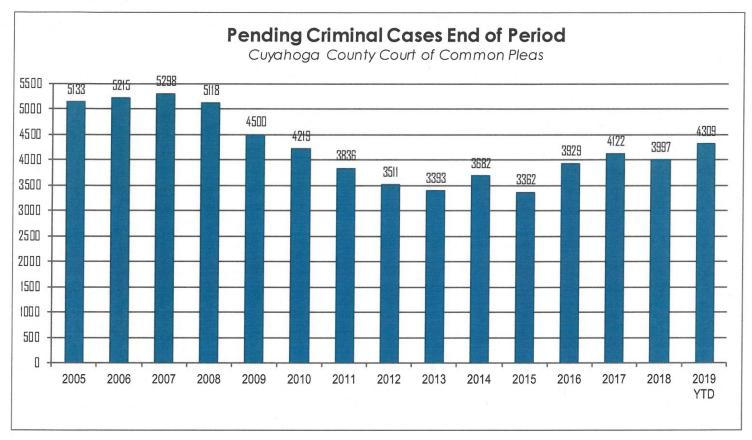
The following chart represents cases that have been terminated by the court from 2005 – November 2019. These cases have been terminated either by trial; plea, dismissal or a defendant is unavailable for trial or sentencing.





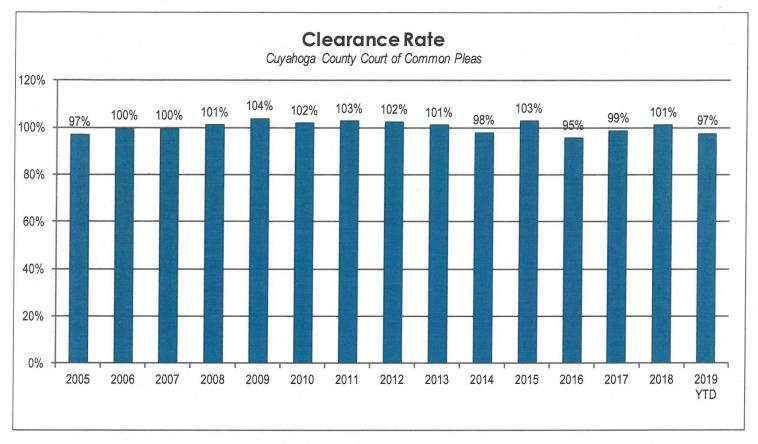
## Pending Criminal Cases End of Period

The following chart represents the total number of cases pending at the end of the reporting period from 2005 – November 2019. Pending criminal cases at the end of the period is determined by adding the total number of pending cases at the beginning of the reporting period, and all newly filed, re-activated and transferred in cases. The total number of cases terminated in the period is subtracted from the sum total pending at the beginning of the period to give the value pending at the end of the period.



## Clearance Rate

The Clearance Rate is the total number of outgoing cases as a percentage of the number of incoming cases. Clearance rate measures whether the court is keeping up with its incoming caseload. If cases are not disposed in a timely manner, a backlog of cases awaiting disposition will grow. A Clearance Rate of 100% indicates that at least as many cases have been filed, reopened, or reactivated in a period have been disposed.





#### Arrest to Disposition Timeline

Arrest to disposition timeline is a method to measure how felony cases flow through the Cuyahoga County Criminal Justice System. By capturing how long a case takes to move from stage to stage, we can examine where problems may exist and where potential improvements in case processing can be made.

The source data was extracted from the Cuyahoga County Court of Common Pleas Case Management System. The overall population of sample data was based on cases terminated in a given month excluding cases that have gone through diversion programs. A case is defined as a defendant and all charges involved in a single incident. The period for the extracted data is from November 2019.

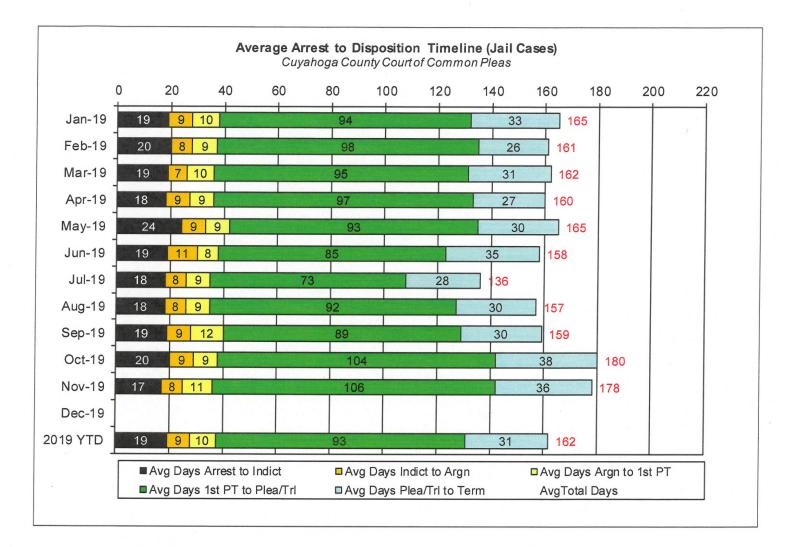
The stages examined were:

Arrest to Indictment Indictment to Arraignment Arraignment to 1<sup>st</sup> Pre-Trial 1<sup>st</sup> Pre-Trial to Plea/Trial Plea/Trial to Termination

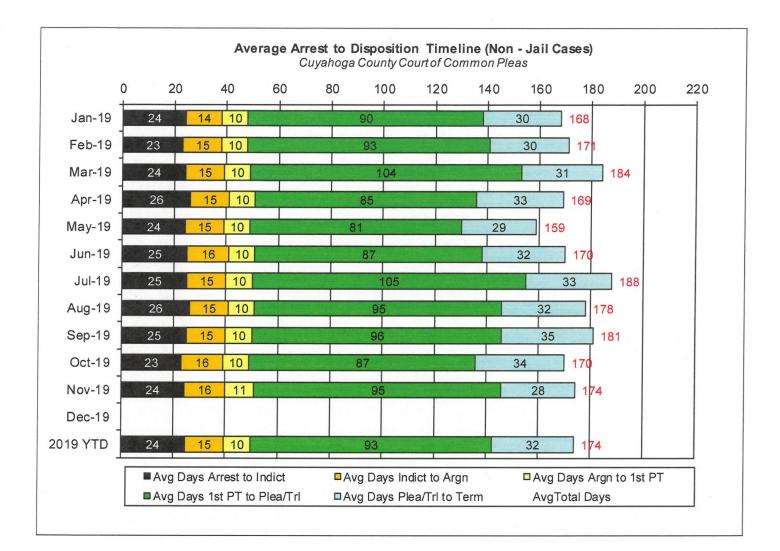
Due to the fact that each case may or may not have all of the stage date elements, a method to arrive at stage averages was applied. For a case to be included in the average for a stage there would need to be both dates for the given stage. A case would be included in the Arrest to Indictment stage if both arrest date and indictment date were available. This method was applied to each of the five stages. Next we calculated the total number of cases that met the date criteria for each of the ranges and also the total number of days between each date. To arrive at an average, the total number of days for each case in each range was calculated and divided by the total number of cases that met the date criteria. If a case had a time period or periods where the defendant was capiased or referred to the Psych Clinic, that amount of time was subtracted from the appropriate range. For re-indicted cases, the original arrest date is used.

The following three charts are for Jail, Non-Jail and combined Jail and Non-Jail cases. Jail and Non-Jail cases are defined by the posting of bond prior to plea or trial.

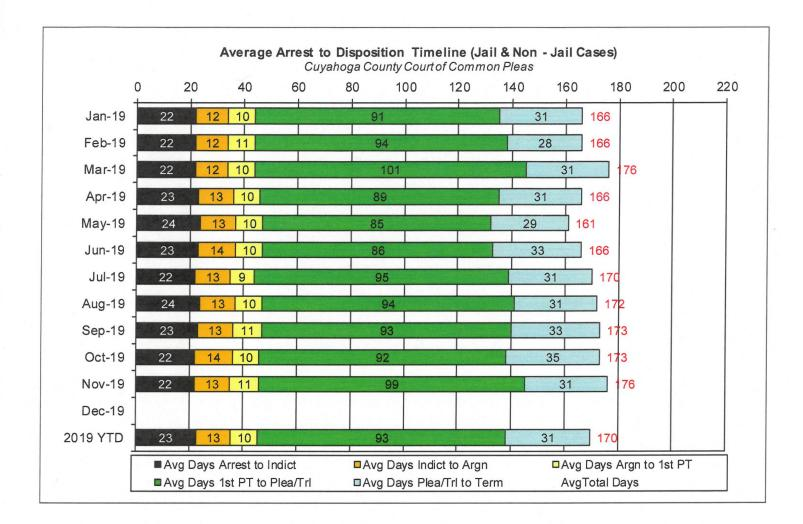
# Average Arrest to Disposition Timeline (Jail Cases)

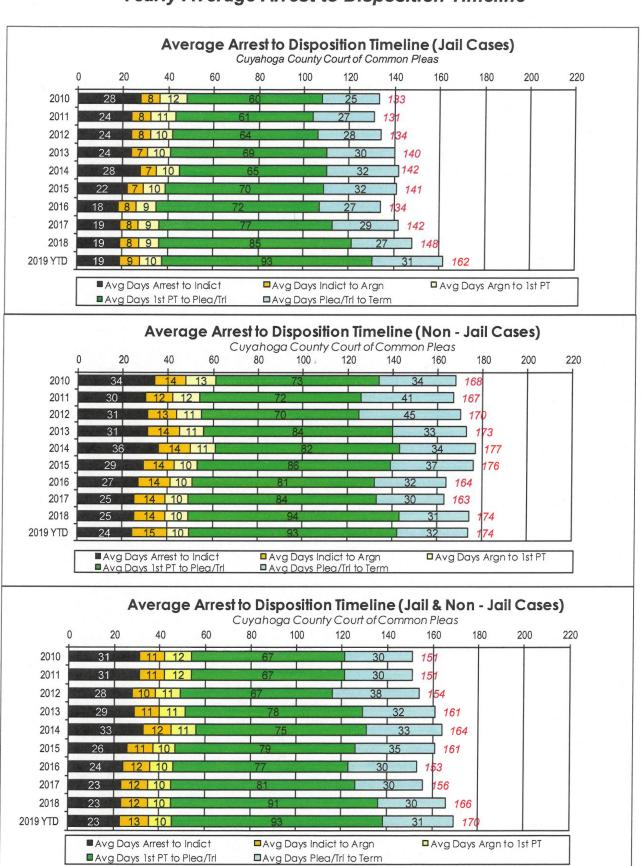


# Average Arrest to Disposition Timeline (Non-Jail Cases)



# Average Arrest to Disposition Timeline (Jail and Non-Jail Cases)

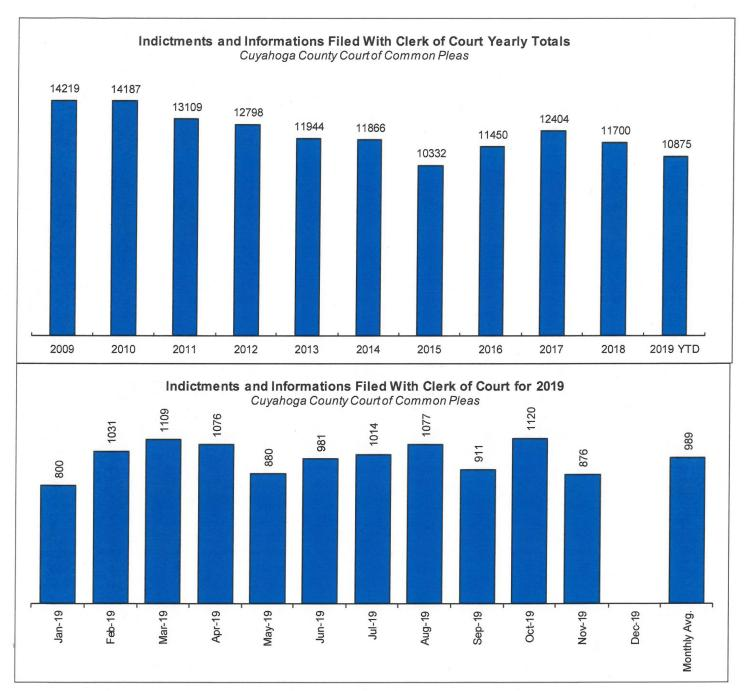




# Yearly Average Arrest to Disposition Timeline

# Indictments and Informations Filed With the Clerk of Courts

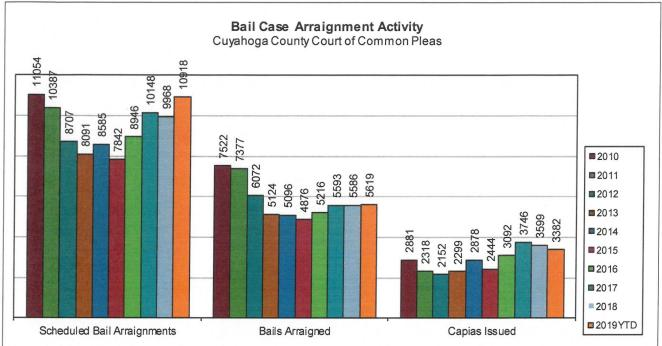
The following charts are reflective of Indictments and Informations filed with the Criminal Clerk of Courts from 2000. The source for this information was the Criminal Clerk's Office.

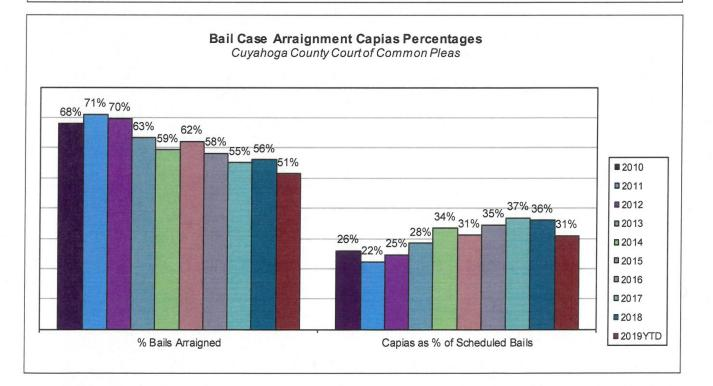




# **Bail Case Arraignment Activity**

The following charts are reflective of arraignment activity where the defendant was not incarcerated at the time of arraignment. The source for this information was the Criminal Records Department.

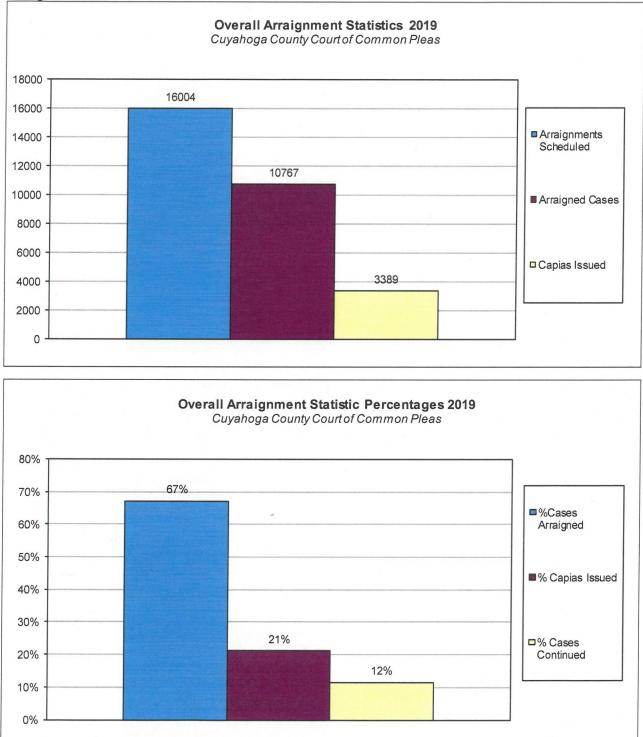






# **Overall Arraignment Statistics**

The arraignment statistics were provided by the Criminal Records Department. They are provided to give a representation of arraignment activity in the Court in 2019. These statistics include jail and non – jail arraignments.



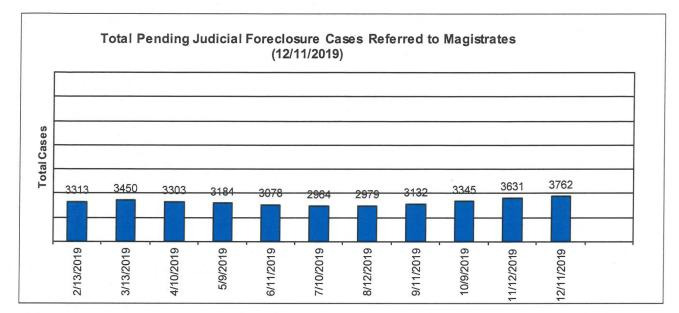


# Judicial Foreclosure Statistics

<sup>1</sup> For clarification purposes, Foreclosure cases in this report are identified as Judicial Foreclosure filings (filing codes 1460 (Foreclosure Marsh. Of Lien), 1465(Tax Lien), 1466 (Tax Certificate), 1470 (Quiet Title), and 1480 (Partition)). These cases are different from Board of Revision Foreclosures, which are not reported here.

# **Total Pending Judicial Foreclosure Cases Referred to Magistrates**


The following chart is a display of the total number of pending Judicial Foreclosure cases referred to the Magistrates on specific dates. The table below shows the number of these cases pending from each year since 2005.



	As of:	2/13/2019	3/13/2019	4/10/2019	5/9/2019	6/11/2019	7/10/2019	8/12/2019	9/11/2019	10/9/2019	11/12/2019	12/11/2019	
Year													
1993		0	1	1	1	0	0	0	0	0	0	0	
2002		0	0	0	0	0	0	0	0	0	1	0	
2005		1	1	1	1	1	0	0	0	0	0	0	
2006		0	0	0	0	1	0	0	1	1	1	0	
2007		0	0	0	0	0	0	0	0	0	0	0	
2008		0	0	0	0	0	0	0	0	0	0	0	
2009		1	1	1	1	1	0	0	0	0	0	0	
2010		3	3	3	2	2	0	0	0	0	0	0	
2011		4	3	3	3	3	2	1	1	1	1	1	
2012		3	3	3	3	2	1	1	1	1	1	1	
2013		4	4	5	3	3	3	2	0	1	1	1	
2014		15	15	15	14	14	12	12	11	10	9	8	
2015		20	19	16	15	14	9	9	9	7	10	10	
2016		58	49	43	35	29	24	22	22	19	18	16	
2017		218	195	156	137	108	93	78	61	49	42	36	
2018		2536	2237	1872	1525	1183	922	741	569	452	353	279	
2019		450	919	1184	1444	1717	1898	2113	2457	2804	3194	3410	
Total		3313	3450	3303	3184	3078	2964	2979	3132	3345	3631	3762	

# Total Pending Tax Lien & Certificate Cases Referred to Magistrates

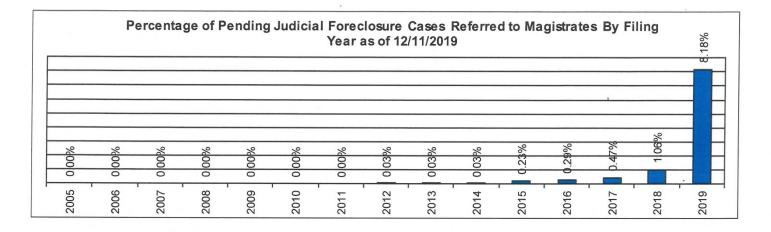
The following chart is a display of the number of pending tax Judicial Foreclosure cases referred to the Magistrates on specific dates. The table below shows the number of pending tax Judicial Foreclosure cases in each year since 2005.



	As of:	2/13/2019	3/13/2019	4/10/2019	5/9/2019	6/11/2019	7/10/2019	8/12/2019	9/11/2019	10/9/2019	11/12/2019	12/11/2019	
Year									•				
2005		0	0	0	0	0	0	0	0	0	0	0	
2006		0	0	0	0	0	0	0	0	0	0	0	
2007		0	0	0	0	0	0	0	0	0	0	0	
2008		0	0	0	0	0	0	0	0	0	0	0	
2009	2	1	1	1	1	1	0	0	0	0	0	0	
2010		1	1	1	0	0	0	0	0	0	0	0	
2011		3	2	2	2	2	1	1	1	1	1	. 1	
2012		3	3	3	3	2	1	1	1	1	1	1	
2013		2	2	3	2	1	1	1	0	1	1	1	
2014		5	6	6	6	7	5	5	4	3	2	2	
2015		3	4	3	4	4	2	2	3	3	5	5	
2016		9	7	6	4	3	1	1	3	3	3	2	
2017		28	26	20	12	9	10	10	8	7	5	5	
2018		1047	903	730	607	460	349	270	202	162	124	102	
2019		60	291	355	453	613	693	811	1084	1375	1693	1719	
Total		1162	1246	1130	1094	1102	1063	1102	1306	1556	1835	1838	

# Percentage of Pending Judicial Foreclosure Cases By Filing Year

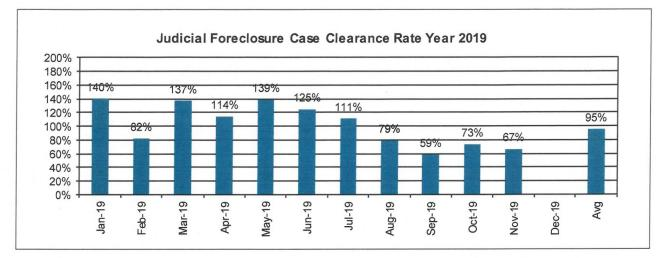
The following chart is a representation of the total number of pending Judicial Foreclosure cases by filing year expressed as a percentage on a specific date. The table below is the supporting data for this chart.

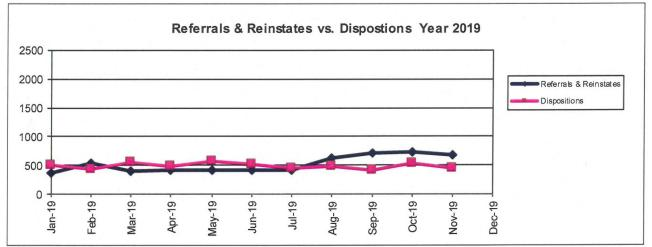


	As of:	12/11/2019	% of Total
Year			
1993		0	0.00%
2005		0	0.00%
2006		0	0.00%
2007		0	0.00%
2008		0	0.00%
2009		0	0.00%
2010		0	0.00%
2011		0	0.00%
2012		1	0.03%
2013		1	0.03%
2014		1	0.03%
2015		8	0.23%
2016		10	0.29%
2017		16	0.47%
2018		36	1.06%
2019		279	8.18%
Total		3410	10.32%

# Judicial Foreclosure Clearance Rate Year 2019

The Clearance Rate is the number of outgoing cases as a percentage of the number of incoming cases. Clearance rate measures whether the court is keeping up with its incoming caseload. If cases are not disposed in a timely manner, a backlog of cases awaiting disposition will grow. A Clearance Rate of 100% indicates that at least as many cases as have been filed, reopened, or reactivated in a period have been disposed.



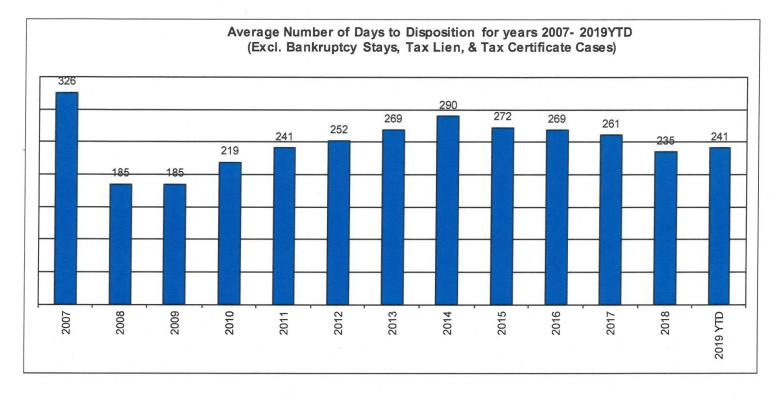


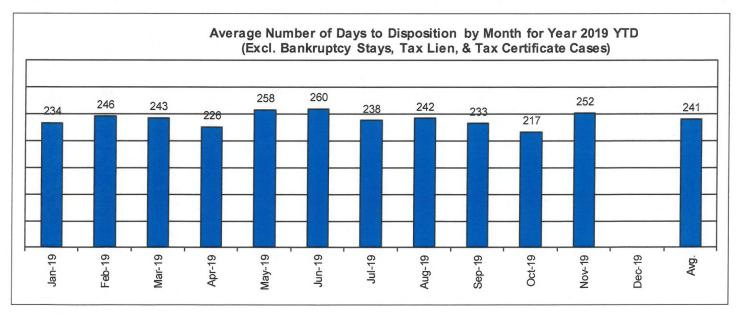
	Referrals & Reinstates	Dispositions	Clearance Rate
Jan-19	363	508	140%
Feb-19	537	441	82%
Mar-19	406	555	137%
Apr-19	421	481	114%
May-19	416	578	139%
Jun-19	415	518	125%
Jul-19	413	458	111%
Aug-19	623	494	79%
Sep-19	708	415	59%
Oct-19	734	539	73%
Nov-19	679	453	67%
Dec-19			
Avg	520	495	95%
Total	5715	5440	



# Avg. Number of Days to Disp. (Excl. Bank. Stays & Tax Lien & Tax Cert.)

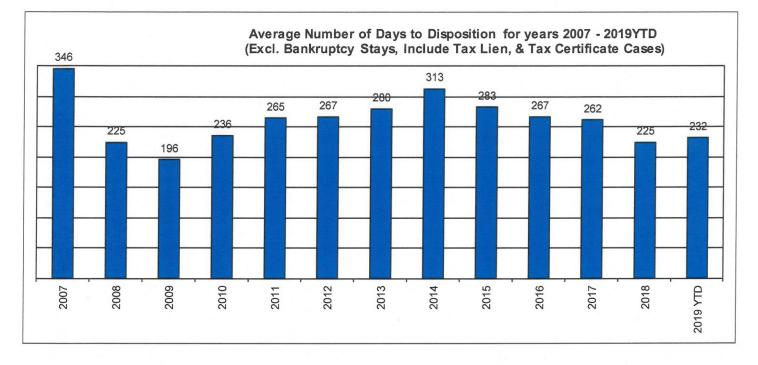
The average number of days to disposition is the number of days from filing to a final disposition entry being filed with the Clerk of Court. The data sample is based on all judicial foreclosure cases terminated by decree or dismissal (cases terminated by bankruptcy are not included) in a month. Each case is examined to determine the number of days between filing and termination with the periods that a case may have been in bankruptcy subtracted. Adding the total days of all of the cases minus bankruptcy periods and dividing by the total number of cases calculates the average. In the following chart, tax judicial foreclosure cases are excluded.

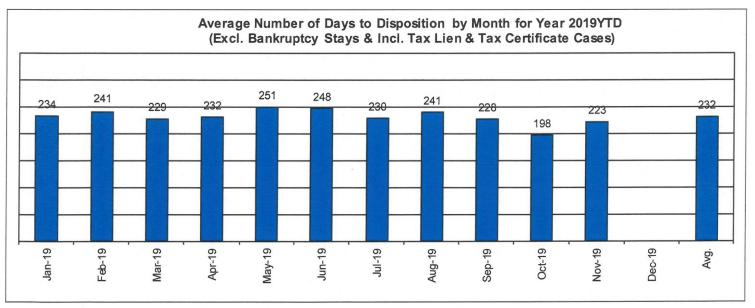




# Avg. Number of Days to Disp. (Excl. Bank. Stays & Incl. Tax Lien & Tax Cert.)

The average number of days to disposition is the number of days from filing to a final disposition entry being filed with the Clerk of Court. The data sample is based on all Judicial Foreclosure cases terminated by decree or dismissal (cases terminated by bankruptcy are not included) in a month. Each case is examined to determine the number of days between filing and termination with the periods that a case may have been in bankruptcy subtracted. Adding the total days of all of the cases minus bankruptcy periods and dividing by the total number of cases calculates the average. In the following chart, all types of Judicial Foreclosure cases are included.





22]

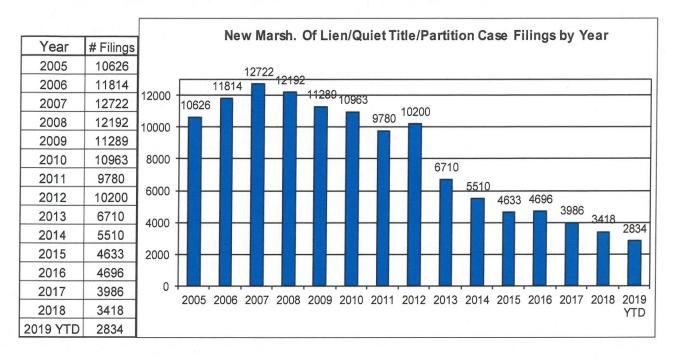
# **Total New Judicial Foreclosure Filings**

The following charts are provided as a historical view of new judicial foreclosure filings.

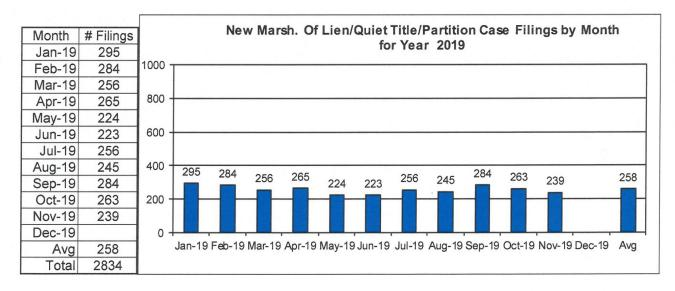
- 1. Total New Judicial Foreclosure Filings from 2005 2019 by year
- 2. Total New Marsh of Lien/Quiet Title/Partition Filings from 2005 2019 by month
- 3. Total New Tax Lien & Tax Certificate Filings for 2005 2019 by month
- 4. Total New Judicial Foreclosure Filings from 2005 2019 by month



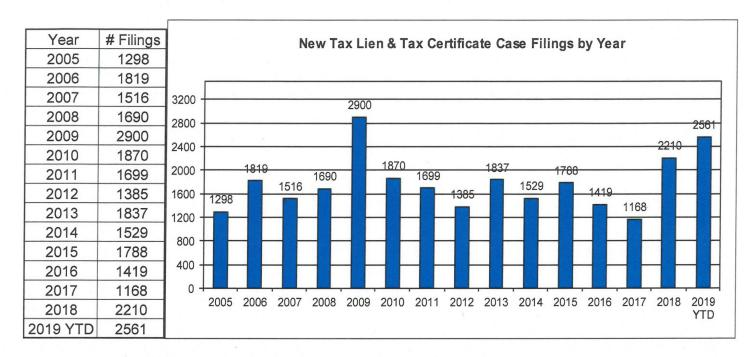
New Marsh of Lien/Quiet Title/Partition Case Filings for Years 2005 – 2019 YTD



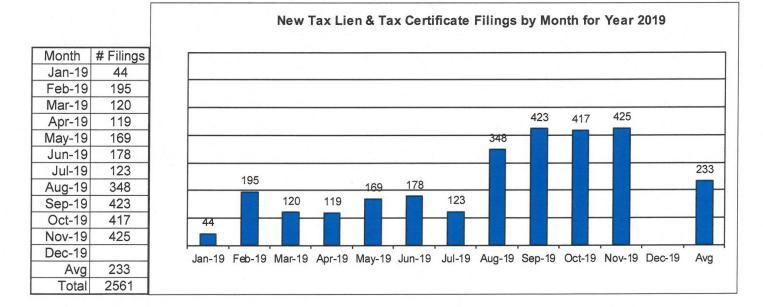
# New Marsh of Lien/Quiet Title/Partition Case Filings by month for 2019 YTD



# New Tax Lien & Certificate Filings for Years 2005 – 2019 YTD

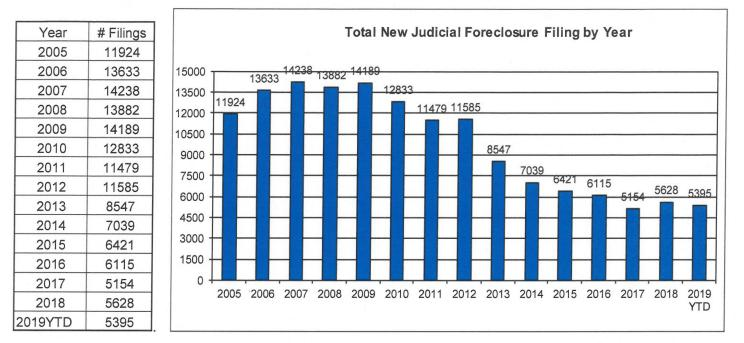


# New Tax Lien & Certificate Filings by Month for Year 2019 YTD

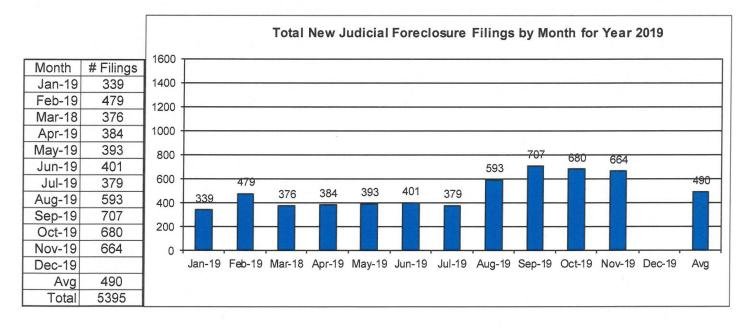




# Total New Judicial Foreclosure Filings Years 2005 – 2019 YTD



# Total New Judicial Foreclosure Filings by Month for Year 2019 YTD



# Magistrate's Monthly Reports

The Magistrates' Monthly Report consists of 5 reports. Below is a description of each.

### Magistrate's Monthly Supplemental Journal Entry Report (R415)

Retrieves total number of supplemental entries and Decrees of Confirmation of Sheriff's sale created during a specific period. A supplemental entry is any journal created by a magistrate, which does not close out a case. For example, any magistrate's order (MG) setting a hearing, any journal entry (JE) ruling on a motion, journals confirming Sheriff's sales, etc.).

### Magistrate's Full Disposition Count by Magistrate Report (R413)

Retrieves total number of cases disposed of during a specific period. The dispositions are grouped by Magistrate and then broken down by the type of disposition (i. e. Default, Dismissed with Prejudice, Dismissed without Prejudice, etc.) This report can be printed three different ways. Including tax cases (Full Dispositions), excluding tax cases (Non-Tax Dispositions), and Tax cases only (Tax Dispositions).

#### Magistrate's Monthly Cases Referred/Reinstated Report (R418)

Retrieves newly filed cases referred to the Magistrates Dept. and cases previously disposed by the Magistrates Dept. that are reinstated and re-referred to the magistrates. The cases are separated by Tax (filing code 1465; Tax Judicial Foreclosure & 1466; Tax Certificate Judicial Foreclosure) and Non-Tax (1460; Judicial Foreclosure Marsh. Of Lien, 1480; Partition, 1470; Quiet Title, misc. (i. e. 1391; Contract Other, etc.).

#### Magistrate's Monthly Hearing Totals Report (R3146)

Retrieves total number of hearings held during one month. The hearings are grouped by Magistrate and then broken down by what type hearing was held (i. e. Default, Pretrial, etc.).

#### Magistrate's Monthly Case Load Report (R3147)

Retrieves individual caseload totals for individual magistrates during a specific period. The cases are grouped by magistrate and then broken down by case type (i. e. tax judicial foreclosure, tax certificate judicial foreclosure and non-tax judicial foreclosure).

2019

3

**OFFICE OF THE MAGISTRATES** MAGISTRATE'S MONTHLY SUPPLEMENTALS BY CASE **REPORTING PERIOD:** NOVEMBER

PAGE: 1 CMSR415D

ŧ

AM

#### **SUPPLEMENTALS**

SOLLENILLAUS		
AUGUSTYN		159
BAKER		244
BUCHA		175
DAY		301
DYKE		284
GONZALEZ		141
GOZELANCZYK		116
HIPPLEY		39
JACKSON		144
JACKSON		158
KLEIN		212
LUCAS		149
WEISS		304
UNACCOUNTED	FOR	0
	TOTAL	2426
CONFIRMATIONS		
	TOTAL	2

TOTAL

© PROWARE 1997 - 2019

#### DATE: 12/11/2019

TIME: 8:14 AM

#### CUYAHOGA COUNTY COURT OF COMMON PLEAS OFFICE OF THE MAGISTRATES Full Disposition Count by Magistrate REPORTING PERIOD: FROM 11/01/2019 TO 11/30/2019

PAGE: 1 CMSR413

MagID	Dispose Type	Tax Cert.	Tax Treas.	Total
KCA				
	Bank Def	0 0	0	3
	Dism	2	3	20
	Ref. Vacate	0	Ő	0
	<b>Court Trial</b>	0	0	0
MACIET	Other	0	16	18
MAG'S 1	IUIAL	2	19	<u>49</u>
GDB				
ODD	Bank	0	0	1
	Def	1	0	21
	Dism	0	0	10
	Ref. Vacate	0	0	0
	Court Trial Other	0	12	0 16
MAG'S 1		1	12	<u>48</u>
SMB	Bank	0	0	2
	Def	1	0	7
	Dism	1	1	8
	Ref. Vacate	0	0	0
	Court Trial Other	0 0	0 4	1 5
MAG'S T		2	5	<u>23</u>
CED				
CED	Bank	0	0	0
	Def	0	0	3
	Dism	1	2	9
	Ref. Vacate	0	0	0
	Court Trial	0	0	0
MAG'S T	Other OTAL	0 1	4	8 <u>20</u>
JTD	Dank	0	2	2
	Bank Def	0	2 1	2 7
	Dism	Ő	3	15
	Ref. Vacate	0	0	0
	Court Trial	0	0	0
MAG'S T	Other	0	11 17	12
MAGST	OTAL	0	17	<u>36</u>
TG				
	Bank	0	0	4
	Def	0	0	11
	Dism Ref. Vacate	0	0	10 0
	Court Trial	0	0	0
	Other	0	10	10
MAG'S T	OTAL	1	10	<u>35</u>
BSG				
	Bank	0	0	0
	Def	0	0	13
	Dism Def Manata	0	2	7
	Ref. Vacate Court Trial	0 0	0	0 0
	Other	0	4	5
MAG'S TO		0	6	<u>25</u>
КН				
ANII	Bank	0	0	0
	Def	0	0	0
	Dism	0	0	3
RE 1997 - 2019		ř	Ū	5

262
110
150
2
159
32
0
453

DATE: 12/11/2019

TIME: 8:14 AM

#### CUYAHOGA COUNTY COURT OF COMMON PLEAS OFFICE OF THE MAGISTRATES Full Disposition Count by Magistrate REPORTING PERIOD: FROM 11/01/2019 TO 11/30/2019

PAGE: 2 CMSR413

MagID	Dispose Type	Tax Cert.	Tax Treas.	Total
	Ref. Vacate	0	0	
	<b>Court Trial</b>	0	0	
	Other	0	7	
MAG'S 1	OTAL	0	7	1
ARJ	Bank	0	0	,
	Def	0	0	
	Dism	0	2	1
	Ref. Vacate	0	0	1.
	Court Trial	0	0	i
	Other	Ő	4	2
MAG'S T		Ő	6	2
JLJ	Bank	0	0	(
	Def	Ő	Ő	1:
	Dism	0	1	
	Ref. Vacate	0	0	(
	<b>Court Trial</b>	0	0	(
	Other	0	18	19
MAG'S T	OTAL	0	19	43
MIZ				
MK	Bank	0	0	3
	Def	1	0	8
	Dism	1	1	10
	Ref. Vacate	0	0	(
	Court Trial	Ő	0	C
	Other	Ő	17	20
MAG'S T		2	18	41
PL	Bank	0	1	2
	Def	1	1	2
	Dism	1	3	16
	Ref. Vacate	0	0	0
	Court Trial	Ő	0	1
	Other	0	16	16
MAG'S TO		2	20	43
CW	Deale	0		10
	Bank	0	4	13
	Def	0	0	9
	Dism Def Vesste	1	9	27
	Ref. Vacate	0	0	0
	Court Trial	0	0	0
MAG'S TO	Other	0	6 19	10 <u>59</u>

**DATE:** 12/11/2019 **TIME:** 08:14 AM

#### OFFICE OF THE MAGISTRATES MAGISTRATE'S MONTHLY REF/REIN CASES FROM 11/01/2019 TO 11/30/2019

**CMSR418** 

MAGISTRATE		Tax Treas.	NEW REFE Tax Cert.	<b>RRALS</b> Non-Tax	Total	Tax Treas.	<b>REINST</b> A Tax Cert.	ATED Non-Tax	Tota
AUGUSTYN/KEVIN/C		23	1	5	29	0	0	3	3
BAKER/GAIL/D		49	0	18	67	0	0	2	2
BUCHA/STEPHEN/M		21	0	13	34	0	0	2	2
DAY/CHRISTOPHER/E		30	2	25	57	0	0	0	0
DYKE/JOHN/T		37	2	25	64	0	0	1	1
GONZALEZ/TRACEY/		42	0	26	68	1	1	0	2
GOZELANCZYK/BRIAN/S		41	2	20	63	0	0	0	0
HIPPLEY/KEVIN/		2	0	6	8	0	0	1	1
JACKSON/AMY/R		33	0	21	54	0	0	1	1
JACKSON/JIM/L		37	0	19	56	1	0	1	2
KLEIN/MONICA/		33	1	14	48	0	0	2	2
LUCAS/PAUL/		28	1	25	54	0	0	2	2
WEISS/CAROL/		39	1	17	57	1	0	1	2
TOTAL		415	10	234	659	3	1	16	20
COMBINED TOTAL	679								

DATE: 12/11/2019 TIME: 08:15 AM

#### OFFICE OF THE MAGISTRATES MAG MONTHLY HEARING TOTALS Reporting Period: November 2019

428

PAGE: 1 CMSR3146

		Monthly Hearing Total
AUGUSTYN		
Default Hearings	12	
Tax Hearings	17	
Pretrials	7	
TOTAL:	36	
BAKER		
Default Hearings	13	
Tax Hearings	23	
Pretrials	6	
TOTAL:	42	
BUCHA		
Default Hearings	3	
Tax Hearings	5	
Pretrials	15	
TOTAL:	23	
DAY		
Default Hearings	21	
Tax Hearings	39	
Pretrials	2	
TOTAL:	62	
DYKE		
Default Hearings	18	
Tax Hearings	26	
Pretrials	6	
TOTAL:	50	
GONZALEZ		
Default Hearings	8	
Tax Hearings	8	
Pretrials	1	
TOTAL:	17	
GOZELANCZYK		
Default Hearings	5	
Tax Hearings	12	
Pretrials	0	
TOTAL:	17	
HIPPLEY		
Default Hearings	0	
Tax Hearings	5	
Pretrials	0	
TOTAL:	5	
JACKSON		
Default Hearings	12	
Tax Hearings	18	
Pretrials	14	
TOTAL:	44	
JACKSON		
Default Hearings	10	
Tax Hearings	18	
Pretrials	8	

DATE: 12/11/2019 TIME: 08:15 AM

#### OFFICE OF THE MAGISTRATES MAG MONTHLY HEARING TOTALS Reporting Period: November 2019

PAGE: 2 CMSR3146

TOTAL:	36
KLEIN	
Default Hearings	11
Tax Hearings	29
Pretrials	6
TOTAL:	46
LUCAS	
Default Hearings	9
Tax Hearings	11
Pretrials	7
TOTAL:	27
WEISS	
Default Hearings	6
Tax Hearings	14
Pretrials	3
TOTAL:	23

DATE: 12/11/2019 TIME: 8:15 AM

Office of the Magistrates Magistrate's Monthly Case Load MONTH: NOVEMBER 2019

PAGE: 1 CMSR3147

					II. NOVENIDER 2013					
Magistrate Name	ľ	Non Tax Total		Tax Cert.	1	fax Treas.		Total Tax		Total Cases
AUGUSTYN		110		11		100		111		221
BAKER		163		20		174		194		357
BUCHA		80		11		79		90		170
DAY		137		17		127		144		281
DYKE		130		4		140		144		274
GONZALEZ		161		5		186		191		352
GOZELANCZYK		204		3		189		192		396
HIPPLEY		4		0		0		0		4
ACKSON		184		13		170		183		367
ACKSON		142		11		148		159		301
LEIN		158		13		169		182		340
LUCAS		189		12		201		213		402
WEISS		157		20		153		173		330
	-	1010			-	1001			-	
N	on Tax Total:	1819	Cert.Tax Total:	140	Tax Treas. Total:	1836	<b>Total Tax:</b>	1976	<b>Total Cases:</b>	3795

© PROWARE 1997 - 2019

## Report CMSR1062 - Judicial Foreclosure Statistics by Judge

Report CMSR1062 provides a list of judicial foreclosure case activity for each Judge. The report identifies how many cases were pending at the beginning of the period. The new cases filed and cases that were transferred in or reactivated are added to the number pending at the beginning of the period. It then shows the type and number of terminations for the period. The total terminations are subtracted from the total pending which provides the pending at the end of the period.

Foreclosure Statistics by Judge

DATE: 12/11/2019 TIME: 08:09 AM

Reporting Period: November 2019

Judge									
AMBROSE, DICK Pending at Beg of Period 66		New Cases Filed	Cases Tra	vated	Total 84				
Terminations Bankruptcy 0	Default 0	RefVacated 0	Court Trial 0	Dismiss 4	Other 2	Total 6			
				Total Pending at	End of Period	78			
CALABRESE, DEENA R Pending at Beg of Period 101		New Cases Filed 16	Cases Tra	nsferred In / Reactiv	vated	Total 118			
Terminations Bankruptcy 2	Default 1	RefVacated 0	Court Trial 0	Dismiss 1	Other 5	Total 9			
				Total Pending at I	End of Period	109			
CALABRESE, J. PHILIP Pending at Beg of Period 117 Terminations		New Cases Filed 19	Cases Tra	nsferred In / Reactiv 1	vated	Total 137			
Bankruptcy 0	Default 1	RefVacated 0	Court Trial 0	Dismiss 4	Other 7	Total 12			
				Total Pending at I	End of Period	125			
CLANCY, MAUREEN Pending at Beg of Period 94		New Cases Filed 19	Cases Tra	nsferred In / Reactiv 1	ated	Total 114			
Terminations Bankruptcy 0	Default 2	RefVacated 0	Court Trial 0	Dismiss 1	Other 4	Total 7			
				Total Pending at E	End of Period	107			
COLLIER-WILLIAMS, CASSANDRA Pending at Beg of Period 83		New Cases Filed 13	Cases Tran	nsferred In / Reactiv 1	ated	Total 97			
Terminations Bankruptcy 2	Default 3	RefVacated 0	Court Trial 0	Dismiss 5	Other 3	Total 13			
				Total Pending at E	and of Period	84			
CORRIGAN, BRIAN J Pending at Beg of Period 125		New Cases Filed 25	Cases Trar	nsferred In / Reactive 3	ated	Total 153			
Terminations Bankruptcy 3	Default 5	RefVacated 0	Court Trial 0	Dismiss 4	Other 4	Total 16			
				Total Pending at E	nd of Period	137			
CORRIGAN, PETER J Pending at Beg of Period 88		New Cases Filed 21	Cases Tran	Cases Transferred In / Reactivated					
Terminations Bankruptcy 2	Default 3	RefVacated 0	Court Trial 0	Dismiss 4	Other 6	Total 15			
				Total Pending at E	nd of Period	95			

FUERST, NANCY A

4

Foreclosure Statistics by Judge

DATE: 12/11/2019 TIME: 08:09 AM

Reporting Period: November 2019

PAGE: 2 CMSR1062

Judge			A						
	Beg of Period 91		New Cases Filed 18	Cases Tra	Total 110				
Terminations	Bankruptcy 0	Default 3	RefVacated 0	Court Trial 0	Dismiss 4	Other 4	Total 11		
			Total Pending at End of Period		99				
GALL, STEVEN E Pending at B	eg of Period 106		New Cases Filed 17	Cases Tra	ated	Total 124			
Terminations	Bankruptcy 5	Default 3	RefVacated 0	Court Trial 0	Dismiss 12	Other 1	Total 21		
			7		Total Pending at E	and of Period	103		
GALLAGHER, HOLLIE L Pending at B Terminations	eg of Period 94		New Cases Filed Cases Transferred In / Reactivated 20 1						
reminations	Bankruptcy 0	Default 3	RefVacated 0	Court Trial 0	Dismiss 3	Other 4	Total 10		
	8				Total Pending at E	nd of Period	105		
GALLAGHER, KELLY ANN Pending at B			New Cases Filed 21	Cases Tran	ated	Total 149			
Terminations	Bankruptcy 0	Default 4	RefVacated 0	Court Trial 0	Dismiss 3	Other 13	Total 20		
					Total Pending at E	nd of Period	129		
GALLAGHER, SHANNON Pending at B Terminations			New Cases Filed 18	Cases Tran	ited	Total 152			
	Bankruptcy 1	Default 4	RefVacated 0	Court Trial	Dismiss 4	Other 7	Total 17		
					Total Pending at En	nd of Period	135		
GAUL, DANIEL Pending at B Terminations	eg of Period 101		New Cases Filed 21	Cases Tran	ted	Total 125			
	Bankruptcy 0	Default 4	RefVacated 0	Court Trial 0	Dismiss 6	Other 7	Total 17		
				2	Total Pending at Er	nd of Period	108		
IAGAN, EMILY Pending at Bo	eg of Period 113		New Cases Filed 14	Cases Tran	ted	Total 131			
Terminations	Bankruptcy 0	Default 2	RefVacated 0	Court Trial 0	Dismiss 2	Other 4	Total 8		
					Total Pending at Er	nd of Period	123		

JONES, WANDA C

Foreclosure Statistics by Judge

DATE: 12/11/2019 TIME: 08:09 AM

### Reporting Period: November 2019

Judge						
Pending at Beg of Period 115		New Cases Filed 19	Cases Tra	Total 137		
Terminations Bankruptcy 0	Default 8	RefVacated 0	Court Trial 0	Dismiss 2	Other 5	Total 15
				Total Pending at I	End of Period	122
KILBANE, ASHLEY Pending at Beg of Period 118 Terminations		New Cases Filed 23	Cases Tran	nsferred In / Reactiv 1	ated	Total 142
Bankruptcy 0	Default 8	RefVacated 0	Court Trial 0	Dismiss 3	Other 12	Total 23
		0		Total Pending at E	End of Period	119
MATIA, DAVID T Pending at Beg of Period 110 Terminations		New Cases Filed 20	Cases Trar	ated	Total 133	
Bankruptcy 0	Default 5	RefVacated 0	Court Trial 0	Dismiss 4	Other 10	Total 19
				Total Pending at E	ind of Period	114
ACCLELLAND, ROBERT C Pending at Beg of Period 127		New Cases Filed 13	Cases Tran	ated	Total 145	
Terminations Bankruptcy 1	Default 4	RefVacated 0	Court Trial 0	Dismiss 17	Other 10	Total 32
				Total Pending at E	nd of Period	113
ACCORMICK, TIMOTHY Pending at Beg of Period 109 Terminations		New Cases Filed 19	Cases Tran	sferred In / Reactiva 1	ated	Total 129
Bankruptcy 2	Default 4	RefVacated 0	Court Trial 0	Dismiss 3	Other 9	Total 18
				Total Pending at E	nd of Period	111
ACDONNELL, NANCY R Pending at Beg of Period 129		New Cases Filed 25	Cases Tran	sferred In / Reactiva 2	ited	Total 156
Terminations Bankruptcy 6	Default 2	RefVacated 0	Court Trial 0	Dismiss 10	Other 4	Total 22
				Total Pending at E	nd of Period	134
ICGINTY, WILLIAM T Pending at Beg of Period 105		New Cases Filed 22	Cases Tran	sferred In / Reactiva 1	ted	Total 128
Terminations Bankruptcy 1	Default 4	RefVacated 0	Court Trial 0	Dismiss 6	Other 4	Total 15
				Total Pending at E	nd of Period	113

MIDAY, SHERRIE

Foreclosure Statistics by Judge

DATE: 12/11/2019 TIME: 08:09 AM

Reporting Period: November 2019

Judge						
Pending at Beg of Period 98		New Cases Filed 18	Cases Tra	vated	Total 117	
Terminations Bankruptcy 0	Default 4	RefVacated 0	Court Trial 0	Dismiss 2	Other 4	Total 10
				Total Pending at E	End of Period	107
O'DONNELL, JOHN P Pending at Beg of Period 84 Terminations		New Cases Filed 20	Cases Tra	nsferred In / Reactiv 2	ated	Total 106
Bankruptcy 0	Default 0	RefVacated 0	Court Trial 0	Dismiss 1	Other 3	Total 4
		2		Total Pending at E	End of Period	102
RUSSO, JOHN J Pending at Beg of Period 44 Terminations		New Cases Filed 13	Cases Tran	ated	Total 59	
Bankruptcy 0	Default 3	RefVacated 0	Court Trial 0	Dismiss 3	Other 3	Total 9
				Total Pending at E	and of Period	50
RUSSO, JOSEPH D Pending at Beg of Period 95		New Cases Filed 17	Cases Trar	ated	Total 113	
Terminations Bankruptcy 1	Default 0	RefVacated 0	Court Trial 0	Dismiss 2	Other 0	Total 3
				Total Pending at E	nd of Period	110
RUSSO, MICHAEL J Pending at Beg of Period 110 Terminations		New Cases Filed 18	Cases Tran	sferred In / Reactiva 3	ated	Total 131
Bankruptcy 1	Default 0	RefVacated 0	Court Trial 0	Dismiss 9	Other 0	Total 10
				Total Pending at En	nd of Period	121
RUSSO, NANCY MARGARET Pending at Beg of Period 73		New Cases Filed 20	Cases Tran	ited	Total 95	
Terminations Bankruptcy 0	Default 2	RefVacated 0	Court Trial 0	Dismiss 8	Other 5	Total 15
				Total Pending at Er	nd of Period	80
SAFFOLD, SHIRLEY STRICKLAND Pending at Beg of Period 115	;	New Cases Filed 24	Cases Tran	sferred In / Reactiva 0	ted	Total 139
Terminations Bankruptcy 1	Default 8	RefVacated 0	Court Trial 0	Dismiss 4	Other 2	Total 15
				Total Pending at Er	nd of Period	124

SHAUGHNESSY, MICHAEL P

Foreclosure Statistics by Judge

DATE: 12/11/2019 TIME: 08:09 AM

Reporting Period: November 2019

PAGE: 5 CMSR1062

Judge										
Pending at Beg of	Period 136		New Cases Filed 18	Cases Tran	nsferred In / Reactiv 1	ated	Total 155			
Terminations Ban	kruptcy 1	Default 3	RefVacated 0	Court Trial 0	Dismiss 5	Other 5	Total 14			
					Total Pending at E	and of Period	141			
SHEEHAN, BRENDAN J Pending at Beg of Period 112		1.	New Cases Filed 23	Cases Trar	nsferred In / Reactive 1	ated	Total 136			
Terminations Banl	kruptcy 1	Default 5	RefVacated 0	Court Trial 0	Dismiss 7	Other 12	Total 25			
					nd of Period	111				
UTULA, JOHN D Pending at Beg of Terminations	Period 149		New Cases Filed 27	Cases Tran	Cases Transferred In / Reactivated 2					
	cruptcy 0	Default 5	RefVacated 0	Court Trial 0	Dismiss 3	Other 12	Total 20			
					Total Pending at E	nd of Period	158			
SUTULA, KATHLEEN ANN Pending at Beg of Period 85		*	New Cases Filed 22	Cases Tran	nted	Total 108				
Terminations Bank	cruptcy 0	Default 2	RefVacated 0	Court Trial 0	Dismiss 4	Other 2	Total 8			
					Total Pending at E	nd of Period	100			
YNENBERG, JOAN Pending at Beg of	Period 105		New Cases Filed 23	Cases Tran	sferred In / Reactiva 3	ited	Total 131			
Terminations Bank	cruptcy 2	Default 4	RefVacated 0	Court Trial 0	Dismiss 2	Other 5	Total 13			
					Total Pending at E	nd of Period	118			
URNER, DEBORAH M Pending at Beg of	Period 115		New Cases Filed 21	Cases Tran	ted	Total 138				
Terminations Bank	cruptcy 0	Default 0	RefVacated 0	Court Trial 0	Dismiss 3	Other 7	Total 10			
					Total Pending at En	nd of Period	128			



# Monthly Summary

# MONTHLY SUMMARY November 2019

	TRIALS ASSIGNED JURY COURT PENDING															
NAME	PEND	CV CV	CR	TOT	CV	CR	ΤΟΤ	CV		ΤΟΤ	DISP	CV	FR	CR	тот	+ -
Dick Ambrose	445	53	39	92	0	1	1	0	0	0	64	234	78	161	473	- 28
Deena R. Calabrese	420	50	29	79	0	0	0	0	0	0	63	215	109	112	436	- 16
J. Philip Calabrese	442	55	20	75	0	1	1	0	0	0	68	210	124	115	449	- 7
Maureen Clancy	395	54	25	79	0	1	1	0	0	0	56	227	107	84	418	- 23
Cassandra Collier-Willia	430	50	29	79	0	0	0	0	0	0	84	197	84	144	425	+ 5
Brian J. Corrigan	562	55	21	76	0	0	0	0	0	0	113	262	136	127	525	+ 37
Peter J. Corrigan	447	55	22	77	0	0	0	0	0	0	59	213	95	157	465	- 18
Nancy A. Fuerst	398	53	33	86	0	0	0	0	0	0	77	220	99	88	407	- 9
Steven E. Gall	469	52	33	85	0	0	0	0	0	0	88	216	103	147	466	+ 3
Hollie L. Gallagher	405	51	24	75	0	0	0	1	1	2	55	227	104	94	425	- 20
Kelly A. Gallagher	479	56	32	88	0	0	0	0	0	0	91	216	129	131	476	+ 3
Shannon M. Gallagher	438	51	24	75	0	0	0	0	0	0	64	210	135	104	449	- 11
Daniel Gaul	453	52	46	98	1	0	1	0	0	0	71	194	106	180	480	- 27
Emily Hagan	463	50	26	76	0	0	0	0	0	0	85	195	121	138	454	+ 9
Wanda C. Jones	490	54	31	85	0	1	1	0	0	0	76	202	121	176	499	- 9
Ashley Kilbane	473	58	41	99	0	1	1	0	0	0	68	245	118	141	504	- 31
David T. Matia	465	52	33	85	0	0	0	0	0	0	100	212	114	124	450	+ 15
Robert C. McClelland	521	50	32	82	0	1	1	0	0	0	82	259	111	151	521	0
Timothy McCormick	410	54	30	84	0	2	2	0	1	1	66	228	110	90	428	- 18
Nancy R. McDonnell	466	51	41	92	0	2	2	0	0	0	83	199	134	142	475	- 9
William T. McGinty	519	52	24	76	0	0	0	0	0	0	79	265	109	142	516	+ 3
Sherrie Miday	500	52	34	86	0	0	0	0	2	2	81	278	106	121	505	- 5
John P. O'Donnell	390	55	32	87	0	0	0	0	0	0	71	194	102	110	406	- 16
John J. Russo	161	29	11	40	0	0	0	0	0	0	41	83	50	27	160	+ 1
Joseph D. Russo	538	51	11	62	0	0	0	0	0	0	94	236	110	160	506	+ 32
Michael J. Russo	430	53	26	79	0	1	1	0	0	0	82	193	121	113	427	+ 3
Nancy Margaret Russo	281	51	28	79	0	0	0	0	0	0	66	122	79	93	294	- 13
Shirley Strickland Saffold	469	51	34	85	0	0	0	0	1	1	80	217	122	135	474	- 5
Michael P. Shaughnessy	464	50	27	77	0	0	0	0	0	0	51	235	141	114	490	- 26
Brendan J. Sheehan	394	50	22	72	0	0	0	0	1	1	76	169	110	111	390	+ 4
John D. Sutula	654	60	32	92	0	0	0	0	0	0	81	301	158	206	665	- 11
Kathleen Ann Sutula	417	55	31	86	0	0	0	0	0	0	53	214	100	136	450	- 33
Joan Synenberg	400	54	18	72	0	0	0	0	0	0	58	229	117	68	414	- 14
Deborah M. Turner	502	53	26	79	0	0	0	1	1	2	61	225	128	167	520	- 18
TOTALS	15190	1772	967	2739	1	11	12	2	7	9	2487	7342	3791	4309	15442	- 252



# Year to Date Summary

# SUMMARY FOR THE COURT January - November 2019

TRIALS																
		ASSIGNED JURY COURT								Г		1	PEND	ING		+
NAME	PEND	CV	CR	ΤΟΤ	CV	CR	ΤΟΤ	CV	CR	ΤΟΤ	DISP	CV	FR	CR	ΤΟΤ	-
Dick Ambrose	428	573	399	972	1	5	6	1	5	6	927	234	78	161	473	- 45
Deena R. Calabrese	452	563	283	846	2	5	7	0	2	2	862	215	109	112	436	+ 16
J. Philip Calabrese	390	581	307	888	0	4	4	0	0	0	829	210	124	115	449	- 59
Maureen Clancy	375	568	343	911	2	11	13	0	1	1	868	227	107	84	418	- 43
Cassandra Collier-Willia	452	556	385	941	0	3	3	0	2	2	968	197	84	144	425	+ 27
Brian J. Corrigan	509	568	307	875	1	6	7	1	2	3	859	262	136	127	525	- 16
Peter J. Corrigan	450	568	382	950	2	4	6	0	3	3	935	213	95	157	465	- 15
Nancy A. Fuerst	392	553	360	913	3	8	11	0	1	1	898	220	99	88	407	- 15
Steven E. Gall	450	553	415	968	2	5	7	1	2	3	952	216	103	147	466	- 16
Hollie L. Gallagher	372	560	332	892	1	4	5	2	1	3	839	227	104	94	425	- 53
Kelly A. Gallagher	452	570	382	952	1	2	3	0	1	1	928	216	129	131	476	- 24
Shannon M. Gallagher	486	565	344	909	1	0	1	3	8	11	946	210	135	104	449	+ 37
Daniel Gaul	482	553	430	983	3	5	8	3	1	4	985	194	106	180	480	+ 2
Emily Hagan	454	548	378	926	0	6	6	1	1	2	926	195	121	138	454	0
Wanda C. Jones	457	563	415	978	1	3	٠ 4	1	2	3	936	202	121	176	499	- 42
Ashley Kilbane	486	592	362	954	2	5	7	1	0	1	936	245	118	141	504	- 18
David T. Matia	416	570	454	1024	0	8	8	1	2	3	990	212	114	124	450	- 34
Robert C. McClelland	492	557	368	925	2	2	4	6	5	11	896	259	111	151	521	- 29
Timothy McCormick	380	567	316	883	0	7	7	1	4	5	835	228	110	90	428	- 48
Nancy R. McDonnell	408	579	428	1007	1	11	12	2	1	3	940	199	134	142	475	- 67
William T. McGinty	528	566	396	962	0	2	2	4	4	8	974	265	109	142	516	+ 12
Sherrie Miday	484	570	407	977	1	5	6	2	5	7	956	278	106	121	505	- 21
John P. O'Donnell	408	578	367	945	2	14	16	8	4	12	947	194	102	110	406	+ 2
John J. Russo	189	174	165	339	3	2	5	0	2	2	368	83	50	27	160	+ 29
Joseph D. Russo	527	563	377	940	0	2	2	4	3	7	961	236	110	160	506	+ 21
Michael J. Russo	408	578	332	910	3	4	7	2	4	6	891	193	121	113	427	- 19
Nancy Margaret Russo	223	587	330	917	0	1	1	0	7	7	846	122	79	93	294	- 71
Shirley Strickland Saffold	458	573	343	916	0	8	8	2	2	4	900	217	122	135	474	- 16
Michael P. Shaughnessy	459	564	359	923	1	1	2	0	2	2	892	235	141	114	490	- 31
Brendan J. Sheehan	370	552	328	880	3	10	13	1	4	5	860	169	110	111	390	- 20
John D. Sutula	583	582	461	1043	1	4	5	3	5	8	961	301	158	206	665	- 82
Kathleen Ann Sutula	406	569	351	920	0	9	9	0	2	2	876	214	100	136	450	- 44
Joan Synenberg	374	588	398	986	1	3	4	0	1	1	946	229	117	68	414	- 40
Deborah M. Turner	434	556	348	904	1	3	4	2	3	5	818	225	128	167	520	- 86
TOTALS	14634	18907	12352	31259	41	172	213	52	92	144	30451	7342	3791	4309	15442	- 808

Thursday, December 19, 2019



# **Corrections/Adjustments**