

Statistics Report December 2019

John J. Russo Administrative and Presiding Judge

TABLE OF CONTENTS

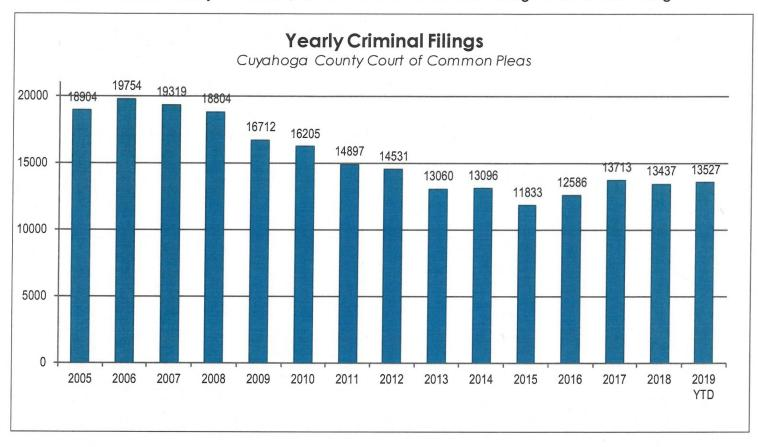
Criminal Statistics

| Newly Filed, Re-Activated and Transferred in Cases | 4 |
|--|----|
| Yearly Criminal Terminations | 5 |
| Pending Criminal Cases End of Period | 6 |
| Clearance Rate | 7 |
| Arrest to Disposition Timeline | 8 |
| Average Arrest to Disposition Timeline (Jail Cases) | 9 |
| Average Arrest to Disposition Timeline (Non-Jail Cases) | 10 |
| Average Arrest to Disposition Timeline (Jail and Non-Jail Cases) | 11 |
| Yearly Average Arrest to Disposition Timeline | |
| Indictments and Informations Filed With the Clerk of Courts | 13 |
| Bail Case Arraignment Activity | |
| Overall Arraignment Statistics | 15 |
| Foreclosure Statistics | |
| Total Pending Judicial Foreclosure Cases Referred to Magistrates | 17 |
| Total Pending Tax Lien & Certificate Cases Referred to Magistrates | 18 |
| Percentage of Pending Judicial Foreclosure Cases By Filing Year | 19 |
| Judicial Foreclosure Clearance Rate Year 2019 | |
| Avg. Number of Days to Disp. (Excl. Bank. Stays & Tax Lien & Tax Cert.) | 21 |
| Avg. Number of Days to Disp. (Excl. Bank. Stays & Incl. Tax Lien & Tax Cert.) | 22 |
| Total New Judicial Foreclosure Filings | |
| New Marsh of Lien/Quiet Title/Partition Case Filings for Years 2005 – 2019 YTD | 24 |
| New Marsh of Lien/Quiet Title/Partition Case Filings by month for 2019 YTD | 24 |
| New Tax Lien & Certificate Filings for Years 2005 – 2019 YTD | 25 |
| New Tax Lien & Certificate Filings by Month for Year 2019 YTD | 25 |
| Total New Judicial Foreclosure Filings Years 2005 – 2019 YTD | 26 |
| Total New Judicial Foreclosure Filings by Month for Year 2019 YTD | 26 |
| Magistrate's Monthly Reports | 27 |
| Report CMSR1062 - Judicial Foreclosure Statistics by Judge | 35 |
| Monthly Summary | 41 |
| Year to Date Summary | 43 |
| Corrections/Adjustments | 45 |

Criminal Case Statistics

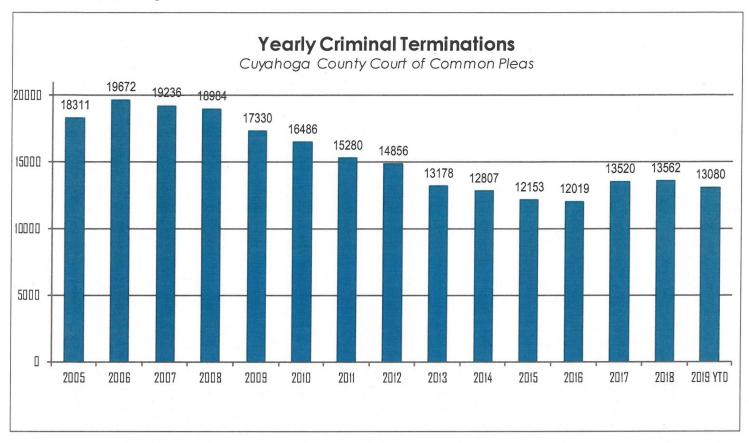
Newly Filed, Re-Activated and Transferred in Cases

The following chart is a representation of all filed cases in Cuyahoga County Court of Common Pleas from 2005 – December 2019. Newly filed cases are defined as having been arraigned and assigned to a Judge. Re-activated cases are defined as cases where a defendant was unavailable for trial and has now become ready to proceed. Transferred cases are defined as cases moved from one judge's docket to another. This could be due to re-assignment to a Mental Health Judge or after additional information indicates that by Court rule, the case should have been assigned to another Judge.



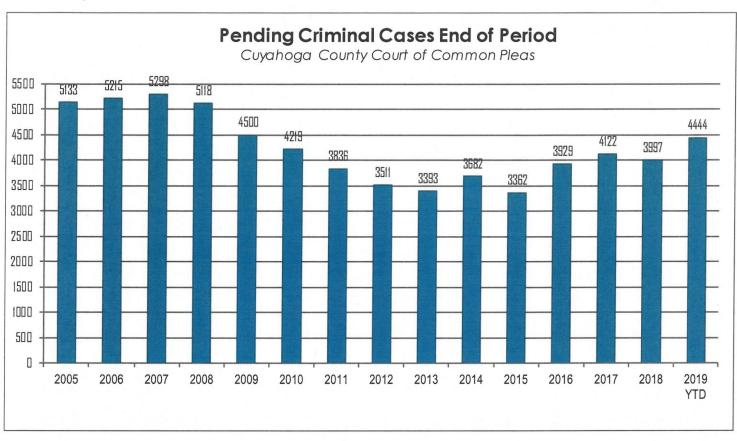
Yearly Criminal Terminations

The following chart represents cases that have been terminated by the court from 2005 – December 2019. These cases have been terminated either by trial; plea, dismissal or a defendant is unavailable for trial or sentencing.



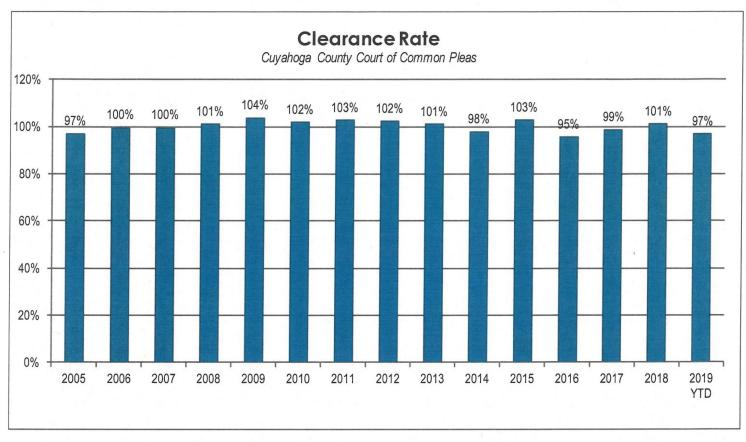
Pending Criminal Cases End of Period

The following chart represents the total number of cases pending at the end of the reporting period from 2005 – December 2019. Pending criminal cases at the end of the period is determined by adding the total number of pending cases at the beginning of the reporting period, and all newly filed, re-activated and transferred in cases. The total number of cases terminated in the period is subtracted from the sum total pending at the beginning of the period to give the value pending at the end of the period.



Clearance Rate

The Clearance Rate is the total number of outgoing cases as a percentage of the number of incoming cases. Clearance rate measures whether the court is keeping up with its incoming caseload. If cases are not disposed in a timely manner, a backlog of cases awaiting disposition will grow. A Clearance Rate of 100% indicates that at least as many cases have been filed, reopened, or reactivated in a period have been disposed.



Arrest to Disposition Timeline

Arrest to disposition timeline is a method to measure how felony cases flow through the Cuyahoga County Criminal Justice System. By capturing how long a case takes to move from stage to stage, we can examine where problems may exist and where potential improvements in case processing can be made.

The source data was extracted from the Cuyahoga County Court of Common Pleas Case Management System. The overall population of sample data was based on cases terminated in a given month excluding cases that have gone through diversion programs. A case is defined as a defendant and all charges involved in a single incident. The period for the extracted data is from December 2019.

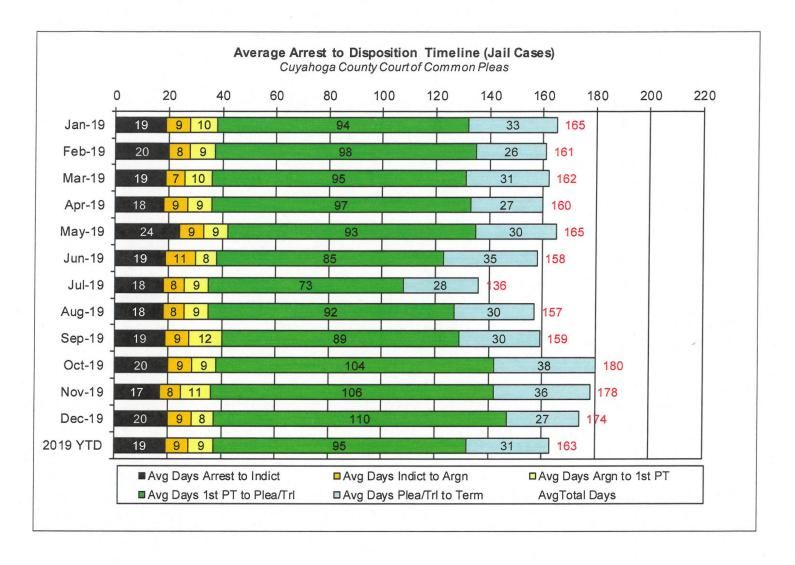
The stages examined were:

Arrest to Indictment
Indictment to Arraignment
Arraignment to 1st Pre-Trial
1st Pre-Trial to Plea/Trial
Plea/Trial to Termination

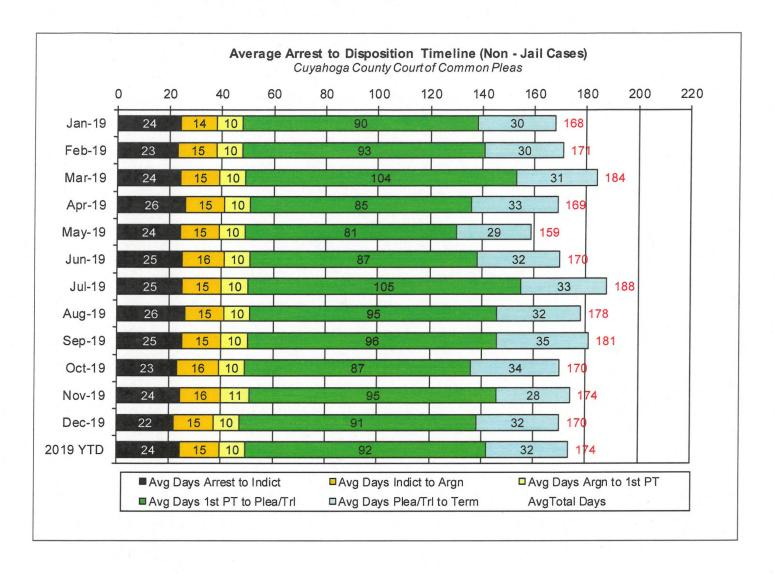
Due to the fact that each case may or may not have all of the stage date elements, a method to arrive at stage averages was applied. For a case to be included in the average for a stage there would need to be both dates for the given stage. A case would be included in the Arrest to Indictment stage if both arrest date and indictment date were available. This method was applied to each of the five stages. Next we calculated the total number of cases that met the date criteria for each of the ranges and also the total number of days between each date. To arrive at an average, the total number of days for each case in each range was calculated and divided by the total number of cases that met the date criteria. If a case had a time period or periods where the defendant was capiased or referred to the Psych Clinic, that amount of time was subtracted from the appropriate range. For re-indicted cases, the original arrest date is used.

The following three charts are for Jail, Non-Jail and combined Jail and Non-Jail cases. Jail and Non-Jail cases are defined by the posting of bond prior to plea or trial.

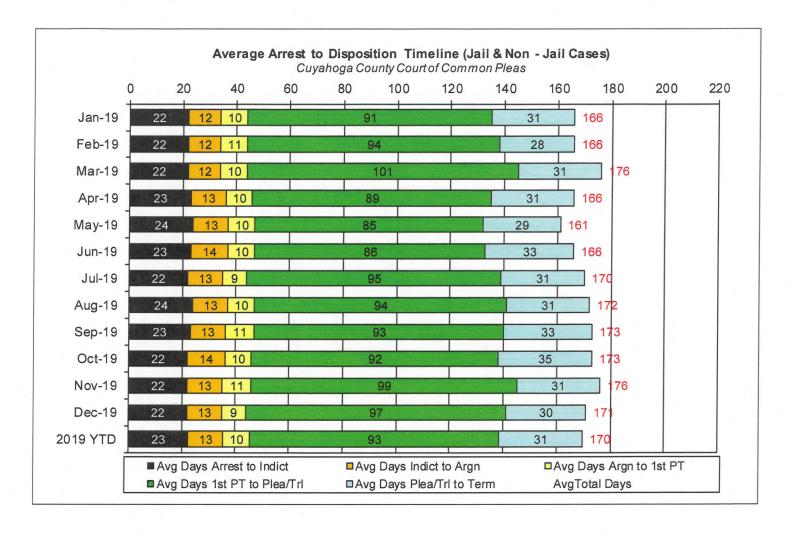
Average Arrest to Disposition Timeline (Jail Cases)



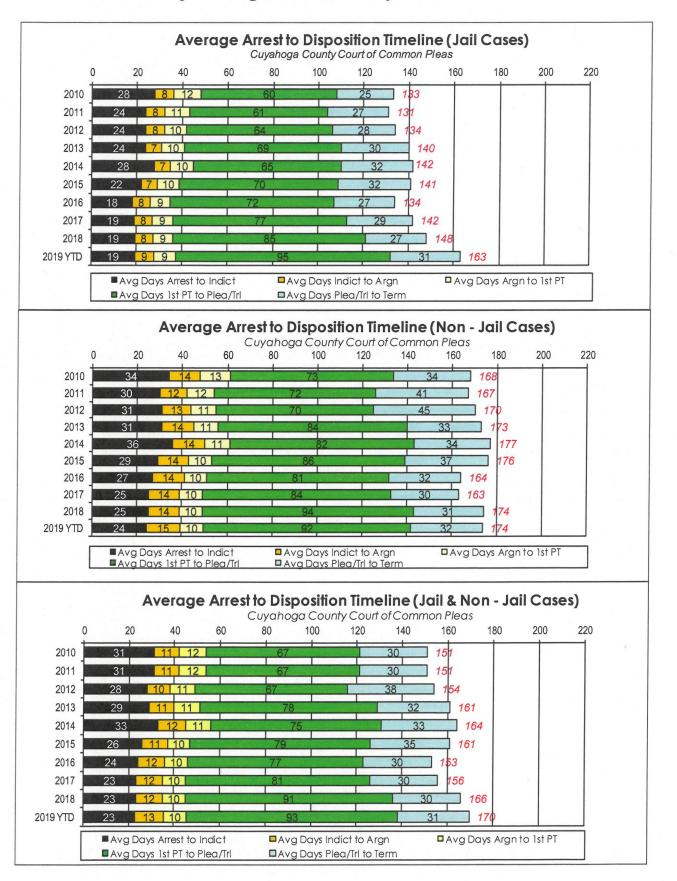
Average Arrest to Disposition Timeline (Non-Jail Cases)



Average Arrest to Disposition Timeline (Jail and Non-Jail Cases)

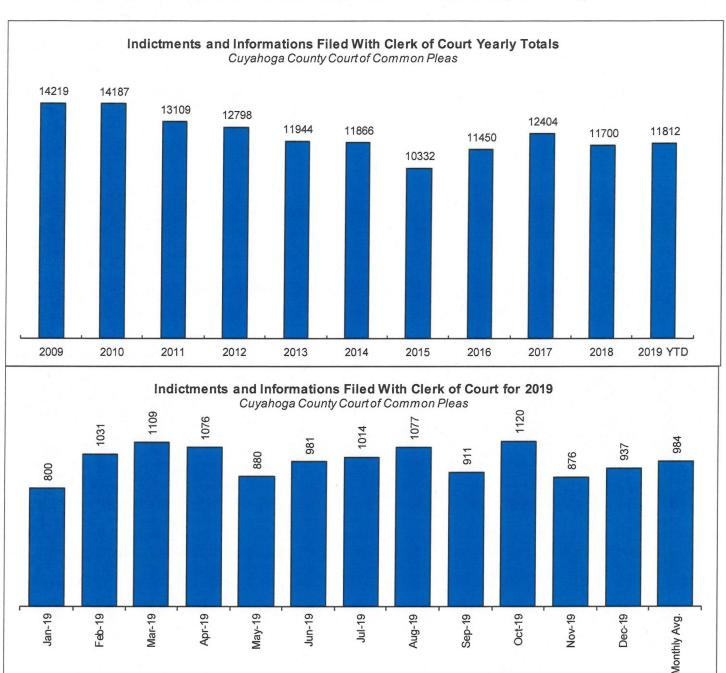


Yearly Average Arrest to Disposition Timeline



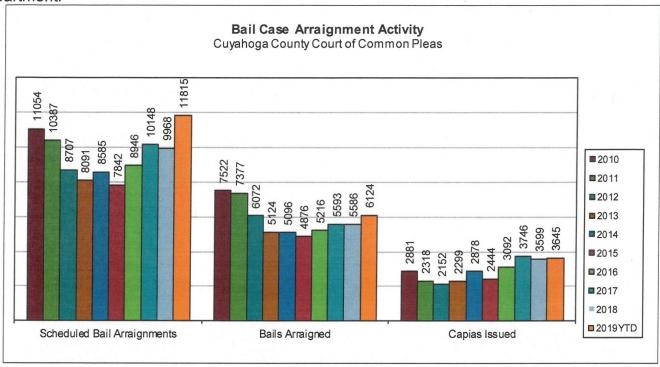
Indictments and Informations Filed With the Clerk of Courts

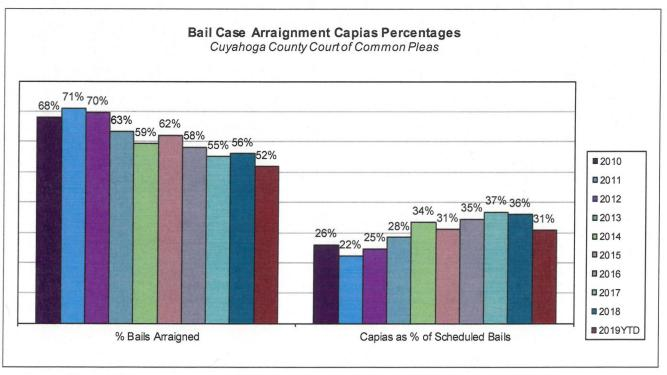
The following charts are reflective of Indictments and Informations filed with the Criminal Clerk of Courts from 2000. The source for this information was the Criminal Clerk's Office.



Bail Case Arraignment Activity

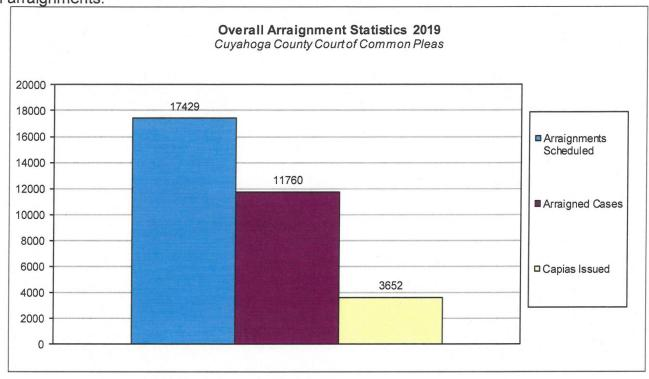
The following charts are reflective of arraignment activity where the defendant was not incarcerated at the time of arraignment. The source for this information was the Criminal Records Department.

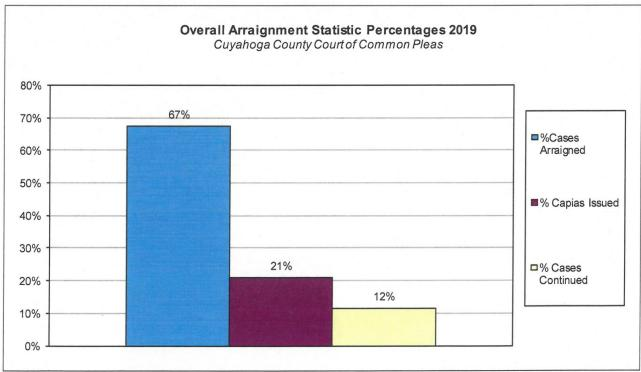




Overall Arraignment Statistics

The arraignment statistics were provided by the Criminal Records Department. They are provided to give a representation of arraignment activity in the Court in 2019. These statistics include jail and non – jail arraignments.



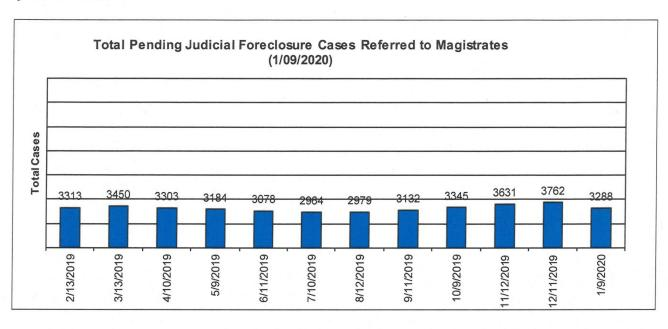


Judicial Foreclosure Statistics₁

¹ For clarification purposes, Foreclosure cases in this report are identified as Judicial Foreclosure filings (filing codes 1460 (Foreclosure Marsh. Of Lien), 1465(Tax Lien), 1466 (Tax Certificate), 1470 (Quiet Title), and 1480 (Partition)). These cases are different from Board of Revision Foreclosures, which are not reported here.

Total Pending Judicial Foreclosure Cases Referred to Magistrates

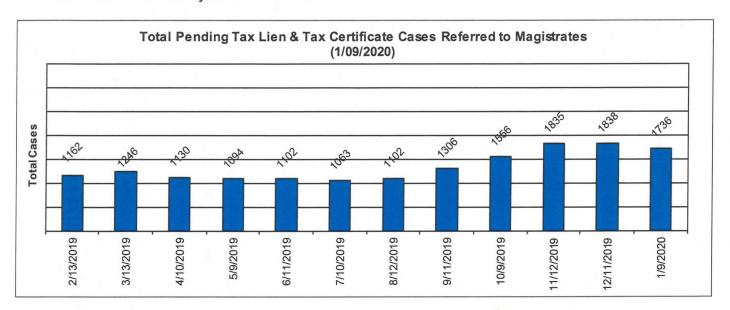
The following chart is a display of the total number of pending Judicial Foreclosure cases referred to the Magistrates on specific dates. The table below shows the number of these cases pending from each year since 2005.



| | As of: | 2/13/2019 | 3/13/2019 | 4/10/2019 | 5/9/2019 | 6/11/2019 | 7/10/2019 | 8/12/2019 | 9/11/2019 | 10/9/2019 | 11/12/2019 | 12/11/2019 | 1/9/2020 |
|-------|--------|-----------|-----------|-----------|----------|-----------|-----------|-----------|-----------|-----------|------------|------------|----------|
| Year | | | | | | | 100 | | | | | | |
| 1993 | | 0 | 1 | 1 | 1 | 0 | 0 | 0 | 0 | 0 | 0 | 0 | 0 |
| 2002 | | 0 | 0 | 0 | 0 | 0 | 0 | 0 | 0 | 0 | 1 | 0 | 0 |
| 2005 | | 1 | 1 | 1 | 1 | 1 | 0 | 0 | 0 | 0 | 0 | 0 | 0 |
| 2006 | | 0 | 0 | 0 | 0 | 1 | 0 | 0 | 1 | 1 | 1 | 0 | 0 |
| 2007 | | 0 | 0 | 0 | 0 | 0 | 0 | 0 | 0 | 0 | 0 | 0 | 0 |
| 2008 | | 0 | 0 | 0 | 0 | 0 | 0 | 0 | 0 | 0 | 0 | 0 | 0 |
| 2009 | | 1 | 1 | 1 | 1 | 1 | 0 | 0 | 0 | 0 | 0 | 0 | 0 |
| 2010 | | 3 | 3 | 3 | 2 | 2 | 0 | 0 | 0 | 0 | 0 | 0 | 0 |
| 2011 | | 4 | 3 | 3 | 3 | 3 | 2 | 1 | 1 | 1 | 1 | 1 | 1 |
| 2012 | | 3 | 3 | 3 | 3 | 2 | 1 | 1 | 1 | 1 | 1 | 1 | 1 |
| 2013 | | 4 | 4 | 5 | 3 | 3 | 3 | 2 | 0 | 1 | 1 | 1 | 1 |
| 2014 | | 15 | 15 | 15 | 14 | 14 | 12 | 12 | 11 | 10 | 9 | 8 | 8 |
| 2015 | | 20 | 19 | 16 | 15 | 14 | 9 | 9 | 9 | 7 | 10 | 10 | 10 |
| 2016 | | 58 | 49 | 43 | 35 | 29 | 24 | 22 | 22 | 19 | 18 | 16 | 13 |
| 2017 | | 218 | 195 | 156 | 137 | 108 | 93 | 78 | 61 | 49 | 42 | 36 | 35 |
| 2018 | | 2536 | 2237 | 1872 | 1525 | 1183 | 922 | 741 | 569 | 452 | 353 | 279 | 4 |
| 2019 | | 450 | 919 | 1184 | 1444 | 1717 | 1898 | 2113 | 2457 | 2804 | 3194 | 3410 | 3170 |
| 2020 | | 0 | 0 | 0 | 0 | 0 | 0 | 0 | 0 | 0 | 0 | 0 | 45 |
| Total | | 3313 | 3450 | 3303 | 3184 | 3078 | 2964 | 2979 | 3132 | 3345 | 3631 | 3762 | 3288 |

Total Pending Tax Lien & Certificate Cases Referred to Magistrates

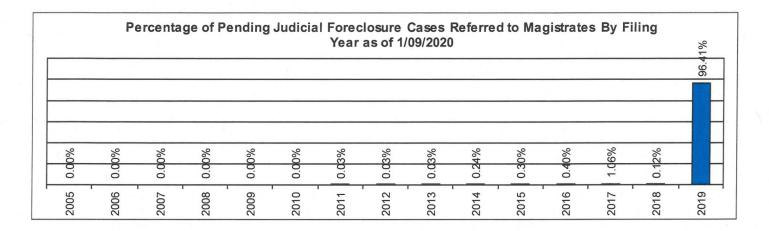
The following chart is a display of the number of pending tax Judicial Foreclosure cases referred to the Magistrates on specific dates. The table below shows the number of pending tax Judicial Foreclosure cases in each year since 2005.



| | As of: | 2/13/2019 | 3/13/2019 | 4/10/2019 | 5/9/2019 | 6/11/2019 | 7/10/2019 | 8/12/2019 | 9/11/2019 | 10/9/2019 | 11/12/2019 | 12/11/2019 | 1/9/2020 |
|-------|--------|-----------|-----------|-----------|----------|-----------|-----------|-----------|-----------|-----------|------------|------------|----------|
| Year | | | | | | | | 1 1 | | 1 | | | |
| 2005 | | 0 | 0 | 0 | 0 | 0 | 0 | 0 | 0 | 0 | 0 | 0 | 0 |
| 2006 | | 0 | 0 | 0 | 0 | 0 | 0 | 0 | 0 | 0 | 0 | 0 | 0 |
| 2007 | | 0 | 0 | 0 | 0 | 0 | 0 | 0 | 0 | 0 | 0 | 0 | 0 |
| 2008 | | 0 | 0 | 0 | 0 | 0 | 0 | 0 | 0 | 0 | 0 | 0 | 0 |
| 2009 | | 1 | 1 | 1 | 1 | 1 | 0 | 0 | 0 | 0 | 0 | 0 | 0 |
| 2010 | | 1 | 1 | 1 | 0 | 0 | 0 | 0 | 0 | 0 | 0 | 0 | 0 |
| 2011 | | 3 | 2 | 2 | 2 | 2 | 1 | 1 | 1 | 1 | 1 | 1 | 1 |
| 2012 | | 3 | 3 | 3 | 3 | 2 | 1 | 1 | 1 | 1 | 1 | 1 | 1 |
| 2013 | | 2 | 2 | 3 | 2 | 1 | 1 | 1 | 0 | 1 | 1 | 1 | 1 |
| 2014 | | 5 | 6 | 6 | 6 | 7 | 5 | 5 | 4 | 3 | 2 | 2 | 2 |
| 2015 | | 3 | 4 | 3 | 4 | 4 | 2 | 2 | 3 | 3 | 5 | 5 | 5 |
| 2016 | | 9 | 7 | 6 | 4 | 3 | 1 | 1 | 3 | 3 | 3 | 2 | 2 |
| 2017 | | 28 | 26 | 20 | 12 | 9 | 10 | 10 | 8 | 7 | 5 | 5 | 4 |
| 2018 | | 1047 | 903 | 730 | 607 | 460 | 349 | 270 | 202 | 162 | 124 | 102 | 79 |
| 2019 | | 60 | 291 | 355 | 453 | 613 | 693 | 811 | 1084 | 1375 | 1693 | 1719 | 1640 |
| 2020 | | 0 | 0 | 0 | 0 | 0 | 0 | 0 | 0 | 0 | 0 | 0 | 1 |
| Total | | 1162 | 1246 | 1130 | 1094 | 1102 | 1063 | 1102 | 1306 | 1556 | 1835 | 1838 | 1736 |

Percentage of Pending Judicial Foreclosure Cases By Filing Year

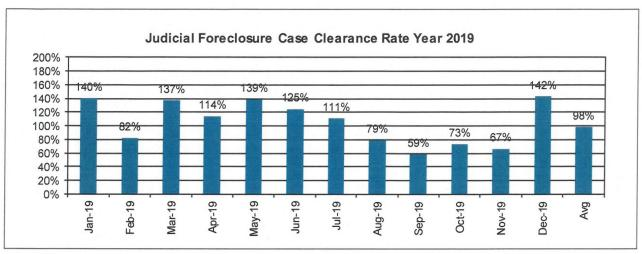
The following chart is a representation of the total number of pending Judicial Foreclosure cases by filing year expressed as a percentage on a specific date. The table below is the supporting data for this chart.

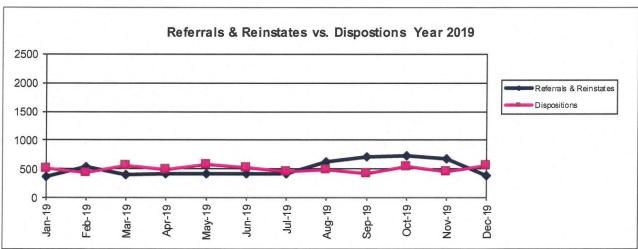


| | As of: | 1/9/2020 | % of Total |
|-------|--------|----------|------------|
| Year | | | |
| 1993 | | 0 | 0.00% |
| 2002 | | 0 | 0.00% |
| 2005 | | 0 | 0.00% |
| 2006 | | 0 | 0.00% |
| 2007 | | 0 | 0.00% |
| 2008 | | 0 | 0.00% |
| 2009 | | 0 | 0.00% |
| 2010 | | 0 | 0.00% |
| 2011 | | 1 | 0.03% |
| 2012 | | 1 | 0.03% |
| 2013 | | 1 | 0.03% |
| 2014 | | 8 | 0.24% |
| 2015 | | 10 | 0.30% |
| 2016 | | 13 | 0.40% |
| 2017 | | 35 | 1.06% |
| 2018 | | 4 | 0.12% |
| 2019 | | 3170 | 96.41% |
| 2020 | | 45 | 1.37% |
| Total | | 3288 | 100.00% |

Judicial Foreclosure Clearance Rate Year 2019

The Clearance Rate is the number of outgoing cases as a percentage of the number of incoming cases. Clearance rate measures whether the court is keeping up with its incoming caseload. If cases are not disposed in a timely manner, a backlog of cases awaiting disposition will grow. A Clearance Rate of 100% indicates that at least as many cases as have been filed, reopened, or reactivated in a period have been disposed.

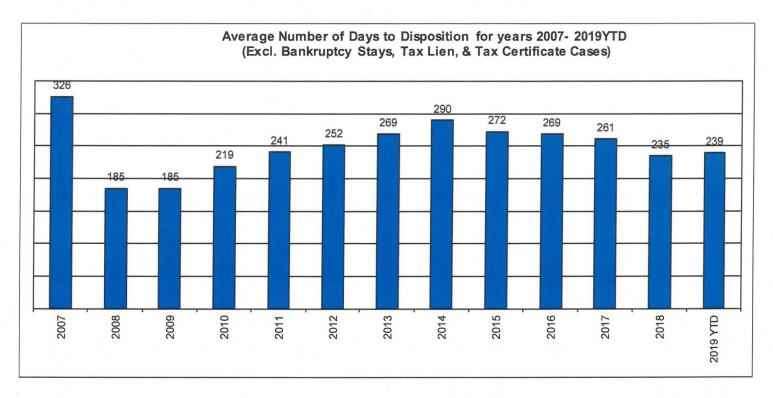


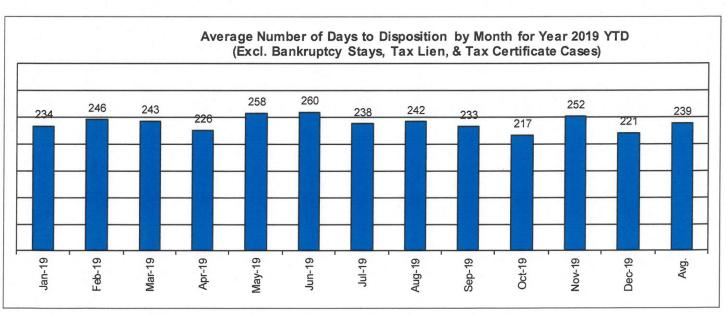


| | Referrals & Reinstates | Dispositions | Clearance Rate |
|--------|------------------------|--------------|-------------------|
| Jan-19 | 363 | 508 | 140% |
| Feb-19 | 537 | 441 | 82% |
| Mar-19 | 406 | 555 | 137% |
| Apr-19 | 421 | 481 | 114% |
| May-19 | 416 | 578 | 139% |
| Jun-19 | 415 | 518 | 125% |
| Jul-19 | 413 | 458 | 111% |
| Aug-19 | 623 | 494 | 79% |
| Sep-19 | 708 | 415 | 59% |
| Oct-19 | 734 | 539 | 73% |
| Nov-19 | 679 | 453 | 67% |
| Dec-19 | 391 | 557 | 142% |
| Avg | 509 | 500 | 98% |
| Total | 6106 | 5997 | |

Avg. Number of Days to Disp. (Excl. Bank. Stays & Tax Lien & Tax Cert.)

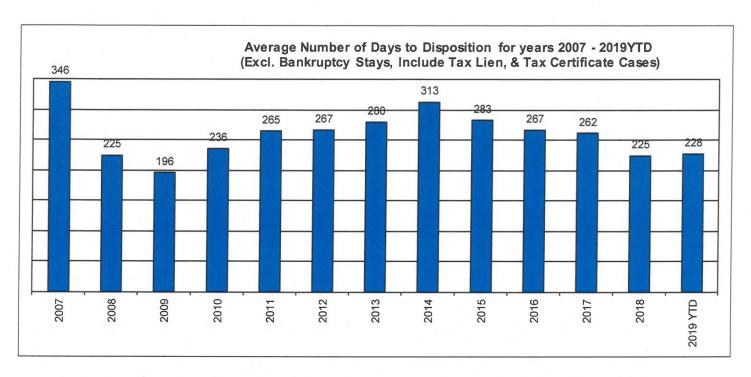
The average number of days to disposition is the number of days from filing to a final disposition entry being filed with the Clerk of Court. The data sample is based on all judicial foreclosure cases terminated by decree or dismissal (cases terminated by bankruptcy are not included) in a month. Each case is examined to determine the number of days between filing and termination with the periods that a case may have been in bankruptcy subtracted. Adding the total days of all of the cases minus bankruptcy periods and dividing by the total number of cases calculates the average. In the following chart, tax judicial foreclosure cases are excluded.

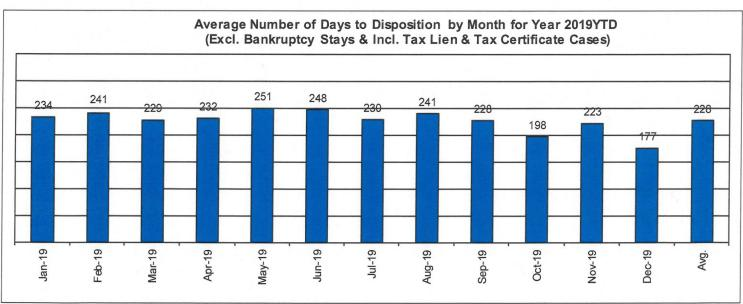




Avg. Number of Days to Disp. (Excl. Bank. Stays & Incl. Tax Lien & Tax Cert.)

The average number of days to disposition is the number of days from filing to a final disposition entry being filed with the Clerk of Court. The data sample is based on all Judicial Foreclosure cases terminated by decree or dismissal (cases terminated by bankruptcy are not included) in a month. Each case is examined to determine the number of days between filing and termination with the periods that a case may have been in bankruptcy subtracted. Adding the total days of all of the cases minus bankruptcy periods and dividing by the total number of cases calculates the average. In the following chart, all types of Judicial Foreclosure cases are included.

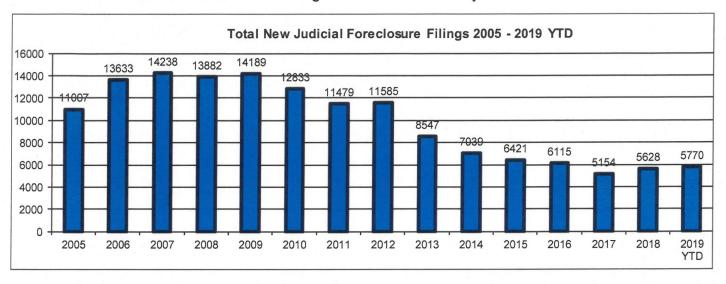




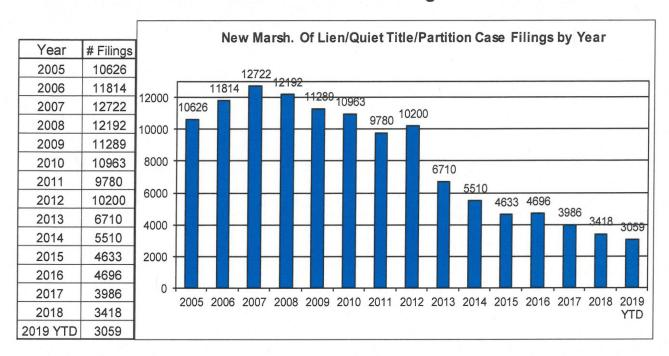
Total New Judicial Foreclosure Filings

The following charts are provided as a historical view of new judicial foreclosure filings.

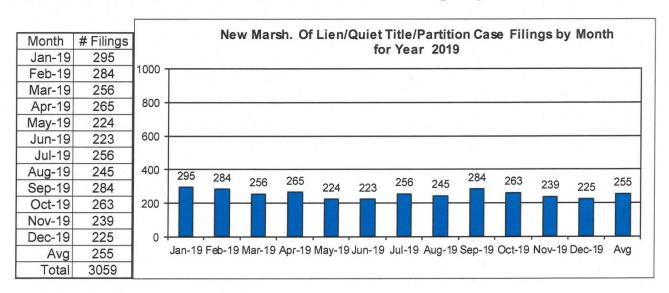
- 1. Total New Judicial Foreclosure Filings from 2005 2019 by year
- 2. Total New Marsh of Lien/Quiet Title/Partition Filings from 2005 2019 by month
- 3. Total New Tax Lien & Tax Certificate Filings for 2005 2019 by month
- 4. Total New Judicial Foreclosure Filings from 2005 2019 by month



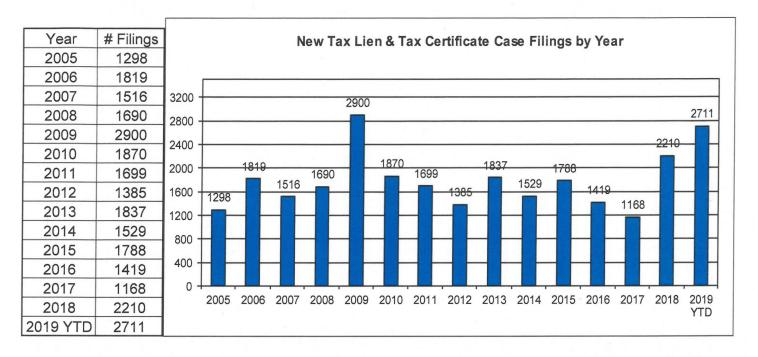
New Marsh of Lien/Quiet Title/Partition Case Filings for Years 2005 - 2019 YTD



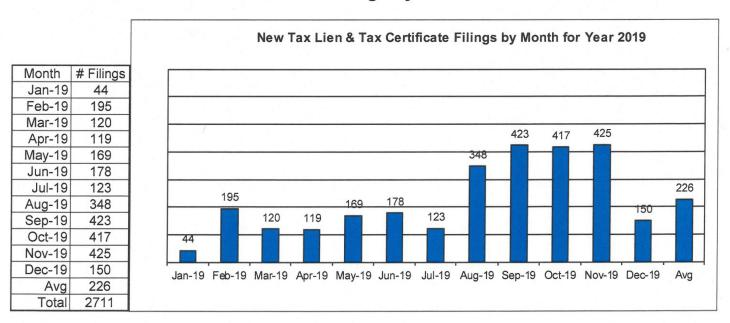
New Marsh of Lien/Quiet Title/Partition Case Filings by month for 2019 YTD



New Tax Lien & Certificate Filings for Years 2005 – 2019 YTD

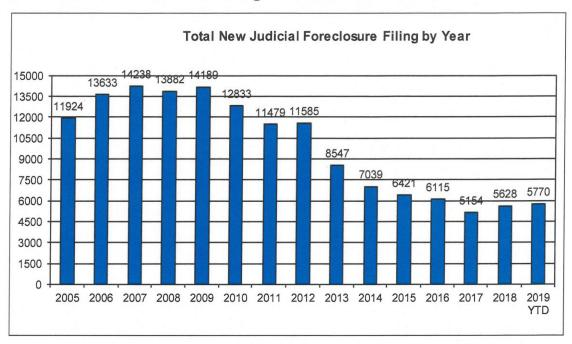


New Tax Lien & Certificate Filings by Month for Year 2019 YTD

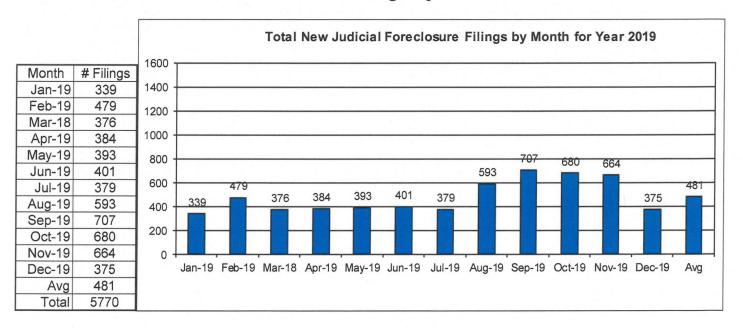


Total New Judicial Foreclosure Filings Years 2005 – 2019 YTD

| Year | # Filings |
|---------|-----------|
| 2005 | 11924 |
| 2006 | 13633 |
| 2007 | 14238 |
| 2008 | 13882 |
| 2009 | 14189 |
| 2010 | 12833 |
| 2011 | 11479 |
| 2012 | 11585 |
| 2013 | 8547 |
| 2014 | 7039 |
| 2015 | 6421 |
| 2016 | 6115 |
| 2017 | 5154 |
| 2018 | 5628 |
| 2019YTD | 5770 |



Total New Judicial Foreclosure Filings by Month for Year 2019 YTD



Magistrate's Monthly Reports

The Magistrates' Monthly Report consists of 5 reports. Below is a description of each.

Magistrate's Monthly Supplemental Journal Entry Report (R415)

Retrieves total number of supplemental entries and Decrees of Confirmation of Sheriff's sale created during a specific period. A supplemental entry is any journal created by a magistrate, which does not close out a case. For example, any magistrate's order (MG) setting a hearing, any journal entry (JE) ruling on a motion, journals confirming Sheriff's sales, etc.).

Magistrate's Full Disposition Count by Magistrate Report (R413)

Retrieves total number of cases disposed of during a specific period. The dispositions are grouped by Magistrate and then broken down by the type of disposition (i. e. Default, Dismissed with Prejudice, Dismissed without Prejudice, etc.) This report can be printed three different ways. Including tax cases (Full Dispositions), excluding tax cases (Non-Tax Dispositions), and Tax cases only (Tax Dispositions).

Magistrate's Monthly Cases Referred/Reinstated Report (R418)

Retrieves newly filed cases referred to the Magistrates Dept. and cases previously disposed by the Magistrates Dept. that are reinstated and re-referred to the magistrates. The cases are separated by Tax (filing code 1465; Tax Judicial Foreclosure & 1466; Tax Certificate Judicial Foreclosure) and Non-Tax (1460; Judicial Foreclosure Marsh. Of Lien, 1480; Partition, 1470; Quiet Title, misc. (i. e. 1391; Contract Other, etc.).

Magistrate's Monthly Hearing Totals Report (R3146)

Retrieves total number of hearings held during one month. The hearings are grouped by Magistrate and then broken down by what type hearing was held (i. e. Default, Pretrial, etc.).

Magistrate's Monthly Case Load Report (R3147)

Retrieves individual caseload totals for individual magistrates during a specific period. The cases are grouped by magistrate and then broken down by case type (i. e. tax judicial foreclosure, tax certificate judicial foreclosure and non-tax judicial foreclosure).

DATE: 01/09/2020 TIME: 9:19

OFFICE OF THE MAGISTRATES MAGISTRATE'S MONTHLY SUPPLEMENTALS BY CASE **REPORTING PERIOD:**

DECEMBER

PAGE: CMSR415D

| SUPPLEMENTALS | |
|-----------------|------|
| AUGUSTYN | 136 |
| BAKER | 232 |
| BUCHA | 144 |
| DAY | 277 |
| DYKE | 261 |
| GONZALEZ | 285 |
| ĠOZELANCZYK | 251 |
| HIPPLEY | 0 |
| JACKSON | 250 |
| JACKSON | 172 |
| KLEIN | 197 |
| LUCAS | 151 |
| WEISS | 214 |
| UNACCOUNTED FOR | 0 |
| TOTAL | 2570 |
| CONFIRMATIONS | |

TOTAL

3

OFFICE OF THE MAGISTRATES

Full Disposition Count by Magistrate REPORTING PERIOD: FROM 12/01/2019 TO 12/31/2019

PAGE: 1 CMSR413

| Magib | Dispose Type | Tax Cert. | Tax Treas. | Tota |
|----------|----------------------------|-----------|-------------|----------|
| KCA | DI | 10 | 0 | |
| | Bank Def | 0 | 0 | |
| | Dism | 0 | 1 | |
| | Ref. Vacate | 0 | 0 | |
| | Court Trial | Ö | 0 | |
| | Other | 1 | 12 | |
| MAG'S | TOTAL | 1 | 13 | ŝ |
| GDB | | | | |
| ODD | Bank | 0 | 0 | |
| | Def | 0 | 0 | |
| | Dism | 1 | 3 | |
| | Ref. Vacate | 0 | 0 | |
| | Court Trial Other | 0 1 | 0 35 | |
| MAG'S 7 | | 2 | 38 | 9 |
| CD 470 | | | | |
| SMB | Bank | 0 | 0 | |
| | Def | 1 | 0 | |
| | Dism Def Vecete | 2 | 2 | 1 |
| | Ref. Vacate Court Trial | 0 | 0 | |
| | Other | 0 | 5 | |
| MAG'S T | | 3 | 7 | 2 |
| CED | | | ` | |
| CED | Bank | 0 | 0 | |
| | Def | 0 | 0 | 1 |
| | Dism | 1 | 3 | 1 |
| | Ref. Vacate | 0 | 0 | |
| | Court Trial Other | 0 | 0 36 | 3 |
| MAG'S T | | 1 | 39 | <u>6</u> |
| | | | | |
| JTD | Bank | 0 | 0 | |
| | Def | 0 | 0 | 1 |
| | Dism | 0 | 6 | 1 |
| | Ref. Vacate | 0 | 0 | |
| | Court Trial | 0 | 0 | |
| MACICT | Other | 0 | 29 | 3 |
| MAG'S T | UIAL | 0 | 35 | <u>6</u> |
| TG | DI. | 0 | 0 | |
| | Bank Def | 0 | 0 | 1 |
| | Dism | 0 | 3 | 1 |
| | Ref. Vacate | 0 | ő | 1 |
| | Court Trial | 0 | 0 | |
| MAGICE | Other | 0 | 40 | 4: |
| MAG'S To | UIAL | 0 | 43 | 6 |
| BSG | n | • | 6 | |
| | Bank | 0 | 0 | (|
| | Def Dism | 0 | 0 4 | 1 |
| | Ref. Vacate | 0 | 0 | 1 |
| | Court Trial | 0 | 0 | (|
| | Other | Ö | 11 | 22 |
| MAG'S TO | OTAL | 0 | 15 | 40 |
| | | | | |
| ARJ | | | | |
| ARJ | Bank | 0 | 0 | 1 |
| ARJ | Bank Def Dism | 0 2 0 | 0 0 1 | 1 15 |

DATE: 01/09/2020

TIME: 9:21 AM

© PROWARE 1997 - 2020

| Decrees | 404 |
|--------------------|-----|
| Defaults | 101 |
| Other | 302 |
| Court Trial | 1 |
| Dismissals | 133 |
| Bankruptcy | 20 |
| Ref. Vacated | 0 |
| Grand Total | 557 |
| | |
| | |
| | |
| | |

OFFICE OF THE MAGISTRATES

Full Disposition Count by Magistrate
REPORTING PERIOD: FROM 12/01/2019 TO 12/31/2019

PAGE: 2 CMSR413

| MagID | Dispose Type | Tax Cert. | Tax Treas. | Total |
|---------|--------------------|-----------|------------|------------|
| | Ref. Vacate | 0 | 0 | |
| | Court Trial | 0 | 0 | |
| | Other | 1 | 17 | 2 |
| MAG'S T | TOTAL | 3 | 18 | 4 |
| JLJ | | | | |
| | Bank | 1 | 0 | |
| | Def | 0 | 0 | |
| | Dism | 1 | 0 | |
| | Ref. Vacate | 0 | 0 | |
| | Court Trial | 0 | 0 | |
| | Other | 0 | 22 | 2 |
| MAG'S T | OTAL | 2 | 22 | 3 |
| MK | | | | |
| | Bank | 0 | 0 | |
| | Def | 0 | 0 | |
| | Dism | 1 | 1 | |
| | Ref. Vacate | 0 | 0 | |
| | Court Trial | 0 | 0 | |
| | Other | 0 | 24 | 2 |
| MAG'S T | OTAL | 1 | 25 | 4. |
| PL | | | 9 | |
| | Bank | 0 | 0 | |
| | Def | 0 | ő | |
| | Dism | 0 | 4 | 1- |
| | Ref. Vacate | 0 | 0 | - |
| | Court Trial | 0 | 0 | |
| | Other | 0 | 4 | |
| MAG'S T | | 0 | 8 | <u>2</u> : |
| CW | | | | |
| | Bank | 0 | 0 | 4 |
| | Def | 0 | 0 | : |
| | Dism | 1 | 2 | |
| | Ref. Vacate | 0 | 0 | (|
| | Court Trial | 0 | 0 | (|
| | Other | 0 | 20 | 23 |
| | | | | |

DATE: 01/09/2020

TIME: 9:21 AM

DATE: 01/09/2020 **TIME:** 09:21

OFFICE OF THE MAGISTRATES MAGISTRATE'S MONTHLY REF/REIN CASES **FROM**

12/01/2019 TO 12/31/2019

CMSR418

MAGISTRATE NEW REFERRALS REINSTATED Tax Treas. Tax Cert. Non-Tax Total Tax Treas. Tax Cert. Non-Tax Total AUGUSTYN/KEVIN/C **BAKER/GAIL/D BUCHA/STEPHEN/M** DAY/CHRISTOPHER/E DYKE/JOHN/T **GONZALEZ/TRACEY/** GOZELANCZYK/BRIAN/S HIPPLEY/KEVIN/ JACKSON/AMY/R JACKSON/JIM/L KLEIN/MONICA/ LUCAS/PAUL/ WEISS/CAROL/ **TOTAL**

COMBINED TOTAL

OFFICE OF THE MAGISTRATES MAG MONTHLY HEARING TOTALS

Reporting Period: December 2019

PAGE: 1 CMSR3146

| | | Monthly Hearing Total | 585 | | |
|-------------------------------|----------|-----------------------|-----|----|--|
| AUGUSTYN | | | | | |
| Default Hearings | 16 | | | | |
| Tax Hearings | 32 | | | | |
| Pretrials | 11 | | | | |
| TOTAL: | 59 | | | | |
| BAKER | | | | | |
| Default Hearings | 7 | | | | |
| Tax Hearings | 12 | | | | |
| Pretrials | 4 | | | | |
| TOTAL: | 23 | | | | |
| BUCHA | | | | | |
| Default Hearings | 8 | | | | |
| Tax Hearings | 18 | | | | |
| Pretrials | 13 | | | | |
| TOTAL: | 39 | | | | |
| DAY | | | | | |
| Default Hearings | 12 | | | | |
| Tax Hearings | 30 | | | | |
| Pretrials | 5 | | | | |
| TOTAL: | 47 | | | | |
| DYKE | | | | | |
| Default Hearings | 4 | i i | | | |
| Tax Hearings | 26 | | | 10 | |
| Pretrials | 3 | | | | |
| TOTAL: | 33 | | | | |
| GONZALEZ | | | | | |
| Default Hearings | 31 | | | | |
| Tax Hearings | 47 | | | | |
| Pretrials | 2 | | | | |
| TOTAL: | 80 | | | | |
| GOZELANCZYK | | | | | |
| | 23 | | | | |
| Default Hearings Tax Hearings | 18 | | | | |
| Pretrials | 13 | | | | |
| TOTAL: | 54 | | | | |
| HIPPLEY | | | | | |
| Default Hearings | 0 | | | | |
| Tax Hearings | ő | | | | |
| Pretrials | 1 | | | | |
| TOTAL: | 1 | | | | |
| JACKSON | | | | | |
| Default Hearings | 14 | | | | |
| Tax Hearings | 22 | | | | |
| Pretrials | 18 | | | | |
| TOTAL: | 54 | | | | |
| JACKSON | | | | | |
| Default Hearings | 21 | | | | |
| | 25 | | | | |
| Tax Hearings Pretrials | 35 22 | | | | |

DATE: 01/09/2020

TIME: 09:22 AM

OFFICE OF THE MAGISTRATES

DATE: 01/09/2020 TIME: 09:22 AM MAG MONTHLY HEARING TOTALS
Reporting Period: December 2019

PAGE: 2 CMSR3146

| TOTAL: | 78 |
|------------------|----|
| KLEIN | |
| Default Hearings | 8 |
| Tax Hearings | 26 |
| Pretrials | 6 |
| TOTAL: | 40 |
| LUCAS | |
| Default Hearings | 9 |
| Tax Hearings | 14 |
| Pretrials | 11 |
| TOTAL: | 34 |
| WEISS | |
| Default Hearings | 14 |
| Tax Hearings | 23 |
| Pretrials | 6 |
| TOTAL: | 43 |

DATE: 01/09/2020 TIME: 9:22 AM Office of the Magistrates Magistrate's Monthly Case Load MONTH: DECEMBER 2019 PAGE: 1 CMSR3147

| Magistrate Name | Non Tax Total | Tax Cert. | Tax Treas. | Total Tax | Total Cases |
|-----------------|-------------------------|------------------|--------------------|-----------------------|--------------------|
| AUGUSTYN | 101 | 10 | 93 | 103 | 204 |
| BAKER | 161 | 18 | 151 | 169 | 330 |
| BUCHA | 82 | 8 | 81 | 89 | 171 |
| DAY | 131 | 16 | 104 | 120 | 251 |
| DYKE | 115 | 4 | 117 | 121 | 236 |
| GONZALEZ | 158 | 5 | 155 | 160 | 318 |
| GOZELANCZYK | 203 | 3 | 186 | 189 | 392 |
| HIPPLEY | 6 | 0 | 0 | 0 | 6 |
| JACKSON | 196 | 10 | 163 | 173 | 369 |
| JACKSON | 150 | 9 | 139 | 148 | 298 |
| KLEIN | 162 | 12 | 158 | 170 | 332 |
| LUCAS | 189 | 12 | 203 | 215 | 404 |
| WEISS | 154 | 19 | 147 | 166 | 320 |
| Nor | Tax Total: 1808 Cert.Ta | x Total: 126 Tax | Treas. Total: 1697 | Total Tax: 1823 Total | Cases: 3631 |

© PROWARE 1997 - 2020

U10.3

Report CMSR1062 - Judicial Foreclosure Statistics by Judge

Report CMSR1062 provides a list of judicial foreclosure case activity for each Judge. The report identifies how many cases were pending at the beginning of the period. The new cases filed and cases that were transferred in or reactivated are added to the number pending at the beginning of the period. It then shows the type and number of terminations for the period. The total terminations are subtracted from the total pending which provides the pending at the end of the period.

DATE: 01/09/2020 TIME: 09:17 AM Foreclosure Statistics by Judge Reporting Period: December 2019

PAGE: 1 CMSR1062

| Judge | | | | | | |
|---|--------------|-----------------------|--------------------------------|----------------------------|---------------|--------------|
| AMBROSE, DICK | | Name Cooks Filed | Casas Tra | nsferred In / Reactiv | | Tota |
| Pending at Beg of Period 78 | | New Cases Filed 11 | Cases Ira | /ated | Tota 89 | |
| Terminations | D - C 14 | D-07 | Court Trial | Diamina | 041 | Total |
| Bankruptcy 0 | Default 2 | RefVacated 0 | Court Trial 0 | Dismiss 4 | Other 8 | Total |
| | | | | Total Pending at 1 | End of Period | 75 |
| CALABRESE, DEENA R | | | | | | |
| Pending at Beg of Period | | New Cases Filed | Cases Tra | nsferred In / Reactiv | vated | Total |
| Terminations 109 | | 5 | | 1 | | 115 |
| Bankruptcy | Default | RefVacated | Court Trial | Dismiss | Other | Total |
| 0 | 0 | 0 | 0 | 2 | 12 | 14 |
| | | | | Total Pending at I | End of Period | 101 |
| CALABRESE, J. PHILIP Pending at Beg of Period | | New Cases Filed | Cases Tra | nsferred In / Reactiv | rated | Total |
| 125 | | New Cases Filed | Cases IIa | ilsterred in / Reactiv | aleu | 132 |
| Terminations | D C 1 | D 01 1 | C . T . 1 | D ' ' | 0.1 | m . 1 |
| Bankruptcy 0 | Default 0 | RefVacated 0 | Court Trial 0 | Dismiss 4 | Other 4 | Total 8 |
| | | | | Total Pending at I | End of Period | 124 |
| CLANCY, MAUREEN | | | | 8 60 60 | 1 | 1 |
| Pending at Beg of Period 107 | | New Cases Filed 8 | Cases Trai | nsferred In / Reactiv | ated | Total 116 |
| Terminations | | 0 | | 1 | | 110 |
| Bankruptcy 2 | Default 4 | RefVacated 0 | Court Trial 0 | Dismiss 3 | Other 15 | Total 24 |
| | | | | Total Pending at E | End of Period | 92 |
| | | | | | | |
| COLLIER-WILLIAMS, CASSANDRA Pending at Beg of Period | | New Cases Filed | Cases Tran | nsferred In / Reactive | ated | Total |
| 84 | | 11 | | 1 | | 96 |
| Terminations | Default | RefVacated | Court Trial | Dismiss | Other | Total |
| Bankruptcy 0 | Default 1 | 0 | 0 | 1 | 4 | 6 |
| | | | | Total Pending at E | and of Period | 90 |
| CORRIGAN, BRIAN J | | | | 8 | | |
| Pending at Beg of Period | | New Cases Filed | Cases Tran | nsferred In / Reactiva | ated | Total |
| 137 | | 13 | | 1 | | 151 |
| Terminations Bankruptcy | Default | RefVacated | Court Trial | Dismiss | Other | Total |
| Bankruptey 1 | 5 | 0 | 0 | 2 | 20 | 28 |
| | | | Total Pending at End of Period | | nd of Period | 123 |
| CORRIGAN, PETER J | | | | | | |
| Pending at Beg of Period 95 | | New Cases Filed | Cases Tran | sferred In / Reactive 2 | ited | Total 106 |
| Terminations | | 9 | | 2 | | 100 |
| Bankruptcy | Default | RefVacated | Court Trial | Dismiss | Other | Total |
| 0 | 8 | 0 | 0 | 6 | 9 | 23 |
| | | | | | | |

DATE: 01/09/2020 TIME: 09:17 AM Foreclosure Statistics by Judge Reporting Period: December 2019

PAGE: 2 CMSR1062

| Judge | | | | | | | | | |
|---|----------------------|--------------|-----------------------|---------------|-------------------------------------|---------------|--------------|--|--|
| Pending at Beg of Period 99 | | | New Cases Filed 12 | Cases Tra | ises Transferred In / Reactivated 0 | | | | |
| Terminations | Bankruptcy 0 | Default 2 | RefVacated 0 | Court Trial | Dismiss 1 | Other 9 | Total | | |
| | | | | | Total Pending at | End of Period | 99 | | |
| GALL, STEVEN E Pending at E | seg of Period 103 | | New Cases Filed | Cases Trai | nsferred In / Reactiv | vated | Total 116 | | |
| Terminations | Bankruptcy 1 | Default 2 | RefVacated 0 | Court Trial | Dismiss 3 | Other 10 | Total 16 | | |
| | | | | | Total Pending at l | End of Period | 100 | | |
| GALLAGHER, HOLLIE L Pending at Beg of Period 105 Terminations | | | New Cases Filed 10 | Cases Trai | nsferred In / Reactiv 0 | vated | Total 115 | | |
| | Bankruptcy 2 | Default 6 | RefVacated 0 | Court Trial 0 | Dismiss 8 | Other 19 | Total 35 | | |
| | | | | | Total Pending at I | End of Period | 80 | | |
| GALLAGHER, KELLY ANN Pending at Beg of Period 129 | | | New Cases Filed | Cases Tran | vated | Total 141 | | | |
| Terminations B | Bankruptcy 0 | Default 0 | RefVacated 0 | Court Trial | Dismiss 2 | Other 10 | Total 12 | | |
| | | 11 | | ۸ | Total Pending at F | End of Period | 129 | | |
| GALLAGHER, SHANNON Pending at B | | | New Cases Filed 12 | Cases Tran | nsferred In / Reactiv | rated | Total 148 | | |
| Terminations | Bankruptcy 1 | Default 0 | RefVacated 0 | Court Trial 0 | Dismiss 3 | Other 0 | Total 4 | | |
| | | | | | Total Pending at E | End of Period | 144 | | |
| GAUL, DANIEL Pending at B | eg of Period 108 | | New Cases Filed 10 | Cases Tran | sferred In / Reactive 2 | ated | Total 120 | | |
| Terminations | Bankruptcy 0 | Default 1 | RefVacated 0 | Court Trial 0 | Dismiss 2 | Other 10 | Total 13 | | |
| V . | | | | | Total Pending at E | and of Period | 107 | | |
| HAGAN, EMILY Pending at Be | eg of Period 123 | | New Cases Filed 10 | Cases Tran | sferred In / Reactiva | * ated | Total 134 | | |
| Terminations | Bankruptcy 0 | Default 1 | RefVacated 0 | Court Trial | Dismiss 3 | Other 9 | Total | | |
| | | | | | Total Pending at E | nd of Period | 121 | | |

JONES, WANDA C

DATE: 01/09/2020 TIME: 09:17 AM Foreclosure Statistics by Judge Reporting Period: December 2019

PAGE: 3 CMSR1062

| Judge | | | | |) | , (| |
|--|----------------------|--------------|-----------------------|------------------|-----------------------------|---------------|--------------|
| Pending at Beg of Period 122 | | | New Cases Filed | Cases Tra | insferred In / Reactiv | Total 136 | |
| Terminations | Bankruptcy 2 | Default 3 | RefVacated 0 | Court Trial 0 | Dismiss 7 | Other 14 | Total 26 |
| | | | | | Total Pending at | End of Period | 110 |
| KILBANE, ASHLEY Pending at | Beg of Period | | New Cases Filed | Cases Tra | nsferred In / Reactiv | vated | Total 132 |
| reminations | Bankruptcy 0 | Default 0 | RefVacated 0 | Court Trial 0 | Dismiss 5 | Other 6 | Total 11 |
| | | | | | Total Pending at I | End of Period | 121 |
| MATIA, DAVID T Pending at Beg of Period 114 Terminations | | | New Cases Filed 17 | Cases Tra | nsferred In / Reactiv 0 | rated | Total 131 |
| | Bankruptcy 0 | Default 4 | RefVacated 0 | Court Trial 0 | Dismiss 1 | Other 12 | Total 17 |
| | | | | | Total Pending at I | End of Period | 114 |
| MCCLELLAND, ROBERT C Pending at Beg of Period 113 | | | New Cases Filed 8 | Cases Trai | ated | Total 122 | |
| Terminations Ba | Bankruptcy 0 | Default 3 | RefVacated 0 | Court Trial 0 | Dismiss 3 | Other 13 | Total 19 |
| | | | | | Total Pending at E | End of Period | 103 |
| | Beg of Period | | New Cases Filed | Cases Trai | nsferred In / Reactiv | ated | Total 121 |
| Terminations | Bankruptcy 0 | Default 6 | RefVacated 0 | Court Trial 0 | Dismiss 8 | Other 5 | Total 19 |
| | | | | | Total Pending at E | and of Period | 102 |
| | Beg of Period 134 | | New Cases Filed 10 | Cases Tran | nsferred In / Reactive 0 | ated | Total 144 |
| Terminations | Bankruptcy 3 | Default 2 | RefVacated 0 | Court Trial 0 | Dismiss 5 | Other 13 | Total 23 |
| | | | | | Total Pending at E | nd of Period | 121 |
| | Beg of Period 113 | | New Cases Filed | Cases Tran | sferred In / Reactiva 4 | ated | Total 128 |
| Terminations | Bankruptcy 0 | Default 4 | RefVacated 0 | Court Trial | Dismiss 6 | Other 12 | Total 22 |
| | | | | | Total Pending at E | nd of Period | 106 |

DATE: 01/09/2020 TIME: 09:17 AM Foreclosure Statistics by Judge Reporting Period: December 2019

PAGE: 4 CMSR1062

| Judge | | | | | | | |
|--|------------------|--------------|-----------------------|---------------|----------------------------|---------------|--------------|
| Pending at Beg of Period 107 | | | New Cases Filed 10 | Cases Tra | Total 118 | | |
| Terminations B | ankruptcy 1 | Default 4 | RefVacated 0 | Court Trial 0 | Dismiss 1 | Other 8 | Total 14 |
| | | | | | Total Pending at 1 | End of Period | 104 |
| O'DONNELL, JOHN P Pending at Beg Terminations | of Period 102 | | New Cases Filed 12 | Cases Tra | nsferred In / Reactiv | rated | Total 116 |
| | ankruptcy 0 | Default 3 | RefVacated 0 | Court Trial 0 | Dismiss 2 | Other 13 | Total 18 |
| | | | | | Total Pending at I | End of Period | 98 |
| RUSSO, JOHN J Pending at Beg of Period 50 Terminations | | | New Cases Filed 4 | Cases Trai | nsferred In / Reactiv 0 | ated | Total 54 |
| | ankruptcy 0 | Default 1 | RefVacated 0 | Court Trial 0 | Dismiss 5 | Other 1 | Total 7 |
| | | | | | Total Pending at E | End of Period | 47 |
| RUSSO, JOSEPH D Pending at Beg of Period 110 | | | New Cases Filed | Cases Tran | ated | Total 118 | |
| Terminations | ankruptcy 0 | Default 6 | RefVacated 0 | Court Trial 0 | Dismiss 1 | Other 8 | Total 15 |
| | | | | | Total Pending at E | and of Period | 103 |
| RUSSO, MICHAEL J Pending at Beg | of Period 121 | | New Cases Filed | Cases Tran | nsferred In / Reactive | ated | Total 134 |
| Terminations Ba | inkruptcy 0 | Default 5 | RefVacated 0 | Court Trial 0 | Dismiss 3 | Other 8 | Total 16 |
| | | | | | Total Pending at E | nd of Period | 118 |
| RUSSO, NANCY MARGARET Pending at Beg Terminations | | | New Cases Filed | Cases Tran | sferred In / Reactiva | uted | Total 93 |
| | nkruptcy 1 | Default 5 | RefVacated 0 | Court Trial 0 | Dismiss 5 | Other 13 | Total 24 |
| | | | | | Total Pending at E | nd of Period | 69 |
| SAFFOLD, SHIRLEY STRICKI Pending at Beg (| | 1 | New Cases Filed 16 | Cases Trans | sferred In / Reactiva | ted | Total 140 |
| Terminations Bar | nkruptcy 0 | Default 3 | RefVacated 0 | Court Trial | Dismiss 7 | Other 16 | Total 26 |
| | | | | | Total Pending at En | nd of Period | 114 |

DATE: 01/09/2020 TIME: 09:17 AM Foreclosure Statistics by Judge Reporting Period: December 2019

PAGE: 5 CMSR1062

| Judge | | | | | | |
|---|--------------|-----------------------|---------------|----------------------------|---------------|--------------|
| Pending at Beg of Period 141 | | New Cases Filed | Cases Tra | nsferred In / Reactiv | rated | Total 153 |
| Terminations Bankruptcy 2 | Default 2 | RefVacated 0 | Court Trial 0 | Dismiss 6 | Other 4 | Total 14 |
| | | | | Total Pending at I | End of Period | 139 |
| SHEEHAN, BRENDAN J Pending at Beg of Period 111 | | New Cases Filed | Cases Trai | nsferred In / Reactiv 0 | rated | Total 128 |
| Terminations Bankruptcy 1 | Default 5 | RefVacated 0 | Court Trial 0 | Dismiss 2 | Other 9 | Total |
| | | | | Total Pending at I | End of Period | 111 |
| SUTULA, JOHN D Pending at Beg of Period 158 | | New Cases Filed 14 | Cases Trai | nsferred In / Reactiv | ated | Total 173 |
| Terminations Bankruptcy 0 | Default 2 | RefVacated 0 | Court Trial 0 | Dismiss 9 | Other 10 | Total 21 |
| | | | | Total Pending at E | End of Period | 152 |
| SUTULA, KATHLEEN ANN Pending at Beg of Period 100 | | New Cases Filed 8 | Cases Tran | nsferred In / Reactive | ated | Total 109 |
| Terminations Bankruptcy 0 | Default 5 | RefVacated 0 | Court Trial 0 | Dismiss 3 | Other 12 | Total 20 |
| | | | | Total Pending at E | and of Period | 89 |
| SYNENBERG, JOAN Pending at Beg of Period 118 | 14 | New Cases Filed | Cases Tran | nsferred In / Reactive | ated | Total 132 |
| Terminations Bankruptcy 2 | Default 1 | RefVacated 0 | Court Trial 0 | Dismiss 6 | Other 5 | Total 14 |
| | | | | Total Pending at E | nd of Period | 118 |
| TURNER, DEBORAH M Pending at Beg of Period 128 | | New Cases Filed | Cases Tran | asferred In / Reactive 3 | nted | Total 150 |
| Terminations Bankruptcy 1 | Default 4 | RefVacated 0 | Court Trial 0 | Other 4 | Total 11 | |
| | | 12 | | Total Pending at E | nd of Period | 139 |

Monthly Summary

MONTHLY SUMMARY December 2019

TRIALS

| | | AS | SIGNI | ED | | JU | | ALS C(| OUR | r | | | PEND | ING | | + |
|----------------------------|-------|------|-------|------|----|----|-----|-----------|-----|-----|------|------|------|------|-------|------|
| NAME | PEND | CV | CR | TOT | CV | CR | TOT | CV | CR | TOT | DISP | CV | FR | CR | TOT | - |
| Dick Ambrose | 473 | 40 | 29 | 69 | 0 | 0 | 0 | 0 | 1 | 1 | 73 | 236 | 75 | 158 | 469 | + 4 |
| Deena R. Calabrese | 436 | 43 | 27 | 70 | 0 | 0 | 0 | 0 | 0 | 0 | 84 | 212 | 101 | 109 | 422 | + 14 |
| J. Philip Calabrese | 449 | 43 | 32 | 75 | 0 | 0 | 0 | 0 | 0 | 0 | 75 | 210 | 123 | 116 | 449 | 0 |
| Maureen Clancy | 418 | 38 | 27 | 65 | 0 | 2 | 2 | 0 | 0 | 0 | 85 | 223 | 92 | 83 | 398 | + 20 |
| Cassandra Collier-Willia | 425 | 42 | 32 | 74 | 0 | 0 | 0 | 0 | 0 | 0 | 57 | 201 | 90 | 151 | 442 | - 17 |
| Brian J. Corrigan | 525 | 44 | 34 | 78 | 0 | 1 | 1 | .0 | 0 | 0 | 92 | 262 | 122 | 127 | 511 | + 14 |
| Peter J. Corrigan | 465 | 44 | 33 | 77 | 0 | 0 | 0 | 0 | 0 | 0 | 88 | 219 | 83 | 152 | 454 | + 11 |
| Nancy A. Fuerst | 407 | 44 | 40 | 84 | 0 | 0 | 0 | 0 | 0 | 0 | 76 | 217 | 99 | 99 | 415 | - 8 |
| Steven E. Gall | 466 | 41 | 61 | 102 | 0 | 0 | 0 | 0 | 0 | 0 | 78 | 212 | 100 | 178 | 490 | - 24 |
| Hollie L. Gallagher | 425 | 41 | 32 | 73 | 0 | 0 | 0 | 0 | 1 | 1 | 101 | 223 | 80 | 94 | 397 | + 28 |
| Kelly A. Gallagher | 476 | 39 | 35 | 74 | 0 | 1 | 1 | 0 | 1 | 1 | 70 | 212 | 129 | 139 | 480 | - 4 |
| Shannon M. Gallagher | 449 | 43 | 34 | 77 | 0 | 0 | 0 | 0 | 1 | 1 | 40 | 228 | 144 | 114 | 486 | - 37 |
| Daniel Gaul | 480 | 41 | 42 | 83 | 0 | 0 | 0 | 0 | 0 | 0 | 83 | 194 | 106 | 180 | 480 | 0 |
| Emily Hagan | 454 | 41 | 41 | 82 | 0 | 1 | 1 | 0 | 1 | 1 | 66 | 192 | 119 | 159 | 470 | - 16 |
| Wanda C. Jones | 499 | 41 | 36 | 77 | 0 | 0 | 0 | 0 | 0 | 0 | 104 | 200 | 109 | 163 | 472 | + 27 |
| Ashley Kilbane | 504 | 45 | 44 | 89 | 0 | 0 | 0 | 0 | 1 | 1 | 69 | 241 | 120 | 163 | 524 | - 20 |
| David T. Matia | 450 | 41 | 41 | 82 | 0 | 0 | 0 | 0 | 0 | 0 | 76 | 206 | 114 | 136 | 456 | - 6 |
| Robert C. McClelland | 521 | 40 | 42 | 82 | 0 | 0 | 0 | 0 | 0 | 0 | 72 | 255 | 101 | 175 | 531 | - 10 |
| Timothy McCormick | 428 | 41 | 33 | 74 | 0 | 1 | 1 | 0 | 0 | 0 | 85 | 224 | 101 | 92 | 417 | + 11 |
| Nancy R. McDonnell | 475 | 42 | 44 | 86 | 0 | 0 | 0 | 0 | 0 | 0 | 92 | 198 | 121 | 150 | 469 | + 6 |
| William T. McGinty | 516 | 40 | 37 | 77 | 0 | 0 | 0 | 0 | 0 | 0 | 77 | 263 | 102 | 151 | 516 | 0 |
| Sherrie Miday | 505 | 45 | 33 | 78 | 0 | 0 | 0 | 0 | 0 | 0 | 85 | 269 | 103 | 126 | 498 | + 7 |
| John P. O'Donnell | 406 | 39 | 27 | 66 | 0 | 0 | 0 | 0 | 1 | 1 | 60 | 208 | 98 | 106 | 412 | - 6 |
| John J. Russo | 160 | 21 | 9 | 30 | 0 | 0 | 0 | 0 | 0 | 0 | 38 | 84 | 47 | 21 | 152 | + 8 |
| Joseph D. Russo | 506 | 37 | 33 | 70 | 0 | 1 | 1 | 0 | 0 | 0 | 75 | 242 | 103 | 156 | 501 | + 5 |
| Michael J. Russo | 427 | 40 | 39 | 79 | 0 | 0 | 0 | 0 | 1 | 1 | 79 | 186 | 118 | 123 | 427 | 0 |
| Nancy Margaret Russo | 294 | 50 | 26 | 76 | 0 | 0 | 0 | 0 | 1 | 1 | 90 | 120 | 68 | 92 | 280 | + 14 |
| Shirley Strickland Saffold | 474 | 38 | 31 | 69 | 0 | 1 | 1 | 0 | 0 | 0 | 87 | 208 | 112 | 136 | 456 | + 18 |
| Michael P. Shaughnessy | 490 | 41 | 37 | 78 | 0 | 1 | 1 | 0 | 0 | 0 | 76 | 234 | 139 | 119 | 492 | - 2 |
| Brendan J. Sheehan | 390 | 45 | 12 | 57 | 1 | 0 | 1 | 0 | 0 | 0 | 89 | 159 | 110 | 89 | 358 | + 32 |
| John D. Sutula | 665 | 45 | 47 | 92 | 1 | 0 | 1 | 0 | 0 | 0 | 90 | 297 | 152 | 218 | 667 | - 2 |
| Kathleen Ann Sutula | 450 | 38 | 33 | 71 | 0 | 0 | 0 | 0 | 0 | 0 | 75 | 220 | 89 | 137 | 446 | + 4 |
| Joan Synenberg | 414 | 42 | 41 | 83 | 0 | 0 | 0 | 0 | 0 | 0 | 89 | 216 | 117 | 75 | 408 | + 6 |
| Deborah M. Turner | 520 | 42 | 31 | 73 | 0 | 0 | 0 | 0 | 0 | 0 | 76 | 221 | 139 | 157 | 517 | + 3 |
| TOTALS | 15442 | 1397 | 1175 | 2572 | 2 | 9 | 11 | 0 | 9 | 9 | 2652 | 7292 | 3626 | 4444 | 15362 | + 80 |

Year to Date Summary

SUMMARY FOR THE COURT January - December 2019

TRIALS

| , | | AS | SSIGN | ED | | JU | RY | | OUR | T | | | PEND | ING | | + |
|----------------------------|-------|-------|-------|-------|----|-----|-----|----|-----|-----|-------|------|------|-------|-------|-------|
| NAME | PEND | CV | CR | TOT | CV | CR | TOT | CV | CR | TOT | DISP | CV | FR | CR | TOT | |
| Dick Ambrose | 428 | 613 | 428 | 1041 | 1 | 5 | 6 | 1 | 6 | 7 | 1000 | 236 | 75 | 158 | 469 | - 41 |
| Deena R. Calabrese | 452 | 606 | 310 | 916 | 2 | 5 | 7 | 0 | 2 | 2 | 946 | 212 | 101 | 109 | 422 | + 30 |
| J. Philip Calabrese | 390 | 624 | 339 | 963 | 0 | 4 | 4 | 0 | 0 | 0 | 904 | 210 | 123 | 116 | 449 | - 59 |
| Maureen Clancy | 375 | 606 | 370 | 976 | 2 | 13 | 15 | 0 | 1 | 1 | 953 | 223 | 92 | 83 | 398 | - 23 |
| Cassandra Collier-Willia | 452 | 598 | 417 | 1015 | 0 | 3 | 3 | 0 | 2 | 2 | 1025 | 201 | 90 | 151 | 442 | + 10 |
| Brian J. Corrigan | 509 | 612 | 341 | 953 | 1 | 7 | 8 | 1 | 2 | 3 | 951 | 262 | 122 | 127 | 511 | - 2 |
| Peter J. Corrigan | 450 | 612 | 415 | 1027 | 2 | 4 | 6 | 0 | 3 | 3 | 1023 | 219 | 83 | 152 | 454 | - 4 |
| Nancy A. Fuerst | 392 | 597 | 400 | 997 | 3 | 8 | 11 | 0 | 1 | 1 | 974 | 217 | 99 | 99 | 415 | - 23 |
| Steven E. Gall | 450 | 594 | 476 | 1070 | 2 | 5 | 7 | 1 | 2 | 3 | 1030 | 212 | 100 | 178 | 490 | - 40 |
| Hollie L. Gallagher | 372 | 601 | 364 | 965 | 1 | 4 | 5 | 2 | 2 | 4 | 940 | 223 | 80 | 94 | 397 | - 25 |
| Kelly A. Gallagher | 452 | 609 | 417 | 1026 | 1 | 3 | 4 | 0 | 2 | 2 | 998 | 212 | 129 | 139 | 480 | - 28 |
| Shannon M. Gallagher | 486 | 608 | 378 | 986 | 1 | 0 | 1 | 3 | 9 | 12 | 986 | 228 | 144 | 114 | 486 | 0 |
| Daniel Gaul | 482 | 594 | 472 | 1066 | 3 | 5 | 8 | 3 | 1 | 4 | 1068 | 194 | 106 | 180 | 480 | + 2 |
| Emily Hagan | 454 | 589 | 419 | 1008 | 0 | 7 | 7 | 1 | 2 | 3 | 992 | 192 | 119 | 159 | 470 | - 16 |
| Wanda C. Jones | 457 | 604 | 451 | 1055 | 1 | 3 | 4 | 1 | 2 | 3 | 1040 | 200 | 109 | 163 | 472 | - 15 |
| Ashley Kilbane | 486 | 637 | 406 | 1043 | 2 | 5 | 7 | 1 | 1 | 2 | 1005 | 241 | 120 | 163 | 524 | - 38 |
| David T. Matia | 416 | 611 | 495 | 1106 | 0 | 8 | 8 | 1 | 2 | 3 | 1066 | 206 | 114 | 136 | 456 | - 40 |
| Robert C. McClelland | 492 | 597 | 410 | 1007 | 2 | 2 | 4 | 6 | 5 | 11 | 968 | 255 | 101 | 175 | 531 | - 39 |
| Timothy McCormick | 380 | 608 | 349 | 957 | 0 | 8 | 8 | 1 | 4 | 5 | 920 | 224 | 101 | 92 | 417 | - 37 |
| Nancy R. McDonnell | 408 | 621 | 472 | 1093 | 1 | 11 | 12 | 2 | 1 | 3 | 1032 | 198 | 121 | 150 | 469 | - 61 |
| William T. McGinty | 528 | 606 | 433 | 1039 | 0 | 2 | 2 | 4 | 4 | 8 | 1051 | 263 | 102 | 151 | 516 | + 12 |
| Sherrie Miday | 484 | 615 | 440 | 1055 | 1 | 5 | 6 | 2 | 5 | 7 | 1041 | 269 | 103 | 126 | 498 | - 14 |
| John P. O'Donnell | 408 | 617 | 394 | 1011 | 2 | 14 | 16 | 8 | 5 | 13 | 1007 | 208 | 98 | 106 | 412 | - 4 |
| John J. Russo | 189 | 195 | 174 | 369 | 3 | 2 | 5 | 0 | 2 | 2 | 406 | 84 | 47 | 21 | 152 | + 37 |
| Joseph D. Russo | 527 | 600 | 410 | 1010 | 0 | 3 | 3 | 4 | 3 | 7 | 1036 | 242 | 103 | 156 | 501 | + 26 |
| Michael J. Russo | 408 | 618 | 371 | 989 | 3 | 4 | 7 | 2 | 5 | 7 | 970 | 186 | 118 | 123 | 427 | - 19 |
| Nancy Margaret Russo | 223 | 637 | 356 | 993 | 0 | 1 | 1 | 0 | 8 | 8 | 936 | 120 | 68 | 92 | 280 | - 57 |
| Shirley Strickland Saffold | 458 | 611 | 374 | 985 | 0 | 9 | 9 | 2 | 2 | 4 | 987 | 208 | 112 | 136 | 456 | + 2 |
| Michael P. Shaughnessy | 459 | 605 | 396 | 1001 | 1 | 2 | 3 | 0 | 2 | 2 | 968 | 234 | 139 | 119 | 492 | - 33 |
| Brendan J. Sheehan | 370 | 597 | 340 | 937 | 4 | 10 | 14 | 1 | 4 | 5 | 949 | 159 | 110 | 89 | 358 | + 12 |
| John D. Sutula | 583 | 627 | 508 | 1135 | 2 | 4 | 6 | 3 | 5 | 8 | 1051 | 297 | 152 | 218 | 667 | - 84 |
| Kathleen Ann Sutula | 406 | 607 | 384 | 991 | 0 | 9 | 9 | 0 | 2 | 2 | 951 | 220 | 89 | 137 * | 446 | - 40 |
| Joan Synenberg | 374 | 630 | 439 | 1069 | 1 | 3 | 4 | 0 | 1 | 1 | 1035 | 216 | 117 | 75 | 408 | - 34 |
| Deborah M. Turner | 434 | 598 | 379 | 977 | 1 | 3 | 4 | 2 | 3 | 5 | 894 | 221 | 139 | 157 | 517 | - 83 |
| TOTALS | 14634 | 20304 | 13527 | 33831 | 43 | 181 | 224 | 52 | 101 | 153 | 33103 | 7292 | 3626 | 4444 | 15362 | - 728 |

Corrections/Adjustments