

Statistics Report January 2020

Brendan J. Sheehan Administrative and Presiding Judge

TABLE OF CONTENTS

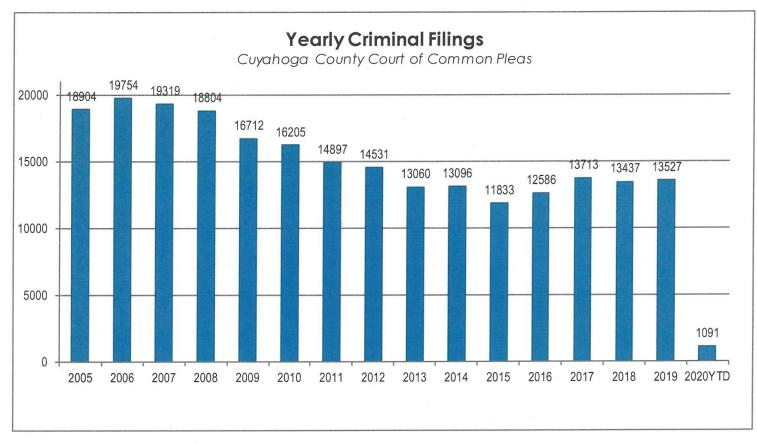
Criminal Statistics

Newly Filed, Re-Activated and Transferred in Cases	4
Yearly Criminal Terminations	5
Pending Criminal Cases End of Period	6
Clearance Rate	7
Arrest to Disposition Timeline	8
Average Arrest to Disposition Timeline (Jail Cases)	9
Average Arrest to Disposition Timeline (Non-Jail Cases)	10
Average Arrest to Disposition Timeline (Jail and Non-Jail Cases)	11
Yearly Average Arrest to Disposition Timeline	12
Indictments and Informations Filed With the Clerk of Courts	13
Bail Case Arraignment Activity	14
Overall Arraignment Statistics	15
Foreclosure Statistics	
Total Pending Judicial Foreclosure Cases Referred to Magistrates	17
Total Pending Tax Lien & Certificate Cases Referred to Magistrates	18
Percentage of Pending Judicial Foreclosure Cases By Filing Year	19
Judicial Foreclosure Clearance Rate Year 2020	20
Avg. Number of Days to Disp. (Excl. Bank. Stays & Tax Lien & Tax Cert.)	21
Avg. Number of Days to Disp. (Excl. Bank. Stays & Incl. Tax Lien & Tax Cert.)	22
Total New Judicial Foreclosure Filings	23
New Marsh of Lien/Quiet Title/Partition Case Filings for Years 2005 – 2020 YTD	24
New Marsh of Lien/Quiet Title/Partition Case Filings by month for 2020 YTD	24
New Tax Lien & Certificate Filings for Years 2005 – 2020 YTD	25
New Tax Lien & Certificate Filings by Month for Year 2020 YTD	25
Total New Judicial Foreclosure Filings Years 2005 – 2020 YTD	26
Total New Judicial Foreclosure Filings by Month for Year 2020 YTD	26
Magistrate's Monthly Reports	27
Report CMSR1062 - Judicial Foreclosure Statistics by Judge	35
Monthly Summary	41
Year to Date Summary	43
Corrections/Adjustments	45

Criminal Case Statistics

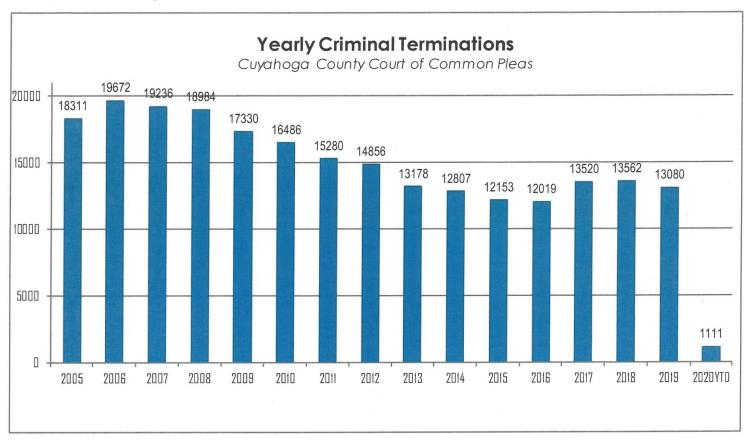
Newly Filed, Re-Activated and Transferred in Cases

The following chart is a representation of all filed cases in Cuyahoga County Court of Common Pleas from 2005 – January 2020. Newly filed cases are defined as having been arraigned and assigned to a Judge. Re-activated cases are defined as cases where a defendant was unavailable for trial and has now become ready to proceed. Transferred cases are defined as cases moved from one judge's docket to another. This could be due to re-assignment to a Mental Health Judge or after additional information indicates that by Court rule, the case should have been assigned to another Judge.



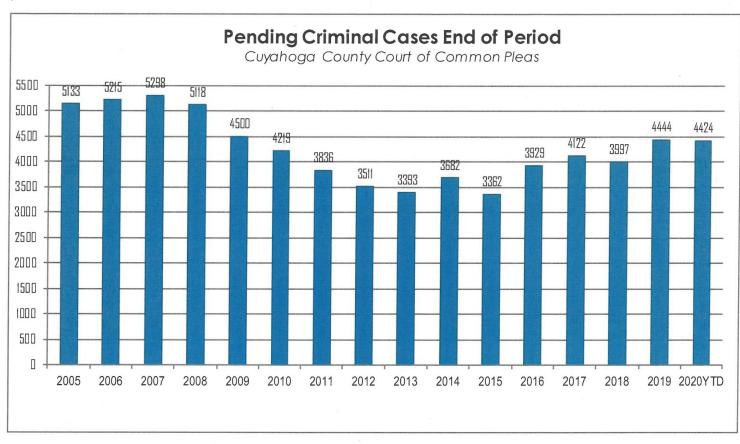
Yearly Criminal Terminations

The following chart represents cases that have been terminated by the court from 2005 – January 2020. These cases have been terminated either by trial; plea, dismissal or a defendant is unavailable for trial or sentencing.



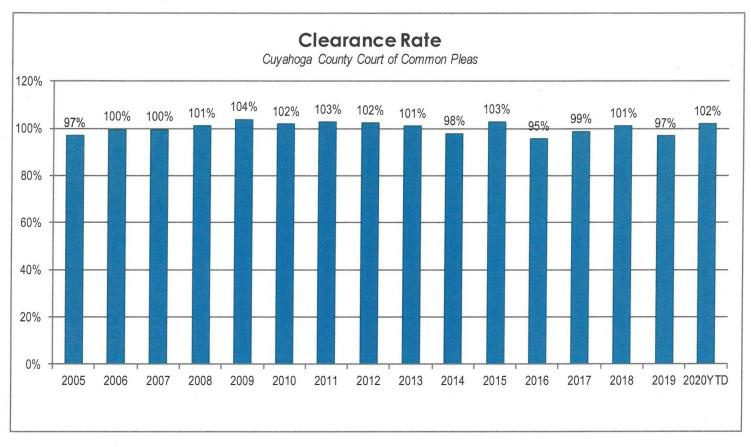
Pending Criminal Cases End of Period

The following chart represents the total number of cases pending at the end of the reporting period from 2005 – January 2020. Pending criminal cases at the end of the period is determined by adding the total number of pending cases at the beginning of the reporting period, and all newly filed, reactivated and transferred in cases. The total number of cases terminated in the period is subtracted from the sum total pending at the beginning of the period to give the value pending at the end of the period.



Clearance Rate

The Clearance Rate is the total number of outgoing cases as a percentage of the number of incoming cases. Clearance rate measures whether the court is keeping up with its incoming caseload. If cases are not disposed in a timely manner, a backlog of cases awaiting disposition will grow. A Clearance Rate of 100% indicates that at least as many cases have been filed, reopened, or reactivated in a period have been disposed.



Arrest to Disposition Timeline

Arrest to disposition timeline is a method to measure how felony cases flow through the Cuyahoga County Criminal Justice System. By capturing how long a case takes to move from stage to stage, we can examine where problems may exist and where potential improvements in case processing can be made.

The source data was extracted from the Cuyahoga County Court of Common Pleas Case Management System. The overall population of sample data was based on cases terminated in a given month excluding cases that have gone through diversion programs. A case is defined as a defendant and all charges involved in a single incident. The period for the extracted data is from January 2020.

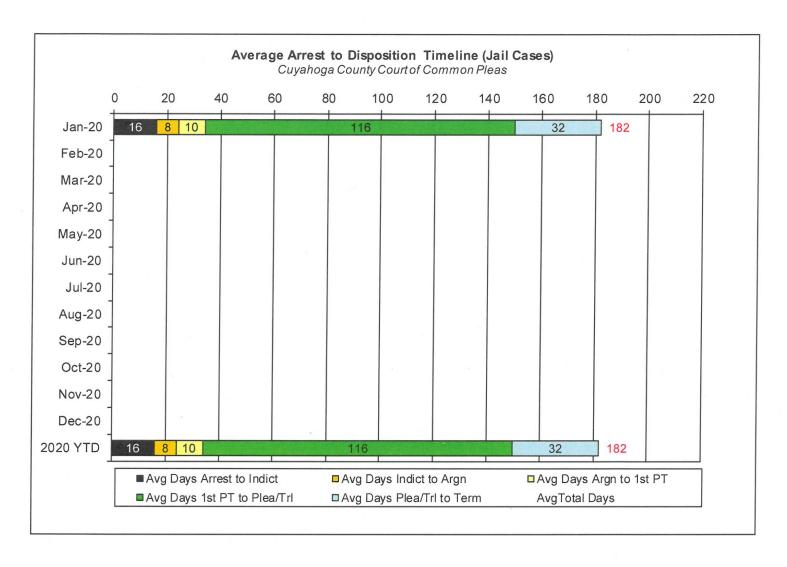
The stages examined were:

Arrest to Indictment
Indictment to Arraignment
Arraignment to 1st Pre-Trial
1st Pre-Trial to Plea/Trial
Plea/Trial to Termination

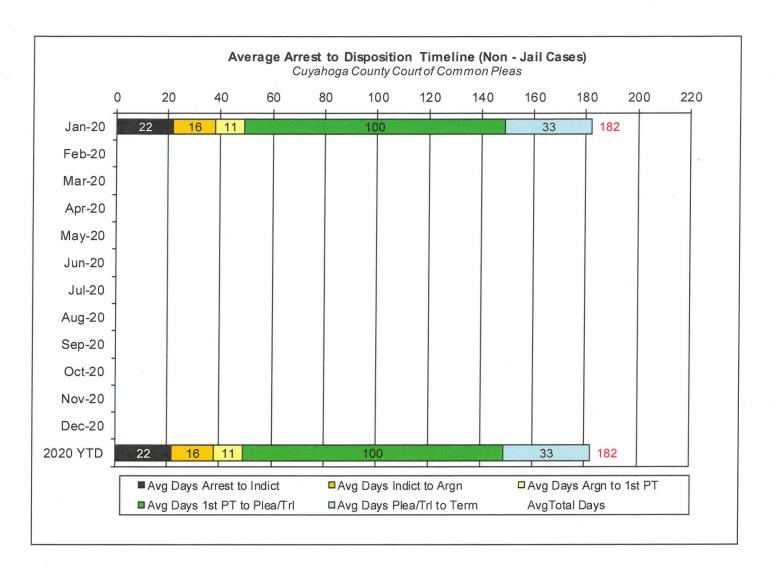
Due to the fact that each case may or may not have all of the stage date elements, a method to arrive at stage averages was applied. For a case to be included in the average for a stage there would need to be both dates for the given stage. A case would be included in the Arrest to Indictment stage if both arrest date and indictment date were available. This method was applied to each of the five stages. Next we calculated the total number of cases that met the date criteria for each of the ranges and also the total number of days between each date. To arrive at an average, the total number of days for each case in each range was calculated and divided by the total number of cases that met the date criteria. If a case had a time period or periods where the defendant was capiased or referred to the Psych Clinic, that amount of time was subtracted from the appropriate range. For re-indicted cases, the original arrest date is used.

The following three charts are for Jail, Non-Jail and combined Jail and Non-Jail cases. Jail and Non-Jail cases are defined by the posting of bond prior to plea or trial.

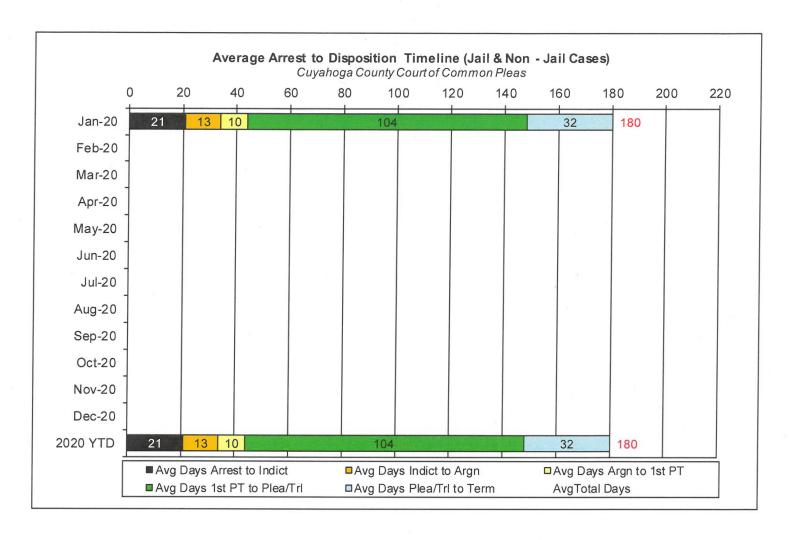
Average Arrest to Disposition Timeline (Jail Cases)



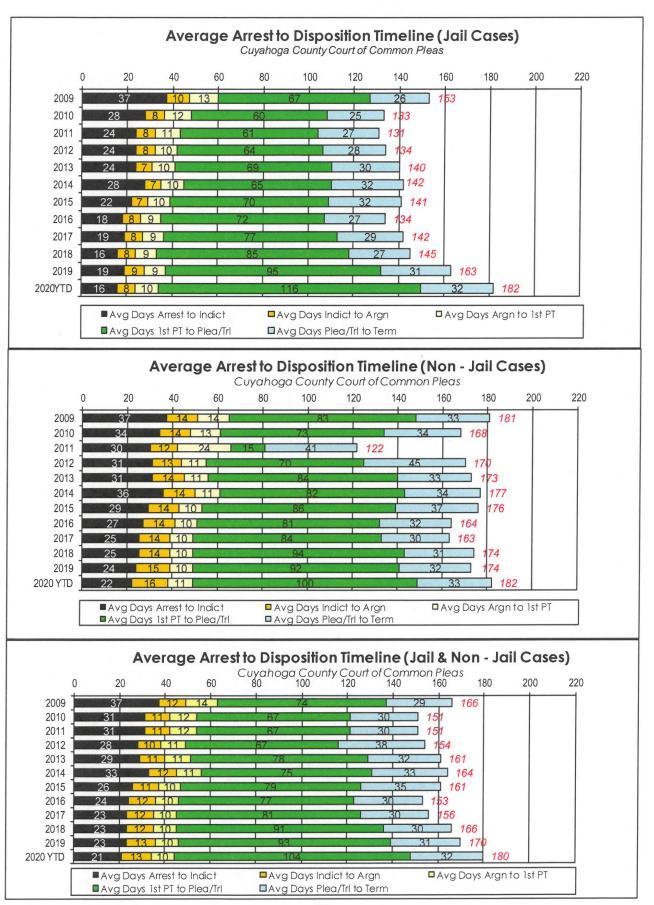
Average Arrest to Disposition Timeline (Non-Jail Cases)



Average Arrest to Disposition Timeline (Jail and Non-Jail Cases)

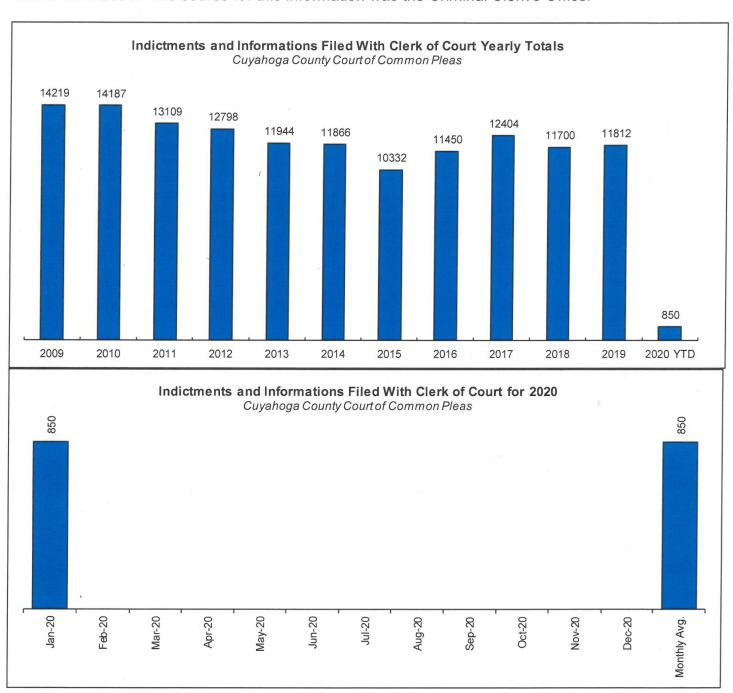


Yearly Average Arrest to Disposition Timeline



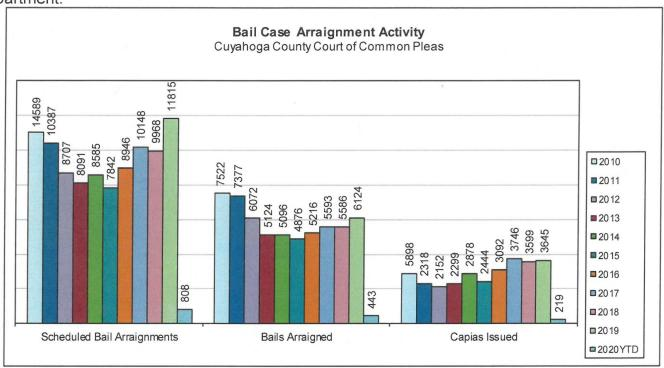
Indictments and Informations Filed With the Clerk of Courts

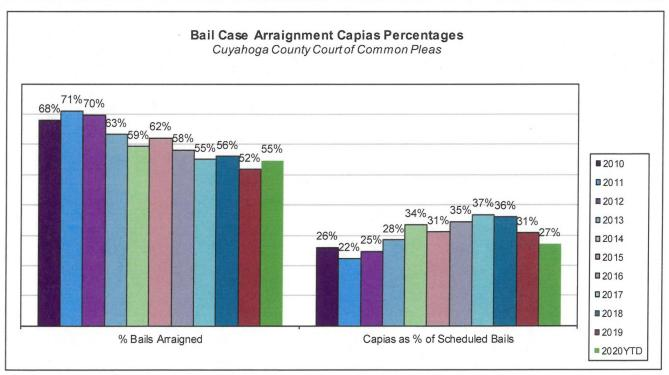
The following charts are reflective of Indictments and Informations filed with the Criminal Clerk of Courts from 2000. The source for this information was the Criminal Clerk's Office.



Bail Case Arraignment Activity

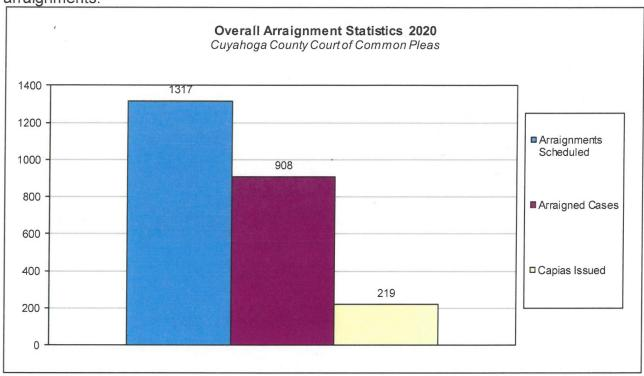
The following charts are reflective of arraignment activity where the defendant was not incarcerated at the time of arraignment. The source for this information was the Criminal Records Department.

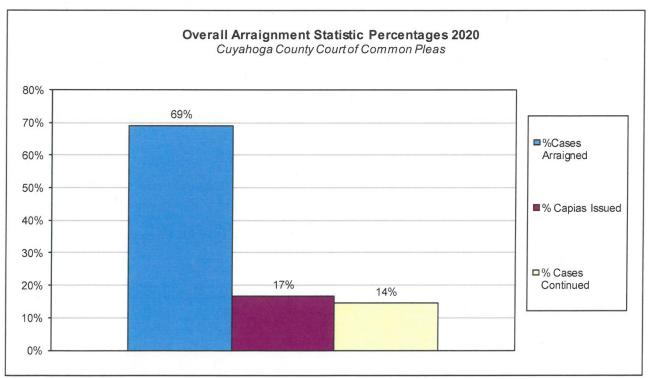




Overall Arraignment Statistics

The arraignment statistics were provided by the Criminal Records Department. They are provided to give a representation of arraignment activity in the Court in 2020. These statistics include jail and non – jail arraignments.



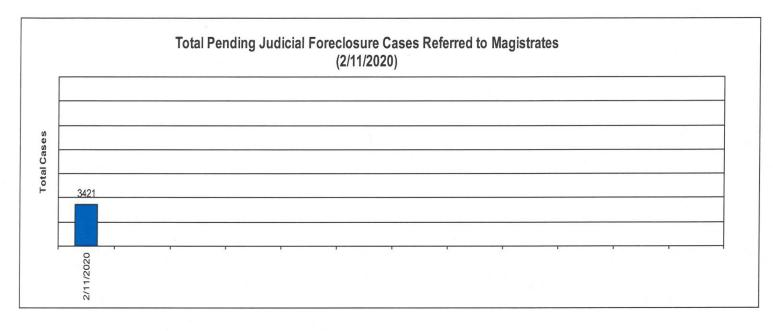


Judicial Foreclosure Statistics

¹ For clarification purposes, Foreclosure cases in this report are identified as Judicial Foreclosure filings (filing codes 1460 (Foreclosure Marsh. Of Lien), 1465(Tax Lien), 1466 (Tax Certificate), 1470 (Quiet Title), and 1480 (Partition)). These cases are different from Board of Revision Foreclosures, which are not reported here.

Total Pending Judicial Foreclosure Cases Referred to Magistrates


The following chart is a display of the total number of pending Judicial Foreclosure cases referred to the Magistrates on specific dates. The table below shows the number of these cases pending from each year since 2005.



		0.							
	As of:	2/11/202				- 1 - 1			
Year									
2011		1							
2012		1							
2013		1			i i				
2014		7							
2015		11							
2016		13							
2017		25							
2018		181							
2019		2670							
2020		511							
Total		3421		Tw.					

Total Pending Tax Lien & Certificate Cases Referred to Magistrates

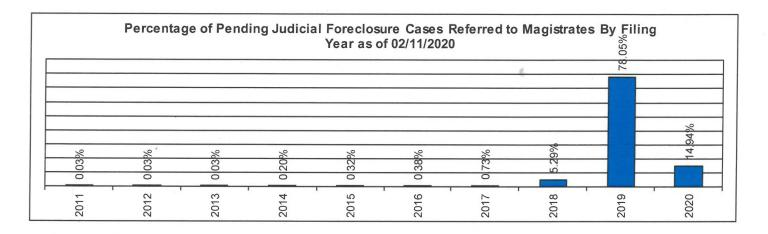
The following chart is a display of the number of pending tax Judicial Foreclosure cases referred to the Magistrates on specific dates. The table below shows the number of pending tax Judicial Foreclosure cases in each year since 2005.



	As of:	2/11/2020				=		
Year								
2011		1						
2012		1						
2013		1						
2014		2						
2015		4						
2016		2						
2017		3						
2018		64						
2019		1350						
2020		137						
Total		1565						

Percentage of Pending Judicial Foreclosure Cases By Filing Year


The following chart is a representation of the total number of pending Judicial Foreclosure cases by filing year expressed as a percentage on a specific date. The table below is the supporting data for this chart.




	As of:	2/11/2020	% of Total
Year			
2011		1	0.03%
2012		1	0.03%
2013		1	0.03%
2014		7	0.20%
2015		11	0.32%
2016		13	0.38%
2017		25	0.73%
2018		181	5.29%
2019		2670	78.05%
2020		511	14.94%
Total		3421	100.00%

Judicial Foreclosure Clearance Rate Year 2020

The Clearance Rate is the number of outgoing cases as a percentage of the number of incoming cases. Clearance rate measures whether the court is keeping up with its incoming caseload. If cases are not disposed in a timely manner, a backlog of cases awaiting disposition will grow. A Clearance Rate of 100% indicates that at least as many cases as have been filed, reopened, or reactivated in a period have been disposed.

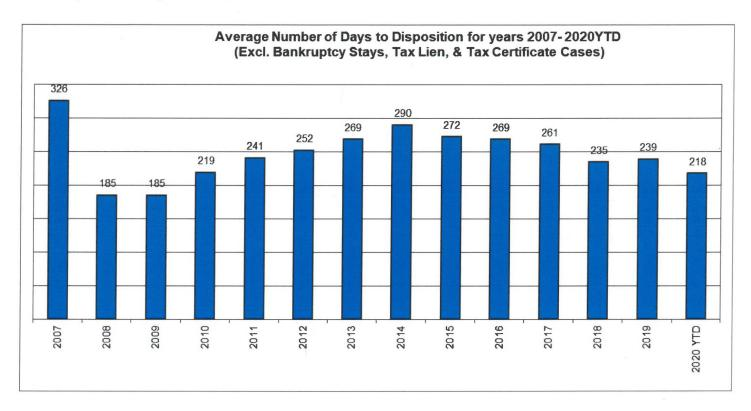


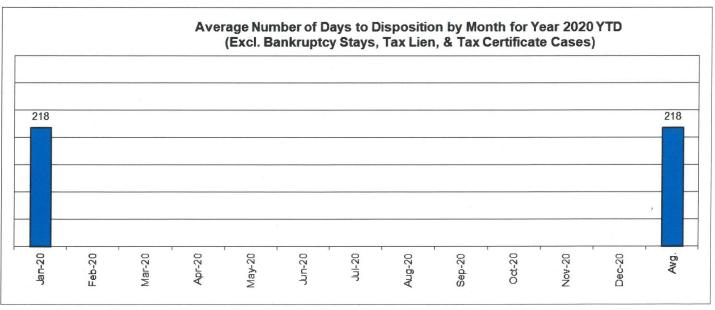


	Referrals & Reinstates	Dispositions	Clearance Rate
Jan-20	449	583	130%
Feb-20			
Mar-20			
Apr-20		A Comment	
May-20			
Jun-20		ž.	
Jul-20			
Aug-20			
Sep-20			
Oct-20			
Nov-20			
Dec-20			
Avg	449	583	130%
Total	449	583	

Avg. Number of Days to Disp. (Excl. Bank. Stays & Tax Lien & Tax Cert.)

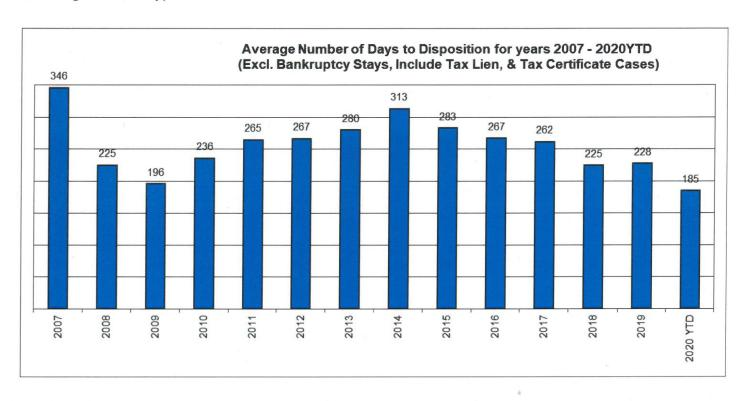
The average number of days to disposition is the number of days from filing to a final disposition entry being filed with the Clerk of Court. The data sample is based on all judicial foreclosure cases terminated by decree or dismissal (cases terminated by bankruptcy are not included) in a month. Each case is examined to determine the number of days between filing and termination with the periods that a case may have been in bankruptcy subtracted. Adding the total days of all of the cases minus bankruptcy periods and dividing by the total number of cases calculates the average. In the following chart, tax judicial foreclosure cases are excluded.

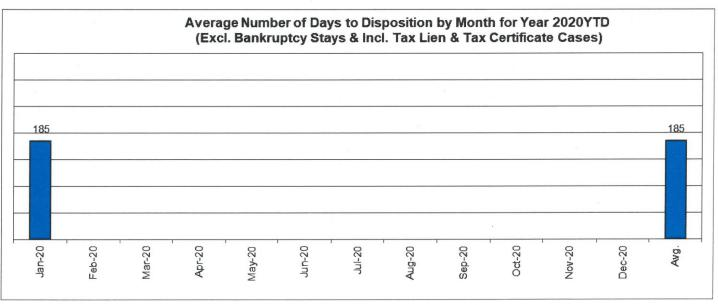




Avg. Number of Days to Disp. (Excl. Bank. Stays & Incl. Tax Lien & Tax Cert.)

The average number of days to disposition is the number of days from filing to a final disposition entry being filed with the Clerk of Court. The data sample is based on all Judicial Foreclosure cases terminated by decree or dismissal (cases terminated by bankruptcy are not included) in a month. Each case is examined to determine the number of days between filing and termination with the periods that a case may have been in bankruptcy subtracted. Adding the total days of all of the cases minus bankruptcy periods and dividing by the total number of cases calculates the average. In the following chart, all types of Judicial Foreclosure cases are included.

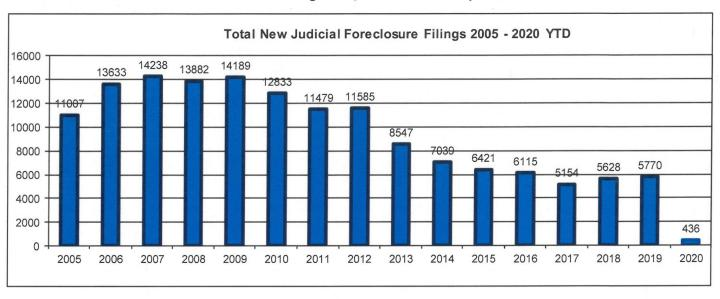




Total New Judicial Foreclosure Filings

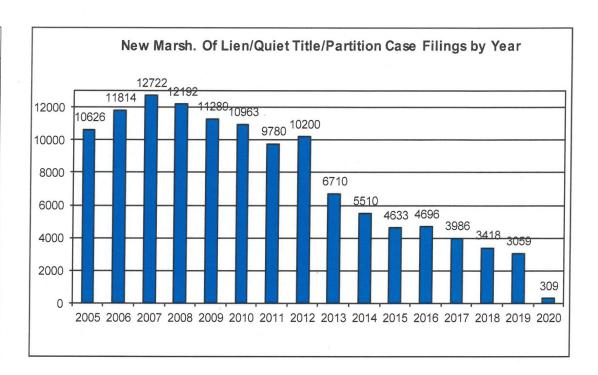
The following charts are provided as a historical view of new judicial foreclosure filings.

- 1. Total New Judicial Foreclosure Filings from 2000 2020 by year
- 2. Total New Marsh of Lien/Quiet Title/Partition Filings from 2005 2020 by month
- 3. Total New Tax Lien & Tax Certificate Filings for 2005 2020 by month
- 4. Total New Judicial Foreclosure Filings from 2005 2020 by month

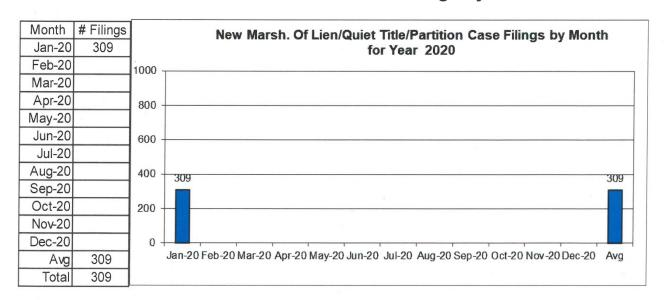


New Marsh of Lien/Quiet Title/Partition Case Filings for Years 2005 - 2020 YTD

	#
Year	Filings
2005	10626
2006	11814
2007	12722
2008	12192
2009	11289
2010	10963
2011	9780
2012	10200
2013	6710
2014	5510
2015	4633
2016	4696
2017	3986
2018	3418
2019	3059
2020	309

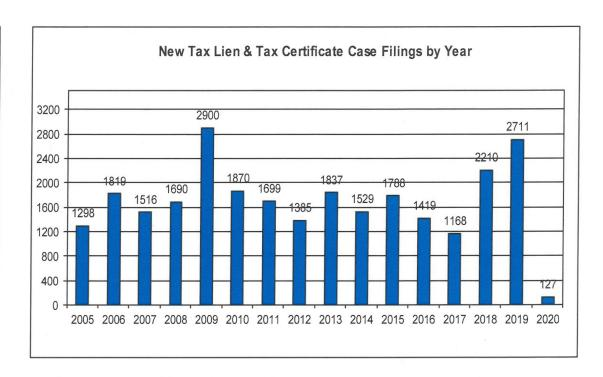


New Marsh of Lien/Quiet Title/Partition Case Filings by month for 2020 YTD




New Tax Lien & Certificate Filings for Years 2005 - 2020 YTD

	#
Year	Filings
2005	1298
2006	1819
2007	1516
2008	1690
2009	2900
2010	1870
2011	1699
2012	1385
2013	1837
2014	1529
2015	1788
2016	1419
2017	1168
2018	2210
2019	2711
2020	127

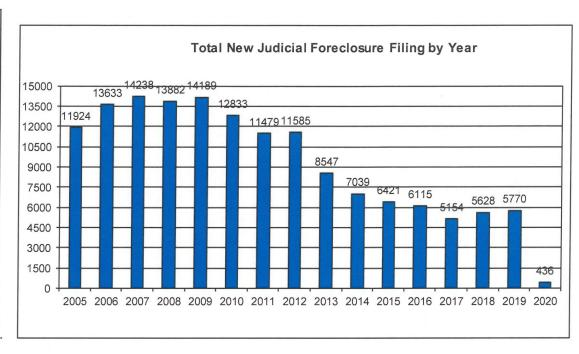


New Tax Lien & Certificate Filings by Month for Year 2020 YTD

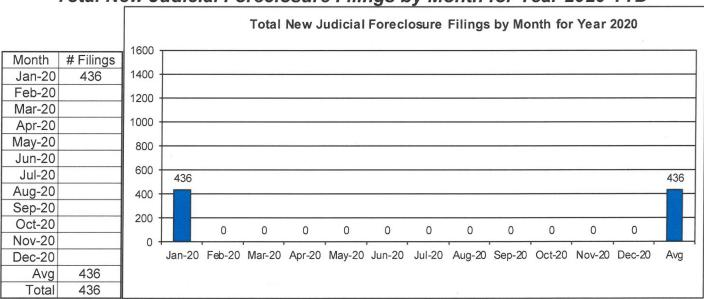


Total New Judicial Foreclosure Filings Years 2005 - 2020 YTD

Year	# Filings			
2005	11924			
2006	13633			
2007	14238			
2008	13882			
2009	14189			
2010	12833			
2011	11479			
2012	11585			
2013	8547			
2014	7039			
2015	6421			
2016	6115			
2017	5154			
2018	5628			
2019	5770			
2020YTD	436			



Total New Judicial Foreclosure Filings by Month for Year 2020 YTD



Magistrate's Monthly Reports

The Magistrates' Monthly Report consists of 5 reports. Below is a description of each.

Magistrate's Monthly Supplemental Journal Entry Report (R415)

Retrieves total number of supplemental entries and Decrees of Confirmation of Sheriff's sale created during a specific period. A supplemental entry is any journal created by a magistrate, which does not close out a case. For example, any magistrate's order (MG) setting a hearing, any journal entry (JE) ruling on a motion, journals confirming Sheriff's sales, etc.).

Magistrate's Full Disposition Count by Magistrate Report (R413)

Retrieves total number of cases disposed of during a specific period. The dispositions are grouped by Magistrate and then broken down by the type of disposition (i. e. Default, Dismissed with Prejudice, Dismissed without Prejudice, etc.) This report can be printed three different ways. Including tax cases (Full Dispositions), excluding tax cases (Non-Tax Dispositions), and Tax cases only (Tax Dispositions).

Magistrate's Monthly Cases Referred/Reinstated Report (R418)

Retrieves newly filed cases referred to the Magistrates Dept. and cases previously disposed by the Magistrates Dept. that are reinstated and re-referred to the magistrates. The cases are separated by Tax (filing code 1465; Tax Judicial Foreclosure & 1466; Tax Certificate Judicial Foreclosure) and Non-Tax (1460; Judicial Foreclosure Marsh. Of Lien, 1480; Partition, 1470; Quiet Title, misc. (i. e. 1391; Contract Other, etc.).

Magistrate's Monthly Hearing Totals Report (R3146)

Retrieves total number of hearings held during one month. The hearings are grouped by Magistrate and then broken down by what type hearing was held (i. e. Default, Pretrial, etc.).

Magistrate's Monthly Case Load Report (R3147)

Retrieves individual caseload totals for individual magistrates during a specific period. The cases are grouped by magistrate and then broken down by case type (i. e. tax judicial foreclosure, tax certificate judicial foreclosure and non-tax judicial foreclosure).

DATE: 02/11/2020 TIME: 9:03 AM OFFICE OF THE MAGISTRATES
MAGISTRATE'S MONTHLY SUPPLEMENTALS BY CASE
REPORTING PERIOD: JANUARY 2020

PAGE: 1 CMSR415D

SUPPLEMENTALS		
AUGUSTYN		197
BAKER		187
BUCHA		269
DAY		310
DYKE		228
GONZALEZ		0
GOZELANCZYK		264
HIPPLEY		0
JACKSON		204
JACKSON		194
KLEIN		241
LUCAS		129
WEISS		201
UNACCOUNTED 1	FOR	0
	TOTAL	2424
CONFIRMATIONS	TOTAL	1
	TOTAL	1

CUYAHOGA COUNTY COURT OF COMMON PLEAS OFFICE OF THE MAGISTRATES

Full Disposition Count by Magistrate REPORTING PERIOD: FROM 01/01/2020 TO 01/31/2020

PAGE: 1 CMSR413

MagID	Dispose Type	Tax Cert.	Tax Treas.	Total				
KCA						Decrees	443	
	Bank	0	0	2		Defaults	118	
	Def	3	0	18		Other	324	
	Dism Def Vecate	0	1	11		Court Trial	1	
	Ref. Vacate Court Trial	0	0	0 1		Dismissals	116	
	Other	0	26	30	,	Bankruptcy	24	
MAG'S T	OTAL	3	27	<u>62</u>		Danki upicy	24	
						Ref. Vacated	0	
						Grand Total	583	
GDB	Bank	0	1	2				
	Def	0	0	3				
	Dism	0	3	14				
	Ref. Vacate	0	0	0				
	Court Trial	0	0	0				
7. F. A. COLC. 771	Other	0	0	1				
MAG'S TO	<u>OTAL</u>	0	4	<u>20</u>				
SMB	Bank	0	1	2				
	Def	3	0	2 7				
	Dism	0	1	7				
	Ref. Vacate	0	0	0				
	Court Trial	0	0	0				
MAG'S TO	Other OTAL	0 3	18 20	20 36				
CED								
	Bank	0	0	3				
	Def	0	0	9				
	Dism	0	3	14				
	Ref. Vacate	0	0	0				
	Court Trial	0	0	0				
MAG'S TO	Other	1 1	34 37	40 66				
MAGSIC	JAL .	1	31	00				
JTD								
	Bank	0	0	2				
	Def	0	3	18				
	Dism	0	5	13				
	Ref. Vacate	0	0	0				
	Court Trial	0	0	0				
MACIETTO	Other	0	28	32				
MAG'S TO	<u> JIAL</u>	0	36	<u>65</u>				
TG								
	Bank	0	0	0				
	Def	0	Ö	9				
	Dism	0	0	6				
	Ref. Vacate	0	0	0				
	Court Trial	0	0	0				
MAGICA	Other	0	21	23				
MAG'S TO	DIAL	0	21	<u>38</u>				
BSG				377				
	Bank	0	0	0				
	Def	0	0	0				
	Dism	Ö	ĺ	4				
	Ref. Vacate	0	0	0				
	Court Trial	0	0	0				
	Other	0	29	41				
	ATTA T	0	30	<u>45</u>				
	DIAL							
MAG'S TO	<u>JIAL</u>							
MAG'S TO		0	0	1				
MAG'S TO	Bank Def	0	0 0	1 19				

DATE: 02/11/2020

TIME: 9:05 AM

OFFICE OF THE MAGISTRATES

Full Disposition Count by Magistrate
REPORTING PERIOD: FROM 01/01/2020 TO 01/31/2020

PAGE: 2 CMSR413

MagID	Dispose Type	Tax Cert.	Tax Treas.	Total
	Ref. Vacate	0	0	0
	Court Trial	0	Ö	0
	Other	0	39	45
MAG'S		1	39	74
JLJ				
	Bank	0	1	2
	Def	1	0	8
	Dism	0	1	8
	Ref. Vacate	0	0	0
	Court Trial	0	0	0
	Other	1	17	21
MAG'S T	TOTAL	2	19	<u>39</u>
MK				
17111	Bank	0	0	0
	Def	1	Õ	5
	Dism	î	3	13
	Ref. Vacate	0	0	0
	Court Trial	0	0	0
	Other	ő	21	25
MAG'S T		2	24	43
PL				
PL	Bank	0	2	6
	Def	0	0	18
	Dism	2	1	7
	Ref. Vacate	0	0	ó
	Court Trial	0	0	0
	Other	Ö	27	30
MAG'S T		2	30	<u>61</u>
CW			92	
C 11	Bank	1	0	4
	Def	0	0	4
	Dism	0	3	10
	Ref. Vacate	0	0	0
	Court Trial	Ö	ő	0
	Other	0	15	16
MAG'S T		1	18	34
MIG DI	<u> </u>	•	10	<u> </u>

DATE: 02/11/2020

TIME: 9:05 AM

DATE: 02/11/2020 **TIME:** 09:05 AM

OFFICE OF THE MAGISTRATES
MAGISTRATE'S MONTHLY REF/REIN CASES
FROM 01/01/2020 TO 01/31/2020

CMSR418

MAGISTRATE	Tax Treas.	NEW REFE Tax Cert.	RRALS Non-Tax	Total	Tax Treas.	REINSTA Tax Cert.	ATED Non-Tax	Total
AUGUSTYN/KEVIN/C	12	0	22	34	0	0	1	. 1
BAKER/GAIL/D	10	0	20	30	0	0	0	0
BUCHA/STEPHEN/M	6	1	22	29	0	0	0	0
DAY/CHRISTOPHER/E	8	1	28	37	0	0	3	3
DYKE/JOHN/T	12	1	37	50	0	0	2	2
GONZALEZ/TRACEY/	6	0	22	28	0	0	1	1
GOZELANCZYK/BRIAN/S	15	0	26	41	0	0	0	0
JACKSON/AMY/R	12	0	34	46	0	0	0	0
JACKSON/JIM/L	8	0	28	36	0	0	1	1
KLEIN/MONICA/	11	2	16	29	0	0	3	3
LUCAS/PAUL/	18	0	30	48	0	0	1	1
WEISS/CAROL/	4	0	25	29	0	0	0	0
TOTAL	122	5	310	437	0	0	12	12
COMPINED TOTAL								

COMBINED TOTAL

449

OFFICE OF THE MAGISTRATES MAG MONTHLY HEARING TOTALS

DATE: 02/11/2020 MAG MONTHLY HEARING TOTA
TIME: 09:05 AM Reporting Period: January 2020

PAGE: 1 CMSR3146

		Monthly Hearing Total
AUGUSTYN		
Default Hearings	11	
Tax Hearings	17	
Pretrials	8	
TOTAL:	36	
BAKER		
Default Hearings	9	
Tax Hearings	10	
Pretrials	3	
TOTAL:	22	
BUCHA		
Default Hearings	14	
Tax Hearings	17	
Pretrials	17	
TOTAL:	48	
DAY		
Default Hearings	25	4
Tax Hearings	13	
Pretrials	5	
TOTAL:	43	
DYKE		
Default Hearings	17	
Tax Hearings	26	
Pretrials	10	
TOTAL:	53	
GOZELANCZYK		
Default Hearings	10	
Tax Hearings	25	
Pretrials	25	
TOTAL:	60	
JACKSON		
Default Hearings	22	
Tax Hearings	29	
Pretrials	13	
TOTAL:	64	
IOIAL:	04	
JACKSON		
Default Hearings	11	
Tax Hearings	12	
Pretrials	24	
TOTAL:	47	
KLEIN		
Default Hearings	20	
Tax Hearings	44	
Pretrials	13	
TOTAL:	77	
LUCAS		
Default Hearings	10	
Tax Hearings	26	
Pretrials	6	

OFFICE OF THE MAGISTRATES

MAG MONTHLY HEARING TOTALS Reporting Period: January 2020

TOTAL: 42

WEISS

Default Hearings 22

Tax Hearings 37

Pretrials 4

TOTAL: 63

DATE: 02/11/2020 TIME: 09:05 AM PAGE: 2 CMSR3146

DATE: 02/11/2020 TIME: 9:06 AM Office of the Magistrates Magistrate's Monthly Case Load MONTH: JANUARY 2020

PAGE: 1 CMSR3147

Magistrate Name	Non Tax Total	Tax Cert.	Tax Treas.	Total Tax	Total Cases
AUGUSTYN	93	7	79	86	179
SAKER	165	18	151	169	334
SUCHA	91	6	67	73	164
AY	134	16	76	92	226
YKE	125	5	93	98	223
ONZALEZ	164	5	140	145	309
OZELANCZYK	214	3	173	176	390
IPPLEY	6	0	0	0	6
ACKSON	194	9	136	145	339
ACKSON	161	7	129	136	297
LEIN	164	12	145	157	321
JCAS	191	10	191	201	392
EISS	164	18	134	152	316
Non T	ax Total: 1866 Cer	t.Tax Total: 116	Fax Treas, Total: 1514	Total Tax: 1630	Total Cases: 3496

Report CMSR1062 - Judicial Foreclosure Statistics by Judge

Report CMSR1062 provides a list of judicial foreclosure case activity for each Judge. The report identifies how many cases were pending at the beginning of the period. The new cases filed and cases that were transferred in or reactivated are added to the number pending at the beginning of the period. It then shows the type and number of terminations for the period. The total terminations are subtracted from the total pending which provides the pending at the end of the period.

DATE: 02/11/2020 TIME: 08:58

Foreclosure Statistics by Judge

Reporting Period: January 2020

PAGE: CMSR1062

Judge							
AMBROSE, DICK Pending at Beg of Period 75		New Cases Filed	Cases Tra	nsferred In / Reactiv	vated	Tota 91	
Terminations Bankruptcy 1	Default 5	RefVacated 0	Court Trial 0	Dismiss 4	Other 10	Tota 20	
				Total Pending at 1	End of Period	71	
CALABRESE, DEENA R Pending at Beg of Period 101		New Cases Filed	Cases Trai	nsferred In / Reactiv	rated	Total 117	
Terminations Bankruptcy 0	Default 3	RefVacated 0	Court Trial 0	Dismiss 3	Other 10	Total	
			3 \	End of Period	101		
CALABRESE, J. PHILIP Pending at Beg of Period 124		New Cases Filed	Cases Tran	rated	Total 141		
Terminations Bankruptcy 2	Default 5	RefVacated 0	Court Trial 0	Dismiss 1	Other 7	Total 15	
				Total Pending at I	End of Period	126	
CLANCY, MAUREEN Pending at Beg of Period 92		New Cases Filed 5	Cases Trar	Cases Transferred In / Reactivated 0			
Terminations Bankruptcy 0	Default 4	RefVacated 0	Court Trial	Dismiss 2	Other 9	Total 15	
				Total Pending at E	and of Period	82	
COLLIER-WILLIAMS, CASSANDRA Pending at Beg of Period 90		New Cases Filed	Cases Tran	sferred In / Reactive	ated	Total 104	
Terminations Bankruptcy 1	Default 1	RefVacated 0	Court Trial	Dismiss 4	Other 5	Total 11	
				Total Pending at E	and of Period	93	
CORRIGAN, BRIAN J Pending at Beg of Period 123 Terminations		New Cases Filed 12	Cases Tran	sferred In / Reactive 2	ated	Total 137	
Bankruptcy 0	Default 1	RefVacated 0	Court Trial 0	Dismiss 3	Other 1	Total 5	
				Total Pending at E	nd of Period	132	
CORRIGAN, PETER J Pending at Beg of Period 83		New Cases Filed 12	Cases Tran	nted	Total 95		
Terminations Bankruptcy 1	Default 5	RefVacated 0	Court Trial	Dismiss 7	Other	Total 26	
				Total Pending at E	nd of Period	69	

DATE: 02/11/2020 TIME: 08:58 AM Foreclosure Statistics by Judge Reporting Period: January 2020

PAGE: 2 CMSR1062

Judge							
Pending at Beg of Period 99		New Cases Filed 5	Cases Tra	nsferred In / Reactiv	rated	Total 105	
Terminations Bankruptcy 1	Default 1	RefVacated 0	Court Trial 0	Dismiss 4	Other 9	Total 15	
				Total Pending at I	End of Period	90	
GALL, STEVEN E Pending at Beg of Period 100	-	New Cases Filed	Cases Tra	nsferred In / Reactiv 2	ated	Total 114	
Terminations Bankruptcy 3	Default 3	RefVacated 0	Court Trial	Dismiss 3	Other 9	Total 18	
	*			Total Pending at End of Period			
GALLAGHER, HOLLIE L Pending at Beg of Period 80 Terminations	=	New Cases Filed 17	Cases Trai	Cases Transferred In / Reactivated 0			
Bankruptcy 1	Default 3	RefVacated 0	Court Trial 0	Dismiss 3	Other 12	Total 19	
				Total Pending at E	and of Period	78	
GALLAGHER, KELLY ANN Pending at Beg of Period 129		New Cases Filed	Cases Tran	nsferred In / Reactive	ated	Total 143	
Terminations Bankruptcy 0	Default 1	RefVacated 0	Court Trial 0	Dismiss 3	Other 17	Total 21	
				Total Pending at E	nd of Period	122	
GALLAGHER, SHANNON M Pending at Beg of Period 144		New Cases Filed	Cases Tran	Cases Transferred In / Reactivated			
Terminations Bankruptcy 2	Default 6	RefVacated 0	Court Trial	Dismiss 2	Other 10	Total 20	
				Total Pending at E	nd of Period	136	
GAUL, DANIEL Pending at Beg of Period 107		New Cases Filed	Cases Tran	nsferred In / Reactive 2	nted	Total 122	
Terminations Bankruptcy 0	Default 4	RefVacated 0	Court Trial 0	Dismiss 3	Other 11	Total 18	
				Total Pending at E	nd of Period	104	
IAGAN, EMILY Pending at Beg of Period 121		New Cases Filed	Cases Tran	asferred In / Reactiva	ited	Total 137	
Terminations Bankruptcy 0	Default 1	RefVacated 0	Court Trial	Dismiss 4	Other	Total 18	
				Total Pending at En	nd of Period	119	

JONES, WANDA C

DATE: 02/11/2020 TIME: 08:58 AM Foreclosure Statistics by Judge Reporting Period: January 2020

PAGE: 3 CMSR1062

Judge										
Pending at Beg of Period 110		New Cases Filed 18	Cases Tran	Cases Transferred In / Reactivated 2						
Terminations Bankruptcy 1	Default 1	RefVacated 0	Court Trial 0	Dismiss 2	Other 3	Total 7				
				Total Pending at I	End of Period	123				
KILBANE, ASHLEY Pending at Beg of Period 121		New Cases Filed	Cases Tran	nsferred In / Reactiv	rated	Total 131				
Terminations Bankruptcy 0	Default 0	RefVacated 0	Court Trial 0	Dismiss 0	Other 17	Total 17				
	ą.			Total Pending at I	End of Period	114				
MATIA, DAVID T Pending at Beg of Period 114 Terminations		New Cases Filed 7	Cases Tran	Cases Transferred In / Reactivated						
Bankruptcy 0	Default 1	RefVacated 0	Court Trial 0	Dismiss 4	Other 3	Total 8				
				Total Pending at E	and of Period	114				
MCCLELLAND, ROBERT C Pending at Beg of Period 103	, -	New Cases Filed 16	Cases Tran	Cases Transferred In / Reactivated 2						
Terminations Bankruptcy 1	Default 7	RefVacated 0	Court Trial 0	Dismiss 5	Other 14	Total 27				
				Total Pending at E	and of Period	94				
MCCORMICK, TIMOTHY Pending at Beg of Period 102		New Cases Filed	Cases Tran	sferred In / Reactive	ated	Total 121				
Terminations Bankruptcy 1	Default 11	RefVacated 0	Court Trial 0	Dismiss 5	Other 17	Total 34				
				Total Pending at E	nd of Period	87				
MCDONNELL, NANCY R Pending at Beg of Period 121		New Cases Filed	Cases Trans	sferred In / Reactiva	ated	Total 137				
Terminations Bankruptcy 0	Default 0	RefVacated 0	Court Trial 0	Dismiss 3	Other 5	Total 8				
				Total Pending at E	nd of Period	129				
ACGINTY, WILLIAM T Pending at Beg of Period 106		New Cases Filed	Cases Trans	sferred In / Reactiva	ated	Total 120				
Terminations Bankruptcy 0	Default 4	RefVacated 0	Court Trial	Dismiss 2	Other 14	Total 20				
				Total Pending at E	nd of Period	100				

DATE: 02/11/2020 TIME: 08:58 AM Foreclosure Statistics by Judge Reporting Period: January 2020

PAGE: 4 CMSR1062

Judge									
Pending at Beg of Period		New Cases Filed	Cases Tra	insferred In / Reactive	ated	Total			
104		16		1					
Terminations Bankruptcy 1	Default 2	RefVacated 0	Court Trial 0	Dismiss 1	Other 1	Total 5			
				Total Pending at E	and of Period	116			
O'DONNELL, JOHN P Pending at Beg of Period 98		New Cases Filed 10	Cases Tra	nsferred In / Reactive	ated	Total 111			
Terminations Bankruptcy 1	Default 1	RefVacated 0	Court Trial 0	Dismiss 6	Other 20	Total 28			
				nd of Period	83				
RUSSO, JOHN J Pending at Beg of Period 47 Terminations		New Cases Filed Cases Transferred In / Reactivated 10 0							
Bankruptcy 0	Default 1	RefVacated 0	Court Trial 0	Dismiss 2	Other 1	Total 4			
				Total Pending at E	nd of Period	53			
RUSSO, JOSEPH D Pending at Beg of Period 103		New Cases Filed 9	Cases Trai	ited	Total 112				
Terminations Bankruptcy 1	Default 5	RefVacated 0	Court Trial	Dismiss 4	Other 13	Total 23			
				Total Pending at En	nd of Period	89			
RUSSO, MICHAEL J Pending at Beg of Period 118	ii 1	New Cases Filed	Cases Tran	ted	Total 132				
Terminations Bankruptcy 0	Default 6	RefVacated 0	Court Trial 0	Dismiss 2	Other 19	Total 27			
				Total Pending at En	nd of Period	105			
RUSSO, NANCY MARGARET Pending at Beg of Period 69	. 1	New Cases Filed 18	Cases Tran	nsferred In / Reactiva 2	ted	Total 89			
Terminations Bankruptcy 1	Default 3	RefVacated 0	Court Trial 0	Dismiss 2	Other 10	Total 16			
				Total Pending at Er	nd of Period	73			
AFFOLD, SHIRLEY STRICKLAND Pending at Beg of Period 114	1	New Cases Filed	Cases Tran	nsferred In / Reactiva	ted	Total 124			
Terminations Bankruptcy 1	Default 1	RefVacated 0	Court Trial	Dismiss 8	Other 5	Total 15			
				Total Pending at Er	nd of Period	109			

SHAUGHNESSY, MICHAEL P

DATE: 02/11/2020 TIME: 08:58 AM Foreclosure Statistics by Judge Reporting Period: January 2020

PAGE: 5 CMSR1062

Judge							
Pending at Beg of Period 139			New Cases Filed 16	Cases Trai	nsferred In / Reactiv	rated	Total 158
Terminations	Bankruptcy 2	Default 7	RefVacated 0	Court Trial 0	Dismiss 4	Other 13	Total 26
					Total Pending at I	End of Period	132
SHEEHAN, BRENDAN J Pending at Beg of Period 111			New Cases Filed	Cases Tran	nsferred In / Reactiv 0	ated	Total 112
Terminations	Bankruptcy 0	Default 1	RefVacated 0	Court Trial 0	Dismiss 6	Other 5	Total 12
					Total Pending at I	End of Period	100
SUTULA, JOHN D Pending at Beg of Period 152			New Cases Filed 17	Cases Tran	Cases Transferred In / Reactivated 2		
Terminations Bar	Bankruptcy 0	Default 0	RefVacated 0	Court Trial 0	Dismiss 1	Other 11	Total 12
					Total Pending at E	and of Period	159
SUTULA, KATHLEEN ANN Pending at Beg of Period 89			New Cases Filed 22	Cases Tran	ated	Total 114	
Terminations	Bankruptcy 0	Default 10	RefVacated 0	Court Trial 0	Dismiss 4	Other 10	Total 24
					Total Pending at E	nd of Period	90
	Beg of Period		New Cases Filed 14	Cases Tran	nsferred In / Reactive	nted	Total 132
Terminations	Bankruptcy 2	Default 6	RefVacated 0	Court Trial 0	Dismiss 5	Other 17	Total 30
					Total Pending at E	nd of Period	102
-	Beg of Period 139		New Cases Filed 17	Cases Tran	sferred In / Reactive	ated	Total 156
Terminations Ba	Bankruptcy 0	Default 8	RefVacated 0	Court Trial	Dismiss 1	Other 16	Total 25
					Total Pending at E	nd of Period	131

Monthly Summary

MONTHLY SUMMARY January 2020

		AS	SIGNI	ED	JURY COURT						PENDING				+	
NAME	PEND	CV	CR	TOT	CV	CR	TOT	CV	CR	TOT	DISP	CV	FR	CR	TOT	_
Dick Ambrose	469	54	27	81	0	0	0	0	1	1	95	228	71	156	455	+ 14
Deena R. Calabrese	422	56	41	97	0	0	0	0	0	0	76	210	101	132	443	- 21
J. Philip Calabrese	449	54	38	92	0	0	0	0	0	0	79	204	125	133	462	- 13
Maureen Clancy	398	49	33	82	0	0	0	0	0	0	85	220	82	93	395	+ 3
Cassandra Collier-Willia	442	51	41	92	0	1	1	0	0	0	80	196	93	165	454	- 12
Brian J. Corrigan	511	52	29	81	0	1	1	0	0	0	71	272	131	118	521	- 10
Peter J. Corrigan	454	53	28	81	0	0	0	0	0	0	76	243	69	147	459	- 5
Nancy A. Fuerst	415	50	30	80	0	1	1	0	0	0	102	220	90	83	393	+ 22
Steven E. Gall	490	52	38	90	0	0	0	0	0	0	95	216	96	173	485	+ 5
Hollie L. Gallagher	397	51	38	89	0	0	0	0	1	1	86	217	78	105	400	- 3
Kelly A. Gallagher	480	52	36	88	0	1	1	0	0	0	102	204	122	140	466	+ 14
Shannon M. Gallagher	486	55	35	90	0	0	0	0	0	0	91	222	136	127	485	+ 1
Daniel Gaul	480	55	31	86	0	2	2	0	0	0	100	197	103	166	466	+ 14
Emily Hagan	470	63	29	92	0	0	0	0	0	0	89	202	118	153	473	- 3
Wanda C. Jones	472	59	38	97	0	0	0	0	0	0	71	206	122	170	498	- 26
Ashley Kilbane	524	52	35	87	0	1	1	0	0	0	98	247	113	153	513	+ 11
David T. Matia	456	57	34	91	0	0	0	0	0	0	81	219	114	133	466	- 10
Robert C. McClelland	531	52	30	82	0	1	1	0	0	0	96	260	92	165	517	+ 14
Timothy McCormick	417	59	25	84	0	1	1	0	0	0	98	232	86	85	403	+ 14
Nancy R. McDonnell	469	52	19	71	0	2	2	0	0	0	63	215	129	133	477	- 8
William T. McGinty	516	55	37	92	0	0	0	0	0	0	81	271	96	160	527	- 11
Sherrie Miday	498	53	34	87	1	0	1	0	1	1	86	254	115	130	499	- 1
John P. O'Donnell	412	57	34	91	0	2	2	0	0	0	79	215	82	127	424	- 12
John J. Russo	152	35	12	47	0	0	0	0	0	0	31	92	53	23	168	- 16
Joseph D. Russo	501	52	43	95	0	0	0	0	0	0	97	246	89	164	499	+ 2
Michael J. Russo	427	54	35	89	0	0	0	3	2	5	106	181	105	124	410	+ 17
Nancy Margaret Russo	280	55	25	80	0	0	0	0	0	0	92	117	72	79	268	+ 12
Shirley Strickland Saffold	456	56	25	81	1	0	1	0	0	0	56	228	107	146	481	- 25
Michael P. Shaughnessy	492	56	24	80	0	0	0	2	0	2	100	234	132	106	472	+ 20
Brendan J. Sheehan	358	22	8	30	0	0	0	0	0	0	66	153	99	70	322	+ 36
John D. Sutula	667	55	51	106	1	0	1	1	0	1	116	293	159	205	657	+ 10
Kathleen Ann Sutula	446	58	32	90	0	1	1	0	0	0	105	216	89	126	431	+ 15
Joan Synenberg	408	52	47	99	1	0	1	0	0	0	115	204	101	87	392	+ 16
Deborah M. Turner	517	56	29	85	0	1	1	0	0	0	95	229	131	147	507	+ 10
TOTALS	15362	1794	1091	2885	4	15	19	6	5	11	2959	7363	3501	4424	15288	+ 74

Year to Date Summary

SUMMARY FOR THE COURT

January - January 2020

		TRIALS														
		AS		JU			OUR				PEND			+		
NAME	PEND	CV	CR	TOT	CV	CR	TOT	CV	CR	TOT	DISP	CV	FR	CR	TOT	-
Dick Ambrose	469	54	27	81	0	0	0	0	1	1	95	228	71	156	455	+ 14
Deena R. Calabrese	422	56	41	97	0	0	0	0	0	0	76	210	101	132	443	- 21
J. Philip Calabrese	449	54	38	92	0	0	0	0	0	0	79	204	125	133	462	- 13
Maureen Clancy	398	49	33	82	0	0	0	0	0	0	85	220	82	93	395	+ 3
Cassandra Collier-Willia	442	51	41	92	0	1	1	0	0	0	80	196	93	165	454	- 12
Brian J. Corrigan	511	52	29	81	0	1	1	0	0	0	71	272	131	118	521	- 10
Peter J. Corrigan	454	53	28	81	0	0	0	0	0	0	76	243	69	147	459	- 5
Nancy A. Fuerst	415	50	30	80	0	1	1	0	0	0	102	220	90	83	393	+ 22
Steven E. Gall	490	52	38	90	0	0	0	0	0	0	95	216	96	173	485	+ 5
Hollie L. Gallagher	397	51	38	89	0	0	0	0	1	1	86	217	78	105	400	- 3
Kelly A. Gallagher	480	52	36	88	0	1	1	0	0	0	102	204	122	140	466	+ 14
Shannon M. Gallagher	486	55	35	90	0	0	0	0	0	0	91	222	136	127	485	+ 1
Daniel Gaul	480	55	31	86	0	2	2	0	0	0	100	197	103	166	466	+ 14
Emily Hagan	470	63	29	92	0	0	0	0	0	0	89	202	118	153	473	- 3
Wanda C. Jones	472	59	38	97	0	0	0	0	0	0	71	206	122	170	498	- 26
Ashley Kilbane	524	52	35	87	0	1	1	0	0	0	98	247	113	153	513	+ 11
David T. Matia	456	57	34	91	0	0	0	0	0	0	81	219	114	133	466	- 10
Robert C. McClelland	531	52	30	82	0	1	1	0	0	0	96	260	92	165	517	+ 14
Timothy McCormick	417	59	25	84	0	1	1	0	0	0	98	232	86	85	403	+ 14
Nancy R. McDonnell	469	52	19	71	0	2	2	0	0	0	63	215	129	133	477	- 8
William T. McGinty	516	55	37	92	0	0	0	0	0	0	81	271	96	160	527	- 11
Sherrie Miday	498	53	34	87	1	0	1	0	1	1	86	254	115	130	499	- 1
John P. O'Donnell	412	57	34	91	0	2	2	0	0	0	79	215	82	127	424	- 12
John J. Russo	152	35	12	47	0	0	0	0	0	0	31	92	53	23	168	- 16
Joseph D. Russo	501	52	43	95	0	0	0	0	0	0	97	246	89	164	499	+ 2
Michael J. Russo	427	54	35	89	0	0	0	3	2	5	106	181	105	124	410	+ 17
Nancy Margaret Russo	280	55	25	80	0	0	0	0	0	0	92	117	72	79	268	+ 12
Shirley Strickland Saffold	456	56	25	81	1	0	1	0	0	0	56	228	107	146	481	- 25
Michael P. Shaughnessy	492	56	24	80	0	0	0	2	0	2	100	234	132	106	472	+ 20
Brendan J. Sheehan	358	22	8	30	0	0	0	0	0	0	66	153	99	70	322	+ 36
John D. Sutula	667	55	51	106	1	0	1	1	0	1	116	293	159	205	657	+ 10
Kathleen Ann Sutula	446	58	32	90	0	1	1	0	0	0	105	216	89	126	431	+ 15
Joan Synenberg	408	52	47	99	1	0	1	0	0	0	115	204	101	87	392	+ 16
Deborah M. Turner	517	56	29	85	0	1	1	0	0	0	95	229	131	147	507	+ 10
TOTALS	15362	1794	1091	2885	4	15	19	6	5	11	2959	7363	3501	4424	15288	+ 74

Corrections/Adjustments