

Statistics Report February 2020

Brendan J. Sheehan Administrative and Presiding Judge

TABLE OF CONTENTS

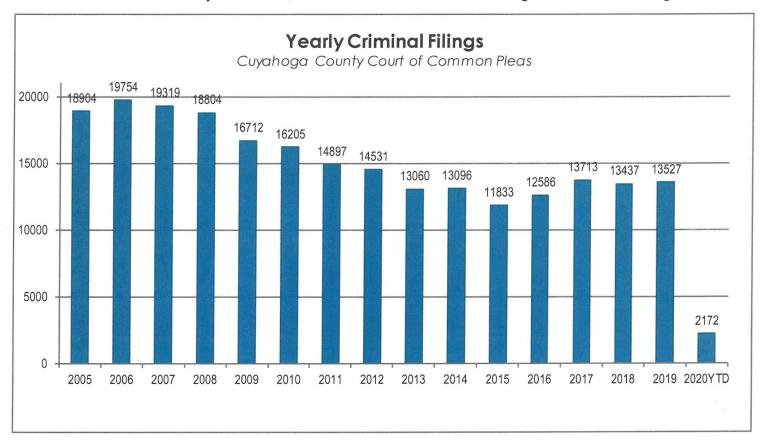
Criminal Statistics

Newly Filed, Re-Activated and Transferred in Cases	4
Yearly Criminal Terminations	
Pending Criminal Cases End of Period	6
Clearance Rate	7
Arrest to Disposition Timeline	8
Average Arrest to Disposition Timeline (Jail Cases)	9
Average Arrest to Disposition Timeline (Non-Jail Cases)	10
Average Arrest to Disposition Timeline (Jail and Non-Jail Cases)	11
Yearly Average Arrest to Disposition Timeline	12
Indictments and Informations Filed With the Clerk of Courts	13
Bail Case Arraignment Activity	14
Overall Arraignment Statistics	15
Foreclosure Statistics	
Total Pending Judicial Foreclosure Cases Referred to Magistrates	17
Total Pending Tax Lien & Certificate Cases Referred to Magistrates	18
Percentage of Pending Judicial Foreclosure Cases By Filing Year	19
Judicial Foreclosure Clearance Rate Year 2020	20
Avg. Number of Days to Disp. (Excl. Bank. Stays & Tax Lien & Tax Cert.)	21
Avg. Number of Days to Disp. (Excl. Bank. Stays & Incl. Tax Lien & Tax Cert.)	22
Total New Judicial Foreclosure Filings	23
New Marsh of Lien/Quiet Title/Partition Case Filings for Years 2005 – 2020 YTD	24
New Marsh of Lien/Quiet Title/Partition Case Filings by month for 2020 YTD	24
New Tax Lien & Certificate Filings for Years 2005 – 2020 YTD	25
New Tax Lien & Certificate Filings by Month for Year 2020 YTD	25
Total New Judicial Foreclosure Filings Years 2005 – 2020 YTD	26
Total New Judicial Foreclosure Filings by Month for Year 2020 YTD	26
Magistrate's Monthly Reports	27
Report CMSR1062 - Judicial Foreclosure Statistics by Judge	35
Monthly Summary	41
Year to Date Summary	43
Corrections/Adjustments	45

Criminal Case Statistics

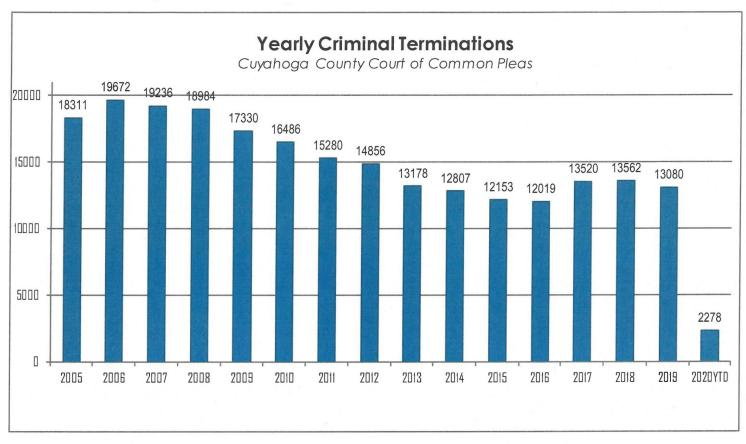
Newly Filed, Re-Activated and Transferred in Cases

The following chart is a representation of all filed cases in Cuyahoga County Court of Common Pleas from 2005 – February 2020. Newly filed cases are defined as having been arraigned and assigned to a Judge. Re-activated cases are defined as cases where a defendant was unavailable for trial and has now become ready to proceed. Transferred cases are defined as cases moved from one judge's docket to another. This could be due to re-assignment to a Mental Health Judge or after additional information indicates that by Court rule, the case should have been assigned to another Judge.



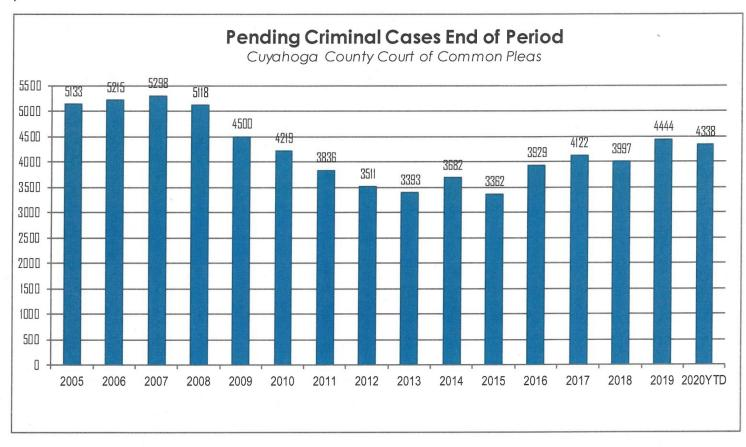
Yearly Criminal Terminations

The following chart represents cases that have been terminated by the court from 2005 – February 2020. These cases have been terminated either by trial; plea, dismissal or a defendant is unavailable for trial or sentencing.



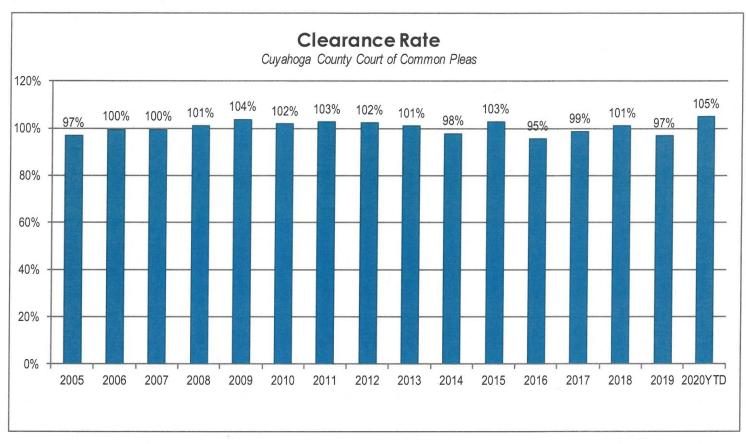
Pending Criminal Cases End of Period

The following chart represents the total number of cases pending at the end of the reporting period from 2005 – February 2020. Pending criminal cases at the end of the period is determined by adding the total number of pending cases at the beginning of the reporting period, and all newly filed, reactivated and transferred in cases. The total number of cases terminated in the period is subtracted from the sum total pending at the beginning of the period to give the value pending at the end of the period.



Clearance Rate

The Clearance Rate is the total number of outgoing cases as a percentage of the number of incoming cases. Clearance rate measures whether the court is keeping up with its incoming caseload. If cases are not disposed in a timely manner, a backlog of cases awaiting disposition will grow. A Clearance Rate of 100% indicates that at least as many cases have been filed, reopened, or reactivated in a period have been disposed.



Arrest to Disposition Timeline

Arrest to disposition timeline is a method to measure how felony cases flow through the Cuyahoga County Criminal Justice System. By capturing how long a case takes to move from stage to stage, we can examine where problems may exist and where potential improvements in case processing can be made.

The source data was extracted from the Cuyahoga County Court of Common Pleas Case Management System. The overall population of sample data was based on cases terminated in a given month excluding cases that have gone through diversion programs. A case is defined as a defendant and all charges involved in a single incident. The period for the extracted data is from February 2020.

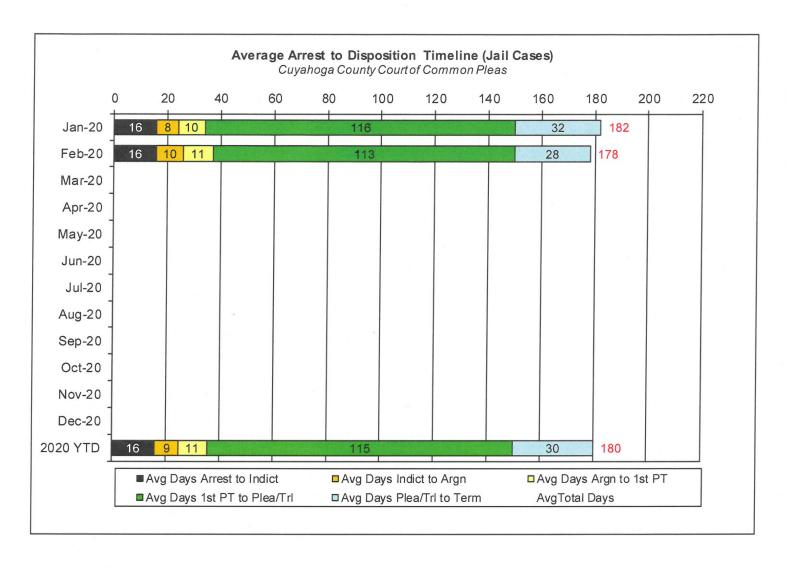
The stages examined were:

Arrest to Indictment
Indictment to Arraignment
Arraignment to 1st Pre-Trial
1st Pre-Trial to Plea/Trial
Plea/Trial to Termination

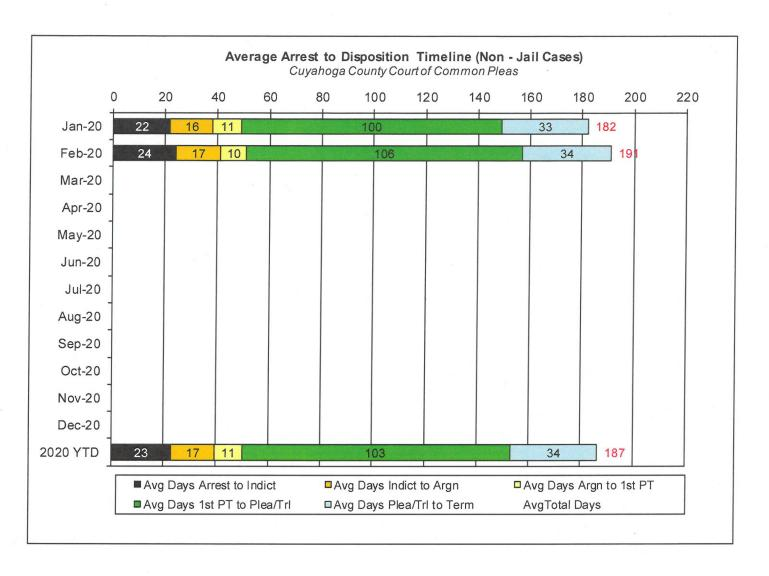
Due to the fact that each case may or may not have all of the stage date elements, a method to arrive at stage averages was applied. For a case to be included in the average for a stage there would need to be both dates for the given stage. A case would be included in the Arrest to Indictment stage if both arrest date and indictment date were available. This method was applied to each of the five stages. Next we calculated the total number of cases that met the date criteria for each of the ranges and also the total number of days between each date. To arrive at an average, the total number of days for each case in each range was calculated and divided by the total number of cases that met the date criteria. If a case had a time period or periods where the defendant was capiased or referred to the Psych Clinic, that amount of time was subtracted from the appropriate range. For re-indicted cases, the original arrest date is used.

The following three charts are for Jail, Non-Jail and combined Jail and Non-Jail cases. Jail and Non-Jail cases are defined by the posting of bond prior to plea or trial.

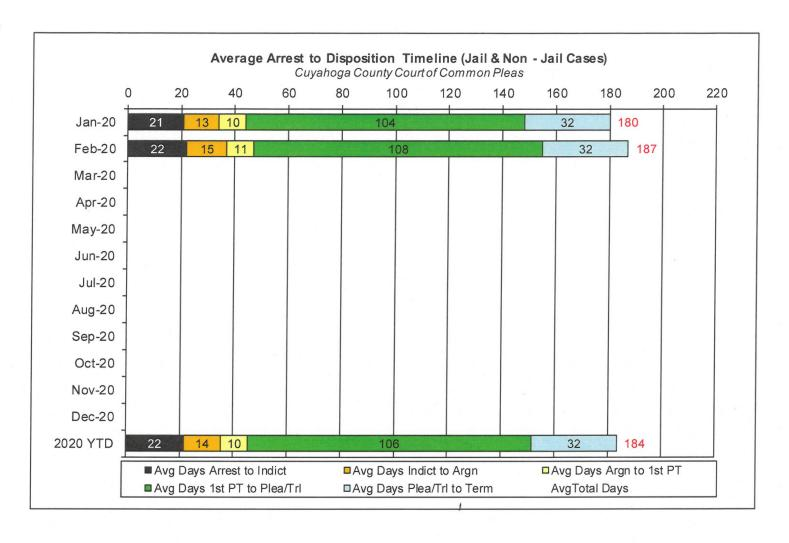
Average Arrest to Disposition Timeline (Jail Cases)



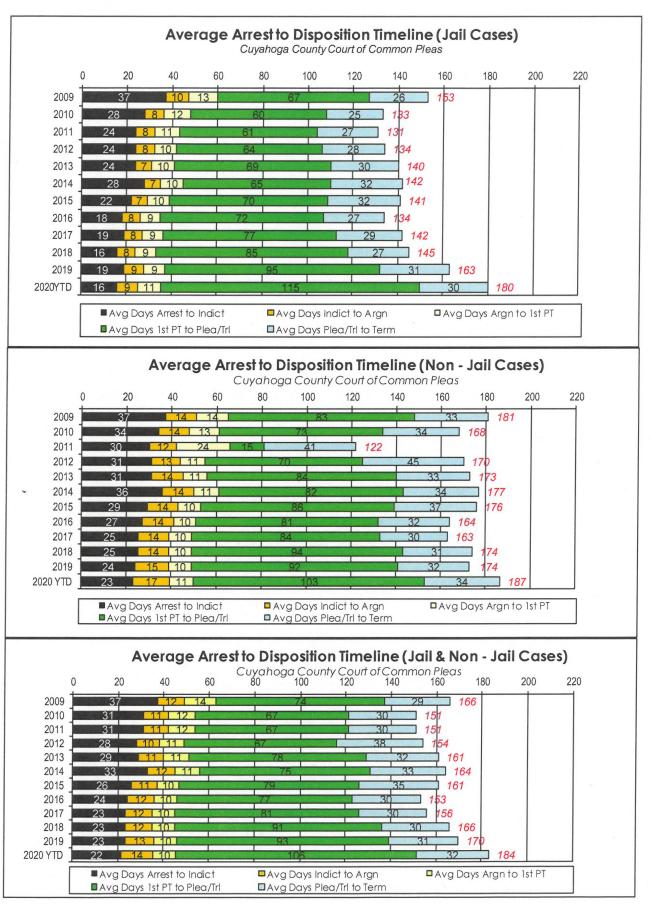
Average Arrest to Disposition Timeline (Non-Jail Cases)



Average Arrest to Disposition Timeline (Jail and Non-Jail Cases)

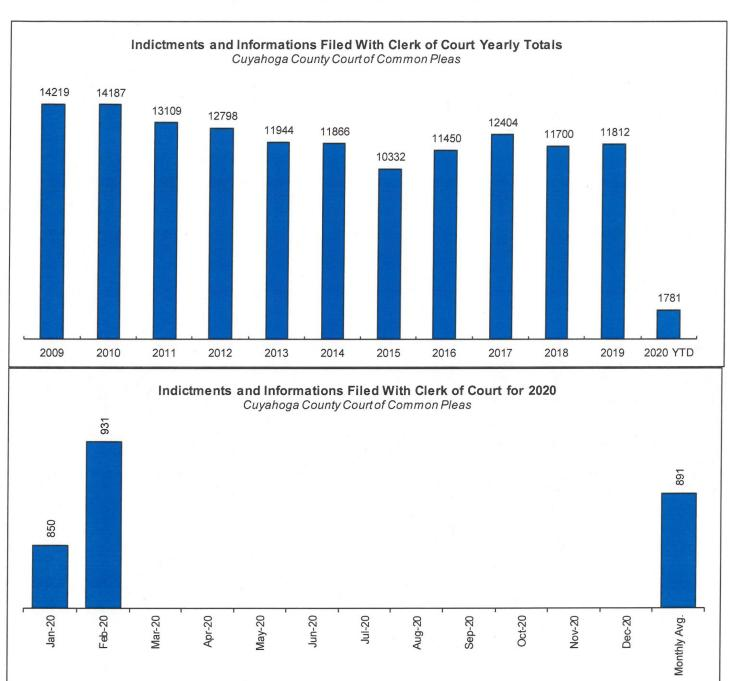


Yearly Average Arrest to Disposition Timeline



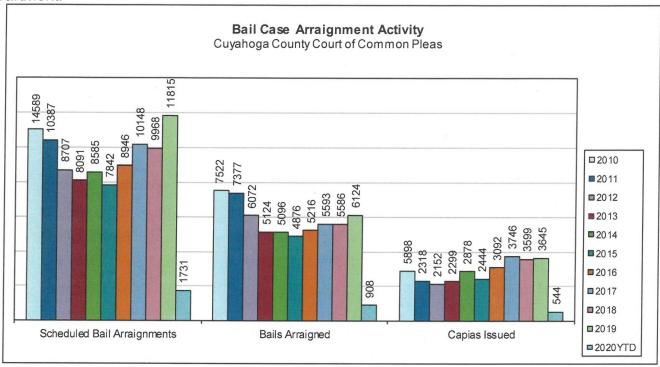
Indictments and Informations Filed With the Clerk of Courts

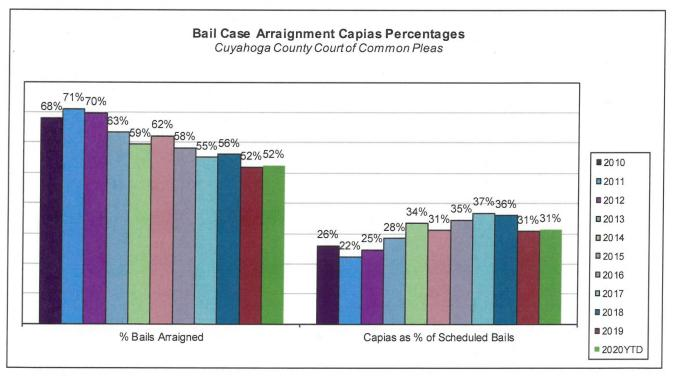
The following charts are reflective of Indictments and Informations filed with the Criminal Clerk of Courts from 2000. The source for this information was the Criminal Clerk's Office.



Bail Case Arraignment Activity

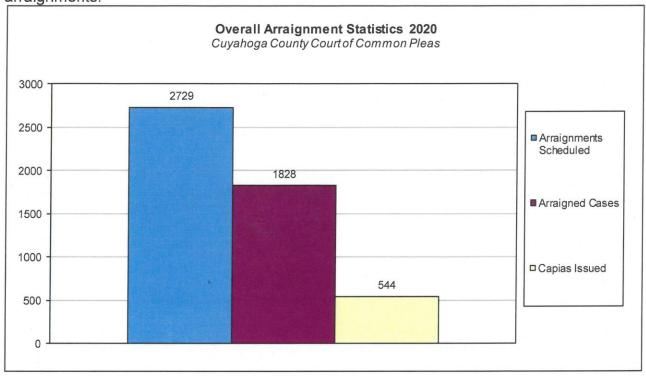
The following charts are reflective of arraignment activity where the defendant was not incarcerated at the time of arraignment. The source for this information was the Criminal Records Department.

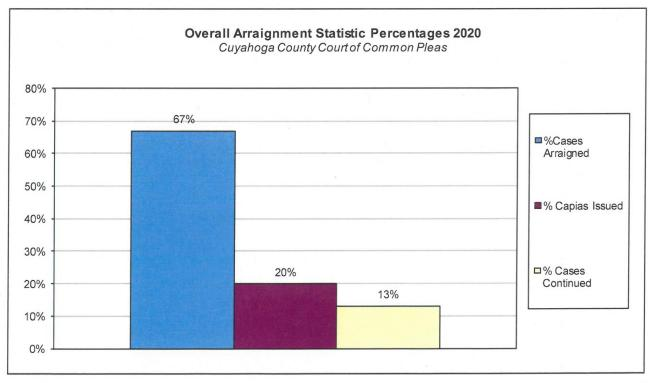




Overall Arraignment Statistics

The arraignment statistics were provided by the Criminal Records Department. They are provided to give a representation of arraignment activity in the Court in 2020. These statistics include jail and non – jail arraignments.



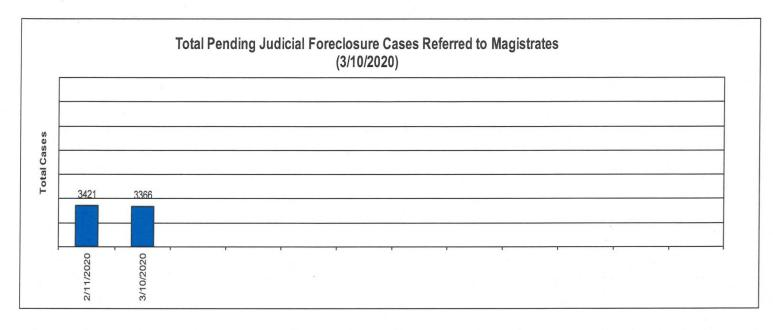


Judicial Foreclosure Statistics

¹ For clarification purposes, Foreclosure cases in this report are identified as Judicial Foreclosure filings (filing codes 1460 (Foreclosure Marsh. Of Lien), 1465(Tax Lien), 1466 (Tax Certificate), 1470 (Quiet Title), and 1480 (Partition)). These cases are different from Board of Revision Foreclosures, which are not reported here.

Total Pending Judicial Foreclosure Cases Referred to Magistrates


The following chart is a display of the total number of pending Judicial Foreclosure cases referred to the Magistrates on specific dates. The table below shows the number of these cases pending from each year since 2005.



Year								
2011	7	1	1					
2012	12	1	1					
2013		1	1					
2014		7	7					
2015		11	9					
2016		13	13					
2017		25	22					
2018		181	148					
2019		2670	2285					
2020		511	879		430			
Total		3421	3366					

Total Pending Tax Lien & Certificate Cases Referred to Magistrates

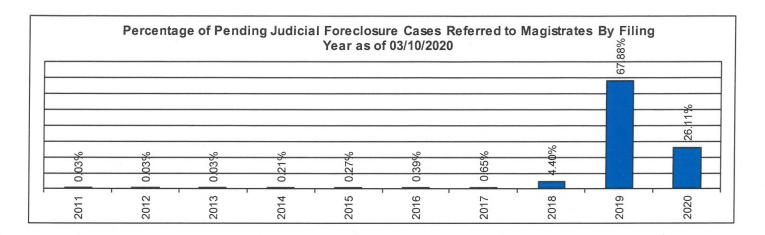
The following chart is a display of the number of pending tax Judicial Foreclosure cases referred to the Magistrates on specific dates. The table below shows the number of pending tax Judicial Foreclosure cases in each year since 2005.



	As of:	2/11/2020						
Year						1		
2011		1						
2012		1						
2013		1						
2014		2						
2015		4						
2016		2						
2017		3						
2018		64						
2019		1350						
2020		137						
Total		1565						

Percentage of Pending Judicial Foreclosure Cases By Filing Year


The following chart is a representation of the total number of pending Judicial Foreclosure cases by filing year expressed as a percentage on a specific date. The table below is the supporting data for this chart.

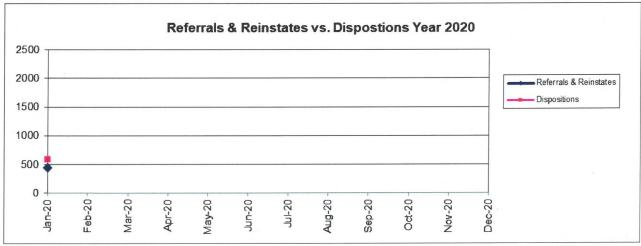


	As of:	3/10/2020	% of Total
Year			
2011		1	0.03%
2012		1	0.03%
2013		1	0.03%
2014		7	0.21%
2015		9	0.27%
2016		13	0.39%
2017		22	0.65%
2018		148	4.40%
2019		2285	67.88%
2020		879	26.11%
Total		3366	100.00%

Judicial Foreclosure Clearance Rate Year 2020

The Clearance Rate is the number of outgoing cases as a percentage of the number of incoming cases. Clearance rate measures whether the court is keeping up with its incoming caseload. If cases are not disposed in a timely manner, a backlog of cases awaiting disposition will grow. A Clearance Rate of 100% indicates that at least as many cases as have been filed, reopened, or reactivated in a period have been disposed.

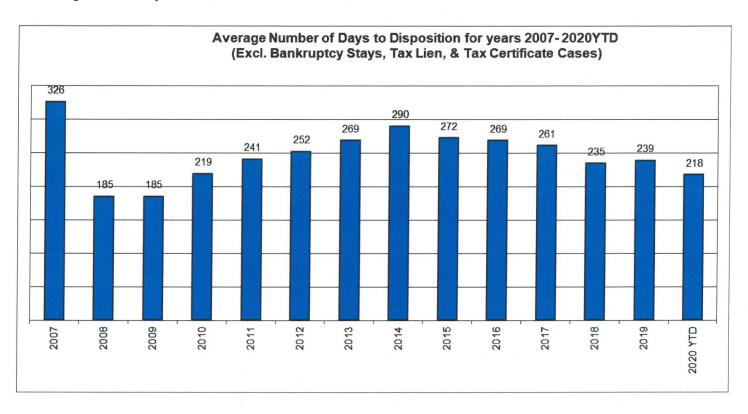


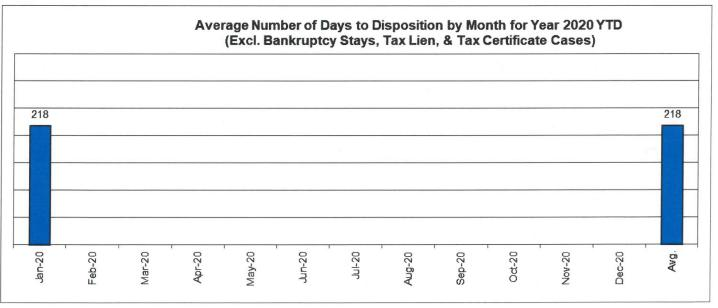


	Referrals & Reinstates	Dispositions	Clearance Rate
Jan-20	449	583	130%
Feb-20			
Mar-20			
Apr-20			
May-20			
Jun-20			
Jul-20			
Aug-20			
Sep-20			
Oct-20			
Nov-20			
Dec-20		_	1
Avg	449	583	130%
Total	449	583	

Avg. Number of Days to Disp. (Excl. Bank. Stays & Tax Lien & Tax Cert.)

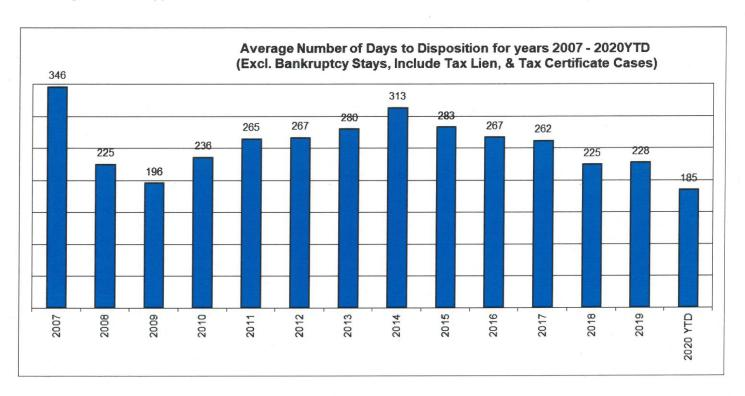
The average number of days to disposition is the number of days from filing to a final disposition entry being filed with the Clerk of Court. The data sample is based on all judicial foreclosure cases terminated by decree or dismissal (cases terminated by bankruptcy are not included) in a month. Each case is examined to determine the number of days between filing and termination with the periods that a case may have been in bankruptcy subtracted. Adding the total days of all of the cases minus bankruptcy periods and dividing by the total number of cases calculates the average. In the following chart, tax judicial foreclosure cases are excluded.

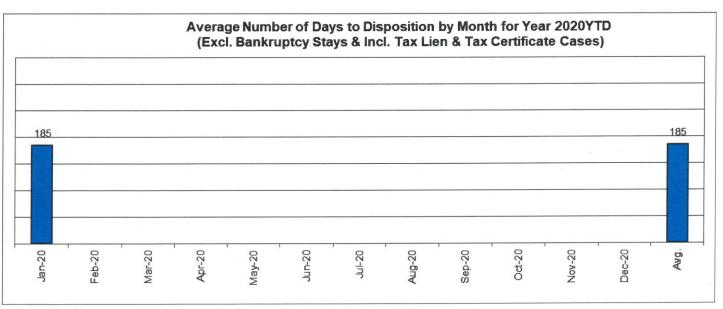




Avg. Number of Days to Disp. (Excl. Bank. Stays & Incl. Tax Lien & Tax Cert.)

The average number of days to disposition is the number of days from filing to a final disposition entry being filed with the Clerk of Court. The data sample is based on all Judicial Foreclosure cases terminated by decree or dismissal (cases terminated by bankruptcy are not included) in a month. Each case is examined to determine the number of days between filing and termination with the periods that a case may have been in bankruptcy subtracted. Adding the total days of all of the cases minus bankruptcy periods and dividing by the total number of cases calculates the average. In the following chart, all types of Judicial Foreclosure cases are included.

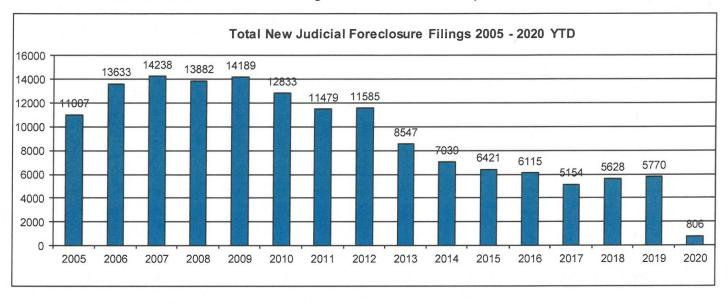




Total New Judicial Foreclosure Filings

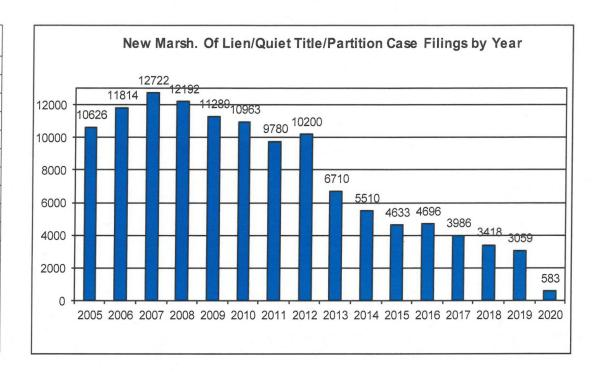
The following charts are provided as a historical view of new judicial foreclosure filings.

- 1. Total New Judicial Foreclosure Filings from 2000 2020 by year
- 2. Total New Marsh of Lien/Quiet Title/Partition Filings from 2005 2020 by month
- 3. Total New Tax Lien & Tax Certificate Filings for 2005 2020 by month
- 4. Total New Judicial Foreclosure Filings from 2005 2020 by month

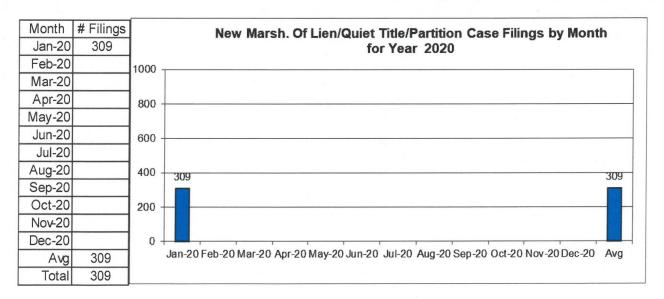


New Marsh of Lien/Quiet Title/Partition Case Filings for Years 2005 – 2020 YTD

	#
Year	Filings
2005	10626
2006	11814
2007	12722
2008	12192
2009	11289
2010	10963
2011	9780
2012	10200
2013	6710
2014	5510
2015	4633
2016	4696
2017	3986
2018	3418
2019	3059
2020	583

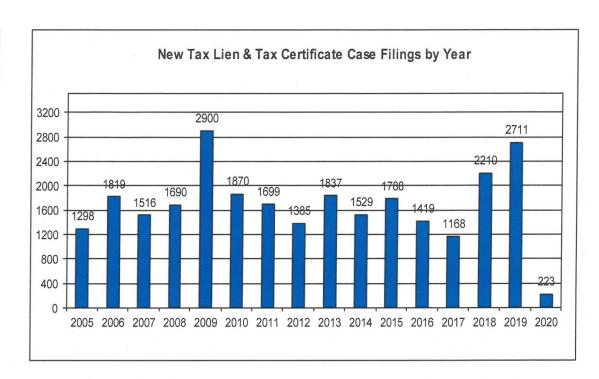


New Marsh of Lien/Quiet Title/Partition Case Filings by month for 2020 YTD

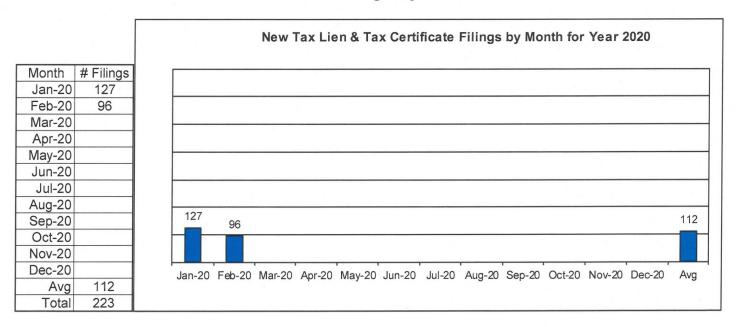


New Tax Lien & Certificate Filings for Years 2005 – 2020 YTD

	#
Year	Filings
2005	1298
2006	1819
2007	1516
2008	1690
2009	2900
2010	1870
2011	1699
2012	1385
2013	1837
2014	1529
2015	1788
2016	1419
2017	1168
2018	2210
2019	2711
2020	223

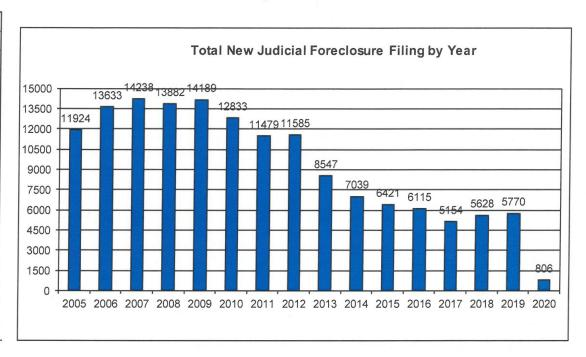


New Tax Lien & Certificate Filings by Month for Year 2020 YTD

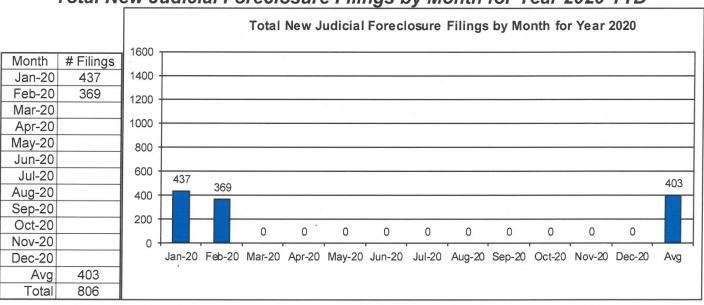


Total New Judicial Foreclosure Filings Years 2005 – 2020 YTD

Year	# Filings
2005	11924
2006	13633
2007	14238
2008	13882
2009	14189
2010	12833
2011	11479
2012	11585
2013	8547
2014	7039
2015	6421
2016	6115
2017	5154
2018	5628
2019	5770
2020YTD	806



Total New Judicial Foreclosure Filings by Month for Year 2020 YTD



Magistrate's Monthly Reports

The Magistrates' Monthly Report consists of 5 reports. Below is a description of each.

Magistrate's Monthly Supplemental Journal Entry Report (R415)

Retrieves total number of supplemental entries and Decrees of Confirmation of Sheriff's sale created during a specific period. A supplemental entry is any journal created by a magistrate, which does not close out a case. For example, any magistrate's order (MG) setting a hearing, any journal entry (JE) ruling on a motion, journals confirming Sheriff's sales, etc.).

Magistrate's Full Disposition Count by Magistrate Report (R413)

Retrieves total number of cases disposed of during a specific period. The dispositions are grouped by Magistrate and then broken down by the type of disposition (i. e. Default, Dismissed with Prejudice, Dismissed without Prejudice, etc.) This report can be printed three different ways. Including tax cases (Full Dispositions), excluding tax cases (Non-Tax Dispositions), and Tax cases only (Tax Dispositions).

Magistrate's Monthly Cases Referred/Reinstated Report (R418)

Retrieves newly filed cases referred to the Magistrates Dept. and cases previously disposed by the Magistrates Dept. that are reinstated and re-referred to the magistrates. The cases are separated by Tax (filing code 1465; Tax Judicial Foreclosure & 1466; Tax Certificate Judicial Foreclosure) and Non-Tax (1460; Judicial Foreclosure Marsh. Of Lien, 1480; Partition, 1470; Quiet Title, misc. (i. e. 1391; Contract Other, etc.).

Magistrate's Monthly Hearing Totals Report (R3146)

Retrieves total number of hearings held during one month. The hearings are grouped by Magistrate and then broken down by what type hearing was held (i. e. Default, Pretrial, etc.).

Magistrate's Monthly Case Load Report (R3147)

Retrieves individual caseload totals for individual magistrates during a specific period. The cases are grouped by magistrate and then broken down by case type (i. e. tax judicial foreclosure, tax certificate judicial foreclosure and non-tax judicial foreclosure).

DATE: 03/10/2020 TIME: 9:22 AM OFFICE OF THE MAGISTRATES
MAGISTRATE'S MONTHLY SUPPLEMENTALS BY CASE
REPORTING PERIOD: FEBRUARY 2020

PAGE: 1 CMSR415D

SUPPLEMENTALS		
AUGUSTYN		178
BAKER		255
BUCHA		206
DAY		281
DYKE		235
GONZALEZ		0
GOZELANCZYK		221
HIPPLEY		0
JACKSON		209
JACKSON		165
KLEIN		191
LUCAS		263
WEISS		185
UNACCOUNTED	FOR	0
	TOTAL	2389
CONFIRMATIONS		
	TOTAL	2

OFFICE OF THE MAGISTRATES

Full Disposition Count by Magistrate REPORTING PERIOD: FROM 02/01/2020 TO 02/29/2020

PAGE: 1 CMSR413

MagID Tax Cert. Tax Treas. Dispose Type Total KCA Bank Def Dism Ref. Vacate **Court Trial** Other MAG'S TOTAL <u>25</u> GDB Bank Def Dism 0 Ref. Vacate **Court Trial** Other **MAG'S TOTAL** <u>59</u> **SMB** Bank Def Dism Ref. Vacate **Court Trial** Other **MAG'S TOTAL** <u>32</u> CED Bank Def Dism Ref. Vacate **Court Trial** Other MAG'S TOTAL JTD Bank Def Dism Ref. Vacate **Court Trial** Other **MAG'S TOTAL** <u>36</u> TG Bank Def Dism Ref. Vacate **Court Trial** Other MAG'S TOTAL <u>23</u> **BSG** Bank Def Dism Ref. Vacate **Court Trial** Other **MAG'S TOTAL** <u>50</u> ARJ Bank Def Dism

D.	260		
Decrees Defaults	369 95		
Other	272		
Court Trial Dismissals	2 127		
Bankruptcy	15		
Ref. Vacated	0		
Grand Total	511		

DATE: 03/10/2020

TIME: 9:24 AM

OFFICE OF THE MAGISTRATES

Full Disposition Count by Magistrate REPORTING PERIOD: FROM 02/01/2020 TO 02/29/2020

PAGE: 2 CMSR413

MagID	Dispose Type	Tax Cert.	Tax Treas.	Total
	Ref. Vacate	0	0	0
	Court Trial	0	0	1
	Other	0	6	11
MAG'S 7	TOTAL	0	7	<u>35</u>
				_
JLJ				
	Bank	0	0	0
	Def	0	0	15
	Dism	0	1	9
	Ref. Vacate	0	0	0
	Court Trial	0	0	0
	Other	0	28	30
MAG'S T	COTAL	0	29	<u>54</u>
MK				
IVIIX	Bank	0	0	2
	Def	1	1	8
	Dism	0	2	17
	Ref. Vacate	0	0	0
	Court Trial	0	0	0
	Other	0	31	34
MAG'S T		1	34	<u>61</u>
PL				
	Bank	0	0	1
	Def	0	0	2
	Dism	0	3	16
	Ref. Vacate	0	0	0
	Court Trial	0	0	0
	Other	0	6	8
MAG'S T	OTAL	0	9	<u>27</u>
CW		12	15	
	Bank	0	. 0	2
	Def	0	0	10
	Dism	1	2	11
	Ref. Vacate	0	0	0
	Court Trial	0	0	0
5-1-2-2-3	Other	0	32	35
MAG'S T	OTAL	1	34	<u>58</u>

DATE: 03/10/2020

TIME: 9:24 AM

DATE: 03/10/2020 **TIME:** 09:24 AM

OFFICE OF THE MAGISTRATES
MAGISTRATE'S MONTHLY REF/REIN CASES
FROM 02/01/2020 TO 02/29/2020

CMSR418

MAGISTRATE			REINSTATED					
	Tax Treas.	Tax Cert.	Non-Tax	Total	Tax Treas.	Tax Cert.	Non-Tax	Total
AUGUSTYN/KEVIN/C	10	0	13	23	0	0	0	0
BAKER/GAIL/D	9	1	24	34	1 .	0	2	3
BUCHA/STEPHEN/M	8	0	24	32	0	0	1	1
DAY/CHRISTOPHER/E	7	0	21	28	1	0	1	2
DYKE/JOHN/T	8	0	31	39	0	0	1	1
GONZALEZ/TRACEY/	5	0	25	30	0	0	2	2
GOZELANCZYK/BRIAN/S	13	0	24	37	0	0	0	0
JACKSON/AMY/R	7	0	28	35	0	0	4	4
JACKSON/JIM/L	4	0	26	30	0	0	0	0
KLEIN/MONICA/	4	0	14	18	0	0	0	0
LUCAS/PAUL/	13	0	32	45	Ô	0	2	2
WEISS/CAROL/	7	0	24	31	0	0	1	1
TOTAL	95	1	286	382	2	0	14	16

COMBINED TOTAL

398

OFFICE OF THE MAGISTRATES MAG MONTHLY HEARING TOTALS Reporting Period: February 2020

DATE: 03/10/2020 PAGE: 1 TIME: 09:24 AM CMSR3146

*		Monthly Hearing Total	478
AUGUSTYN			
Default Hearings	4		
Tax Hearings	27		
Pretrials	13		
TOTAL:	44		
BAKER			
Default Hearings	13		
Tax Hearings	21		
Pretrials	7		
TOTAL:	41		
BUCHA			
Default Hearings	10		
Tax Hearings	14		
Pretrials	10		
TOTAL:	34		
DAY			
Default Hearings	19		
Tax Hearings	18		
Pretrials	8		
TOTAL:	45		
DYKE			
Default Hearings	12		
Tax Hearings	15		
Pretrials	4		
TOTAL:	31		
GOZELANCZYK			
Default Hearings	20		
Tax Hearings	28		
Pretrials	11		
TOTAL:	59		
JACKSON			
Default Hearings	15		
Tax Hearings	16		
Pretrials	14		
TOTAL:	45		
JACKSON			
Default Hearings	13		
Tax Hearings	21		
Pretrials	26		
TOTAL:	60		
KLEIN			
Default Hearings	17		
Tax Hearings Pretrials	20 5		
TOTAL:	42		
LUCAS			
Default Hearings	18		
Tax Hearings	5		
Pretrials	5		

OFFICE OF THE MAGISTRATES MAG MONTHLY HEARING TOTALS

DATE: 03/10/2020 PAGE: 2 TIME: 09:24 AM Reporting Period: February 2020 CMSR3146 TOTAL: 28 WEISS Default Hearings 20 Tax Hearings 27 Pretrials 2

49

TOTAL:

© PROWARE 1997 - 2020

DATE: 03/10/2020 TIME: 9:46 AM Office of the Magistrates Magistrate's Monthly Case Load MONTH: FEBRUARY 2020 PAGE: 1 CMSR3147

Magistrate Name	Non Tax Total	Tax Cert.	Tax Tro	eas. Total Ta	x Total Cases
AUGUSTYN	93	6	79	85	178
BAKER	160	17	125	142	302
BUCHA	96	5	62	67	163
DAY	133	12	64	76	209
DYKE	138	4	87	91	229
GONZALEZ	179	4	135	139	318
GOZELANCZYK	214	3	164	167	381
JACKSON	200	9	136	145	345
JACKSON	163	7	105	112	275
KLEIN	152	11	116	127	279
LUCAS	207	10	196	206	413
WEISS	167	17	111	128	295
	Non Tax Total: 1902	Cert.Tax Total: 105	Tax Treas. Total: 1380	Total Tax: 1485	Total Cases: 3387

Report CMSR1062 - Judicial Foreclosure Statistics by Judge

Report CMSR1062 provides a list of judicial foreclosure case activity for each Judge. The report identifies how many cases were pending at the beginning of the period. The new cases filed and cases that were transferred in or reactivated are added to the number pending at the beginning of the period. It then shows the type and number of terminations for the period. The total terminations are subtracted from the total pending which provides the pending at the end of the period.

DATE: 03/10/2020 TIME: 09:19 AM Foreclosure Statistics by Judge Reporting Period: February 2020

PAGE: 1 CMSR1062

Judge						
AMBROSE, DICK Pending at Beg of Period 71		New Cases Filed	Cases Tra	Total 80		
Terminations Bankruptcy	Default 3	RefVacated 0	Court Trial	Dismiss 5	Other 3	Total
				Total Pending at	End of Period	68
CALABRESE, DEENA R Pending at Beg of Period 101 Terminations		New Cases Filed	Cases Tra	insferred In / Reactiv	vated	Total 113
Bankruptcy 0	Default 2	RefVacated 0	Court Trial 0	Dismiss 5	Other 11	Total 18
				Total Pending at 1	End of Period	95
CALABRESE, J. PHILIP Pending at Beg of Period 126 Terminations		New Cases Filed 14	Cases Tra	nsferred In / Reactiv	rated	Total 143
Bankruptcy 0	Default 1	RefVacated 0	Court Trial	Dismiss 4	Other 4	Total 9
				Total Pending at I	End of Period	134
CLANCY, MAUREEN Pending at Beg of Period 82		New Cases Filed 6	Cases Trai	ated	Total 88	
Terminations Bankruptcy 0	Default 1	RefVacated 0	Court Trial 0	Dismiss 2	Other 0	Total 3
				Total Pending at E	End of Period	85
COLLIER-WILLIAMS, CASSANDRA Pending at Beg of Period 93		New Cases Filed 8	Cases Trar	nsferred In / Reactive	ated	Total 101
Terminations Bankruptcy 1	Default 1	RefVacated 0	Court Trial 0	Dismiss 1	Other 8	Total 11
				Total Pending at E	and of Period	90
CORRIGAN, BRIAN J Pending at Beg of Period 132		New Cases Filed 7	Cases Tran	nted	Total 140	
Terminations Bankruptcy 0	Default 7	RefVacated 0	Court Trial 0	Dismiss 1	Other 9	Total 17
				Total Pending at E	nd of Period	123
CORRIGAN, PETER J Pending at Beg of Period 69		New Cases Filed 10	Cases Tran	sferred In / Reactive 2	ited	Total 81
Terminations Bankruptcy 0	Default 2	RefVacated 0	Court Trial	Dismiss 3	Other 3	Total 8
				Total Pending at En	nd of Period	73

DATE: 03/10/2020 TIME: 09:19 AM Foreclosure Statistics by Judge Reporting Period: February 2020

PAGE: 2 CMSR1062

Judge						
Pending at Beg of Period 90		New Cases Filed 8	Cases Tra	Total 98		
Terminations Bankruptcy 0	Default 5	RefVacated 0	Court Trial 0	Dismiss 2	Other 13	Total 20
				Total Pending at	End of Period	78
GALL, STEVEN E Pending at Beg of Period 96	1	New Cases Filed 6	Cases Tra	nsferred In / Reactiv 4	vated	Total 106
Terminations Bankruptcy 1	Default 4	RefVacated 0	Court Trial 0	Dismiss 5	Other 11	Total 21
				Total Pending at I	End of Period	85
GALLAGHER, HOLLIE L Pending at Beg of Period 78 Terminations		New Cases Filed	Cases Trai	nsferred In / Reactiv	rated	Total 90
Bankruptcy 0	Default 2	RefVacated 0	Court Trial 0	Dismiss 2	Other 11	Total 15
				Total Pending at I	End of Period	75
GALLAGHER, KELLY ANN Pending at Beg of Period 122	N.	New Cases Filed 17	Cases Trar	nsferred In / Reactiv 0	ated	Total 139
Terminations Bankruptcy 0	Default 0	RefVacated 0	Court Trial 0	Dismiss 3	Other 19	Total 22
				Total Pending at E	End of Period	117
GALLAGHER, SHANNON M Pending at Beg of Period 136 Terminations		New Cases Filed	Cases Tran	nsferred In / Reactiv	ated	Total 152
Bankruptcy 0	Default 0	RefVacated 0	Court Trial	Dismiss 4	Other 1	Total 5
				Total Pending at E	and of Period	147
GAUL, DANIEL Pending at Beg of Period 104 Terminations		New Cases Filed	Cases Tran	sferred In / Reactive	ated	Total 121
Bankruptcy 0	Default 6	RefVacated 0	Court Trial 0	Dismiss 7	Other 7	Total 20
				Total Pending at E	nd of Period	101
HAGAN, EMILY Pending at Beg of Period 119		New Cases Filed	Cases Tran	sferred In / Reactive	nted	Total 131
Terminations Bankruptcy 2	Default 2	RefVacated 0	Court Trial 0	Dismiss 8	Other 14	Total 26
				Total Pending at E	nd of Period	105

JONES, WANDA C

DATE: 03/10/2020 TIME: 09:19 AM Foreclosure Statistics by Judge Reporting Period: February 2020

PAGE: 3 CMSR1062

Judge							
Pending at Beg of Period 123		New Cases Filed 12	Cases Tra	Total			
Terminations Bankruptcy 2	Default 5	RefVacated 0	Court Trial	Dismiss 5	Other 16	Tota 28	
				Total Pending at I	End of Period	107	
KILBANE, ASHLEY Pending at Beg of Period 114		New Cases Filed 6	Cases Tra	nsferred In / Reactiv	rated	Total 121	
Terminations Bankruptcy 0	Default 0	RefVacated 0	Court Trial 0	Dismiss 3	Other 7	Total	
				Total Pending at End of Period			
MATIA, DAVID T Pending at Beg of Period 114 Terminations		New Cases Filed 13	Cases Tra	nsferred In / Reactiv	ated	Total 127	
Bankruptcy 1	Default 1	RefVacated 0	Court Trial 0	Dismiss 2	Other 16	Total 20	
		,		Total Pending at F	End of Period	107	
MCCLELLAND, ROBERT C Pending at Beg of Period 94		New Cases Filed	Cases Tran	ated	Total		
Terminations Bankruptcy 0	Default 3	RefVacated 0	Court Trial 0	Dismiss 2	Other 10	Total	
				Total Pending at E	and of Period	90	
MCCORMICK, TIMOTHY Pending at Beg of Period 87		New Cases Filed	Cases Trai	nsferred In / Reactive	ated	Total 103	
Terminations Bankruptcy 0	Default 2	RefVacated 0	Court Trial 0	Dismiss 2	Other 7	Total 11	
				Total Pending at E	nd of Period	92	
MCDONNELL, NANCY R Pending at Beg of Period 129	a	New Cases Filed	Cases Trar	nsferred In / Reactive 2	ated	Total 138	
Terminations Bankruptcy 0	Default 5	RefVacated 0	Court Trial 0	Dismiss 5	Other 15	Total 25	
				Total Pending at E	nd of Period	113	
MCGINTY, WILLIAM T Pending at Beg of Period 100		New Cases Filed	Cases Tran	nsferred In / Reactive	ited	Total 116	
Terminations Bankruptcy 0	Default 1	RefVacated 0	Court Trial 0	Dismiss 1	Other 4	Total 6	
				Total Pending at E	nd of Period	110	

DATE: 03/10/2020 TIME: 09:19 AM Foreclosure Statistics by Judge Reporting Period: February 2020

PAGE: 4 CMSR1062

Judge						
Pending at Beg of Period 116 Terminations		New Cases Filed 5	Cases Tra	Total 123		
Bankruptcy 0	Default 4	RefVacated 0	Court Trial 0	Dismiss 1	Other 10	Total 15
				Total Pending at I	End of Period	108
O'DONNELL, JOHN P Pending at Beg of Period 83		New Cases Filed 10	Cases Tra	nsferred In / Reactiv	rated	Total 94
Terminations Bankruptcy 0	Default 10	RefVacated 0	Court Trial 0	Dismiss 5	Other 8	Total 23
				Total Pending at I	End of Period	71
RUSSO, JOHN J Pending at Beg of Period 53 Terminations		New Cases Filed	Cases Tra	nsferred In / Reactiv 0	ated	Total 66
Bankruptcy 0	Default 1	RefVacated 0	Court Trial 0	Dismiss 2	Other 11	Total 14
				Total Pending at E	End of Period	52
RUSSO, JOSEPH D Pending at Beg of Period 89		New Cases Filed	Cases Tran	ated	Total 96	
Terminations Bankruptcy 0	Default 0	RefVacated 0	Court Trial	Dismiss 4	Other 2	Total 6
				Total Pending at E	and of Period	90
RUSSO, MICHAEL J Pending at Beg of Period 105		New Cases Filed Cases Transferred In / Reactivated 12 4				Total 121
Terminations Bankruptcy 0	Default 2	RefVacated 0	Court Trial 0	Dismiss 7	Other 6	Total 15
				Total Pending at E	nd of Period	106
RUSSO, NANCY MARGARET Pending at Beg of Period 74	4	New Cases Filed	Cases Tran	nsferred In / Reactive	ated	Total 90
Terminations Bankruptcy 0	Default 2	RefVacated 0	Court Trial 0	Dismiss 1	Other 14	Total 17
				Total Pending at E	nd of Period	73,
SAFFOLD, SHIRLEY STRICKLAND Pending at Beg of Period 109		New Cases Filed	Cases Tran	asferred In / Reactive	ated	Total 122
Terminations Bankruptcy 2	Default 4	RefVacated 0	Court Trial	Dismiss 2	Other 14	Total 22
				Total Pending at E	nd of Period	100

SHAUGHNESSY, MICHAEL P

DATE: 03/10/2020 TIME: 09:19 AM Foreclosure Statistics by Judge Reporting Period: February 2020

PAGE: 5 CMSR1062

Judge							
Pending at Beg of Period 132		New Cases Filed	Cases Tra	vated	Total 145		
Terminations Bankruptcy 1	Default 1	RefVacated 0	Court Trial	Dismiss 8	Other 4	Total 14	
				Total Pending at I	End of Period	131	
SHEEHAN, BRENDAN J Pending at Beg of Period 100		New Cases Filed 0	nsferred In / Reactiv	rated	Total 101		
Terminations Bankruptcy 0	Default 4	RefVacated 0	Court Trial 0	Dismiss 4	Other 11	Total 19	
				Total Pending at I	End of Period	82	
SUTULA, JOHN D Pending at Beg of Period 159		New Cases Filed 16	Cases Tran	Cases Transferred In / Reactivated 0			
Terminations . Bankruptcy 0	Default 0	RefVacated 0	Court Trial 0	Dismiss 5	Other 17	Total 22	
				Total Pending at E	End of Period	153	
SUTULA, KATHLEEN ANN Pending at Beg of Period 90	,	New Cases Filed	Cases Tran	nsferred In / Reactiv 0	ated	Total 105	
Terminations Bankruptcy 2	Default 6	RefVacated 0	Court Trial 0	Dismiss 4	Other 3	Total 15	
				Total Pending at E	and of Period	90	
SYNENBERG, JOAN Pending at Beg of Period 102		New Cases Filed 23	Cases Tran	asferred In / Reactive 2	ated	Total 127	
Terminations Bankruptcy 2	Default 4	RefVacated 0	Court Trial 0	Dismiss 5	Other 11	Total 22	
				Total Pending at E	nd of Period	105	
ΓURNER, DEBORAH M Pending at Beg of Period 131 Terminations		New Cases Filed	Cases Tran	sferred In / Reactiva	ated	Total 150	
Bankruptcy 0	Default 4	RefVacated 0	Court Trial 0	Dismiss 5	Other 2	Total 11	
				Total Pending at E	nd of Period	139	

Monthly Summary

MONTHLY SUMMARY February 2020

TRIALS

		AS	SSIGN	ED		JU	RY	C	OUR'	T			PENI	OING		+
NAME	PEND	CV	CR	TOT	CV	CR	TOT	CV	CR	TOT	DISP	CV	FR	CR	TOT	1
Dick Ambrose	455	48	35	83	0	1	1	0	0	0	89	229	68	152	449	+ 6
Deena R. Calabrese	443	47	20	67	0	0	0	0	0	0	81	216	95	118	429	+ 14
J. Philip Calabrese	462	46	39	85	0	1	1	0	0	0	83	191	133	140	464	- 2
Maureen Clancy	395	46	34	80	0	2	2	0	0	0	71	227	85	92	404	- 9
Cassandra Collier-Willia	454	43	38	81	0	2	2	0	0	0	97	197	90	151	438	+ 16
Brian J. Corrigan	521	46	31	77	0	0	0	0	0	0	84	274	122	118	514	+ 7
Peter J. Corrigan	459	47	24	71	0	1	1	0	0	0	60	257	73	140	470	- 11
Nancy A. Fuerst	393	43	31	74	0	1	1	0	0	0	62	230	78	97	405	- 12
Steven E. Gall	485	48	45	93	0	0	0	0	0	0	108	207	85	178	470	+ 15
Hollie L. Gallagher	400	48	27	75	1	0	1	0	1	1	84	219	75	97	391	+ 9
Kelly A. Gallagher	466	46	35	81	0	1	1	0	0	0	97	192	117	141	450	+ 16
Shannon M. Gallagher	485	46	40	86	0	0	0	0	0	0	69	220	147	135	502	- 17
Daniel Gaul	466	52	27	79	1	0	1	0	0	0	94	197	100	154	451	+ 15
Emily Hagan	473	48	31	79	0	0	0	0	0	0	109	207	104	132	443	+ 30
Wanda C. Jones	498	54	46	100	0	2	2	0	0	0	95	221	106	176	503	- 5
Ashley Kilbane	513	46	31	77	0	0	0	0	0	0	71	248	110	161	519	- 6
David T. Matia	466	48	29	77	1	1	2	0	1	1	84	220	107	132	459	+ 7
Robert C. McClelland	517	48	25	73	2	0	2	0	0	0	112	257	87	134	478	+ 39
Timothy McCormick	403	46	22	68	0	0	0	0	1	1	64	229	91	87	407	- 4
Nancy R. McDonnell	477	52	20	72	0	3	3	0	1	1	127	216	113	93	422	+ 55
William T. McGinty	527	48	35	83	0	0	0	0	0	0	72	262	106	170	538	- 11
Sherrie Miday	499	45	36	81	1	0	1	0	0	0	88	244	108	140	492	+ 7
John P. O'Donnell	424	45	33	78	0	0	0	0	0	0	90	217	70	125	412	+ 12
John J. Russo	168	48	28	76	0	1	1	0	0	0	47	107	52	38	197	- 29
Joseph D. Russo	499	42	30	72	0	0	0	0	0	0	65	258	90	158	506	- 7
Michael J. Russo	410	54	34	88	0	0	0	0	0	0	83	187	106	122	415	- 5
Nancy Margaret Russo	268	48	34	82	0	1	1	0	0	0	84	110	72	84	266	+ 2
Shirley Strickland Saffold	481	55	28	83	0	1	1	0	0	0	75	249	98	142	489	- 8
Michael P. Shaughnessy	472	45	30	75	0	0	0	0	1	1	87	226	131	103	460	+ 12
Brendan J. Sheehan	322	6	12	18	0	0	0	0	0	0	73	128	81	58	267	+ 55
John D. Sutula	657	53	46	99	0	0	0	0	0	0	97	300	153	206	659	- 2
Kathleen Ann Sutula	431	46	36	82	0	0	0	0	0	0	80	212	89	132	433	- 2
Joan Synenberg	392	51	44	95	0	0	0	0	0	0	98	198	104	87	389	+ 3
Deborah M. Turner	507	53	25	78	0	0	0	0	1	1	79	222	139	145	506	+ 1
TOTALS	15288	1587	1081	2668	6	18	24	0	6	6	2859	7374	3385	4338	15097	+ 191

Year to Date Summary

SUMMARY FOR THE COURT

January - February 2020

TRIALS

		AS	SSIGN	ED		JU		C	OUR	T			PEND	ING		+
NAME	PEND	CV	CR	TOT	CV	CR	TOT	CV	CR	TOT	DISP	CV	FR	CR	TOT	-
Dick Ambrose	469	102	62	164	0	1	1	0	1	1	184	229	68	152	449	+ 20
Deena R. Calabrese	422	103	61	164	0	0	0	0	0	0	157	216	95	118	429	- 7
J. Philip Calabrese	449	100	77	177	0	1	1	0	0	0	162	191	133	140	464	- 15
Maureen Clancy	398	95	67	162	0	2	2	0	0	0	156	227	85	92	404	- 6
Cassandra Collier-Willia	442	94	79	173	0	3	3	0	0	0	177	197	90	151	438	+ 4
Brian J. Corrigan	511	98	60	158	0	1	1	0	0	0	155	274	122	118	514	- 3
Peter J. Corrigan	454	100	52	152	0	1	1	0	0	0	136	257	73	140	470	- 16
Nancy A. Fuerst	415	93	61	154	0	2	2	0	0	0	164	230	78	97	405	+ 10
Steven E. Gall	490	100	83	183	0	0	0	0	0	0	203	207	85	178	470	+ 20
Hollie L. Gallagher	397	99	65	164	1	0	1	0	2	2	170	219	75	97	391	+ 6
Kelly A. Gallagher	480	98	71	169	0	2	2	0	0	0	199	192	117	141	450	+ 30
Shannon M. Gallagher	486	101	75	176	0	0	0	0	0	0	160	220	147	135	502	- 16
Daniel Gaul	480	107	58	165	1	2	3	0	0	0	194	197	100	154	451	+ 29
Emily Hagan	470	111	60	171	0	0	0	0	0	0	198	207	104	132	443	+ 27
Wanda C. Jones	472	113	84	197	0	2	2	0	0	0	166	221	106	176	503	- 31
Ashley Kilbane	524	98	66	164	0	1	1	0	0	0	169	248	110	161	519	+ 5
David T. Matia	456	105	63	168	1	1	2	0	1	1	165	220	107	132	459	- 3
Robert C. McClelland	531	100	55	155	2	1	3	0	0	0	208	257	87	134	478	+ 53
Timothy McCormick	417	105	47	152	0	1	1	0	1	1	162	229	91	87	407	+ 10
Nancy R. McDonnell	469	104	39	143	0	5	5	0	1	1	190	216	113	93	422	+ 47
William T. McGinty	516	103	72	175	0	0	0	0	0	0	153	262	106	170	538	- 22
Sherrie Miday	498	98	70	168	2	0	2	0	1	1	174	244	108	140	492	+ 6
John P. O'Donnell	412	102	67	169	0	2	2	0	0	0	169	217	70	125	412	0
John J. Russo	152	83	40	123	0	1	1	0	0	0	78	107	52	38	197	- 45
Joseph D. Russo	501	94	73	167	0	0	0	0	0	0	162	258	90	158	506	- 5
Michael J. Russo	427	108	69	177	0	0	0	3	2	5	189	187	106	122	415	+ 12
Nancy Margaret Russo	280	103	59	162	0	1	1	0	0	0	176	110	72	84	266	+ 14
Shirley Strickland Saffold	456	111	53	164	1	1	2	0	0	0	131	249	98	142	489	- 33
Michael P. Shaughnessy	492	101	54	155	0	0	0	2	1	3	187	226	131	103	460	+ 32
Brendan J. Sheehan	358	28	20	48	0	0	0	0	0	0	139	128	81	58	267	+ 91
John D. Sutula	667	108	97	205	1	0	1	1	0	1	213	300	153	206	659	+ 8
Kathleen Ann Sutula	446	104	68	172	0	1	1	0	0	0	185	212	89	132	433	+ 13
Joan Synenberg	408	103	91	194	1	0	1	0	0	0	213	198	104	87	389	+ 19
Deborah M. Turner	517	109	54	163	0	1	1	0	1	1	174	222	139	145	506	+ 11
TOTALS	15362	3381	2172	5553	10	33	43	6	11	17	5818	7374	3385	4338	15097	+ 265

Corrections/Adjustments