

# Statistics Report April 2020

Brendan J. Sheehan Administrative and Presiding Judge

# **TABLE OF CONTENTS**

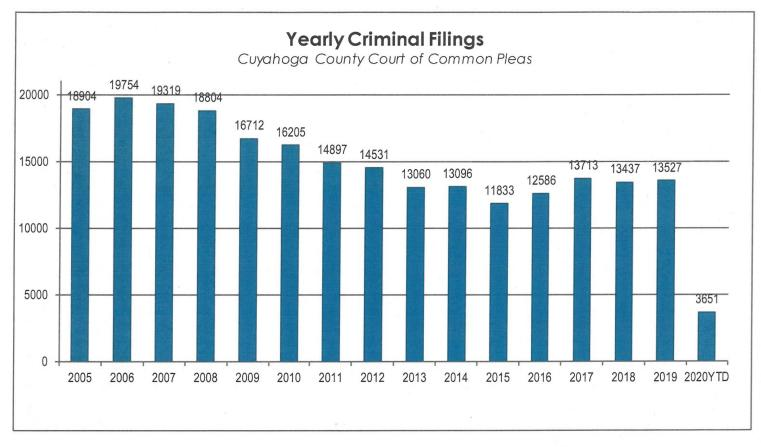
#### **Criminal Statistics**

Newly Filed, Re-Activated and Transferred in Cases	4
Yearly Criminal Terminations	5
Pending Criminal Cases End of Period	6
Clearance Rate	7
Arrest to Disposition Timeline	8
Average Arrest to Disposition Timeline (Jail Cases)	9
Average Arrest to Disposition Timeline (Non-Jail Cases)	10
Average Arrest to Disposition Timeline (Jail and Non-Jail Cases)	11
Yearly Average Arrest to Disposition Timeline	12
Indictments and Informations Filed With the Clerk of Courts	13
Bail Case Arraignment Activity	14
Overall Arraignment Statistics	15
Foreclosure Statistics	
Total Pending Judicial Foreclosure Cases Referred to Magistrates	17
Total Pending Tax Lien & Certificate Cases Referred to Magistrates	18
Percentage of Pending Judicial Foreclosure Cases By Filing Year	19
Judicial Foreclosure Clearance Rate Year 2020	20
Avg. Number of Days to Disp. (Excl. Bank. Stays & Tax Lien & Tax Cert.)	21
Avg. Number of Days to Disp. (Excl. Bank. Stays & Incl. Tax Lien & Tax Cert.)	22
Total New Judicial Foreclosure Filings	23
New Marsh of Lien/Quiet Title/Partition Case Filings for Years 2005 – 2020 YTD	24
New Marsh of Lien/Quiet Title/Partition Case Filings by month for 2020 YTD	24
New Tax Lien & Certificate Filings for Years 2005 – 2020 YTD	25
New Tax Lien & Certificate Filings by Month for Year 2020 YTD	25
Total New Judicial Foreclosure Filings Years 2005 – 2020 YTD	26
Total New Judicial Foreclosure Filings by Month for Year 2020 YTD	26
Magistrate's Monthly Reports	27
Report CMSR1062 - Judicial Foreclosure Statistics by Judge	35
Monthly Summary	41
Year to Date Summary	43
Corrections/Adjustments	45

# Criminal Case Statistics

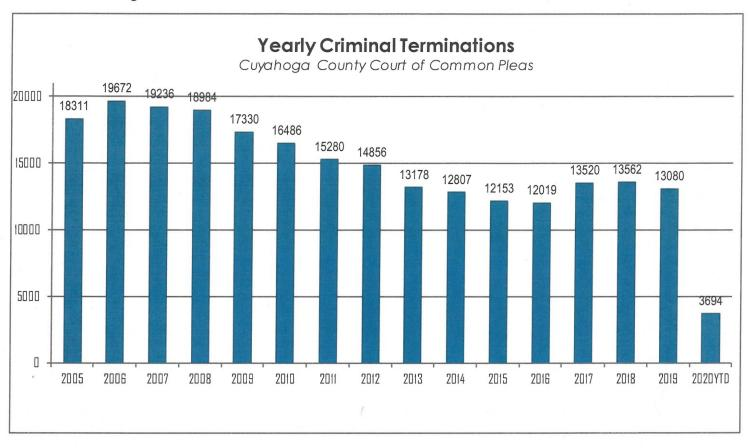
#### Newly Filed, Re-Activated and Transferred in Cases

The following chart is a representation of all filed cases in Cuyahoga County Court of Common Pleas from 2005 – April 2020. Newly filed cases are defined as having been arraigned and assigned to a Judge. Re-activated cases are defined as cases where a defendant was unavailable for trial and has now become ready to proceed. Transferred cases are defined as cases moved from one judge's docket to another. This could be due to re-assignment to a Mental Health Judge or after additional information indicates that by Court rule, the case should have been assigned to another Judge.



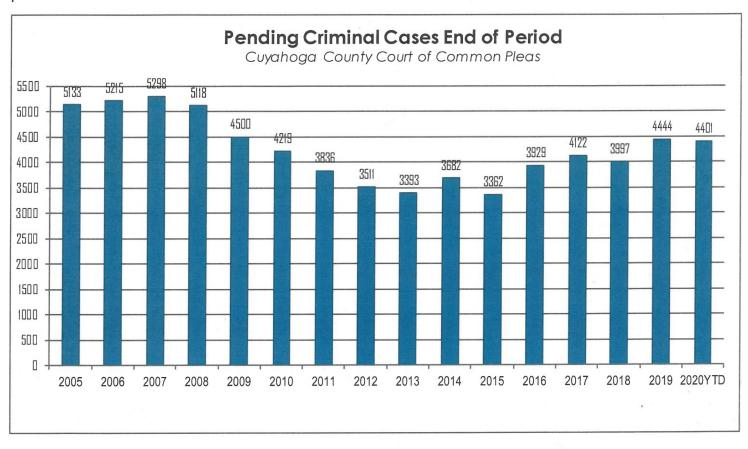
# **Yearly Criminal Terminations**

The following chart represents cases that have been terminated by the court from 2005 – April 2020. These cases have been terminated either by trial; plea, dismissal or a defendant is unavailable for trial or sentencing.



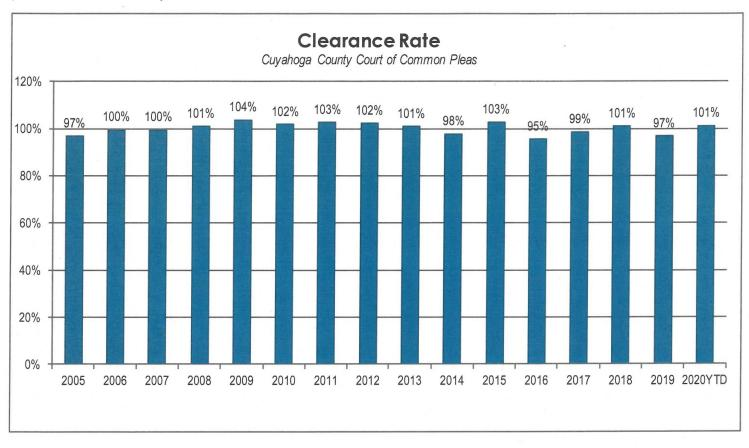
#### Pending Criminal Cases End of Period

The following chart represents the total number of cases pending at the end of the reporting period from 2005 – April 2020. Pending criminal cases at the end of the period is determined by adding the total number of pending cases at the beginning of the reporting period, and all newly filed, reactivated and transferred in cases. The total number of cases terminated in the period is subtracted from the sum total pending at the beginning of the period to give the value pending at the end of the period.



#### Clearance Rate

The Clearance Rate is the total number of outgoing cases as a percentage of the number of incoming cases. Clearance rate measures whether the court is keeping up with its incoming caseload. If cases are not disposed in a timely manner, a backlog of cases awaiting disposition will grow. A Clearance Rate of 100% indicates that at least as many cases have been filed, reopened, or reactivated in a period have been disposed.



### Arrest to Disposition Timeline

Arrest to disposition timeline is a method to measure how felony cases flow through the Cuyahoga County Criminal Justice System. By capturing how long a case takes to move from stage to stage, we can examine where problems may exist and where potential improvements in case processing can be made.

The source data was extracted from the Cuyahoga County Court of Common Pleas Case Management System. The overall population of sample data was based on cases terminated in a given month excluding cases that have gone through diversion programs. A case is defined as a defendant and all charges involved in a single incident. The period for the extracted data is from April 2020.

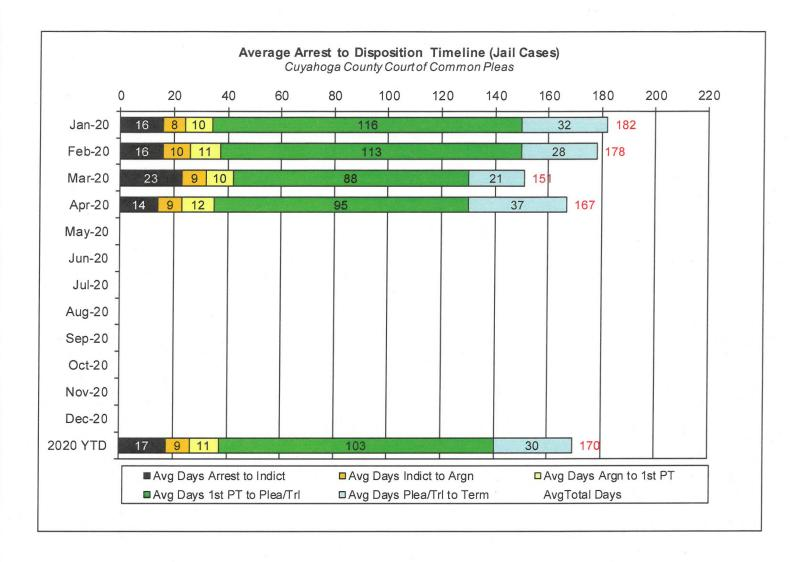
The stages examined were:

Arrest to Indictment
Indictment to Arraignment
Arraignment to 1st Pre-Trial
1st Pre-Trial to Plea/Trial
Plea/Trial to Termination

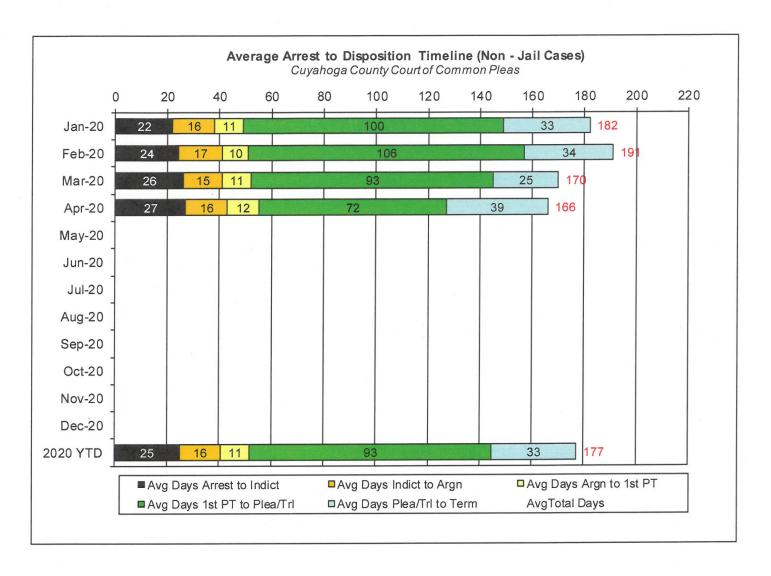
Due to the fact that each case may or may not have all of the stage date elements, a method to arrive at stage averages was applied. For a case to be included in the average for a stage there would need to be both dates for the given stage. A case would be included in the Arrest to Indictment stage if both arrest date and indictment date were available. This method was applied to each of the five stages. Next we calculated the total number of cases that met the date criteria for each of the ranges and also the total number of days between each date. To arrive at an average, the total number of days for each case in each range was calculated and divided by the total number of cases that met the date criteria. If a case had a time period or periods where the defendant was capiased or referred to the Psych Clinic, that amount of time was subtracted from the appropriate range. For re-indicted cases, the original arrest date is used.

The following three charts are for Jail, Non-Jail and combined Jail and Non-Jail cases. Jail and Non-Jail cases are defined by the posting of bond prior to plea or trial.

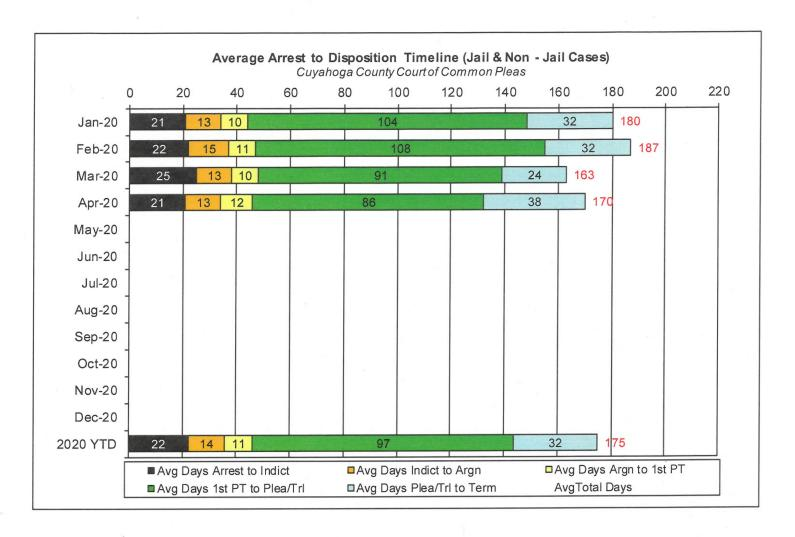
### Average Arrest to Disposition Timeline (Jail Cases)



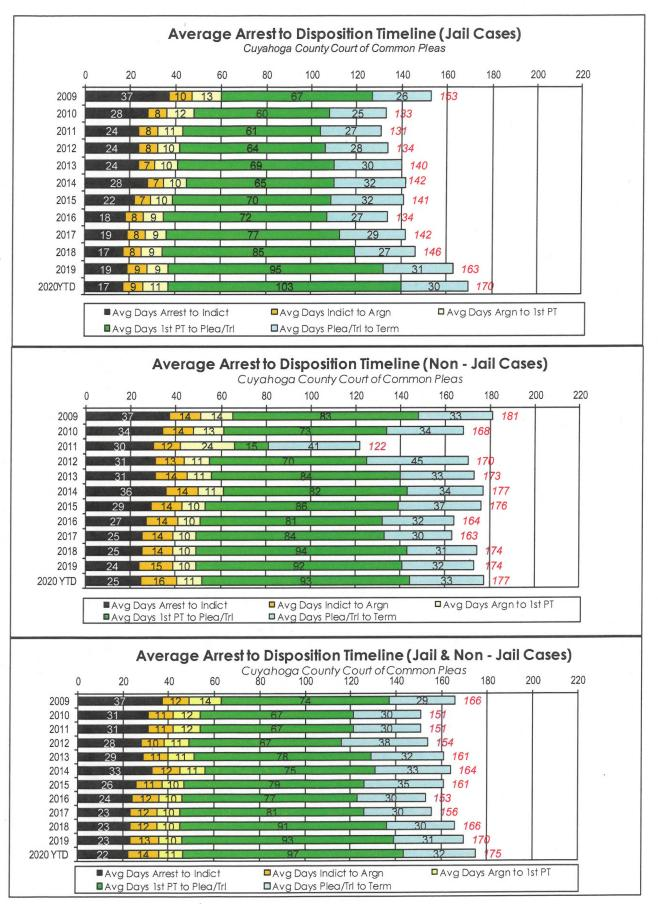
### Average Arrest to Disposition Timeline (Non-Jail Cases)



### Average Arrest to Disposition Timeline (Jail and Non-Jail Cases)

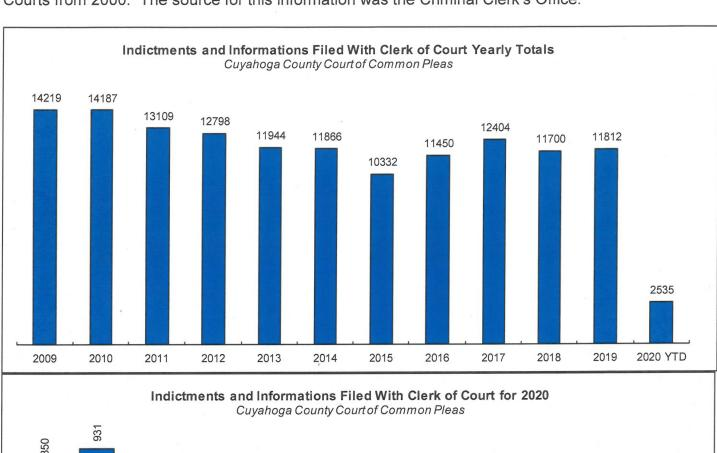


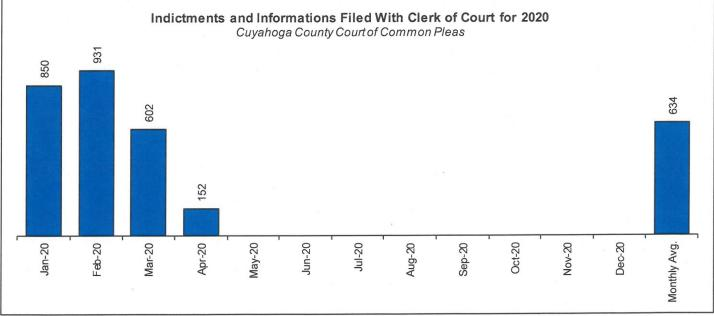
#### Yearly Average Arrest to Disposition Timeline



#### Indictments and Informations Filed With the Clerk of Courts

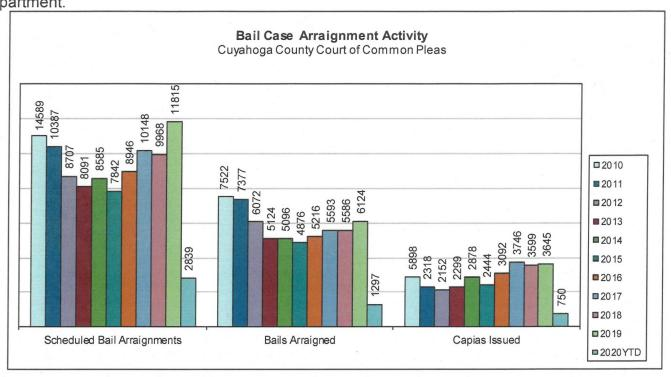
The following charts are reflective of Indictments and Informations filed with the Criminal Clerk of Courts from 2000. The source for this information was the Criminal Clerk's Office.

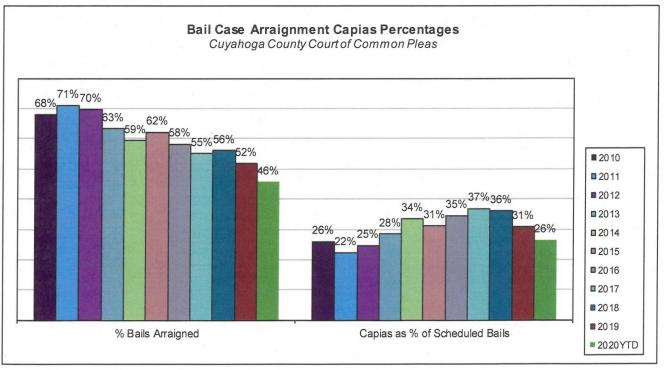




### Bail Case Arraignment Activity

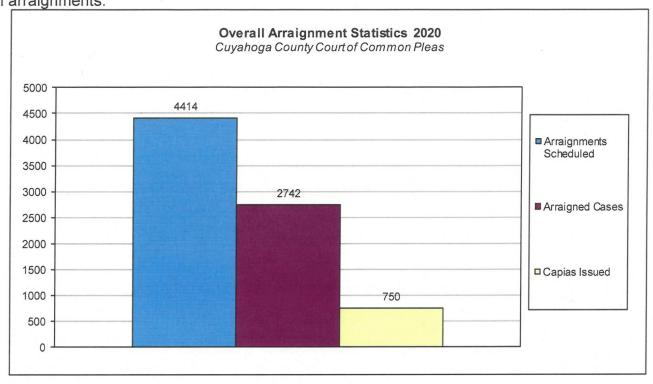
The following charts are reflective of arraignment activity where the defendant was not incarcerated at the time of arraignment. The source for this information was the Criminal Records Department.

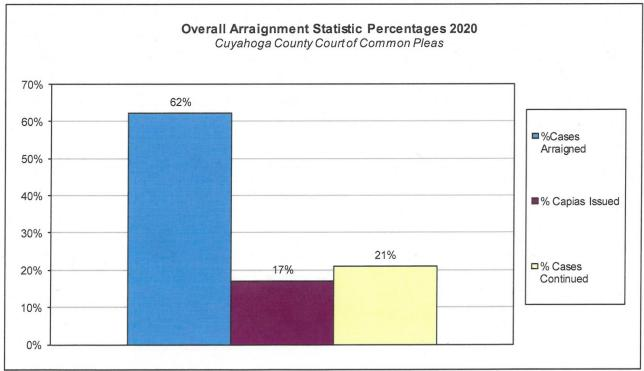




#### **Overall Arraignment Statistics**

The arraignment statistics were provided by the Criminal Records Department. They are provided to give a representation of arraignment activity in the Court in 2020. These statistics include jail and non – jail arraignments.



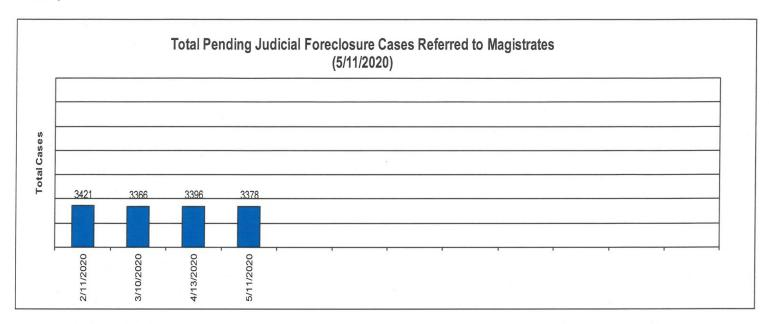


# Judicial Foreclosure Statistics

<sup>&</sup>lt;sup>1</sup> For clarification purposes, Foreclosure cases in this report are identified as Judicial Foreclosure filings (filing codes 1460 (Foreclosure Marsh. Of Lien), 1465(Tax Lien), 1466 (Tax Certificate), 1470 (Quiet Title), and 1480 (Partition)). These cases are different from Board of Revision Foreclosures, which are not reported here.

# Total Pending Judicial Foreclosure Cases Referred to Magistrates

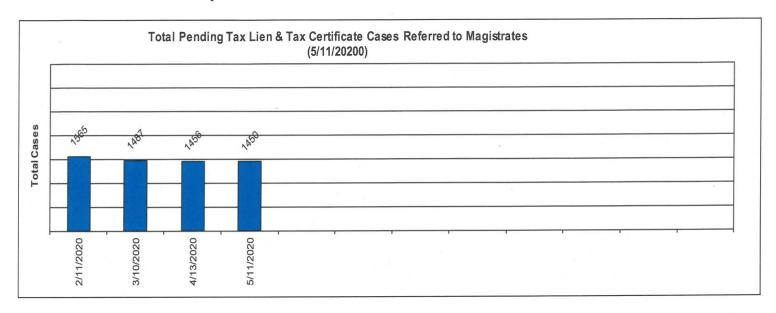
The following chart is a display of the total number of pending Judicial Foreclosure cases referred to the Magistrates on specific dates. The table below shows the number of these cases pending from each year since 2005.



	As of:	2/11/2020	3/10/2020	4/13/2020	5/11/2020				
Year									
2011		1	1	1	1				
2012		1	1	1	1				
2013		1	1	1	1				
2014		7	7	7	7				
2015		11	9	9	9				
2016		13	13	13	13				
2017		25	22	22	21				
2018		181	148	142	137				
2019		2670	2285	2149	2114				
2020		511	879	1051	1074				
Total		3421	3366	3396	3378				

#### Total Pending Tax Lien & Certificate Cases Referred to Magistrates

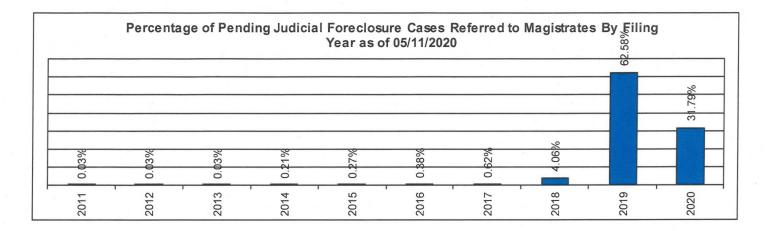
The following chart is a display of the number of pending tax Judicial Foreclosure cases referred to the Magistrates on specific dates. The table below shows the number of pending tax Judicial Foreclosure cases in each year since 2005.



	As of:	2/11/2020	3/10/2020	4/13/2020	5/11/2020					
Year										
2011		1	1	1	1					
2012		1	1	1	1					
2013		1	1	1	1					
2014		2	2	2	2					
2015		4	4	4	4					
2016		2	2	2	2					
2017		3	2	2	2	3				
2018		64	50	50	50					
2019		1350	1147	1069	1063					
2020		137	277	324	324					
Total		1565	1487	1456	1450					

# Percentage of Pending Judicial Foreclosure Cases By Filing Year

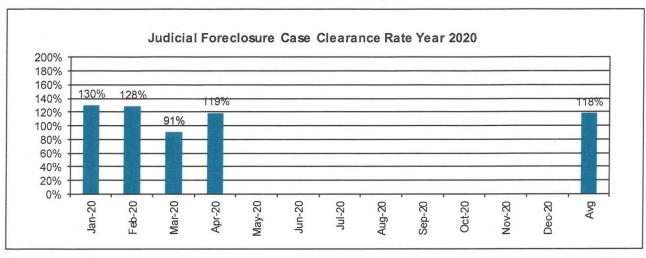
The following chart is a representation of the total number of pending Judicial Foreclosure cases by filing year expressed as a percentage on a specific date. The table below is the supporting data for this chart.

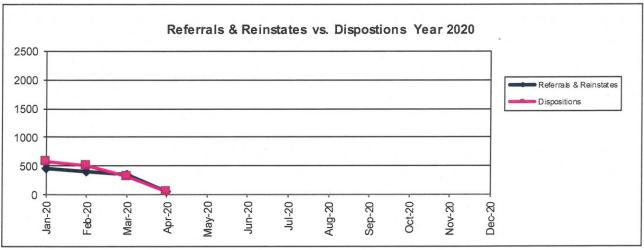


	As of:	5/11/2020	% of Total
Year			
2011		1	0.03%
2012		1	0.03%
2013		1	0.03%
2014		7	0.21%
2015		9	0.27%
2016		13	0.38%
2017		21	0.62%
2018		137	4.06%
2019		2114	62.58%
2020		1074	31.79%
Total		3378	100.00%

#### Judicial Foreclosure Clearance Rate Year 2020

The Clearance Rate is the number of outgoing cases as a percentage of the number of incoming cases. Clearance rate measures whether the court is keeping up with its incoming caseload. If cases are not disposed in a timely manner, a backlog of cases awaiting disposition will grow. A Clearance Rate of 100% indicates that at least as many cases as have been filed, reopened, or reactivated in a period have been disposed.

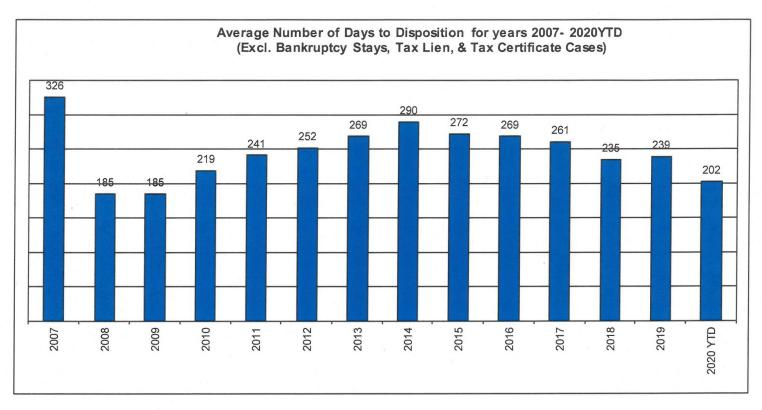


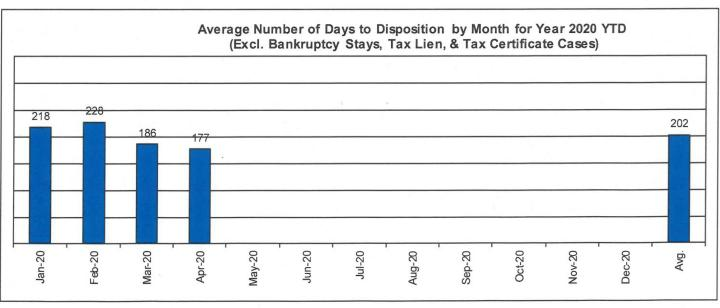


	Referrals &		Clearance
	Reinstates	Dispositions	Rate
Jan-20	449	583	130%
Feb-20	398	511	128%
Mar-20	354	321	91%
Apr-20	53	63	119%
May-20			
Jun-20			
Jul-20			
Aug-20			+
Sep-20			
Oct-20			
Nov-20			
Dec-20			
Avg	314	370	118%
Total	1254	1478	

### Avg. Number of Days to Disp. (Excl. Bank. Stays & Tax Lien & Tax Cert.)

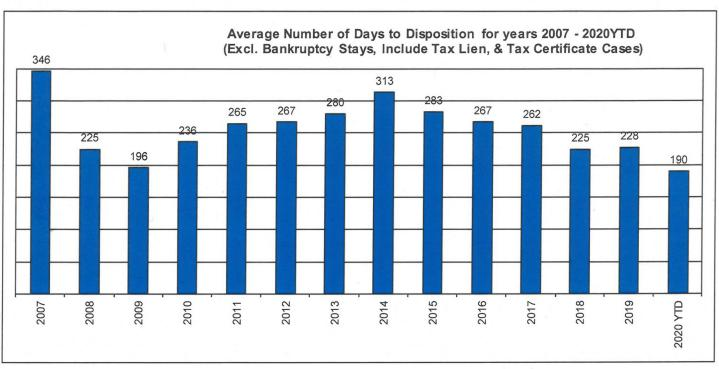
The average number of days to disposition is the number of days from filing to a final disposition entry being filed with the Clerk of Court. The data sample is based on all judicial foreclosure cases terminated by decree or dismissal (cases terminated by bankruptcy are not included) in a month. Each case is examined to determine the number of days between filing and termination with the periods that a case may have been in bankruptcy subtracted. Adding the total days of all of the cases minus bankruptcy periods and dividing by the total number of cases calculates the average. In the following chart, tax judicial foreclosure cases are excluded.

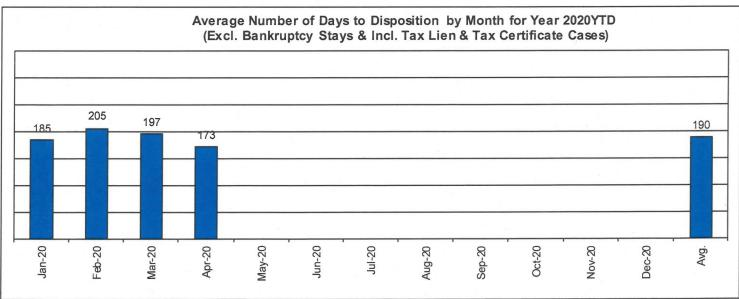




#### Avg. Number of Days to Disp. (Excl. Bank. Stays & Incl. Tax Lien & Tax Cert.)

The average number of days to disposition is the number of days from filing to a final disposition entry being filed with the Clerk of Court. The data sample is based on all Judicial Foreclosure cases terminated by decree or dismissal (cases terminated by bankruptcy are not included) in a month. Each case is examined to determine the number of days between filing and termination with the periods that a case may have been in bankruptcy subtracted. Adding the total days of all of the cases minus bankruptcy periods and dividing by the total number of cases calculates the average. In the following chart, all types of Judicial Foreclosure cases are included.

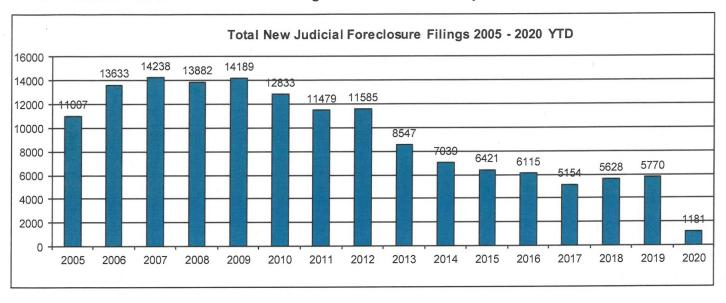




# Total New Judicial Foreclosure Filings

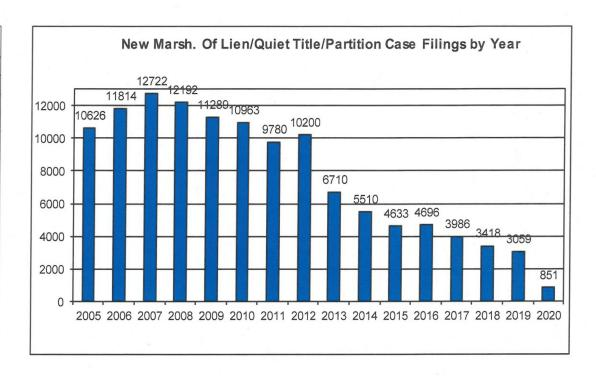
The following charts are provided as a historical view of new judicial foreclosure filings.

- 1. Total New Judicial Foreclosure Filings from 2000 2020 by year
- 2. Total New Marsh of Lien/Quiet Title/Partition Filings from 2005 2020 by month
- 3. Total New Tax Lien & Tax Certificate Filings for 2005 2020 by month
- 4. Total New Judicial Foreclosure Filings from 2005 2020 by month

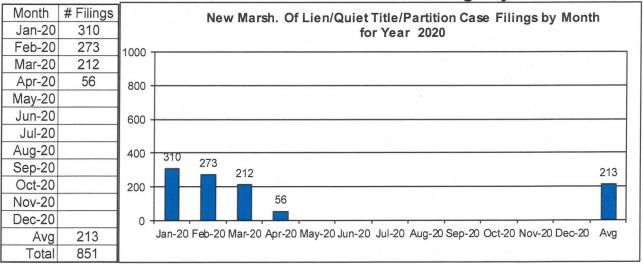


#### New Marsh of Lien/Quiet Title/Partition Case Filings for Years 2005 - 2020 YTD

	#
Year	Filings
2005	10626
2006	11814
2007	12722
2008	12192
2009	11289
2010	10963
2011	9780
2012	10200
2013	6710
2014	5510
2015	4633
2016	4696
2017	3986
2018	3418
2019	3059
2020	851

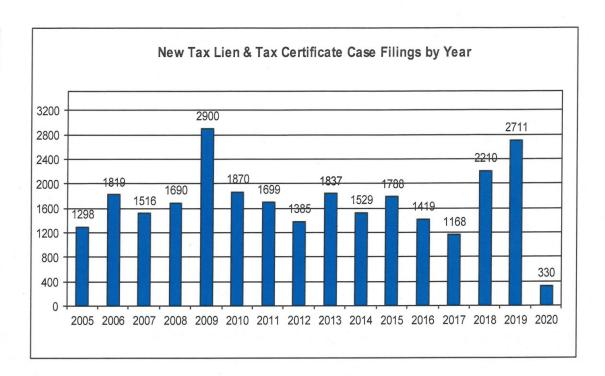


#### New Marsh of Lien/Quiet Title/Partition Case Filings by month for 2020 YTD

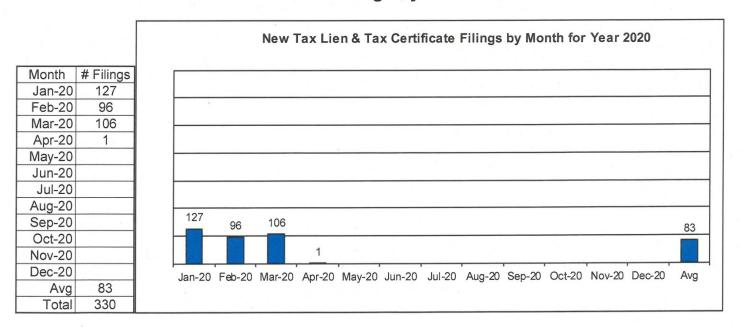


#### New Tax Lien & Certificate Filings for Years 2005 – 2020 YTD

	#
Year	Filings
2005	1298
2006	1819
2007	1516
2008	1690
2009	2900
2010	1870
2011	1699
2012	1385
2013	1837
2014	1529
2015	1788
2016	1419
2017	1168
2018	2210
2019	2711
2020	330

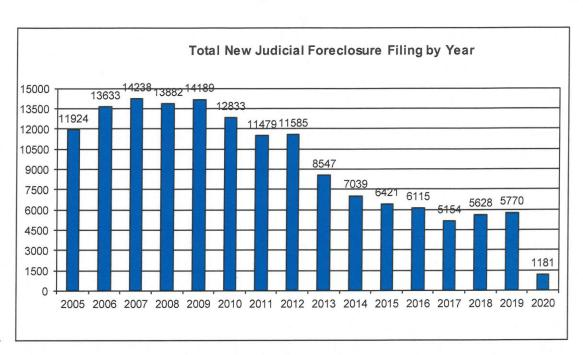


#### New Tax Lien & Certificate Filings by Month for Year 2020 YTD

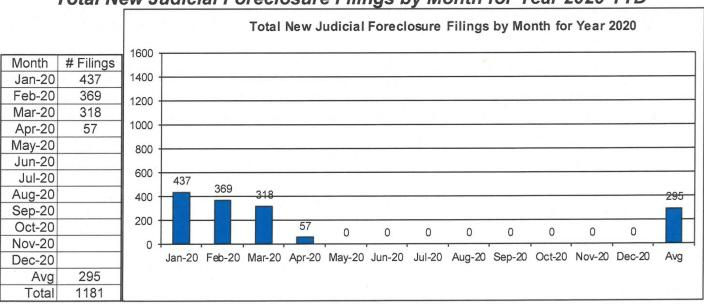


# Total New Judicial Foreclosure Filings Years 2005 – 2020 YTD

Year	# Filings
2005	11924
2006	13633
2007	14238
2008	13882
2009	14189
2010	12833
2011	11479
2012	11585
2013	8547
2014	7039
2015	6421
2016	6115
2017	5154
2018	5628
2019	5770
2020YTD	1181



Total New Judicial Foreclosure Filings by Month for Year 2020 YTD



#### Magistrate's Monthly Reports

The Magistrates' Monthly Report consists of 5 reports. Below is a description of each.

#### Magistrate's Monthly Supplemental Journal Entry Report (R415)

Retrieves total number of supplemental entries and Decrees of Confirmation of Sheriff's sale created during a specific period. A supplemental entry is any journal created by a magistrate, which does not close out a case. For example, any magistrate's order (MG) setting a hearing, any journal entry (JE) ruling on a motion, journals confirming Sheriff's sales, etc.).

#### Magistrate's Full Disposition Count by Magistrate Report (R413)

Retrieves total number of cases disposed of during a specific period. The dispositions are grouped by Magistrate and then broken down by the type of disposition (i. e. Default, Dismissed with Prejudice, Dismissed without Prejudice, etc.) This report can be printed three different ways. Including tax cases (Full Dispositions), excluding tax cases (Non-Tax Dispositions), and Tax cases only (Tax Dispositions).

#### Magistrate's Monthly Cases Referred/Reinstated Report (R418)

Retrieves newly filed cases referred to the Magistrates Dept. and cases previously disposed by the Magistrates Dept. that are reinstated and re-referred to the magistrates. The cases are separated by Tax (filing code 1465; Tax Judicial Foreclosure & 1466; Tax Certificate Judicial Foreclosure) and Non-Tax (1460; Judicial Foreclosure Marsh. Of Lien, 1480; Partition, 1470; Quiet Title, misc. (i. e. 1391; Contract Other, etc.).

#### Magistrate's Monthly Hearing Totals Report (R3146)

Retrieves total number of hearings held during one month. The hearings are grouped by Magistrate and then broken down by what type hearing was held (i. e. Default, Pretrial, etc.).

#### Magistrate's Monthly Case Load Report (R3147)

Retrieves individual caseload totals for individual magistrates during a specific period. The cases are grouped by magistrate and then broken down by case type (i. e. tax judicial foreclosure, tax certificate judicial foreclosure and non-tax judicial foreclosure).

DATE: 05/11/2020 TIME: 11:55 AM OFFICE OF THE MAGISTRATES
MAGISTRATE'S MONTHLY SUPPLEMENTALS BY CASE
REPORTING PERIOD: APRIL 2020

PAGE: 1 CMSR415D

SUPPLEMENTALS	
AUGUSTYN	24
BAKER	16
BUCHA	27
DAY	41
DYKE	110
GONZALEZ	0
GOZELANCZYK	19
HIPPLEY	0
JACKSON	37
JACKSON	143
KLEIN	30
LUCAS	34
LUNSFORD	23
WEISS	13
UNACCOUNTED FOR	0
TOTAL	517
CONFIRMATIONS	
TOTAL	0

# OFFICE OF THE MAGISTRATES

Full Disposition Count by Magistrate REPORTING PERIOD: FROM 04/01/2020 TO 04/30/2020

Decrees **Defaults** 

Other **Court Trial** 

Dismissals Bankruptcy

Ref. Vacated

**Grand Total** 

4 2

51

5

0

63

PAGE: 1 CMSR413

MagID	Dispose Type	Tax Cert.	Tax Treas.	Total
GDB				
	Bank	0	0	0
	Def	0	0	0
	Dism Ref. Vacate	0	0	5
	Court Trial	0	0	0
	Other	0	0	0
MAG'S	<u>FOTAL</u>	0	0	<u>5</u>
SMB	D 1			
	Bank Def	0	0	0
	Dism	0	0	2
	Ref. Vacate	0	0	0
	Court Trial	0	0	2
MAG'S T	Other	0	0	0
MAGS	TOTAL	U	U	<u>5</u>
CED				
	Bank	0	0	0
	Def	0	0	0
	Dism Ref. Vacate	0	0	9
	Court Trial	0	0	0
	Other	0	0	0
MAG'S T	TOTAL	0	0	2
JTD				
JID	Bank	0	0	0
	Def	0	0	0
	Dism	1	3	7
	Ref. Vacate	0	0	0
	Court Trial Other	0	0	0 1
MAG'S T		1	4	8
Tr.C				
TG	Bank	0	0	0
	Def	0	0	0
	Dism	0	0	1
	Ref. Vacate	0	0	0
	Court Trial Other	0	0	0
MAG'S T		0	0	1
ARJ	Bank	0	1	2
	Bank Def	0	1	2
	Dism	0	0	5
	Ref. Vacate	0	0	0
	Court Trial Other	0	0	0
MAG'S T		0	1 2	1 <u>8</u>
JLJ	Donk	0	0	
	Bank Def	0	0	1
	Dism	0	0	8
	Ref. Vacate	0	0	0
	Court Trial	0	0	0
MAG'S TO	Other OTAL	0 <b>0</b>	1 1	2 11
MK				1911
	Bank	0	0	2
	Def Dism	0	0	0 12
	- RUBBE	V	U	1.4

DATE: 05/11/2020

TIME: 12:29 PM

© PROWARE 1997 - 2020

171	n

CUYAHOGA COUNTY COURT OF COMMON PLEAS OFFICE OF THE MAGISTRATES

Full Disposition Count by Magistrate REPORTING PERIOD: FROM 04/01/2020 TO 04/30/2020

PAGE: 2 CMSR413

MagID	Dispose Type	Tax Cert.	Tax Treas.	Total
	Ref. Vacate	0	0	(
	<b>Court Trial</b>	0	0	(
	Other	0	0	
MAG'S 7	TOTAL	0	0	1
PL				
	Bank	0	0	
	Def	0	0	
	Dism	0	0	
	Ref. Vacate	0	0	
	<b>Court Trial</b>	0	0	
	Other	0	0	
MAG'S T	OTAL	0	0	

DATE: 05/11/2020

TIME: 12:29 PM

**DATE:** 05/11/2020 **TIME:** 11:56 AM

COMBINED TOTAL

53

OFFICE OF THE MAGISTRATES MAGISTRATE'S MONTHLY REF/REIN CASES FROM 04/01/2020 TO 04/30/2020

CMSR418

MAGISTRATE		NEW REFE	RRALS		REINSTATED							
	Tax Treas.	Tax Cert.	Non-Tax	Total	Tax Treas.	Tax Cert.	Non-Tax	Total				
AUGUSTYN/KEVIN/C	0	0	3	3	0	0	0	0				
BAKER/GAIL/D	0	0	7	7	0	0	0	0				
BUCHA/STEPHEN/M	0	0	2	2	0	0	0	0				
DAY/CHRISTOPHER/E	0	0	7	7	0	0	0	0				
DYKE/JOHN/T	0	0	7	7	0	0	0	0				
GONZALEZ/TRACEY/	0	0	-1	1	0	0	0	0				
GOZELANCZYK/BRIAN/S	0	0	4	4	0	0	0	0				
JACKSON/AMY/R	0	0	8	8,	0	0	0	0				
JACKSON/JIM/L	1	0	6	7	0	0	0	0				
KLEIN/MONICA/	0	0	1	1	0	0	0	0				
LUCAS/PAUL/	0	0	1	1	0	0	0	0				
LUNSFORD/GINA/	0	0	1	1	0	0	0	0				
WEISS/CAROL/	0	0	4	4	0	0	0	0				
TOTAL	1	0	52	53	0	0	0	0				

U10.3

DATE: 05/11/2020 TIME: 11:56 AM OFFICE OF THE MAGISTRATES MAG MONTHLY HEARING TOTALS Reporting Period: April 2020

PAGE: 1 CMSR3146

Monthly Hearing Total

DATE: 05/11/2020 TIME: 11:57 AM Office of the Magistrates Magistrate's Monthly Case Load MONTH: APRIL 2020

PAGE: 1 CMSR3147

Magistrate Name	Non Tax To	otal Tax Ce	ert. Tax Tres	as. Total Ta	ax Total Cases
AUGUSTYN	107	5	85	90	197
BAKER	157	15	137	152	309
BUCHA	104	5	61	66	170
DAY	141	11	70	81	222
DYKE	142	4	79	83	225
GOZELANCZYK	232	3	152	155	387
JACKSON	205	8	126	134	339
JACKSON	160	7	100	107	267
KLEIN	144	9	104	113	257
LUCAS	218	10	194	204	422
LUNSFORD	183	4	141	145	328
WEISS	169	17	102	119	288
N	on Tax Total: 1962	Cert.Tax Total: 98	Tax Treas. Total: 1351	<b>Total Tax:</b> 1449	Total Cases: 3411

# Report CMSR1062 - Judicial Foreclosure Statistics by Judge

Report CMSR1062 provides a list of judicial foreclosure case activity for each Judge. The report identifies how many cases were pending at the beginning of the period. The new cases filed and cases that were transferred in or reactivated are added to the number pending at the beginning of the period. It then shows the type and number of terminations for the period. The total terminations are subtracted from the total pending which provides the pending at the end of the period.

**DATE: 05/11/2020 TIME: 10:14 AM** 

Foreclosure Statistics by Judge Reporting Period: April 2020

PAGE: 1 CMSR1062

Judge						
AMBROSE, DICK Pending at Beg of Period 72		New Cases Filed	Cases Tra	nsferred In / Reactiv	ated	Tota
Terminations Bankruptcy 0	Default 0	RefVacated 0	Court Trial	Dismiss 3	Other 0	Tota
				Total Pending at	End of Period	7
CALABRESE, DEENA R Pending at Beg of Period 98		New Cases Filed	Cases Trai	nsferred In / Reactiv 0	ated	Tota
Terminations Bankruptcy 1	Default 0	RefVacated 0	Court Trial 0	Dismiss 7	Other 0	Tota
				Total Pending at 1	End of Period	9
CALABRESE, J. PHILIP Pending at Beg of Period 136 Terminations		New Cases Filed 0	Cases Tran	nsferred In / Reactive 0	ated	Tota
Bankruptcy 0	Default 0	RefVacated 0	Court Trial 0	Dismiss 1	Other 0	Tota
				Total Pending at I	End of Period	135
CLANCY, MAUREEN Pending at Beg of Period 89		New Cases Filed	Cases Tran	nsferred In / Reactive	nted	Tota
Terminations Bankruptcy 0	Default 0	RefVacated 0	Court Trial	Dismiss 1	Other 0	Tota
				Total Pending at F	End of Period	89
COLLIER-WILLIAMS, CASSANDRA Pending at Beg of Period 81		New Cases Filed	Cases Tran	nted	Tota 82	
Terminations Bankruptcy 0	Default 0	RefVacated 0	Court Trial 0	Dismiss 0	Other 1	Tota
				Total Pending at E	and of Period	81
CORRIGAN, BRIAN J Pending at Beg of Period 123		New Cases Filed 0	Cases Tran	sferred In / Reactiva	ted	Total
Terminations Bankruptcy 0	Default 0	RefVacated 0	Court Trial 0	Dismiss 0	Other 0	Total
)				Total Pending at E	nd of Period	123
PORRIGAN, PETER J Pending at Beg of Period 67	>	New Cases Filed	Cases Tran	sferred In / Reactiva 0	ted	Total 68
Terminations Bankruptcy 0	Default 0	RefVacated 0	Court Trial 0	Dismiss 0	Other 0	Total 0
				Total Pending at E	nd of Period	68

DATE: 05/11/2020 TIME: 10:14 AM Foreclosure Statistics by Judge Reporting Period: April 2020

PAGE: 2 CMSR1062

Judge						
Pending at Beg of Period 68		New Cases Filed 3	Cases Tra	nsferred In / Reactive	ated	Total
Terminations Bankruptcy 0	Default 0	RefVacated 0	Court Trial	Dismiss 2	Other 0	Total 2
				Total Pending at I	End of Period	70
GALL, STEVEN E						
Pending at Beg of Period 87		New Cases Filed 3	Cases Trai	nsferred In / Reactiva 0	ated	Total 90
Terminations  Bankruptcy	Default	RefVacated	Court Trial	Dismiss	Other	Total
0	0	0	0	0	0	0
				Total Pending at E	End of Period	90
GALLAGHER, HOLLIE L Pending at Beg of Period 82		New Cases Filed 3	Cases Tran	nsferred In / Reactive	ated	Total 85
Terminations Bankruptcy 0	Default 0	RefVacated 0	Court Trial 0	Dismiss 6	Other 1	Total 7
				Total Pending at E	and of Period	78
GALLAGHER, KELLY ANN Pending at Beg of Period 118		New Cases Filed	Cases Tran	nsferred In / Reactiva	ted	Total
Terminations	D. C. 4		0 (7:1		04	
Bankruptcy 0	Default 0	RefVacated 0	Court Trial 0	Dismiss 0	Other 0	Total 0
			,	Total Pending at E	nd of Period	121
GALLAGHER, SHANNON M Pending at Beg of Period 148 Terminations		New Cases Filed 2	Cases Tran	sferred In / Reactiva 0	ted	Total 150
Bankruptcy 0	Default 0	RefVacated 0	Court Trial 0	Dismiss 0	Other 1	Total 1
,				Total Pending at E	nd of Period	149
GAUL, DANIEL Pending at Beg of Period 104		New Cases Filed 2	Cases Trans	sferred In / Reactival	ted	Total 106
Terminations Bankruptcy 1	Default 0	RefVacated 0	Court Trial	Dismiss 3	Other 2	Total 6
				Total Pending at En	nd of Period	100
AGAN, EMILY Pending at Beg of Period 98		New Cases Filed	Cases Trans	sferred In / Reactivat	ed	Total 98
Terminations Bankruptcy	Default 0	RefVacated 0	Court Trial	Dismiss 3	Other 0	Total 4
		8				

DATE: 05/11/2020 TIME: 10:14 AM Foreclosure Statistics by Judge Reporting Period: April 2020

PAGE: 3 CMSR1062

Judge						
Pending at Beg of Period 108 Terminations		New Cases Filed 2	Cases Tra	nsferred In / Reactiv 0	ated	Total
Bankruptcy 0	Default 0	RefVacated 0	Court Trial 0	Dismiss 3	Other 0	Total
				Total Pending at 1	End of Period	107
KILBANE, ASHLEY Pending at Beg of Period 109		New Cases Filed 2	Cases Trai	nsferred In / Reactiv 0	ated	Total 111
Terminations Bankruptcy 0	Default 0	RefVacated 0	Court Trial	Dismiss 0	Other 0	Total 0
				Total Pending at I	End of Period	111
MATIA, DAVID T Pending at Beg of Period 106 Terminations		New Cases Filed	Cases Tran	nsferred In / Reactive	ated	Total 108
Bankruptcy 0	Default 0	RefVacated 0	Court Trial 0	Dismiss 2	Other 0	Total 2
				Total Pending at I	End of Period	106
MCCLELLAND, ROBERT C Pending at Beg of Period 99		New Cases Filed 2	Cases Tran	uted	Total 101	
Terminations Bankruptcy 0	Default 0	RefVacated 0	Court Trial	Dismiss 0	Other 0	Total 0
				Total Pending at E	and of Period	101
MCCORMICK, TIMOTHY Pending at Beg of Period 97		New Cases Filed	Cases Tran	sferred In / Reactiva	ited	Total 97
Terminations Bankruptcy 0	Default 0	RefVacated 0	Court Trial	Dismiss 0	Other 0	Total 0
				Total Pending at E	nd of Period	97
MCDONNELL, NANCY R Pending at Beg of Period 110		New Cases Filed	Cases Tran	sferred In / Reactiva 0	ted	Total 111
Terminations Bankruptcy 0	Default 0	RefVacated 0	Court Trial 0	Dismiss 0	Other 0	Total 0
				Total Pending at E	nd of Period	111
MCGINTY, WILLIAM T Pending at Beg of Period 113	]	New Cases Filed 0	Cases Trans	ted	Total 114	
Terminations Bankruptcy 0	Default 0	RefVacated 0	Court Trial 0	Dismiss 0	Other 0	Total 0
				Total Pending at E	nd of Period	114

DATE: 05/11/2020 TIME: 10:14 AM Foreclosure Statistics by Judge Reporting Period: April 2020

PAGE: 4 CMSR1062

Judge					1		
	at Beg of Period 110		New Cases Filed 2	Cases Tra	nsferred In / Reactive 0	ated	Total
Terminations	Bankruptcy 0	Default 0	RefVacated 0	Court Trial 0	Dismiss 3	Other 1	Total
	Pending at Beg of Period 110 Terminations  Bankruptcy 0  NNELL, JOHN P Pending at Beg of Period 74 Terminations  Bankruptcy 0  SO, JOHN J Pending at Beg of Period 61 Terminations  Bankruptcy 0  O, JOSEPH D Pending at Beg of Period 86 Terminations  Bankruptcy 1				Total Pending at I	End of Period	108
			New Cases Filed 2	Cases Tra	nsferred In / Reactive	nted	Total 76
Terminations		Default 0	RefVacated 0	Court Trial 0	Dismiss 0	Other 0	Total 0
					Total Pending at F	End of Period	76
			New Cases Filed	Cases Trai	nsferred In / Reactiva	uted	Total 63
Terminations		Default 0	RefVacated 0	Court Trial 0	Dismiss 1	Other 0	Total 1
					Total Pending at H	and of Period	62
			New Cases Filed 2	Cases Trai	nsferred In / Reactive	ited	Total 88
Terminations B:	* *.	Default 0	RefVacated 0	Court Trial	Dismiss 2	Other 0	Total 3
					Total Pending at E	nd of Period	85
		NT.	New Cases Filed 2	Cases Tran	nsferred In / Reactiva 0	ted	Total 117
Terminations		Default 0	RefVacated 0	Court Trial 0	Dismiss 2	Other 0	Total 2
					Total Pending at E	nd of Period	115
	ARET at Beg of Period 72	1	New Cases Filed	Cases Tran	nsferred In / Reactiva 0	ted	Total 76
Terminations	Bankruptcy 0	Default 0	RefVacated 0	Court Trial 0	Dismiss 6	Other 1	Total 7
					Total Pending at E	nd of Period	69
	RICKLAND at Beg of Period 103		New Cases Filed	Cases Tran	nsferred In / Reactiva 0	ted	Total 107
Terminations	Bankruptcy 0	Default 0	RefVacated 0	Court Trial	Dismiss 0	Other 0	Total 0
					Total Pending at E	nd of Period	107

DATE: 05/11/2020 TIME: 10:14 AM Foreclosure Statistics by Judge Reporting Period: April 2020

PAGE: 5 CMSR1062

Judge					1	
Pending at Beg of Period 137		New Cases Filed 0	Cases Tra	nsferred In / Reactiv 0	ated	Total 137
Terminations	D.C. Iv	D 01 - 1	C 4.T.: 1	Discript	Other	Total
Bankruptcy 0	Default 0	RefVacated 0	Court Trial 0	Dismiss 1	Other 0	Total 1
				Total Pending at I	End of Period	136
SHEEHAN, BRENDAN J						
Pending at Beg of Period		New Cases Filed	Cases Trai	nsferred In / Reactive 0	ated	Total 73
73 Terminations		0		U		13
Bankruptcy	Default	RefVacated	Court Trial	Dismiss	Other	Total
0	0	0	0	2	0	2
				Total Pending at I	End of Period	71
SUTULA, JOHN D				0 17 (5		m . 1
Pending at Beg of Period 152		New Cases Filed 3	Cases Tran	nsferred In / Reactiva 0	ated	Total 155
Terminations				_=== ==		
Bankruptcy 0	Default 0	RefVacated 0	Court Trial	Dismiss 0	Other 0	Total 0
				Total Pending at I	End of Period	155
SUTULA, KATHLEEN ANN		out out to a survey of the sur				
Pending at Beg of Period		New Cases Filed	Cases Tran	sferred In / Reactiva	nted	Total
91 Terminations		2		0		93
Bankruptcy	Default	RefVacated	Court Trial	Dismiss	Other	Total
0	0	0	0	1	0	1
				Total Pending at E	End of Period	92
SYNENBERG, JOAN						
Pending at Beg of Period		New Cases Filed	Cases Tran	sferred In / Reactiva	ited	Total
Terminations 106		1		0		107
Bankruptcy	Default	RefVacated	Court Trial	Dismiss	Other	Total
0	1	0	0	1	1	3
				Total Pending at E	and of Period	104
TURNER, DEBORAH M						
Pending at Beg of Period		New Cases Filed	Cases Tran	sferred In / Reactiva	ted	Total
Terminations 130		4		0		134
Bankruptcy	Default	RefVacated	Court Trial	Dismiss	Other	Total
1	0	0	0	1	1	3
				Total Pending at E	nd of Period	131

# Monthly Summary

# MONTHLY SUMMARY April 2020

PHY	Th	w	4	w	0
. 18	w	# .	78	#	

		AS	SIGNI	ED		JU		ALS Co	OUR	r			PEND	OING		_
NAME	PEND	CV	CR	TOT	CV	CR	TOT	CV	CR	TOT	DISP	CV	FR	CR	TOT	+ -
Dick Ambrose	444	22	10	32	0	0	0	0	0	0	20	237	72	147	456	- 12
Deena R. Calabrese	441	20	4	24	0	0	0	0	0	0	28	232	91	114	437	+4
J. Philip Calabrese	479	22	10	32	0	0	0	0	0	0	11	210	133	157	500	- 21
Maureen Clancy	388	20	7	27	0	1	1	0	0	0	21	236	89	69	394	- 6
Cassandra Collier-Willia	447	22	30	52	0	0	0	0	0	0	25	223	81	170	474	- 27
Brian J. Corrigan	549	23	7	30	0	0	0	0	0	0	19	295	122	143	560	- 11
Peter J. Corrigan	488	24	6	30	0	0	0	0	0	0	24	267	68	159	494	- 6
Nancy A. Fuerst	364	23	7	30	0	0	0	0	0	0	18	241	70	65	376	- 12
Steven E. Gall	470	24	18	42	0	0	0	0	0	0	24	222	90	176	488	- 18
Hollie L. Gallagher	393	23	10	33	0	0	0	0	0	0	22	224	78	102	404	- 11
Kelly A. Gallagher	468	20	5	25	0	0	0	0	0	0	25	211	121	136	468	0
Shannon M. Gallagher	517	26	6	32	0	0	0	0	0	0	35	242	149	123	514	+ 3
Daniel Gaul	475	21	7	28	0	0	0	0	0	0	19	214	99	171	484	- 9
Emily Hagan	426	23	8	31	0	0	0	0	0	0	34	210	93	120	423	+ 3
Wanda C. Jones	491	21	19	40	0	0	0	0	0	0	19	243	105	164	512	- 21
Ashley Kilbane	528	20	5	25	0	0	0	0	0	0	21	250	110	172	532	- 4
David T. Matia	476	23	8	31	0	0	0	0	0	0	22	232	106	147	485	- 9
Robert C. McClelland	500	18	4	22	0	0	0	0	0	0	20	272	98	132	502	- 2
Timothy McCormick	421	19	5	24	0	0	0	0	0	0	7	238	96	104	438	- 17
Nancy R. McDonnell	433	23	3	26	0	0	0	0	0	0	20	233	111	95	439	- 6
William T. McGinty	528	22	11	33	0	0	0	0	0	0	24	271	111	155	537	- 9
Sherrie Miday	518	23	5	28	0	0	0	0	0	0	30	255	108	153	516	+ 2
John P. O'Donnell	425	23	7	30	0	0	0	0	0	0	23	228	75	129	432	- 7
John J. Russo	221	20	2	22	0	0	0	0	0	0	12	136	61	34	231	- 10
Joseph D. Russo	514	21	6	27	0	0	0	0	0	0	22	260	85	174	519	- 5
Michael J. Russo	419	20	4	24	0	0	0	0	0	0	24	201	115	103	419	0
Nancy Margaret Russo	268	22	6	28	0	0	0	0	0	0	35	112	68	81	261	+ 7
Shirley Strickland Saffold	472	21	9	30	0	0	0	0	0	0	6	260	105	131	496	- 24
Michael P. Shaughnessy	476	21	8	29	0	0	0	0	0	0	21	247	136	101	484	- 8
Brendan J. Sheehan	266	1	0	1	0	0	0	0	0	0	9	117	70	71	258	+ 8
John D. Sutula	665	24	6	30	0	0	0	0	0	0	15	311	154	215	680	- 15
Kathleen Ann Sutula	440	20	7	27	0	0	0	0	0	0	16	223	91	137	451	- 11
Joan Synenberg	422	23	9	32	0	0	0	0	0	0	19	229	103	103	435	- 13
Deborah M. Turner	502	22	8	30	0	0	0	0	0	0	21	232	131	148	511	- 9
TOTALS	15334	720	267	987	0	1	1	0	0	0	711	7814	3395	4401	15610	- 276

# Year to Date Summary

# **SUMMARY FOR THE COURT January - April 2020**

THE TA	TC
11 15 11 43	

		AS	SIGNI	ED		JU		ALS Co	OURT	Γ			PEND	ING		+
NAME	PEND	CV	CR	TOT	CV	CR	TOT	CV	CR	TOT	DISP	CV	FR	CR	TOT	
Dick Ambrose	469	170	104	274	0	1	1	0	1	1	287	237	72	147	456	+ 13
Deena R. Calabrese	422	174	99	273	0	0	0	1	0	1	258	232	91	114	437	- 15
J. Philip Calabrese	449	170	125	295	0	3	3	0	0	0	244	210	133	157	500	- 51
Maureen Clancy	398	161	94	255	0	4	4	0	0	0	259	236	89	69	394	+ 4
Cassandra Collier-Willia	442	161	141	302	0	4	4	0	0	0	270	223	81	170	474	- 32
Brian J. Corrigan	511	165	116	281	0	3	3	0	0	0	232	295	122	143	560	- 49
Peter J. Corrigan	454	169	107	276	0	1	1	0	0	0	236	267	68	159	494	- 40
Nancy A. Fuerst	415	158	100	258	0	2	2	0	0	0	297	241	70	65	376	+ 39
Steven E. Gall	490	166	135	301	0	0	0	0	0	0	303	222	90	176	488	+ 2
Hollie L. Gallagher	397	171	115	286	1	0	1	0	3	3	279	224	78	102	404	- 7
Kelly A. Gallagher	480	165	120	285	1	2	3	0	0	0	297	211	121	136	468	+ 12
Shannon M. Gallagher	486	168	123	291	1	0	1	0	0	0	263	242	149	123	514	- 28
Daniel Gaul	480	172	116	288	1	2	3	0	0	0	284	214	99	171	484	- 4
Emily Hagan	470	184	93	277	0	0	0	0	0	0	324	210	93	120	423	+ 47
Wanda C. Jones	472	183	123	306	1	2	3	0	0	0	266	243	105	164	512	- 40
Ashley Kilbane	524	164	124	288	0	1	1	0	0	0	280	250	110	172	532	- 8
David T. Matia	456	176	116	292	1	1	2	0	1	1	263	232	106	147	485	- 29
Robert C. McClelland	531	162	102	264	2	1	3	0	0	0	293	272	98	132	502	+ 29
Timothy McCormick	417	172	96	268	0	1	1	0	1	1	247	238	96	104	438	- 21
Nancy R. McDonnell	469	170	67	237	0	6	6	0	1	1	267	233	111	95	439	+ 30
William T. McGinty	516	168	117	285	0	1	1	0	0	0	264	271	111	155	537	- 21
Sherrie Miday	498	166	126	292	2	0	2	0	1	1	274	255	108	153	516	- 18
John P. O'Donnell	412	170	93	263	0	2	2	1	1	2	243	228	75	129	432	- 20
John J. Russo	152	148	64	212	0	1	1	0	0	0	133	136	61	34	231	- 79
Joseph D. Russo	501	159	117	276	0	0	0	0	0	0	258	260	85	174	519	- 18
Michael J. Russo	427	178	93	271	0	0	0	3	2	5	279	201	115	103	419	+ 8
Nancy Margaret Russo	280	174	104	278	0	2	2	0	0	0	297	112	68	81	261	+ 19
Shirley Strickland Saffold	456	181	94	275	1	1	2	0	0	0	235	260	105	131	496	- 40
Michael P. Shaughnessy	492	167	98	265	0	0	0	2	1	3	273	247	136	101	484	+ 8
Brendan J. Sheehan	358	33	48	81	0	0	0	0	1	1	181	117	70	71	258	+ 100
John D. Sutula	667	177	147	324	1	0	1	1	0	1	311	311	154	215	680	- 13
Kathleen Ann Sutula	446	175	99	274	0	2	2	0	0	0	269	223	91	137	451	- 5
Joan Synenberg	408	169	141	310	1	0	1	0	1	1	283	229	103	103	435	- 27
Deborah M. Turner	517	175	94	269	0	2	2	0	1	1	275	232	131	148	511	+ 6
TOTALS	15362	5621	3651	9272	13	45	58	8	15	23	9024	7814	3395	4401	15610	

# Corrections/Adjustments