

Statistics Report May 2020

Brendan J. Sheehan Administrative and Presiding Judge

TABLE OF CONTENTS

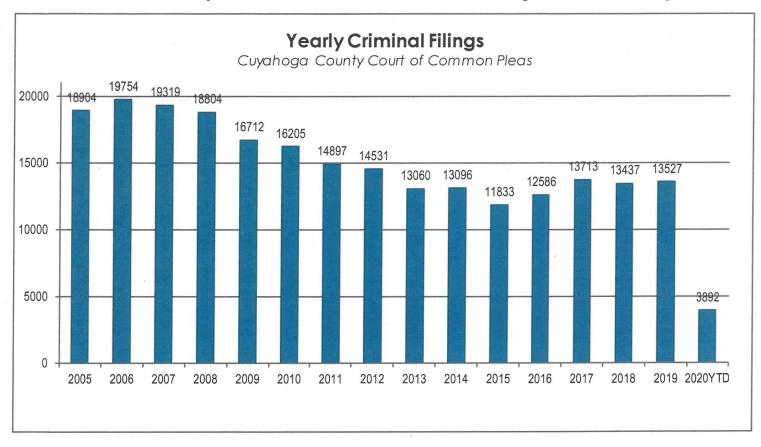
Criminal Statistics

Newly Filed, Re-Activated and Transferred in Cases	4
Yearly Criminal Terminations	
Pending Criminal Cases End of Period	
Clearance Rate	7
Arrest to Disposition Timeline	8
Average Arrest to Disposition Timeline (Jail Cases)	9
Average Arrest to Disposition Timeline (Non-Jail Cases)	10
Average Arrest to Disposition Timeline (Jail and Non-Jail Cases)	11
Yearly Average Arrest to Disposition Timeline	12
Indictments and Informations Filed With the Clerk of Courts	13
Bail Case Arraignment Activity	14
Overall Arraignment Statistics	15
Foreclosure Statistics	
Total Pending Judicial Foreclosure Cases Referred to Magistrates	17
Total Pending Tax Lien & Certificate Cases Referred to Magistrates	18
Percentage of Pending Judicial Foreclosure Cases By Filing Year	19
Judicial Foreclosure Clearance Rate Year 2020	20
Avg. Number of Days to Disp. (Excl. Bank. Stays & Tax Lien & Tax Cert.)	21
Avg. Number of Days to Disp. (Excl. Bank. Stays & Incl. Tax Lien & Tax Cert.)	22
Total New Judicial Foreclosure Filings	23
New Marsh of Lien/Quiet Title/Partition Case Filings for Years 2005 – 2020 YTD	24
New Marsh of Lien/Quiet Title/Partition Case Filings by month for 2020 YTD	24
New Tax Lien & Certificate Filings for Years 2005 – 2020 YTD	25
New Tax Lien & Certificate Filings by Month for Year 2020 YTD	25
Total New Judicial Foreclosure Filings Years 2005 – 2020 YTD	26
Total New Judicial Foreclosure Filings by Month for Year 2020 YTD	26
Magistrate's Monthly Reports	27
Report CMSR1062 - Judicial Foreclosure Statistics by Judge	35
Monthly Summary	41
Year to Date Summary	
Corrections/Adjustments	45

Criminal Case Statistics

Newly Filed, Re-Activated and Transferred in Cases

The following chart is a representation of all filed cases in Cuyahoga County Court of Common Pleas from 2005 – May 2020. Newly filed cases are defined as having been arraigned and assigned to a Judge. Re-activated cases are defined as cases where a defendant was unavailable for trial and has now become ready to proceed. Transferred cases are defined as cases moved from one judge's docket to another. This could be due to re-assignment to a Mental Health Judge or after additional information indicates that by Court rule, the case should have been assigned to another Judge.



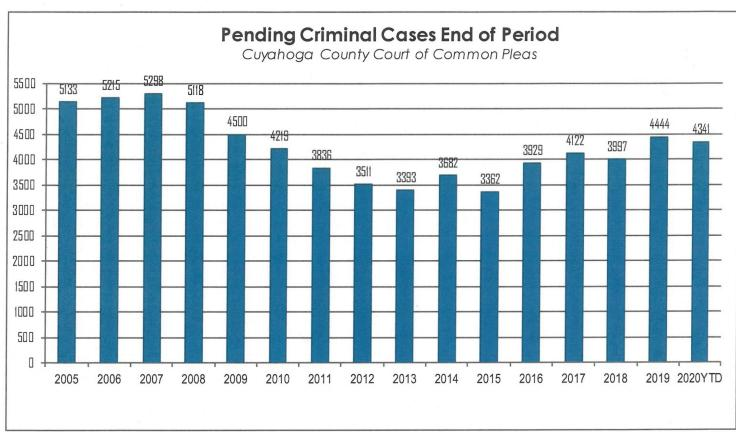
Yearly Criminal Terminations

The following chart represents cases that have been terminated by the court from 2005 – May 2020. These cases have been terminated either by trial; plea, dismissal or a defendant is unavailable for trial or sentencing.



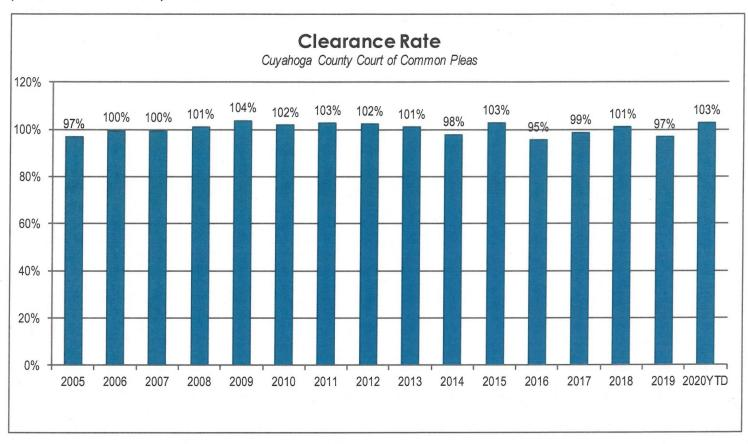
Pending Criminal Cases End of Period

The following chart represents the total number of cases pending at the end of the reporting period from 2005 – May 2020. Pending criminal cases at the end of the period is determined by adding the total number of pending cases at the beginning of the reporting period, and all newly filed, reactivated and transferred in cases. The total number of cases terminated in the period is subtracted from the sum total pending at the beginning of the period to give the value pending at the end of the period.



Clearance Rate

The Clearance Rate is the total number of outgoing cases as a percentage of the number of incoming cases. Clearance rate measures whether the court is keeping up with its incoming caseload. If cases are not disposed in a timely manner, a backlog of cases awaiting disposition will grow. A Clearance Rate of 100% indicates that at least as many cases have been filed, reopened, or reactivated in a period have been disposed.



Arrest to Disposition Timeline

Arrest to disposition timeline is a method to measure how felony cases flow through the Cuyahoga County Criminal Justice System. By capturing how long a case takes to move from stage to stage, we can examine where problems may exist and where potential improvements in case processing can be made.

The source data was extracted from the Cuyahoga County Court of Common Pleas Case Management System. The overall population of sample data was based on cases terminated in a given month excluding cases that have gone through diversion programs. A case is defined as a defendant and all charges involved in a single incident. The period for the extracted data is from May 2020.

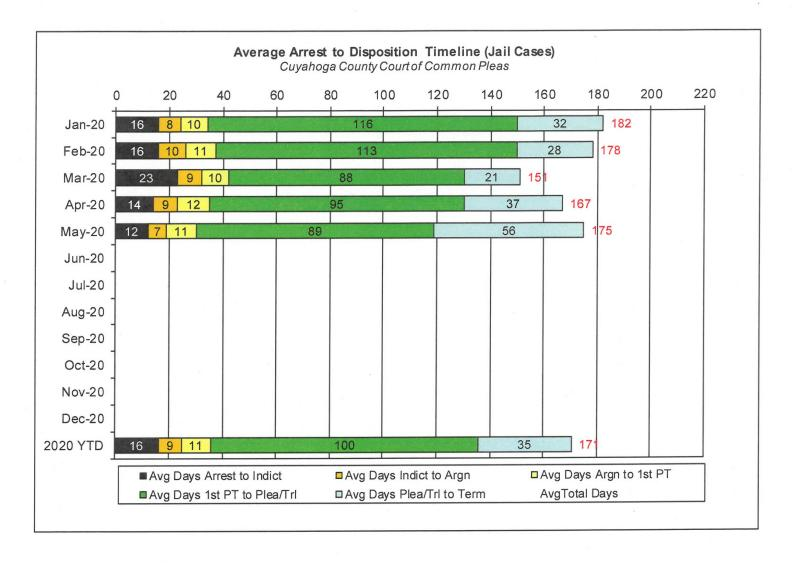
The stages examined were:

Arrest to Indictment
Indictment to Arraignment
Arraignment to 1st Pre-Trial
1st Pre-Trial to Plea/Trial
Plea/Trial to Termination

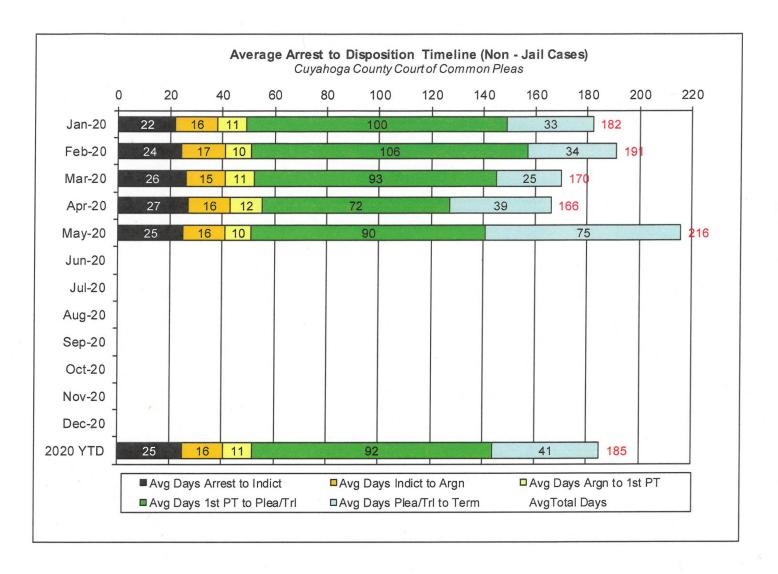
Due to the fact that each case may or may not have all of the stage date elements, a method to arrive at stage averages was applied. For a case to be included in the average for a stage there would need to be both dates for the given stage. A case would be included in the Arrest to Indictment stage if both arrest date and indictment date were available. This method was applied to each of the five stages. Next we calculated the total number of cases that met the date criteria for each of the ranges and also the total number of days between each date. To arrive at an average, the total number of days for each case in each range was calculated and divided by the total number of cases that met the date criteria. If a case had a time period or periods where the defendant was capiased or referred to the Psych Clinic, that amount of time was subtracted from the appropriate range. For re-indicted cases, the original arrest date is used.

The following three charts are for Jail, Non-Jail and combined Jail and Non-Jail cases. Jail and Non-Jail cases are defined by the posting of bond prior to plea or trial.

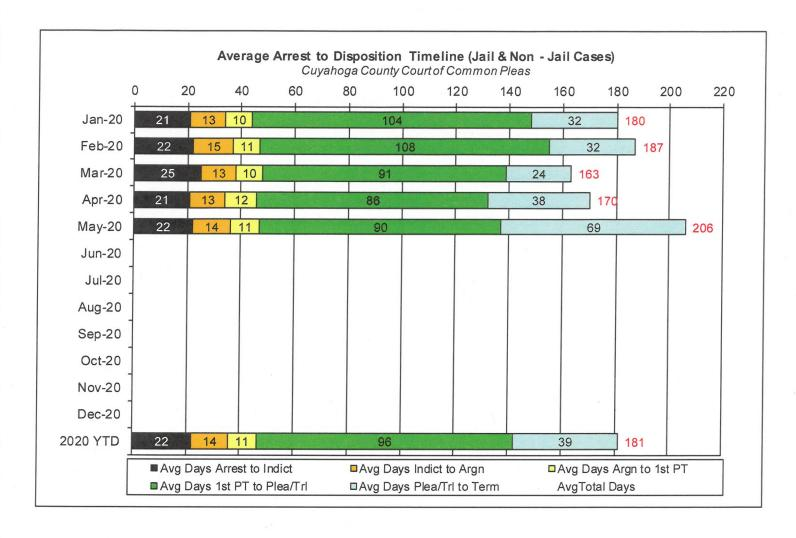
Average Arrest to Disposition Timeline (Jail Cases)



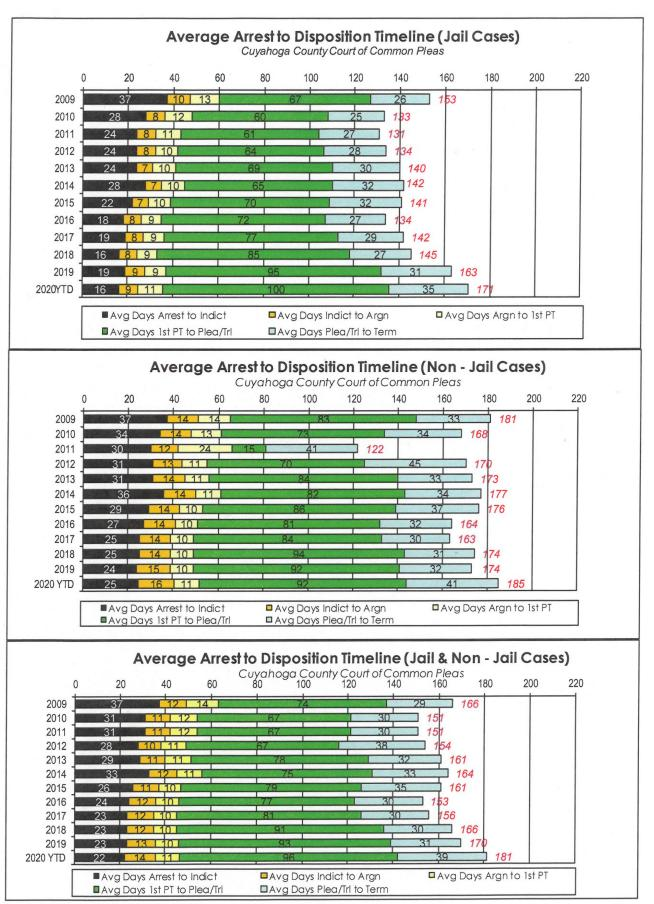
Average Arrest to Disposition Timeline (Non-Jail Cases)



Average Arrest to Disposition Timeline (Jail and Non-Jail Cases)

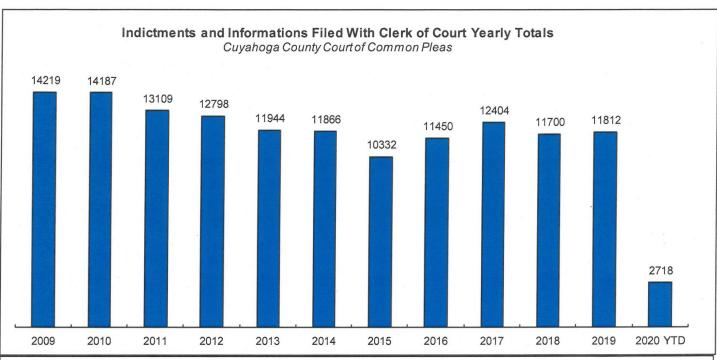


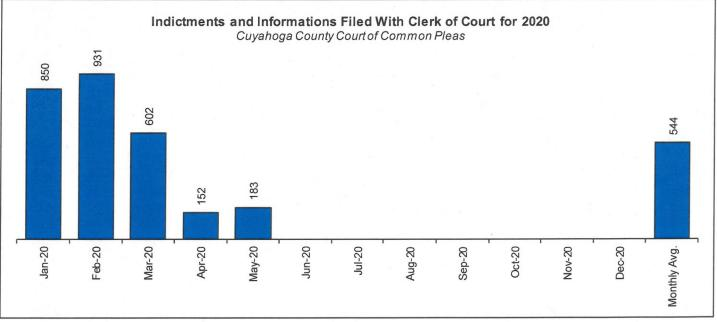
Yearly Average Arrest to Disposition Timeline



Indictments and Informations Filed With the Clerk of Courts

The following charts are reflective of Indictments and Informations filed with the Criminal Clerk of Courts from 2000. The source for this information was the Criminal Clerk's Office.

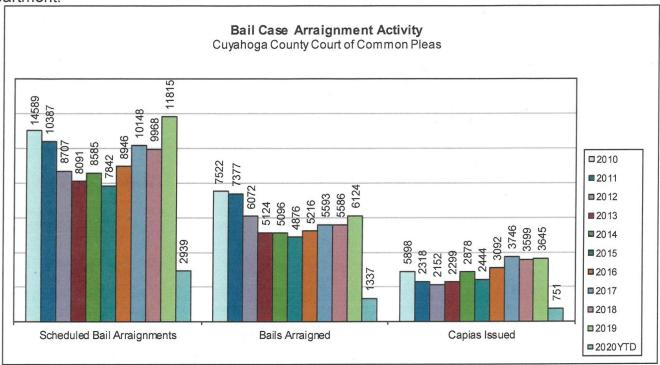


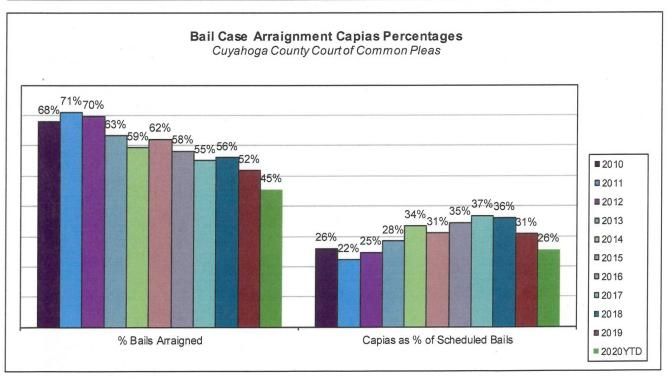


Bail Case Arraignment Activity

The following charts are reflective of arraignment activity where the defendant was not incarcerated at the time of arraignment. The source for this information was the Criminal Records



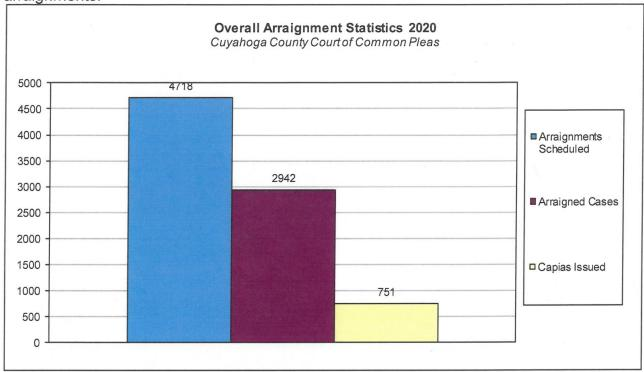


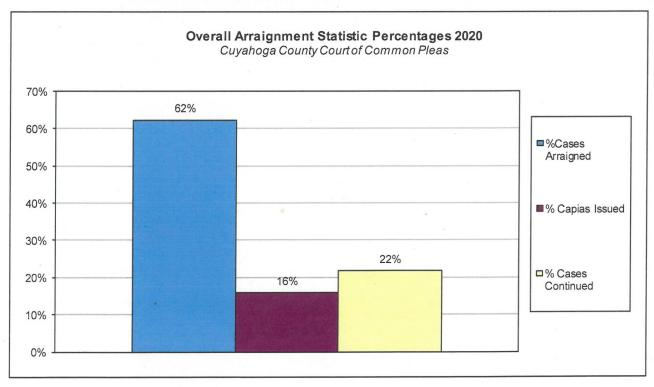


Overall Arraignment Statistics

The arraignment statistics were provided by the Criminal Records Department. They are provided to give a representation of arraignment activity in the Court in 2020. These statistics include jail and non





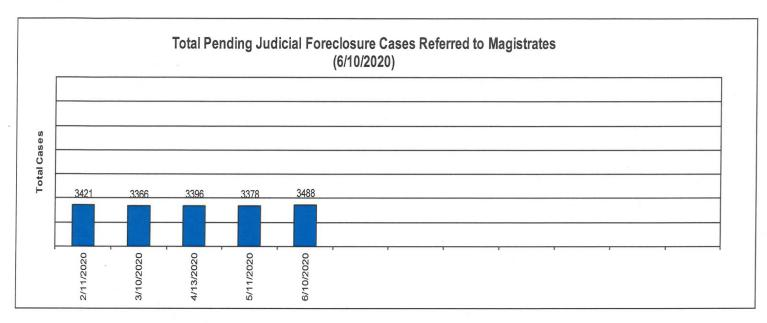


Judicial Foreclosure Statistics

¹ For clarification purposes, Foreclosure cases in this report are identified as Judicial Foreclosure filings (filing codes 1460 (Foreclosure Marsh. Of Lien), 1465(Tax Lien), 1466 (Tax Certificate), 1470 (Quiet Title), and 1480 (Partition)). These cases are different from Board of Revision Foreclosures, which are not reported here.

Total Pending Judicial Foreclosure Cases Referred to Magistrates

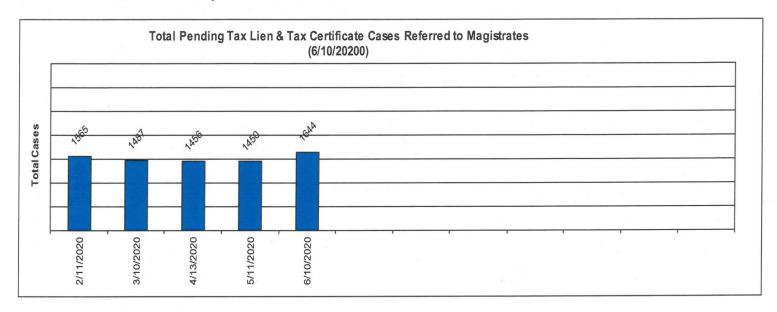
The following chart is a display of the total number of pending Judicial Foreclosure cases referred to the Magistrates on specific dates. The table below shows the number of these cases pending from each year since 2005.



	As of:	2/11/2020	3/10/2020	4/13/2020	5/11/2020	6/10/2020				
Year										
2011		1	1	1	1	1				
2012		1	1	1	1	1				
2013		1	1	1	1	2				
2014		7	7	7	7	7				
2015		11	9	9	9	10				
2016		13	13	13	13	12				
2017		25	22	22	21	22				
2018		181	148	142	137	130				
2019		2670	2285	2149	2114	1957				
2020		511	879	1051	1074	1346				
Total		3421	3366	3396	3378	3488				

Total Pending Tax Lien & Certificate Cases Referred to Magistrates

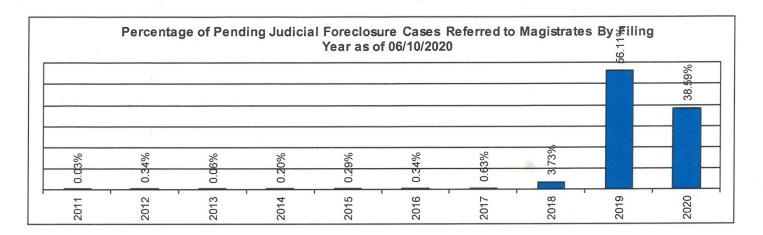
The following chart is a display of the number of pending tax Judicial Foreclosure cases referred to the Magistrates on specific dates. The table below shows the number of pending tax Judicial Foreclosure cases in each year since 2005.



	As of:	2/11/2020	3/10/2020	4/13/2020	5/11/2020	6/10/2020				
Year										
2011		1	1	1	1	1				
2012		1	1	1	1	1				
2013		1	1	1	1	2				
2014		2	2	2	2	3				
2015		4	4	4	4	5				
2016		2	2	2	2	2				
2017		3	2	2	2	2				
2018		64	50	50	. 50	47				
2019		1350	1147	1069	1063	988				
2020		137	277	324	324	593				
Total		1565	1487	1456	1450	1644				200

Percentage of Pending Judicial Foreclosure Cases By Filing Year

The following chart is a representation of the total number of pending Judicial Foreclosure cases by filing year expressed as a percentage on a specific date. The table below is the supporting data for this chart.

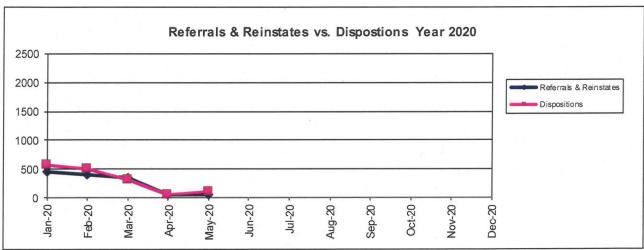


	As of:	6/10/2020	% of Total
Year			
2011		1	0.03%
2012		1	0.34%
2013		2	0.06%
2014		7	0.20%
2015		10	0.29%
2016		12	0.34%
2017		22	0.63%
2018		130	3.73%
2019		1957	56.11%
2020		1346	38.59%
Total		3488	100.00%

Judicial Foreclosure Clearance Rate Year 2020

The Clearance Rate is the number of outgoing cases as a percentage of the number of incoming cases. Clearance rate measures whether the court is keeping up with its incoming caseload. If cases are not disposed in a timely manner, a backlog of cases awaiting disposition will grow. A Clearance Rate of 100% indicates that at least as many cases as have been filed, reopened, or reactivated in a period have been disposed.

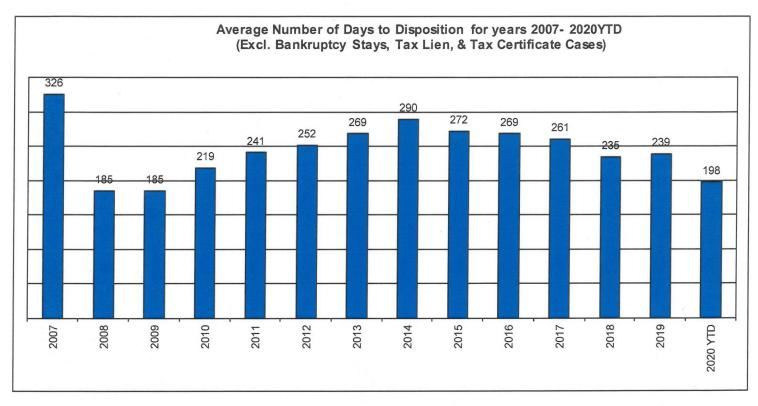


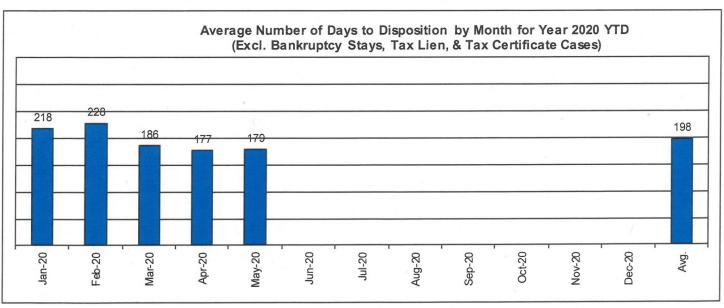


	Referrals &		Clearance
	Reinstates	Dispositions	Rate
Jan-20	449	583	130%
Feb-20	398	511	128%
Mar-20	354	321	91%
Apr-20	53	63	119%
May-20	54	105	194%
Jun-20			
Jul-20			
Aug-20			1 21
Sep-20			
Oct-20			
Nov-20			
Dec-20			
Avg	262	317	121%
Total	1308	1583	

Avg. Number of Days to Disp. (Excl. Bank. Stays & Tax Lien & Tax Cert.)

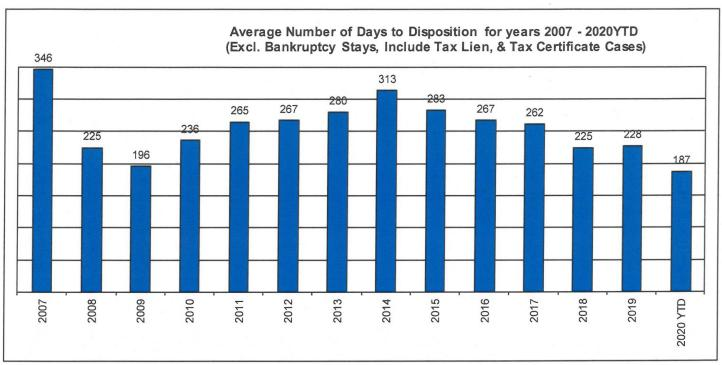
The average number of days to disposition is the number of days from filing to a final disposition entry being filed with the Clerk of Court. The data sample is based on all judicial foreclosure cases terminated by decree or dismissal (cases terminated by bankruptcy are not included) in a month. Each case is examined to determine the number of days between filing and termination with the periods that a case may have been in bankruptcy subtracted. Adding the total days of all of the cases minus bankruptcy periods and dividing by the total number of cases calculates the average. In the following chart, tax judicial foreclosure cases are excluded.

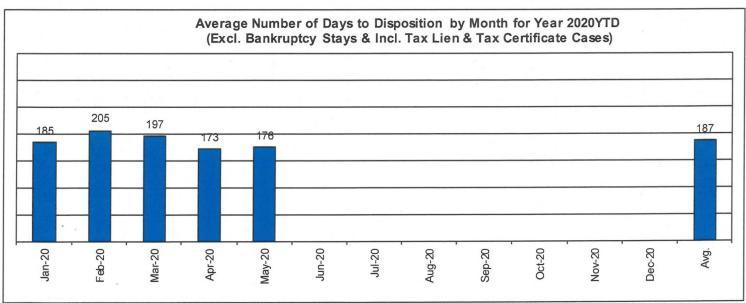




Avg. Number of Days to Disp. (Excl. Bank. Stays & Incl. Tax Lien & Tax Cert.)

The average number of days to disposition is the number of days from filing to a final disposition entry being filed with the Clerk of Court. The data sample is based on all Judicial Foreclosure cases terminated by decree or dismissal (cases terminated by bankruptcy are not included) in a month. Each case is examined to determine the number of days between filing and termination with the periods that a case may have been in bankruptcy subtracted. Adding the total days of all of the cases minus bankruptcy periods and dividing by the total number of cases calculates the average. In the following chart, all types of Judicial Foreclosure cases are included.

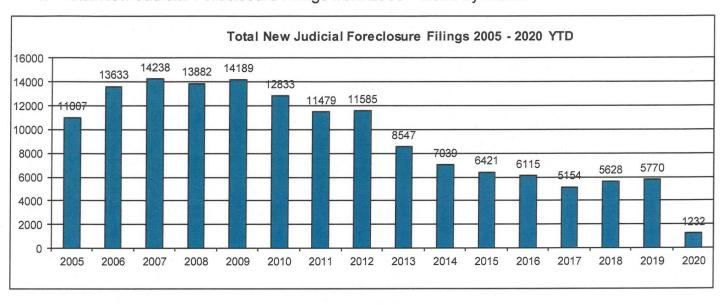




Total New Judicial Foreclosure Filings

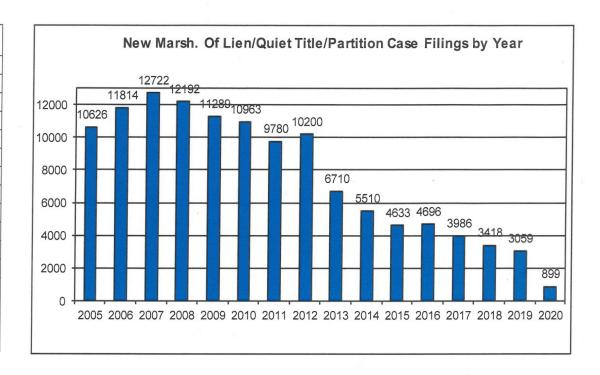
The following charts are provided as a historical view of new judicial foreclosure filings.

- 1. Total New Judicial Foreclosure Filings from 2000 2020 by year
- 2. Total New Marsh of Lien/Quiet Title/Partition Filings from 2005 2020 by month
- 3. Total New Tax Lien & Tax Certificate Filings for 2005 2020 by month
- 4. Total New Judicial Foreclosure Filings from 2005 2020 by month

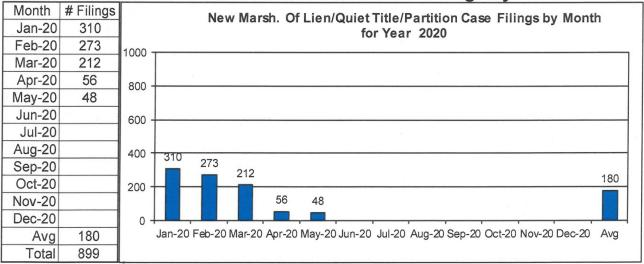


New Marsh of Lien/Quiet Title/Partition Case Filings for Years 2005 – 2020 YTD

#
Filings
10626
11814
12722
12192
11289
10963
9780
10200
6710
5510
4633
4696
3986
3418
3059
899

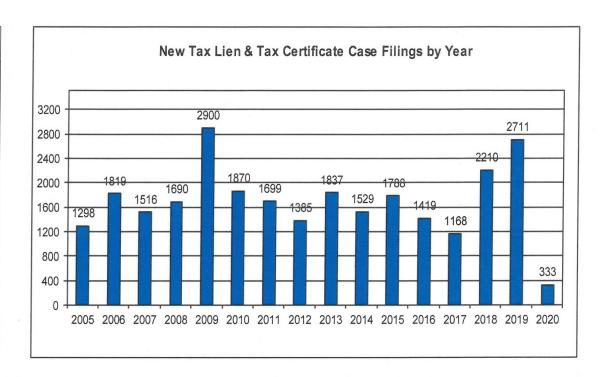


New Marsh of Lien/Quiet Title/Partition Case Filings by month for 2020 YTD




New Tax Lien & Certificate Filings for Years 2005 – 2020 YTD

The state of the s	
	#
Year	Filings
2005	1298
2006	1819
2007	1516
2008	1690
2009	2900
2010	1870
2011	1699
2012	1385
2013	1837
2014	1529
2015	1788
2016	1419
2017	1168
2018	2210
2019	2711
2020	333

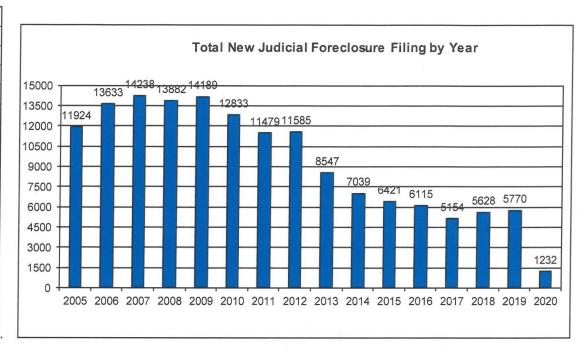


New Tax Lien & Certificate Filings by Month for Year 2020 YTD

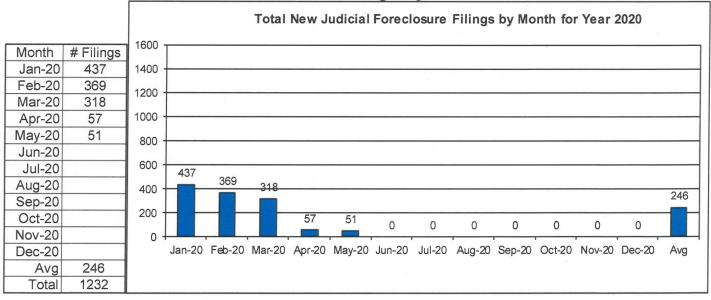


Total New Judicial Foreclosure Filings Years 2005 – 2020 YTD

Year	# Filings
2005	11924
2006	13633
2007	14238
2008	13882
2009	14189
2010	12833
2011	11479
2012	11585
2013	8547
2014	7039
2015	6421
2016	6115
2017	5154
2018	5628
2019	5770
2020YTD	1232



Total New Judicial Foreclosure Filings by Month for Year 2020 YTD



Magistrate's Monthly Reports

The Magistrates' Monthly Report consists of 5 reports. Below is a description of each.

Magistrate's Monthly Supplemental Journal Entry Report (R415)

Retrieves total number of supplemental entries and Decrees of Confirmation of Sheriff's sale created during a specific period. A supplemental entry is any journal created by a magistrate, which does not close out a case. For example, any magistrate's order (MG) setting a hearing, any journal entry (JE) ruling on a motion, journals confirming Sheriff's sales, etc.).

Magistrate's Full Disposition Count by Magistrate Report (R413)

Retrieves total number of cases disposed of during a specific period. The dispositions are grouped by Magistrate and then broken down by the type of disposition (i. e. Default, Dismissed with Prejudice, Dismissed without Prejudice, etc.) This report can be printed three different ways. Including tax cases (Full Dispositions), excluding tax cases (Non-Tax Dispositions), and Tax cases only (Tax Dispositions).

Magistrate's Monthly Cases Referred/Reinstated Report (R418)

Retrieves newly filed cases referred to the Magistrates Dept. and cases previously disposed by the Magistrates Dept. that are reinstated and re-referred to the magistrates. The cases are separated by Tax (filing code 1465; Tax Judicial Foreclosure & 1466; Tax Certificate Judicial Foreclosure) and Non-Tax (1460; Judicial Foreclosure Marsh. Of Lien, 1480; Partition, 1470; Quiet Title, misc. (i. e. 1391; Contract Other, etc.).

Magistrate's Monthly Hearing Totals Report (R3146)

Retrieves total number of hearings held during one month. The hearings are grouped by Magistrate and then broken down by what type hearing was held (i. e. Default, Pretrial, etc.).

Magistrate's Monthly Case Load Report (R3147)

Retrieves individual caseload totals for individual magistrates during a specific period. The cases are grouped by magistrate and then broken down by case type (i. e. tax judicial foreclosure, tax certificate judicial foreclosure and non-tax judicial foreclosure).

DATE: 06/10/2020 TIME: 8:32 AM OFFICE OF THE MAGISTRATES
MAGISTRATE'S MONTHLY SUPPLEMENTALS BY CASE
REPORTING PERIOD: MAY 2020

PAGE: 1 CMSR415D

SUPPLEMENTALS		
AUGUSTYN		40
BAKER		16
BUCHA		141
DAY		135
DYKE		178
GONZALEZ		0
GOZELANCZYK		15
HIPPLEY		0
JACKSON		45
JACKSON		85
KLEIN		35
LUCAS		22
LUNSFORD		112
WEISS		91
UNACCOUNTED	FOR	0
	TEOTE A T	015
	TOTAL	915
CONFIRMATIONS		
	TOTAL	0

DATE: 06/10/2020 **TIME:** 08:34 AM

OFFICE OF THE MAGISTRATES
MAGISTRATE'S MONTHLY REF/REIN CASES
FROM 05/01/2020 TO 05/31/2020

CMSR418

MAGISTRATE	NEW REFERRALS					REINSTATED			
WAGISTRATE	Tax Treas.		Non-Tax	Total	Tax Treas.	Tax Cert.		Total	
AUGUSTYN/KEVIN/C	0	0	2	2	0	0	0	0	
BAKER/GAIL/D	0	0	2	2	0	0	0	0	
BUCHA/STEPHEN/M	0	0	1	1	0	0	0	0	
DAY/CHRISTOPHER/E	0	0	6	6	0	0	0	0	
DYKE/JOHN/T	0	0	2	2	0	0	0	0	
GOZELANCZYK/BRIAN/S	1	0	8	9	0	0	0	0	
JACKSON/AMY/R	1	0	7	8	0	0	0	0	
JACKSON/JIM/L	0	0	3	3	0	0	0	0	
KLEIN/MONICA/	0	0	4	4	0	0	0	0	
LUCAS/PAUL/	0	0	6	6	0	0	0	0	
LUNSFORD/GINA/	0	0	5	5	0	0	0	0	
WEISS/CAROL/	0	0	6	6	0	0	0	0	
TOTAL	2	0	52	54	0	0	0	0	

COMBINED TOTAL

54

OFFICE OF THE MAGISTRATES

Full Disposition Count by Magistrate REPORTING PERIOD: FROM 05/01/2020 TO 05/31/2020

PAGE: 1 CMSR413

MagI	D Dispose Type	Tax Cert.	Tax Treas.	Total
KCA				
	Bank	0	0	0
	Def Dism	0	0	1
	Ref. Vacate	0	0	6
	Court Trial	0	0	0
	Other	0	0	0
MAG	'S TOTAL	0	0	7
GDB				
	Bank	0	0	0
	Def	0	0	1
	Dism Ref. Vacate	1	1 0	8
	Court Trial	0	0	0
	Other	0	0	0
MAG	STOTAL	1	1	9
SMB	2			
	Bank Def	0	0	0
	Dism	0 1	0	0
	Ref. Vacate	0	0	0
	Court Trial	Ö	0	0
	Other	0	0	1
MAG'	STOTAL	1	0	4
CED				
CED	Bank	0	0	0
	Def	0	0	1
	Dism	0	1	5
	Ref. Vacate	0	0	0
	Court Trial	0	0	0
MAC	Other S TOTAL	0	1 2	1 7
MAG	STOTAL		2	<u>/</u>
JTD				
0110	Bank	0	0	1
	Def	0	0	0
	Dism	0	5	19
	Ref. Vacate	0	0	0
	Court Trial Other	0	0	0
MAG'	S TOTAL	0	5	20
BSG				
	Bank	0	0	0
	Def	0	0	0
	Dism Ref. Vacate	0	0	11
	Court Trial	0	0	0
	Other	0	0	0
MAG'	STOTAL	0	0	<u>11</u>
ARJ	Bank	0	0	1
	Def	0	ő	0
	Dism	0	0	7
	Ref. Vacate	0	0	0
	Court Trial	0	0	0
MACI	Other	0	0	1
WAG	STOTAL	U	U	9
JLJ				
O LO	Bank	0	0	1
	Def	0	0	1
	Dism	0	0	7
DOB/ADE 1007 2020				

)

DATE: 06/10/2020

TIME: 8:33 AM

OFFICE OF THE MAGISTRATES

Full Disposition Count by Magistrate REPORTING PERIOD: FROM 05/01/2020 TO 05/31/2020

PAGE: 2 CMSR413

TIME: 8:33 AM

DATE: 06/10/2020

MagID	Dispose Type	Tax Cert.	Tax Treas.	Total
	Ref. Vacate	0	0	
	Court Trial	0	0	
	Other	0	0	
MAG'S 7	TOTAL	0	0	
MK				
IVARK	Bank	0	0	(
	Def	0	Ö	(
	Dism	0	0	
	Ref. Vacate	0	0	
	Court Trial	0	0	(
	Other	0	0	
Other MAG'S TOTAL		0	0	9
PL				
1 2.7	Bank	0	0	8
	Def	0	0	(
	Dism	0	0	
	Ref. Vacate	0	0	(
	Court Trial	0	0	(
	Other	0	0	(
MAG'S T	OTAL	0	0	4
CW				
	Bank	0	0	3
	Def	0	0	1
	Dism	1	2	15
	Ref. Vacate	0	0	(
	Court Trial	0	0	(
	Other	0	0	(
MAG'S T	OTAL	1	2	19

OFFICE OF THE MAGISTRATES MAG MONTHLY HEARING TOTALS

14

Reporting Period: May 2020

Monthly Hearing Total

PAGE: 1 **CMSR3146**

BUCHA Default Hearings 0 Tax Hearings 1 1 **Pretrials** 2 TOTAL: **GOZELANCZYK** 0 **Default Hearings** 0 Tax Hearings Pretrials 4 TOTAL: 4 **JACKSON** 0 **Default Hearings** 0 Tax Hearings Pretrials 2 TOTAL: 2 **JACKSON** 0 Default Hearings 0 Tax Hearings **Pretrials** 1 TOTAL: KLEIN 0 **Default Hearings** Tax Hearings 0 1 **Pretrials** TOTAL: 1 **LUCAS** 0 **Default Hearings** 0 Tax Hearings Pretrials 1 TOTAL: LUNSFORD Default Hearings 0 0 Tax Hearings 2 **Pretrials** 2 TOTAL: WEISS 0 Default Hearings 0 Tax Hearings **Pretrials** 1

1

TOTAL:

DATE: 06/10/2020

TIME: 08:34 AM

DATE: 06/10/2020 TIME: 8:34 AM Office of the Magistrates Magistrate's Monthly Case Load MONTH: MAY 2020

PAGE: 1 CMSR3147

Magistrate Name	e No	on Tax Total		Tax Cert.	7	Tax Treas.		Total Tax		Total Cases	
AUGUSTYN		102		5		85		90		192	
BAKER		152		14		136		150		302	
BUCHA		100		4		61		65		165	
DAY		142		11		68		79		221	
DYKE		129		4		74		78		207	3
GOZELANCZYK		229		3		153		156		385	
JACKSON		203		8		127		135		338	
JACKSON		154		7		100		107		261	
KLEIN		142		9		104		113		255	
LUCAS		220		10		194		204		424	
LUNSFORD		188		4		141		145		333	
WEISS		159		16		100		116		275	
	Non Tax Total:	1920	Cert.Tax Total:	95	Tax Treas. Total:	1343	Total Tax:	1438	Total Cases:	3358	

Report CMSR1062 - Judicial Foreclosure Statistics by Judge

Report CMSR1062 provides a list of judicial foreclosure case activity for each Judge. The report identifies how many cases were pending at the beginning of the period. The new cases filed and cases that were transferred in or reactivated are added to the number pending at the beginning of the period. It then shows the type and number of terminations for the period. The total terminations are subtracted from the total pending which provides the pending at the end of the period.

DATE: 06/10/2020 TIME: 08:45 AM Foreclosure Statistics by Judge

Reporting Period: May 2020

PAGE: 1 CMSR1062

Judge						
AMBROSE, DICK						
Pending at Beg of Period 72		New Cases Filed 2	Cases Trai	nsferred In / Reactiv 0	rated	Tota
Terminations						
Bankruptcy 0	Default 0		Court Trial 0	Dismiss 1	Other 0	Tota
				Total Pending at 1	End of Period	73
CALABRESE, DEENA R						
Pending at Beg of Period 91		New Cases Filed 3	Cases Trai	nsferred In / Reactive 0	ated	Total 94
Terminations						
Bankruptcy 0	Default 0	RefVacated 0	Court Trial 0	Dismiss 2	Other 0	Total 2
				Total Pending at I	End of Period	92
CALABRESE, J. PHILIP						
Pending at Beg of Period 135		New Cases Filed	Cases Trar	nsferred In / Reactive 0	ated	Total 136
Terminations Bankruptcy	Default	RefVacated	Court Trial	Dismiss	Other	Total
0	0	0	0	1	0	1
·				Total Pending at F	End of Period	135
CLANCY, MAUREEN		N C E'l1	C T	-f11- /D	4-1	T-4-1
Pending at Beg of Period 89		New Cases Filed	Cases Tran	sferred In / Reactiva 0	aed	Total 90
Terminations Bankruptcy	Default	RefVacated	Court Trial	Dismiss	Other	Total
0	0	0	0	0	0	0
		·		Total Pending at E	and of Period	90
COLLIER-WILLIAMS, CASSANDRA		N 0 F1 1	G T	C 11 / D		77.4.1
Pending at Beg of Period 81		New Cases Filed 3	Cases Iran	sferred In / Reactiva 0	ited	Total 84
Terminations Bankruptcy	Default	RefVacated	Court Trial	Dismiss	Other	Total
Bankruptcy 2	0	0	0	Disiniss 5	0	7
				Total Pending at E	and of Period	77
CORRIGAN, BRIAN J						
Pending at Beg of Period 123		New Cases Filed	Cases Trans	sferred In / Reactiva	ited	Total 125
Terminations		. 1		1		123
Bankruptcy 0	Default 0	RefVacated 0	Court Trial 0	Dismiss 0	Other 0	Total 0
				Total Pending at E	nd of Period	125
CORRIGAN, PETER J						_ = = =
Pending at Beg of Period 68		New Cases Filed	Cases Trans	sferred In / Reactiva 0	ted	Total 69
Terminations						
Bankruptcy 0	Default 0	RefVacated 0	Court Trial 0	Dismiss 2	Other 0	Total 2
		-				
				Total Pending at E	nu oi period	67

DATE: 06/10/2020 TIME: 08:45 AM Foreclosure Statistics by Judge

Reporting Period: May 2020

PAGE: 2 CMSR1062

Judge							
Pending at Beg of	Period 70		New Cases Filed	Cases Tra	nsferred In / Reactiv	ated	Total
Terminations Bankı	ruptcy 0	Default 1	RefVacated 0	Court Trial 0	Dismiss 1	Other 0	Total 2
					Total Pending at I	End of Period	69
GALL, STEVEN E Pending at Beg of I	Period 90		New Cases Filed 0	Cases Trai	nsferred In / Reactive	ated	Total 90
Terminations Bankr	uptcy 1	Default 1	RefVacated 0	Court Trial	Dismiss 6	Other 0	Total 8
					Total Pending at I	End of Period	82
GALLAGHER, HOLLIE L Pending at Beg of Period 78 Terminations			New Cases Filed	Cases Tran	nsferred In / Reactiva	nted	Total 79
Bankr	uptcy 0	Default 1	RefVacated 0	Court Trial 0	Dismiss 2	Other 1	Total 4
					Total Pending at E	End of Period	75
GALLAGHER, KELLY ANN Pending at Beg of Period 121			New Cases Filed 4	Cases Tran	uted	Total 125	
Terminations , Bankr	uptcy 0	Default 0	RefVacated 0	Court Trial 0	Dismiss 4	Other 0	Total 4
					Total Pending at E	nd of Period	121
GALLAGHER, SHANNON M Pending at Beg of P Terminations	eriod 149		New Cases Filed 2	Cases Tran	ted	Total 151	
Bankru	iptcy 1	Default 0	RefVacated 0	Court Trial 0	Dismiss 1	Other 0	Total 2
					Total Pending at E	nd of Period	149
GAUL, DANIEL Pending at Beg of Po	eriod 100		New Cases Filed 2	Cases Trans	sferred In / Reactiva	ted	Total 102
Terminations Bankru	optcy 0	Default 0	RefVacated 0	Court Trial 0	Dismiss 2	Other 1	Total 3
					Total Pending at E	nd of Period	99
HAGAN, EMILY Pending at Beg of Pe	eriod 94		New Cases Filed	Cases Trans	sferred In / Reactival	ted	Total 95
Bankru	ptcy 0	Default 0	RefVacated 0	Court Trial 0	Dismiss 2	Other 0	Total 2
					Total Pending at En	nd of Period	93

DATE: 06/10/2020 TIME: 08:45 AM

Foreclosure Statistics by Judge Reporting Period: May 2020

PAGE: 3 CMSR1062

Judge New Cases Filed Cases Transferred In / Reactivated Total Pending at Beg of Period 109 **Terminations** Other Total Default RefVacated Court Trial Dismiss Bankruptcy 4 105 Total Pending at End of Period KILBANE, ASHLEY Pending at Beg of Period New Cases Filed Cases Transferred In / Reactivated Total 112 **Terminations** Court Trial Other Total RefVacated Dismiss Bankruptcy Default 3 Total Pending at End of Period 109 MATIA, DAVID T Cases Transferred In / Reactivated Total New Cases Filed Pending at Beg of Period 107 Terminations Default RefVacated Court Trial Dismiss Other Total Bankruptcy 5 Total Pending at End of Period 102 MCCLELLAND, ROBERT C Cases Transferred In / Reactivated Total New Cases Filed Pending at Beg of Period 102 Terminations Court Trial Dismiss Other Total Default RefVacated Bankruptcy 4 Total Pending at End of Period 98 MCCORMICK, TIMOTHY Cases Transferred In / Reactivated Total New Cases Filed Pending at Beg of Period 98 **Terminations** Court Trial Other Total Default RefVacated Dismiss Bankruptcy 3 Total Pending at End of Period 95 MCDONNELL, NANCY R New Cases Filed Cases Transferred In / Reactivated Total Pending at Beg of Period 113 **Terminations** Court Trial Other Total Default RefVacated **Dismiss** Bankruptcy 3 Total Pending at End of Period 110 MCGINTY, WILLIAM T Pending at Beg of Period New Cases Filed Cases Transferred In / Reactivated Total 115 0 **Terminations** Court Trial Other Total Default RefVacated Dismiss Bankruptcy 0 Total Pending at End of Period 115

MIDAY, SHERRIE

DATE: 06/10/2020 TIME: 08:45 AM Foreclosure Statistics by Judge

Reporting Period: May 2020

PAGE: 4 CMSR1062

Judge						
Pending at Beg of Period 108		New Cases Filed 0	Cases Tra	nsferred In / Reactive 0	ated	Total 108
Terminations Bankruptcy 1	Default 0	RefVacated 0	Court Trial 0	Dismiss 4	Other 0	Total 5
				Total Pending at I	End of Period	103
O'DONNELL, JOHN P Pending at Beg of Period 76		New Cases Filed 3	Cases Tra	nsferred In / Reactive	ated	Total 79
Terminations Bankruptcy 0	Default 0	RefVacated 0	Court Trial	Dismiss 2	Other 0	Total 2
				Total Pending at I	End of Period	77
RUSSO, JOHN J Pending at Beg of Period 62 Terminations	,	New Cases Filed 2	Cases Trai	nsferred In / Reactiva	ated	Total 64
Bankruptcy 0	Default 0	RefVacated 0	Court Trial 0	Dismiss 3	Other 0	Total 3
				Total Pending at E	End of Period	61
RUSSO, JOSEPH D Pending at Beg of Period 85		New Cases Filed 0	Cases Trai	ated	Total 86	
Terminations Bankruptcy 1	Default 0	RefVacated 0	Court Trial	Dismiss 0	Other 0	Total
				Total Pending at E	End of Period	85
RUSSO, MICHAEL J Pending at Beg of Period 115		New Cases Filed 2	Cases Tran	nsferred In / Reactiva	ated	Total 117
Terminations Bankruptcy 0	Default 0	RefVacated 0	Court Trial 0	Dismiss 4	Other 2	Total 6
				Total Pending at E	and of Period	111
RUSSO, NANCY MARGARET Pending at Beg of Period 69		New Cases Filed	Cases Tran	nsferred In / Reactiva	ited	Total 70
Terminations Bankruptcy 0	Default 0	RefVacated 0	Court Trial 0	Dismiss 16	Other 1	Total 17
				Total Pending at E	and of Period	53
SAFFOLD, SHIRLEY STRICKLAND Pending at Beg of Period 107		New Cases Filed 3	Cases Tran	nsferred In / Reactiva	tted	Total 110
Terminations Bankruptcy 0	Default 0	RefVacated 0	Court Trial	Dismiss 0	Other 0	Total 0
				Total Pending at E	nd of Period	110

DATE: 06/10/2020 TIME: 08:45 AM Foreclosure Statistics by Judge Reporting Period: May 2020

PAGE: 5 CMSR1062

Judge									
Pending at Beg of Period 136		New Cases Filed 2	Cases Tra	nsferred In / Reactiv	ated	Total 139			
Terminations	D (1	D 077 . 1	G (m:1	D' '	0.1	T 1			
Bankruptcy 0	Default 0	RefVacated 0	Court Trial 0	Dismiss 1	Other 0	Total 1			
				Total Pending at I	End of Period	138			
SHEEHAN, BRENDAN J		New Cases Filed	Cagaa Tea	nsferred In / Reactive	otad	Total			
Pending at Beg of Period 71		New Cases Filed	Cases IIa	0	aicu	71			
Terminations									
Bankruptcy 0	Default 0	RefVacated 0	Court Trial 0	Dismiss 2	Other 0	Total 2			
				Total Pending at I	End of Period	69			
SUTULA, JOHN D									
Pending at Beg of Period 155		New Cases Filed	Cases Trai	nsferred In / Reactiva 0	ated	Total 156			
Terminations Bankruptcy	Default	RefVacated	Court Trial	Dismiss	Other	Total			
0	0	0	0	4	0	4			
				Total Pending at H	End of Period	152			
SUTULA, KATHLEEN ANN						Total			
Pending at Beg of Period 92		New Cases Filed 2	Cases Tran	Cases Transferred In / Reactivated 0					
Terminations Bankruptcy	Default	RefVacated	Court Trial	Dismiss	Other	Total			
Banki upicy 1	0	0	0	1	0	2			
,				Total Pending at E	and of Period	92			
SYNENBERG, JOAN									
Pending at Beg of Period		New Cases Filed	Cases Tran	nsferred In / Reactiva	ited	Total			
Terminations 104		1		0		105			
Bankruptcy	Default	RefVacated	Court Trial	Dismiss	Other	Total			
0	0	0	0	0	0	0			
				Total Pending at E	nd of Period	105			
TURNER, DEBORAH M		N. C. Fil.	C	C 11 / P	4-1	T-4-1			
Pending at Beg of Period 131		New Cases Filed 2	Cases Iran	nsferred In / Reactiva 0	iea	Total 133			
Terminations									
Bankruptcy 0	Default 0	RefVacated 0	Court Trial 0	Dismiss 2	Other 0	Total 2			
				Total Pending at E	nd of Period	131			
				- Com I withing the D		101			

Monthly Summary

MONTHLY SUMMARY May 2020

פעישי	TA	T C	7
IK	IΑ	1	

	TRIALS ASSIGNED JURY COURT PENDING															
		AS	SIGN	ED		JU	RY	C	OUR	ľ			PEND			+
NAME	PEND	CV	CR	TOT	CV	CR	TOT	CV	CR	TOT	DISP	CV	FR	CR	TOT	_
Dick Ambrose	456	25	8	33	0	0	0	0	0	0	21	246	73	149	468	- 12
Deena R. Calabrese	437	23	9	32	0	0	0	0	0	0	21	239	92	117	448	- 11
J. Philip Calabrese	500	26	7	33	0	0	0	0	0	0	42	202	133	156	491	+ 9
Maureen Clancy	394	25	5	30	0	0	0	0	0	0	43	233	90	58	381	+ 13
Cassandra Collier-Willia	474	26	10	36	0	0	0	0	0	0	27	226	77	180	483	- 9
Brian J. Corrigan	560	25	4	29	0	0	0	0	0	0	23	302	124	140	566	- 6
Peter J. Corrigan	494	24	3	27	0	0	0	0	0	0	32	275	67	147	489	+ 5
Nancy A. Fuerst	376	24	7	31	0	0	0	0	0	0	30	249	69	59	377	- 1
Steven E. Gall	488	23	8	31	0	0	0	0	0	0	40	226	82	171	479	+ 9
Hollie L. Gallagher	404	25	11	36	0	0	0	0	0	0	33	231	75	101	407	- 3
Kelly A. Gallagher	468	24	2	26	0	0	0	0	0	0	25	218	121	130	469	- 1
Shannon M. Gallagher	514	26	9	35	0	0	0	0	0	0	37	240	149	123	512	+ 2
Daniel Gaul	484	25	7	32	0	0	0	0	0	0	27	213	98	178	489	- 5
Emily Hagan	423	25	7	32	0	0	0	0	0	0	33	216	92	114	422	+ 1
Wanda C. Jones	512	27	11	38	0	0	0	0	0	0	14	259	103	174	536	- 24
Ashley Kilbane	532	26	12	38	0	0	0	0	0	0	28	261	108	173	542	- 10
David T. Matia	485	22	5	27	0	1	1	0	0	0	36	227	102	147	476	+ 9
Robert C. McClelland	502	25	9	34	0	0	0	0	0	0	38	276	95	127	498	+ 4
Timothy McCormick	438	29	7	36	0	0	0	0	0	0	45	249	94	86	429	+ 9
Nancy R. McDonnell	439	21	9	30	0	0	0	0	0	0	27	236	110	96	442	- 3
William T. McGinty	537	24	8	32	0	0	0	0	0	0	36	273	112	148	533	+ 4
Sherrie Miday	516	25	8	33	0	0	0	0	0	0	18	273	103	155	531	- 15
John P. O'Donnell	432	25	6	31	0	0	0	0	0	0	32	238	76	117	431	+ 1
John J. Russo	231	24	5	29	0	0	0	0	0	0	21	150	60	29	239	- 8
Joseph D. Russo	519	23	12	35	0	0	0	0	0	0	48	247	85	174	506	+ 13
Michael J. Russo	419	26	7	33	0	0	0	0	0	0	31	208	111	102	421	- 2
Nancy Margaret Russo	261	25	6	31	0	0	0	0	0	0	43	113	52	84	249	+ 12
Shirley Strickland Saffold	496	26	6	32	0	0	0	0	0	0	11	279	107	131	517	- 21
Michael P. Shaughnessy	484	25	7	32	0	0	0	0	0	0	24	250	138	104	492	- 8
Brendan J. Sheehan	258	1	2	3	0	0	0	0	0	0	17	112	68	64	244	+ 14
John D. Sutula	680	23	11	34	0	0	0	0	0	0	22	319	151	222	692	- 12
Kathleen Ann Sutula	451	24	6	30	0	0	0	0	0	0	17	232	90	142	464	- 13
Joan Synenberg	435	25	4	29	0	0	0	0	0	0	24	235	104	101	440	- 5
Deborah M. Turner	511	27	3	30	0	0	0	0	0	0	25	243	131	142	516	- 5
TOTALS	15610	819	241	1060	0	1	1	0	0	0	991	7996	3342	4341	15679	- 69
								-		-				August 1767		- 50 (52)

Year to Date Summary

SUMMARY FOR THE COURT January - May 2020

778	77 270	H 4	W 4	~
- 11	M.	1 4	11.3	ν.

1		ASSIGNED			JURY COURT						PENDING				+	
NAME	PEND	CV	CR	TOT	CV	CR	TOT	CV	CR	TOT	DISP	CV	FR	CR	TOT	-
Dick Ambrose	469	195	112	307	0	1	1	0	1	1	308	246	73	149	468	+ 1
Deena R. Calabrese	422	197	108	305	0	0	0	1	0	1	279	239	92	117	448	- 26
J. Philip Calabrese	449	196	132	328	0	3	3	0	0	0	286	202	133	156	491	- 42
Maureen Clancy	398	186	99	285	0	4	4	0	0	0	302	233	90	58	381	+ 17
Cassandra Collier-Willia	442	187	151	338	0	4	4	0	0	0	297	226	77	180	483	- 41
Brian J. Corrigan	511	190	120	310	0	3	3	0	0	0	255	302	124	140	566	- 55
Peter J. Corrigan	454	193	110	303	0	1	1	0	0	0	268	275	67	147	489	- 35
Nancy A. Fuerst	415	182	107	289	0	2	2	0	0	0	327	249	69	59	377	+ 38
Steven E. Gall	490	189	143	332	0	0	0	0	0	0	343	226	82	171	479	+ 11
Hollie L. Gallagher	397	196	126	322	1	0	1	0	3	3	312	231	75	101	407	- 10
Kelly A. Gallagher	480	189	122	311	1	2	3	0	0	0	322	218	121	130	469	+ 11
Shannon M. Gallagher	486	194	132	326	1	0	1	0	0	0	300	240	149	123	512	- 26
Daniel Gaul	480	197	123	320	1	2	3	0	0	0	311	213	98	178	489	- 9
Emily Hagan	470	209	100	309	0	0	0	0	0	0	357	216	92	114	422	+ 48
Wanda C. Jones	472	210	134	344	1	2	3	0	0	0	280	259	103	174	536	- 64
Ashley Kilbane	524	190	136	326	0	1	1	0	0	0	308	261	108	173	542	- 18
David T. Matia	456	198	121	319	1	2	3	0	1	1	299	227	102	147	476	- 20
Robert C. McClelland	531	187	111	298	2	1	3	0	0	0	331	276	95	127	498	+ 33
Timothy McCormick	417	201	103	304	0	1	1	0	1	1	292	249	94	86	429	- 12
Nancy R. McDonnell	469	191	76	267	0	6	6	0	1	1	294	236	110	96	442	+ 27
William T. McGinty	516	192	125	317	0	1	1	0	0	0	300	273	112	148	533	- 17
Sherrie Miday	498	191	134	325	2	0	2	0	1	1	292	273	103	155	531	- 33
John P. O'Donnell	412	195	99	294	0	2	2	- 1	1	2	275	238	76	117	431	- 19
John J. Russo	152	172	69	241	0	1	1	0	0	0	154	150	60	29	239	- 87
Joseph D. Russo	501	182	129	311	0	0	0	0	0	0	306	247	85	174	506	- 5
Michael J. Russo	427	204	100	304	0	0	0	3	2	5	310	208	111	102	421	+6
Nancy Margaret Russo	280	199	110	309	0	2	2	0	0	0	340	113	52	84	249	+ 31
Shirley Strickland Saffold	456	207	100	307	1	1	2	0	0	0	246	279	107	131	517	- 61
Michael P. Shaughnessy	492	192	105	297	0	0	0	2	1	3	297	250	138	104	492	0
Brendan J. Sheehan	358	34	50	84	0	0	0	0	1	1	198	112	68	64	244	+ 114
John D. Sutula	667	200	158	358	1	0	1	1	0	1	333	319	151	222	692	- 25
Kathleen Ann Sutula	446	199	105	304	0	2	2	0	0	0	286	232	90	142	464	- 18
Joan Synenberg	408	194	145	339	1	0	1	0	1	1	307	235	104	101	440	- 32
Deborah M. Turner	517	202	97	299	0	2	2	0	1	1	300	243	131	142	516	+ 1
TOTALS	15362	6440	3892	10332	13	46	59	8	15	23	10015	7996	3342	4341	15679	- 317

Corrections/Adjustments