

Statistics Report June 2020

Brendan J. Sheehan Administrative and Presiding Judge

TABLE OF CONTENTS

Criminal Statistics

Newly Filed, Re-Activated and Transferred in Cases	4
Yearly Criminal Terminations	5
Pending Criminal Cases End of Period	6
Clearance Rate	7
Arrest to Disposition Timeline	8
Average Arrest to Disposition Timeline (Jail Cases)	9
Average Arrest to Disposition Timeline (Non-Jail Cases)	10
Average Arrest to Disposition Timeline (Jail and Non-Jail Cases)	
Yearly Average Arrest to Disposition Timeline	12
Indictments and Informations Filed With the Clerk of Courts	
Bail Case Arraignment Activity	14
Overall Arraignment Statistics	15
Foreclosure Statistics	
Total Pending Judicial Foreclosure Cases Referred to Magistrates	17
Total Pending Tax Lien & Certificate Cases Referred to Magistrates	18
Percentage of Pending Judicial Foreclosure Cases By Filing Year	19
Judicial Foreclosure Clearance Rate Year 2020	20
Avg. Number of Days to Disp. (Excl. Bank. Stays & Tax Lien & Tax Cert.)	21
Avg. Number of Days to Disp. (Excl. Bank. Stays & Incl. Tax Lien & Tax Cert.)	22
Total New Judicial Foreclosure Filings	23
New Marsh of Lien/Quiet Title/Partition Case Filings for Years 2005 – 2020 YTD	24
New Marsh of Lien/Quiet Title/Partition Case Filings by month for 2020 YTD	24
New Tax Lien & Certificate Filings for Years 2005 – 2020 YTD	25
New Tax Lien & Certificate Filings by Month for Year 2020 YTD	25
Total New Judicial Foreclosure Filings Years 2005 – 2020 YTD	26
Total New Judicial Foreclosure Filings by Month for Year 2020 YTD	26
Magistrate's Monthly Reports	27
Report CMSR1062 - Judicial Foreclosure Statistics by Judge	35
Monthly Summary	41
Year to Date Summary	43
Corrections/Adjustments	45

Criminal Case Statistics

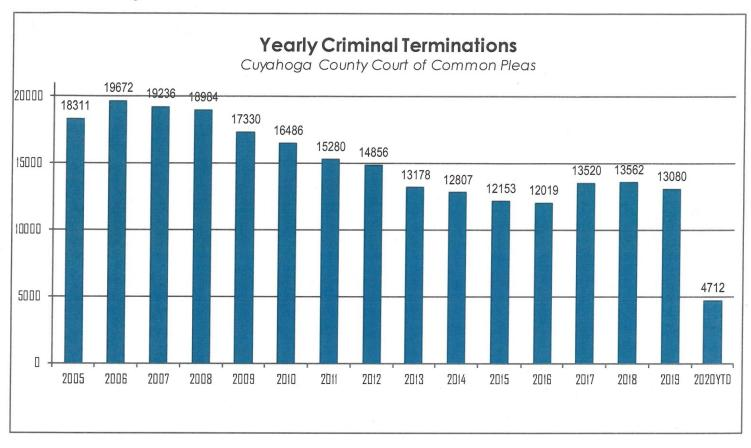
Newly Filed, Re-Activated and Transferred in Cases

The following chart is a representation of all filed cases in Cuyahoga County Court of Common Pleas from 2005 – June 2020. Newly filed cases are defined as having been arraigned and assigned to a Judge. Re-activated cases are defined as cases where a defendant was unavailable for trial and has now become ready to proceed. Transferred cases are defined as cases moved from one judge's docket to another. This could be due to re-assignment to a Mental Health Judge or after additional information indicates that by Court rule, the case should have been assigned to another Judge.



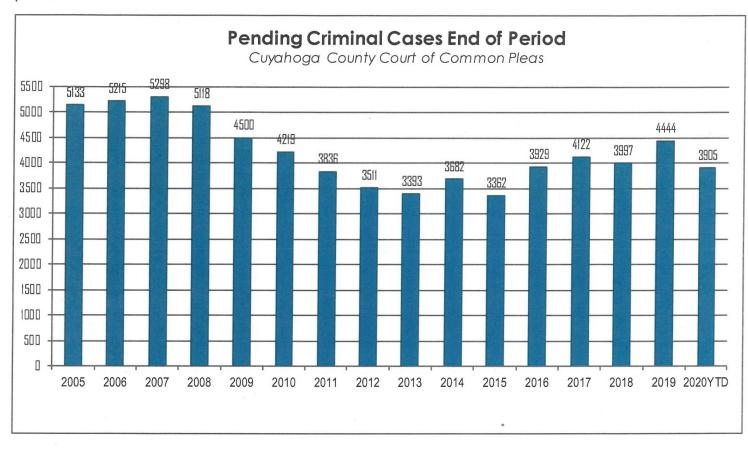
Yearly Criminal Terminations

The following chart represents cases that have been terminated by the court from 2005 – June 2020. These cases have been terminated either by trial; plea, dismissal or a defendant is unavailable for trial or sentencing.



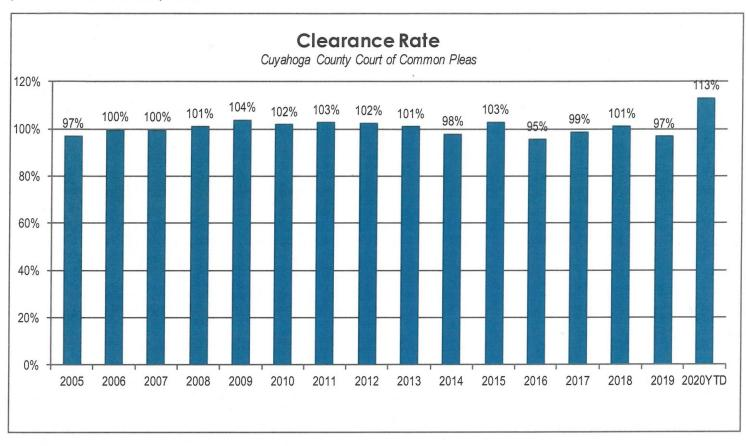
Pending Criminal Cases End of Period

The following chart represents the total number of cases pending at the end of the reporting period from 2005 – June 2020. Pending criminal cases at the end of the period is determined by adding the total number of pending cases at the beginning of the reporting period, and all newly filed, reactivated and transferred in cases. The total number of cases terminated in the period is subtracted from the sum total pending at the beginning of the period to give the value pending at the end of the period.



Clearance Rate

The Clearance Rate is the total number of outgoing cases as a percentage of the number of incoming cases. Clearance rate measures whether the court is keeping up with its incoming caseload. If cases are not disposed in a timely manner, a backlog of cases awaiting disposition will grow. A Clearance Rate of 100% indicates that at least as many cases have been filed, reopened, or reactivated in a period have been disposed.



Arrest to Disposition Timeline

Arrest to disposition timeline is a method to measure how felony cases flow through the Cuyahoga County Criminal Justice System. By capturing how long a case takes to move from stage to stage, we can examine where problems may exist and where potential improvements in case processing can be made.

The source data was extracted from the Cuyahoga County Court of Common Pleas Case Management System. The overall population of sample data was based on cases terminated in a given month excluding cases that have gone through diversion programs. A case is defined as a defendant and all charges involved in a single incident. The period for the extracted data is from June 2020.

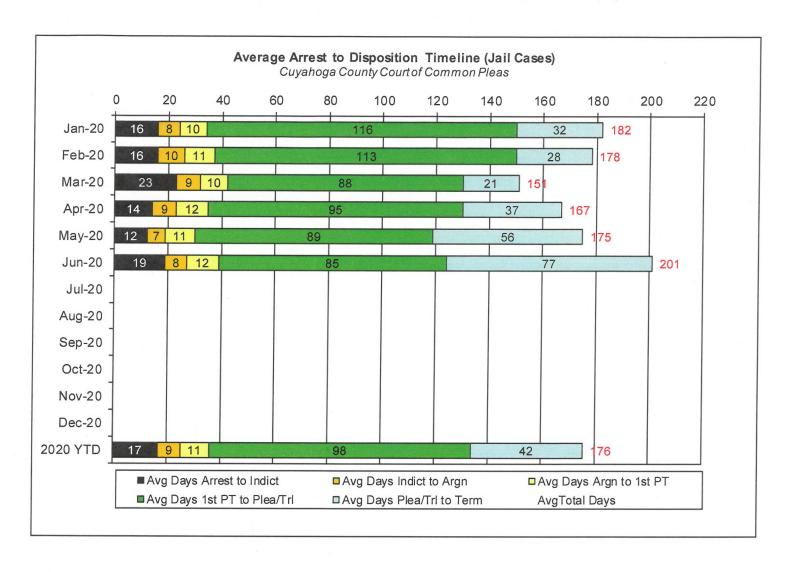
The stages examined were:

Arrest to Indictment
Indictment to Arraignment
Arraignment to 1st Pre-Trial
1st Pre-Trial to Plea/Trial
Plea/Trial to Termination

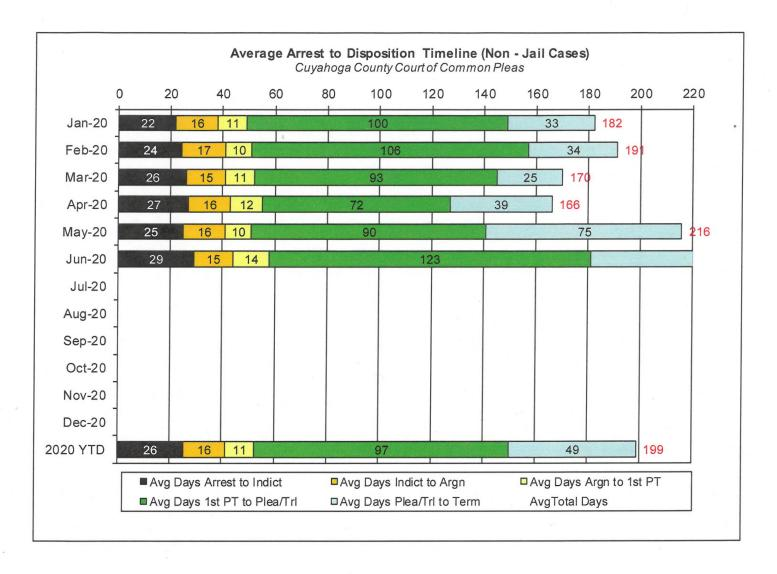
Due to the fact that each case may or may not have all of the stage date elements, a method to arrive at stage averages was applied. For a case to be included in the average for a stage there would need to be both dates for the given stage. A case would be included in the Arrest to Indictment stage if both arrest date and indictment date were available. This method was applied to each of the five stages. Next we calculated the total number of cases that met the date criteria for each of the ranges and also the total number of days between each date. To arrive at an average, the total number of days for each case in each range was calculated and divided by the total number of cases that met the date criteria. If a case had a time period or periods where the defendant was capiased or referred to the Psych Clinic, that amount of time was subtracted from the appropriate range. For re-indicted cases, the original arrest date is used.

The following three charts are for Jail, Non-Jail and combined Jail and Non-Jail cases. Jail and Non-Jail cases are defined by the posting of bond prior to plea or trial.

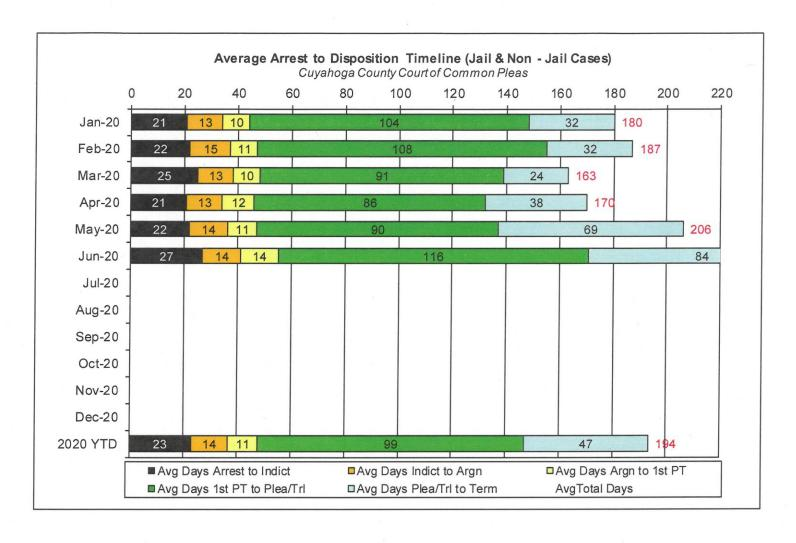
Average Arrest to Disposition Timeline (Jail Cases)



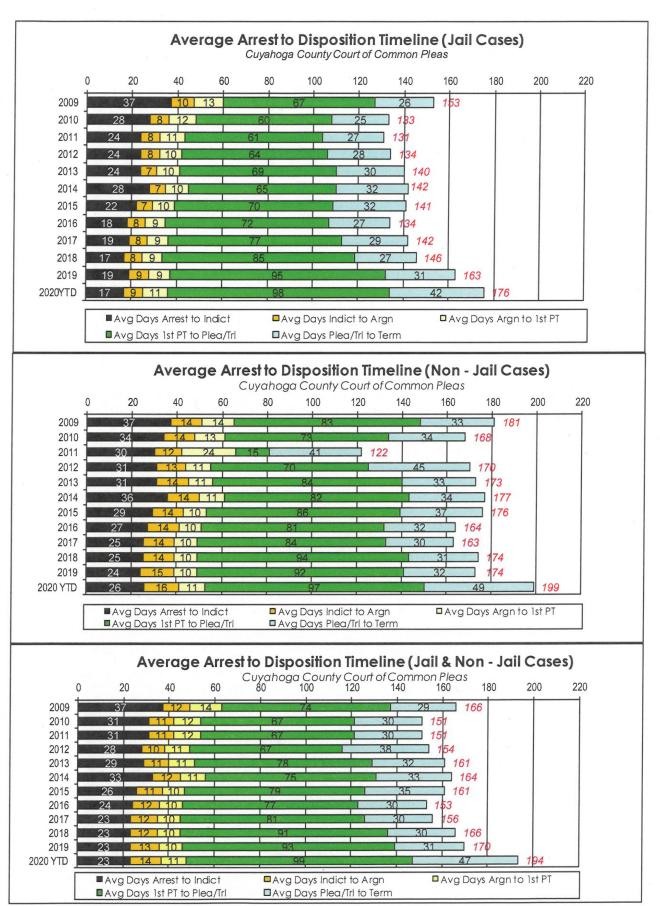
Average Arrest to Disposition Timeline (Non-Jail Cases)



Average Arrest to Disposition Timeline (Jail and Non-Jail Cases)

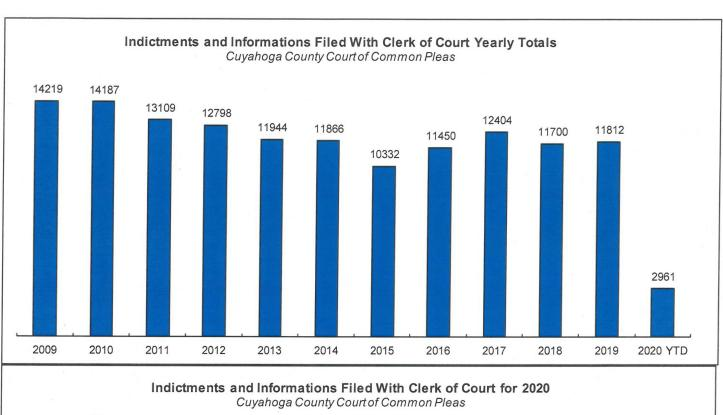


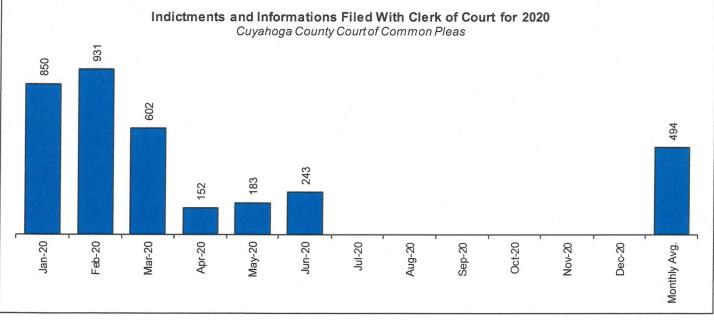
Yearly Average Arrest to Disposition Timeline



Indictments and Informations Filed With the Clerk of Courts

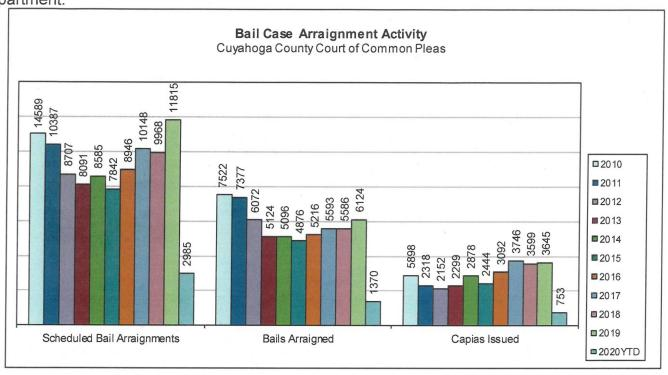
The following charts are reflective of Indictments and Informations filed with the Criminal Clerk of Courts from 2000. The source for this information was the Criminal Clerk's Office.

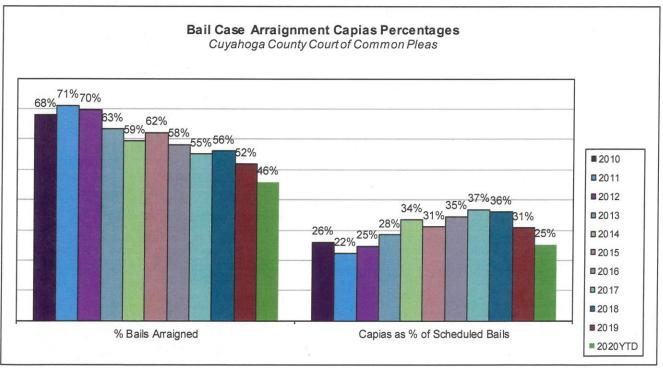




Bail Case Arraignment Activity

The following charts are reflective of arraignment activity where the defendant was not incarcerated at the time of arraignment. The source for this information was the Criminal Records Department.

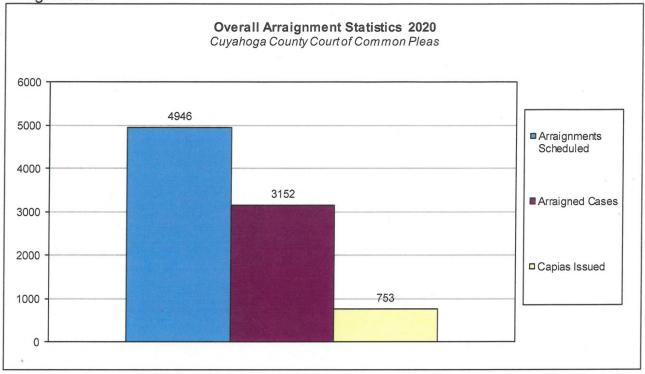


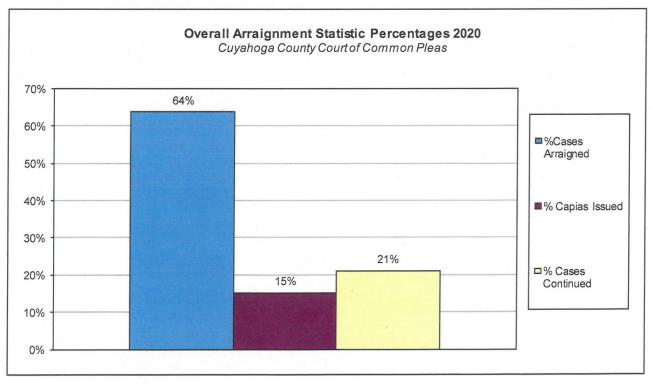


Overall Arraignment Statistics

The arraignment statistics were provided by the Criminal Records Department. They are provided to give a representation of arraignment activity in the Court in 2020. These statistics include jail and non

- jail arraignments.



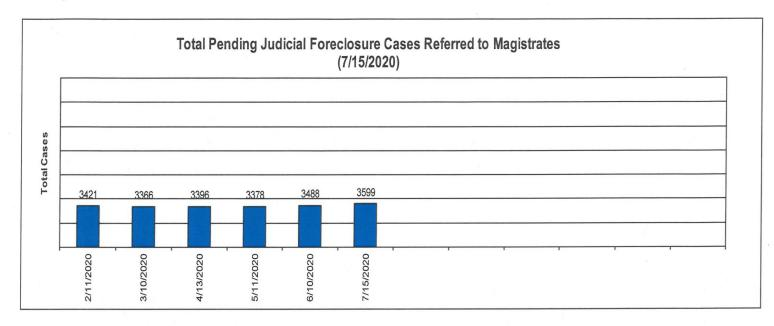


Judicial Foreclosure Statistics

¹ For clarification purposes, Foreclosure cases in this report are identified as Judicial Foreclosure filings (filing codes 1460 (Foreclosure Marsh. Of Lien), 1465(Tax Lien), 1466 (Tax Certificate), 1470 (Quiet Title), and 1480 (Partition)). These cases are different from Board of Revision Foreclosures, which are not reported here.

Total Pending Judicial Foreclosure Cases Referred to Magistrates

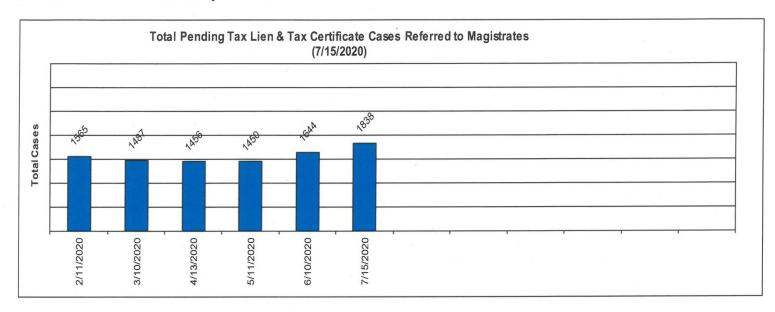
The following chart is a display of the total number of pending Judicial Foreclosure cases referred to the Magistrates on specific dates. The table below shows the number of these cases pending from each year since 2005.



	As of:	2/11/2020	3/10/2020	4/13/2020	5/11/2020	6/10/2020	7/15/2020			
Year										
2011		1	1	1	1	1	1			
2012		1	1	1	1	1	1			
2013		1	1	1	1	2	3			
2014		7	7	7	7	7	7			
2015		11	9	9	9	10	11			
2016		13	13	13	13	12	11			
2017		25	22	22	21	22	23			
2018		181	148	142	137	130	123			
2019		2670	2285	2149	2114	1957	1800			
2020		511	879	1051	1074	1346	1619			
Total		3421	3366	3396	3378	3488	3599			

Total Pending Tax Lien & Certificate Cases Referred to Magistrates

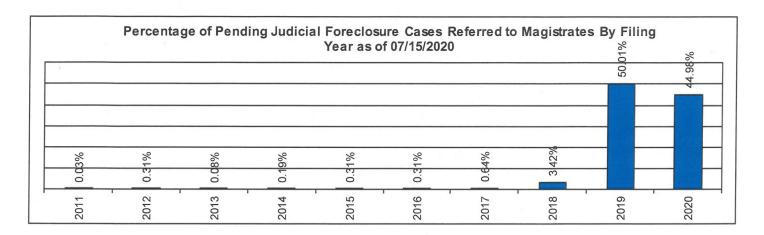
The following chart is a display of the number of pending tax Judicial Foreclosure cases referred to the Magistrates on specific dates. The table below shows the number of pending tax Judicial Foreclosure cases in each year since 2005.



	As of:	2/11/2020	3/10/2020	4/13/2020	5/11/2020	6/10/2020	7/15/2020				
Year											
2010							1				
2011		1	1	1	1	1	1				
2012		1	1	1	1	1	1			4	
2013		1	- 1	1	1	2	3				
2014		2	2	2	2	3	3				
2015		4	4	4	4	5	6				
2016		2	2	2	2	2	1				
2017		3	2	2	2	2	3				
2018		64	50	50	50	47	43				
2019		1350	1147	1069	1063	988	913				
2020		137	277	324	324	593	863				
Total		1565	1487	1456	1450	1644	1838				

Percentage of Pending Judicial Foreclosure Cases By Filing Year

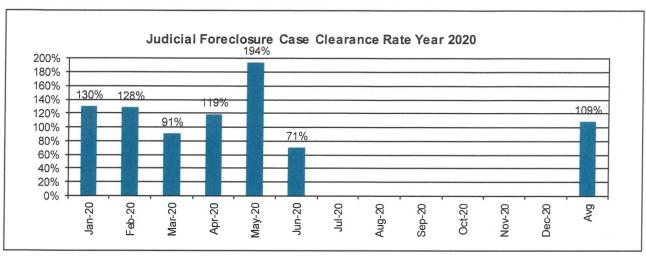
The following chart is a representation of the total number of pending Judicial Foreclosure cases by filing year expressed as a percentage on a specific date. The table below is the supporting data for this chart.

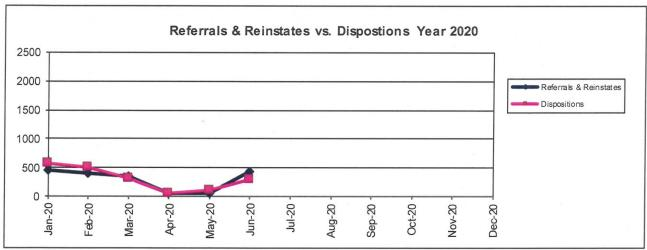


	As of:	7/15/2020	% of Total
Year			
2011		1	0.03%
2012		1	0.31%
2013		3	0.08%
2014		7	0.19%
2015		11	0.31%
2016		11	0.31%
2017		23	0.64%
2018		123	3.42%
2019		1800	50.01%
2020		1619	44.98%
Total		3599	100.00%

Judicial Foreclosure Clearance Rate Year 2020

The Clearance Rate is the number of outgoing cases as a percentage of the number of incoming cases. Clearance rate measures whether the court is keeping up with its incoming caseload. If cases are not disposed in a timely manner, a backlog of cases awaiting disposition will grow. A Clearance Rate of 100% indicates that at least as many cases as have been filed, reopened, or reactivated in a period have been disposed.

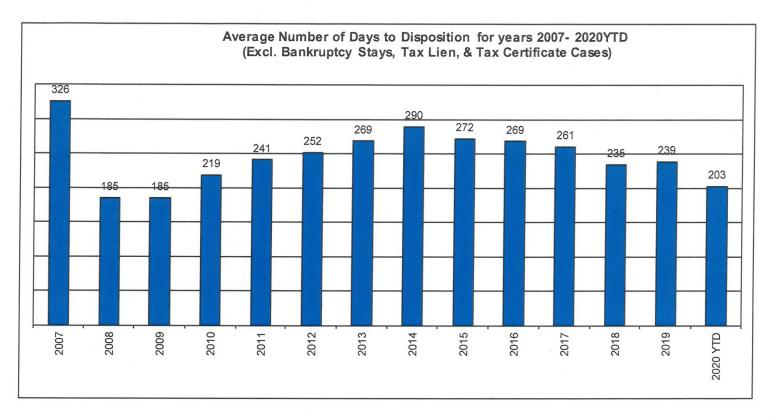


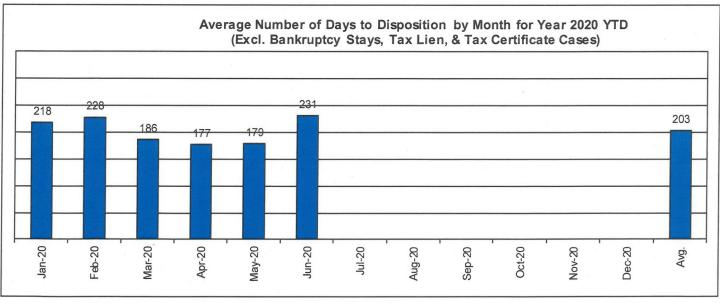


	Referrals &		Clearance
	Reinstates	Dispositions	Rate
Jan-20	449	583	130%
Feb-20	398	511	128%
Mar-20	354	321	91%
Apr-20	53	63	119%
May-20	54	105	194%
Jun-20	429	303	71%
Jul-20			+
Aug-20			
Sep-20			
Oct-20			
Nov-20			
Dec-20	7		
Avg	290	314	109%
Total	1737	1886	

Avg. Number of Days to Disp. (Excl. Bank. Stays & Tax Lien & Tax Cert.)

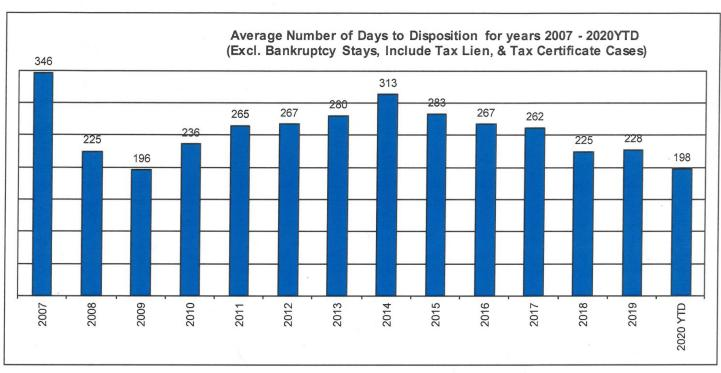
The average number of days to disposition is the number of days from filing to a final disposition entry being filed with the Clerk of Court. The data sample is based on all judicial foreclosure cases terminated by decree or dismissal (cases terminated by bankruptcy are not included) in a month. Each case is examined to determine the number of days between filing and termination with the periods that a case may have been in bankruptcy subtracted. Adding the total days of all of the cases minus bankruptcy periods and dividing by the total number of cases calculates the average. In the following chart, tax judicial foreclosure cases are excluded.

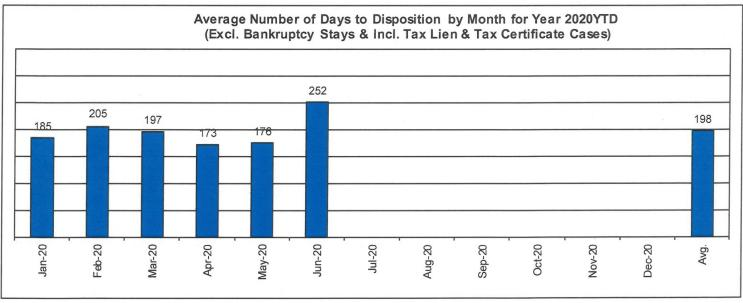




Avg. Number of Days to Disp. (Excl. Bank. Stays & Incl. Tax Lien & Tax Cert.)

The average number of days to disposition is the number of days from filing to a final disposition entry being filed with the Clerk of Court. The data sample is based on all Judicial Foreclosure cases terminated by decree or dismissal (cases terminated by bankruptcy are not included) in a month. Each case is examined to determine the number of days between filing and termination with the periods that a case may have been in bankruptcy subtracted. Adding the total days of all of the cases minus bankruptcy periods and dividing by the total number of cases calculates the average. In the following chart, all types of Judicial Foreclosure cases are included.

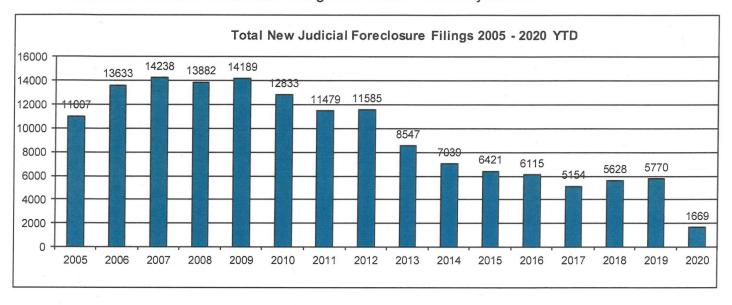




Total New Judicial Foreclosure Filings

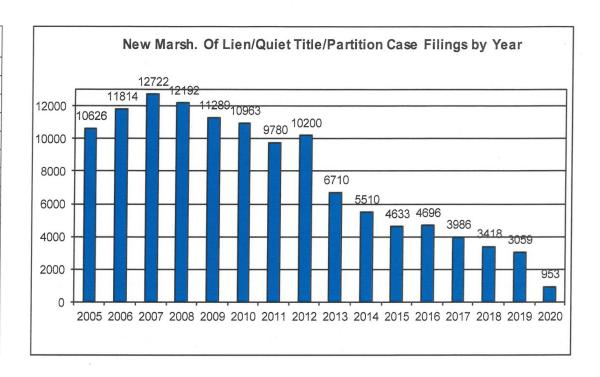
The following charts are provided as a historical view of new judicial foreclosure filings.

- 1. Total New Judicial Foreclosure Filings from 2000 2020 by year
- 2. Total New Marsh of Lien/Quiet Title/Partition Filings from 2005 2020 by month
- 3. Total New Tax Lien & Tax Certificate Filings for 2005 2020 by month
- 4. Total New Judicial Foreclosure Filings from 2005 2020 by month

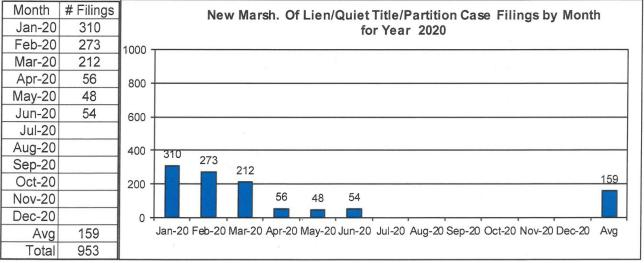


New Marsh of Lien/Quiet Title/Partition Case Filings for Years 2005 - 2020 YTD

#
Filings
10626
11814
12722
12192
11289
10963
9780
10200
6710
5510
4633
4696
3986
3418
3059
953

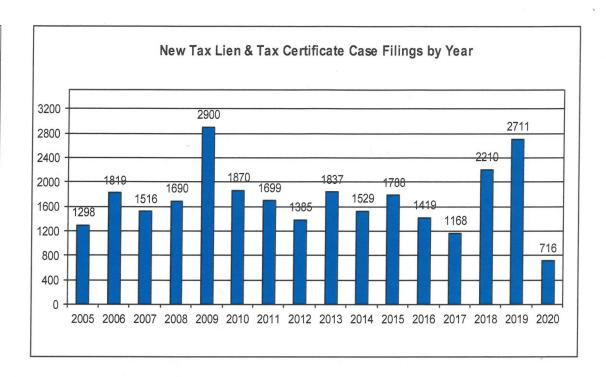


New Marsh of Lien/Quiet Title/Partition Case Filings by month for 2020 YTD

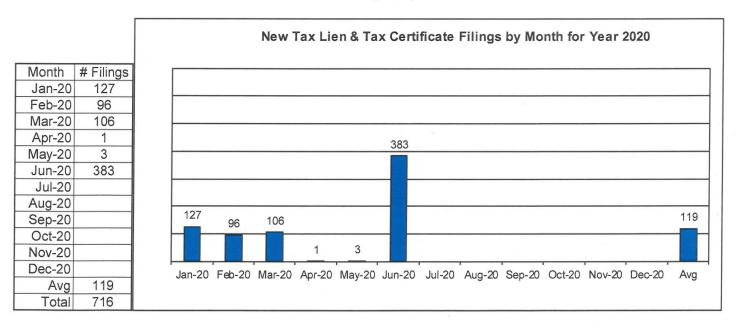


New Tax Lien & Certificate Filings for Years 2005 - 2020 YTD

li Nasaanin	
	#
Year	Filings
2005	1298
2006	1819
2007	1516
2008	1690
2009	2900
2010	1870
2011	1699
2012	1385
2013	1837
2014	1529
2015	1788
2016	1419
2017	1168
2018	2210
2019	2711
2020	716

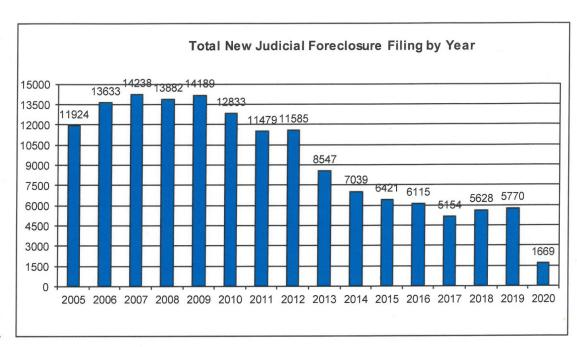


New Tax Lien & Certificate Filings by Month for Year 2020 YTD

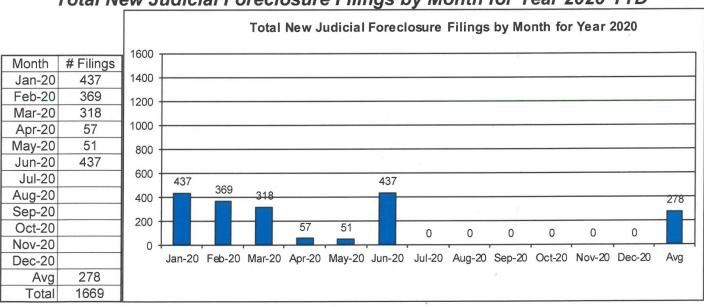


Total New Judicial Foreclosure Filings Years 2005 – 2020 YTD

Year	# Filings		
2005	11924		
2006	13633		
2007	14238		
2008	13882		
2009	14189		
2010	12833		
2011	11479		
2012	11585		
2013	8547		
2014	7039		
2015	6421		
2016	6115		
2017	5154		
2018	5628		
2019	5770		
2020YTD	1669		



Total New Judicial Foreclosure Filings by Month for Year 2020 YTD



Magistrate's Monthly Reports

The Magistrates' Monthly Report consists of 5 reports. Below is a description of each.

Magistrate's Monthly Supplemental Journal Entry Report (R415)

Retrieves total number of supplemental entries and Decrees of Confirmation of Sheriff's sale created during a specific period. A supplemental entry is any journal created by a magistrate, which does not close out a case. For example, any magistrate's order (MG) setting a hearing, any journal entry (JE) ruling on a motion, journals confirming Sheriff's sales, etc.).

Magistrate's Full Disposition Count by Magistrate Report (R413)

Retrieves total number of cases disposed of during a specific period. The dispositions are grouped by Magistrate and then broken down by the type of disposition (i. e. Default, Dismissed with Prejudice, Dismissed without Prejudice, etc.) This report can be printed three different ways. Including tax cases (Full Dispositions), excluding tax cases (Non-Tax Dispositions), and Tax cases only (Tax Dispositions).

Magistrate's Monthly Cases Referred/Reinstated Report (R418)

Retrieves newly filed cases referred to the Magistrates Dept. and cases previously disposed by the Magistrates Dept. that are reinstated and re-referred to the magistrates. The cases are separated by Tax (filing code 1465; Tax Judicial Foreclosure & 1466; Tax Certificate Judicial Foreclosure) and Non-Tax (1460; Judicial Foreclosure Marsh. Of Lien, 1480; Partition, 1470; Quiet Title, misc. (i. e. 1391; Contract Other, etc.).

Magistrate's Monthly Hearing Totals Report (R3146)

Retrieves total number of hearings held during one month. The hearings are grouped by Magistrate and then broken down by what type hearing was held (i. e. Default, Pretrial, etc.).

Magistrate's Monthly Case Load Report (R3147)

Retrieves individual caseload totals for individual magistrates during a specific period. The cases are grouped by magistrate and then broken down by case type (i. e. tax judicial foreclosure, tax certificate judicial foreclosure and non-tax judicial foreclosure).

DATE: 07/15/2020 TIME: 8:04 AM OFFICE OF THE MAGISTRATES
MAGISTRATE'S MONTHLY SUPPLEMENTALS BY CASE
REPORTING PERIOD: JUNE 2020

PAGE: 1 CMSR415D

SUPPLEMENTALS		
AUGUSTYN		269
BAKER		172
BUCHA		154
DAY		267
DYKE		211
GONZALEZ		0
GOZELANCZYK		178
HIPPLEY		0
JACKSON		300
JACKSON		137
KLEIN		154
LUCAS		66
LUNSFORD		313
WEISS		182
UNACCOUNTED	FOR	0
	TOTAL	2403
CONFIRMATIONS	TOTAL	0

OFFICE OF THE MAGISTRATES Full Disposition Count by Magistrate REPORTING PERIOD: FROM 06/01/2020 TO 06/30/2020

PAGE: 1 CMSR413

MagID	Dispose Type	Tax Cert.	Tax Treas.	Total
KCA	Bank Def Dism Ref. Vacate Court Trial	0 3 0 0 0	0 0 0 0 0	1 6 18 0 0 22
MAG'S T		3	19	<u>47</u>
GDB	Bank Def Dism Ref. Vacate Court Trial Other OTAL	1 3 2 0 0 0 0	0 0 1 0 0 28 29	3 9 14 0 0 35 <u>61</u>
SMB	Bank Def Dism Ref. Vacate Court Trial Other	0 0 0 0 0 0	0 0 0 0 0 0 3 3	0 9 0 0 3 12
CED MAG'S TO	Bank Def Dism Ref. Vacate Court Trial Other	0 0 0 0 0 0	0 0 1 0 0 1 2	1 1 8 0 0 2 12
JTD	Bank Def Dism Ref. Vacate Court Trial Other	0 0 1 0 0 0	0 0 1 0 0 9	0 11 19 0 0 9 39
BSG MAG'S TO	Bank Def Dism Ref. Vacate Court Trial Other	0 0 0 0 0	0 0 1 0 0 0 2 3	0 0 6 0 0 3 9
ARJ MAG'S TO	Bank Def Dism Ref. Vacate Court Trial Other)TAL	0 1 1 0 0 0 0	1 0 0 0 0 0 5 6	1 1 17 0 0 8 27
JLJ	Bank Def Dism	0 0 0	0 0 0	1 1 8

DATE: 07/15/2020

TIME: 8:05 AM

© PROWARE 1997 - 2020

Decrees	160
Defaults	48
Other	112
Court Trial	0
Dismissals	132
Bankruptcy	11
Ref. Vacated	0
Grand Total	303

OFFICE OF THE MAGISTRATES

Full Disposition Count by Magistrate
REPORTING PERIOD: FROM 06/01/2020 TO 06/30/2020

PAGE: 2 CMSR413

DATE: 07/15/2020 TIME: 8:05 AM

MagID	Dispose Type	Tax Cert.	Tax Treas.	Total
	Ref. Vacate	0	0	0
	Court Trial	0	0	0
	Other	0	5	5
MAG'S		0	5	<u>15</u>
- Mic 5	TOTAL .			
MK				
	Bank	0	0	0
	Def	1	0	3
	Dism	0	1	6
	Ref. Vacate	0	0	0
	Court Trial	0	0	0
	Other	0	7	7
MAG'S	<u>FOTAL</u>	-1	8	<u>16</u>
PL				
	Bank	0	0	2
	Def	0	0	0
	Dism	0	0	5
	Ref. Vacate	0	0	0
	Court Trial	0	0	0
	Other	0	0	1
MAG'S T	TOTAL	0	0	8
GL				
GL.	Bank	0	0	1
	Def	Ö	Ö	0
	Dism	0	2	12
	Ref. Vacate	Ö	0	0
	Court Trial	0	0	0
	Other	0	Ö	0
MAG'S 7		ő	2	13
MAGSI	OTAL			
CW				
	Bank	0	0	1
	Def	4	0	16
	Dism	0	0	10
	Ref. Vacate	0	0	0
	Court Trial	0	0	0
	Other	2	14	17
MAG'S T	OTAL	6	14	<u>44</u>

DATE: 07/15/2020 **TIME:** 08:05 AM

OFFICE OF THE MAGISTRATES
MAGISTRATE'S MONTHLY REF/REIN CASES
FROM 06/01/2020 TO 06/30/2020

CMSR418

MAGISTRATE		NEW REFE	RRALS			REINSTA	TED	
	Tax Treas.	Tax Cert.	Non-Tax	Total	Tax Treas.	Tax Cert.	Non-Tax	Total
AUGUSTYN/KEVIN/C	17	0	7	24	0	0	2	2
BAKER/GAIL/D	15	0	17	32	0	0	0	0
BUCHA/STEPHEN/M	35	0	7	42	0	1	1	2
DAY/CHRISTOPHER/E	25	3	10	38	0	0	0	0
DYKE/JOHN/T	27	0	4	31	0	0	0	0
GOZELANCZYK/BRIAN/S	28	1	5	34	0	0	0	0
JACKSON/AMY/R	29	0	7	36	2	1	2	5
JACKSON/JIM/L	32	0	4	36	2	0	0	2
KLEIN/MONICA/	25	0	3	28	0	0	1	1
LUCAS/PAUL/	26	0	3	29	1	0	0	1
LUNSFORD/GINA/	36	1	5	42	0	1	0	1
WEISS/CAROL/	33	1	7	41	1	0	1	2
TOTAL	328	6	79	413	6	3	7	16

COMBINED TOTAL

429

DATE: 07/15/2020 TIME: 08:05 AM

OFFICE OF THE MAGISTRATES MAG MONTHLY HEARING TOTALS Reporting Period: June 2020

PAGE: 1 CMSR3146

Monthly Hearing Total 229

AUGUSTYN Default Hearings Tax Hearings	0 0
Pretrials	29
TOTAL:	29
BAKER Default Hearings	0
Tax Hearings Pretrials	0
TOTAL:	1
BUCHA	
Default Hearings	0
Tax Hearings Pretrials	0 15
TOTAL:	15
DAY	
Default Hearings	0
Tax Hearings	0
Pretrials	12
TOTAL:	12
DYKE Defends Hansings	1
Default Hearings Tax Hearings	1 5
Pretrials	40
TOTAL:	46
GOZELANCZYK	
Default Hearings	0
Tax Hearings	0
Pretrials	
TOTAL:	29
JACKSON	0
Default Hearings Tax Hearings	0
Pretrials	9
TOTAL:	9
JACKSON	
Default Hearings	0
Tax Hearings Pretrials	2 22
TOTAL:	24
	24
KLEIN Default Hearings	0
Tax Hearings	0
Pretrials	17
TOTAL:	17
LUCAS	
Default Hearings Tax Hearings	0
Pretrials	7

DATE: 07/15/2020 TIME: 08:05 AM OFFICE OF THE MAGISTRATES MAG MONTHLY HEARING TOTALS Reporting Period: June 2020

PAGE: 2 CMSR3146

TOTAL:	7
LUNSFORD	
Default Hearings	1
Tax Hearings	0
Pretrials	21
TOTAL:	22
WEISS	
Default Hearings	0
Tax Hearings	0
Pretrials	18
TOTAL:	18

DATE: 07/15/2020 TIME: 8:05 AM Office of the Magistrates Magistrate's Monthly Case Load MONTH: JUNE 2020 PAGE: 1 CMSR3147

Magistrate Name	Non Tax Total	Tax Cert.	Tax Treas.	Total Tax	Total Cases
AUGUSTYN	86	2	83	85	171
BAKER	143	8	122	130	273
BUCHA	92	5	93	98	190
DAY	142	14	91	105	247
DYKE	107	3	90	93	200
GOZELANCZYK	230	4	178	182	412
ACKSON	193	7	152	159	352
ACKSON	148	7	129	136	284
LEIN	141	8	121	129	270
UCAS	215	10	221	231	446
UNSFORD	182	6	175	181	363
VEISS	145	11	120	131	276
Non	Tax Total: 1824 Cer	rt.Tax Total: 85 Tax	Treas. Total: 1575 Tot	al Tax: 1660 Tota	1 Cases: 3484

Report CMSR1062 - Judicial Foreclosure Statistics by Judge

Report CMSR1062 provides a list of judicial foreclosure case activity for each Judge. The report identifies how many cases were pending at the beginning of the period. The new cases filed and cases that were transferred in or reactivated are added to the number pending at the beginning of the period. It then shows the type and number of terminations for the period. The total terminations are subtracted from the total pending which provides the pending at the end of the period.

DATE: 07/15/2020 TIME: 08:02 AM Foreclosure Statistics by Judge

Reporting Period: June 2020

PAGE: 1 CMSR1062

Judge						
AMBROSE, DICK						-
Pending at Beg of Period 73		New Cases Filed 14	Cases Tra	insferred In / Reacti 2	vated	Total 89
Terminations	D 6 1	D 07 - 1	G m: 1	D' '	0.1	TD + 1
Bankruptcy 1	Default 0	RefVacated 0	Court Trial 0	Dismiss 3	Other 2	Total 6
				T . 1 D . 1'	E 1 CD '-1	02
				Total Pending at	End of Period	83
CALABRESE, DEENA R		New Cases Filed	Casas Tua	and and In / Donotic	d	Total
Pending at Beg of Period 92		New Cases Filed	Cases Ira	nsferred In / Reactive 2	valed	Total 109
Terminations	Defende	D-6Vt-d	Court Trial	Diamina	Othor	Total
Bankruptcy 0	Default 2	RefVacated 0	Court Trial 0	Dismiss 2	Other 4	Total 8
				Total Danding at	End of Donied	101
				Total Pending at	End of Period	101
CALABRESE, J. PHILIP Pending at Beg of Period		New Cases Filed	Casas Tra	nsferred In / Reactiv	rated	Total
135		New Cases Filed	Cases Ira	nsterred in / Reactiv	valed	149
Terminations	Dofovlt	RefVacated	Court Trial	Diamias	Othor	Total
Bankruptcy 1	Default 0	Rei vacated 0	0	Dismiss 1	Other 1	3
				Total Pending at 1	End of Pariod	146
				Total I cliding at	End of Teriod	140
CLANCY, MAUREEN Pending at Beg of Period		New Cases Filed	Cases Trai	nsferred In / Reactiv	vated	Total
90		11	Cases IIai	2	acc	103
Terminations Bankruptcy	Default	RefVacated	Court Trial	Dismiss	Other	Total
Dankruptey 0	0	0	0	1	0	1
				Total Pending at I	End of Period	102
				Total I chang at I	Shu of Ferrou	102
COLLIER-WILLIAMS, CASSANDRA Pending at Beg of Period		New Cases Filed	Cases Tran	Total		
78		13	Cuses IIII	1		92
Terminations Bankruptcy	Default	RefVacated	Court Trial	Dismiss	Other	Total
0	6	0	0	2	5	13
				Total Pending at I	End of Period	79
CORRIGANI PRIMA						
CORRIGAN, BRIAN J Pending at Beg of Period		New Cases Filed	Cases Tran	nsferred In / Reactiv	ated	Total
125		19		0		144
Terminations Bankruptcy	Default	RefVacated	Court Trial	Dismiss	Other	Total
0	0	0	0	6	1	7
				Total Pending at E	End of Period	137
CODDICANI DETED I						
CORRIGAN, PETER J Pending at Beg of Period		New Cases Filed	Cases Tran	sferred In / Reactive	ated	Total
67		7		1		75
Terminations Bankruptcy	Default	RefVacated	Court Trial	Dismiss	Other	Total
0	2	0	0	3	3	8

DATE: 07/15/2020 TIME: 08:02 AM Foreclosure Statistics by Judge Reporting Period: June 2020

PAGE: 2 CMSR1062

Judge Pending at Beg of Period New Cases Filed Cases Transferred In / Reactivated Total 13 Terminations Default RefVacated Court Trial Other Total **Dismiss** Bankruptcy 5 79 Total Pending at End of Period GALL, STEVEN E Pending at Beg of Period New Cases Filed Cases Transferred In / Reactivated Total 95 Terminations Other Bankruptcy Default RefVacated Court Trial Dismiss Total 11 Total Pending at End of Period GALLAGHER, HOLLIE L Pending at Beg of Period New Cases Filed Cases Transferred In / Reactivated Total 90 14 Terminations Bankruptcy Default RefVacated Court Trial Dismiss Other Total 3 Total Pending at End of Period 87 GALLAGHER, KELLY ANN Cases Transferred In / Reactivated Pending at Beg of Period New Cases Filed Total 131 121 Terminations Bankruptcy Default RefVacated Court Trial **Dismiss** Other Total 2 0 Total Pending at End of Period 129 GALLAGHER, SHANNON M Pending at Beg of Period New Cases Filed Cases Transferred In / Reactivated Total 162 Terminations Default RefVacated Court Trial Dismiss Other Total Bankruptcy 0 3 159 Total Pending at End of Period GAUL, DANIEL Pending at Beg of Period New Cases Filed Cases Transferred In / Reactivated Total 15 114 Terminations Default RefVacated Court Trial **Dismiss** Other Total Bankruptcy 3 Total Pending at End of Period 111 HAGAN, EMILY Cases Transferred In / Reactivated Pending at Beg of Period New Cases Filed Total 107 Terminations Bankruptcy Default Court Trial Other Total RefVacated Dismiss 0 4 Total Pending at End of Period 103

JONES, WANDA C

DATE: 07/15/2020 TIME: 08:02 AM Foreclosure Statistics by Judge

Reporting Period: June 2020

PAGE: 3 CMSR1062

Judge										
Pending Terminations	at Beg of Period 105		New Cases Filed 13	Cases Tra	ansferred In / Reactiv	vated	Total			
Terminations	Bankruptcy 2	Default 1	RefVacated 0	Court Trial 0	Dismiss 2	Other 12	Total			
					Total Pending at 1	End of Period	101			
KILBANE, ASHLEY Pending Terminations	at Beg of Period 109		New Cases Filed 14	Cases Tra	ensferred In / Reactiv	vated	Total 123			
Terrimations	Bankruptcy 0	Default 0	RefVacated 0	Court Trial 0	Dismiss 0	Other 1	Total			
					Total Pending at I	End of Period	122			
MATIA, DAVID T Pending a	at Beg of Period 102]	New Cases Filed 9	Cases Tra	rated	Total 112				
	Bankruptcy 0	Default 1	RefVacated 0	Court Trial 0	Dismiss 5	Other 14	Total 20			
					Total Pending at E	End of Period	92			
MCCLELLAND, ROBERT C Pending at Beg of Period 98		1	New Cases Filed	Cases Trai	Cases Transferred In / Reactivated 2					
Terminations	Bankruptcy 1	Default 6	RefVacated 0	Court Trial 0	Dismiss 7	Other 10	Total 24			
					Total Pending at E	and of Period	89			
	Y at Beg of Period 95	7	New Cases Filed	Cases Tran	Total 106					
Terminations	Bankruptcy 0	Default 0	RefVacated 0	Court Trial 0	Dismiss 9	Other 12	Total 21			
					Total Pending at E	nd of Period	85			
	R t Beg of Period 110	1	New Cases Filed	Cases Tran	nsferred In / Reactive	ated	Total 123			
Terminations	Bankruptcy 1	Default 4	RefVacated 0	Court Trial 0	Dismiss 7	Other 7	Total 19			
					Total Pending at E	nd of Period	104			
	t Beg of Period 115	N	lew Cases Filed 20	Cases Tran	ited	Total 135				
Terminations	Bankruptcy	Default 0	RefVacated 0	Court Trial	Dismiss 5	Other 0	Total 6			
					Total Pending at En	I CD : I	129			

MIDAY, SHERRIE

DATE: 07/15/2020 TIME: 08:02 AM Foreclosure Statistics by Judge

Reporting Period: June 2020

PAGE: 4 CMSR1062

Judge										
Pending at Be	g of Period 103		New Cases Filed	Cases Tra	insferred In / Reactiv	rated	Total 115			
Terminations I	Bankruptcy 0	Default 1	RefVacated 0	Court Trial 0	Dismiss 4	Other 4	Total 9			
					Total Pending at I	End of Period	106			
O'DONNELL, JOHN P Pending at Be	g of Period 77		New Cases Filed 10	Cases Tra	nsferred In / Reactiv 0	ated	Total 87			
Terminations E	Bankruptcy 0	Default 1	RefVacated 0	Court Trial 0	Dismiss 3	Other 0	Total 4			
					End of Period	83				
RUSSO, JOHN J Pending at Beg Terminations	g of Period 61		New Cases Filed Cases Transferred In / Reactivated 23 0				Total 84			
	Bankruptcy 0	Default 0	RefVacated 0	Court Trial 0	Dismiss 2	Other 8	Total 10			
					Total Pending at E	and of Period	74			
RUSSO, JOSEPH D Pending at Beg of Period 85		1	New Cases Filed 9	Cases Tran	Cases Transferred In / Reactivated 0					
Terminations B	ankruptcy 0	Default 0	RefVacated 0	Court Trial 0	Dismiss 3	Other 2	Total 5			
					Total Pending at E	nd of Period	89			
RUSSO, MICHAEL J Pending at Beg	g of Period 111	1	New Cases Filed	Cases Tran	nsferred In / Reactive 2	ated	Total 128			
Terminations B	ankruptcy 1	Default 0	RefVacated 0	Court Trial 0	Dismiss 6	Other 1	Total 8			
					Total Pending at E	nd of Period	120			
RUSSO, NANCY MARGARE Pending at Beg		1	New Cases Filed	Cases Tran	asferred In / Reactiva 2	ited	Total 68			
Terminations B	ankruptcy 0	Default 5	RefVacated 0	Court Trial 0	Dismiss 14	Other 0	Total 19			
					Total Pending at En	nd of Period	49			
SAFFOLD, SHIRLEY STRICK Pending at Beg		N	lew Cases Filed 12	Cases Tran	ted	Total 123				
Terminations B	ankruptcy 1	Default 7	RefVacated 0	Court Trial	Dismiss 8	Other 9	Total 25			
					Total Pending at En	nd of Period	98			

DATE: 07/15/2020 TIME: 08:02 AM Foreclosure Statistics by Judge

Reporting Period: June 2020

PAGE: 5 CMSR1062

Judge									
Pending at Beg of Period 138		New Cases Filed 12	Cases Tra	nsferred In / Reactiv	rated	Total 150			
Terminations Bankruptcy 0	Default 0	RefVacated 0	Court Trial	Dismiss 2	Other 0	Total 2			
				Total Pending at I	End of Period	148			
SHEEHAN, BRENDAN J Pending at Beg of Period 69		New Cases Filed 0	Cases Tra	ated	Total 69				
Terminations Bankruptcy 0	Default 1	RefVacated 0	Court Trial 0	Dismiss 0	Other 3	Total 4			
				Total Pending at E	End of Period	65			
SUTULA, JOHN D Pending at Beg of Period 152		New Cases Filed 18	Cases Tra	Cases Transferred In / Reactivated 0					
Terminations Bankruptcy 0	Default 0	RefVacated 0	Court Trial 0	Dismiss 6	Other 1	Total 7			
				Total Pending at E	and of Period	163			
SUTULA, KATHLEEN ANN Pending at Beg of Period 92		New Cases Filed	Cases Trai	ated	Total 102				
Terminations Bankruptcy 0	Default 4	RefVacated 0	Court Trial 0	Dismiss 2	Other 6	Total 12			
				Total Pending at E	nd of Period	90			
SYNENBERG, JOAN Pending at Beg of Period 105		New Cases Filed 16	Cases Tran	nsferred In / Reactive	ated	Total 122			
Terminations Bankruptcy 0	Default 0	RefVacated 0	Court Trial 0	Dismiss 7	Other 3	Total 10			
				Total Pending at E	nd of Period	112			
TURNER, DEBORAH M Pending at Beg of Period 131		New Cases Filed	Cases Tran	Cases Transferred In / Reactivated 4					
Terminations Bankruptcy 0	Default 1	RefVacated 0	Court Trial 0	Dismiss 7	Other 4	Total 12			
				Total Pending at E	nd of Period	136			

Monthly Summary

MONTHLY SUMMARY June 2020

TRIALS

		AS	SIGN	ED		JU	RY	C	OUR	T			PEND	ING		+
NAME	PEND	CV	CR	TOT	CV	CR	TOT	CV	CR	TOT	DISP	CV	FR	CR	TOT	-
Dick Ambrose	468	49	10	59	0	1	1	0	0	0	53	258	83	133	474	- 6
Deena R. Calabrese	448	47	11	58	0	0	0	0	0	0	45	250	101	110	461	- 13
J. Philip Calabrese	491	43	7	50	0	0	0	0	0	0	57	201	144	139	484	+ 7
Maureen Clancy	381	41	7	48	0	0	0	0	0	0	54	228	102	45	375	+ 6
Cassandra Collier-Willia	483	50	15	65	0	0	0	0	0	0	74	226	79	169	474	+ 9
Brian J. Corrigan	566	45	6	51	0	0	0	0	0	0	54	306	135	122	563	+ 3
Peter J. Corrigan	489	43	5	48	0	0	0	0	0	0	42	287	67	141	495	- 6
Nancy A. Fuerst	377	42	6	48	0	0	0	0	0	0	41	254	79	51	384	- 7
Steven E. Gall	479	44	8	52	0	0	0	0	0	0	70	235	84	142	461	+ 18
Hollie L. Gallagher	407	44	4	48	0	0	0	0	0	0	43	242	87	83	412	- 5
Kelly A. Gallagher	469	41	15	56	0	0	0	0	0	0	27	235	129	134	498	- 29
Shannon M. Gallagher	512	44	13	57	0	0	0	0	0	0	43	252	159	115	526	- 14
Daniel Gaul	489	44	6	50	0	0	0	1	0	1	44	211	111	173	495	- 6
Emily Hagan	422	48	13	61	0	0	0	0	0	0	37	236	102	108	446	- 24
Wanda C. Jones	536	44	10	54	0	0	0	0	0	0	74	255	99	162	516	+ 20
Ashley Kilbane	542	44	10	54	0	0	0	0	0	0	57	275	121	143	539	+ 3
David T. Matia	476	47	5	52	0	0	0	0	0	0	74	239	92	123	454	+ 22
Robert C. McClelland	498	48	11	59	0	0	0	0	0	0	67	283	86	121	490	+ 8
Timothy McCormick	429	42	4	46	0	0	0	0	0	0	59	264	84	68	416	+ 13
Nancy R. McDonnell	442	46	4	50	0	0	0	0	0	0	60	252	104	76	432	+ 10
William T. McGinty	533	46	9	55	0	0	0	0	0	0	46	289	126	127	542	- 9
Sherrie Miday	531	46	6	52	0	0	0	0	0	0	74	269	106	134	509	+ 22
John P. O'Donnell	431	46	7	53	0	0	0	0	1	1	56	251	83	94	428	+ 3
John J. Russo	239	47	13	60	0	0	0	1	0	1	42	154	73	30	257	- 18
Joseph D. Russo	506	39	11	50	0	0	0	0	0	0	37	257	89	173	519	- 13
Michael J. Russo	421	48	7	55	0	0	0	0	0	0	47	225	120	84	429	- 8
Nancy Margaret Russo	249	46	11	57	0	0	0	0	0	0	79	121	48	58	227	+ 22
Shirley Strickland Saffold	517	46	6	52	0	0	0	0	0	0	67	274	96	132	502	+ 15
Michael P. Shaughnessy	492	44	4	48	0	0	0	0	0	0	31	267	148	94	509	- 17
Brendan J. Sheehan	244	2	2	4	0	0	0	0	0	0	36	92	64	56	212	+ 32
John D. Sutula	692	45	9	54	0	0	0	0	0	0	50	319	162	215	696	- 4
Kathleen Ann Sutula	464	47	8	55	0	0	0	0	0	0	59	247	88	125	460	+ 4
Joan Synenberg	440	46	8	54	0	0	0	0	0	0	43	244	111	96	451	- 11
Deborah M. Turner	516	48	10	58	0	1	1	0	0	0	52	257	136	129	522	- 6
TOTALS	15679	1492	281	1773	0	2	2	2	1	3	1794	8255	3498	3905	15658	+ 21

Year to Date Summary

SUMMARY FOR THE COURT January - June 2020

TO	TA	IC	
I K	l A	1	

		AS	SSIGN	ED		JU	RY	C	OUR	T			PEND	ING		+
NAME	PEND	CV	CR	TOT	CV	CR	TOT	CV	CR	TOT	DISP	CV	FR	CR	TOT	-
Dick Ambrose	469	244	122	366	0	2	2	0	1	1	361	258	83	133	474	- 5
Deena R. Calabrese	422	244	119	363	0	0	0	1	0	1	324	250	101	110	461	- 39
J. Philip Calabrese	449	239	139	378	0	3	3	0	0	0	343	201	144	139	484	- 35
Maureen Clancy	398	227	106	333	0	4	4	0	0	0	356	228	102	45	375	+ 23
Cassandra Collier-Willia	442	237	166	403	0	4	4	0	0	0	371	226	79	169	474	- 32
Brian J. Corrigan	511	235	126	361	0	3	3	0	0	0	309	306	135	122	563	- 52
Peter J. Corrigan	454	236	115	351	0	1	1	0	0	0	310	287	67	141	495	- 41
Nancy A. Fuerst	415	224	113	337	0	2	2	0	0	0	368	254	79	51	384	+ 31
Steven E. Gall	490	233	151	384	0	0	0	0	0	0	413	235	84	142	461	+ 29
Hollie L. Gallagher	397	240	130	370	1	0	1	0	3	3	355	242	87	83	412	- 15
Kelly A. Gallagher	480	230	137	367	1	2	3	0	0	0	349	235	129	134	498	- 18
Shannon M. Gallagher	486	238	145	383	1	0	1	0	0	0	343	252	159	115	526	- 40
Daniel Gaul	480	241	129	370	1	2	3	1	0	1	355	211	111	173	495	- 15
Emily Hagan	470	257	113	370	0	0	0	0	0	0	394	236	102	108	446	+ 24
Wanda C. Jones	472	254	144	398	1	2	3	0	0	0	354	255	99	162	516	- 44
Ashley Kilbane	524	234	146	380	0	1	1	0	0	0	365	275	121	143	539	- 15
David T. Matia	456	245	126	371	1	2	3	0	1	1	373	239	92	123	454	+ 2
Robert C. McClelland	531	235	122	357	2	1	3	0	0	0	398	283	86	121	490	+ 41
Timothy McCormick	417	243	107	350	0	1	1	0	1	1	351	264	84	68	416	+ 1
Nancy R. McDonnell	469	237	80	317	0	6	6	0	1	1	354	252	104	76	432	+ 37
William T. McGinty	516	238	134	372	0	1	1	0	0	0	346	289	126	127	542	- 26
Sherrie Miday	498	237	140	377	2	0	2	0	1	1	366	269	106	134	509	- 11
John P. O'Donnell	412	241	106	347	0	2	2	1	2	3	331	251	83	94	428	- 16
John J. Russo	152	219	82	301	0	1	1	1	0	1	196	154	73	30	257	- 105
Joseph D. Russo	501	221	140	361	0	0	0	0	0	0	343	257	89	173	519	- 18
Michael J. Russo	427	252	107	359	0	0	0	3	2	5	357	225	120	84	429	- 2
Nancy Margaret Russo	280	245	121	366	0	2	2	0	0	0	419	121	48	58	227	+ 53
Shirley Strickland Saffold	456	253	106	359	1	1	2	0	0	0	313	274	96	132	502	- 46
Michael P. Shaughnessy	492	236	109	345	0	0	0	2	1	3	328	267	148	94	509	- 17
Brendan J. Sheehan	358	36	52	88	0	0	0	0	1	1	234	92	64	56	212	+ 146
John D. Sutula	667	245	167	412	1	0	1	1	0	1	383	319	162	215	696	- 29
Kathleen Ann Sutula	446	246	113	359	0	2	2	0	0	0	345	247	88	125	460	- 14
Joan Synenberg	408	240	153	393	1	0	1	0	1	1	350	244	111	96	451	- 43
Deborah M. Turner	517	250	107	357	0	3	3	0	1	1	352	257	136	129	522	- 5
TOTALS	15362	7932	4173	12105	13	48	61	10	16	26	11809	8255	3498	3905	15658	- 296

Corrections/Adjustments