

Statistics Report July 2020

Brendan J. Sheehan Administrative and Presiding Judge

TABLE OF CONTENTS

Criminal Statistics

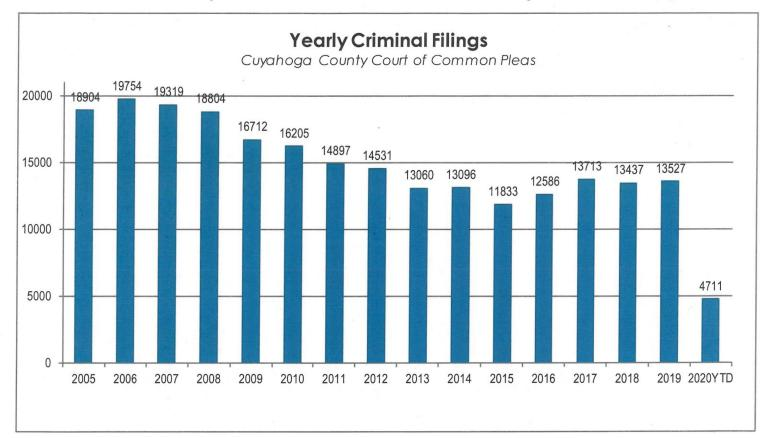
Newly Filed, Re-Activated and Transferred in Cases	4
Yearly Criminal Terminations	5
Pending Criminal Cases End of Period	6
Clearance Rate	7
Arrest to Disposition Timeline	8
Average Arrest to Disposition Timeline (Jail Cases)	9
Average Arrest to Disposition Timeline (Non-Jail Cases)	10
Average Arrest to Disposition Timeline (Jail and Non-Jail Cases)	11
Yearly Average Arrest to Disposition Timeline	12
Indictments and Informations Filed With the Clerk of Courts	13
Bail Case Arraignment Activity	14
Overall Arraignment Statistics	15
Foreclosure Statistics	
Total Pending Judicial Foreclosure Cases Referred to Magistrates	17
Total Pending Tax Lien & Certificate Cases Referred to Magistrates	18
Percentage of Pending Judicial Foreclosure Cases By Filing Year	19
Judicial Foreclosure Clearance Rate Year 2020	20
Avg. Number of Days to Disp. (Excl. Bank. Stays & Tax Lien & Tax Cert.)	21
Avg. Number of Days to Disp. (Excl. Bank. Stays & Incl. Tax Lien & Tax Cert.)	22
Total New Judicial Foreclosure Filings	23
New Marsh of Lien/Quiet Title/Partition Case Filings for Years 2005 – 2020 YTD	24
New Marsh of Lien/Quiet Title/Partition Case Filings by month for 2020 YTD	24
New Tax Lien & Certificate Filings for Years 2005 – 2020 YTD	25
New Tax Lien & Certificate Filings by Month for Year 2020 YTD	25
Total New Judicial Foreclosure Filings Years 2005 – 2020 YTD	26
Total New Judicial Foreclosure Filings by Month for Year 2020 YTD	26
Magistrate's Monthly Reports	27
Report CMSR1062 - Judicial Foreclosure Statistics by Judge	35
Monthly Summary	41
Year to Date Summary	43
Corrections/Adjustments	45



Criminal Case Statistics

Newly Filed, Re-Activated and Transferred in Cases

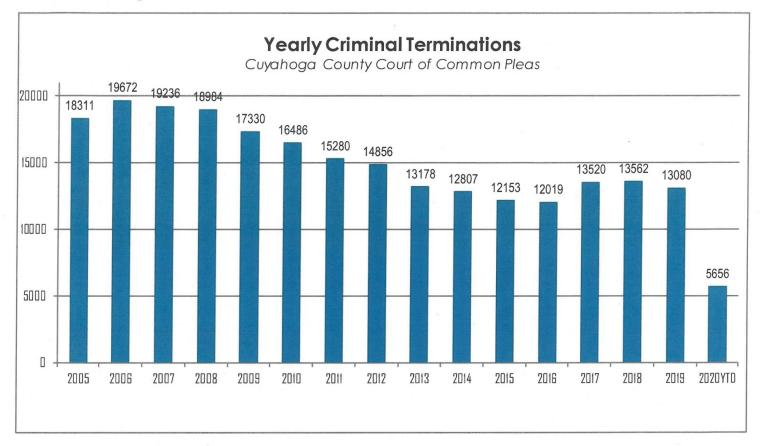
The following chart is a representation of all filed cases in Cuyahoga County Court of Common Pleas from 2005 – July 2020. Newly filed cases are defined as having been arraigned and assigned to a Judge. Re-activated cases are defined as cases where a defendant was unavailable for trial and has now become ready to proceed. Transferred cases are defined as cases moved from one judge's docket to another. This could be due to re-assignment to a Mental Health Judge or after additional information indicates that by Court rule, the case should have been assigned to another Judge.





Yearly Criminal Terminations

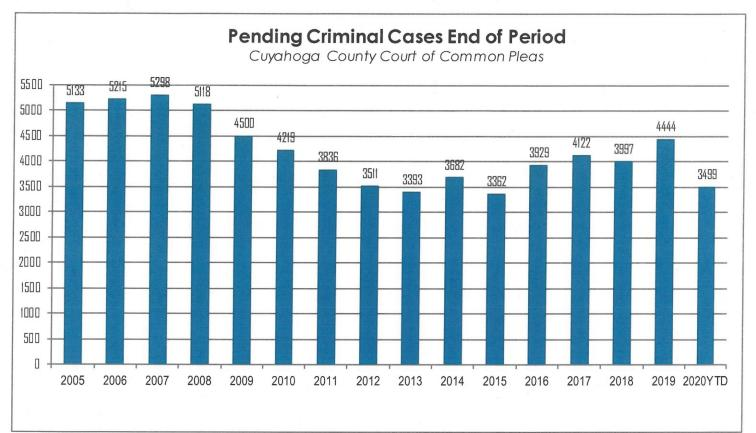
The following chart represents cases that have been terminated by the court from 2005 – July 2020. These cases have been terminated either by trial; plea, dismissal or a defendant is unavailable for trial or sentencing.





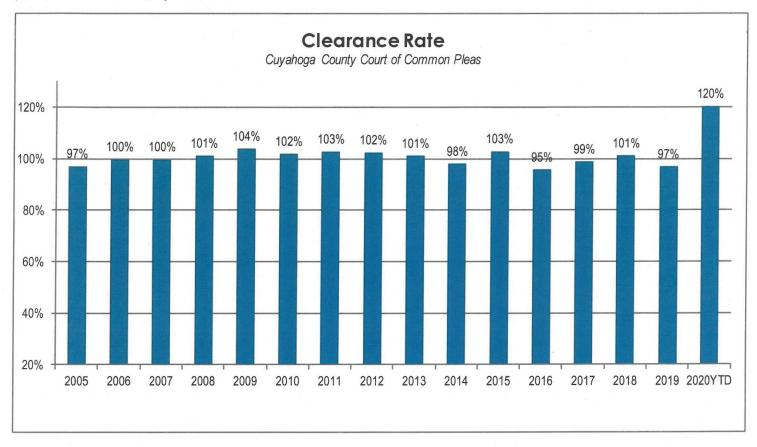
Pending Criminal Cases End of Period

The following chart represents the total number of cases pending at the end of the reporting period from 2005 – July 2020. Pending criminal cases at the end of the period is determined by adding the total number of pending cases at the beginning of the reporting period, and all newly filed, reactivated and transferred in cases. The total number of cases terminated in the period is subtracted from the sum total pending at the beginning of the period to give the value pending at the end of the period.



Clearance Rate

The Clearance Rate is the total number of outgoing cases as a percentage of the number of incoming cases. Clearance rate measures whether the court is keeping up with its incoming caseload. If cases are not disposed in a timely manner, a backlog of cases awaiting disposition will grow. A Clearance Rate of 100% indicates that at least as many cases have been filed, reopened, or reactivated in a period have been disposed.



Arrest to Disposition Timeline

Arrest to disposition timeline is a method to measure how felony cases flow through the Cuyahoga County Criminal Justice System. By capturing how long a case takes to move from stage to stage, we can examine where problems may exist and where potential improvements in case processing can be made.

The source data was extracted from the Cuyahoga County Court of Common Pleas Case Management System. The overall population of sample data was based on cases terminated in a given month excluding cases that have gone through diversion programs. A case is defined as a defendant and all charges involved in a single incident. The period for the extracted data is from July 2020.

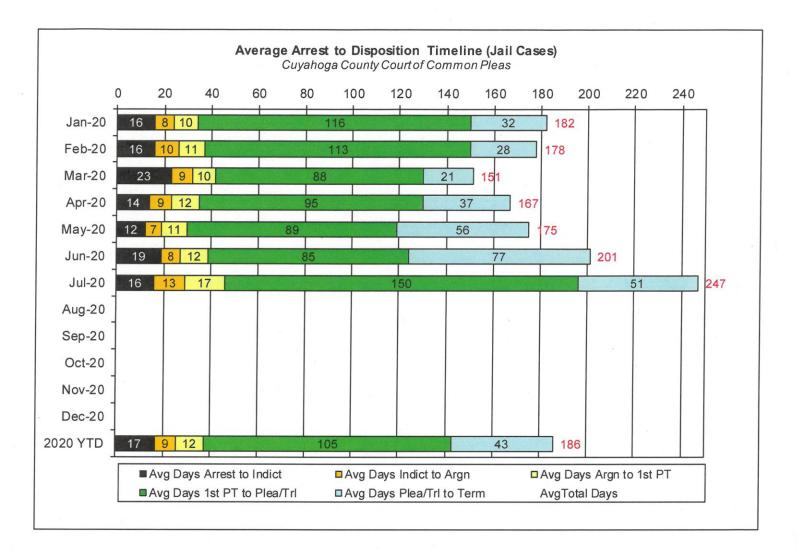
The stages examined were:

Arrest to Indictment Indictment to Arraignment Arraignment to 1st Pre-Trial 1st Pre-Trial to Plea/Trial Plea/Trial to Termination

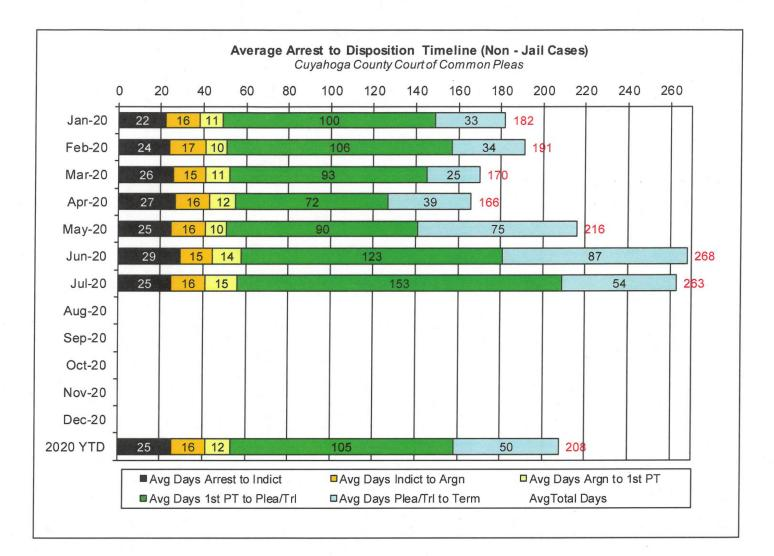
Due to the fact that each case may or may not have all of the stage date elements, a method to arrive at stage averages was applied. For a case to be included in the average for a stage there would need to be both dates for the given stage. A case would be included in the Arrest to Indictment stage if both arrest date and indictment date were available. This method was applied to each of the five stages. Next we calculated the total number of cases that met the date criteria for each of the ranges and also the total number of days between each date. To arrive at an average, the total number of days for each case in each range was calculated and divided by the total number of cases that met the date criteria. If a case had a time period or periods where the defendant was capiased or referred to the Psych Clinic, that amount of time was subtracted from the appropriate range. For re-indicted cases, the original arrest date is used.

The following three charts are for Jail, Non-Jail and combined Jail and Non-Jail cases. Jail and Non-Jail cases are defined by the posting of bond prior to plea or trial.

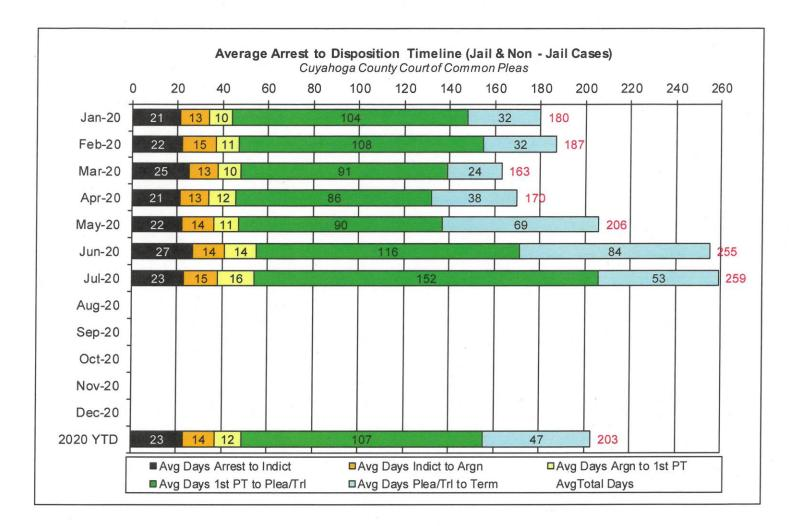
Average Arrest to Disposition Timeline (Jail Cases)

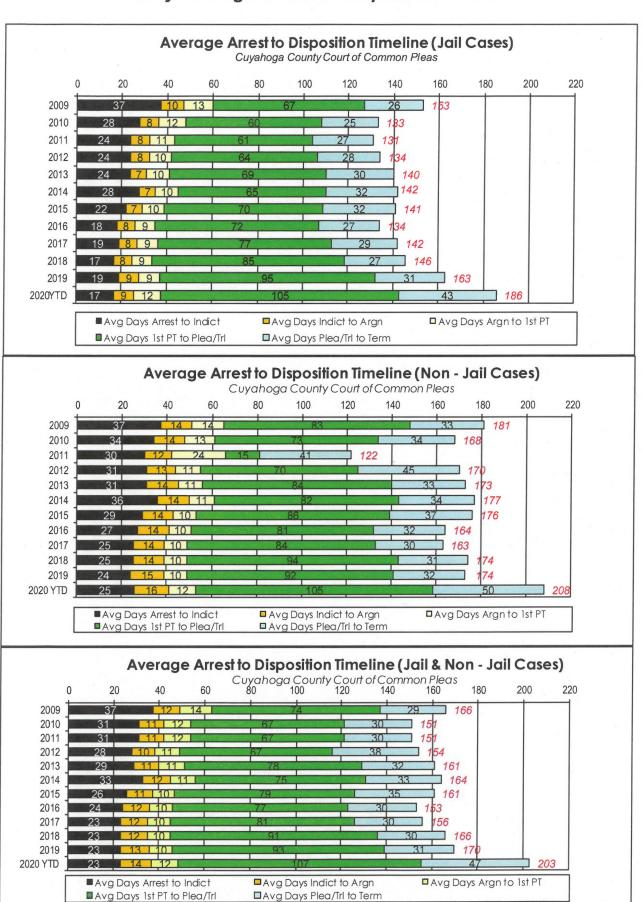


Average Arrest to Disposition Timeline (Non-Jail Cases)



Average Arrest to Disposition Timeline (Jail and Non-Jail Cases)

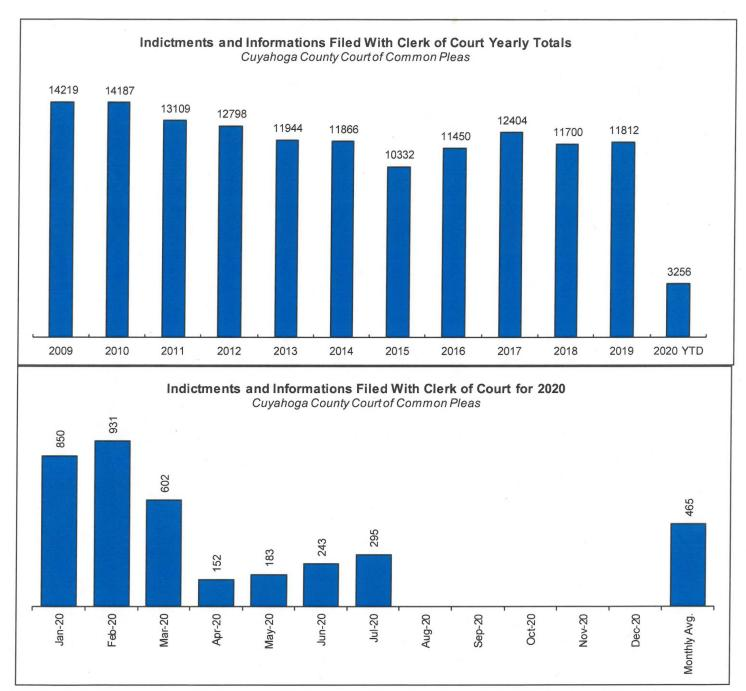





Yearly Average Arrest to Disposition Timeline

Indictments and Informations Filed With the Clerk of Courts

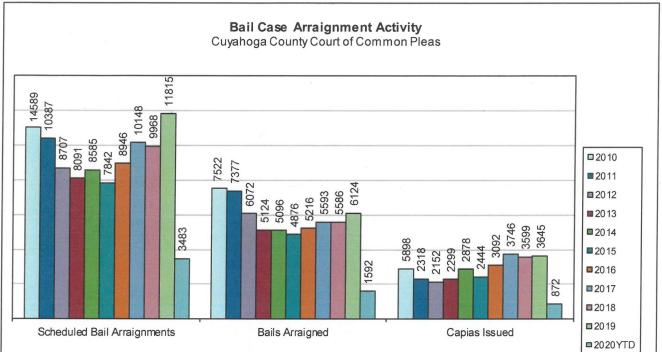
The following charts are reflective of Indictments and Informations filed with the Criminal Clerk of Courts from 2000. The source for this information was the Criminal Clerk's Office.

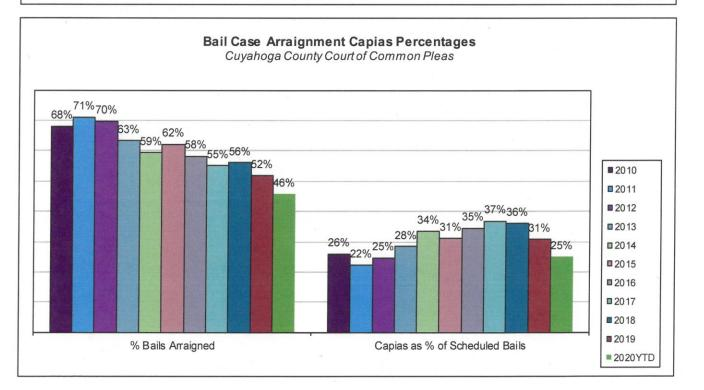




Bail Case Arraignment Activity

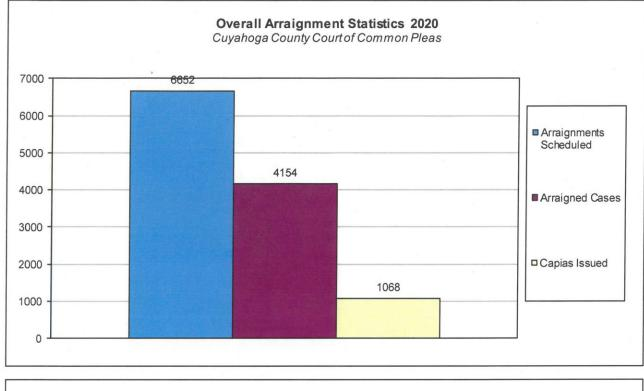
The following charts are reflective of arraignment activity where the defendant was not incarcerated at the time of arraignment. The source for this information was the Criminal Records Department.

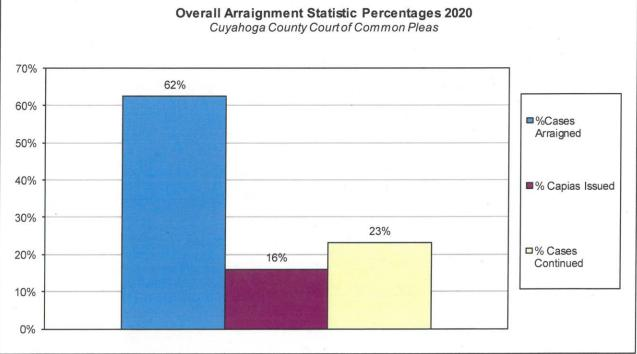




Overall Arraignment Statistics

The arraignment statistics were provided by the Criminal Records Department. They are provided to give a representation of arraignment activity in the Court in 2020. These statistics include jail and non – jail arraignments.





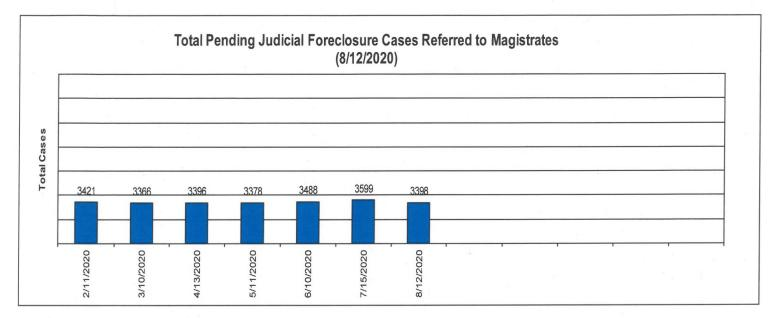


Judicial Foreclosure Statistics

¹ For clarification purposes, Foreclosure cases in this report are identified as Judicial Foreclosure filings (filing codes 1460 (Foreclosure Marsh. Of Lien), 1465(Tax Lien), 1466 (Tax Certificate), 1470 (Quiet Title), and 1480 (Partition)). These cases are different from Board of Revision Foreclosures, which are not reported here.

Total Pending Judicial Foreclosure Cases Referred to Magistrates

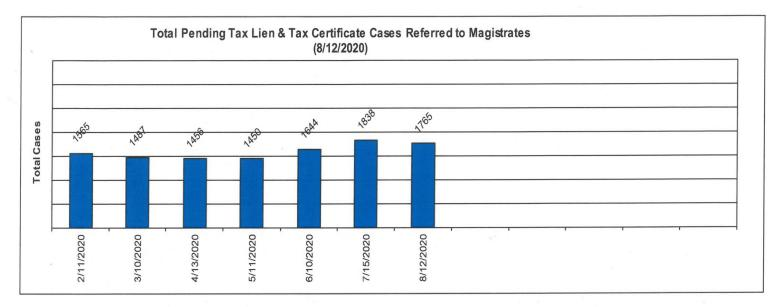
The following chart is a display of the total number of pending Judicial Foreclosure cases referred to the Magistrates on specific dates. The table below shows the number of these cases pending from each year since 2005.



	As of:	2/11/2020	3/10/2020	4/13/2020	5/11/2020	6/10/2020	7/15/2020	8/12/2020			2	8
Year				-								
2011		1	1	1	1	1	1	1				
2012		1	1	1	1	1	1	1				
2013		1	1	1	1	2	3	3				
2014		7	7	7	7	7	7	6				
2015		11	9	9	9	10	11	11				
2016		13	13	13	13	12	11	11				
2017		25	22	22	21	22	23	24				
2018		181	148	142	137	130	123	112				
2019		2670	2285	2149	2114	1957	1800	1582	4			
2020		511	879	1051	1074	1346	1619	1647				
Total		3421	3366	3396	3378	3488	3599	3398				

Total Pending Tax Lien & Certificate Cases Referred to Magistrates

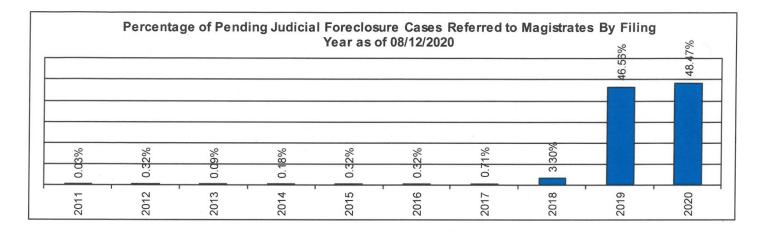
The following chart is a display of the number of pending tax Judicial Foreclosure cases referred to the Magistrates on specific dates. The table below shows the number of pending tax Judicial Foreclosure cases in each year since 2005.



	As of:	2/11/2020	3/10/2020	4/13/2020	5/11/2020	6/10/2020	7/15/2020	8/12/2020			
Year											
2010							1	1			
2011		1	1	1	1	1	1	1		1	
2012		1	1	1	1	1	1	2			
2013		1	1	1	1	2	3	3			1 F
2014		2	2	2	2	3	3	2			
2015		4	4	4	4	5	6	6			
2016		2	2	2	2	2	1	1			
2017		3	2	2	2	2	3	4			
2018		64	50	50	50	47	43	39			
2019		1350	1147	1069	1063	988	913	790			
2020		137	277	324	324	593	863	916			
Total		1565	1487	1456	1450	1644	1838	1765			

Percentage of Pending Judicial Foreclosure Cases By Filing Year

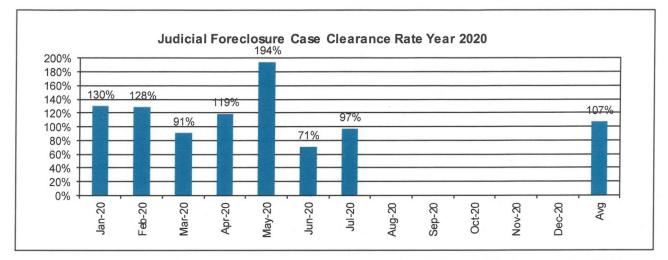
The following chart is a representation of the total number of pending Judicial Foreclosure cases by filing year expressed as a percentage on a specific date. The table below is the supporting data for this chart.

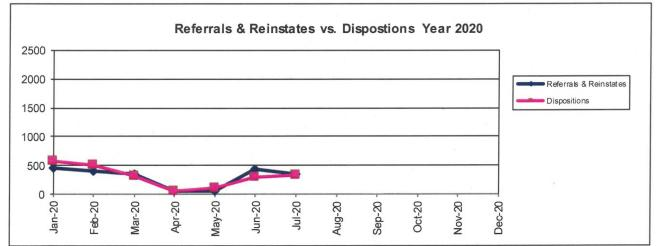


	As of:	8/12/2020	% of Total
Year			
2011		1	0.03%
2012		1	0.32%
2013		3	0.09%
2014		6	0.18%
2015		11	0.32%
2016		11	0.32%
2017		24	0.71%
2018	2	112	3.30%
2019		1582	46.56%
2020		1647	48.47%
Total		3398	100.00%

Judicial Foreclosure Clearance Rate Year 2020

The Clearance Rate is the number of outgoing cases as a percentage of the number of incoming cases. Clearance rate measures whether the court is keeping up with its incoming caseload. If cases are not disposed in a timely manner, a backlog of cases awaiting disposition will grow. A Clearance Rate of 100% indicates that at least as many cases as have been filed, reopened, or reactivated in a period have been disposed.



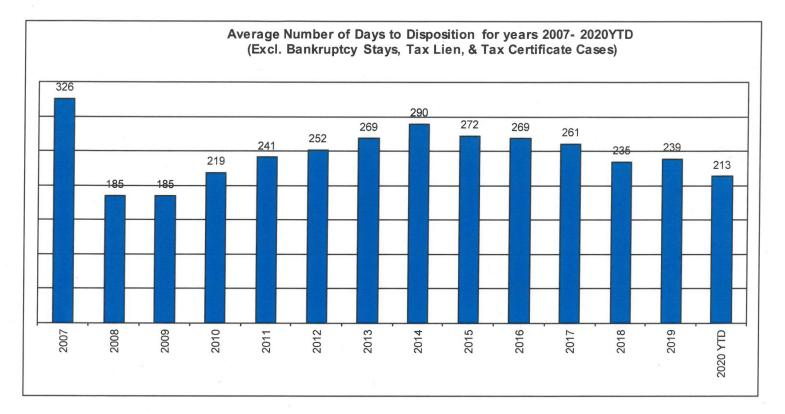


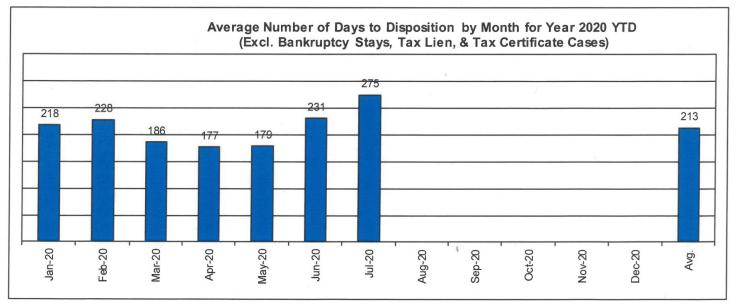
	Referrals &		Clearance
	Reinstates	Dispositions	Rate
Jan-20	449	583	130%
Feb-20	398	511	128%
Mar-20	354	321	91%
Apr-20	53	63	119%
May-20	54	105	194%
Jun-20	429	303	71%
Jul-20	344	333	97%
Aug-20			
Sep-20			
Oct-20			
Nov-20			
Dec-20			12
Avg	297	317	107%
Total	2081	2219	



Avg. Number of Days to Disp. (Excl. Bank. Stays & Tax Lien & Tax Cert.)

The average number of days to disposition is the number of days from filing to a final disposition entry being filed with the Clerk of Court. The data sample is based on all judicial foreclosure cases terminated by decree or dismissal (cases terminated by bankruptcy are not included) in a month. Each case is examined to determine the number of days between filing and termination with the periods that a case may have been in bankruptcy subtracted. Adding the total days of all of the cases minus bankruptcy periods and dividing by the total number of cases calculates the average. In the following chart, tax judicial foreclosure cases are excluded.

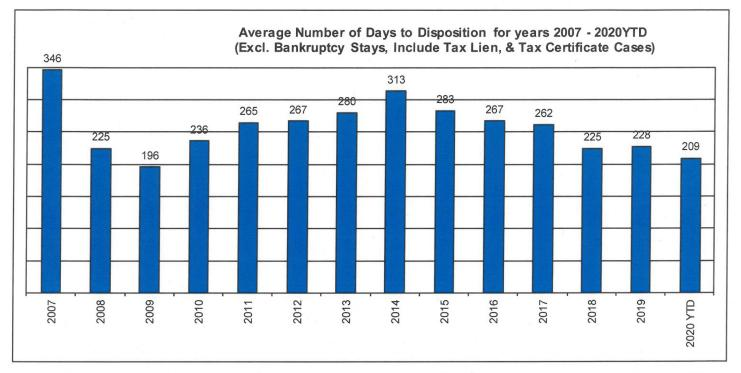


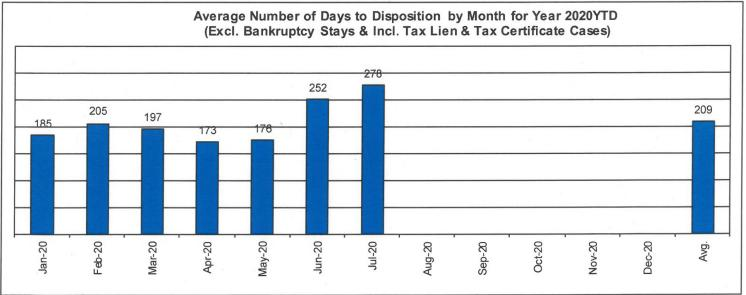




Avg. Number of Days to Disp. (Excl. Bank. Stays & Incl. Tax Lien & Tax Cert.)

The average number of days to disposition is the number of days from filing to a final disposition entry being filed with the Clerk of Court. The data sample is based on all Judicial Foreclosure cases terminated by decree or dismissal (cases terminated by bankruptcy are not included) in a month. Each case is examined to determine the number of days between filing and termination with the periods that a case may have been in bankruptcy subtracted. Adding the total days of all of the cases minus bankruptcy periods and dividing by the total number of cases calculates the average. In the following chart, all types of Judicial Foreclosure cases are included.



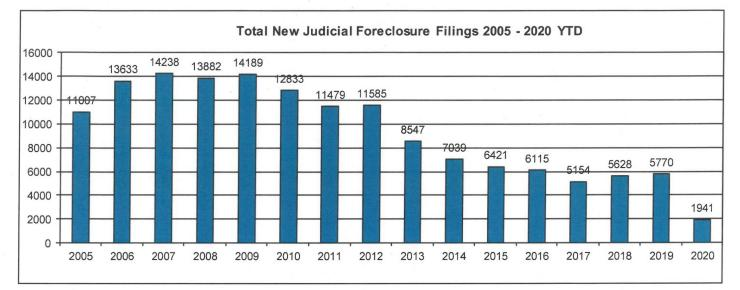




Total New Judicial Foreclosure Filings

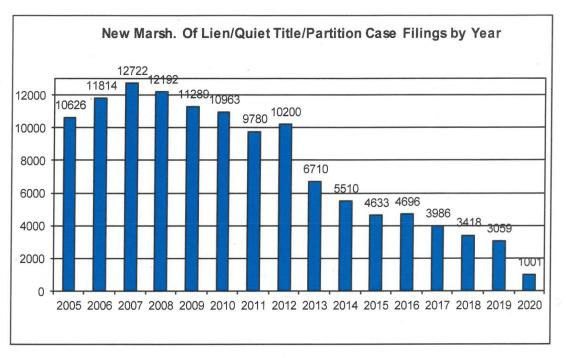
The following charts are provided as a historical view of new judicial foreclosure filings.

- 1. Total New Judicial Foreclosure Filings from 2000 2020 by year
- 2. Total New Marsh of Lien/Quiet Title/Partition Filings from 2005 2020 by month
- 3. Total New Tax Lien & Tax Certificate Filings for 2005 2020 by month
- 4. Total New Judicial Foreclosure Filings from 2005 2020 by month

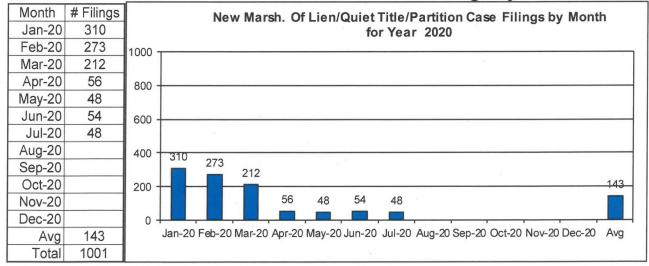


New Marsh of Lien/Quiet Title/Partition Case Filings for Years 2005 – 2020 YTD

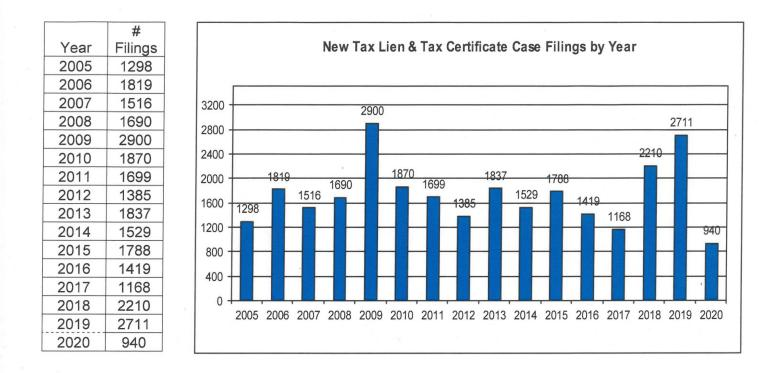




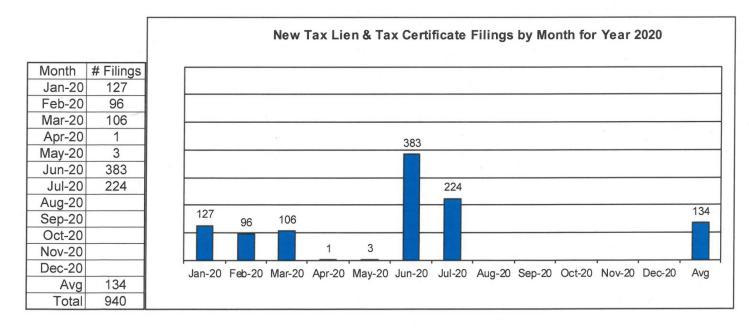
New Marsh of Lien/Quiet Title/Partition Case Filings by month for 2020 YTD





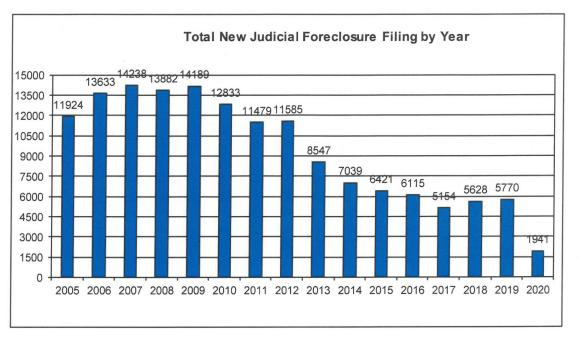


New Tax Lien & Certificate Filings by Month for Year 2020 YTD

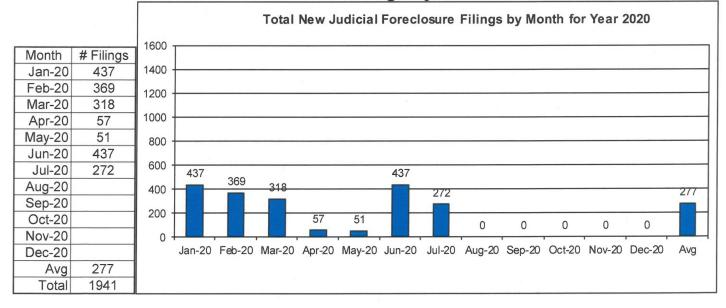


Total New Judicial Foreclosure Filings Years 2005 – 2020 YTD

Year	# Filings			
2005	11924			
2006	13633			
2007	14238			
2008	13882			
2009	14189			
2010	12833			
2011	11479			
2012	11585			
2013	8547			
2014	7039			
2015	6421			
2016	6115			
2017	5154			
2018	5628			
2019	5770			
2020YTD	1941			



Total New Judicial Foreclosure Filings by Month for Year 2020 YTD



Magistrate's Monthly Reports

The Magistrates' Monthly Report consists of 5 reports. Below is a description of each.

Magistrate's Monthly Supplemental Journal Entry Report (R415)

Retrieves total number of supplemental entries and Decrees of Confirmation of Sheriff's sale created during a specific period. A supplemental entry is any journal created by a magistrate, which does not close out a case. For example, any magistrate's order (MG) setting a hearing, any journal entry (JE) ruling on a motion, journals confirming Sheriff's sales, etc.).

Magistrate's Full Disposition Count by Magistrate Report (R413)

Retrieves total number of cases disposed of during a specific period. The dispositions are grouped by Magistrate and then broken down by the type of disposition (i. e. Default, Dismissed with Prejudice, Dismissed without Prejudice, etc.) This report can be printed three different ways. Including tax cases (Full Dispositions), excluding tax cases (Non-Tax Dispositions), and Tax cases only (Tax Dispositions).

Magistrate's Monthly Cases Referred/Reinstated Report (R418)

Retrieves newly filed cases referred to the Magistrates Dept. and cases previously disposed by the Magistrates Dept. that are reinstated and re-referred to the magistrates. The cases are separated by Tax (filing code 1465; Tax Judicial Foreclosure & 1466; Tax Certificate Judicial Foreclosure) and Non-Tax (1460; Judicial Foreclosure Marsh. Of Lien, 1480; Partition, 1470; Quiet Title, misc. (i. e. 1391; Contract Other, etc.).

Magistrate's Monthly Hearing Totals Report (R3146)

Retrieves total number of hearings held during one month. The hearings are grouped by Magistrate and then broken down by what type hearing was held (i. e. Default, Pretrial, etc.).

Magistrate's Monthly Case Load Report (R3147)

Retrieves individual caseload totals for individual magistrates during a specific period. The cases are grouped by magistrate and then broken down by case type (i. e. tax judicial foreclosure, tax certificate judicial foreclosure and non-tax judicial foreclosure).

OFFICE OF THE MAGISTRATES MAGISTRATE'S MONTHLY SUPPLEMENTALS BY CASE REPORTING PERIOD: JULY 2020

PAGE: 1 CMSR415D

DATE:	08/12/2	020
TIME:	10:20	AM

SUPPLEMENTALS		
AUGUSTYN		161
BAKER		0
BUCHA		209
DAY		233
DYKE		174
GONZALEZ		0
GOZELANCZYK		227
HIPPLEY		0
JACKSON		148
JACKSON		109
KLEIN		155
LUCAS		75
LUNSFORD		230
WEISS		94
UNACCOUNTED	FOR	0
	TOTAL	1815
CONFIRMATIONS		
	TOTAL	0

DATE: 08/12/2020

TIME: 10:21 AM

CUYAHOGA COUNTY COURT OF COMMON PLEAS OFFICE OF THE MAGISTRATES Full Disposition Count by Magistrate REPORTING PERIOD: FROM 07/01/2020 TO 07/31/2020

PAGE: 1 CMSR413

MagID	Dispose Type	Tax Cert.	Tax Treas.	Total
KCA				
	Bank	0	0	1
	Def Dism	0	0 1	· 2
	Ref. Vacate	0	0	0
	Court Trial	0	0	0
MAG'S T	Other	0	13 14	15 <u>22</u>
MAGSI	UIAL	v	14	<u>22</u>
GDB				
000	Bank	0	0	0
	Def	1	0	4
	Dism Ref. Vacate	0	0	8 0
	Court Trial	0	0	0
	Other	0	1	1
MAG'S T	OTAL	1	1	<u>13</u>
SMB				
SIVID	Bank	0	0	1
	Def	1	0	13
	Dism Ref. Vacate	0 0	4	7 0
	Court Trial	0	0	2
	Other	2	5	8
MAG'S T	OTAL	3	9	<u>31</u>
CED		1		
CED	Bank	0	0	1
	Def	1	0	7
	Dism	1	2	8
	Ref. Vacate Court Trial	0 0	0	0
	Other	1	25	27
MAG'S T	OTAL	3	27	<u>43</u>
JTD				
JID	Bank	0	0	0
	Def	1	0	10
	Dism	1	1	8
	Ref. Vacate Court Trial	0 0	0 0	0 0
	Other	1	29	33
MAG'S TO	OTAL	3	30	<u>51</u>
BSC				
BSG	Bank	0	0	0
	Def	0	0	12
	Dism Def Vecate	0	4	15
	Ref. Vacate Court Trial	0	0	0 0
	Other	0	2	4
MAG'S TO		0	6	<u>31</u>
				2
ARJ	Bank	0	1	3
ARJ	Bank Def	0	0	1
ARJ	Def Dism	0 1	02	1 13
ARJ	Def Dism Ref. Vacate	0 1 0	0 2 0	1 13 0
ARJ	Def Dism Ref. Vacate Court Trial	0 1 0 0	0 2 0 0	1 13 0 0
ARJ <u>MAG'S TO</u>	Def Dism Ref. Vacate Court Trial Other	0 1 0	0 2 0	1 13 0
MAG'S TO	Def Dism Ref. Vacate Court Trial Other	0 1 0 0 0	0 2 0 0 1	1 13 0 0 2
	Def Dism Ref. Vacate Court Trial Other <u>DTAL</u>	0 1 0 0 1	0 2 0 0 1 4	1 13 0 0 2 19
MAG'S TO	Def Dism Ref. Vacate Court Trial Other	0 1 0 0 0	0 2 0 0 1	1 13 0 0 2

Decrees Defaults Other Court Trial Dismissals	208 68 137 3 112
Bankruptcy	13
Ref. Vacated	0
Grand Total	333

DATE: 08/12/2020

TIME: 10:21 AM

CUYAHOGA COUNTY COURT OF COMMON PLEAS OFFICE OF THE MAGISTRATES Full Disposition Count by Magistrate REPORTING PERIOD: FROM 07/01/2020 TO 07/31/2020

PAGE: 2 CMSR413

MagID	Dispose Type	Tax Cert.	Tax Treas.	Total
	Ref. Vacate	0	0	C
	Court Trial	0	0	1
	Other	0	13	13
MAG'S I	OTAL	3	16	28
МК				
IVIIX	Bank	0	0	2
	Def	Ő	Ő	3
	Dism	Ő	1	11
	Ref. Vacate	Ő	Ô	0
	Court Trial	0	0	0
	Other	1	12	13
MAG'S T		1	12	13 29
MAGSI	UIAL	1	15	<u> 29</u>
PL				
	Bank	0	0	1
	Def	1	0	6
	Dism	0	1	12
	Ref. Vacate	0	0	0
	Court Trial	0	Ő	Ő
	Other	Ő	3	5
MAG'S T		1	4	24
GL				
GL	Deals	0	4	2
	Bank	0	1	2
	Def	1	0	1
	Dism	0	3	11
	Ref. Vacate	0	0	0
	Court Trial	0	0	0
	Other	0	6	7
MAG'S TO	UTAL	1	10	<u>21</u>
CW				
	Bank	0	2	2
	Def	0	20	4
	Dism	1	0	6
	Ref. Vacate	0	0	0
	Court Trial	0	0	0
	Other	0	6	9
MAG'S TO		1	8	21

DATE: 08/12/2020 **TIME:** 10:21 AM

OFFICE OF THE MAGISTRATES MAGISTRATE'S MONTHLY REF/REIN CASES FROM 07/01/2020 TO 07/31/2020

CMSR418

MAGISTRATE		Tax Treas.	NEW REFE Tax Cert.	RRALS Non-Tax	Total	REINSTATED Tax Treas. Tax Cert. Non-Tax Tota
AUGUSTYN/KEVIN/C		21	0	4	25	0 0 1 1
BAKER/GAIL/D		35	0	8	43	0 0 4 4
BUCHA/STEPHEN/M		12	0	8	20	0 0 0 0
DAY/CHRISTOPHER/E		27	0	3	30	0 0 0 0
DYKE/JOHN/T		19	0	6	25	0 0 0 0
GOZELANCZYK/BRIAN/S		28	0	5	33	0 0 0 0
JACKSON/AMY/R		20	0	7	27	1 0 0 1
JACKSON/JIM/L		17	0	2	19	1 0 1 2
KLEIN/MONICA/		14	0	8	22	2 0 0 2
LUCAS/PAUL/		29	0	8	37	1 0 1 2
LUNSFORD/GINA/		24	0	0	24	0 0 0 0
WEISS/CAROL/		24	0	2	26	1 0 0 1
TOTAL		270	0	61	331	6 0 7 13
COMBINED TOTAL	344					

1

DATE: 08/12/2020 TIME: 10:22 AM

OFFICE OF THE MAGISTRATES MAG MONTHLY HEARING TOTALS

Reporting Period: July 2020

Monthly Hearing Total

496

PAGE: 1 CMSR3146

AUGUSTYN	0
Default Hearings Tax Hearings	0
Pretrials	46
TOTAL:	46
BUCHA	
Default Hearings	0
Tax Hearings	0
Pretrials	41
TOTAL:	41
DAY	
Default Hearings	0
Tax Hearings	0
Pretrials	57
TOTAL:	57
DYKE	
Default Hearings	0
Tax Hearings	0
Pretrials	33
TOTAL:	33
GOZELANCZYK	
Default Hearings	0
Tax Hearings	0
Pretrials	55
TOTAL:	55
JACKSON	
Default Hearings	0
Tax Hearings	0
Pretrials	42
TOTAL:	42
JACKSON	
Default Hearings	0
Tax Hearings	0
Pretrials	57
TOTAL:	57
KLEIN	
Default Hearings	0
Tax Hearings Pretrials	0 37
TOTAL:	37
LUCAS	0
Default Hearings	0
Tax Hearings Pretrials	19
TOTAL:	19
LUNSFORD	0
Default Hearings Tax Hearings	0
Pretrials	54

DATE: 08/12/2020 TIME: 10:22 AM

OFFICE OF THE MAGISTRATES MAG MONTHLY HEARING TOTALS Reporting Period: July 2020

TOTAL:	54
WEISS	
Default Hearings	0
Tax Hearings	0
Pretrials	55
TOTAL:	55

PAGE: 2 CMSR3146

DATE: 08/12/2020 TIME: 10:22 AM

Office of the Magistrates Magistrate's Monthly Case Load MONTH: JULY 2020

PAGE: 1 CMSR3147

3493

agistrate Name	Non Tax Total	Tax Cert.	Tax Treas.	Total Tax	Total Cases
UGUSTYN	84	2	90	92	176
AKER	142	7	156	163	305
JCHA	82	2	96	98	180
AY	132	11	91	102	234
YKE	94	0	80	80	174
DZELANCZYK	210	4	200	204	414
CKSON	186	6	169	175	361
CKSON	143	4	131	135	278
EIN	134	7	124	131	265
CAS	205	9	247	256	461
NSFORD	171	5	189	194	365
EISS	133	10	137	147	280

Non Tax Total: 1716

Cert.Tax Total: 67

Tax Treas. Total: 1710

Total Tax: 1777

1777 Total Cases:

Report CMSR1062 - Judicial Foreclosure Statistics by Judge

Report CMSR1062 provides a list of judicial foreclosure case activity for each Judge. The report identifies how many cases were pending at the beginning of the period. The new cases filed and cases that were transferred in or reactivated are added to the number pending at the beginning of the period. It then shows the type and number of terminations for the period. The total terminations are subtracted from the total pending which provides the pending at the end of the period.

DATE: 08/12/2020 TIME: 10:19 AM Foreclosure Statistics by Judge

PAGE: 1 **CMSR1062**

Reporting Period: July 2020

Judge									
AMBROSE, DICK Pending at Beg of Period 83		New Cases Filed 6	Cases Tra	nnsferred In / Reacti	Total 89				
Terminations Bankruptcy 0	Default 3	RefVacated 0	Court Trial 0	Dismiss 2	Other 5	Total 10			
				Total Pending at	End of Period	79			
CALABRESE, DEENA R Pending at Beg of Period 101		New Cases Filed 11	Cases Tra	vated	Total 112				
Terminations Bankruptcy 1	Default 0	RefVacated 0	Court Trial 0	Dismiss 5	Other 4	Total 10			
				Total Pending at End of Period					
CALABRESE, J. PHILIP Pending at Beg of Period 146 Terminations	×.	New Cases Filed Cases Transferred In / Reactivated 10 1				Total 157			
Bankruptcy 0	Default 2	RefVacated 0	Court Trial 0	Dismiss 5	Other 2	Total 9			
				Total Pending at I	End of Period	148			
CLANCY, MAUREEN Pending at Beg of Period 102		New Cases Filed 4	Cases Trai	Cases Transferred In / Reactivated 0					
Terminations Bankruptcy 2	Default 1	RefVacated 0	Court Trial Dismiss Other 0 2 1			Total 6			
				Total Pending at H	End of Period	100			
COLLIER-WILLIAMS, CASSANDRA Pending at Beg of Period 79		New Cases Filed 8	Cases Trar	nsferred In / Reactiv 0	ated	Total 87			
Terminations Bankruptcy 1	Default 0	RefVacated 0	Court Trial 0	Dismiss 3	Other 7	Total 11			
				Total Pending at E	End of Period	76			
CORRIGAN, BRIAN J Pending at Beg of Period 137		New Cases Filed 7	Cases Trar	nsferred In / Reactiv 0	ated	Total 144			
Terminations Bankruptcy 0	Default 0	RefVacated 0	Court Trial 0	Dismiss 3	Other 4	Total 7			
			Total		End of Period	137			
ORRIGAN, PETER J Pending at Beg of Period 67		New Cases Filed 12	Cases Tran	ated	Total 79				
Terminations Bankruptcy 0	Default 2	RefVacated 0	Court Trial 0	Dismiss 2	Other 9	Total 13			
				Total Pending at E	nd of Period	66			

FUERST, NANCY A

DATE: 08/12/2020 TIME: 10:19 AM Foreclosure Statistics by Judge

Reporting Period: July 2020

Judge									
Pending at Beg of Period 79		New Cases Filed 7	Cases Tra	nsferred In / Reactiv 0	vated	Total 86			
Terminations Bankruptcy 0	Default 2	RefVacated 0	Court Trial 1	Dismiss 1	Other 4	Total 8			
				Total Pending at I	End of Period	78			
GALL, STEVEN E Pending at Beg of Period 84		New Cases Filed 8	Cases Tra	nsferred In / Reactiv 0	vated	Total 92			
Terminations Bankruptcy 0	Default 2	RefVacated 0	Court Trial 0	Dismiss 1	Other 2	Total 5			
				Total Pending at End of Period					
GALLAGHER, HOLLIE L Pending at Beg of Period 87 Terminations		New Cases Filed 10	Cases Tran	Cases Transferred In / Reactivated 0					
Bankruptcy 0	Default 1	RefVacated 0	Court Trial 0	Dismiss 3	Other 10	Total 14			
				Total Pending at H	End of Period	83			
GALLAGHER, KELLY ANN Pending at Beg of Period 129		New Cases Filed 7	Cases Tran	Cases Transferred In / Reactivated 1					
Terminations Bankruptcy 0	Default 2	RefVacated 0	Court Trial 0	Dismiss 7	Other 1	Total 10			
				Total Pending at E	End of Period	127			
GALLAGHER, SHANNON M Pending at Beg of Period 159		New Cases Filed 7	Cases Trar	nsferred In / Reactive 1	ated	Total 167			
Terminations Bankruptcy 1	Default 2	RefVacated 0	Court Trial 0	Dismiss 5	Other 2	Total 10			
				Total Pending at E	ind of Period	157			
GAUL, DANIEL Pending at Beg of Period 111		New Cases Filed 7	Cases Tran	sferred In / Reactiva 0	ated	Total 118			
Terminations Bankruptcy 0	Default 1	RefVacated 0	Court Trial 0	Dismiss 5	Other 3	Total 9			
				Total Pending at E	nd of Period	109			
IAGAN, EMILY Pending at Beg of Period 103		New Cases Filed	Cases Tran	sferred In / Reactiva 2	ated	Total 116			
Terminations Bankruptcy 0	Default 2	RefVacated 0	Court Trial 0	Dismiss 3	Other 7	Total 12			
				Total Pending at E	nd of Period	104			

JONES, WANDA C

Cases Transferred In / Reactivated

Foreclosure Statistics by Judge

Reporting Period: July 2020

New Cases Filed

PAGE: 3 **CMSR1062**

Total

DATE:	08/12/20	020	
TIME:	10:19	AM	

Pending at Beg of Period

Judge

Pendii	ng at Beg of Period 101		New Cases Filed 9	Cases Ir	ansferred In / Reactive 2	vated	10tal 112
Terminations	Bankruptcy 0		RefVacated 0	Court Trial 0	Dismiss 1	Other 0	Total 3
					Total Pending at	End of Period	109
KILBANE, ASHLEY Pendir	ng at Beg of Period 122		New Cases Filed 6	Cases Tr	ansferred In / Reactiv	vated	Total 128
Terminations	Bankruptcy 0	Default 6	RefVacated 0	Court Trial 0	Dismiss 5	Other 2	Total 13
x					Total Pending at 1	End of Period	115
	ng at Beg of Period 92		New Cases Filed 11	Cases Tra	ansferred In / Reactiv 2	vated	Total 105
Terminations	Bankruptcy 0	Default 1	RefVacated 0	Court Trial 0	Dismiss 1	Other 1	Total 3
					Total Pending at I	End of Period	102
	ERT C g at Beg of Period 89		New Cases Filed	Cases Tra	rated	Total 100	
Terminations	Bankruptcy	Default 2	RefVacated 0	Court Trial 0	Dismiss 3	Other 6	Total 12
					Total Pending at I	End of Period	88
	THY g at Beg of Period 85		New Cases Filed 12	Cases Tra	Cases Transferred In / Reactivated		
Terminations	Bankruptcy 0	Default 0	RefVacated 0	Court Trial 0	Dismiss 1	Other 9	Total 10
		10192kruptey 0Default 2RefVacated 0Court Trial 0Dismiss 1Other 0PeriodNew Cases Filed 6Cases Transferred In / Reactivated 0Dismiss 0Other 0PeriodDefault 6RefVacated 11Court Trial 0Dismiss 5Other 2PeriodNew Cases Filed 11Cases Transferred In / Reactivated 2Total Pending at End of PeriodPeriodDefault 1RefVacated 10Court Trial 0Dismiss 0Other 1Period 8New Cases Filed 12Cases Transferred In / Reactivated 0Other 1Other 1Period 85New Cases Filed 12Court Trial 0Dismiss 0Other 0Period 85New Cases Filed 12Cases Transferred In / Reactivated 1Other 0Period 104Default 2RefVacated 12Court Trial 0Dismiss 0Other 0Period 104New Cases Filed 9Court Trial 0Dismiss 0Other 1Period 104New Cases Filed 9Court Trial 0Dismiss 0Other 1Period 129New Cases Filed 7Cases Transferred In / Reactivated 1Other 0Period 129New Cases Filed 7Cases Transferred In / Reactivated 1Other 0Period 129New Cases Filed 7Cases Transferred In / Reactivated 1Other 0Period 129New Cases Filed 7Cases Tra	End of Period	88			
	g at Beg of Period			Cases Tra		ated	Total 114
Terminations	Bankruptcy 0						Total 4
	1				rt Trial 0 Dismiss 0 ther 0 Total Pending at End of Period Cases Transferred In / Reactivated 0 rt Trial 0 Dismiss 0 ther 2 Total Pending at End of Period Cases Transferred In / Reactivated 2 rt Trial 0 Dismiss 0 ther 1 Total Pending at End of Period Cases Transferred In / Reactivated 0 t Trial 0 Dismiss 0 ther 1 Total Pending at End of Period Cases Transferred In / Reactivated 0 t Trial 0 Dismiss 0 ther 1 t Trial 0 Dismiss 0 ther 2 Cases Transferred In / Reactivated 1 t Trial 0 Dismiss 0 ther 2 Cases Transferred In / Reactivated 1 t Trial 0 Dismiss 0 ther 2 Cases Transferred In / Reactivated 1 t Trial 0 Dismiss 0 ther 2 Cases Transferred In / Reactivated 1 t Trial 0 Dismiss 0 ther 2 Cases Transferred In / Reactivated 1 t Trial 0 Dismiss 0 ther 2 0 Total Pending at End of Period	110	
				Cases Tra		ated	Total 136
Terminations	Bankruptcy 1						Total 8
					Total Pending at E	nd of Period	128

MIDAY, SHERRIE

Foreclosure Statistics by Judge

DATE: 08/12/2020 TIME: 10:19 AM

Reporting Period: July 2020

PAGE: 4 CMSR1062

\$

Judge									
	g at Beg of Period 106		New Cases Filed 4	Cases Tra	Insferred In / Reactive 1	vated	Total 111		
Terminations	Bankruptcy 0	Default 3	RefVacated 0	Court Trial 0	Dismiss 1	Other 6	Total 10		
					Total Pending at 1	End of Period	101		
	g at Beg of Period 83		New Cases Filed 9	Cases Tra	nsferred In / Reactiv 1	vated	Total 93		
Terminations	Bankruptcy 1	Default 3	RefVacated 0	Court Trial 0	Dismiss 3	Other 12	Total 19		
					Total Pending at End of Period				
RUSSO, JOHN J Pending at Beg of Period 74			New Cases Filed 8	Cases Tra	vated	Total 82			
Terminations	Bankruptcy 0	Default 3	RefVacated 0	Court Trial 0	Dismiss 4	Other 4	Total 11		
					Total Pending at I	End of Period	71		
RUSSO, JOSEPH D Pending at Beg of Period 89			New Cases Filed 4	Cases Trai	rated	Total 93			
Terminations	Bankruptcy 0	Default 1	RefVacated 0	Court Trial 0	Dismiss 3	Other 1	Total 5		
					Total Pending at E	End of Period	88		
	at Beg of Period 120		New Cases Filed 7	Cases Trar	ated	Total 127			
Terminations	Bankruptcy 1	Default 0	RefVacated 0	Court Trial 0	Dismiss 6	Other 0	Total 7		
					Total Pending at E	End of Period	120		
	GARET at Beg of Period 49		New Cases Filed 8	Cases Tran	nsferred In / Reactive 0	ated	Total 57		
Terminations	Bankruptcy 0	Default 3	RefVacated 0	Court Trial 0	Dismiss 5	Other 12	Total 20		
					Total Pending at E	ind of Period	37		
AFFOLD, SHIRLEY S Pending	TRICKLAND at Beg of Period 98		New Cases Filed 8	Cases Tran	sferred In / Reactive 0	ated	Total 106		
Terminations Ba	Bankruptcy 0	Default 1	RefVacated 0	Court Trial 0	Dismiss 6	Other 0	Total 7		
					Total Pending at E	nd of Period	99		

SHAUGHNESSY, MICHAEL P

DATE: 08/12/2020 TIME: 10:19 AM

Foreclosure Statistics by Judge

Reporting Period: July 2020

PAGE: 5 CMSR1062

Judge									
Pending at Beg of Period 148			Cases Tra	nsferred In / Reactiv 0	vated	Total 158			
Terminations	DGL	D 01 . 1		D	0.1	T (1			
Bankruptcy 0	Default 2	RefVacated 0	Court Trial 0	Dismiss 2	Other 2	Total 6			
				Total Pending at	End of Period	152			
SHEEHAN, BRENDAN J									
Pending at Beg of Period		New Cases Filed	Cases Tra	nsferred In / Reactiv	vated	Total			
65 Terminations		0		0		65			
Bankruptcy	Default	RefVacated	Court Trial	Dismiss	Other	Tota			
1	1	0	0	3	2	7			
				Total Pending at End of Period					
UTULA, JOHN D									
Pending at Beg of Period		New Cases Filed	Cases Transferred In / Reactivat		vated	Total 177			
163 Terminations		14		0		177			
Bankruptcy	Default	RefVacated	Court Trial	Dismiss	Other	Total			
0	4	0	0	5	1	10			
				Total Pending at I	End of Period	167			
SUTULA, KATHLEEN ANN									
Pending at Beg of Period		New Cases Filed	Cases Trar	Cases Transferred In / Reactivated					
90 Terminations		5		0		95			
Bankruptcy	Default	RefVacated	Court Trial	Dismiss	Other	Total			
0	5	0	0	2	12	19			
				Total Pending at H	End of Period	76			
YNENBERG, JOAN									
Pending at Beg of Period		New Cases Filed	Cases Tran	sferred In / Reactiv	ated	Total			
112		7		1		120			
Terminations Bankruptcy	Default	RefVacated	Court Trial	Dismiss	Other	Total			
1	9	0	0	1	4	15			
				Total Pending at E	End of Period	105			
URNER, DEBORAH M									
Pending at Beg of Period		New Cases Filed	Cases Tran	sferred In / Reactive	ated	Total			
Terminations 136		8		1		145			
Terminations Bankruptcy	Default	RefVacated	Court Trial	Dismiss	Other	Total			
2	0	0	0	4	0	6			
				Total Pending at E		139			



Monthly Summary

MONTHLY SUMMARY July 2020

		TRIALS ASSIGNED JURY COURT									PENDING +					
NAME	PEND	AS CV	CR	ED TOT	CV	CR	ΤΟΤ	CV		TOT	DISP	CV	PEND FR	CR	тот	+ -
Dick Ambrose	474	39	26	65	0	0	0	0	0	0	48	277	79	135	491	- 17
Deena R. Calabrese	461	43	15	58	0	1	1	0	0	0	65	254	102	98	454	+ 7
J. Philip Calabrese	484	40	14	54	0	0	0	0	0	0	61	204	147	126	477	+ 7
Maureen Clancy	375	42	15	57	0	0	0	0	0	0	59	204	100	48	373	+ 2
Cassandra Collier-Willia	474	43	18	61	0	0	0	0	0	0	80	232	76	147	455	+ 19
Brian J. Corrigan	563	37	16	53	0	0	0	0	0	0	50	323	135	108	566	- 3
Peter J. Corrigan	495	38	14	52	0	0	0	0	0	0	61	286	66	134	486	+ 9
Nancy A. Fuerst	384	47	12	59	0	0	0	0	0	0	38	275	78	52	405	- 21
Steven E. Gall	461	43	27	70	0	0	0	0	0	0	42	255	87	147	489	- 28
Hollie L. Gallagher	412	39	15	54	0	0	0	0	0	0	49	247	83	87	417	- 5
Kelly A. Gallagher	498	41	13	54	0	0	0	0	0	0	68	250	127	107	484	+ 14
Shannon M. Gallagher	526	42	12	54	1	0	1	1	0	1	71	258	157	94	509	+ 17
Daniel Gaul	495	37	18	55	0	0	0	0	0	0	60	218	109	163	490	+ 5
Emily Hagan	446	39	19	58	0	0	0	0	0	0	63	232	103	106	441	+ 5
Wanda C. Jones	516	43	16	59	0	0	0	0	0	0	59	263	107	146	516	0
Ashley Kilbane	539	38	26	64	0	0	0	0	0	0	66	287	114	136	537	+ 2
David T. Matia	454	43	17	60	0	0	0	0	0	0	76	249	102	87	438	+ 16
Robert C. McClelland	490	42	15	57	0	0	0	0	0	0	72	283	86	106	475	+ 15
Timothy McCormick	416	41	14	55	0	0	0	1	0	1	61	275	88	47	410	+ 6
Nancy R. McDonnell	432	42	18	60	0	0	0	0	0	0	44	266	110	72	448	- 16
William T. McGinty	542	37	20	57	0	0	0	0	0	0	70	296	125	108	529	+ 13
Sherrie Miday	509	40	16	56	0	0	0	0	0	0	56	286	101	122	509	0
John P. O'Donnell	428	40	13	53	0	0	0	0	0	0	61	258	74	88	420	+ 8
John J. Russo	257	38	9	47	0	0	0	0	0	0	26	179	70	29	278	- 21
Joseph D. Russo	519	38	10	48	0	0	0	0	0	0	32	279	88	168	535	- 16
Michael J. Russo	429	37	16	53	0	0	0	0	0	0	45	236	120	81	437	- 8
Nancy Margaret Russo	227	37	16	53	0	· 1	1	0	1	1	75	117	37	51	205	+ 22
Shirley Strickland Saffold	502	38	9	47	0	0	0	0	0	0	68	277	97	107	481	+ 21
Michael P. Shaughnessy	509	39	13	52	0	0	0	0	0	0	71	276	152	62	490	+ 19
Brendan J. Sheehan	212	3	10	13	0	0	0	0	0	0	24	90	57	54	201	+ 11
John D. Sutula	696	39	22	61	0	0	0	0	0	0	78	322	166	191	679	+ 17
Kathleen Ann Sutula	460	40	12	52	0	1	1	0	0	0	61	267	75	109	451	+ 9
Joan Synenberg	451	41	20	61	0	0	0	0	0	0	77	253	104	78	435	+ 16
Deborah M. Turner	522	38	12	50	0	0	0	0	0	0	67	261	139	105	505	+ 17
TOTALS	15658	1324	538	1862	1	3	4	2	1	3	2004	8556	3461	3499	15516	+ 142



Year to Date Summary

SUMMARY FOR THE COURT January - July 2020

	TRIALS ASSIGNED JURY COURT PENDING															
NAME	DEND		SSIGN		CV						DICD	CV	PEND		TOT	+
NAME	PEND	CV	CR	ΤΟΤ	CV	CR	ΤΟΤ	CV	_	ΤΟΤ	DISP	CV	FR	CR	TOT	
Dick Ambrose	469	283	148	431	0	2	2	0	1	1	409	277	79	135	491	- 22
Deena R. Calabrese	422	287	134	421	0	1	1	1	0	1	389	254	102	98	454	- 32
J. Philip Calabrese	449	279	153	432	0	3	3	0	0	0	404	204	147	126	477	- 28
Maureen Clancy	398	269	121	390	0	4	4	0	0	0	415	225	100	48	373	+ 25
Cassandra Collier-Willia	442	280	184	464	0	4	4	0	0	0	451	232	76	147	455	- 13
Brian J. Corrigan	511	272	142	414	0	3	3	0	0	0	359	323	135	108	566	- 55
Peter J. Corrigan	454	274	129	403	0	1	1	0	0	0	371	286	66	134	486	- 32
Nancy A. Fuerst	415	271	125	396	0	2	2	0	0	0	406	275	78	52	405	+ 10
Steven E. Gall	490	276	178	454	0	0	0	0	0	0	455	255	87	147	489	+ 1
Hollie L. Gallagher	397	279	145	424	1	0	1	0	3	3	404	247	83	87	417	- 20
Kelly A. Gallagher	480	271	150	421	1	2	3	0	0	0	417	250	127	107	484	- 4
Shannon M. Gallagher	486	280	157	437	2	0	2	1	0	1	414	258	157	94	509	- 23
Daniel Gaul	480	278	147	425	1	2	3	1	0	1	415	218	109	163	490	- 10
Emily Hagan	470	296	132	428	0	0	0	0	0	0	457	232	103	106	441	+ 29
Wanda C. Jones	472	297	160	457	1	2	3	0	0	0	413	263	107	146	516	- 44
Ashley Kilbane	524	272	172	444	0	1	1	0	0	0	431	287	114	136	537	- 13
David T. Matia	456	288	143	431	1	2	3	0	1	1	449	249	102	87	438	+ 18
Robert C. McClelland	531	277	137	414	2	1	3	0	0	0	470	283	86	106	475	+ 56
Timothy McCormick	417	284	121	405	0	1	1	1	1	2	412	275	88	47	410	+ 7
Nancy R. McDonnell	469	279	98	377	0	6	6	0	1	1	398	266	110	72	448	+ 21
William T. McGinty	516	275	154	429	0	1	1	0	0	0	416	296	125	108	529	- 13
Sherrie Miday	498	277	156	433	2	0	2	0	1	1	422	286	101	122	509	- 11
John P. O'Donnell	412	281	119	400	0	2	2	1	2	3	392	258	74	88	420	- 8
John J. Russo	152	257	91	348	0	1	1	1	0	1	222	179	70	29	278	- 126
Joseph D. Russo	501	259	150	409	0	0	0	0	0	0	375	279	88	168	535	- 34
Michael J. Russo	427	289	123	412	0	0	0	3	2	5	402	236	120	81	437	- 10
Nancy Margaret Russo	280	282	137	419	0	3	3	0	1	1	494	117	37	51	205	+ 75
Shirley Strickland Saffold	456	291	115	406	1	1	2	0	0	0	381	277	97	107	481	- 25
Michael P. Shaughnessy	492	275	122	397	0	0	0	2	1	3	399	276	152	62	490	+ 2
Brendan J. Sheehan	358	39	62	101	0	0	0	0	1	1	258	90	57	54	201	+ 157
John D. Sutula	667	284	189	473	1	0	1	1	0	1	461	322	166	191	679	- 12
Kathleen Ann Sutula	446	286	125	411	0	3	3	0	0	0	406	267	75	109	451	- 5
Joan Synenberg	408	281	173	454	1	0	1	0	1	1	427	253	104	78	435	- 27
Deborah M. Turner	517	288	119	407	0	3	3	0	1	1	419	261	139	105	505	+ 12
TOTALS	15362		4711		14		65		17		13813	-01	3461		15516	
		9256		13967		51		12		29		8556		3499		- 154



Corrections/Adjustments