

Statistics Report September 2020

# Brendan J. Sheehan Administrative and Presiding Judge

## TABLE OF CONTENTS

#### **Criminal Statistics**

Newly Filed, Re-Activated and Transferred in Cases	4
Yearly Criminal Terminations	5
Pending Criminal Cases End of Period	6
Clearance Rate	7
Arrest to Disposition Timeline	8
Average Arrest to Disposition Timeline (Jail Cases)	9
Average Arrest to Disposition Timeline (Non-Jail Cases)	10
Average Arrest to Disposition Timeline (Jail and Non-Jail Cases)	11
Yearly Average Arrest to Disposition Timeline	12
Indictments and Informations Filed With the Clerk of Courts	13
Bail Case Arraignment Activity	14
Overall Arraignment Statistics	15
Foreclosure Statistics	
Total Pending Judicial Foreclosure Cases Referred to Magistrates	17
Total Pending Tax Lien & Certificate Cases Referred to Magistrates	18
Percentage of Pending Judicial Foreclosure Cases By Filing Year	19
Judicial Foreclosure Clearance Rate Year 2020	20
Avg. Number of Days to Disp. (Excl. Bank. Stays & Tax Lien & Tax Cert.)	
Avg. Number of Days to Disp. (Excl. Bank. Stays & Incl. Tax Lien & Tax Cert.)	22
Total New Judicial Foreclosure Filings	
New Marsh of Lien/Quiet Title/Partition Case Filings for Years 2005 – 2020 YTD	24
New Marsh of Lien/Quiet Title/Partition Case Filings by month for 2020 YTD	24
New Tax Lien & Certificate Filings for Years 2005 – 2020 YTD	25
New Tax Lien & Certificate Filings by Month for Year 2020 YTD	25
Total New Judicial Foreclosure Filings Years 2005 – 2020 YTD	26
Total New Judicial Foreclosure Filings by Month for Year 2020 YTD	26
Magistrate's Monthly Reports	27
Report CMSR1062 - Judicial Foreclosure Statistics by Judge	35
Monthly Summary	41
Year to Date Summary	
Corrections/Adjustments	45

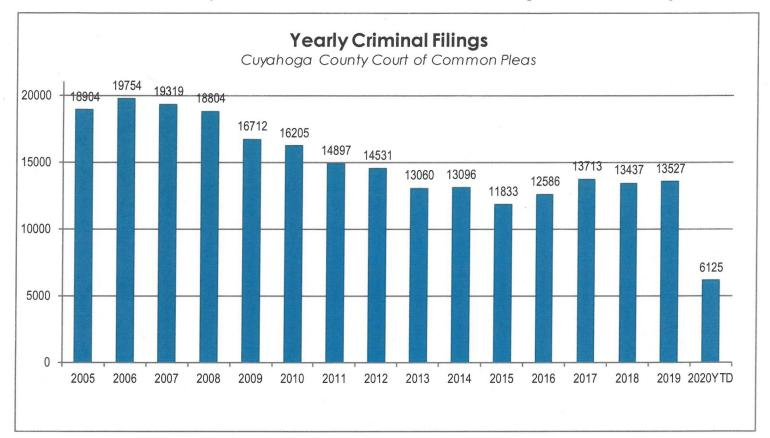


# **Criminal Case Statistics**



### Newly Filed, Re-Activated and Transferred in Cases

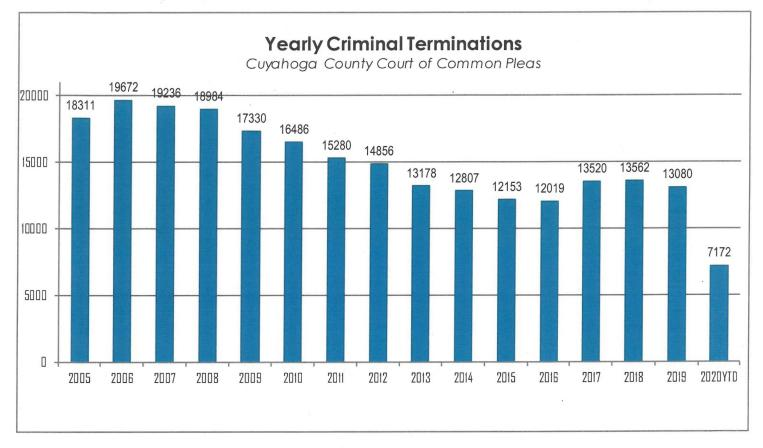
The following chart is a representation of all filed cases in Cuyahoga County Court of Common Pleas from 2005 – September 2020. Newly filed cases are defined as having been arraigned and assigned to a Judge. Re-activated cases are defined as cases where a defendant was unavailable for trial and has now become ready to proceed. Transferred cases are defined as cases moved from one judge's docket to another. This could be due to re-assignment to a Mental Health Judge or after additional information indicates that by Court rule, the case should have been assigned to another Judge.





## Yearly Criminal Terminations

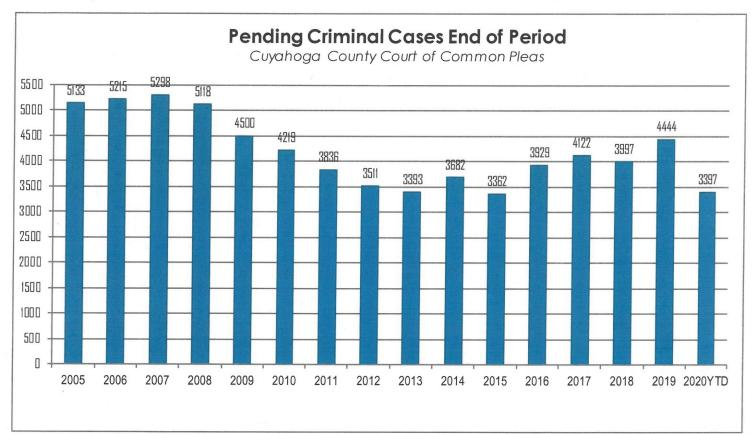
The following chart represents cases that have been terminated by the court from 2005 – September 2020. These cases have been terminated either by trial; plea, dismissal or a defendant is unavailable for trial or sentencing.





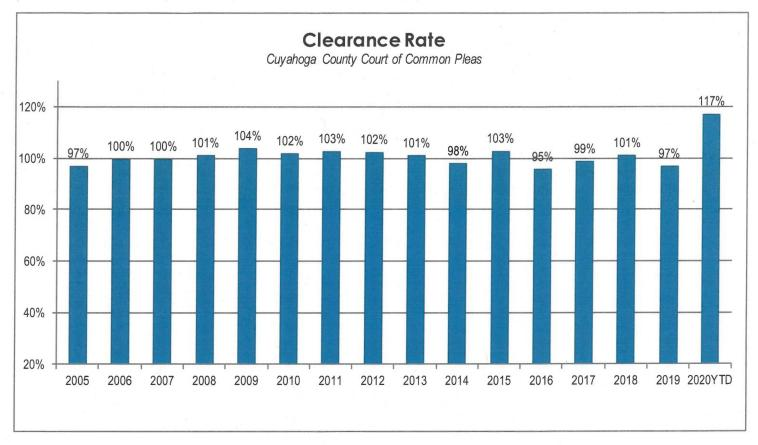
#### Pending Criminal Cases End of Period

The following chart represents the total number of cases pending at the end of the reporting period from 2005 – September 2020. Pending criminal cases at the end of the period is determined by adding the total number of pending cases at the beginning of the reporting period, and all newly filed, re-activated and transferred in cases. The total number of cases terminated in the period is subtracted from the sum total pending at the beginning of the period to give the value pending at the end of the period.



#### **Clearance Rate**

The Clearance Rate is the total number of outgoing cases as a percentage of the number of incoming cases. Clearance rate measures whether the court is keeping up with its incoming caseload. If cases are not disposed in a timely manner, a backlog of cases awaiting disposition will grow. A Clearance Rate of 100% indicates that at least as many cases have been filed, reopened, or reactivated in a period have been disposed.





#### Arrest to Disposition Timeline

Arrest to disposition timeline is a method to measure how felony cases flow through the Cuyahoga County Criminal Justice System. By capturing how long a case takes to move from stage to stage, we can examine where problems may exist and where potential improvements in case processing can be made.

The source data was extracted from the Cuyahoga County Court of Common Pleas Case Management System. The overall population of sample data was based on cases terminated in a given month excluding cases that have gone through diversion programs. A case is defined as a defendant and all charges involved in a single incident. The period for the extracted data is from September 2020.

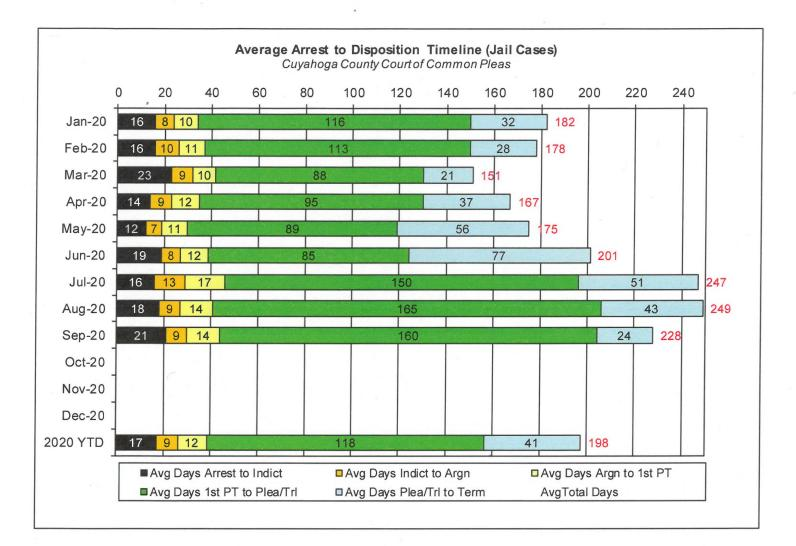
The stages examined were:

Arrest to Indictment Indictment to Arraignment Arraignment to 1<sup>st</sup> Pre-Trial 1<sup>st</sup> Pre-Trial to Plea/Trial Plea/Trial to Termination

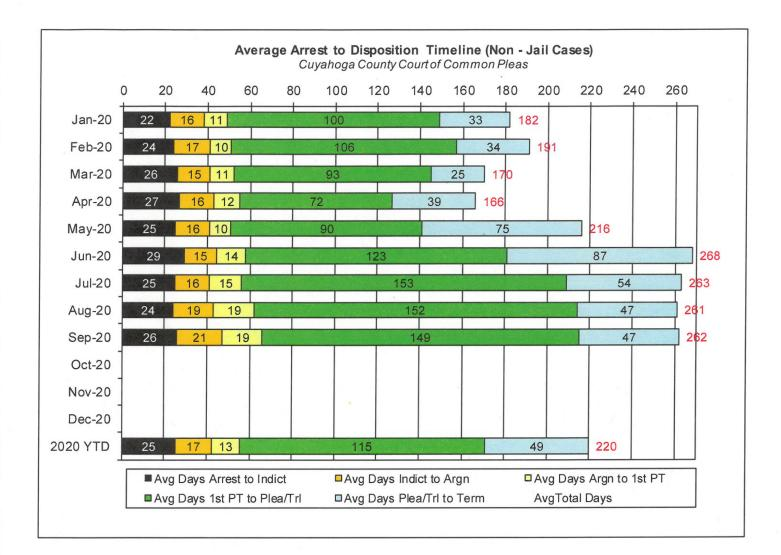
Due to the fact that each case may or may not have all of the stage date elements, a method to arrive at stage averages was applied. For a case to be included in the average for a stage there would need to be both dates for the given stage. A case would be included in the Arrest to Indictment stage if both arrest date and indictment date were available. This method was applied to each of the five stages. Next we calculated the total number of cases that met the date criteria for each of the ranges and also the total number of days between each date. To arrive at an average, the total number of days for each case in each range was calculated and divided by the total number of cases that met the date criteria. If a case had a time period or periods where the defendant was capiased or referred to the Psych Clinic, that amount of time was subtracted from the appropriate range. For re-indicted cases, the original arrest date is used.

The following three charts are for Jail, Non-Jail and combined Jail and Non-Jail cases. Jail and Non-Jail cases are defined by the posting of bond prior to plea or trial.

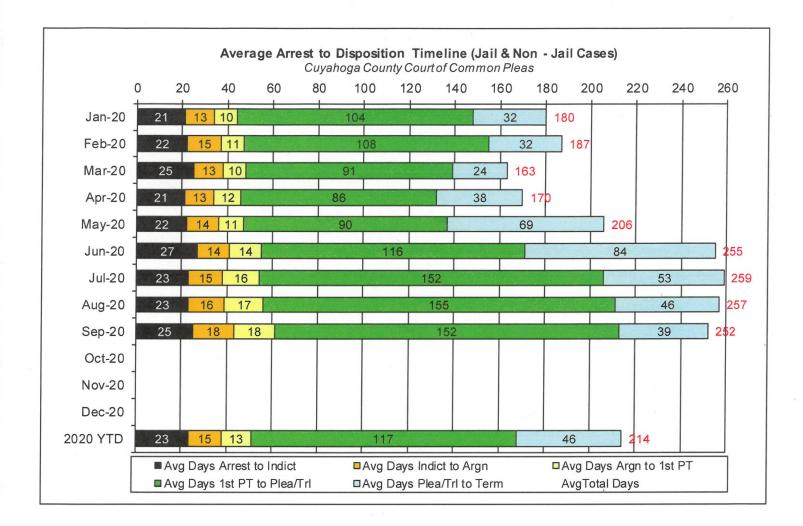
## Average Arrest to Disposition Timeline (Jail Cases)

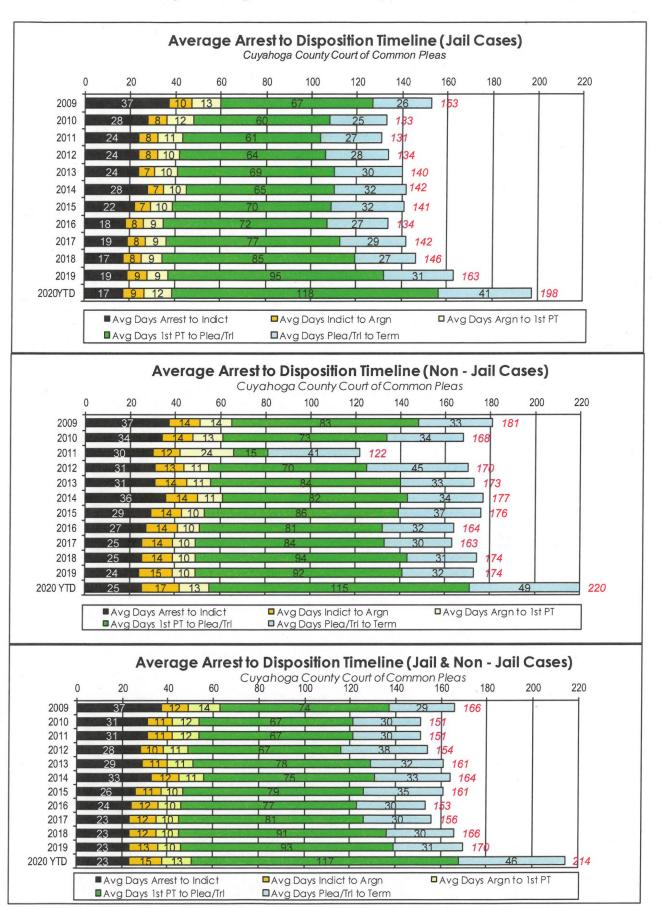


## Average Arrest to Disposition Timeline (Non-Jail Cases)



## Average Arrest to Disposition Timeline (Jail and Non-Jail Cases)

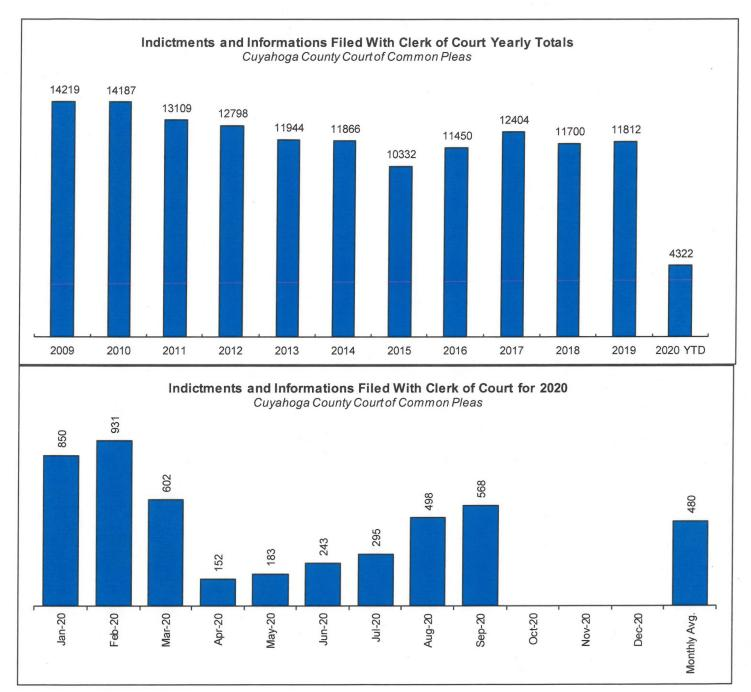




#### Yearly Average Arrest to Disposition Timeline

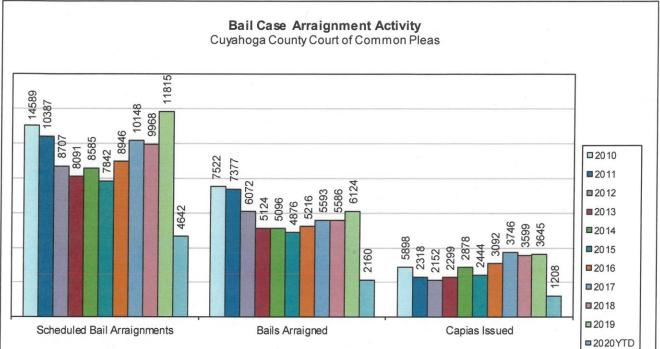
#### Indictments and Informations Filed With the Clerk of Courts

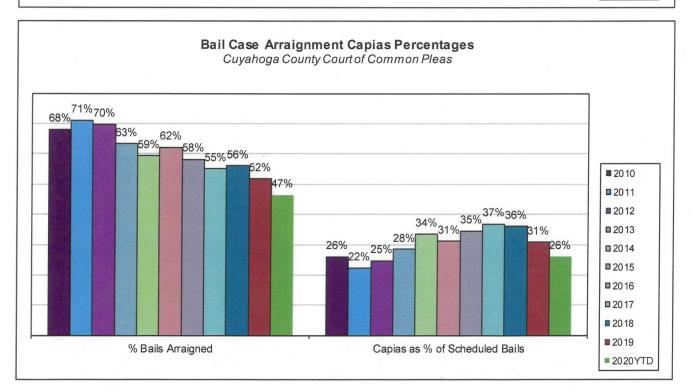
The following charts are reflective of Indictments and Informations filed with the Criminal Clerk of Courts from 2000. The source for this information was the Criminal Clerk's Office.



## Bail Case Arraignment Activity

The following charts are reflective of arraignment activity where the defendant was not incarcerated at the time of arraignment. The source for this information was the Criminal Records Department.

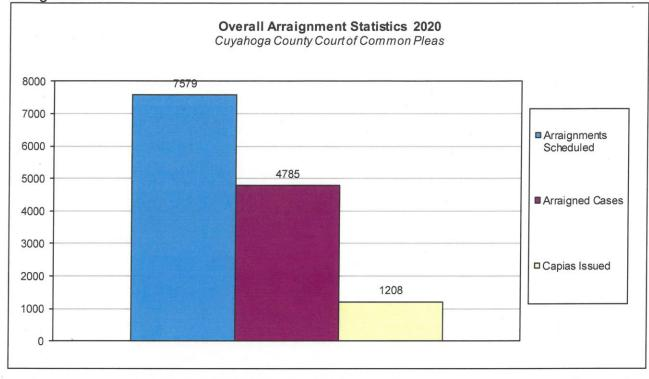


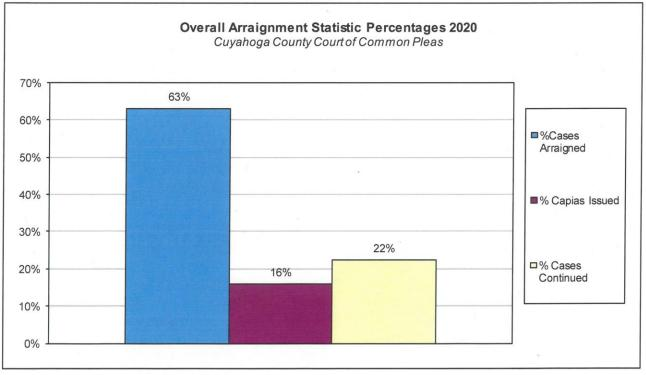




#### **Overall Arraignment Statistics**

The arraignment statistics were provided by the Criminal Records Department. They are provided to give a representation of arraignment activity in the Court in 2020. These statistics include jail and non – jail arraignments.





[15]

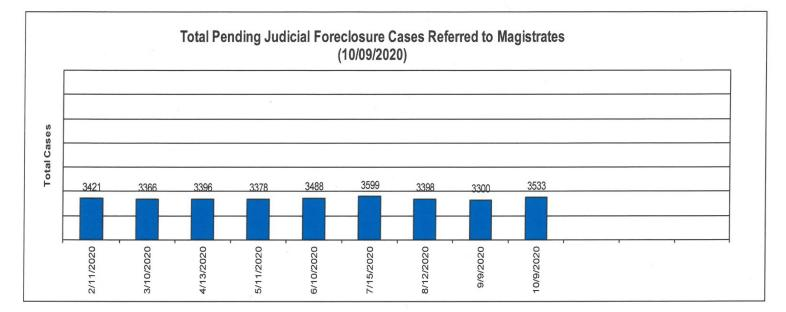


# Judicial Foreclosure Statistics

<sup>1</sup> For clarification purposes, Foreclosure cases in this report are identified as Judicial Foreclosure filings (filing codes 1460 (Foreclosure Marsh. Of Lien), 1465(Tax Lien), 1466 (Tax Certificate), 1470 (Quiet Title), and 1480 (Partition)). These cases are different from Board of Revision Foreclosures, which are not reported here.

#### **Total Pending Judicial Foreclosure Cases Referred to Magistrates**

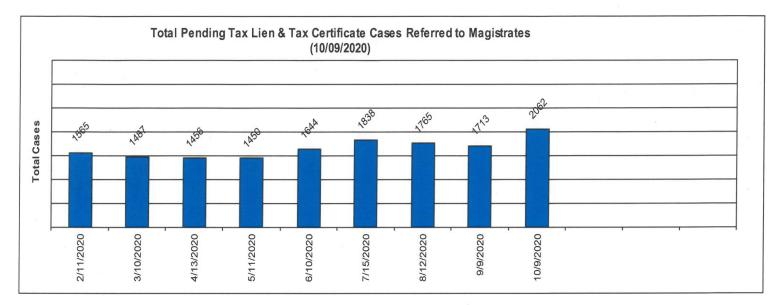
The following chart is a display of the total number of pending Judicial Foreclosure cases referred to the Magistrates on specific dates. The table below shows the number of these cases pending from each year since 2005.



	As of:	2/11/2020	3/10/2020	4/13/2020	5/11/2020	6/10/2020	7/15/2020	8/12/2020	9/9/2020	10/9/2020		5
Year												
2007										1		
2011		1	1	1	1	1	1	1	1	1		
2012		1	1	1	1	1	1	1	2	2		
2013		1	1	1	1	2	3	3	2	2		
2014		7	7	7	7	7	7	6	6	6		
2015		11	9	9	9	10	11	11	11	10		
2016		13	13	13	13	12	11	11	13	12		
2017		25	22	22	21	22	23	24	24	21		
2018		181	148	142	137	130	123	112	102	91		
2019		2670	2285	2149	2114	1957	1800	1582	1387	1211		
2020		511	879	1051	1074	1346	1619	1647	1752	2176		
Total		3421	3366	3396	3378	3488	3599	3398	3300	3533		

#### Total Pending Tax Lien & Certificate Cases Referred to Magistrates

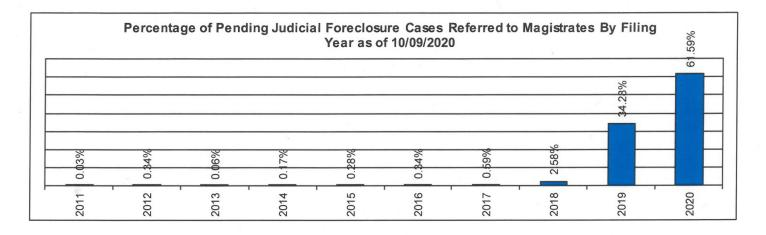
The following chart is a display of the number of pending tax Judicial Foreclosure cases referred to the Magistrates on specific dates. The table below shows the number of pending tax Judicial Foreclosure cases in each year since 2005.



	As of:	2/11/2020	3/10/2020	4/13/2020	5/11/2020	6/10/2020	7/15/2020	8/12/2020	9/9/2020	10/9/2020		
Year												
2010	· · · · ·						1	1	1	1		
2011		1	1	1	1	1	1	1	1	1		
2012		1	1	1	1	1	1	2	2	2		
2013		1	1	1	1	2	3	3	2	2		
2014		2	2	2	2	3	3	2	2	2		
2015		4	4	4	4	5	6	6	6	5		
2016		2	2	2	2	2	1	1	1	2		
2017		3	2	2	2	2	3	4	4	3		
2018		64	50	50	50	47	43	39	34	29		
2019		1350	1147	1069	1063	988	913	790	661	556		
2020		137	277	324	324	593	863	916	999	1459		
Total		1565	1487	1456	1450	1644	1838	1765	1713	2062		

## Percentage of Pending Judicial Foreclosure Cases By Filing Year

The following chart is a representation of the total number of pending Judicial Foreclosure cases by filing year expressed as a percentage on a specific date. The table below is the supporting data for this chart.

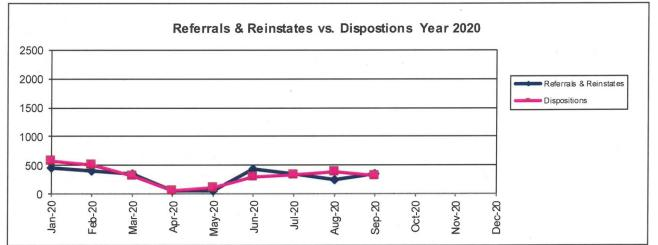


	As of:	10/9/2020	% of Total
Year			
2011		1	0.03%
2012		2	0.34%
2013		2	0.06%
2014		6	0.17%
2015		10	0.28%
2016		12	0.34%
2017		21	0.59%
2018		91	2.58%
2019	-	1211	34.28%
2020		2176	61.59%
Total		3533	100.00%

#### Judicial Foreclosure Clearance Rate Year 2020

The Clearance Rate is the number of outgoing cases as a percentage of the number of incoming cases. Clearance rate measures whether the court is keeping up with its incoming caseload. If cases are not disposed in a timely manner, a backlog of cases awaiting disposition will grow. A Clearance Rate of 100% indicates that at least as many cases as have been filed, reopened, or reactivated in a period have been disposed.



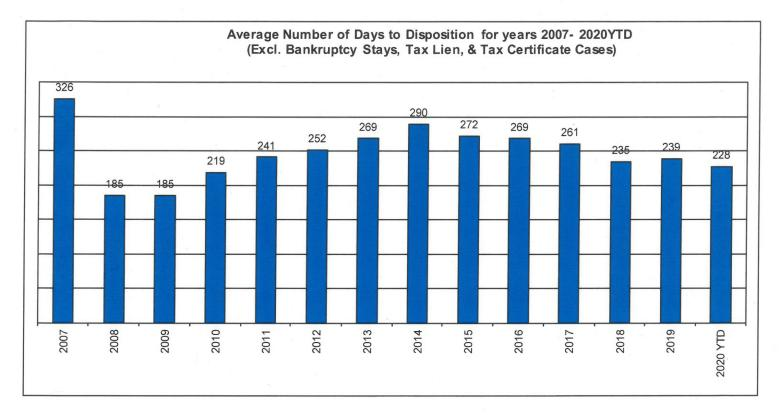


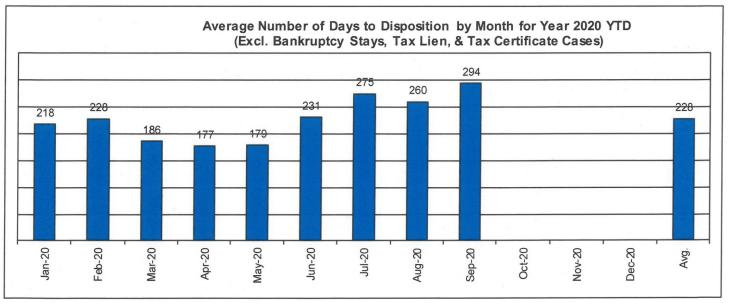
	<b>Referrals &amp;</b>		Clearance
	Reinstates	Dispositions	Rate
Jan-20	449	583	130%
Feb-20	398	511	128%
Mar-20	354	321	91%
Apr-20	53	63	119%
May-20	54	105	194%
Jun-20	429	303	71%
Jul-20	344	333	97%
Aug-20	241	380	158%
Sep-20	346	322	93%
Oct-20			
Nov-20			
Dec-20			
Avg	296	325	109%
Total	2668	2921	



#### Avg. Number of Days to Disp. (Excl. Bank. Stays & Tax Lien & Tax Cert.)

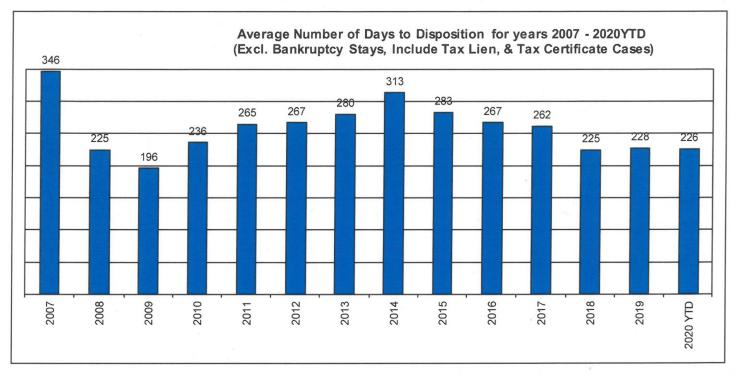
The average number of days to disposition is the number of days from filing to a final disposition entry being filed with the Clerk of Court. The data sample is based on all judicial foreclosure cases terminated by decree or dismissal (cases terminated by bankruptcy are not included) in a month. Each case is examined to determine the number of days between filing and termination with the periods that a case may have been in bankruptcy subtracted. Adding the total days of all of the cases minus bankruptcy periods and dividing by the total number of cases calculates the average. In the following chart, tax judicial foreclosure cases are excluded.

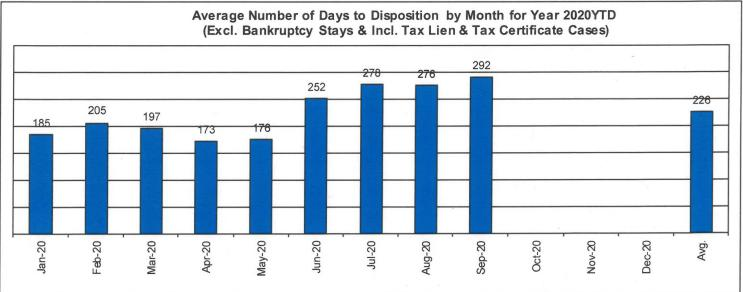




#### Avg. Number of Days to Disp. (Excl. Bank. Stays & Incl. Tax Lien & Tax Cert.)

The average number of days to disposition is the number of days from filing to a final disposition entry being filed with the Clerk of Court. The data sample is based on all Judicial Foreclosure cases terminated by decree or dismissal (cases terminated by bankruptcy are not included) in a month. Each case is examined to determine the number of days between filing and termination with the periods that a case may have been in bankruptcy subtracted. Adding the total days of all of the cases minus bankruptcy periods and dividing by the total number of cases calculates the average. In the following chart, all types of Judicial Foreclosure cases are included.



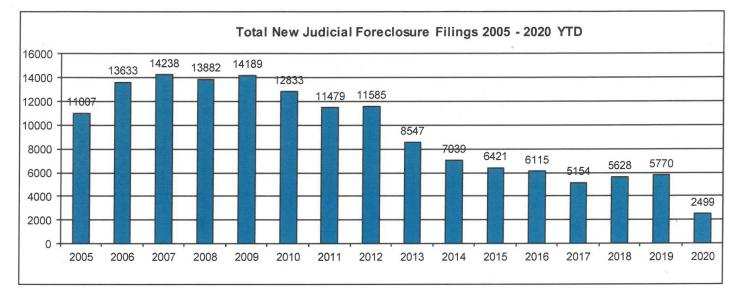




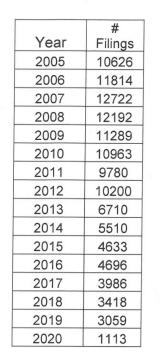
#### **Total New Judicial Foreclosure Filings**

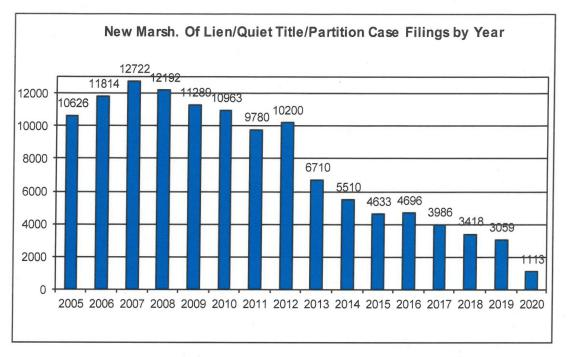
The following charts are provided as a historical view of new judicial foreclosure filings.

- 1. Total New Judicial Foreclosure Filings from 2000 2020 by year
- 2. Total New Marsh of Lien/Quiet Title/Partition Filings from 2005 2020 by month
- 3. Total New Tax Lien & Tax Certificate Filings for 2005 2020 by month
- 4. Total New Judicial Foreclosure Filings from 2005 2020 by month

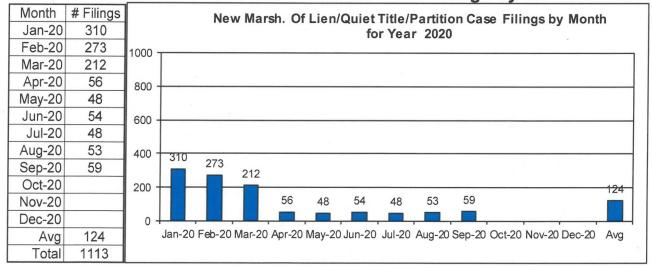


New Marsh of Lien/Quiet Title/Partition Case Filings for Years 2005 – 2020 YTD

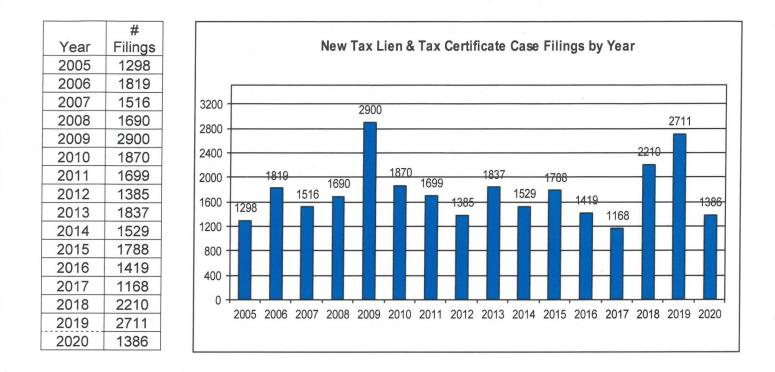




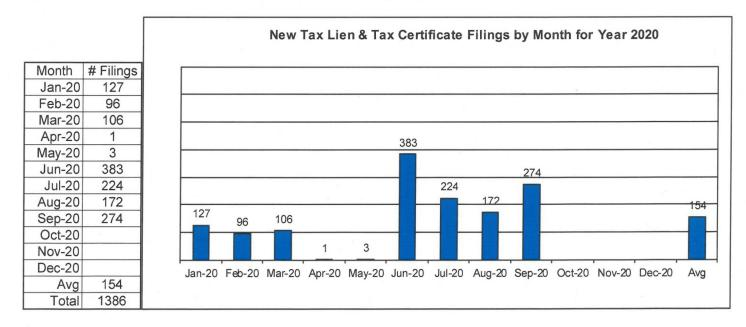
## New Marsh of Lien/Quiet Title/Partition Case Filings by month for 2020 YTD



### New Tax Lien & Certificate Filings for Years 2005 – 2020 YTD



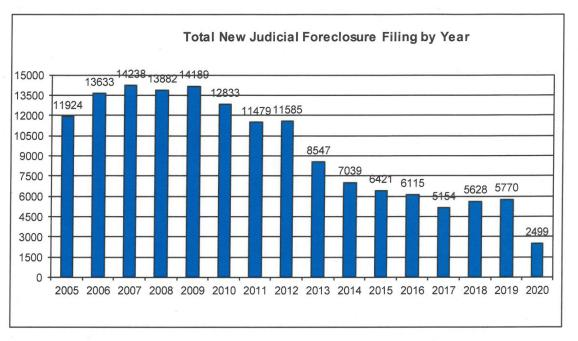
## New Tax Lien & Certificate Filings by Month for Year 2020 YTD



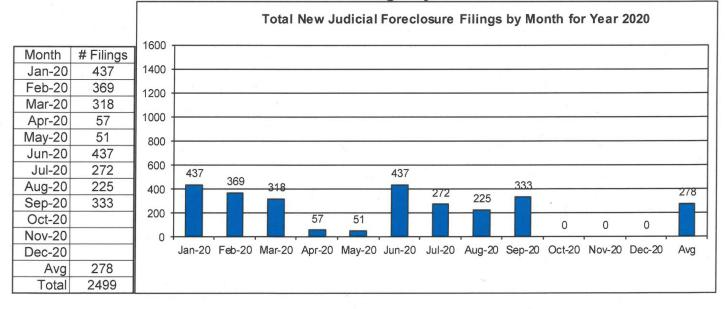


### Total New Judicial Foreclosure Filings Years 2005 – 2020 YTD

Year	# Filings
2005	11924
2006	13633
2007	14238
2008	13882
2009	14189
2010	12833
2011	11479
2012	11585
2013	8547
2014	7039
2015	6421
2016	6115
2017	5154
2018	5628
2019	5770
2020YTD	2499



### Total New Judicial Foreclosure Filings by Month for Year 2020 YTD



### Magistrate's Monthly Reports

The Magistrates' Monthly Report consists of 5 reports. Below is a description of each.

#### Magistrate's Monthly Supplemental Journal Entry Report (R415)

Retrieves total number of supplemental entries and Decrees of Confirmation of Sheriff's sale created during a specific period. A supplemental entry is any journal created by a magistrate, which does not close out a case. For example, any magistrate's order (MG) setting a hearing, any journal entry (JE) ruling on a motion, journals confirming Sheriff's sales, etc.).

#### Magistrate's Full Disposition Count by Magistrate Report (R413)

Retrieves total number of cases disposed of during a specific period. The dispositions are grouped by Magistrate and then broken down by the type of disposition (i. e. Default, Dismissed with Prejudice, Dismissed without Prejudice, etc.) This report can be printed three different ways. Including tax cases (Full Dispositions), excluding tax cases (Non-Tax Dispositions), and Tax cases only (Tax Dispositions).

#### Magistrate's Monthly Cases Referred/Reinstated Report (R418)

Retrieves newly filed cases referred to the Magistrates Dept. and cases previously disposed by the Magistrates Dept. that are reinstated and re-referred to the magistrates. The cases are separated by Tax (filing code 1465; Tax Judicial Foreclosure & 1466; Tax Certificate Judicial Foreclosure) and Non-Tax (1460; Judicial Foreclosure Marsh. Of Lien, 1480; Partition, 1470; Quiet Title, misc. (i. e. 1391; Contract Other, etc.).

#### Magistrate's Monthly Hearing Totals Report (R3146)

Retrieves total number of hearings held during one month. The hearings are grouped by Magistrate and then broken down by what type hearing was held (i. e. Default, Pretrial, etc.).

#### Magistrate's Monthly Case Load Report (R3147)

Retrieves individual caseload totals for individual magistrates during a specific period. The cases are grouped by magistrate and then broken down by case type (i. e. tax judicial foreclosure, tax certificate judicial foreclosure and non-tax judicial foreclosure).

OFFICE OF THE MAGISTRATES MAGISTRATE'S MONTHLY SUPPLEMENTALS BY CASE REPORTING PERIOD: SEPTEMBER 2020

224

PAGE: 1 CMSR415D

#### DATE: 10/09/2020 TIME: 12:50 PM

SUPPLEMENTALS
AUGUSTYN

BAKER		0
BUCHA		154
DAY		274
DYKE		203
GONZALEZ		0
GOZELANCZYK		183
HIPPLEY		0
JACKSON		225
JACKSON		104
KLEIN		110
LUCAS		96
LUNSFORD		192
WEISS		0
UNACCOUNTED	FOR	0
	TOTAL	1765
CONFIRMATIONS		
	TOTAL	0

DATE: 10/09/2020

TIME: 12:51 PM

#### CUYAHOGA COUNTY COURT OF COMMON PLEAS OFFICE OF THE MAGISTRATES Full Disposition Count by Magistrate REPORTING PERIOD: FROM 09/01/2020 TO 09/30/2020

PAGE: 1 CMSR413

MagID	Dispose Type	Tax Cert.	Tax Treas.	Total
KCA				
	Bank Def	0	0	1
	Dism	0 0	0	4 10
	Ref. Vacate	0	0	0
	<b>Court Trial</b>	0	0	0
	Other	0	11	12
MAG'S 1	TOTAL	0	11	<u>27</u>
CDD	5			
GDB	Bank	0	0	0
	Def	Ő	0	0
	Dism	0	0	4
	Ref. Vacate	0	0	0
	Court Trial	0	0	0
MAG'S T	Other <u>OTAL</u>	0	0	0 <u>4</u>
SMB	Bank	0	1	1
	Def	1	0	4
	Dism	0	0	5
	Ref. Vacate	0	0	0
	Court Trial Other	0 0	0 7	2
MAG'S T		1	8	21
	2	2		
CED	Bank	0	1	2
	Def	2	0	2 9
	Dism	2	3	11
	Ref. Vacate	0	0	0
	Court Trial	0	0	0
MAG'S T	Other OTAL	0 4	13 17	14 <u>36</u>
JTD	<b>D</b> 1	0	0	0
	Bank Def	0	0 0	0 7
	Dism	1	1	9
	Ref. Vacate	0	0	0
	<b>Court Trial</b>	0	0	0
	Other	0	13	14
MAG'S T	<u>OTAL</u>	1	14	<u>30</u>
BSG				
	Bank	0	0	0
	Def	0	11	14
	Dism Ref. Vacate	0 0	0 0	8 0
	Court Trial	0	0	0
	Other	0	6	7
MAG'S TO	DTAL	0	17	<u>29</u>
ARJ	3			
	Bank	0	0	1
	Def	0	0	5
	Dism	1	2	14
	Ref. Vacate Court Trial	0	0	0 0
	Other	0	19	22
MAG'S TO		1	21	42
П.Y.		ι. I		1
JLJ	Bank	0	0	1
	Def	0	0	9
	Dism	0	2	5
1997 - 2020				

Decrees	225
Defaults	68
Other	155
<b>Court Trial</b>	2
Dismissals	89
Bankruptcy	8
Ref. Vacated	0
Grand Total	322

#### DATE: 10/09/2020

TIME: 12:51 PM

#### CUYAHOGA COUNTY COURT OF COMMON PLEAS OFFICE OF THE MAGISTRATES Full Disposition Count by Magistrate REPORTING PERIOD: FROM 09/01/2020 TO 09/30/2020

PAGE: 2 CMSR413

MagID	Dispose Type	Tax Cert.	Tax Treas.	Total
	Ref. Vacate	0	0	0
	Court Trial	0	0	Ő
	Other	1	23	28
MAG'S T		1	25	43
				<u>10</u>
MK				
	Bank	0	0	0
	Def	0	0	3
	Dism	0	2	5
	Ref. Vacate	0	0	0
	Court Trial	0	0	0
	Other	1	12	16
MAG'S T		1	14	<u>24</u>
PL		2		
rL	Bank	0	0	1
	Def			
	Dism	0	0	5
		0	1	6
	Ref. Vacate	0	0	0
	Court Trial	0	0	0
	Other	0	6	7
MAG'S TO	DIAL	0	7	<u>19</u>
GL				
	Bank	0	0	1
	Def	1	0	7
	Dism	0	2	8
	Ref. Vacate	0	ō	Ő
	Court Trial	Ő	0	0
	Other	Ő	17	19
MAG'S TO		1	19	<u>35</u>
CNV				
CW	Deals	0	0	0
	Bank	0	0	0
	Def	1	0	1
	Dism	0	0	4
	D.C. M			
	Ref. Vacate	0	0	-
	<b>Court Trial</b>	0	0	0
MAG'S TO	Court Trial Other		•	-

**DATE:** 10/09/2020 **TIME:** 12:51 PM

#### OFFICE OF THE MAGISTRATES MAGISTRATE'S MONTHLY REF/REIN CASES FROM 09/01/2020 TO 09/30/2020

**CMSR418** 

MAGISTRATE			NEW REFE			REINSTATED			
		Tax Treas.	Tax Cert.	Non-Tax	Total	Tax Treas.	Tax Cert.	Non-Tax	Total
AUGUSTYN/KEVIN/C		10	1	5	16	0	0	1	1
BAKER/GAIL/D		24	0	3	27	0	0	0	0
BUCHA/STEPHEN/M		18	0	12	30	0	0	0	0
DAY/CHRISTOPHER/E		26	0	7	33	0	0	1	1
DYKE/JOHN/T		29	0	7	36	0	0	0	0
GOZELANCZYK/BRIAN/S		25	0	. 7	32	0	0	0	0
JACKSON/AMY/R		23	1	9	33	0	0	0	0
JACKSON/JIM/L		22	1	6	29	0	0	0	0
KLEIN/MONICA/		15	1	4	20	0	0	0	0
LUCAS/PAUL/		31	0	1	32	0	0	0	0
LUNSFORD/GINA/		24	0	4	28	0	0	0	0
WEISS/CAROL/		23	0	5	28	0	0	0	0
TOTAL		270	4	70	344	0	0	2	2
COMBINED TOTAL	346								

DATE: 10/09/2020 TIME: 12:51 PM

#### OFFICE OF THE MAGISTRATES MAG MONTHLY HEARING TOTALS Reporting Period: September 2020

330

PAGE: 1 CMSR3146

		Monthly Hearing Total
AUGUSTYN		- 
Default Hearings	0	
Tax Hearings	0	
Pretrials	31	
TOTAL:	31	
BAKER		
Default Hearings	0	
Tax Hearings	0	
Pretrials	2	
TOTAL:	2	
BUCHA		
Default Hearings	0	
Tax Hearings	0	
Pretrials	26	
TOTAL:	26	
DAY		
Default Hearings	0	
Tax Hearings	0	
Pretrials	45	
TOTAL:	45	
DYKE		
Default Hearings	0	
Tax Hearings	0	
Pretrials	22	
TOTAL:	22	
GOZELANCZYK		
Default Hearings	0	
Tax Hearings	0	
Pretrials	45	
TOTAL:	45	
JACKSON		
Default Hearings	0	
Tax Hearings	0	
Pretrials	34	
TOTAL:	34	
JACKSON		
Default Hearings	0	
Tax Hearings	0	
Pretrials	44	
TOTAL:	44	
KLEIN		
Default Hearings	0	
Tax Hearings	0	
Pretrials	38	
TOTAL:	38	
LUCAS		
Default Hearings	0	
Tax Hearings	0	
Pretrials	12	

DATE: 10/09/2020 TIME: 12:51 PM

#### OFFICE OF THE MAGISTRATES MAG MONTHLY HEARING TOTALS Reporting Period: September 2020

PAGE: 2 CMSR3146

TOTAL:	12
LUNSFORD	
Default Hearings	0
Tax Hearings	0
Pretrials	31
TOTAL:	31

DATE: 10/09/2020 TIME: 12:51 PM

# Office of the Magistrates Magistrate's Monthly Case Load MONTH: SEPTEMBER 2020

PAGE: 1 CMSR3147

				MONT	1: SEPTEMBER 202	0,		
Magistrate Name	istrate Name N			Tax Cert.	,	Tax Treas.	Total Tax	Total Cases
AUGUSTYN		62		2		72	74	136
BAKER		122		4		177	181	303
BUCHA		96		1		96	97	193
DAY		114		5		91	96	210
DYKE		81		0		106	106	187
GOZELANCZYK		194		3		220	223	417
JACKSON		166		5		171	176	342
JACKSON		138		3		116	119	257
KLEIN		125		5		110	115	240
LUCAS		179		10		291	301	480
LUNSFORD		143		6		177	183	326
WEISS		137		8		145	153	290
	Non Tax Total:	1557	Cert.Tax Total:	52	Tax Treas. Total:	1772	<b>Total Tax:</b> 1824	Total Cases: 3381

Non Tax Total: 1557

© PROWARE 1997 - 2020



#### Report CMSR1062 - Judicial Foreclosure Statistics by Judge

Report CMSR1062 provides a list of judicial foreclosure case activity for each Judge. The report identifies how many cases were pending at the beginning of the period. The new cases filed and cases that were transferred in or reactivated are added to the number pending at the beginning of the period. It then shows the type and number of terminations for the period. The total terminations are subtracted from the total pending which provides the pending at the end of the period.

Foreclosure Statistics by Judge

DATE: 10/09/2020 TIME: 12:48 PM

**Reporting Period:** September 2020

PAGE: 1 **CMSR1062** 

Judge								
AMBROSE, DICK Pending at Beg of Period 67		New Cases Filed 15	Cases Tra	nsferred In / Reactiv	vated	Total 83		
Terminations Bankruptcy 0	Default 3	RefVacated 0	Court Trial 0	Dismiss 3	Other 5	Total 11		
				Total Pending at I	End of Period	72		
CALABRESE, DEENA R Pending at Beg of Period 93		New Cases Filed 9	Cases Tra	nsferred In / Reactiv 0	rated	Total 102		
Terminations Bankruptcy 0	Default 0	RefVacated 0	Court Trial 0	Dismiss 1	Other 4	Total 5		
				End of Period	97			
CALABRESE, J. PHILIP Pending at Beg of Period 150 Terminations		New Cases Filed C		Cases Transferred In / Reactivated 0				
Bankruptcy	Default 1	RefVacated 0	Court Trial	Dismiss 2	Other 2	Total 6		
				Total Pending at E	End of Period	157		
CLANCY, MAUREEN Pending at Beg of Period 94		New Cases Filed 11	Cases Tran	nsferred In / Reactive 0	ated	Total 105		
Terminations Bankruptcy 0	Default 2	RefVacated 0	Court Trial 0	Dismiss 4	Other 7	Total 13		
				Total Pending at E	and of Period	92		
COLLIER-WILLIAMS, CASSANDRA Pending at Beg of Period 74	195	New Cases Filed 6				Total 80		
Terminations Bankruptcy 0	Default 0	RefVacated 0	Court Trial 0	Dismiss 0	Other 0	Total 0		
			40 -	Total Pending at E	nd of Period	80		
CORRIGAN, BRIAN J Pending at Beg of Period 127 Terminations		New Cases Filed 10	Cases Tran	sferred In / Reactiva 0	ated	Total 137		
Bankruptcy	Default 5	RefVacated 0	Court Trial	Dismiss 2	Other 7	Total 15		
				Total Pending at E	nd of Period	122		
CORRIGAN, PETER J Pending at Beg of Period 66		New Cases Filed 14	Cases Tran	sferred In / Reactiva 0	ated	Total 80		
Terminations Bankruptcy 0	Default 3	RefVacated 0	Court Trial 0	Dismiss 6	Other 9	Total 18		
				Total Pending at E	nd of Period	62		

FUERST, NANCY A

Foreclosure Statistics by Judge

DATE: 10/09/2020 TIME: 12:48 PM

Reporting Period: September 2020

Judge							
Pending a	at Beg of Period 74	*	New Cases Filed 6	Cases Tra	nsferred In / Reactiv 0	vated	Total 80
Terminations	Bankruptcy 0	Default 3	RefVacated 0	Court Trial 0	Dismiss 0	Other 9	Total 12
					Total Pending at 1	End of Period	68
GALL, STEVEN E Pending at Beg of Period 90			New Cases Filed 12	Cases Tran	vated	Total 102	
Terminations	Bankruptcy 0	Default 0	RefVacated 0	Court Trial 0	Dismiss 0	Other 2	Total 2
					Total Pending at I	End of Period	100
GALLAGHER, HOLLIE L Pending at Beg of Period 76 Terminations			New Cases Filed 7	Cases Tra	rated	Total 84	
Terminations	Bankruptcy 1	Default 2	RefVacated 0	Court Trial 0	Dismiss 6	Other 4	Total 13
					Total Pending at H	End of Period	71
GALLAGHER, KELLY ANN Pending at Beg of Period 124		:	New Cases Filed 13	Cases Trar	ated	Total 137	
Terminations	Bankruptcy 0	Default 11	RefVacated 0	Court Trial 0	Dismiss 3	Other 0	Total 14
					Total Pending at E	End of Period	123
	N M t Beg of Period 154	]	New Cases Filed 7	Cases Tran	ated	Total 161	
Terminations	Bankruptcy 0	Default 1	RefVacated 0	Court Trial 0	Dismiss 2	Other 3	Total 6
					Total Pending at E	End of Period	155
GAUL, DANIEL Pending at Terminations	t Beg of Period 109	1	New Cases Filed	Cases Tran	ated	Total 122	
reminations	Bankruptcy 0	Default 4	RefVacated 0	Court Trial 0	Dismiss 1	Other 12	Total 17
					Total Pending at E	ind of Period	105
	Beg of Period 99	1	New Cases Filed 10	Cases Tran	ated	Total 109	
Terminations	Bankruptcy 0	Default 2	RefVacated 0	Court Trial 0	Dismiss 2	Other 7	Total 11
					Total Pending at E	nd of Period	98

JONES, WANDA C

Foreclosure Statistics by Judge

**Reporting Period:** September 2020

Judge			3							
Pendir	ng at Beg of Period 114		New Cases Filed	Cases Tra	nsferred In / Reactiv	rated	Total 122			
Terminations	Bankruptcy 0	Default 0	RefVacated 0	Court Trial 0	Dismiss 0	Other 0	Total 0			
					Total Pending at E	End of Period	122			
	ng at Beg of Period 113		New Cases Filed 12	Cases Tra	ated	Total 125				
Terminations	Bankruptcy 0	Default 0	RefVacated 0	Court Trial 0	Dismiss 2	Other 1	Total 3			
					Total Pending at E	and of Period	122			
	MATIA, DAVID T Pending at Beg of Period 108 Terminations		New Cases Filed 10	Cases Tra	ated	Total 118				
Terminations	Bankruptcy 0	Default 0	RefVacated 0	Court Trial 0	Dismiss 5	Other 0	Total 5			
					Total Pending at E	nd of Period	113			
	ERT C g at Beg of Period 66	9	New Cases Filed 7	Cases Tra	ated	Total 75				
Terminations	Bankruptcy 0	Default 2	RefVacated 0	Court Trial 0	Dismiss 5	Other 5	Total 12			
					Total Pending at E	nd of Period	63			
	THY g at Beg of Period 76		New Cases Filed 9	Cases Tran	ited	Total 86				
Terminations	Bankruptcy 1	Default 2	RefVacated 0	Court Trial 0	Dismiss 5	Other 7	Total 15			
					Total Pending at En	nd of Period	71			
	Y R g at Beg of Period 108	1	New Cases Filed 11	Cases Trar	Cases Transferred In / Reactivated 0					
Terminations	Bankruptcy 0	Default 1	RefVacated 0	Court Trial 0	Dismiss 3	Other 4	Total 8			
					Total Pending at Er	nd of Period	111			
	T g at Beg of Period 110	]	New Cases Filed 8	Cases Tran	sferred In / Reactiva 0	ted	Total 118			
Terminations	Bankruptcy 0	Default 1	RefVacated 0	Court Trial 0	Dismiss 2	Other 7	Total 10			
					Total Pending at Er	nd of Period	108			

MIDAY, SHERRIE

DATE: 10/09/2020

PM

TIME: 12:48

191

Foreclosure Statistics by Judge

DATE: 10/09/2020 TIME: 12:48 PM

Reporting Period: September 2020

PAGE: 4 CMSR1062

Judge							
Pending a	at Beg of Period 89		New Cases Filed 10	Cases Tra	unsferred In / Reactiv 0	vated	Total 99
Terminations	Bankruptcy	Default 3	RefVacated 0	Court Trial 0	Dismiss 4	Other 7	Total 15
					Total Pending at 1	End of Period	84
O'DONNELL, JOHN P Pending a	at Beg of Period 66		New Cases Filed	Cases Tra	nsferred In / Reactiv	vated	Total 74
Terminations	Bankruptcy	Default 4	RefVacated	Court Trial	Dismiss 2	Other 5	Total
	0	7	0	U	Z Total Pending at I		63
RUSSO, JOHN J							
Pending at Beg of Period 70 Terminations			New Cases Filed 9	Cases Tra	nsferred In / Reactiv 0	rated	Total 79
Terminations	Bankruptcy 1	Default 1	RefVacated 0	Court Trial 0	Dismiss 1	Other 3	Total 6
					Total Pending at H	End of Period	73
RUSSO, JOSEPH D				0 5	C 17 / D /		m ( 1
Pending a Terminations	t Beg of Period 87		New Cases Filed 11	Cases Trai	nsferred In / Reactiv 0	ated	Total 98
	Bankruptcy 0	Default 1	RefVacated 0	Court Trial 0	Dismiss 3	Other 6	Total 10
4					Total Pending at E	End of Period	88
	t Beg of Period 113		New Cases Filed 9	Cases Trar	Total 122		
Terminations	Bankruptcy 0	Default 2	RefVacated 0	Court Trial 0	Dismiss 6	Other 8	Total 16
					Total Pending at E	nd of Period	106
RUSSO, NANCY MARGA Pending at Terminations	ARET Beg of Period 43	1	New Cases Filed 14	Cases Tran	sferred In / Reactive 2	ated	Total 59
Terminations	Bankruptcy 0	Default 3	RefVacated 0	Court Trial 0	Dismiss 1	Other 3	Total 7
					Total Pending at E	nd of Period	52
	RICKLAND Beg of Period 107		New Cases Filed	Cases Tran	sferred In / Reactiva 0	ated	Total 115
Terminations	Bankruptcy	Default 1	RefVacated 0	Court Trial 0	Dismiss 0	Other 0	Total
					Total Pending at E	nd of Period	113

SHAUGHNESSY, MICHAEL P

Foreclosure Statistics by Judge

DATE: 10/09/2020 TIME: 12:48 PM

Reporting Period: September 2020

PAGE: 5 CMSR1062

Judge			A							
	Beg of Period 156		New Cases Filed 13	Cases Tran	Cases Transferred In / Reactivated 0					
Terminations	Bankruptcy 0	Default 3	RefVacated 0	Court Trial 0	Dismiss 2	Other 3	Total 8			
					Total Pending at E	End of Period	161			
HEEHAN, BRENDAN J										
-	Beg of Period 48		New Cases Filed 0	Cases Trat	nsferred In / Reactiv 0	ated	Total 48			
Terminations	Bankruptcy 0	Default 1	RefVacated 0	Court Trial 0	Dismiss 2	Other 4	Total 7			
					Total Pending at End of Period					
SUTULA, JOHN D Pending at Beg of Period 170 Terminations			New Cases Filed 10	Cases Trar	ated	Total 180				
Terminations	Bankruptcy 0	Default 2	RefVacated 0	Court Trial 0	Dismiss 3	Other 6	Total			
					Total Pending at E	nd of Period	169			
SUTULA, KATHLEEN ANN Pending at Beg of Period 72		×.	New Cases Filed 8	Cases Tran	sferred In / Reactive 0	ited	Total 80			
Terminations	Bankruptcy 0	Default 0	RefVacated 0	Court Trial 0	Dismiss 1	Other 4	Total 5			
					Total Pending at E	nd of Period	75			
	Beg of Period 98		New Cases Filed 13	Cases Tran	sferred In / Reactiva 0	ted	Total 111			
Terminations	Bankruptcy 0	Default 3	RefVacated 0	Court Trial 0	Dismiss 1	Other 5	Total 9			
					Total Pending at E	nd of Period	102			
	Beg of Period 133	*	New Cases Filed 9	Cases Tran	sferred In / Reactiva 0	ted	Total 142			
Terminations	Bankruptcy 0	Default 2	RefVacated 0	Court Trial 0	Dismiss 4	Other 7	Total 13			
					Total Pending at E	nd of Period	129			



# Monthly Summary

# MONTHLY SUMMARY September 2020

TRIALS																
													PEND	ING		+
NAME	PEND	CV	CR	ТОТ	CV	CR	ΤΟΤ	CV	CR	ΤΟΤ	DISP	CV	FR	CR	ΤΟΤ	-
Dick Ambrose	478	46	19	65	0	0	0	0	0	0	67	284	72	120	476	+ 2
Deena R. Calabrese	445	44	22	66	0	0	0	0	0	0	95	229	97	90	416	+ 29
J. Philip Calabrese	475	45	20	65	0	0	0	0	1	1	60	209	156	115	480	- 5
Maureen Clancy	373	44	25	69	0	0	0	0	1	1	74	217	92	59	368	+ 5
Cassandra Collier-Willia	439	44	17	61	0	0	0	0	0	0	66	232	80	122	434	+ 5
Brian J. Corrigan	566	45	23	68	0	0	0	0	0	0	52	366	121	95	582	- 16
Peter J. Corrigan	494	44	30	74	0	0	0	0	0	0	76	307	61	124	492	+ 2
Nancy A. Fuerst	424	42	20	62	0	0	0	0	0	0	76	269	68	73	410	+ 14
Steven E. Gall	469	48	31	79	0	0	0	0	0	0	58	254	99	137	490	- 21
Hollie L. Gallagher	390	47	16	63	0	0	0	0	0	0	56	251	71	75	397	- 7
Kelly A. Gallagher	478	45	20	65	0	0	0	0	0	0	76	246	123	98	467	+ 11
Shannon M. Gallagher	500	45	17	62	0	0	0	0	0	0	62	266	155	79	500	0
Daniel Gaul	488	42	39	81	0	0	0	0	0	0	93	219	105	152	476	+ 12
Emily Hagan	436	44	20	64	0	0	0	0	0	0	85	216	97	102	415	+ 21
Wanda C. Jones	527	43	25	68	0	0	0	0	0	0	61	272	120	142	534	- 7
Ashley Kilbane	541	47	27	74	0	0	0	0	1	1	89	282	121	123	526	+ 15
David T. Matia	467	43	26	69	0	0	0	0	0	0	64	267	113	92	472	- 5
Robert C. McClelland	479	48	20	68	0	0	0	0	0	0	75	285	61	126	472	+ 7
Timothy McCormick	411	48	23	71	0	0	0	0	2	2	58	298	71	55	424	- 13
Nancy R. McDonnell	457	45	13	58	0	2	2	0	0	0	61	281	111	62	454	+ 3
William T. McGinty	519	46	24	70	0	0	0	0	0	0	68	314	105	102	521	- 2
Sherrie Miday	501	47	19	66	0	0	0	0	0	0	76	290	84	117	491	+ 10
John P. O'Donnell	429	43	19	62	0	0	0	0	0	0	72	261	63	95	419	+ 10
John J. Russo	288	45	26	71	0	0	0	0	0	0	57	187	72	43	302	- 14
Joseph D. Russo	546	50	23	73	0	0	0	0	0	0	75	292	88	164	544	+ 2
Michael J. Russo	401	43	18	61	0	0	0	1	0	1	65	219	106	72	397	+ 4
Nancy Margaret Russo	200	50	23	73	0	0	0	0	0	0	56	114	52	51	217	- 17
Shirley Strickland Saffold	476	48	29	77	0	0	0	0	0	0	43	292	111	107	510	- 34
Michael P. Shaughnessy	499	47	26	73	0	0	0	0	0	0	59	282	161	70	513	- 14
Brendan J. Sheehan	179	3	7	10	0	0	0	0	0	0	29	81	40	39	160	+ 19
John D. Sutula	675	46	35	81	0	0	0	0	0	0	65	333	168	190	691	- 16
Kathleen Ann Sutula	450	47	24	71	0	0	0	0	0	0	46	290	73	112	475	- 25
Joan Synenberg	428	46	24	70	0	0	0	0	0	0	64	250	101	83	434	- 6
Deborah M. Turner	509	45	23	68	0	0	0	0	0	0	53	284	129	111	524	- 15
TOTALS	15437	1505	773	2278	0	2	2	1	5	6	2232	8739	3347	3397	15483	- 46



# Year to Date Summary

# SUMMARY FOR THE COURT January - September 2020

	TRIALS									e e e e e e e e e e e e e e e e e e e	r.				1	
	DEMO		SIGN		011	JU			OURI		DIGD		PEND			+
NAME	PEND	CV	CR	ΤΟΤ	CV	CR	ΤΟΤ	CV	CR	ΤΟΤ	DISP	CV	FR	CR	ТОТ	
Dick Ambrose	469	369	191	560	0	3	3	0	1	1	553	284	72	120	476	- 7
Deena R. Calabrese	422	369	172	541	0	2	2	1	0	1	547	229	97	90	416	+ 6
J. Philip Calabrese	449	368	194	562	0	3	3	0	1	1	531	209	156	115	480	- 31
Maureen Clancy	398	358	164	522	0	4	4	0	1	1	552	217	92	59	368	+ 30
Cassandra Collier-Willia	442	365	217	582	0	4	4	0	0	0	590	232	80	122	434	+ 8
Brian J. Corrigan	511	356	186	542	0	3	3	0	0	0	471	366	121	95	582	- 71
Peter J. Corrigan	454	358	175	533	0	1	1	0	0	0	495	307	61	124	492	- 38
Nancy A. Fuerst	415	357	163	520	0	2	2	0	1	1	525	269	68	73	410	+ 5
Steven E. Gall	490	366	228	594	0	0	0	0	0	0	594	254	99	137	490	0
Hollie L. Gallagher	397	367	179	546	1	0	1	0	3	3	546	251	71	75	397	0
Kelly A. Gallagher	480	356	188	544	1	2	3	1	0	1	557	246	123	98	467	+ 13
Shannon M. Gallagher	486	368	190	558	2	0	2	1	0	1	544	266	155	79	500	- 14
Daniel Gaul	480	362	215	577	1	2	3	1	0	1	581	219	105	152	476	+ 4
Emily Hagan	470	381	174	555	0	0	0	0	0	0	610	216	97	102	415	+ 55
Wanda C. Jones	472	382	206	588	1	2	3	0	0	0	526	272	120	142	534	- 62
Ashley Kilbane	524	361	220	581	0	1	1	0	1	1	579	282	121	123	526	- 2
David T. Matia	456	370	189	559	1	2	3	0	2	2	543	267	113	92	472	- 16
Robert C. McClelland	531	362	189	551	2	1	3	0	0	0	610	285	61	126	472	+ 59
Timothy McCormick	417	371	163	534	0	1	1	1	3	4	527	298	71	55	424	- 7
Nancy R. McDonnell	469	365	119	484	0	8	8	0	1	1	499	281	111	62	454	+ 15
William T. McGinty	516	359	196	555	0	1	1	0	0	0	550	314	105	102	521	- 5
Sherrie Miday	498	366	194	560	2	1	3	0	1	1	567	290	84	117	491	+ 7
John P. O'Donnell	412	366	160	526	0	2	2	1	2	3	519	261	63	95	419	- 7
John J. Russo	152	341	131	472	0	1	1	1	0	1	322	187	72	43	302	- 150
Joseph D. Russo	501	353	189	542	0	0	0	0	0	0	499	292	88	164	544	- 43
Michael J. Russo	427	365	158	523	0	0	0	4	2	6	553	219	106	72	397	+ 30
Nancy Margaret Russo	280	376	176	552	0	3	3	0	1	1	615	114	52	51	217	+ 63
Shirley Strickland Saffold	456	382	165	547	1	1	2	0	0	0	493	292	111	107	510	- 54
Michael P. Shaughnessy	492	362	163	525	0	0	0	2	1	3	504	282	161	70	513	- 21
Brendan J. Sheehan	358	48	73	121	0	0	0	0	1	1	319	81	40	39	160	+ 198
John D. Sutula	667	372	248	620	1	0	1	1	0	1	596	333	168	190	691	- 24
Kathleen Ann Sutula	446	370	161	531	0	3	3	0	0	0	502	290	73	112	475	- 29
Joan Synenberg	408	369	224	593	1	0	1	0	1	1	567	250	101	83	434	- 26
Deborah M. Turner	517	373	165	538	0	3	3	0	1	1	531	284	129	111	524	- 7
TOTALS	15362	12113	6125		14	56	70		24		18117		3347		15483	
		12113		18238		50		14		38		8739		3397		- 121



# **Corrections/Adjustments**