

Statistics Report October 2020

Brendan J. Sheehan Administrative and Presiding Judge

TABLE OF CONTENTS

Criminal Statistics

Newly Filed, Re-Activated and Transferred in Cases	4
Yearly Criminal Terminations	5
Pending Criminal Cases End of Period	6
Clearance Rate	7
Arrest to Disposition Timeline	8
Average Arrest to Disposition Timeline (Jail Cases)	9
Average Arrest to Disposition Timeline (Non-Jail Cases)	10
Average Arrest to Disposition Timeline (Jail and Non-Jail Cases)	11
Yearly Average Arrest to Disposition Timeline	12
Indictments and Informations Filed With the Clerk of Courts	13
Bail Case Arraignment Activity	14
Overall Arraignment Statistics	15
Foreclosure Statistics	
Total Pending Judicial Foreclosure Cases Referred to Magistrates	17
Total Pending Tax Lien & Certificate Cases Referred to Magistrates	18
Percentage of Pending Judicial Foreclosure Cases By Filing Year	19
Judicial Foreclosure Clearance Rate Year 2020	20
Avg. Number of Days to Disp. (Excl. Bank. Stays & Tax Lien & Tax Cert.)	21
Avg. Number of Days to Disp. (Excl. Bank. Stays & Incl. Tax Lien & Tax Cert.)	22
Total New Judicial Foreclosure Filings	23
New Marsh of Lien/Quiet Title/Partition Case Filings for Years 2005 – 2020 YTD	24
New Marsh of Lien/Quiet Title/Partition Case Filings by month for 2020 YTD	24
New Tax Lien & Certificate Filings for Years 2005 – 2020 YTD	25
New Tax Lien & Certificate Filings by Month for Year 2020 YTD	25
Total New Judicial Foreclosure Filings Years 2005 – 2020 YTD	26
Total New Judicial Foreclosure Filings by Month for Year 2020 YTD	26
Magistrate's Monthly Reports	
Report CMSR1062 - Judicial Foreclosure Statistics by Judge	35
Monthly Summary	41
Year to Date Summary	43
Corrections/Adjustments	45

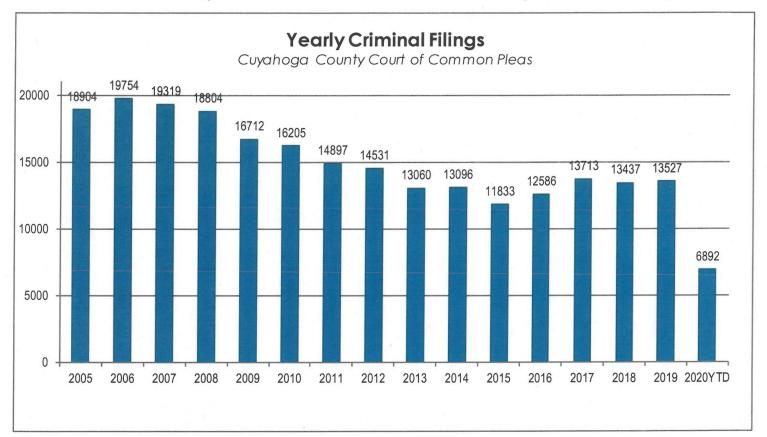


Criminal Case Statistics



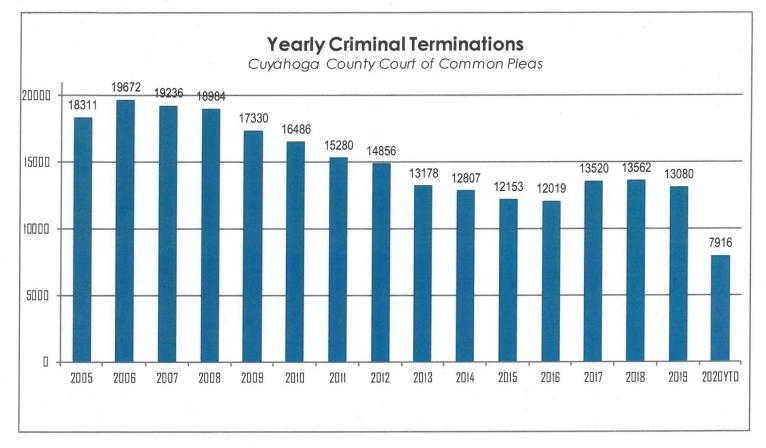
Newly Filed, Re-Activated and Transferred in Cases

The following chart is a representation of all filed cases in Cuyahoga County Court of Common Pleas from 2005 – October 2020. Newly filed cases are defined as having been arraigned and assigned to a Judge. Re-activated cases are defined as cases where a defendant was unavailable for trial and has now become ready to proceed. Transferred cases are defined as cases moved from one judge's docket to another. This could be due to re-assignment to a Mental Health Judge or after additional information indicates that by Court rule, the case should have been assigned to another Judge.



Yearly Criminal Terminations

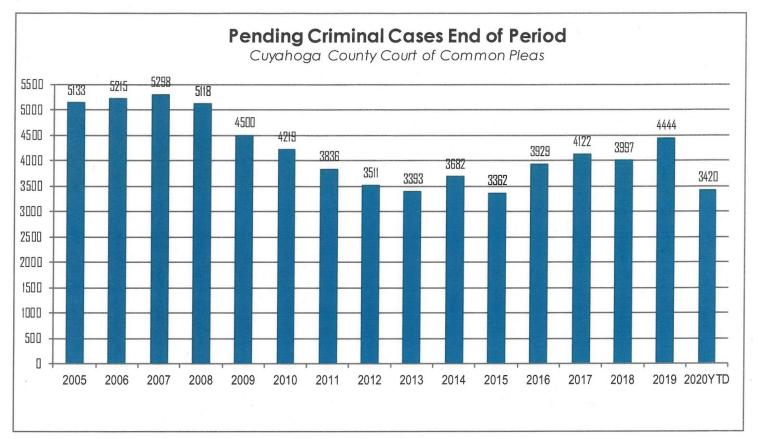
The following chart represents cases that have been terminated by the court from 2005 – October 2020. These cases have been terminated either by trial; plea, dismissal or a defendant is unavailable for trial or sentencing.





Pending Criminal Cases End of Period

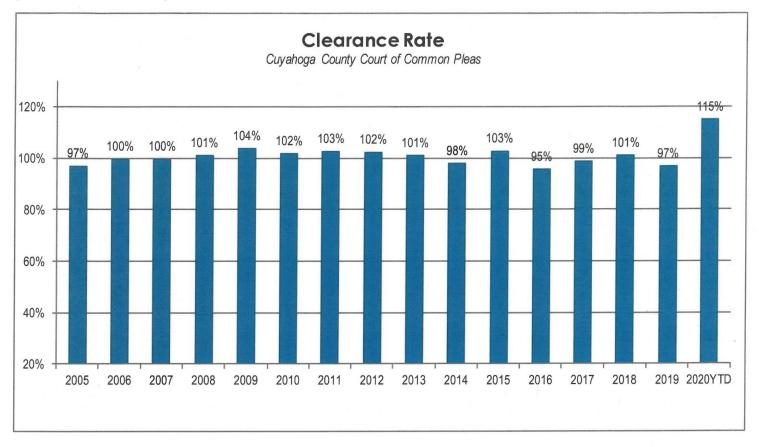
The following chart represents the total number of cases pending at the end of the reporting period from 2005 – October 2020. Pending criminal cases at the end of the period is determined by adding the total number of pending cases at the beginning of the reporting period, and all newly filed, reactivated and transferred in cases. The total number of cases terminated in the period is subtracted from the sum total pending at the beginning of the period to give the value pending at the end of the period.





Clearance Rate

The Clearance Rate is the total number of outgoing cases as a percentage of the number of incoming cases. Clearance rate measures whether the court is keeping up with its incoming caseload. If cases are not disposed in a timely manner, a backlog of cases awaiting disposition will grow. A Clearance Rate of 100% indicates that at least as many cases have been filed, reopened, or reactivated in a period have been disposed.





Arrest to Disposition Timeline

Arrest to disposition timeline is a method to measure how felony cases flow through the Cuyahoga County Criminal Justice System. By capturing how long a case takes to move from stage to stage, we can examine where problems may exist and where potential improvements in case processing can be made.

The source data was extracted from the Cuyahoga County Court of Common Pleas Case Management System. The overall population of sample data was based on cases terminated in a given month excluding cases that have gone through diversion programs. A case is defined as a defendant and all charges involved in a single incident. The period for the extracted data is from October 2020.

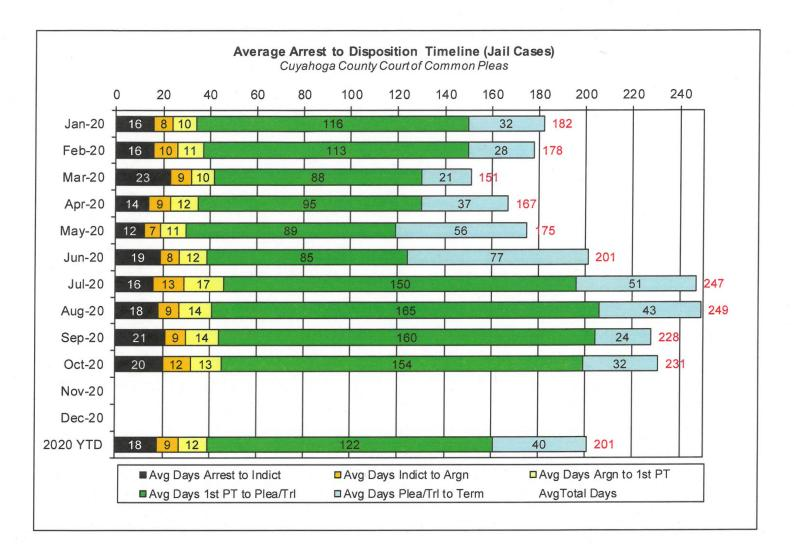
The stages examined were:

Arrest to Indictment Indictment to Arraignment Arraignment to 1st Pre-Trial 1st Pre-Trial to Plea/Trial Plea/Trial to Termination

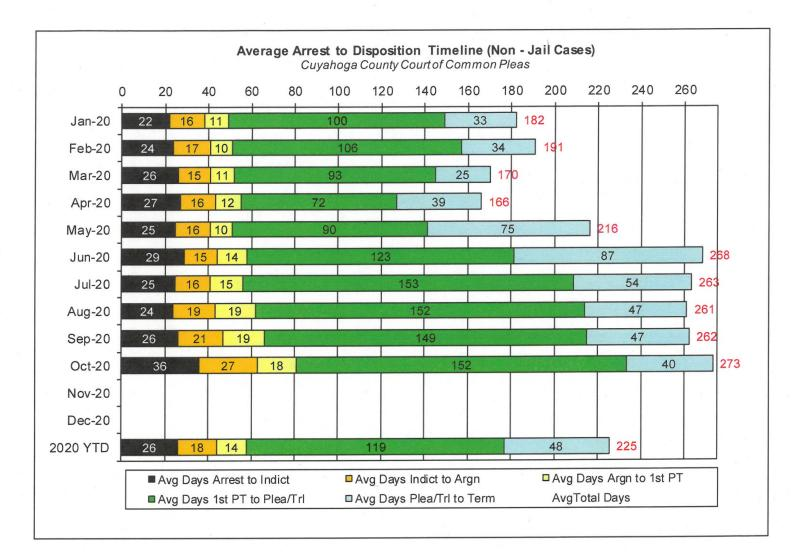
Due to the fact that each case may or may not have all of the stage date elements, a method to arrive at stage averages was applied. For a case to be included in the average for a stage there would need to be both dates for the given stage. A case would be included in the Arrest to Indictment stage if both arrest date and indictment date were available. This method was applied to each of the five stages. Next we calculated the total number of cases that met the date criteria for each of the ranges and also the total number of days between each date. To arrive at an average, the total number of days for each case in each range was calculated and divided by the total number of cases that met the date criteria. If a case had a time period or periods where the defendant was capiased or referred to the Psych Clinic, that amount of time was subtracted from the appropriate range. For re-indicted cases, the original arrest date is used.

The following three charts are for Jail, Non-Jail and combined Jail and Non-Jail cases. Jail and Non-Jail cases are defined by the posting of bond prior to plea or trial.

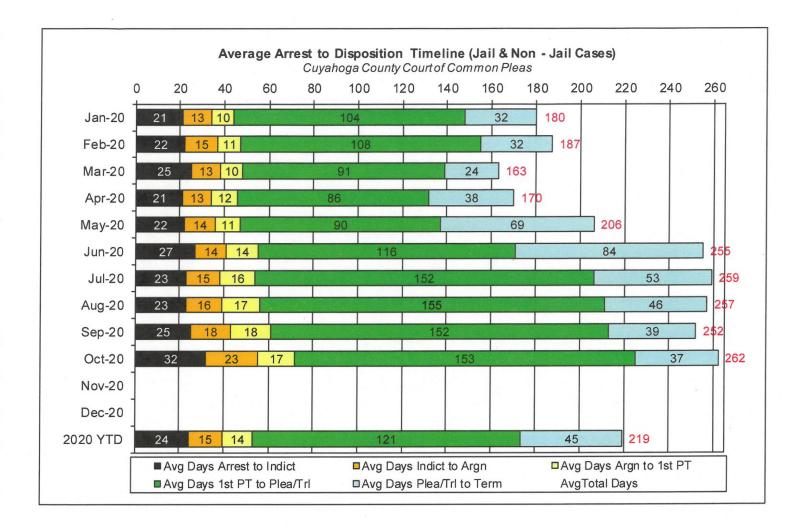
Average Arrest to Disposition Timeline (Jail Cases)

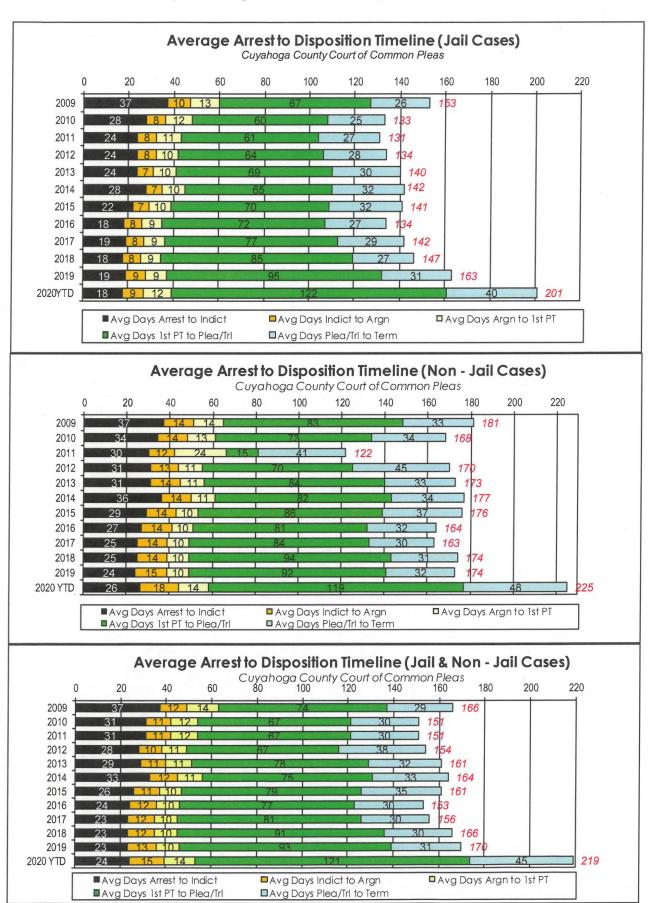


Average Arrest to Disposition Timeline (Non-Jail Cases)



Average Arrest to Disposition Timeline (Jail and Non-Jail Cases)

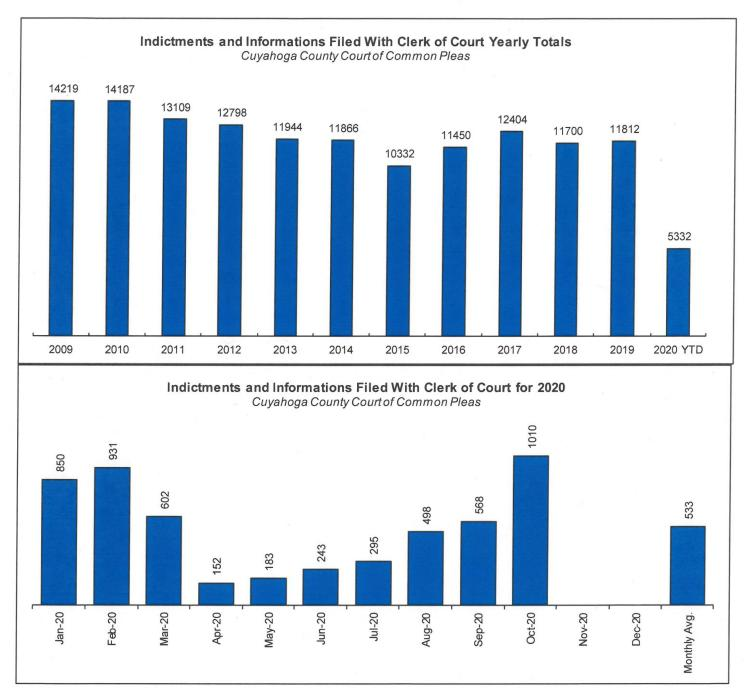




Yearly Average Arrest to Disposition Timeline

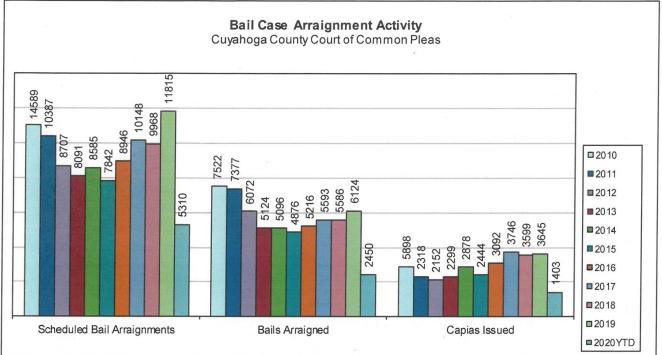
Indictments and Informations Filed With the Clerk of Courts

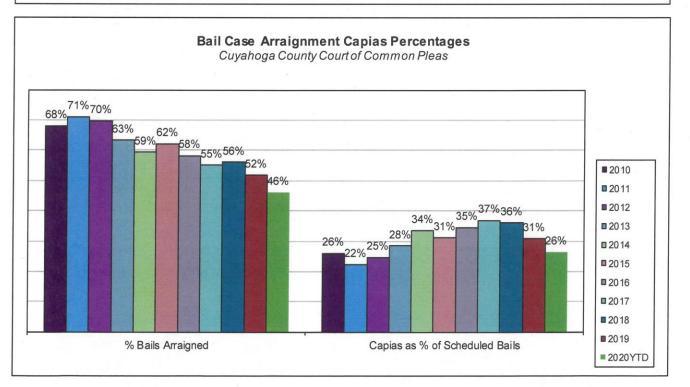
The following charts are reflective of Indictments and Informations filed with the Criminal Clerk of Courts from 2000. The source for this information was the Criminal Clerk's Office.



Bail Case Arraignment Activity

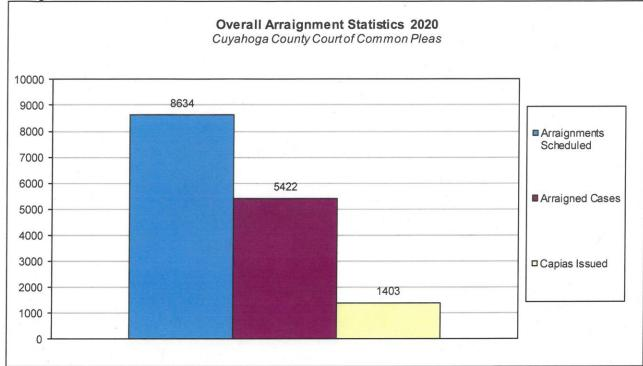
The following charts are reflective of arraignment activity where the defendant was not incarcerated at the time of arraignment. The source for this information was the Criminal Records Department.

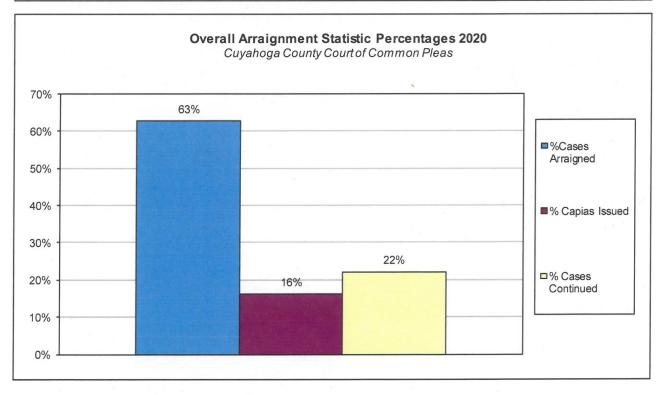




Overall Arraignment Statistics

The arraignment statistics were provided by the Criminal Records Department. They are provided to give a representation of arraignment activity in the Court in 2020. These statistics include jail and non – jail arraignments.



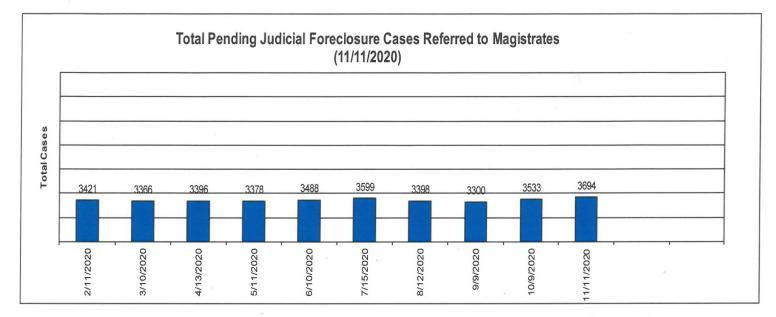


Judicial Foreclosure Statistics

¹ For clarification purposes, Foreclosure cases in this report are identified as Judicial Foreclosure filings (filing codes 1460 (Foreclosure Marsh. Of Lien), 1465(Tax Lien), 1466 (Tax Certificate), 1470 (Quiet Title), and 1480 (Partition)). These cases are different from Board of Revision Foreclosures, which are not reported here.

Total Pending Judicial Foreclosure Cases Referred to Magistrates

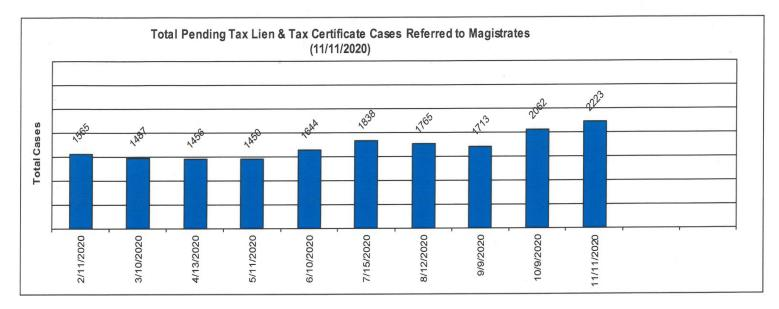
The following chart is a display of the total number of pending Judicial Foreclosure cases referred to the Magistrates on specific dates. The table below shows the number of these cases pending from each year since 2005.



	As of:	2/11/2020	3/10/2020	4/13/2020	5/11/2020	6/10/2020	7/15/2020	8/12/2020	9/9/2020	10/9/2020	11/11/2020	
Year					•							
2007										1	0	
2011		1	1	1	1	1	1	1	1	1	0	
2012		1	1	1	1	1	1	1	2	2	1	
2013		1	1	1	1	2	3	3	2	2	2	
2014		7	7	7	7	7	7	6	6	6	4	
2015		11	9	9	9	10	11	11	11	10	10	
2016		13	13	13	13	12	11	11	13	12	13	
2017		25	22	22	21	22	23	24	24	21	21	
2018		181	148	142	137	130	123	112	102	91	83	
2019		2670	2285	2149	2114	1957	1800	1582	1387	1211	1022	
2020		511	879	1051	1074	1346	1619	1647	1752	2176	2538	
Total		3421	3366	3396	3378	3488	3599	3398	3300	3533	3694	

Total Pending Tax Lien & Certificate Cases Referred to Magistrates

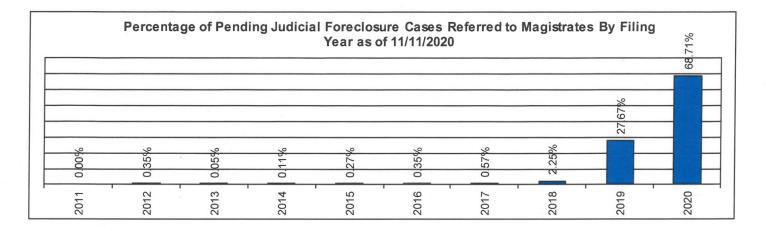
The following chart is a display of the number of pending tax Judicial Foreclosure cases referred to the Magistrates on specific dates. The table below shows the number of pending tax Judicial Foreclosure cases in each year since 2005.



	As of:	2/11/2020	3/10/2020	4/13/2020	5/11/2020	6/10/2020	7/15/2020	8/12/2020	9/9/2020	10/9/2020	11/11/2020	
Year												
2010							. 1	1	1	1	1	
2011		1	1	1	1	1	1	1	1	1	0	
2012		1	1	1	1	1	1	2	2	2	1	
2013		1	1	1	1	2	3	3	2	2	2	
2014		2	2	2	2	3	3	2	2	2	1	
2015		4	4	4	4	5	6	6	6	5	6	
2016		2	2	2	2	2	1	1	1	2	3	
2017		3	2	2	2	2	3	4	4	3	3	
2018		64	50	50	50	47	43	39	34	29	27	
2019		1350	1147	1069	1063	988	913	790	661	556	420	
2020		137	277	324	324	593	863	916	999	1459	1759	
Total		1565	1487	1456	1450	1644	1838	1765	1713	2062	2223	

Percentage of Pending Judicial Foreclosure Cases By Filing Year

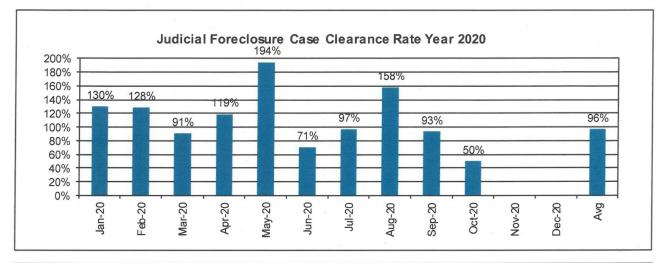
The following chart is a representation of the total number of pending Judicial Foreclosure cases by filing year expressed as a percentage on a specific date. The table below is the supporting data for this chart.

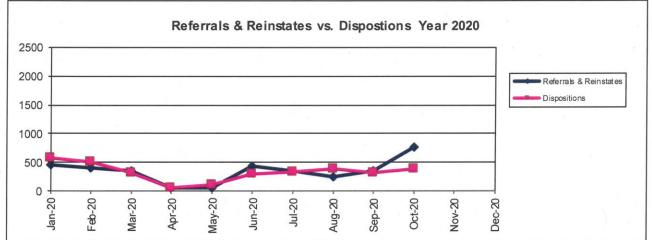


	As of:	11/11/2020	% of Total
Year			9
2011		0	0.00%
2012		1	0.35%
2013		2	0.05%
2014		4	0.11%
2015		10	0.27%
2016		13	0.35%
2017		21	0.57%
2018		83	2.25%
2019		1022	27.67%
2020		2538	68.71%
Total		3694	100.00%

Judicial Foreclosure Clearance Rate Year 2020

The Clearance Rate is the number of outgoing cases as a percentage of the number of incoming cases. Clearance rate measures whether the court is keeping up with its incoming caseload. If cases are not disposed in a timely manner, a backlog of cases awaiting disposition will grow. A Clearance Rate of 100% indicates that at least as many cases as have been filed, reopened, or reactivated in a period have been disposed.

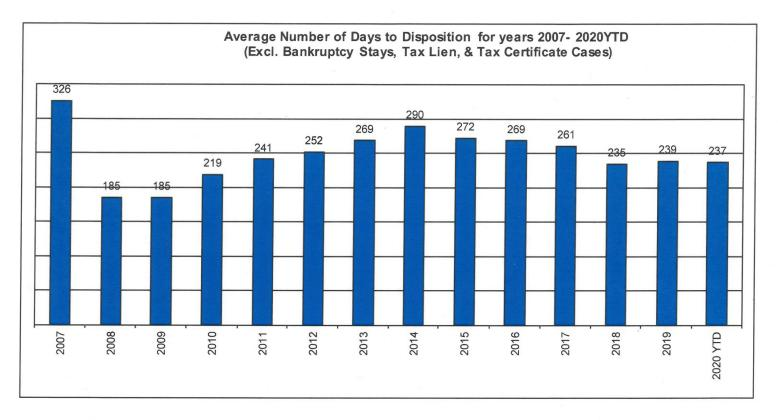


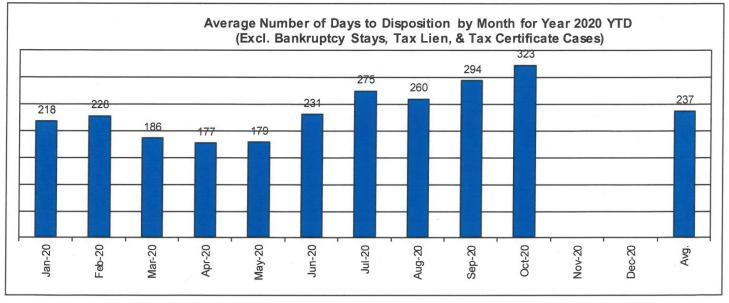


	Referrals &		Clearance
	Reinstates	Dispositions	Rate
Jan-20	449	583	130%
Feb-20	398	511	128%
Mar-20	354	321	91%
Apr-20	53	63	119%
May-20	54	105	194%
Jun-20	429	303	71%
Jul-20	344	333	97%
Aug-20	241	380	158%
Sep-20	346	322	93%
Oct-20	757	377	50%
Nov-20			
Dec-20			
Avg	343	330	96%
Total	3425	3298	

Avg. Number of Days to Disp. (Excl. Bank. Stays & Tax Lien & Tax Cert.)

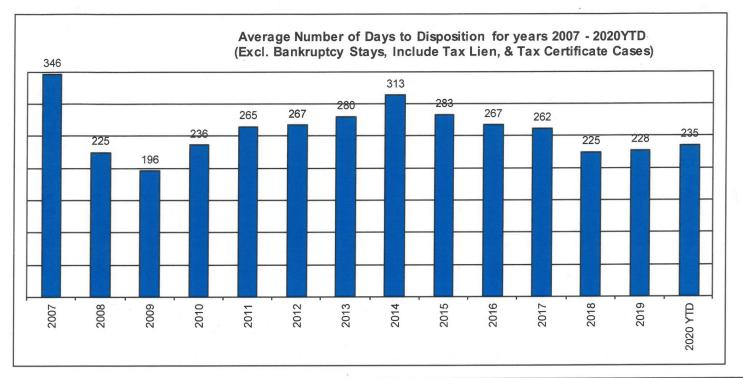
The average number of days to disposition is the number of days from filing to a final disposition entry being filed with the Clerk of Court. The data sample is based on all judicial foreclosure cases terminated by decree or dismissal (cases terminated by bankruptcy are not included) in a month. Each case is examined to determine the number of days between filing and termination with the periods that a case may have been in bankruptcy subtracted. Adding the total days of all of the cases minus bankruptcy periods and dividing by the total number of cases calculates the average. In the following chart, tax judicial foreclosure cases are excluded.

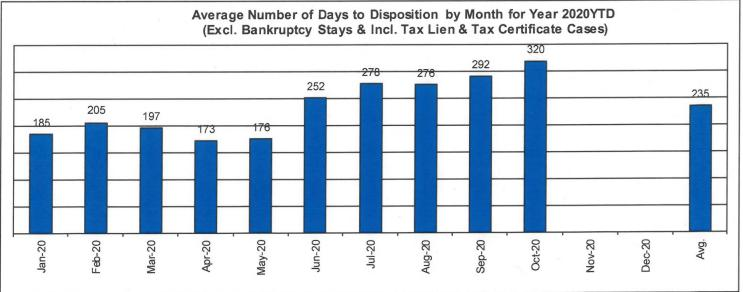




Avg. Number of Days to Disp. (Excl. Bank. Stays & Incl. Tax Lien & Tax Cert.)

The average number of days to disposition is the number of days from filing to a final disposition entry being filed with the Clerk of Court. The data sample is based on all Judicial Foreclosure cases terminated by decree or dismissal (cases terminated by bankruptcy are not included) in a month. Each case is examined to determine the number of days between filing and termination with the periods that a case may have been in bankruptcy subtracted. Adding the total days of all of the cases minus bankruptcy periods and dividing by the total number of cases calculates the average. In the following chart, all types of Judicial Foreclosure cases are included.

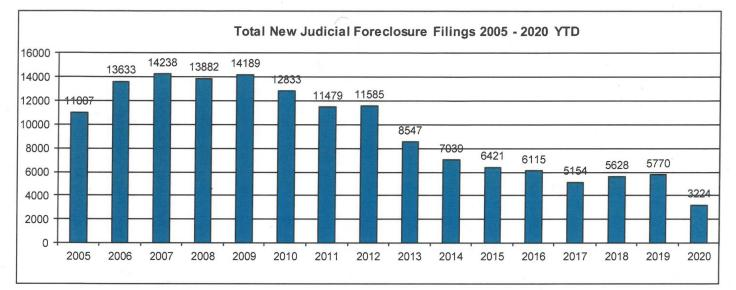




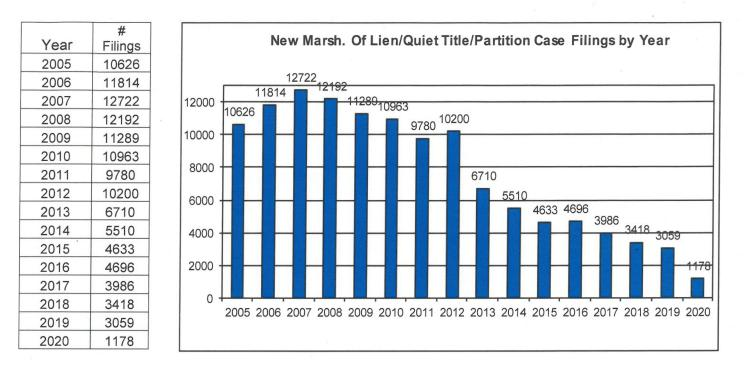
Total New Judicial Foreclosure Filings

The following charts are provided as a historical view of new judicial foreclosure filings.

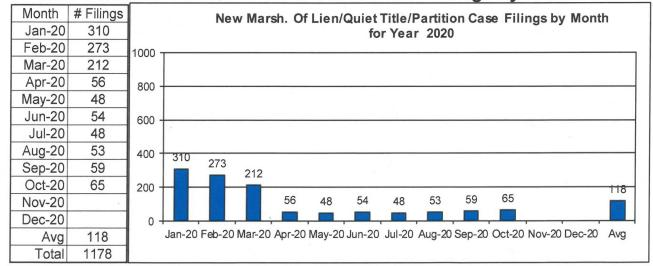
- 1. Total New Judicial Foreclosure Filings from 2000 2020 by year
- 2. Total New Marsh of Lien/Quiet Title/Partition Filings from 2005 2020 by month
- 3. Total New Tax Lien & Tax Certificate Filings for 2005 2020 by month
- 4. Total New Judicial Foreclosure Filings from 2005 2020 by month



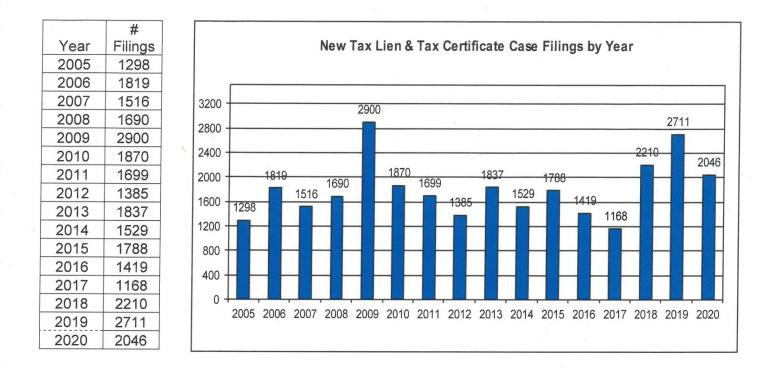
New Marsh of Lien/Quiet Title/Partition Case Filings for Years 2005 – 2020 YTD



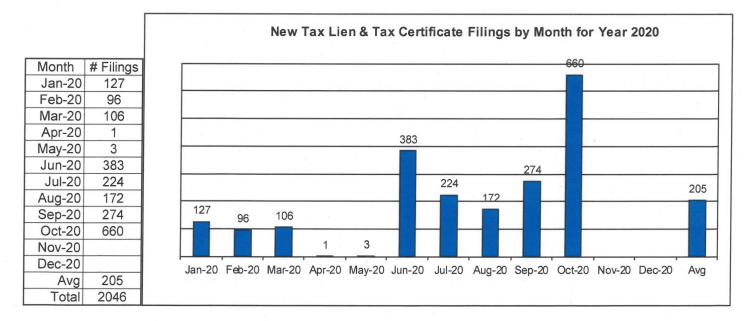
New Marsh of Lien/Quiet Title/Partition Case Filings by month for 2020 YTD



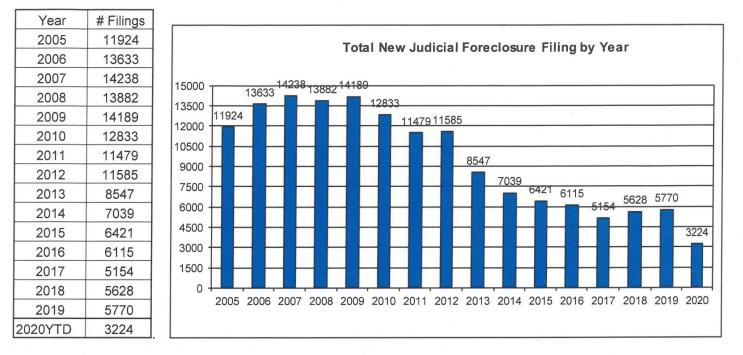




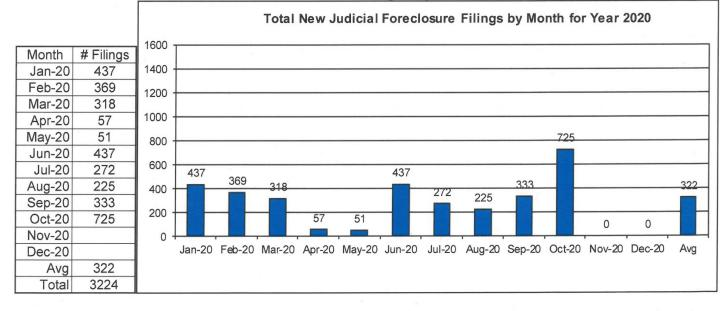
New Tax Lien & Certificate Filings by Month for Year 2020 YTD



Total New Judicial Foreclosure Filings Years 2005 – 2020 YTD



Total New Judicial Foreclosure Filings by Month for Year 2020 YTD



Magistrate's Monthly Reports

The Magistrates' Monthly Report consists of 5 reports. Below is a description of each.

Magistrate's Monthly Supplemental Journal Entry Report (R415)

Retrieves total number of supplemental entries and Decrees of Confirmation of Sheriff's sale created during a specific period. A supplemental entry is any journal created by a magistrate, which does not close out a case. For example, any magistrate's order (MG) setting a hearing, any journal entry (JE) ruling on a motion, journals confirming Sheriff's sales, etc.).

Magistrate's Full Disposition Count by Magistrate Report (R413)

Retrieves total number of cases disposed of during a specific period. The dispositions are grouped by Magistrate and then broken down by the type of disposition (i. e. Default, Dismissed with Prejudice, Dismissed without Prejudice, etc.) This report can be printed three different ways. Including tax cases (Full Dispositions), excluding tax cases (Non-Tax Dispositions), and Tax cases only (Tax Dispositions).

Magistrate's Monthly Cases Referred/Reinstated Report (R418)

Retrieves newly filed cases referred to the Magistrates Dept. and cases previously disposed by the Magistrates Dept. that are reinstated and re-referred to the magistrates. The cases are separated by Tax (filing code 1465; Tax Judicial Foreclosure & 1466; Tax Certificate Judicial Foreclosure) and Non-Tax (1460; Judicial Foreclosure Marsh. Of Lien, 1480; Partition, 1470; Quiet Title, misc. (i. e. 1391; Contract Other, etc.).

Magistrate's Monthly Hearing Totals Report (R3146)

Retrieves total number of hearings held during one month. The hearings are grouped by Magistrate and then broken down by what type hearing was held (i. e. Default, Pretrial, etc.).

Magistrate's Monthly Case Load Report (R3147)

Retrieves individual caseload totals for individual magistrates during a specific period. The cases are grouped by magistrate and then broken down by case type (i. e. tax judicial foreclosure, tax certificate judicial foreclosure and non-tax judicial foreclosure).

OFFICE OF THE MAGISTRATES MAGISTRATE'S MONTHLY SUPPLEMENTALS BY CASE REPORTING PERIOD: OCTOBER 2020

PAGE: 1 CMSR415D

SUPPLEMENTALS	
AUGUSTYN	174
BAKER	0
BUCHA	259
DAY	153
DYKE	200
GONZALEZ	0
GOZELANCZYK	162
HIPPLEY	0
JACKSON	191
JACKSON	143
KLEIN	93
LUCAS	87
LUNSFORD	227
WEISS	0
UNACCOUNTED FOR	0
TOTAL	1689
CONFIRMATIONS	

TOTAL

0

DATE: 11/11/2020

TIME: 9:06 AM

CUYAHOGA COUNTY COURT OF COMMON PLEAS OFFICE OF THE MAGISTRATES Full Disposition Count by Magistrate REPORTING PERIOD: FROM 10/01/2020 TO 10/31/2020

PAGE: 1 CMSR413

MagID	Dispose Type	Tax Cert.	Tax Treas.	Tota
KCA	Bank	0	0	
	Def	0	0	
	Dism	Ô	õ	
	Ref. Vacate	0	0	
	Court Trial	0	0	
MAG'S 1	Other	0	9 9	1
GDB				
	Bank	0	0	
	Def Dism	0	0	
	Ref. Vacate	0 0	0	
	Court Trial	õ	0	
	Other	0	0	
MAG'S T	OTAL	0	0	
SMB			* 349-4 401 1 1 1 1 1 4 4 4 4 4 4 4 4 4 4 4 4	
SIVID	Bank	0	0	
	Def	0	0	
	Dism	0	0	
	Ref. Vacate Court Trial	0	0	
	Other	0	9	1
MAG'S T		0	9	2
CER				
CED	Bank	0	0	
	Def	1	0	
	Dism	0	4	1
	Ref. Vacate	0	0	
	Court Trial	0	0	1
MAG'S T	Other OTAL	0	18 22	1 <u>3</u>
			·····	
JTD	Bank	0	0	
	Def	0	0	
	Dism	Ő	2	
	Ref. Vacate	0	0	
	Court Trial	0	0	
MAG'S T	Other OTAL	0	14 16	1:
BSG	Bank	0	0	(
	Def	1	21	34
	Dism	Ô	1	10
	Ref. Vacate	0	0	(
	Court Trial Other	0	0 47	4
MAG'S T		1	69	<u>9</u>
ARJ	Bank	0	0	1
	Def	0	Ő	4
	Dism	0	. 2	11
	Ref. Vacate	0	0	(
	Court Trial	0	0	(
	Other	0	24 26	26 42
MAG'S T	OTAL	v		
MAG'S T	DTAL	0		
MAG'S To				
	Bank	0	0	
				038

Decrees	288
Defaults	65
Other	218
Court Trial	5
Dismissals	82
Bankruptcy	7
Ref. Vacated	0
Grand Total	377

DATE: 11/11/2020

TIME: 9:06 AM

CUYAHOGA COUNTY COURT OF COMMON PLEAS OFFICE OF THE MAGISTRATES Full Disposition Count by Magistrate REPORTING PERIOD: FROM 10/01/2020 TO 10/31/2020

MagID	Dispose Type	Tax Cert.	Tax Treas.	Total
	Ref. Vacate	0	0	0
	Court Trial	0	0	0
	Other	0	12	15
MAG'S T	OTAL	0	15	26
MK				
	Bank	0	0	1
	Def	0	0	4
	Dism	0	3	9
	Ref. Vacate	0	0	0
	Court Trial	0	0	0
	Other	0	24	25
MAG'S T	OTAL	0	27	<u>39</u>
PL			Anna Anna Anna Anna	
	Bank	0	0	1
	Def	ĩ	0	3
	Dism	Ô	3	4
	Ref. Vacate	0	õ	0
	Court Trial	Ő	Ő	0
	Other	Ő	28	30
MAG'S T		1	31	38
GL		ß		
OL	Bank	0	0	2
	Def	Ő	õ	3
	Dism	1	4	9
	Ref. Vacate	0	0	Ó
	Court Trial	Ő	ŏ	Ő
	Other	Ő	18	18
MAG'S T		ĩ	22	32
CW				
	Bank	0	0	0
	Def	0	0	0
	Dism	0	0	2
	Ref. Vacate	0	0	0
	Court Trial	0	0	0
	Other	0	0	0

DATE: 11/11/2020 TIME: 09:07 AM

OFFICE OF THE MAGISTRATES MAGISTRATE'S MONTHLY REF/REIN CASES FROM 10/01/2020 TO 10/31/2020

CMSR418

MAGISTRATE		NEW REFERRALS					REINSTATED			
		Tax Treas.	Tax Cert.	Non-Tax	Total	Tax Treas.	Tax Cert.	Non-Tax	Total	
AUGUSTYN/KEVIN/C		45	0	11	56	0	0	0	0	
BAKER/GAIL/D		59	3	10	72	0	0	0	0	
BUCHA/STEPHEN/M		42	2	15	59	0	1	0	1	
DAY/CHRISTOPHER/E		61	3	3	67	0	0	0	0	
DYKE/JOHN/T		60	1	7	68	0	0	1	1	
GOZELANCZYK/BRIAN/S		68	3	5	76	0	0	0	0	
JACKSON/AMY/R		62	3	6	71	0	0	1	1	
JACKSON/JIM/L		48	2	1	51	0	0	0	0	
KLEIN/MONICA/		49	1	0	50	0	0	0	0	
LUCAS/PAUL/		55	1	7	63	0	0	0	0	
LUNSFORD/GINA/		47	0	6	53	0	0	0	0	
WEISS/CAROL/		55	3	9	67	0	0	1	1	
TOTAL		651	22	80	753	0	1	3	4	
COMBINED TOTAL	757									

DATE: 11/11/2020 TIME: 09:07 AM

OFFICE OF THE MAGISTRATES MAG MONTHLY HEARING TOTALS Reporting Period: October 2020

Monthly Hearing Total

355

PAGE: 1 CMSR3146

AUGUSTYN	
Default Hearings	0
Tax Hearings Pretrials	0 38
TOTAL:	38
BAKER	0
Default Hearings Tax Hearings	0
Pretrials	2
TOTAL:	2
BUCHA	
Default Hearings	0
Tax Hearings	0
Pretrials	32
TOTAL:	32
DAY	
Default Hearings	0
Tax Hearings	0 39
Pretrials	
TOTAL:	39
DYKE	0
Default Hearings Tax Hearings	0
Pretrials	41
TOTAL:	41
GOZELANCZYK	
Default Hearings	0
Tax Hearings	õ
Pretrials	25
TOTAL:	25
JACKSON	
Default Hearings	0
Tax Hearings	0
Pretrials	31
TOTAL:	31
JACKSON	0
Default Hearings	0
Tax Hearings Pretrials	0 40
TOTAL:	40
KLEIN	
Default Hearings	0
Tax Hearings	0
Pretrials	18
TOTAL:	18
LUCAS	
Default Hearings	1
Tax Hearings	0
Pretrials	54
TOTAL:	55
2020	

U10.3

DATE: 11/11/2020 TIME: 09:07 AM

OFFICE OF THE MAGISTRATES MAG MONTHLY HEARING TOTALS Reporting Period: October 2020

PAGE: 2 CMSR3146

LUNSFORD	0
Default Hearings	0
Tax Hearings	0
Pretrials	34
TOTAL:	34

DATE: 11/11/2020 TIME: 9:07 AM

Office of the Magistrates Magistrate's Monthly Case Load MONTH: OCTOBER 2020

PAGE: 1 CMSR3147

	MUNIH: UCIUBER 2020													
Magistrate Name	Non Tax Total	Tax Cert.	Т	ax Treas.	Total Tax	Total Cases								
AUGUSTYN	64	1		110	111	175								
AKER	128	4		211	215	343								
UCHA	104	4		134	138	242								
AY	102	8		132	140	242								
YKE	78	1		152	153	231								
OZELANCZYK	178	6		221	227	405								
ACKSON	156	8		210	218	374								
CKSON	128	5		152	157	285								
LEIN	114	6		135	141	255								
UCAS	179	10		318	328	507								
UNSFORD	139	6		203	209	348								
EISS	144	11		199	210	354								
					Harden and a second									
Non Ta	ax Total: 1514	Cert.Tax Total: 70	Tax Treas. Total:	2177	Total Tax: 2247	Total Cases: 3761								

Report CMSR1062 - Judicial Foreclosure Statistics by Judge

Report CMSR1062 provides a list of judicial foreclosure case activity for each Judge. The report identifies how many cases were pending at the beginning of the period. The new cases filed and cases that were transferred in or reactivated are added to the number pending at the beginning of the period. It then shows the type and number of terminations for the period. The total terminations are subtracted from the total pending which provides the pending at the end of the period.

DATE: 11/11/2020 TIME: 08:58 AM

Judge

Foreclosure Statistics by Judge Reporting Period: October 2020

PAGE: 1 CMSR1062

Judge								
AMBROSE, DICK Pending at Beg of Period		New Cases Filed	Cases Tra	ansferred In / Reactiv	vated	Total		
72		16		0		88		
Terminations Bankruptcy 0			Court Trial	Dismiss 4	Other 4	Total 10		
0	2	Ŭ	0	Total Pending at		78		
a ann an tao an 1997 ann an Air ann an Air an Air an an Air an Air an Air an Air ann an Air ann an Air ann an A	- de <u>nsis</u> e eponenti e e e e e e e e e e e e e e e e e e e							
CALABRESE, DEENA R Pending at Beg of Period 97 Terminations		New Cases Filed 26	Cases Tra	ansferred In / Reactiv 0	vated	Total 123		
Bankruptcy	Default 0	RefVacated 0	Court Trial 0	Dismiss 4	Other 8	Total 13		
				Total Pending at	End of Period	110		
CALABRESE, J. PHILIP Pending at Beg of Period 157		New Cases Filed 17	Cases Tra	nsferred In / Reactiv 0	ated	Total 174		
Terminations Bankruptcy 1	Default 0	RefVacated 0	Court Trial 0	Dismiss 0	Other 10	Total 11		
				Total Pending at I	End of Period	163		
CLANCY, MAUREEN		New Cases Filed	Cosos Tro	nsferred In / Reactiv	atad	Total		
Pending at Beg of Period 92 Terminations		New Cases Filed 18	Cases IIa					
Bankruptcy 0	Default 1	RefVacated 0	Court Trial 0	Dismiss 4	Other 8	Total 13		
				Total Pending at I	End of Period	97		
COLLIER-WILLIAMS, CASSANDRA Pending at Beg of Period 80		New Cases Filed 22		nsferred In / Reactive	ated	Total 103		
Terminations Bankruptcy 0	Default 0	RefVacated 0	Court Trial 0	Dismiss 0	Other 1	Total 1		
				Total Pending at F	End of Period	102		
CORRIGAN, BRIAN J Pending at Beg of Period 122		New Cases Filed 20	Cases Tran	nsferred In / Reactiva 0	ated	Total 142		
Terminations Bankruptcy 1	Default 1	RefVacated 0	Court Trial 0	Dismiss 3	Other 7	Total 12		
				Total Pending at E	End of Period	130		
ORRIGAN, PETER J						Notification (Contraction of the		
		New Cases Filed	Cases Tran	nsferred In / Reactiva 0	uted	Total 91		
Pending at Beg of Period 62		29		0		24		
	Default 1	29 RefVacated 0	Court Trial 0	Dismiss 1	Other 5	Total 7		

FUERST, NANCY A

Foreclosure Statistics by Judge

DATE: 11/11/2020 TIME: 08:58 AM

Reporting Period: October 2020

PAGE: 2 CMSR1062

Judge							
	at Beg of Period 68		lew Cases Filed 16	Cases Tran	ated	Tota 84	
Terminations	rminations Bankruptcy 0		RefVacated 0	Court Trial	Dismiss 2	Other 1	Tota
	0	1	0	U	Total Pending at 1	-	80
GALL, STEVEN E				-			
Pending	at Beg of Period 100		New Cases Filed 21	Cases Tran	nsferred In / Reactiv 0	ated	Tota 121
Terminations	Bankruptcy	Default	RefVacated	Court Trial	Dismiss	Other	Tota
	0	0	0	0	1	0	1
	x .				Total Pending at I	End of Period	120
GALLAGHER, HOLLII Pending	at Beg of Period		New Cases Filed	Cases Tran	nsferred In / Reactive	ated	Tota 95
Terminations	71		24		0		9.
	Bankruptcy 1	Default 6	RefVacated 0	Court Trial 0	Dismiss 2	Other 10	Total 19
					Total Pending at I	End of Period	76
GALLAGHER, KELLY		v	New Correct Filed	Casas Tron	sferred In / Reactiva	wood	Tata
Pending at Beg of Period 123 Terminations			New Cases Filed 21	Cases Tran	aico	Tota 144	
Bankruptcy	Bankruptcy 0	Default 10	RefVacated 0	Court Trial 0	Dismiss 4	Other 3	Tota 17
					Total Pending at E	End of Period	127
GALLAGHER, SHANN Pending	ON M at Beg of Period 155		New Cases Filed 26	Cases Tran	sferred In / Reactiva 0	uted	Total 181
Terminations	Bankruptcy	Default	RefVacated	Court Trial	Dismiss	Other	Total
	0	3	0	0	1	6	10
					Total Pending at E	ind of Period	171
GAUL, DANIEL	- Day of Davis J		Very Cases Filed	Cooos Tron	sferred In / Reactiva	tad	Total
	at Beg of Period 105		New Cases Filed 17	Cases Iran	0	licu	122
Terminations	Bankruptcy 0	Default 0	RefVacated 0	Court Trial	Dismiss 3	Other 7	Total 10
					Total Pending at E	nd of Period	112
IAGAN, EMILY							
Pending	at Beg of Period 98]	New Cases Filed 24	Cases Tran	sferred In / Reactiva 0	ted	Total 122
Terminations	Danlamentor	Default	RefVacated	Court Trial	Dismiss	Other	Total
	Bankruptcy 0	Default 3	Rei vacated	Court Triai 0	3	5	11

JONES, WANDA C

6.1

Foreclosure Statistics by Judge

DATE: 11/11/2020 TIME: 08:58 AM

Reporting Period: October 2020

Judge			en anticipation de la companya de la				
Pending at Beg of Period 122			New Cases Filed 17	Cases Tra	Total 139		
Terminations	Bankruptcy 0	Default 0	RefVacated 0	Court Trial 0	Dismiss 1	Other 1	Total 2
					Total Pending at I	End of Period	137
	g at Beg of Period 122		New Cases Filed 17	Cases Tra	nsferred In / Reactive 1	ated	Total 140
Terminations	Bankruptcy 0	Default 17	RefVacated 0	Court Trial 0	Dismiss 1	Other 17	Total 35
					Total Pending at I	End of Period	105
MATIA, DAVID T Pending at Beg of Period 113 Terminations			New Cases Filed 27	Cases Trar	nsferred In / Reactiva 0	ated	Total 140
	Bankruptcy 0	Default 2	RefVacated 0	Court Trial 0	Dismiss 0	Other 6	Total 8
					Total Pending at F	End of Period	132
MCCLELLAND, ROBERT C Pending at Beg of Period 63			New Cases Filed 27	Cases Tran	ated	Total 90	
Terminations	Bankruptcy 0	Default 0	RefVacated 0	Court Trial 0	Dismiss 3	Other 3	Total 6
					Total Pending at E	and of Period	84
	HY g at Beg of Period 71		New Cases Filed 22	Cases Tran	sferred In / Reactiva 0	ited	Total 93
Terminations	Bankruptcy 0	Default 1	RefVacated 0	Court Trial 0	Dismiss 2	Other 4	Total 7
					Total Pending at E	nd of Period	86
MCDONNELL, NANC Pending Terminations	Y R g at Beg of Period 111	<u></u>	New Cases Filed 21	Cases Tran	sferred In / Reactiva 1	ted	Total 133
reminations	Bankruptcy 0	Default 0	RefVacated 0	Court Trial 0	Dismiss 2	Other 0	Total 2
					nd of Period	131	
	۲ at Beg of Period 108		New Cases Filed 16	Cases Trans	sferred In / Reactiva 0	ted	Total 124
Terminations	Bankruptcy	Default 1	RefVacated 0	Court Trial 0	Dismiss Other 2 4		Total 8
					Total Pending at En	nd of Period	116

MIDAY, SHERRIE

DATE: 11/11/2020 TIME: 08:58 AM

Foreclosure Statistics by Judge Reporting Period: October 2020

PAGE: 4 CMSR1062

Judge			-				et for a state of the second
Pending at Beg of Period 84			New Cases Filed 19	Cases Tra	Total 103		
Terminations	Bankruptcy 0	Default 1	RefVacated 0	Court Trial 0	Dismiss 2	Other 5	Total 8
					Total Pending at 1	End of Period	95
	g at Beg of Period 63		New Cases Filed 26	Cases Trar	nsferred In / Reactiv 0	ated	Total 89
Terminations	Bankruptcy 0	Default 0	RefVacated 0	Court Trial 0	Dismiss 3	Other 5	Total 8
					Total Pending at I	End of Period	81
RUSSO, JOHN J Pending at Beg of Period 73 Terminations			New Cases Filed 24	Cases Trar	nsferred In / Reactive 1	ated	Total 98
	Bankruptcy 0	Default 0	RefVacated 0	Court Trial 0	Dismiss 1	Other 6	Total 7
					Total Pending at I	End of Period	91
RUSSO, JOSEPH D Pending at Beg of Period 88			New Cases Filed 23	Cases Tran	ated	Total 112	
Terminations Bank	Bankruptcy 0	Default 0	RefVacated 0	Court Trial 0	Dismiss 2	Other 9	Total 11
					Total Pending at E	End of Period	101
	g at Beg of Period 106		New Cases Filed 22	Cases Tran	sferred In / Reactive 0	ated	Total 128
Terminations	Bankruptcy 0	Default 0	RefVacated 0	Court Trial 0	Dismiss 4	Other 6	Total 10
					Total Pending at E	End of Period	118
	GARET g at Beg of Period 52	10	New Cases Filed 18	Cases Tran	sferred In / Reactiva 1	ated	Total 71
Terminations	Bankruptcy 0	Default 3	RefVacated 0	Court Trial 0	Dismiss 4	Other 6	Total 13
					and of Period	58	
	TRICKLAND at Beg of Period 113		New Cases Filed 25	Cases Trans	sferred In / Reactiva 0	ited	Total 138
Terminations	Bankruptcy 0	Default 1	RefVacated 0	Court Trial 0	Dismiss 0	Other 2	Total 3
					Total Pending at E	nd of Period	135

SHAUGHNESSY, MICHAEL P

DATE: 11/11/2020 TIME: 08:58 AM

Foreclosure Statistics by Judge Reporting Period: October 2020

PAGE: 5 CMSR1062

Judge							
Pending at Beg of Period 161		New Cases Filed 19	Cases Tra	ated	Tota 180		
Terminations			~ ~ ~ ~ ~ ~ ~ ~ ~ ~ ~ ~ ~ ~ ~ ~ ~ ~ ~ ~				
Bankruptcy	Default 0	RefVacated 0	Court Trial	Dismiss 3	Other 11	Total 14	
0	0	0	0	5	11	14	
				Total Pending at I	End of Period	166	
SHEEHAN, BRENDAN J							
Pending at Beg of Period		New Cases Filed	Cases Tra	nsferred In / Reactive	ated	Tota	
41 Terminations		0		0		41	
Bankruptcy	Default	RefVacated	Court Trial	Dismiss	Other	Tota	
0	0	0	0	2	9	11	
				Total Pending at I	End of Period	30	
UTULA, JOHN D							
Pending at Beg of Period		New Cases Filed	Cases Tran	nsferred In / Reactiva	ated	Tota	
Terminations 169		34		0		203	
Bankruptcy	Default	RefVacated	Court Trial	Dismiss	Other	Tota	
0	6	0	0	5	27	38	
				Total Pending at H	End of Period	165	
SUTULA, KATHLEEN ANN							
Pending at Beg of Period		New Cases Filed	Cases Tran	sferred In / Reactive	ated	Tota	
75		21		1		97	
Terminations		-	a	D ' '	0.1	TD (1	
Bankruptcy	Default 0	RefVacated 0	Court Trial	Dismiss 3	Other 4	Tota 8	
1	0	0	0	3	4	d	
				Total Pending at E	nd of Period	89	
YNENBERG, JOAN				12: 14 m dam 3			
Pending at Beg of Period		New Cases Filed	Cases Tran	sferred In / Reactiva 0	ited	Total 130	
Terminations 102		28		0		150	
Bankruptcy	Default	RefVacated	Court Trial	Dismiss	Other	Total	
0	0	0	0	1	5	6	
				Total Pending at E	nd of Period	124	
URNER, DEBORAH M		•					
Pending at Beg of Period		New Cases Filed	Cases Tran	sferred In / Reactiva	ted	Total	
129		22		0		151	
Terminations	Default	RefVacated	Court Trial	Dismiss	Other	Total	
Bankruptcy 1	Delaun 4	Rei vacated	Court That 0	Dismiss 4	11	20	
-				Total Danding of F			
				Total Pending at E	nu or period	131	



Monthly Summary

MONTHLY SUMMARY October 2020

		TRIALS JURY COURT									PENDING						
NAME	PEND	AS CV	SIGNI CR	ED TOT	CV	CR	TOT	CV		ΤΟΤ	DISP	CV	PEND FR	ING CR	ТОТ	+	
									-		73		78	118	483	- 7	
Dick Ambrose	476	55	25	80	0	0	0	1	1	2		287 213	110	95	403	- 2	
Deena R. Calabrese	416	56	25	81	0	0	0	0	0	0	79		162	95 128	503	- 23	
J. Philip Calabrese	480	54	29	83	0	0	0	0	0		60	213 212	97	70	379	- 23	
Maureen Clancy	368	53	24	77	0	0	0	0	0	0	66					- 15	
Cassandra Collier-Willia	434	59	23	82	0	0	0	0	0	0	67	236	102	111 94	449 601	- 15	
Brian J. Corrigan	582	52	27	79	0	0	0	1	1	2	60	378	129		503	- 19	
Peter J. Corrigan	492	55	31	86	0	0	0	0	0	0	75	287	83	133			
Nancy A. Fuerst	410	58	20	78	0	0	0	0	0	0	64	266	80	78	424	- 14	
Steven E. Gall	490	59	24	83	0	0	0	0	0	0	52	265	120	136	521	- 31	
Hollie L. Gallagher	397	58	14	72	0	0	0	0	0	0	66	252	76	75	403	- 6	
Kelly A. Gallagher	467	58	26	84	0	0	0	0	0	0	63	253	127	108	488	- 21	
Shannon M. Gallagher	500	57	36	93	0	0	0	0	0	0	84	249	171	89	509	- 9	
Daniel Gaul	476	58	25	83	0	2	2	0	0	0	108	205	112	134	451	+ 25	
Emily Hagan	415	56	20	76	0	0	0	0	0	0	51	217	110	113	440	- 25	
Wanda C. Jones	534	61	28	89	0	0	0	0	0	0	55	278	135	155	568	- 34	
Ashley Kilbane	526	54	21	75	0	0	0	0	0	0	129	257	104	111	472	+ 54	
David T. Matia	472	59	22	81	0	0	0	0	0	0	79	247	132	95	474	- 2	
Robert C. McClelland	472	55	20	75	0	0	0	0	1	1	62	279	82	124	485	- 13	
Timothy McCormick	424	53	22	75	0	0	0	0	0	0	43	305	86	65	456	- 32	
Nancy R. McDonnell	454	58	11	69	0	0	0	1	0	1	76	259	131	57	447	+ 7	
William T. McGinty	521	54	28	82	0	0	0	0	0	0	44	330	113	116	559	- 38	
Sherrie Miday	491	54	23	77	0	0	0	1	1	2	73	303	95	97	495	- 4	
John P. O'Donnell	419	56	18	74	0	0	0	0	0	0	66	249	81	97	427	- 8	
John J. Russo	302	56	16	72	0	0	0	0	0	0	53	191	90	40	321	- 19	
Joseph D. Russo	544	56	21	77	0	0	0	0	1	1	74	287	101	159	547	- 3	
Michael J. Russo	397	52	18	70	0	0	0	0	0	0	58	218	118	73	409	- 12	
Nancy Margaret Russo	217	55	16	71	0	0	0	0	0	0	66	113	58	51	222	- 5	
Shirley Strickland Saffold	510	55	21	76	0	3	3	0	1	1	63	289	133	101	523	- 13	
Michael P. Shaughnessy	513	56	23	79	0	0	0	0	0	0	71	276	166	79	521	- 8	
Brendan J. Sheehan	160	0	4	4	0	1	1	0	0	0	40	73	29	22	124	+ 36	
John D. Sutula	691	53	35	88	0	0	0	0	0	0	104	320	164	191	675	+ 16	
Kathleen Ann Sutula	475	55	20	75	0	0	0	0	0	0	90	262	87	111	460	+ 15	
Joan Synenberg	434	54	20	74	0	0	0	0	0	0	69	245	123	71	439	- 5	
Deborah M. Turner	524	54	31	85	0	0	0	0	0	0	69	286	131	123	540	- 16	
TOTALS	15483	1838	767	2605	0	6	6	4	6	10	2352	8600	3716	3420	15736	- 253	



Year to Date Summary

SUMMARY FOR THE COURT January - October 2020

	TRIALS															
		ASSIGNED JURY COURT										PEND	ING		+	
NAME	PEND	CV	CR	TOT	CV	CR	ΤΟΤ	CV	CR	ΤΟΤ	DISP	CV	FR	CR	TOT	-
Dick Ambrose	469	424	216	640	0	3	3	1	2	3	626	287	78	118	483	- 14
Deena R. Calabrese	422	425	197	622	0	2	2	1	0	1	626	213	110	95	418	+ 4
J. Philip Calabrese	449	422	223	645	0	3	3	0	1	1	591	213	162	128	503	- 54
Maureen Clancy	398	411	188	599	0	4	4	0	1	1	618	212	97	70	379	+ 19
Cassandra Collier-Willia	442	424	240	664	0	4	4	0	0	0	657	236	102	111	449	- 7
Brian J. Corrigan	511	408	213	621	0	3	3	1	1	2	531	378	129	94	601	- 90
Peter J. Corrigan	454	413	206	619	0	1	1	0	0	0	570	287	83	133	503	- 49
Nancy A. Fuerst	415	415	183	598	0	2	2	0	1	1	589	266	80	78	424	- 9
Steven E. Gall	490	425	252	677	0	0	0	0	0	0	646	265	120	136	521	- 31
Hollie L. Gallagher	397	425	193	618	1	0	1	0	3	3	612	252	76	75	403	- 6
Kelly A. Gallagher	480	414	214	628	1	2	3	1	0	1	620	253	127	108	488	- 8
Shannon M. Gallagher	486	425	226	651	2	0	2	1	0	1	628	249	171	89	509	- 23
Daniel Gaul	480	420	240	660	1	4	5	1	0	1	689	205	112	134	451	+ 29
Emily Hagan	470	437	194	631	0	0	0	0	0	0	661	217	110	113	440	+ 30
Wanda C. Jones	472	443	234	677	1	2	3	0	0	0	581	278	135	155	568	- 96
Ashley Kilbane	524	415	241	656	0	1	1	0	1	1	708	257	104	111	472	+ 52
David T. Matia	456	429	211	640	1	2	3	0	2	2	622	247	132	95	474	- 18
Robert C. McClelland	531	417	209	626	2	1	3	0	1	1	672	279	82	124	485	+ 46
Timothy McCormick	417	424	185	609	0	1	1	1	3	4	570	305	86	65	456	- 39
Nancy R. McDonnell	469	423	130	553	0	8	8	1	1	2	575	259	131	57	447	+ 22
William T. McGinty	516	413	224	637	0	1	1	0	0	0	594	330	113	116	559	- 43
Sherrie Miday	498	420	217	637	2	1	3	1	2	3	640	303	95	97	495	+ 3
John P. O'Donnell	412	422	178	600	0	2	2	1	2	3	585	249	81	97	427	- 15
John J. Russo	152	397	147	544	0	1	1	1	0	1	375	191	90	40	321	- 169
Joseph D. Russo	501	409	210	619	0	0	0	0	1	1	573	287	101	159	547	- 46
Michael J. Russo	427	417	176	593	0	0	0	4	2	6	611	218	118	73	409	+ 18
Nancy Margaret Russo	280	431	192	623	0	3	3	0	1	1	681	113	58	51	222	+ 58
Shirley Strickland Saffold	456	437	186	623	1	4	5	0	1	1	556	289	133	101	523	- 67
Michael P. Shaughnessy	492	418	186	604	0	0	0	2	1	3	575	276	166	79	521	- 29
Brendan J. Sheehan	358	48	77	125	0	1	1	0	1	1	359	73	29	22	124	+ 234
John D. Sutula	667	425	283	708	1	0	1	1	0	1	700	320	164	191	675	- 8
Kathleen Ann Sutula	446	425	181	606	0	3	3	0	0	0	592	262	87	111	460	- 14
Joan Synenberg	408	423	244	667	1	0	1	0	1	1	636	245	123	71	439	- 31
Deborah M. Turner	517	427	196	623	0	3	3	0	1	1	600	286	131	123	540	- 23
TOTALS	15362	13951	6892	20843	14	62	76	18	30	48	20469	8600	3716	3420	15736	- 374



Corrections/Adjustments