



***Statistics Report  
November 2020***

***Brendan J. Sheehan  
Administrative and Presiding Judge***

**TABLE OF CONTENTS**

**Criminal Statistics**

Newly Filed, Re-Activated and Transferred in Cases _____	4
Yearly Criminal Terminations _____	5
Pending Criminal Cases End of Period _____	6
Clearance Rate _____	7
Arrest to Disposition Timeline _____	8
Average Arrest to Disposition Timeline (Jail Cases) _____	9
Average Arrest to Disposition Timeline (Non-Jail Cases) _____	10
Average Arrest to Disposition Timeline (Jail and Non-Jail Cases) _____	11
Yearly Average Arrest to Disposition Timeline _____	12
Indictments and Informations Filed With the Clerk of Courts _____	13
Bail Case Arraignment Activity _____	14
Overall Arraignment Statistics _____	15

**Foreclosure Statistics**

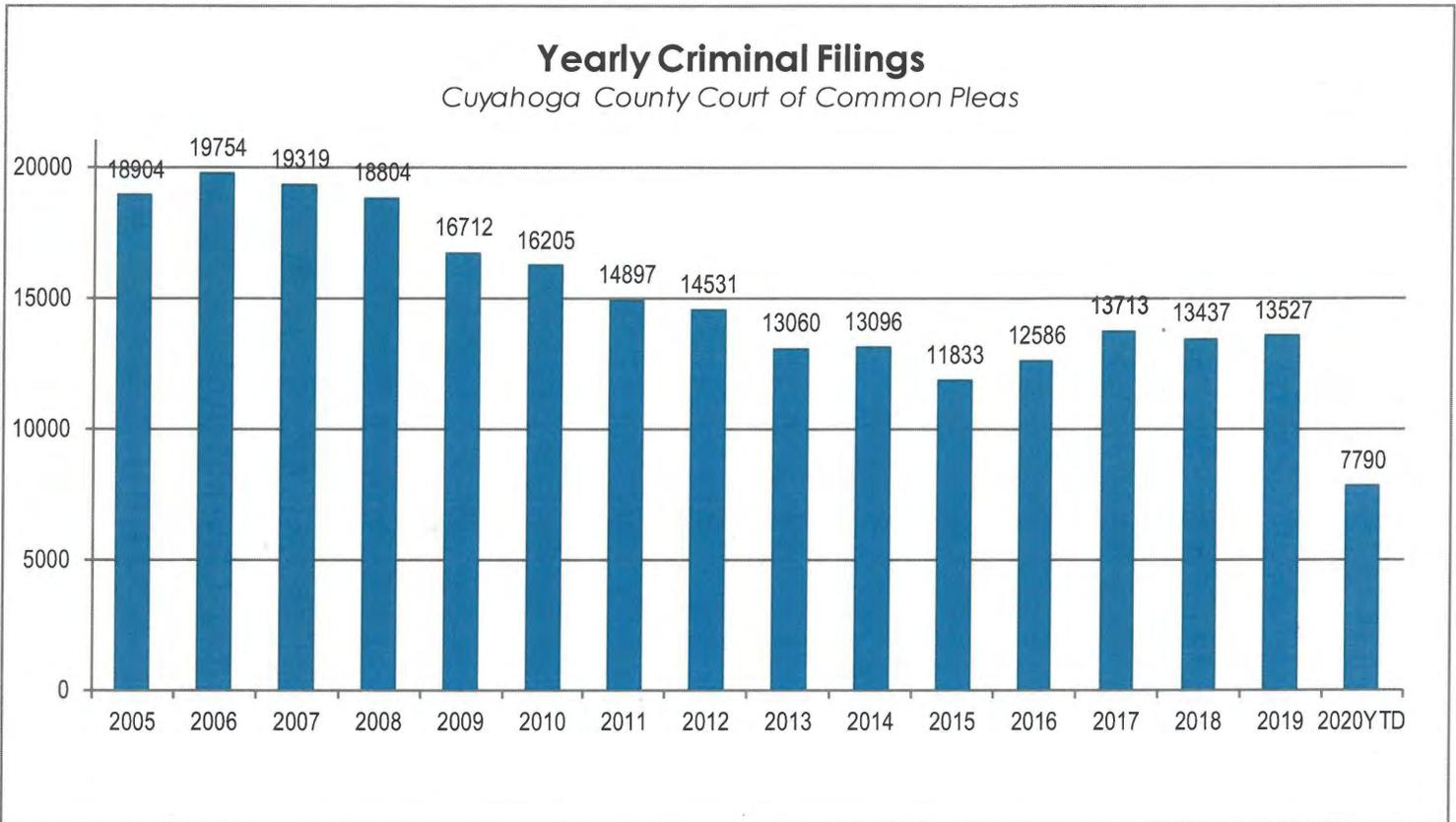
Total Pending Judicial Foreclosure Cases Referred to Magistrates _____	17
Total Pending Tax Lien & Certificate Cases Referred to Magistrates _____	18
Percentage of Pending Judicial Foreclosure Cases By Filing Year _____	19
Judicial Foreclosure Clearance Rate Year 2020 _____	20
Avg. Number of Days to Disp. (Excl. Bank. Stays & Tax Lien & Tax Cert.) _____	21
Avg. Number of Days to Disp. (Excl. Bank. Stays & Incl. Tax Lien & Tax Cert.) _____	22
Total New Judicial Foreclosure Filings _____	23
New Marsh of Lien/Quiet Title/Partition Case Filings for Years 2005 – 2020 YTD _____	24
New Marsh of Lien/Quiet Title/Partition Case Filings by month for 2020 YTD _____	24
New Tax Lien & Certificate Filings for Years 2005 – 2020 YTD _____	25
New Tax Lien & Certificate Filings by Month for Year 2020 YTD _____	25
Total New Judicial Foreclosure Filings Years 2005 – 2020 YTD _____	26
Total New Judicial Foreclosure Filings by Month for Year 2020 YTD _____	26
Magistrate's Monthly Reports _____	27
Report CMSR1062 - Judicial Foreclosure Statistics by Judge _____	35
Monthly Summary _____	41
Year to Date Summary _____	43
Corrections/Adjustments _____	45

# *Criminal Case Statistics*

# CUYAHOGA COUNTY COMMON PLEAS COURT

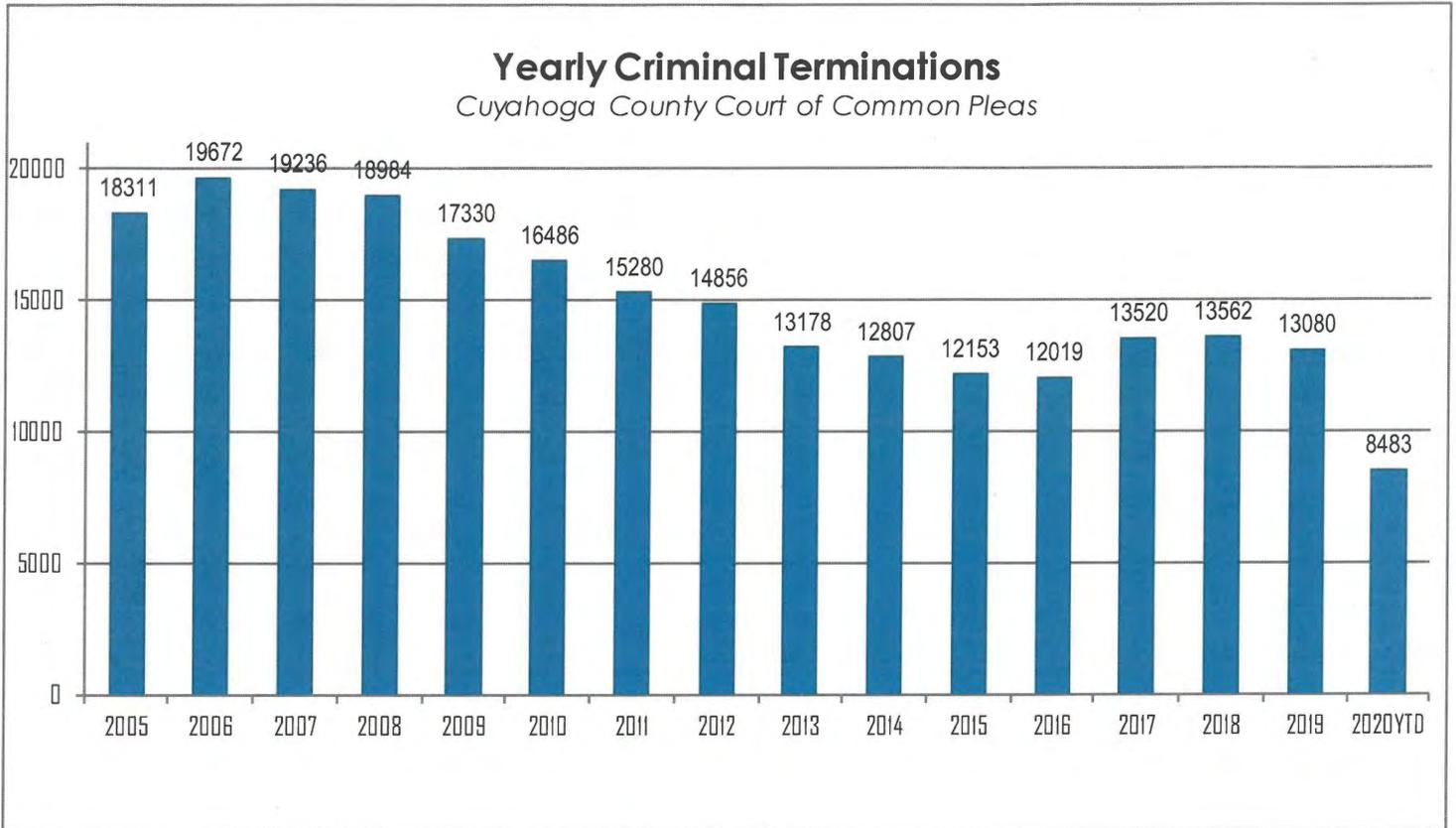
## Newly Filed, Re-Activated and Transferred in Cases

The following chart is a representation of all filed cases in Cuyahoga County Court of Common Pleas from 2005 – November 2020. Newly filed cases are defined as having been arraigned and assigned to a Judge. Re-activated cases are defined as cases where a defendant was unavailable for trial and has now become ready to proceed. Transferred cases are defined as cases moved from one judge's docket to another. This could be due to re-assignment to a Mental Health Judge or after additional information indicates that by Court rule, the case should have been assigned to another Judge.



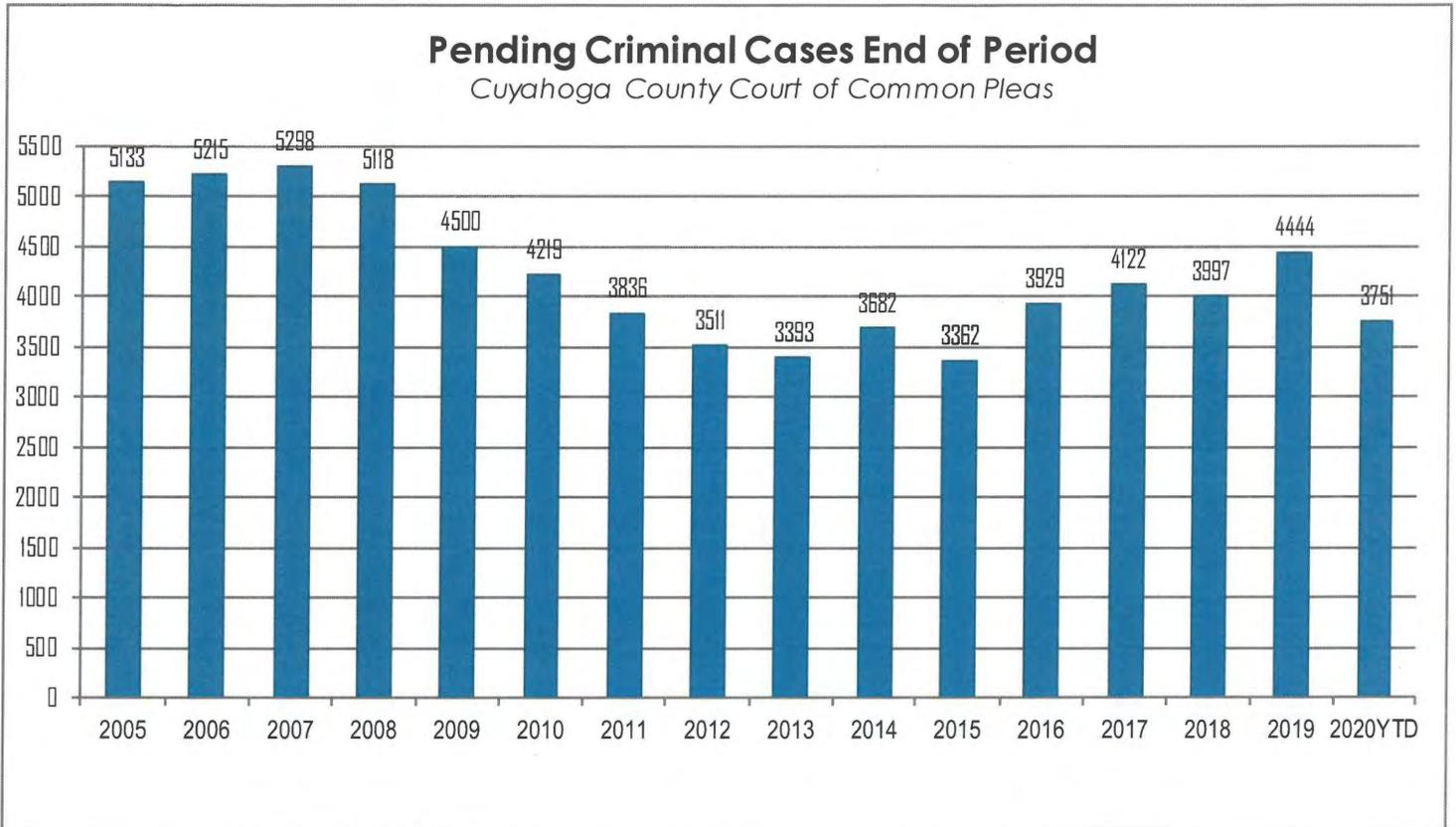
**Yearly Criminal Terminations**

The following chart represents cases that have been terminated by the court from 2005 – November 2020. These cases have been terminated either by trial; plea, dismissal or a defendant is unavailable for trial or sentencing.



***Pending Criminal Cases End of Period***

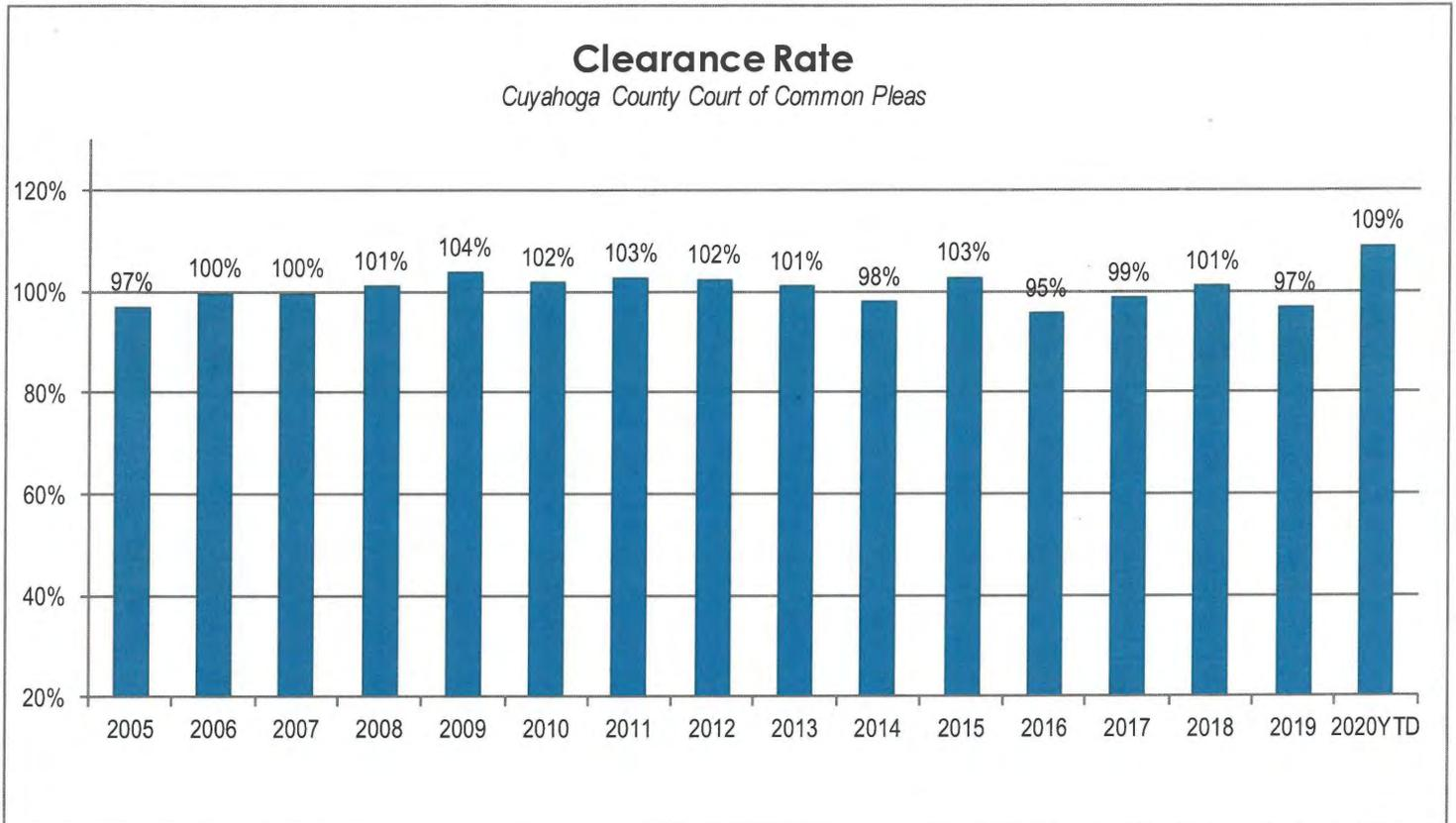
The following chart represents the total number of cases pending at the end of the reporting period from 2005 – November 2020. Pending criminal cases at the end of the period is determined by adding the total number of pending cases at the beginning of the reporting period, and all newly filed, re-activated and transferred in cases. The total number of cases terminated in the period is subtracted from the sum total pending at the beginning of the period to give the value pending at the end of the period.



# CUYAHOGA COUNTY COMMON PLEAS COURT

## Clearance Rate

The Clearance Rate is the total number of outgoing cases as a percentage of the number of incoming cases. Clearance rate measures whether the court is keeping up with its incoming caseload. If cases are not disposed in a timely manner, a backlog of cases awaiting disposition will grow. A Clearance Rate of 100% indicates that at least as many cases have been filed, reopened, or reactivated in a period have been disposed.



### *Arrest to Disposition Timeline*

Arrest to disposition timeline is a method to measure how felony cases flow through the Cuyahoga County Criminal Justice System. By capturing how long a case takes to move from stage to stage, we can examine where problems may exist and where potential improvements in case processing can be made.

The source data was extracted from the Cuyahoga County Court of Common Pleas Case Management System. The overall population of sample data was based on cases terminated in a given month excluding cases that have gone through diversion programs. A case is defined as a defendant and all charges involved in a single incident. The period for the extracted data is from November 2020.

The stages examined were:

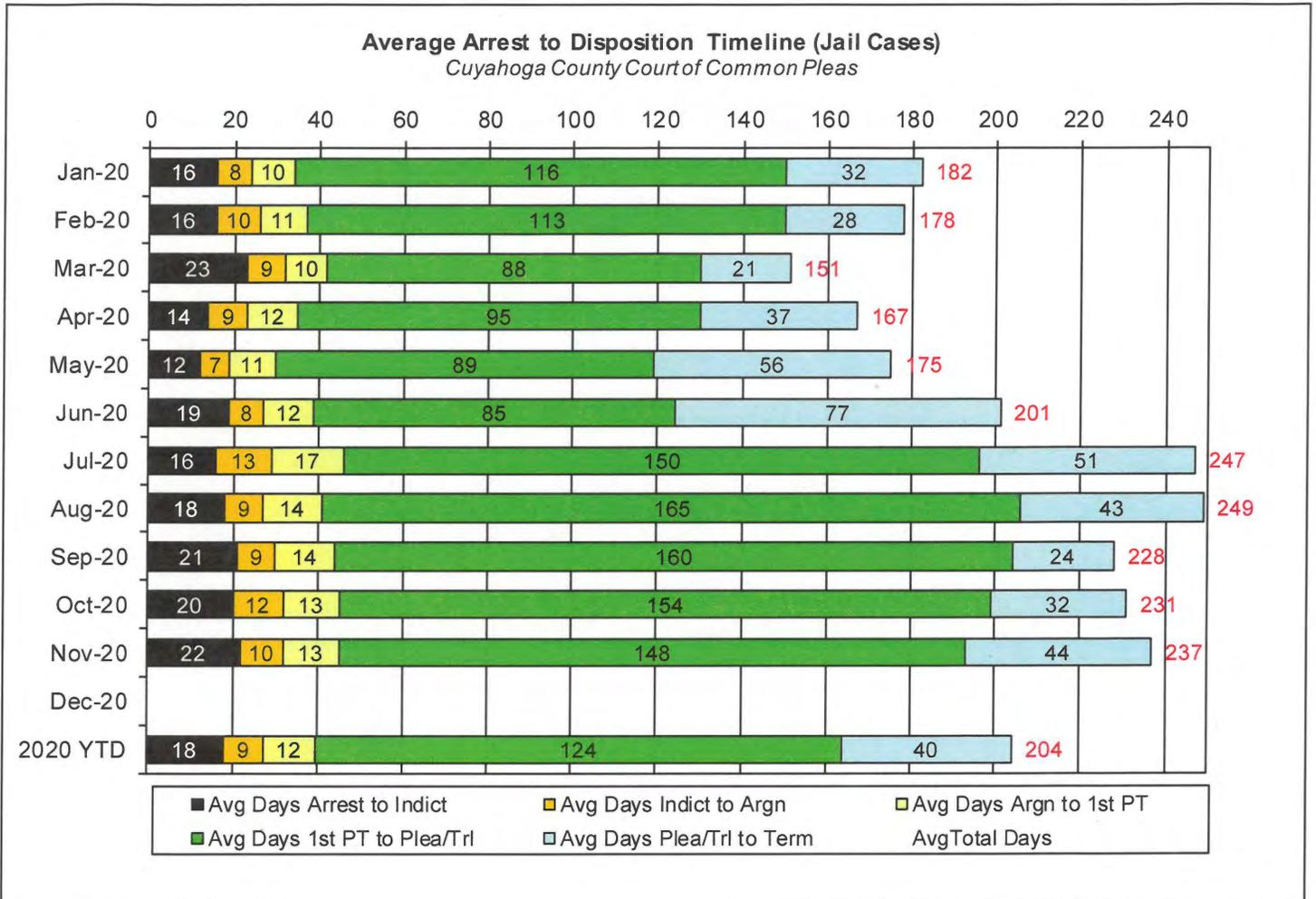
Arrest to Indictment  
Indictment to Arraignment  
Arraignment to 1<sup>st</sup> Pre-Trial  
1<sup>st</sup> Pre-Trial to Plea/Trial  
Plea/Trial to Termination

Due to the fact that each case may or may not have all of the stage date elements, a method to arrive at stage averages was applied. For a case to be included in the average for a stage there would need to be both dates for the given stage. A case would be included in the Arrest to Indictment stage if both arrest date and indictment date were available. This method was applied to each of the five stages. Next we calculated the total number of cases that met the date criteria for each of the ranges and also the total number of days between each date. To arrive at an average, the total number of days for each case in each range was calculated and divided by the total number of cases that met the date criteria. If a case had a time period or periods where the defendant was capiased or referred to the Psych Clinic, that amount of time was subtracted from the appropriate range. For re-indicted cases, the original arrest date is used.

The following three charts are for Jail, Non-Jail and combined Jail and Non-Jail cases. Jail and Non-Jail cases are defined by the posting of bond prior to plea or trial.

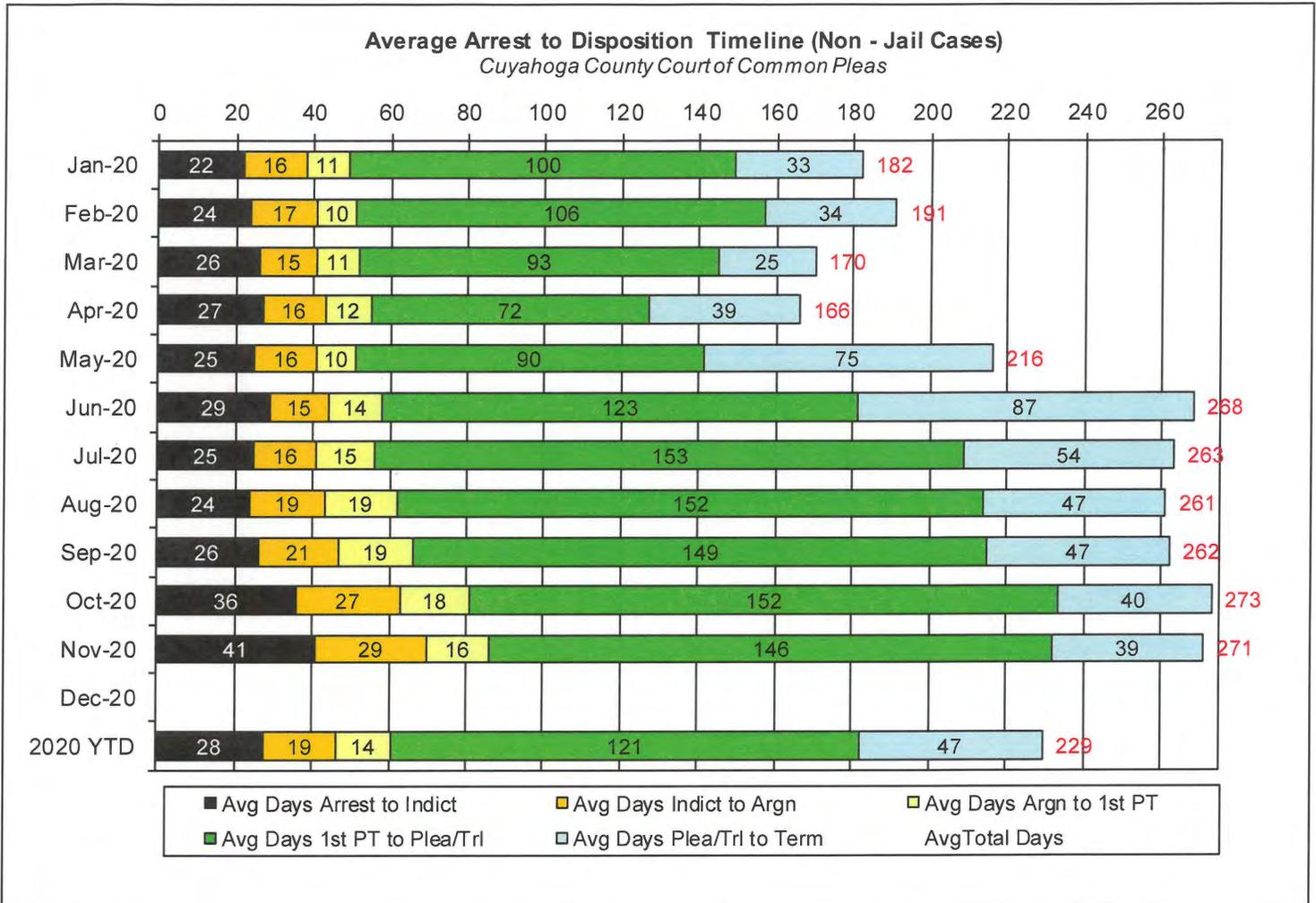
# CUYAHOGA COUNTY COMMON PLEAS COURT

## Average Arrest to Disposition Timeline (Jail Cases)



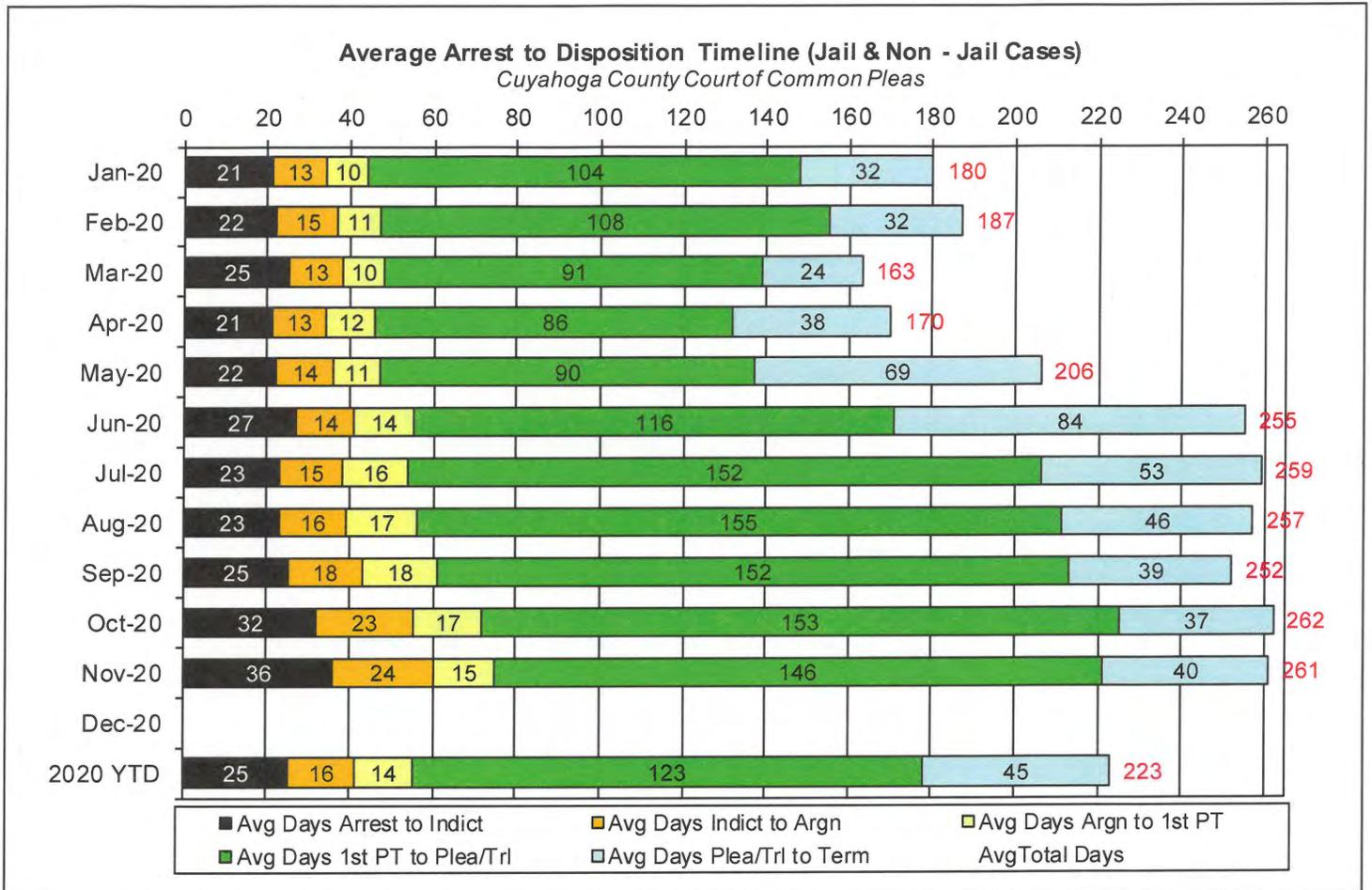
# CUYAHOGA COUNTY COMMON PLEAS COURT

## Average Arrest to Disposition Timeline (Non-Jail Cases)



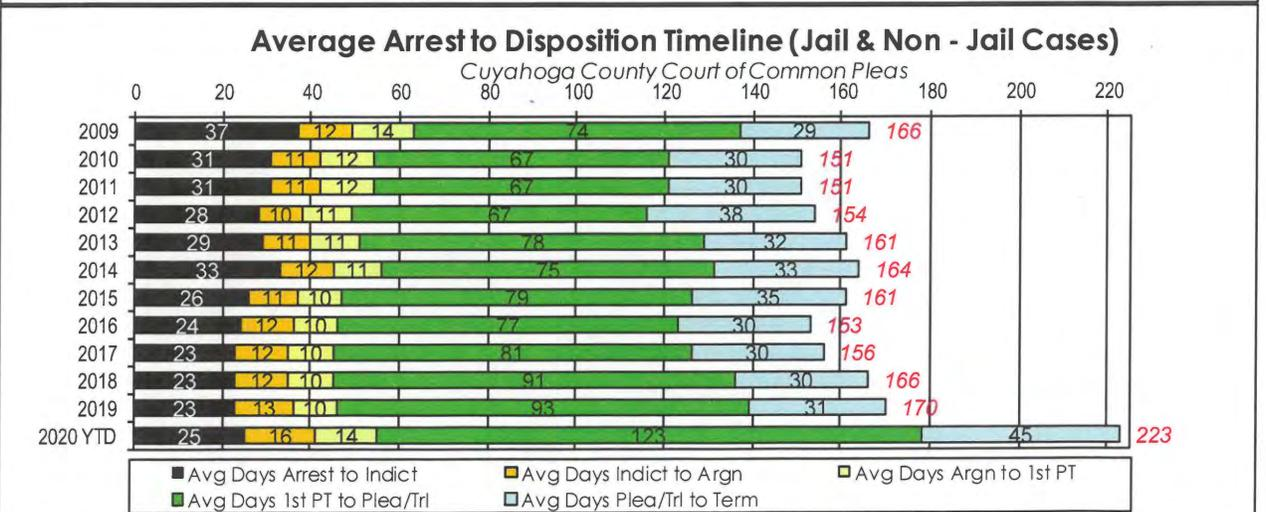
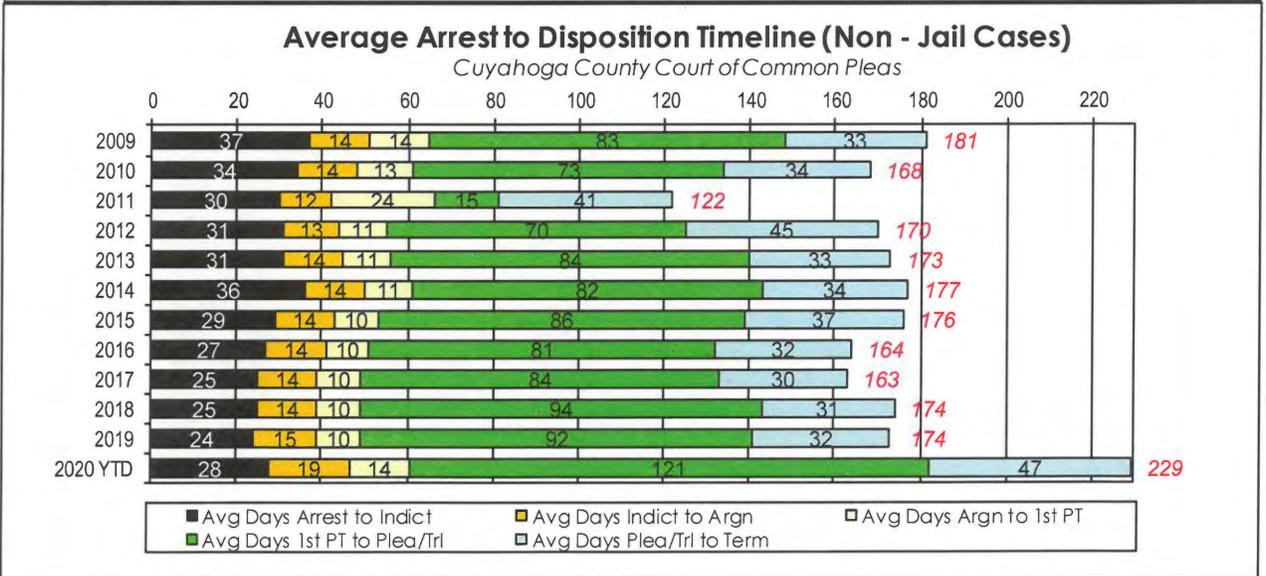
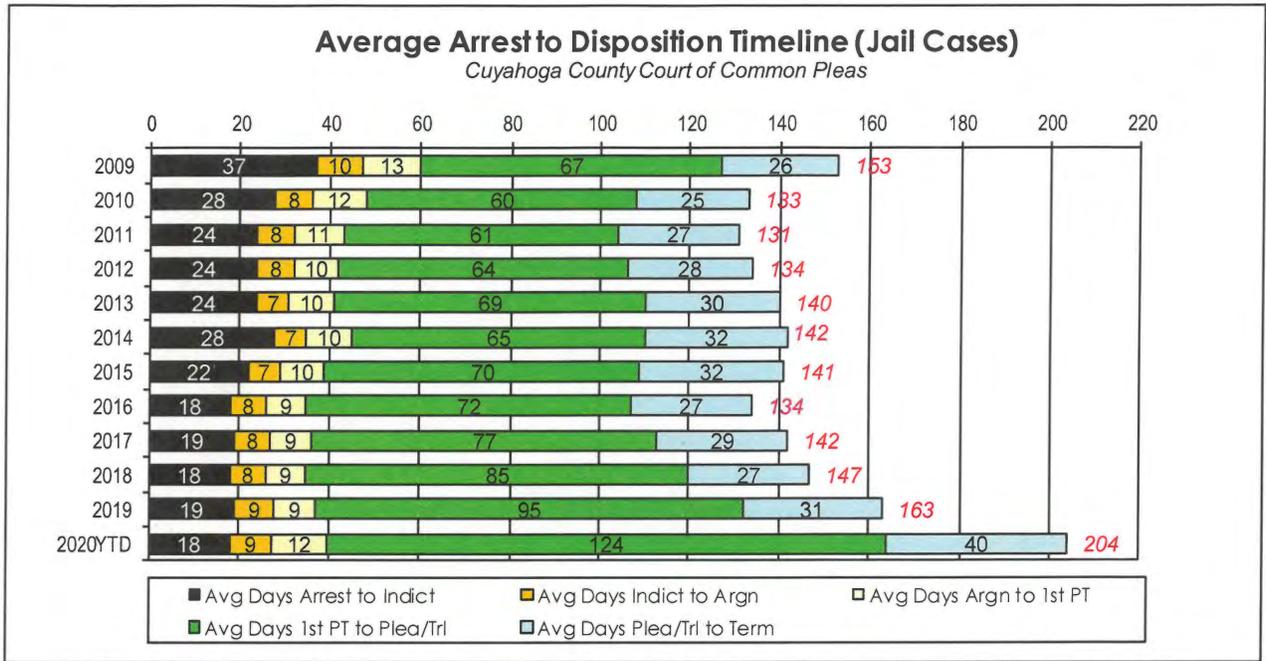
# CUYAHOGA COUNTY COMMON PLEAS COURT

## Average Arrest to Disposition Timeline (Jail and Non-Jail Cases)



# CUYAHOGA COUNTY COMMON PLEAS COURT

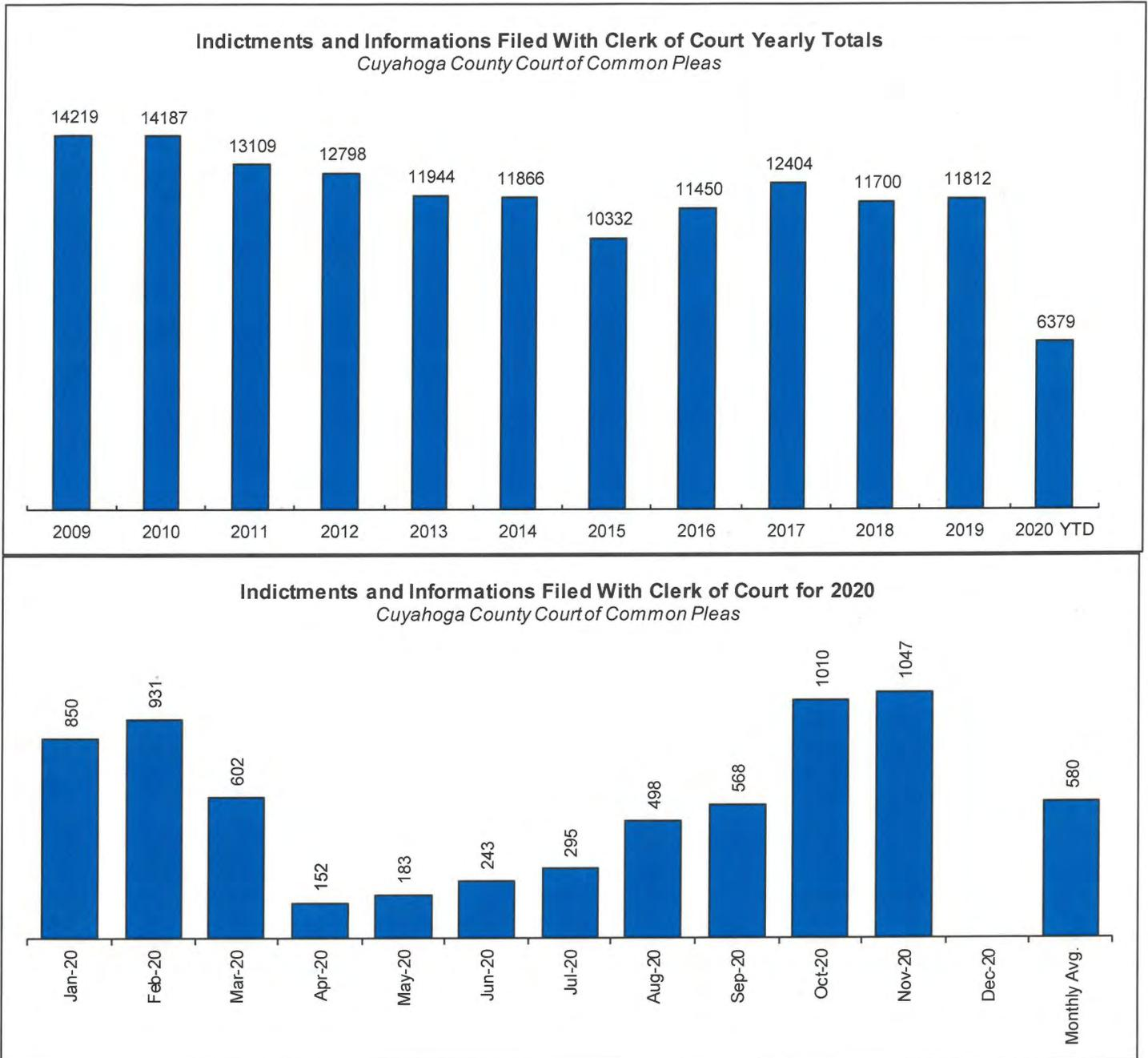
## Yearly Average Arrest to Disposition Timeline



# CUYAHOGA COUNTY COMMON PLEAS COURT

## ***Indictments and Informations Filed With the Clerk of Courts***

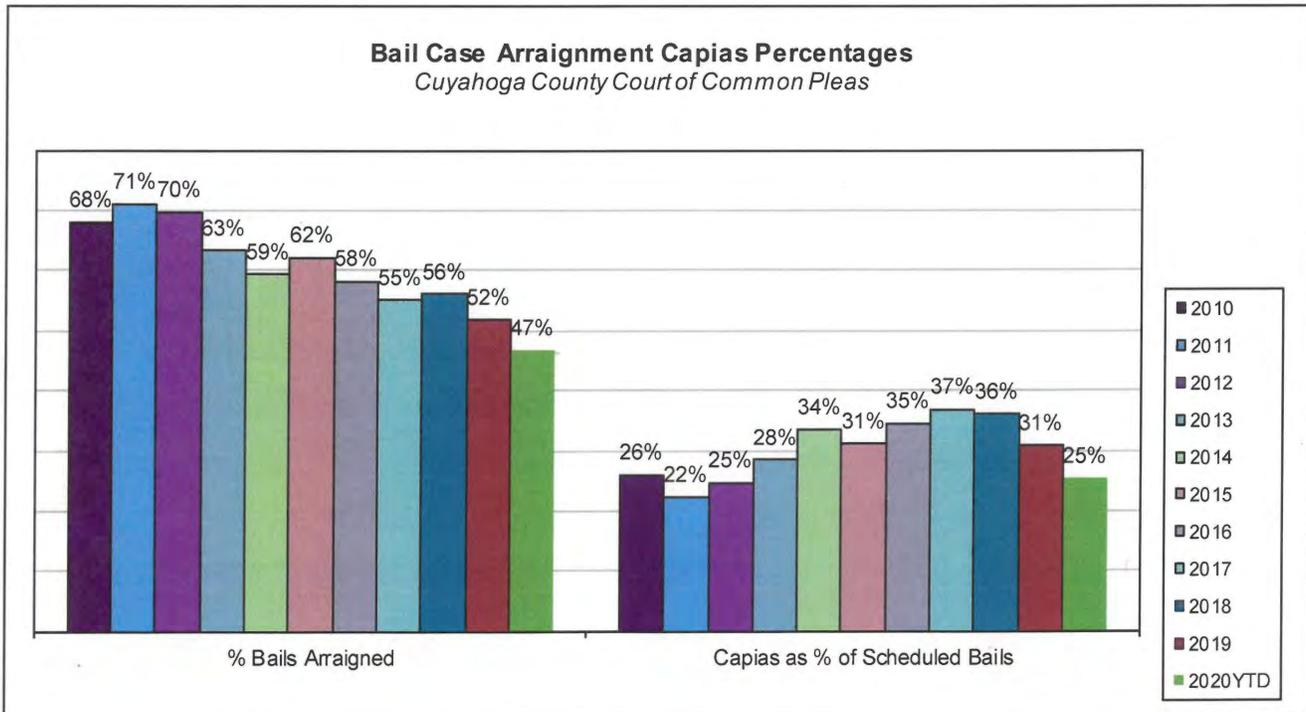
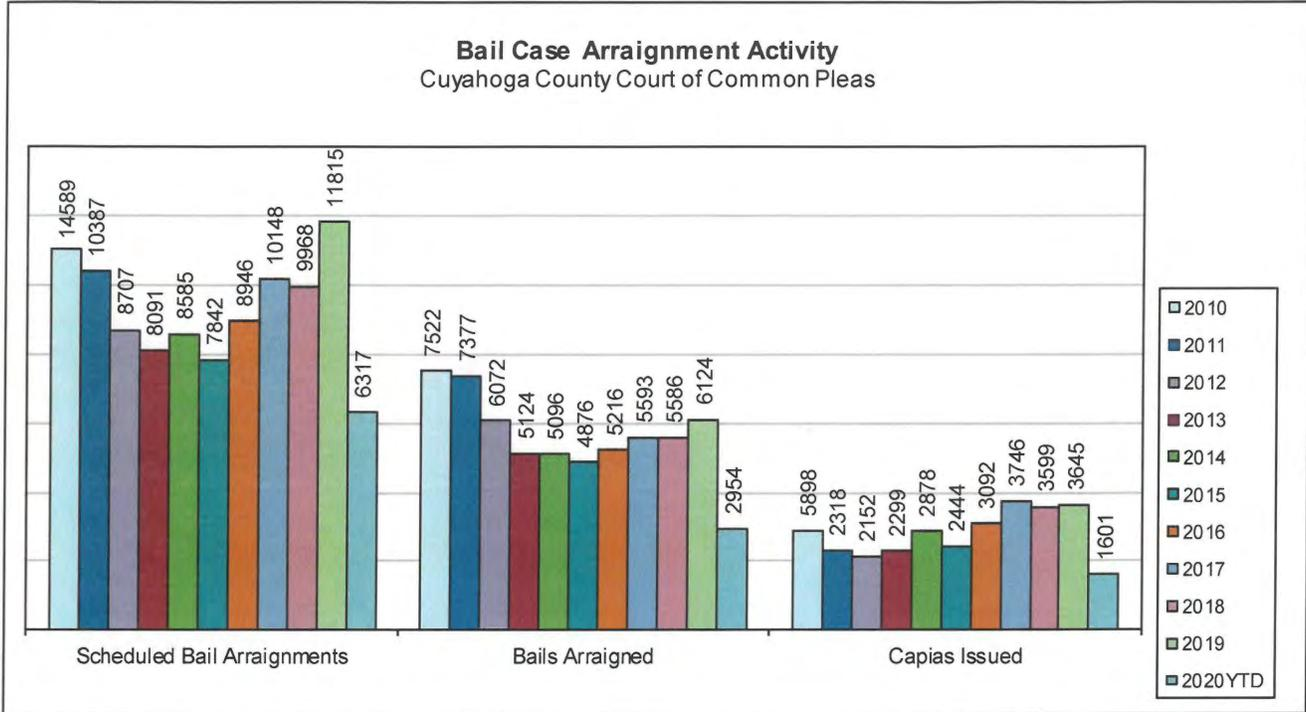
The following charts are reflective of Indictments and Informations filed with the Criminal Clerk of Courts from 2000. The source for this information was the Criminal Clerk's Office.



# CUYAHOGA COUNTY COMMON PLEAS COURT

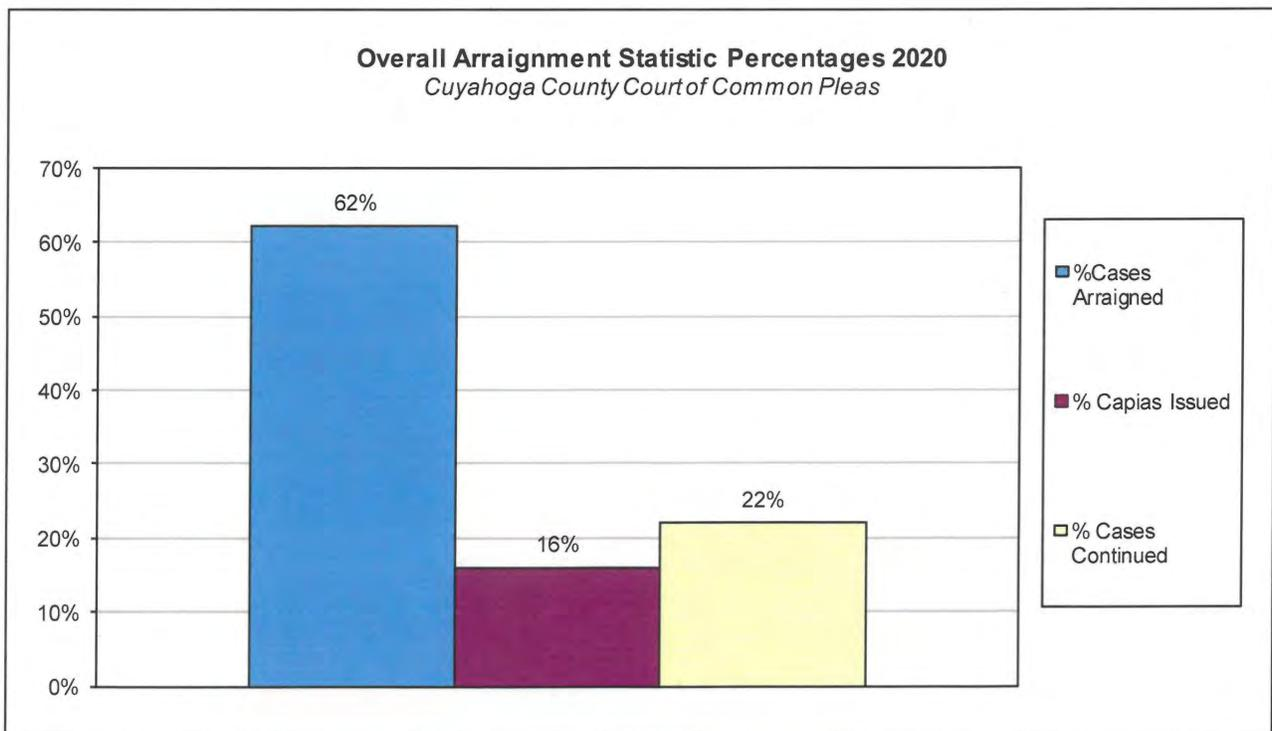
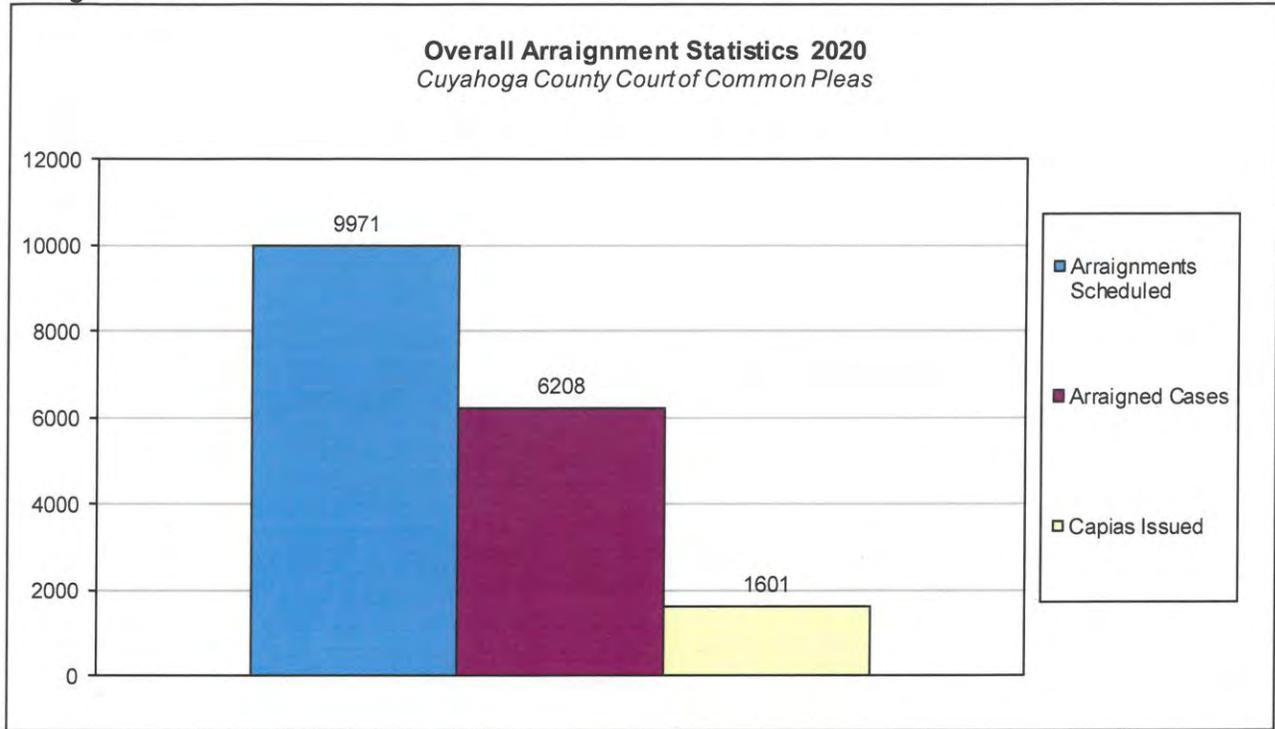
## Bail Case Arraignment Activity

The following charts are reflective of arraignment activity where the defendant was not incarcerated at the time of arraignment. The source for this information was the Criminal Records Department.



## Overall Arraignment Statistics

The arraignment statistics were provided by the Criminal Records Department. They are provided to give a representation of arraignment activity in the Court in 2020. These statistics include jail and non – jail arraignments.



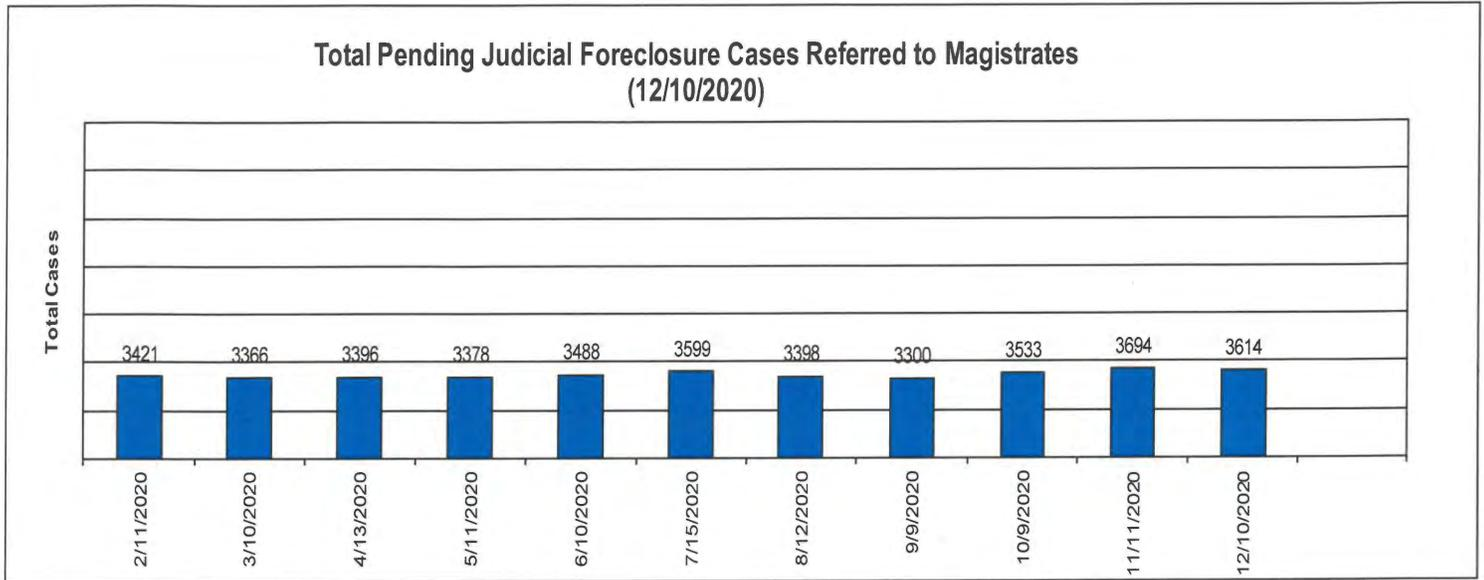
# Judicial Foreclosure Statistics<sup>1</sup>

<sup>1</sup> For clarification purposes, Foreclosure cases in this report are identified as Judicial Foreclosure filings (filing codes 1460 (Foreclosure Marsh. Of Lien), 1465(Tax Lien), 1466 (Tax Certificate), 1470 (Quiet Title), and 1480 (Partition)). These cases are different from Board of Revision Foreclosures, which are not reported here.

# CUYAHOGA COUNTY COMMON PLEAS COURT

## *Total Pending Judicial Foreclosure Cases Referred to Magistrates*

The following chart is a display of the total number of pending Judicial Foreclosure cases referred to the Magistrates on specific dates. The table below shows the number of these cases pending from each year since 2005.

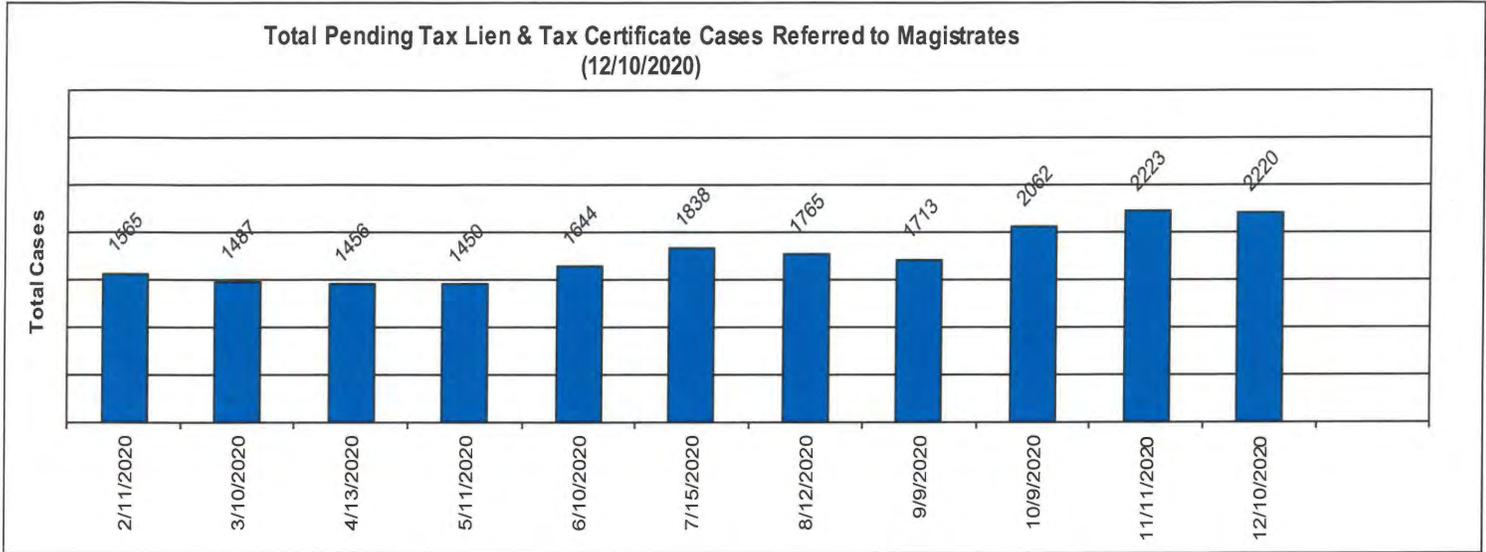


	As of:	2/11/2020	3/10/2020	4/13/2020	5/11/2020	6/10/2020	7/15/2020	8/12/2020	9/9/2020	10/9/2020	11/11/2020	12/10/2020
<b>Year</b>												
2007										1	0	0
2011		1	1	1	1	1	1	1	1	1	0	0
2012		1	1	1	1	1	1	1	2	2	1	1
2013		1	1	1	1	2	3	3	2	2	2	2
2014		7	7	7	7	7	7	6	6	6	4	3
2015		11	9	9	9	10	11	11	11	10	10	8
2016		13	13	13	13	12	11	11	13	12	13	13
2017		25	22	22	21	22	23	24	24	21	21	20
2018		181	148	142	137	130	123	112	102	91	83	74
2019		2670	2285	2149	2114	1957	1800	1582	1387	1211	1022	879
2020		511	879	1051	1074	1346	1619	1647	1752	2176	2538	2614
<b>Total</b>		<b>3421</b>	<b>3366</b>	<b>3396</b>	<b>3378</b>	<b>3488</b>	<b>3599</b>	<b>3398</b>	<b>3300</b>	<b>3533</b>	<b>3694</b>	<b>3614</b>

# CUYAHOGA COUNTY COMMON PLEAS COURT

## **Total Pending Tax Lien & Certificate Cases Referred to Magistrates**

The following chart is a display of the number of pending tax Judicial Foreclosure cases referred to the Magistrates on specific dates. The table below shows the number of pending tax Judicial Foreclosure cases in each year since 2005.




	<b>As of:</b>	2/11/2020	3/10/2020	4/13/2020	5/11/2020	6/10/2020	7/15/2020	8/12/2020	9/9/2020	10/9/2020	11/11/2020	12/10/2020
<b>Year</b>												
2010							1	1	1	1	1	1
2011		1	1	1	1	1	1	1	1	1	0	0
2012		1	1	1	1	1	1	2	2	2	1	1
2013		1	1	1	1	2	3	3	2	2	2	2
2014		2	2	2	2	3	3	2	2	2	1	0
2015		4	4	4	4	5	6	6	6	5	6	6
2016		2	2	2	2	2	1	1	1	2	3	3
2017		3	2	2	2	2	3	4	4	3	3	2
2018		64	50	50	50	47	43	39	34	29	27	23
2019		1350	1147	1069	1063	988	913	790	661	556	420	334
2020		137	277	324	324	593	863	916	999	1459	1759	1848
<b>Total</b>		<b>1565</b>	<b>1487</b>	<b>1456</b>	<b>1450</b>	<b>1644</b>	<b>1838</b>	<b>1765</b>	<b>1713</b>	<b>2062</b>	<b>2223</b>	<b>2220</b>

# CUYAHOGA COUNTY COMMON PLEAS COURT

## **Percentage of Pending Judicial Foreclosure Cases By Filing Year**

The following chart is a representation of the total number of pending Judicial Foreclosure cases by filing year expressed as a percentage on a specific date. The table below is the supporting data for this chart.

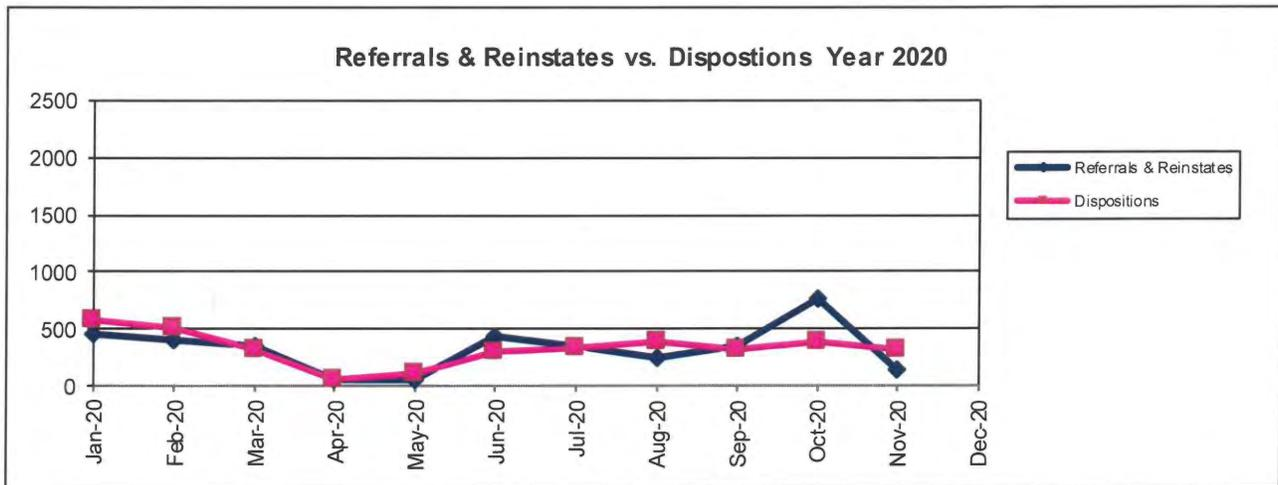
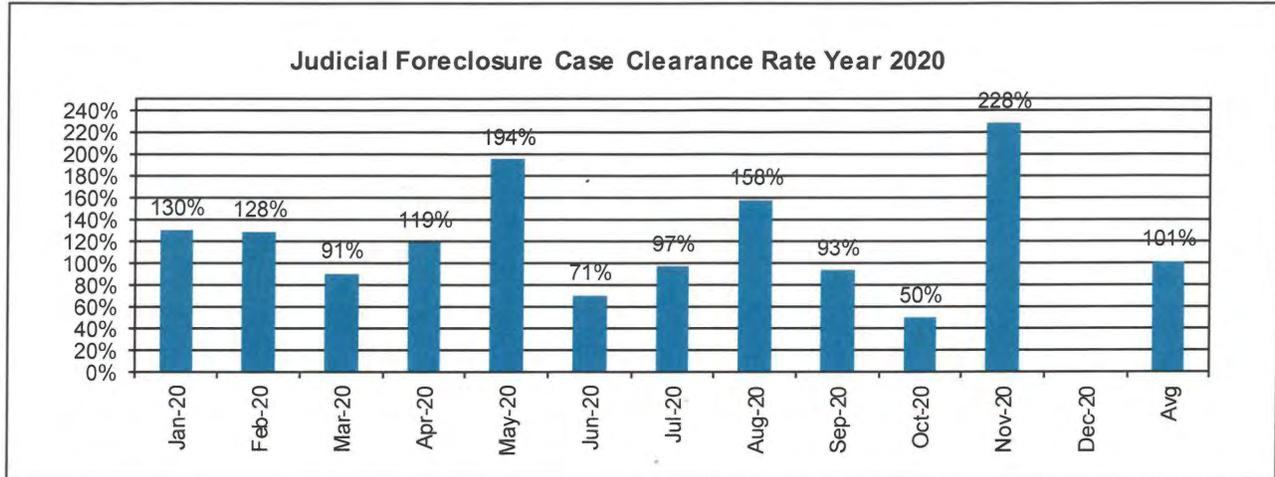


	As of:	12/10/2020	% of Total
Year			
2011		0	0.00%
2012		1	0.36%
2013		2	0.06%
2014		3	0.08%
2015		8	0.22%
2016		13	0.36%
2017		20	0.55%
2018		74	2.05%
2019		879	24.32%
2020		2614	72.33%
<b>Total</b>		3614	100.00%

# CUYAHOGA COUNTY COMMON PLEAS COURT

## Judicial Foreclosure Clearance Rate Year 2020

The Clearance Rate is the number of outgoing cases as a percentage of the number of incoming cases. Clearance rate measures whether the court is keeping up with its incoming caseload. If cases are not disposed in a timely manner, a backlog of cases awaiting disposition will grow. A Clearance Rate of 100% indicates that at least as many cases as have been filed, reopened, or reactivated in a period have been disposed.

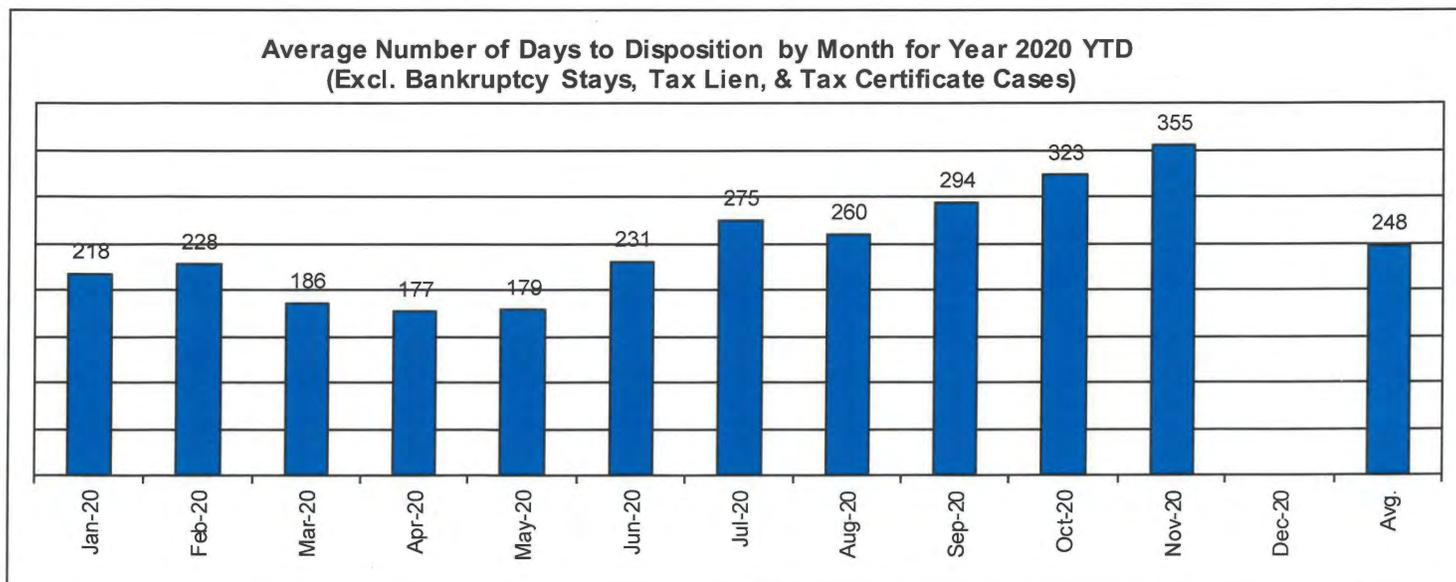
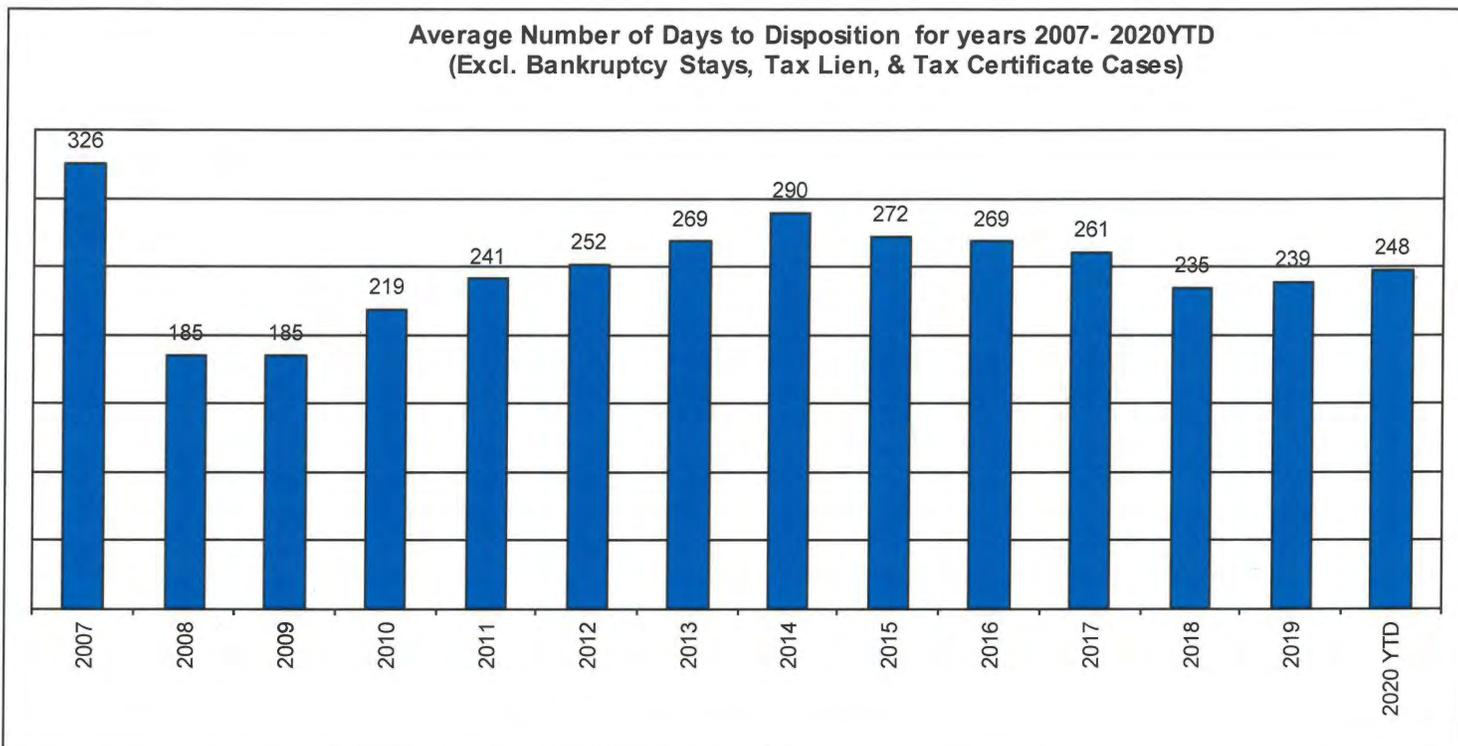


	Referrals & Reinstates	Dispositions	Clearance Rate
Jan-20	449	583	130%
Feb-20	398	511	128%
Mar-20	354	321	91%
Apr-20	53	63	119%
May-20	54	105	194%
Jun-20	429	303	71%
Jul-20	344	333	97%
Aug-20	241	380	158%
Sep-20	346	322	93%
Oct-20	757	377	50%
Nov-20	138	314	228%
Dec-20			
Avg	324	328	101%
Total	3563	3612	

# CUYAHOGA COUNTY COMMON PLEAS COURT

## **Avg. Number of Days to Disp. (Excl. Bank. Stays & Tax Lien & Tax Cert.)**

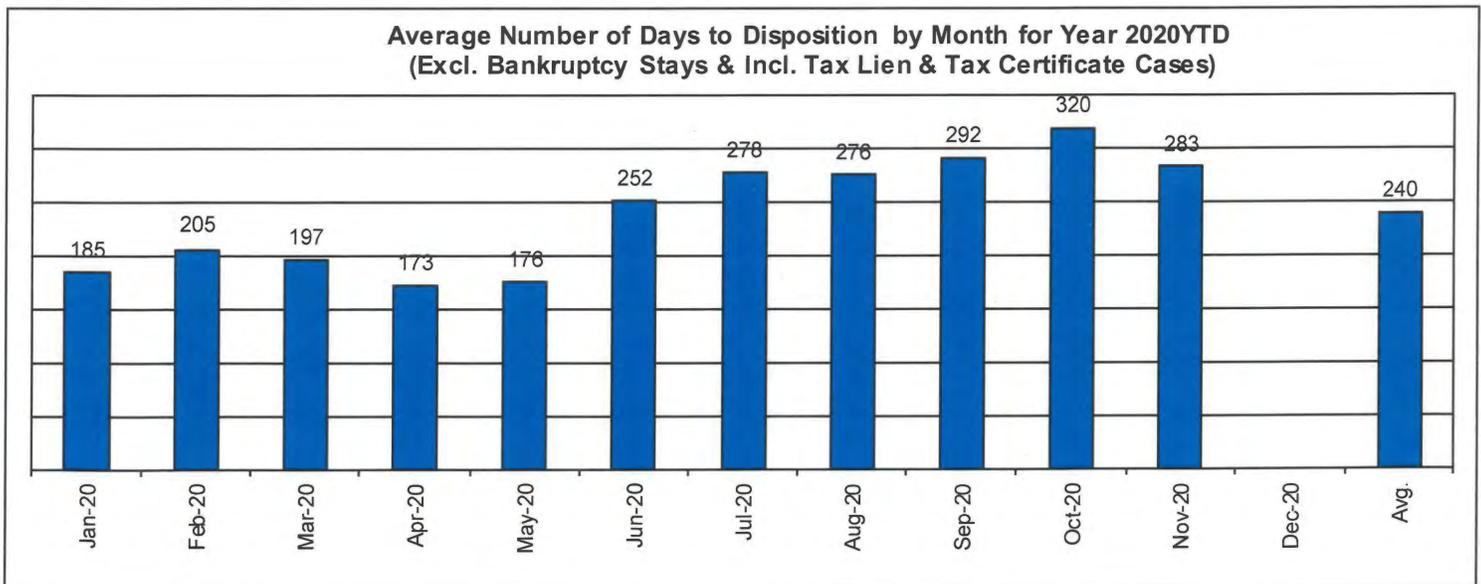
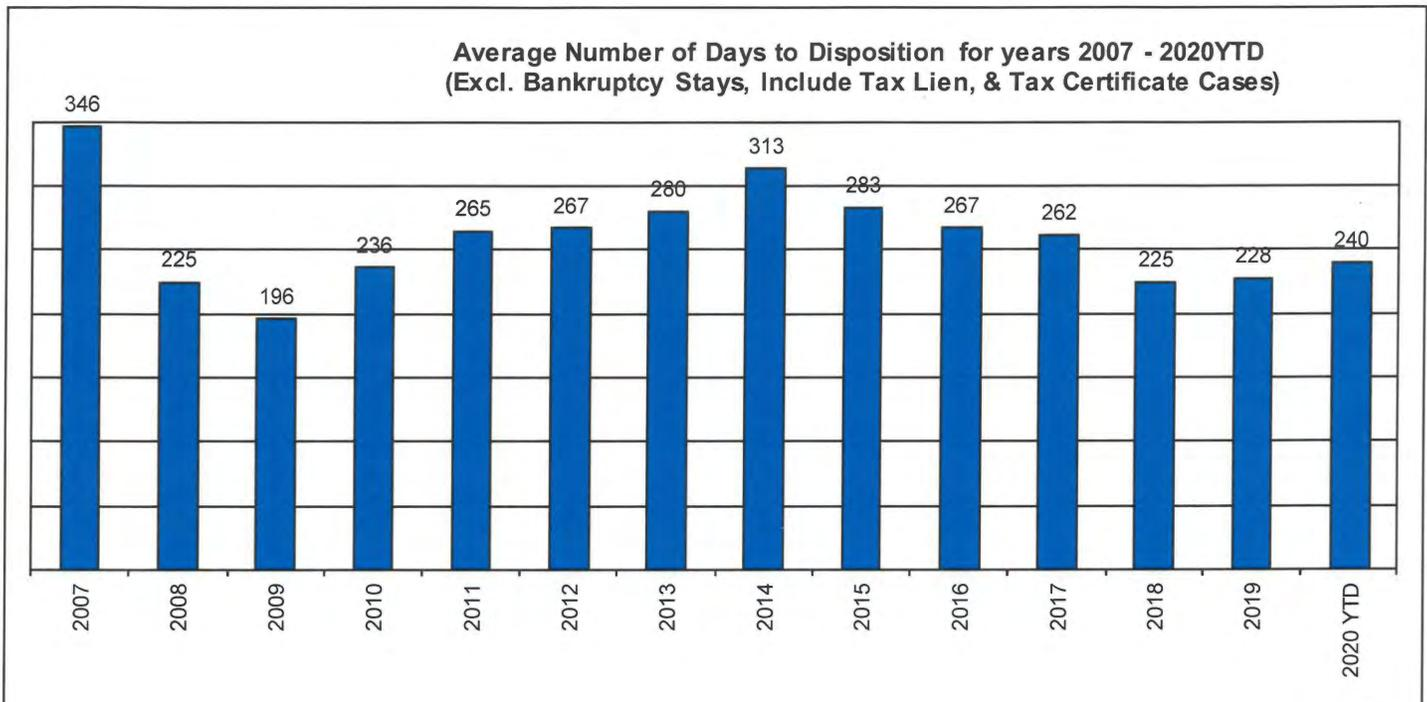
The average number of days to disposition is the number of days from filing to a final disposition entry being filed with the Clerk of Court. The data sample is based on all judicial foreclosure cases terminated by decree or dismissal (cases terminated by bankruptcy are not included) in a month. Each case is examined to determine the number of days between filing and termination with the periods that a case may have been in bankruptcy subtracted. Adding the total days of all of the cases minus bankruptcy periods and dividing by the total number of cases calculates the average. In the following chart, tax judicial foreclosure cases are excluded.



# CUYAHOGA COUNTY COMMON PLEAS COURT

## **Avg. Number of Days to Disp. (Excl. Bank. Stays & Incl. Tax Lien & Tax Cert.)**

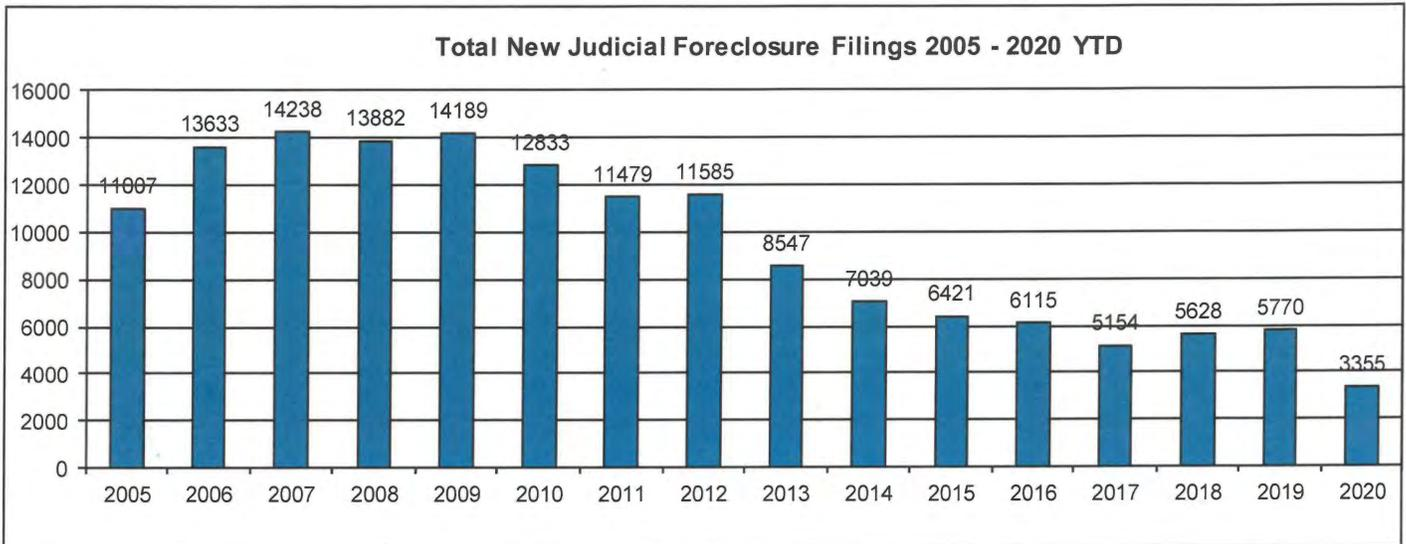
The average number of days to disposition is the number of days from filing to a final disposition entry being filed with the Clerk of Court. The data sample is based on all Judicial Foreclosure cases terminated by decree or dismissal (cases terminated by bankruptcy are not included) in a month. Each case is examined to determine the number of days between filing and termination with the periods that a case may have been in bankruptcy subtracted. Adding the total days of all of the cases minus bankruptcy periods and dividing by the total number of cases calculates the average. In the following chart, all types of Judicial Foreclosure cases are included.



**Total New Judicial Foreclosure Filings**

The following charts are provided as a historical view of new judicial foreclosure filings.

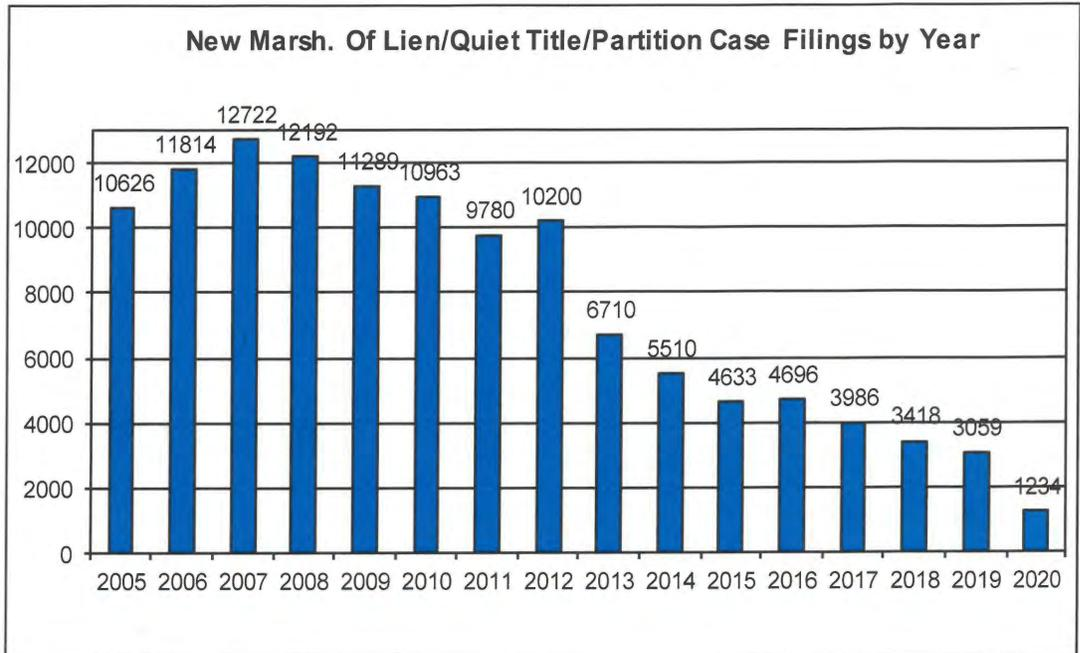
1. Total New Judicial Foreclosure Filings from 2000 – 2020 by year
2. Total New Marsh of Lien/Quiet Title/Partition Filings from 2005 – 2020 by month
3. Total New Tax Lien & Tax Certificate Filings for 2005 – 2020 by month
4. Total New Judicial Foreclosure Filings from 2005 – 2020 by month



# CUYAHOGA COUNTY COMMON PLEAS COURT

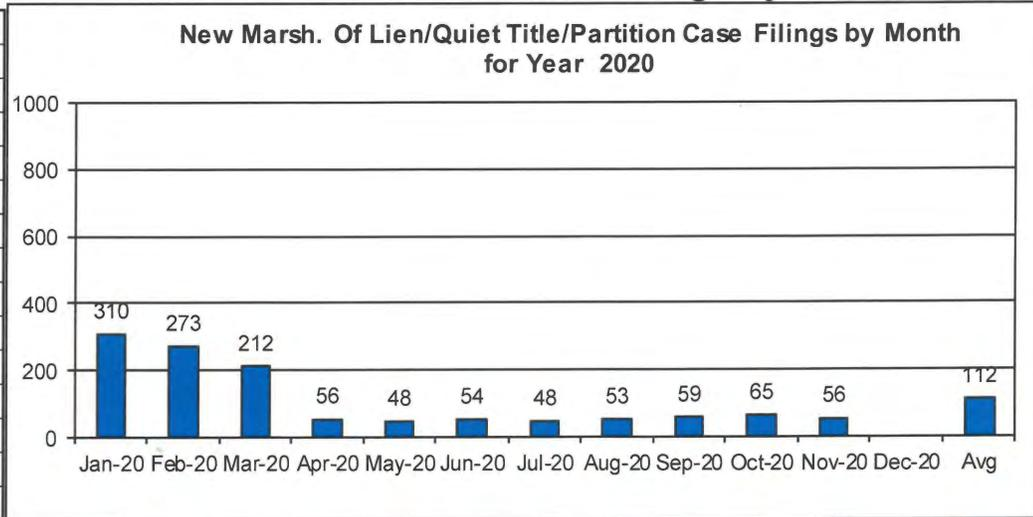
## New Marsh of Lien/Quiet Title/Partition Case Filings for Years 2005 – 2020 YTD

Year	# Filings
2005	10626
2006	11814
2007	12722
2008	12192
2009	11289
2010	10963
2011	9780
2012	10200
2013	6710
2014	5510
2015	4633
2016	4696
2017	3986
2018	3418
2019	3059
2020	1234



## New Marsh of Lien/Quiet Title/Partition Case Filings by month for 2020 YTD

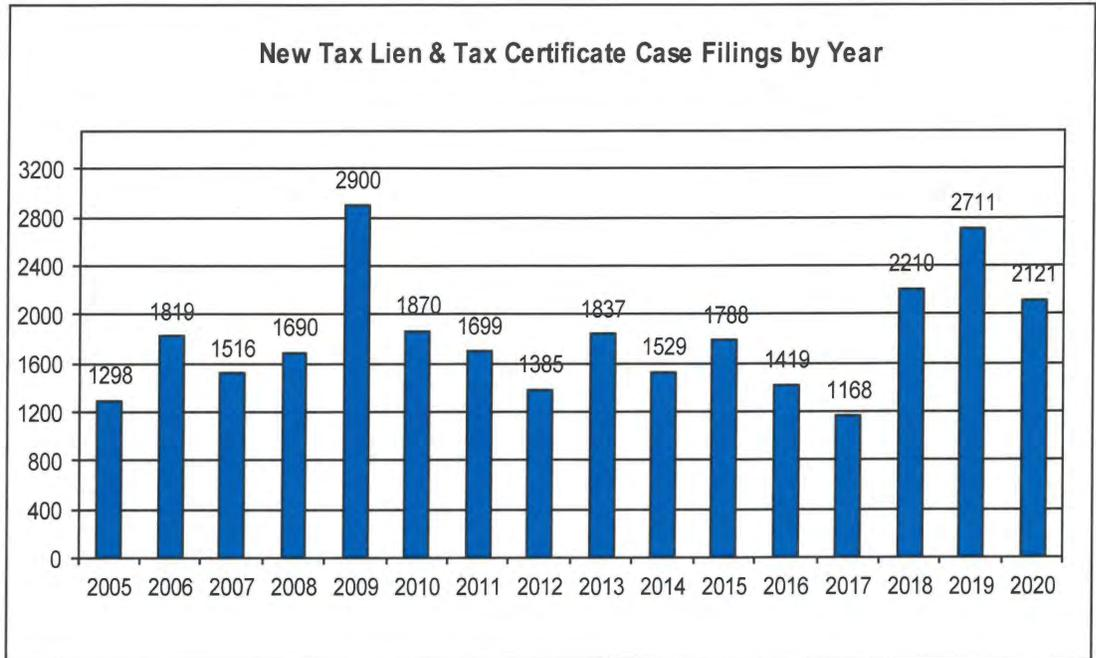
Month	# Filings
Jan-20	310
Feb-20	273
Mar-20	212
Apr-20	56
May-20	48
Jun-20	54
Jul-20	48
Aug-20	53
Sep-20	59
Oct-20	65
Nov-20	56
Dec-20	
Avg	112
Total	1234



# CUYAHOGA COUNTY COMMON PLEAS COURT


## New Tax Lien & Certificate Filings for Years 2005 – 2020 YTD

Year	# Filings
2005	1298
2006	1819
2007	1516
2008	1690
2009	2900
2010	1870
2011	1699
2012	1385
2013	1837
2014	1529
2015	1788
2016	1419
2017	1168
2018	2210
2019	2711
2020	2121



## New Tax Lien & Certificate Filings by Month for Year 2020 YTD

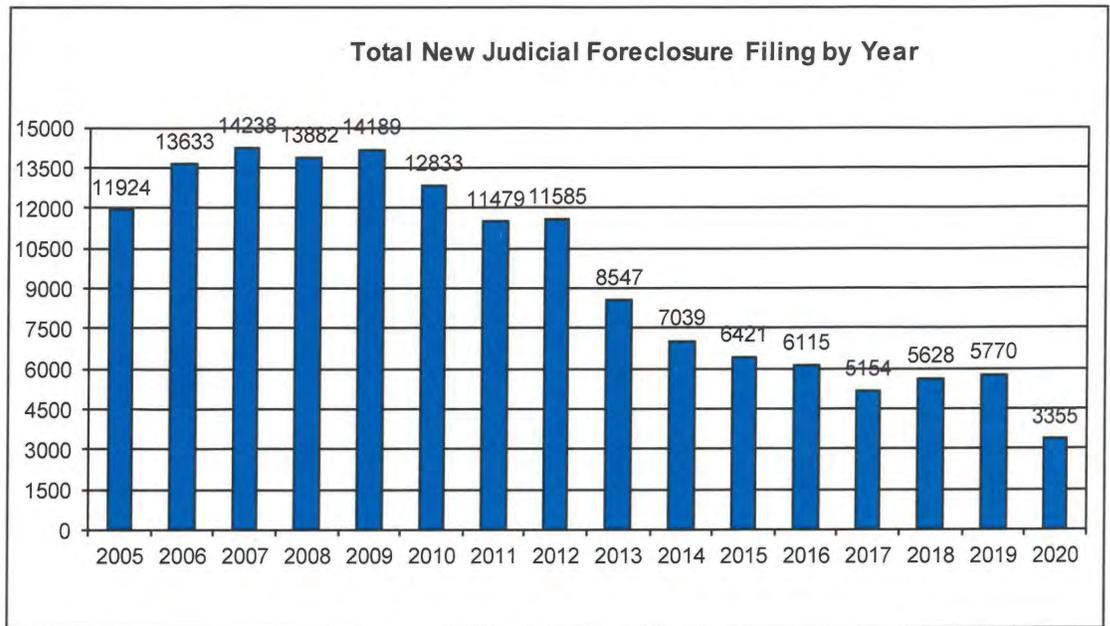
Month	# Filings
Jan-20	127
Feb-20	96
Mar-20	106
Apr-20	1
May-20	3
Jun-20	383
Jul-20	224
Aug-20	172
Sep-20	274
Oct-20	660
Nov-20	75
Dec-20	
Avg	193
Total	2121



# CUYAHOGA COUNTY COMMON PLEAS COURT

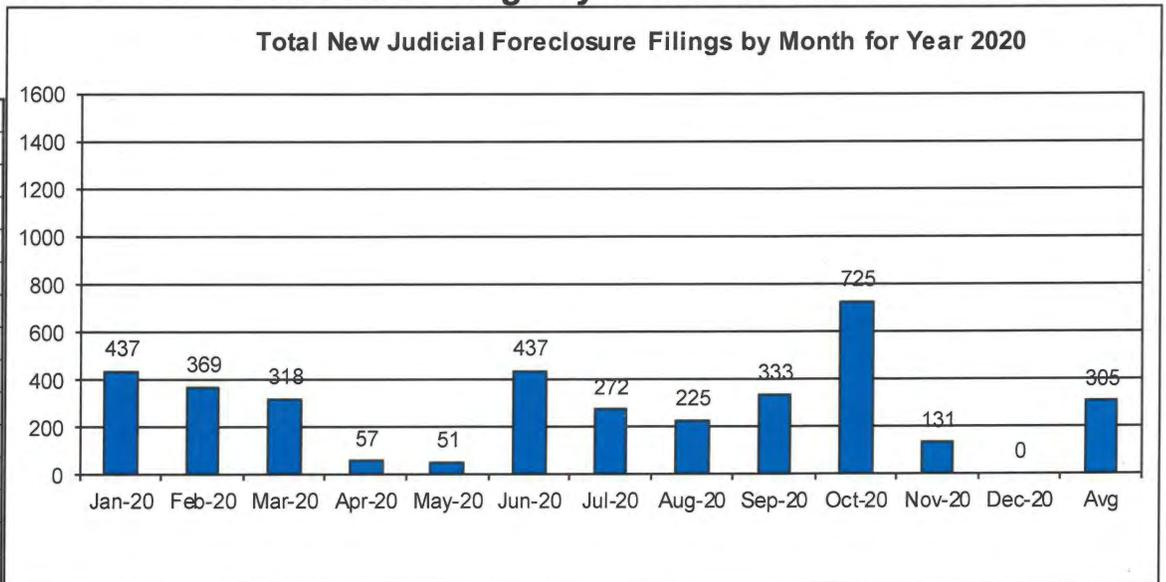
## Total New Judicial Foreclosure Filings Years 2005 – 2020 YTD

Year	# Filings
2005	11924
2006	13633
2007	14238
2008	13882
2009	14189
2010	12833
2011	11479
2012	11585
2013	8547
2014	7039
2015	6421
2016	6115
2017	5154
2018	5628
2019	5770
2020YTD	3355



## Total New Judicial Foreclosure Filings by Month for Year 2020 YTD

Month	# Filings
Jan-20	437
Feb-20	369
Mar-20	318
Apr-20	57
May-20	51
Jun-20	437
Jul-20	272
Aug-20	225
Sep-20	333
Oct-20	725
Nov-20	131
Dec-20	0
Avg	305
Total	3355



## ***Magistrate's Monthly Reports***

The Magistrates' Monthly Report consists of 5 reports. Below is a description of each.

### **Magistrate's Monthly Supplemental Journal Entry Report (R415)**

Retrieves total number of supplemental entries and Decrees of Confirmation of Sheriff's sale created during a specific period. A supplemental entry is any journal created by a magistrate, which does not close out a case. For example, any magistrate's order (MG) setting a hearing, any journal entry (JE) ruling on a motion, journals confirming Sheriff's sales, etc.).

### **Magistrate's Full Disposition Count by Magistrate Report (R413)**

Retrieves total number of cases disposed of during a specific period. The dispositions are grouped by Magistrate and then broken down by the type of disposition (i. e. Default, Dismissed with Prejudice, Dismissed without Prejudice, etc.) This report can be printed three different ways. Including tax cases (Full Dispositions), excluding tax cases (Non-Tax Dispositions), and Tax cases only (Tax Dispositions).

### **Magistrate's Monthly Cases Referred/Reinstated Report (R418)**

Retrieves newly filed cases referred to the Magistrates Dept. and cases previously disposed by the Magistrates Dept. that are reinstated and re-referred to the magistrates. The cases are separated by Tax (filing code 1465; Tax Judicial Foreclosure & 1466; Tax Certificate Judicial Foreclosure) and Non-Tax (1460; Judicial Foreclosure Marsh. Of Lien, 1480; Partition, 1470; Quiet Title, misc. (i. e. 1391; Contract Other, etc.).

### **Magistrate's Monthly Hearing Totals Report (R3146)**

Retrieves total number of hearings held during one month. The hearings are grouped by Magistrate and then broken down by what type hearing was held (i. e. Default, Pretrial, etc.).

### **Magistrate's Monthly Case Load Report (R3147)**

Retrieves individual caseload totals for individual magistrates during a specific period. The cases are grouped by magistrate and then broken down by case type (i. e. tax judicial foreclosure, tax certificate judicial foreclosure and non-tax judicial foreclosure).

**CUYAHOGA COUNTY COURT OF COMMON PLEAS**

DATE: 12/10/2020  
TIME: 12:56 PM

OFFICE OF THE MAGISTRATES  
MAGISTRATE'S MONTHLY SUPPLEMENTALS BY CASE  
REPORTING PERIOD: NOVEMBER 2020

PAGE: 1  
CMSR415D

---

**SUPPLEMENTALS**

AUGUSTYN	180
BAKER	0
BUCHA	217
DAY	223
DYKE	116
GONZALEZ	0
GOZELANCZYK	139
HIPPLEY	0
JACKSON	79
JACKSON	98
KLEIN	83
LUCAS	109
LUNSFORD	152
WEISS	0
UNACCOUNTED FOR	0

**TOTAL** 1396

**CONFIRMATIONS**

**TOTAL** 1

**CUYAHOGA COUNTY COURT OF COMMON PLEAS**  
**OFFICE OF THE MAGISTRATES**  
**Full Disposition Count by Magistrate**  
**REPORTING PERIOD: FROM 11/01/2020 TO 11/30/2020**

DATE: 12/10/2020  
 TIME: 12:57 PM

PAGE: 1  
 CMSR413

MagID	Dispose Type	Tax Cert.	Tax Treas.	Total
KCA	Bank	0	0	0
	Def	0	0	1
	Dism	0	2	6
	Ref. Vacate	0	0	0
	Court Trial	0	0	1
	Other	0	25	26
	<b><u>MAG'S TOTAL</u></b>	<b>0</b>	<b>27</b>	<b><u>34</u></b>

<b>Decrees</b>	225
<b>Defaults</b>	41
<b>Other</b>	183
<b>Court Trial</b>	1
<b>Dismissals</b>	81
<b>Bankruptcy</b>	8
<b>Ref. Vacated</b>	0
<b>Grand Total</b>	<b>314</b>

GDB	Bank	0	0	1
	Def	0	0	0
	Dism	0	0	9
	Ref. Vacate	0	0	0
	Court Trial	0	0	0
	Other	0	0	4
	<b><u>MAG'S TOTAL</u></b>	<b>0</b>	<b>0</b>	<b><u>14</u></b>

SMB	Bank	0	1	1
	Def	0	0	2
	Dism	0	3	9
	Ref. Vacate	0	0	0
	Court Trial	0	0	0
	Other	1	7	11
	<b><u>MAG'S TOTAL</u></b>	<b>1</b>	<b>11</b>	<b><u>23</u></b>

CED	Bank	0	1	1
	Def	2	0	5
	Dism	0	3	6
	Ref. Vacate	0	0	0
	Court Trial	0	0	0
	Other	1	29	33
	<b><u>MAG'S TOTAL</u></b>	<b>3</b>	<b>33</b>	<b><u>45</u></b>

JTD	Bank	0	0	0
	Def	0	0	2
	Dism	0	2	7
	Ref. Vacate	0	0	0
	Court Trial	0	0	0
	Other	0	21	21
	<b><u>MAG'S TOTAL</u></b>	<b>0</b>	<b>23</b>	<b><u>30</u></b>

BSG	Bank	0	0	0
	Def	1	0	5
	Dism	0	4	10
	Ref. Vacate	0	0	0
	Court Trial	0	0	0
	Other	0	18	22
	<b><u>MAG'S TOTAL</u></b>	<b>1</b>	<b>22</b>	<b><u>37</u></b>

ARJ	Bank	0	0	2
	Def	0	0	5
	Dism	1	0	3
	Ref. Vacate	0	0	0
	Court Trial	0	0	0
	Other	2	17	24
	<b><u>MAG'S TOTAL</u></b>	<b>3</b>	<b>17</b>	<b><u>34</u></b>

JLJ	Bank	0	0	0
	Def	0	0	4
	Dism	0	3	8

**CUYAHOGA COUNTY COURT OF COMMON PLEAS**

OFFICE OF THE MAGISTRATES

**Full Disposition Count by Magistrate**

REPORTING PERIOD: FROM 11/01/2020 TO 11/30/2020

DATE: 12/10/2020

TIME: 12:57 PM

PAGE: 2

CMSR413

MagID	Dispose Type	Tax Cert.	Tax Treas.	Total
	Ref. Vacate	0	0	0
	Court Trial	0	0	0
	Other	0	10	11
	<b>MAG'S TOTAL</b>	<b>0</b>	<b>13</b>	<b><u>23</u></b>
<hr/>				
<b>MK</b>				
	Bank	0	0	0
	Def	0	0	7
	Dism	0	2	5
	Ref. Vacate	0	0	0
	Court Trial	0	0	0
	Other	0	10	11
	<b>MAG'S TOTAL</b>	<b>0</b>	<b>12</b>	<b><u>23</u></b>
<hr/>				
<b>PL</b>				
	Bank	0	1	2
	Def	0	0	4
	Dism	1	4	5
	Ref. Vacate	0	0	0
	Court Trial	0	0	0
	Other	0	1	2
	<b>MAG'S TOTAL</b>	<b>1</b>	<b>6</b>	<b><u>13</u></b>
<hr/>				
<b>GL</b>				
	Bank	0	0	1
	Def	0	0	6
	Dism	0	5	8
	Ref. Vacate	0	0	0
	Court Trial	0	0	0
	Other	0	17	18
	<b>MAG'S TOTAL</b>	<b>0</b>	<b>22</b>	<b><u>33</u></b>
<hr/>				
<b>CW</b>				
	Bank	0	0	0
	Def	0	0	0
	Dism	0	1	5
	Ref. Vacate	0	0	0
	Court Trial	0	0	0
	Other	0	0	0
	<b>MAG'S TOTAL</b>	<b>0</b>	<b>1</b>	<b><u>5</u></b>

**CUYAHOGA COUNTY COURT OF COMMON PLEAS**

DATE: 12/10/2020  
 TIME: 12:58 PM

OFFICE OF THE MAGISTRATES  
 MAGISTRATE'S MONTHLY REF/REIN CASES  
 FROM 11/01/2020 TO 11/30/2020

CMSR418

MAGISTRATE	NEW REFERRALS				REINSTATED			
	Tax Treas.	Tax Cert.	Non-Tax	Total	Tax Treas.	Tax Cert.	Non-Tax	Total
<u>AUGUSTYN/KEVIN/C</u>	5	2	6	13	0	0	0	0
<u>BAKER/GAIL/D</u>	4	3	5	12	0	0	0	0
<u>BUCHA/STEPHEN/M</u>	3	2	8	13	0	0	0	0
<u>DAY/CHRISTOPHER/E</u>	3	4	4	11	0	0	1	1
<u>DYKE/JOHN/T</u>	4	1	4	9	0	0	0	0
<u>GOZELANCZYK/BRIAN/S</u>	5	2	4	11	0	0	0	0
<u>JACKSON/AMY/R</u>	0	3	9	12	0	0	0	0
<u>JACKSON/JIM/L</u>	6	1	4	11	0	0	0	0
<u>KLEIN/MONICA/</u>	1	1	4	6	0	0	0	0
<u>LUCAS/PAUL/</u>	4	3	8	15	1	0	2	3
<u>LUNSFORD/GINA/</u>	3	1	6	10	0	0	0	0
<u>WEISS/CAROL/</u>	2	3	4	9	2	0	0	2
<b><u>TOTAL</u></b>	40	26	66	132	3	0	3	6
<b><u>COMBINED TOTAL</u></b>	138							

**CUYAHOGA COUNTY COURT OF COMMON PLEAS**

**OFFICE OF THE MAGISTRATES  
MAG MONTHLY HEARING TOTALS  
Reporting Period: November 2020**

DATE: 12/10/2020  
TIME: 00:59 PM

PAGE: 1  
CMSR3146

Monthly Hearing Total      237

AUGUSTYN  
 Default Hearings            0  
 Tax Hearings                0  
 Pretrials                      22  


---

 TOTAL:                        22

BUCHA  
 Default Hearings            0  
 Tax Hearings                0  
 Pretrials                      37  


---

 TOTAL:                        37

DAY  
 Default Hearings            0  
 Tax Hearings                0  
 Pretrials                      25  


---

 TOTAL:                        25

DYKE  
 Default Hearings            0  
 Tax Hearings                0  
 Pretrials                      21  


---

 TOTAL:                        21

GOZELANCZYK  
 Default Hearings            0  
 Tax Hearings                0  
 Pretrials                      23  


---

 TOTAL:                        23

JACKSON  
 Default Hearings            0  
 Tax Hearings                0  
 Pretrials                      10  


---

 TOTAL:                        10

JACKSON  
 Default Hearings            0  
 Tax Hearings                0  
 Pretrials                      34  


---

 TOTAL:                        34

KLEIN  
 Default Hearings            0  
 Tax Hearings                0  
 Pretrials                      20  


---

 TOTAL:                        20

LUCAS  
 Default Hearings            0  
 Tax Hearings                0  
 Pretrials                      12  


---

 TOTAL:                        12

LUNSFORD  
 Default Hearings            0  
 Tax Hearings                0  
 Pretrials                      33  


---

 TOTAL:                        33

**CUYAHOGA COUNTY COURT OF COMMON PLEAS**

**OFFICE OF THE MAGISTRATES**

**MAG MONTHLY HEARING TOTALS**

**Reporting Period: November 2020**

**DATE: 12/10/2020**  
**TIME: 00:59 PM**

**PAGE: 2**  
**CMSR3146**

---

**CUYAHOGA COUNTY COURT OF COMMON PLEAS**

DATE: 12/10/2020  
 TIME: 0:59 PM

Office of the Magistrates  
 Magistrate's Monthly Case Load  
 MONTH: NOVEMBER 2020

PAGE: 1  
 CMSR3147

Magistrate Name	Non Tax Total	Tax Cert.	Tax Treas.	Total Tax	Total Cases
AUGUSTYN	63	3	91	94	157
BAKER	115	7	204	211	326
BUCHA	106	5	141	146	252
DAY	99	9	105	114	213
DYKE	74	2	136	138	212
GOZELANCZYK	169	7	207	214	383
JACKSON	152	8	196	204	356
JACKSON	122	7	148	155	277
KLEIN	108	7	127	134	242
LUCAS	184	12	320	332	516
LUNSFORD	136	7	187	194	330
WEISS	136	13	171	184	320
<b>Non Tax Total:</b>	<b>1464</b>	<b>Cert.Tax Total: 87</b>	<b>Tax Treas. Total: 2033</b>	<b>Total Tax: 2120</b>	<b>Total Cases: 3584</b>

***Report CMSR1062 - Judicial Foreclosure Statistics by Judge***

Report CMSR1062 provides a list of judicial foreclosure case activity for each Judge. The report identifies how many cases were pending at the beginning of the period. The new cases filed and cases that were transferred in or reactivated are added to the number pending at the beginning of the period. It then shows the type and number of terminations for the period. The total terminations are subtracted from the total pending which provides the pending at the end of the period.

**CUYAHOGA COUNTY COURT OF COMMON PLEAS**

DATE: 12/10/2020  
TIME: 12:52 PM

**Foreclosure Statistics by Judge**  
Reporting Period: November 2020

PAGE: 1  
CMSR1062

**Judge**

<b>AMBROSE, DICK</b>							
	Pending at Beg of Period		New Cases Filed		Cases Transferred In / Reactivated		Total
	78		4		0		82
Terminations							
	Bankruptcy	Default	RefVacated	Court Trial	Dismiss	Other	Total
	1	0	0	0	1	17	19
	Total Pending at End of Period						63

<b>CALABRESE, DEENA R</b>							
	Pending at Beg of Period		New Cases Filed		Cases Transferred In / Reactivated		Total
	110		2		0		112
Terminations							
	Bankruptcy	Default	RefVacated	Court Trial	Dismiss	Other	Total
	0	1	0	0	1	3	5
	Total Pending at End of Period						107

<b>CALABRESE, J. PHILIP</b>							
	Pending at Beg of Period		New Cases Filed		Cases Transferred In / Reactivated		Total
	163		7		0		170
Terminations							
	Bankruptcy	Default	RefVacated	Court Trial	Dismiss	Other	Total
	1	1	0	0	1	0	3
	Total Pending at End of Period						167

<b>CLANCY, MAUREEN</b>							
	Pending at Beg of Period		New Cases Filed		Cases Transferred In / Reactivated		Total
	97		2		0		99
Terminations							
	Bankruptcy	Default	RefVacated	Court Trial	Dismiss	Other	Total
	0	2	0	0	3	5	10
	Total Pending at End of Period						89

<b>COLLIER-WILLIAMS, CASSANDRA</b>							
	Pending at Beg of Period		New Cases Filed		Cases Transferred In / Reactivated		Total
	102		0		1		103
Terminations							
	Bankruptcy	Default	RefVacated	Court Trial	Dismiss	Other	Total
	0	0	0	0	2	0	2
	Total Pending at End of Period						101

<b>CORRIGAN, BRIAN J</b>							
	Pending at Beg of Period		New Cases Filed		Cases Transferred In / Reactivated		Total
	130		4		0		134
Terminations							
	Bankruptcy	Default	RefVacated	Court Trial	Dismiss	Other	Total
	0	2	0	0	2	7	11
	Total Pending at End of Period						123

<b>CORRIGAN, PETER J</b>							
	Pending at Beg of Period		New Cases Filed		Cases Transferred In / Reactivated		Total
	84		4		0		88
Terminations							
	Bankruptcy	Default	RefVacated	Court Trial	Dismiss	Other	Total
	0	0	0	0	2	9	11
	Total Pending at End of Period						77

FUERST, NANCY A

**CUYAHOGA COUNTY COURT OF COMMON PLEAS**

DATE: 12/10/2020  
TIME: 12:52 PM

**Foreclosure Statistics by Judge**  
Reporting Period: November 2020

PAGE: 2  
CMSR1062

**Judge**

	Pending at Beg of Period	New Cases Filed		Cases Transferred In / Reactivated			Total
	80		6		0		86
Terminations							
	Bankruptcy 0	Default 1	RefVacated 0	Court Trial 0	Dismiss 1	Other 3	Total 5
	Total Pending at End of Period						81
<hr/>							
<b>GALL, STEVEN E</b>							
	Pending at Beg of Period 120		New Cases Filed 4		Cases Transferred In / Reactivated 0		Total 124
Terminations							
	Bankruptcy 0	Default 0	RefVacated 0	Court Trial 0	Dismiss 0	Other 0	Total 0
	Total Pending at End of Period						124
<hr/>							
<b>GALLAGHER, HOLLIE L</b>							
	Pending at Beg of Period 76		New Cases Filed 4		Cases Transferred In / Reactivated 0		Total 80
Terminations							
	Bankruptcy 0	Default 1	RefVacated 0	Court Trial 0	Dismiss 2	Other 5	Total 8
	Total Pending at End of Period						72
<hr/>							
<b>GALLAGHER, KELLY ANN</b>							
	Pending at Beg of Period 127		New Cases Filed 4		Cases Transferred In / Reactivated 0		Total 131
Terminations							
	Bankruptcy 0	Default 3	RefVacated 0	Court Trial 0	Dismiss 3	Other 7	Total 13
	Total Pending at End of Period						118
<hr/>							
<b>GALLAGHER, SHANNON M</b>							
	Pending at Beg of Period 171		New Cases Filed 6		Cases Transferred In / Reactivated 1		Total 178
Terminations							
	Bankruptcy 0	Default 2	RefVacated 0	Court Trial 0	Dismiss 2	Other 2	Total 6
	Total Pending at End of Period						172
<hr/>							
<b>GAUL, DANIEL</b>							
	Pending at Beg of Period 112		New Cases Filed 2		Cases Transferred In / Reactivated 0		Total 114
Terminations							
	Bankruptcy 0	Default 1	RefVacated 0	Court Trial 0	Dismiss 4	Other 4	Total 9
	Total Pending at End of Period						105
<hr/>							
<b>HAGAN, EMILY</b>							
	Pending at Beg of Period 111		New Cases Filed 4		Cases Transferred In / Reactivated 1		Total 116
Terminations							
	Bankruptcy 0	Default 2	RefVacated 0	Court Trial 0	Dismiss 4	Other 8	Total 14
	Total Pending at End of Period						102
<hr/>							
<b>JONES, WANDA C</b>							

**CUYAHOGA COUNTY COURT OF COMMON PLEAS**

DATE: 12/10/2020  
TIME: 12:52 PM

**Foreclosure Statistics by Judge**  
Reporting Period: November 2020

PAGE: 3  
CMSR1062

<b>Judge</b>							
	Pending at Beg of Period		New Cases Filed		Cases Transferred In / Reactivated		Total
	137		4		0		141
Terminations	Bankruptcy	Default	RefVacated	Court Trial	Dismiss	Other	Total
	0	1	0	0	1	7	9
	Total Pending at End of Period						132
<b>KILBANE, ASHLEY</b>							
	Pending at Beg of Period		New Cases Filed		Cases Transferred In / Reactivated		Total
	105		1		0		106
Terminations	Bankruptcy	Default	RefVacated	Court Trial	Dismiss	Other	Total
	0	0	0	0	5	4	9
	Total Pending at End of Period						97
<b>MATIA, DAVID T</b>							
	Pending at Beg of Period		New Cases Filed		Cases Transferred In / Reactivated		Total
	132		7		0		139
Terminations	Bankruptcy	Default	RefVacated	Court Trial	Dismiss	Other	Total
	0	1	0	0	1	0	2
	Total Pending at End of Period						137
<b>MCCLELLAND, ROBERT C</b>							
	Pending at Beg of Period		New Cases Filed		Cases Transferred In / Reactivated		Total
	84		7		0		91
Terminations	Bankruptcy	Default	RefVacated	Court Trial	Dismiss	Other	Total
	0	1	0	1	4	14	20
	Total Pending at End of Period						71
<b>MCCORMICK, TIMOTHY</b>							
	Pending at Beg of Period		New Cases Filed		Cases Transferred In / Reactivated		Total
	86		4		0		90
Terminations	Bankruptcy	Default	RefVacated	Court Trial	Dismiss	Other	Total
	0	0	0	0	2	12	14
	Total Pending at End of Period						76
<b>MCDONNELL, NANCY R</b>							
	Pending at Beg of Period		New Cases Filed		Cases Transferred In / Reactivated		Total
	131		5		1		137
Terminations	Bankruptcy	Default	RefVacated	Court Trial	Dismiss	Other	Total
	0	0	0	0	3	0	3
	Total Pending at End of Period						134
<b>MCGINTY, WILLIAM T</b>							
	Pending at Beg of Period		New Cases Filed		Cases Transferred In / Reactivated		Total
	116		5		2		123
Terminations	Bankruptcy	Default	RefVacated	Court Trial	Dismiss	Other	Total
	1	2	0	0	4	7	14
	Total Pending at End of Period						109
<b>MIDAY, SHERRIE</b>							

**CUYAHOGA COUNTY COURT OF COMMON PLEAS**

DATE: 12/10/2020  
TIME: 12:52 PM

**Foreclosure Statistics by Judge**  
Reporting Period: November 2020

PAGE: 4  
CMSR1062

<b>Judge</b>							
	Pending at Beg of Period		New Cases Filed		Cases Transferred In / Reactivated		Total
	95		4		0		99
Terminations							
	Bankruptcy	Default	RefVacated	Court Trial	Dismiss	Other	Total
	0	2	0	0	3	4	9
	Total Pending at End of Period						90
<b>O'DONNELL, JOHN P</b>							
	Pending at Beg of Period		New Cases Filed		Cases Transferred In / Reactivated		Total
	81		5		1		87
Terminations							
	Bankruptcy	Default	RefVacated	Court Trial	Dismiss	Other	Total
	0	2	0	0	2	9	13
	Total Pending at End of Period						74
<b>RUSSO, JOHN J</b>							
	Pending at Beg of Period		New Cases Filed		Cases Transferred In / Reactivated		Total
	91		2		0		93
Terminations							
	Bankruptcy	Default	RefVacated	Court Trial	Dismiss	Other	Total
	0	2	0	0	1	5	8
	Total Pending at End of Period						85
<b>RUSSO, JOSEPH D</b>							
	Pending at Beg of Period		New Cases Filed		Cases Transferred In / Reactivated		Total
	101		5		1		107
Terminations							
	Bankruptcy	Default	RefVacated	Court Trial	Dismiss	Other	Total
	2	0	0	0	2	1	5
	Total Pending at End of Period						102
<b>RUSSO, MICHAEL J</b>							
	Pending at Beg of Period		New Cases Filed		Cases Transferred In / Reactivated		Total
	118		3		0		121
Terminations							
	Bankruptcy	Default	RefVacated	Court Trial	Dismiss	Other	Total
	0	1	0	0	0	7	8
	Total Pending at End of Period						113
<b>RUSSO, NANCY MARGARET</b>							
	Pending at Beg of Period		New Cases Filed		Cases Transferred In / Reactivated		Total
	58		4		1		63
Terminations							
	Bankruptcy	Default	RefVacated	Court Trial	Dismiss	Other	Total
	0	0	0	0	2	7	9
	Total Pending at End of Period						54
<b>SAFFOLD, SHIRLEY STRICKLAND</b>							
	Pending at Beg of Period		New Cases Filed		Cases Transferred In / Reactivated		Total
	135		7		0		142
Terminations							
	Bankruptcy	Default	RefVacated	Court Trial	Dismiss	Other	Total
	1	1	0	0	8	5	15
	Total Pending at End of Period						127
<b>SHAUGHNESSY, MICHAEL P</b>							

**CUYAHOGA COUNTY COURT OF COMMON PLEAS**

DATE: 12/10/2020  
TIME: 12:52 PM

**Foreclosure Statistics by Judge**  
Reporting Period: November 2020

PAGE: 5  
CMSR1062

**Judge**

Pending at Beg of Period		New Cases Filed		Cases Transferred In / Reactivated			Total
166		2		2			170
Terminations	Bankruptcy	Default	RefVacated	Court Trial	Dismiss	Other	Total
	1	1	0	0	1	0	3
Total Pending at End of Period							167
<b>SHEEHAN, BRENDAN J</b>							
Pending at Beg of Period		New Cases Filed		Cases Transferred In / Reactivated			Total
30		0		0			30
Terminations	Bankruptcy	Default	RefVacated	Court Trial	Dismiss	Other	Total
	0	4	0	0	0	0	4
Total Pending at End of Period							26
<b>SUTULA, JOHN D</b>							
Pending at Beg of Period		New Cases Filed		Cases Transferred In / Reactivated			Total
165		4		0			169
Terminations	Bankruptcy	Default	RefVacated	Court Trial	Dismiss	Other	Total
	0	1	0	0	2	11	14
Total Pending at End of Period							155
<b>SUTULA, KATHLEEN ANN</b>							
Pending at Beg of Period		New Cases Filed		Cases Transferred In / Reactivated			Total
89		3		0			92
Terminations	Bankruptcy	Default	RefVacated	Court Trial	Dismiss	Other	Total
	0	1	0	0	3	6	10
Total Pending at End of Period							82
<b>SYNENBERG, JOAN</b>							
Pending at Beg of Period		New Cases Filed		Cases Transferred In / Reactivated			Total
124		4		0			128
Terminations	Bankruptcy	Default	RefVacated	Court Trial	Dismiss	Other	Total
	1	0	0	0	5	4	10
Total Pending at End of Period							118
<b>TURNER, DEBORAH M</b>							
Pending at Beg of Period		New Cases Filed		Cases Transferred In / Reactivated			Total
131		2		0			133
Terminations	Bankruptcy	Default	RefVacated	Court Trial	Dismiss	Other	Total
	0	4	0	0	0	12	16
Total Pending at End of Period							117

# *Monthly Summary*

# MONTHLY SUMMARY

## November 2020

NAME	PEND	ASSIGNED			TRIALS						DISP	PENDING				+ -
		CV	CR	TOT	JURY			COURT				CV	FR	CR	TOT	
Dick Ambrose	483	29	20	49	0	0	0	0	0	0	76	273	63	120	456	+ 27
Deena R. Calabrese	418	32	25	57	0	0	0	0	0	0	39	218	107	111	436	- 18
J. Philip Calabrese	503	29	22	51	0	0	0	0	0	0	46	208	166	134	508	- 5
Maureen Clancy	379	28	24	52	0	0	0	0	0	0	48	218	89	76	383	- 4
Cassandra Collier-Willia	449	29	35	64	0	0	0	0	0	0	70	218	101	124	443	+ 6
Brian J. Corrigan	601	28	33	61	0	1	1	0	0	0	51	383	122	106	611	- 10
Peter J. Corrigan	503	28	26	54	0	0	0	0	0	0	53	292	76	136	504	- 1
Nancy A. Fuerst	424	28	24	52	0	0	0	0	0	0	54	253	81	88	422	+ 2
Steven E. Gall	521	32	45	77	0	0	0	0	0	0	51	271	124	152	547	- 26
Hollie L. Gallagher	403	29	25	54	0	0	0	0	0	0	58	250	72	77	399	+ 4
Kelly A. Gallagher	488	27	22	49	0	0	0	0	0	0	51	256	118	112	486	+ 2
Shannon M. Gallagher	509	30	23	53	0	0	0	0	0	0	50	241	172	99	512	- 3
Daniel Gaul	451	30	26	56	0	0	0	0	0	0	39	212	105	151	468	- 17
Emily Hagan	440	34	33	67	0	0	0	1	0	1	56	217	101	133	451	- 11
Wanda C. Jones	568	33	24	57	0	0	0	1	0	1	41	286	130	168	584	- 16
Ashley Kilbane	472	32	29	61	0	0	0	0	0	0	61	252	96	124	472	0
David T. Matia	474	30	28	58	0	0	0	0	0	0	40	243	137	112	492	- 18
Robert C. McClelland	485	32	28	60	0	0	0	0	0	0	64	281	69	131	481	+ 4
Timothy McCormick	456	29	24	53	0	1	1	0	0	0	54	302	76	77	455	+ 1
Nancy R. McDonnell	447	24	12	36	0	0	0	0	0	0	48	241	134	60	435	+ 12
William T. McGinty	559	32	31	63	0	0	0	0	0	0	74	316	107	125	548	+ 11
Sherrie Miday	495	30	30	60	0	0	0	0	0	0	75	287	90	103	480	+ 15
John P. O'Donnell	427	31	35	66	0	0	0	0	0	0	58	250	74	111	435	- 8
John J. Russo	321	32	21	53	0	0	0	0	0	0	46	200	84	44	328	- 7
Joseph D. Russo	547	30	26	56	0	0	0	0	0	0	49	282	102	170	554	- 7
Michael J. Russo	409	27	27	54	0	0	0	0	1	1	43	224	113	83	420	- 11
Nancy Margaret Russo	222	36	20	56	0	0	0	0	0	0	50	108	53	67	228	- 6
Shirley Strickland Saffold	523	32	30	62	0	0	0	0	0	0	66	280	125	114	519	+ 4
Michael P. Shaughnessy	521	32	23	55	0	0	0	0	0	0	55	267	167	87	521	0
Brendan J. Sheehan	124	0	7	7	0	0	0	0	0	0	28	64	25	14	103	+ 21
John D. Sutula	675	29	34	63	0	0	0	1	0	1	65	319	154	200	673	+ 2
Kathleen Ann Sutula	460	33	35	68	0	0	0	0	0	0	53	261	80	134	475	- 15
Joan Synenberg	439	30	25	55	0	0	0	0	0	0	46	253	117	78	448	- 9
Deborah M. Turner	540	29	26	55	0	0	0	0	0	0	78	271	116	130	517	+ 23
<b>TOTALS</b>	15736	996	898	1894	0	2	2	3	1	4	1836	8497	3546	3751	15794	- 58

# *Year to Date Summary*

# SUMMARY FOR THE COURT

## January - November 2020

NAME	PEND	ASSIGNED			TRIALS						DISP	PENDING				+
		CV	CR	TOT	JURY			COURT				CV	FR	CR	TOT	
Dick Ambrose	469	453	236	689	0	3	3	1	2	3	702	273	63	120	456	+ 13
Deena R. Calabrese	422	457	222	679	0	2	2	1	0	1	665	218	107	111	436	- 14
J. Philip Calabrese	449	451	245	696	0	3	3	0	1	1	637	208	166	134	508	- 59
Maureen Clancy	398	439	212	651	0	4	4	0	1	1	666	218	89	76	383	+ 15
Cassandra Collier-Willia	442	453	275	728	0	4	4	0	0	0	727	218	101	124	443	- 1
Brian J. Corrigan	511	436	246	682	0	4	4	1	1	2	582	383	122	106	611	- 100
Peter J. Corrigan	454	441	232	673	0	1	1	0	0	0	623	292	76	136	504	- 50
Nancy A. Fuerst	415	443	207	650	0	2	2	0	1	1	643	253	81	88	422	- 7
Steven E. Gall	490	457	297	754	0	0	0	0	0	0	697	271	124	152	547	- 57
Hollie L. Gallagher	397	454	218	672	1	0	1	0	3	3	670	250	72	77	399	- 2
Kelly A. Gallagher	480	441	236	677	1	2	3	1	0	1	671	256	118	112	486	- 6
Shannon M. Gallagher	486	455	249	704	2	0	2	1	0	1	678	241	172	99	512	- 26
Daniel Gaul	480	450	266	716	1	4	5	1	0	1	728	212	105	151	468	+ 12
Emily Hagan	470	471	227	698	0	0	0	1	0	1	717	217	101	133	451	+ 19
Wanda C. Jones	472	476	258	734	1	2	3	1	0	1	622	286	130	168	584	- 112
Ashley Kilbane	524	447	270	717	0	1	1	0	1	1	769	252	96	124	472	+ 52
David T. Matia	456	459	239	698	1	2	3	0	2	2	662	243	137	112	492	- 36
Robert C. McClelland	531	449	237	686	2	1	3	0	1	1	736	281	69	131	481	+ 50
Timothy McCormick	417	453	209	662	0	2	2	1	3	4	624	302	76	77	455	- 38
Nancy R. McDonnell	469	447	142	589	0	8	8	1	1	2	623	241	134	60	435	+ 34
William T. McGinty	516	445	255	700	0	1	1	0	0	0	668	316	107	125	548	- 32
Sherrie Miday	498	450	247	697	2	1	3	1	2	3	715	287	90	103	480	+ 18
John P. O'Donnell	412	453	213	666	0	2	2	1	2	3	643	250	74	111	435	- 23
John J. Russo	152	429	168	597	0	1	1	1	0	1	421	200	84	44	328	- 176
Joseph D. Russo	501	439	236	675	0	0	0	0	1	1	622	282	102	170	554	- 53
Michael J. Russo	427	444	203	647	0	0	0	4	3	7	654	224	113	83	420	+ 7
Nancy Margaret Russo	280	467	212	679	0	3	3	0	1	1	731	108	53	67	228	+ 52
Shirley Strickland Saffold	456	469	216	685	1	4	5	0	1	1	622	280	125	114	519	- 63
Michael P. Shaughnessy	492	450	209	659	0	0	0	2	1	3	630	267	167	87	521	- 29
Brendan J. Sheehan	358	48	84	132	0	1	1	0	1	1	387	64	25	14	103	+ 255
John D. Sutula	667	454	317	771	1	0	1	2	0	2	765	319	154	200	673	- 6
Kathleen Ann Sutula	446	458	216	674	0	3	3	0	0	0	645	261	80	134	475	- 29
Joan Synenberg	408	453	269	722	1	0	1	0	1	1	682	253	117	78	448	- 40
Deborah M. Turner	517	456	222	678	0	3	3	0	1	1	678	271	116	130	517	0
<b>TOTALS</b>	15362	14947	7790	22737	14	64	78	21	31	52	22305	8497	3546	3751	15794	- 432

# *Corrections/Adjustments*