

Statistics Report December 2020

Brendan J. Sheehan Administrative and Presiding Judge

TABLE OF CONTENTS

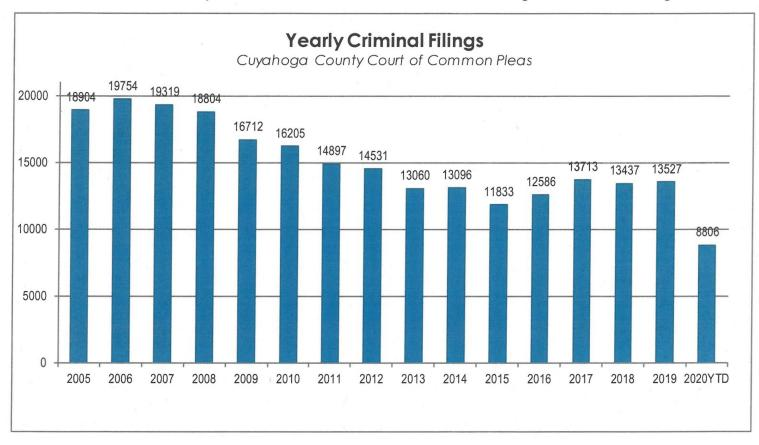
Criminal Statistics

Newly Filed, Re-Activated and Transferred in Cases	4
Yearly Criminal Terminations	5
Pending Criminal Cases End of Period	6
Clearance Rate	7
Arrest to Disposition Timeline	8
Average Arrest to Disposition Timeline (Jail Cases)	9
Average Arrest to Disposition Timeline (Non-Jail Cases)	10
Average Arrest to Disposition Timeline (Jail and Non-Jail Cases)	11
Yearly Average Arrest to Disposition Timeline	12
Indictments and Informations Filed With the Clerk of Courts	13
Bail Case Arraignment Activity	14
Overall Arraignment Statistics	15
Foreclosure Statistics	
Total Pending Judicial Foreclosure Cases Referred to Magistrates	17
Total Pending Tax Lien & Certificate Cases Referred to Magistrates	
Percentage of Pending Judicial Foreclosure Cases By Filing Year	
Judicial Foreclosure Clearance Rate Year 2020	20
Avg. Number of Days to Disp. (Excl. Bank. Stays & Tax Lien & Tax Cert.)	21
Avg. Number of Days to Disp. (Excl. Bank. Stays & Incl. Tax Lien & Tax Cert.)	22
Total New Judicial Foreclosure Filings	23
New Marsh of Lien/Quiet Title/Partition Case Filings for Years 2005 – 2020 YTD	24
New Marsh of Lien/Quiet Title/Partition Case Filings by month for 2020 YTD	24
New Tax Lien & Certificate Filings for Years 2005 – 2020 YTD	25
New Tax Lien & Certificate Filings by Month for Year 2020 YTD	25
Total New Judicial Foreclosure Filings Years 2005 – 2020 YTD	26
Total New Judicial Foreclosure Filings by Month for Year 2020 YTD	26
Magistrate's Monthly Reports	27
Report CMSR1062 - Judicial Foreclosure Statistics by Judge	35
Monthly Summary	41
Year to Date Summary	43
Corrections/Adjustments	45

Criminal Case Statistics

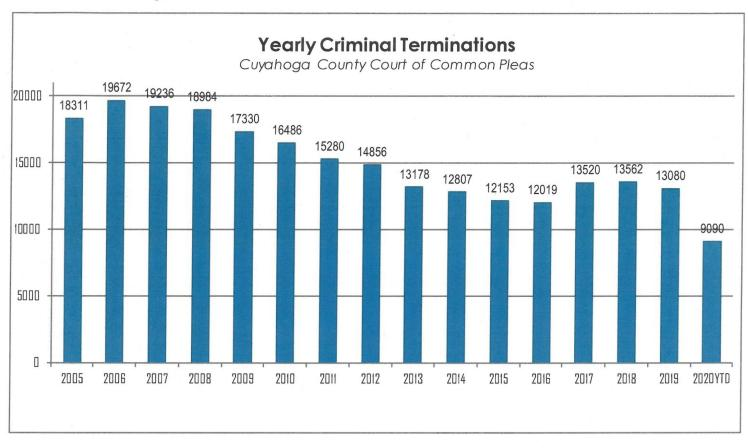
Newly Filed, Re-Activated and Transferred in Cases

The following chart is a representation of all filed cases in Cuyahoga County Court of Common Pleas from 2005 – December 2020. Newly filed cases are defined as having been arraigned and assigned to a Judge. Re-activated cases are defined as cases where a defendant was unavailable for trial and has now become ready to proceed. Transferred cases are defined as cases moved from one judge's docket to another. This could be due to re-assignment to a Mental Health Judge or after additional information indicates that by Court rule, the case should have been assigned to another Judge.



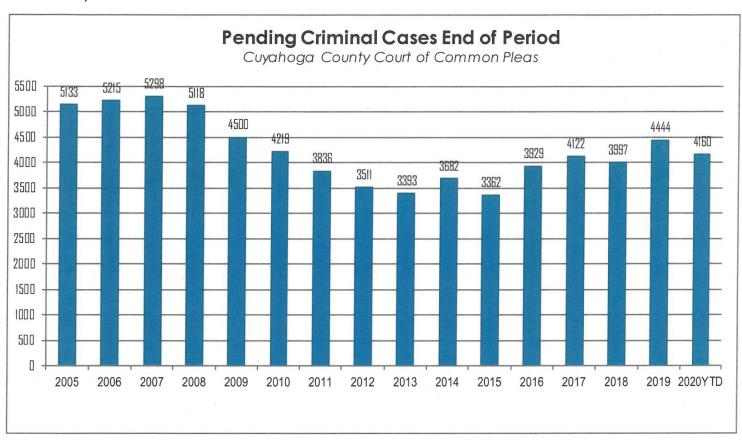
Yearly Criminal Terminations

The following chart represents cases that have been terminated by the court from 2005 – December 2020. These cases have been terminated either by trial; plea, dismissal or a defendant is unavailable for trial or sentencing.



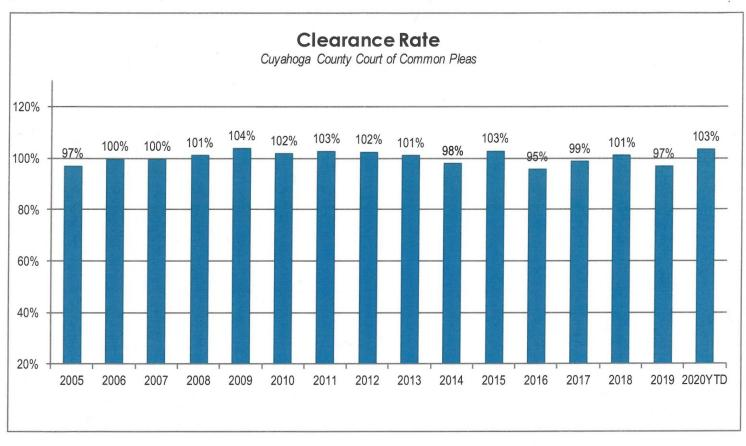
Pending Criminal Cases End of Period

The following chart represents the total number of cases pending at the end of the reporting period from 2005 – December 2020. Pending criminal cases at the end of the period is determined by adding the total number of pending cases at the beginning of the reporting period, and all newly filed, re-activated and transferred in cases. The total number of cases terminated in the period is subtracted from the sum total pending at the beginning of the period to give the value pending at the end of the period.



Clearance Rate

The Clearance Rate is the total number of outgoing cases as a percentage of the number of incoming cases. Clearance rate measures whether the court is keeping up with its incoming caseload. If cases are not disposed in a timely manner, a backlog of cases awaiting disposition will grow. A Clearance Rate of 100% indicates that at least as many cases have been filed, reopened, or reactivated in a period have been disposed.



Arrest to Disposition Timeline

Arrest to disposition timeline is a method to measure how felony cases flow through the Cuyahoga County Criminal Justice System. By capturing how long a case takes to move from stage to stage, we can examine where problems may exist and where potential improvements in case processing can be made.

The source data was extracted from the Cuyahoga County Court of Common Pleas Case Management System. The overall population of sample data was based on cases terminated in a given month excluding cases that have gone through diversion programs. A case is defined as a defendant and all charges involved in a single incident. The period for the extracted data is from December 2020.

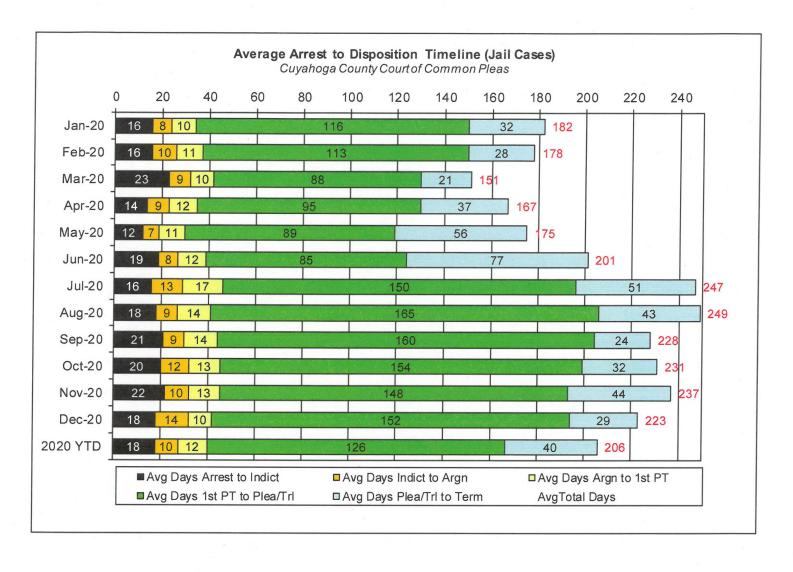
The stages examined were:

Arrest to Indictment
Indictment to Arraignment
Arraignment to 1st Pre-Trial
1st Pre-Trial to Plea/Trial
Plea/Trial to Termination

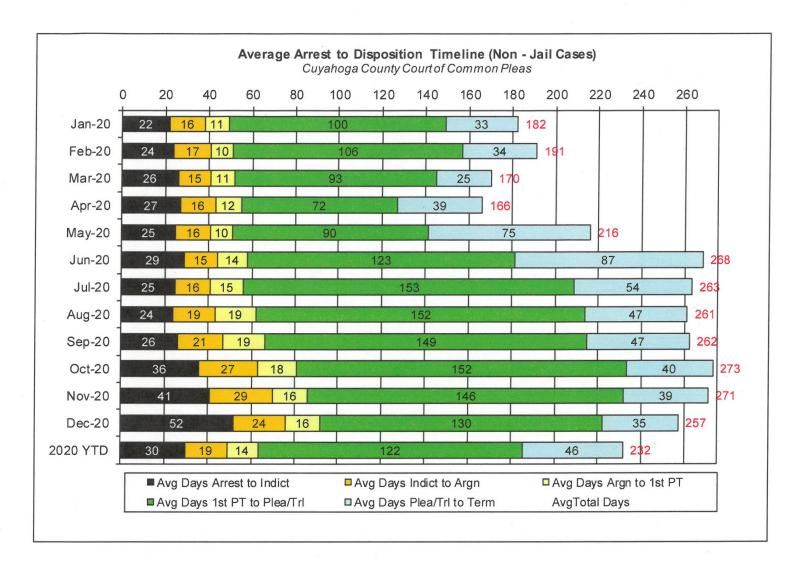
Due to the fact that each case may or may not have all of the stage date elements, a method to arrive at stage averages was applied. For a case to be included in the average for a stage there would need to be both dates for the given stage. A case would be included in the Arrest to Indictment stage if both arrest date and indictment date were available. This method was applied to each of the five stages. Next we calculated the total number of cases that met the date criteria for each of the ranges and also the total number of days between each date. To arrive at an average, the total number of days for each case in each range was calculated and divided by the total number of cases that met the date criteria. If a case had a time period or periods where the defendant was capiased or referred to the Psych Clinic, that amount of time was subtracted from the appropriate range. For re-indicted cases, the original arrest date is used.

The following three charts are for Jail, Non-Jail and combined Jail and Non-Jail cases. Jail and Non-Jail cases are defined by the posting of bond prior to plea or trial.

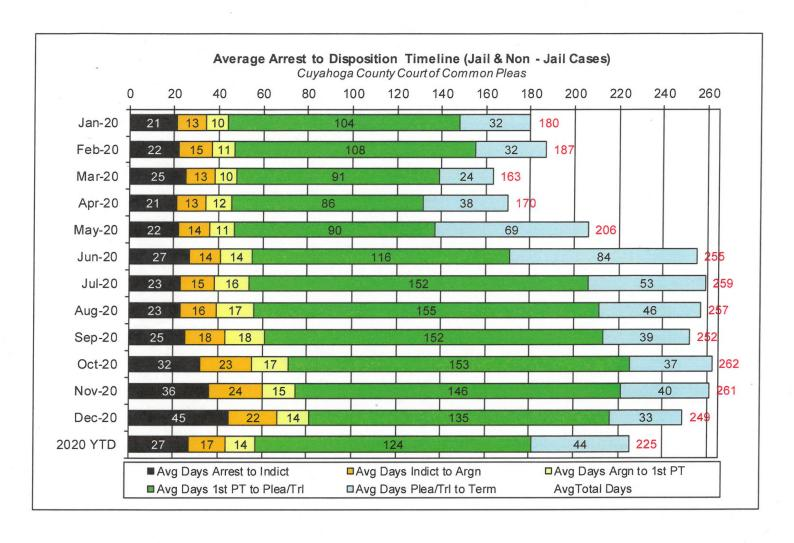
Average Arrest to Disposition Timeline (Jail Cases)



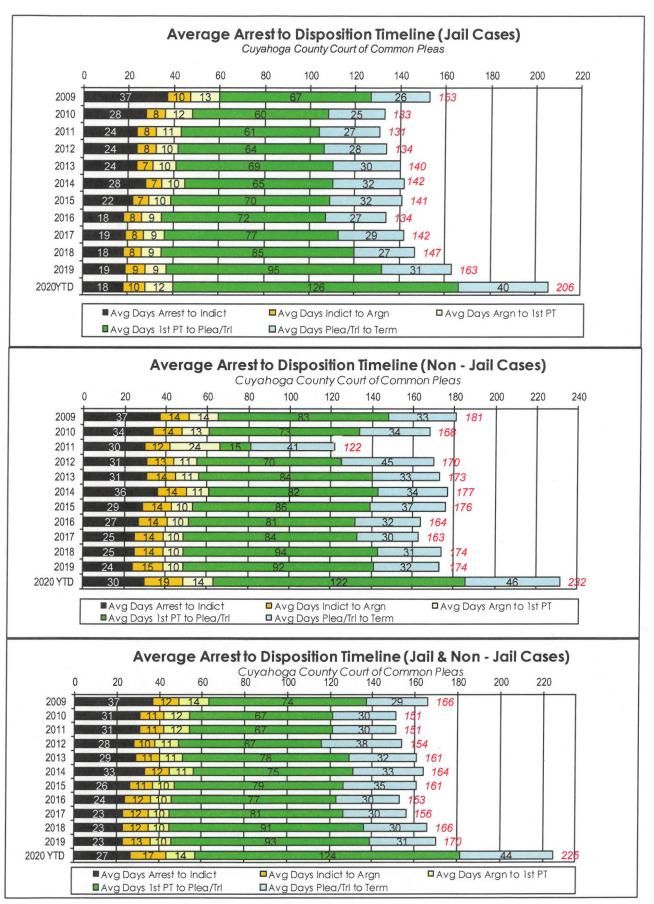
Average Arrest to Disposition Timeline (Non-Jail Cases)



Average Arrest to Disposition Timeline (Jail and Non-Jail Cases)

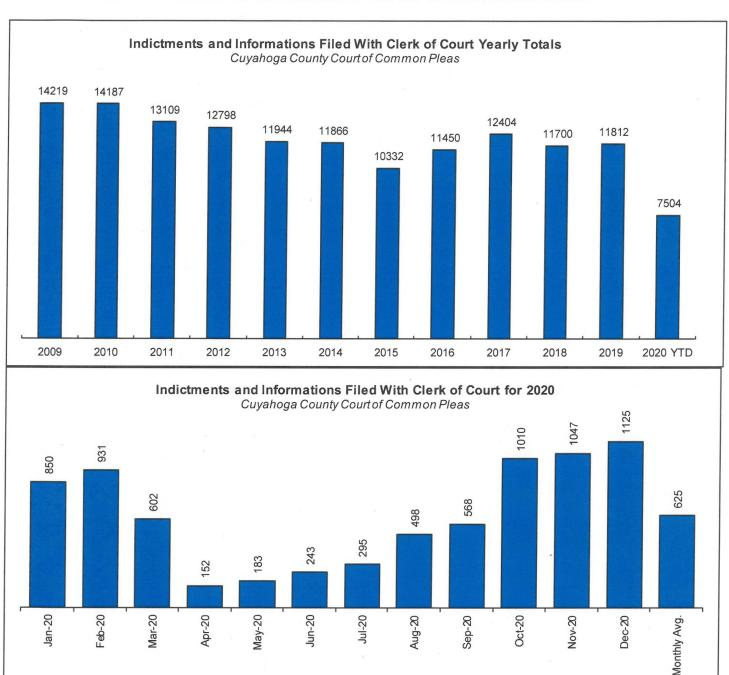


Yearly Average Arrest to Disposition Timeline



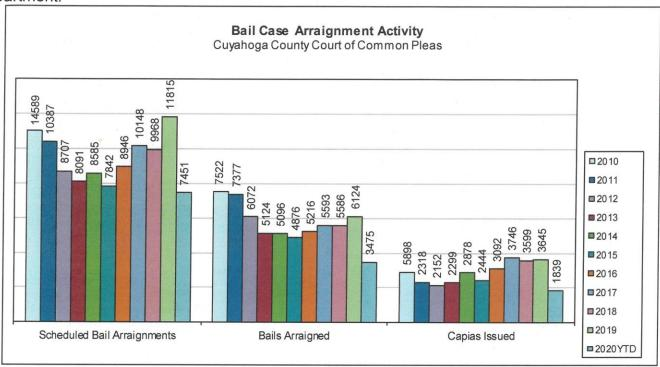
Indictments and Informations Filed With the Clerk of Courts

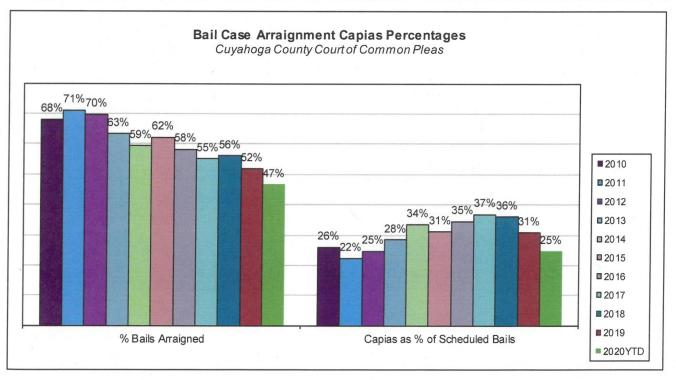
The following charts are reflective of Indictments and Informations filed with the Criminal Clerk of Courts from 2000. The source for this information was the Criminal Clerk's Office.



Bail Case Arraignment Activity

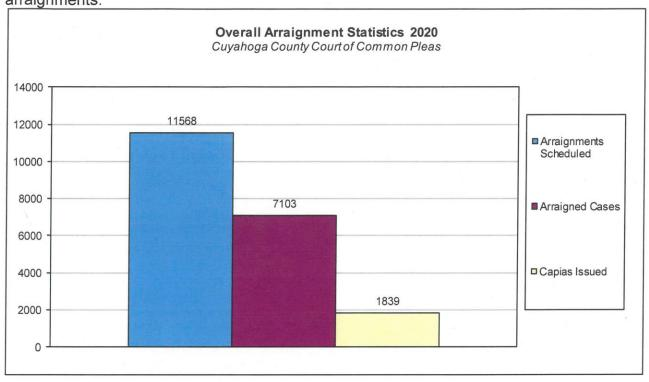
The following charts are reflective of arraignment activity where the defendant was not incarcerated at the time of arraignment. The source for this information was the Criminal Records Department.

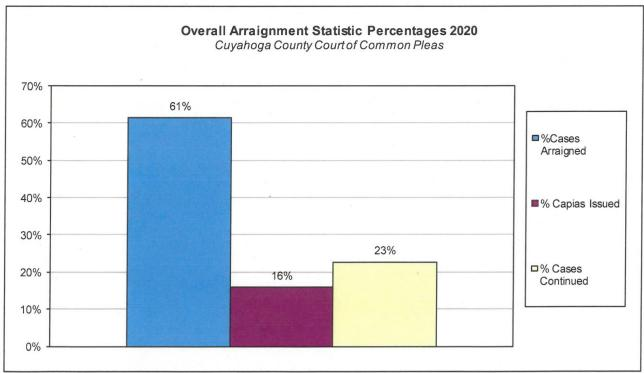




Overall Arraignment Statistics

The arraignment statistics were provided by the Criminal Records Department. They are provided to give a representation of arraignment activity in the Court in 2020. These statistics include jail and non – jail arraignments.



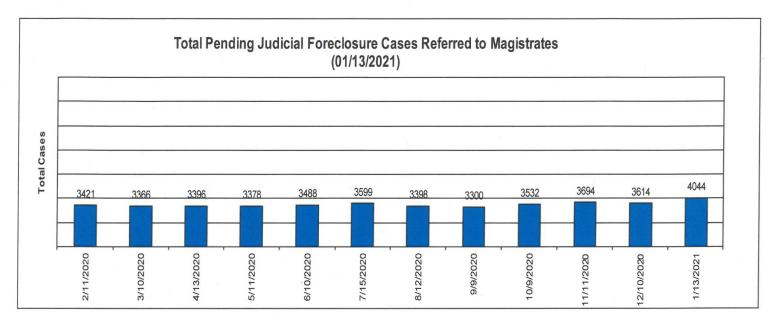


Judicial Foreclosure Statistics₁

¹ For clarification purposes, Foreclosure cases in this report are identified as Judicial Foreclosure filings (filing codes 1460 (Foreclosure Marsh. Of Lien), 1465(Tax Lien), 1466 (Tax Certificate), 1470 (Quiet Title), and 1480 (Partition)). These cases are different from Board of Revision Foreclosures, which are not reported here.

Total Pending Judicial Foreclosure Cases Referred to Magistrates

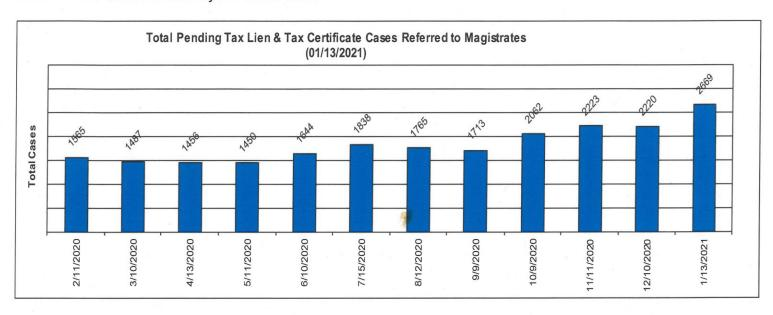
The following chart is a display of the total number of pending Judicial Foreclosure cases referred to the Magistrates on specific dates. The table below shows the number of these cases pending from each year since 2005.



	As of:	2/11/2020	3/10/2020	4/13/2020	5/11/2020	6/10/2020	7/15/2020	8/12/2020	9/9/2020	10/9/2020	11/11/2020	12/10/2020	1/13/2021
Year													
2011		1	1	1	1	1	1	1	1	1	0	0	0
2012		1	1	1	1	1	1	1	2	2	1	1	1
2013		1	1	1	1	2	3	3	2	2	2	2	2
2014		7	7	7	7	7	7	6	6	6	4	3	3
2015		11	9	9	9	10	11	11	11	10	10	8	7
2016		13	13	13	13	12	11	11	13	12	13	13	9
2017		25	22	22	21	22	23	24	24	21	21	20	16
2018		181	148	142	137	130	123	112	102	91	83	74	66
2019		2670	2285	2149	2114	1957	1800	1582	1387	1211	1022	879	784
2020		-511	879	1051	1074	1346	1619	1647	1752	2176	2538	2614	3091
2021													65
Total		3421	3366	3396	3378	3488	3599	3398	3300	3532	3694	3614	4044

Total Pending Tax Lien & Certificate Cases Referred to Magistrates

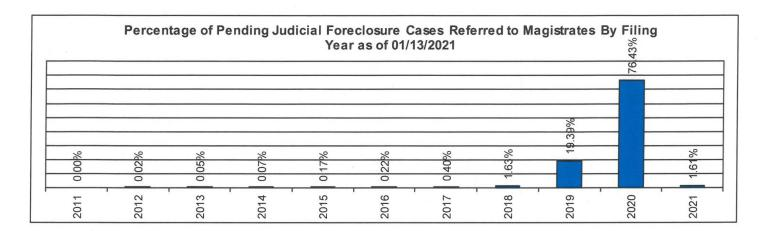
The following chart is a display of the number of pending tax Judicial Foreclosure cases referred to the Magistrates on specific dates. The table below shows the number of pending tax Judicial Foreclosure cases in each year since 2005.



*	As of:	2/11/2020	3/10/2020	4/13/2020	5/11/2020	6/10/2020	7/15/2020	8/12/2020	9/9/2020	10/9/2020	11/11/2020	12/10/2020	1/13/2021
Year													
2010					1		1	1	1	1	1	1	1
2011		1	1	1	1	1	1	1	1	1	0	0	0
2012		1	1	1	1	1	1	2	2	2	1	1	1
2013		1	1	1	1	2	3	3	2	2	2	2	2
2014	3	2	2	2	2	3	. 3	2	2	2	1	0	0
2015		4	4	4	4	5	6	6	6	5	6	- 6	6
2016		2	2	2	2	2	1	1	1	2	3	3	3
2017		3	2	2	2	2	3	4	4	3	. 3	2	2
2018		64	50	50	50	47	43	39	34	29	27	23	19
2019	7	1350	1147	1069	1063	988	913	790	661	556	420	334	280
2020		137	277	324	324	593	863	916	999	1459	1759	1848	2314
2021													41
Total		1565	1487	1456	1450	1644	1838	1765	1713	2062	2223	2220	2669

Percentage of Pending Judicial Foreclosure Cases By Filing Year

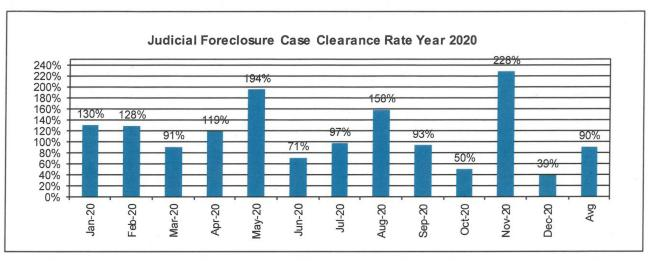
The following chart is a representation of the total number of pending Judicial Foreclosure cases by filing year expressed as a percentage on a specific date. The table below is the supporting data for this chart.

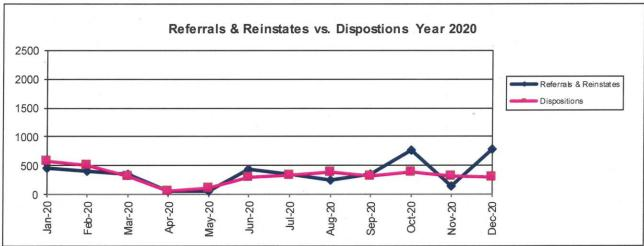


	As of:	1/13/2021	% of Total
Year			
2011	1	0	0.00%
2012		1	0.02%
2013		2	0.05%
2014		3	0.07%
2015		7	0.17%
2016		9	0.22%
2017		16	0.40%
2018		66	1.63%
2019		784	19.39%
2020		3091	76.43%
2021		65	1.61%
Total	* =	4044	100.00%

Judicial Foreclosure Clearance Rate Year 2020

The Clearance Rate is the number of outgoing cases as a percentage of the number of incoming cases. Clearance rate measures whether the court is keeping up with its incoming caseload. If cases are not disposed in a timely manner, a backlog of cases awaiting disposition will grow. A Clearance Rate of 100% indicates that at least as many cases as have been filed, reopened, or reactivated in a period have been disposed.

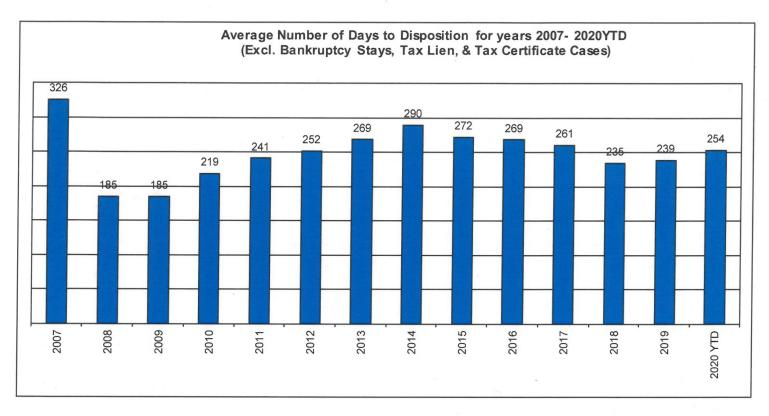


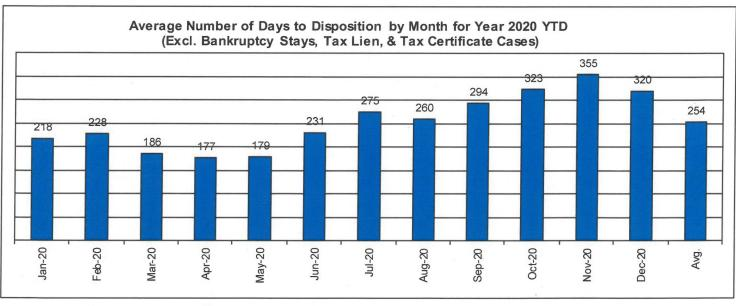


	Referrals &		Clearance
	Reinstates	Dispositions	Rate
Jan-20	449	583	130%
Feb-20	398	511	128%
Mar-20	354	321	91%
Apr-20	53	63	119%
May-20	54	105	194%
Jun-20	429	303	71%
Jul-20	344	333	97%
Aug-20	241	380	158%
Sep-20	346	322	93%
Oct-20	757	377	50%
Nov-20	138	314	228%
Dec-20	782	304	39%
Avg	362	326	90%
Total	4345	3916	

Avg. Number of Days to Disp. (Excl. Bank. Stays & Tax Lien & Tax Cert.)

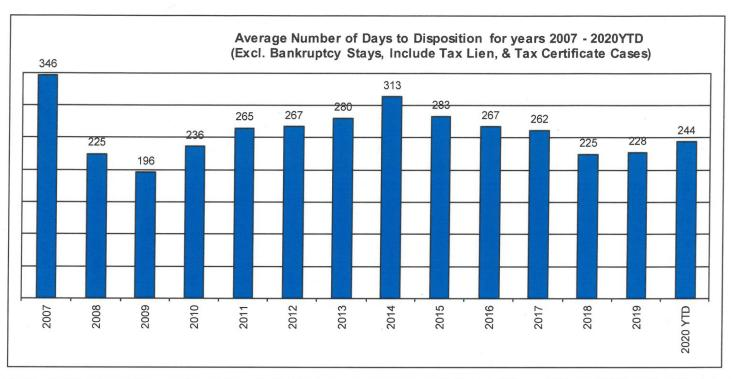
The average number of days to disposition is the number of days from filing to a final disposition entry being filed with the Clerk of Court. The data sample is based on all judicial foreclosure cases terminated by decree or dismissal (cases terminated by bankruptcy are not included) in a month. Each case is examined to determine the number of days between filing and termination with the periods that a case may have been in bankruptcy subtracted. Adding the total days of all of the cases minus bankruptcy periods and dividing by the total number of cases calculates the average. In the following chart, tax judicial foreclosure cases are excluded.

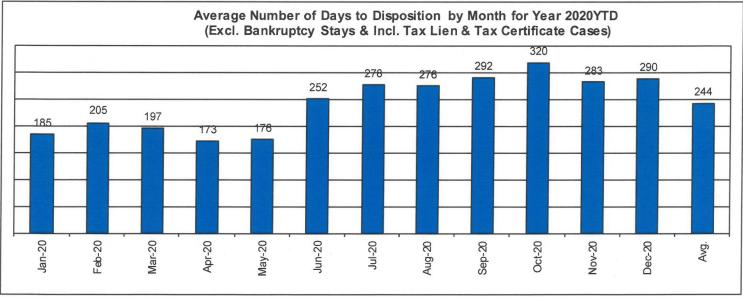




Avg. Number of Days to Disp. (Excl. Bank. Stays & Incl. Tax Lien & Tax Cert.)

The average number of days to disposition is the number of days from filing to a final disposition entry being filed with the Clerk of Court. The data sample is based on all Judicial Foreclosure cases terminated by decree or dismissal (cases terminated by bankruptcy are not included) in a month. Each case is examined to determine the number of days between filing and termination with the periods that a case may have been in bankruptcy subtracted. Adding the total days of all of the cases minus bankruptcy periods and dividing by the total number of cases calculates the average. In the following chart, all types of Judicial Foreclosure cases are included.

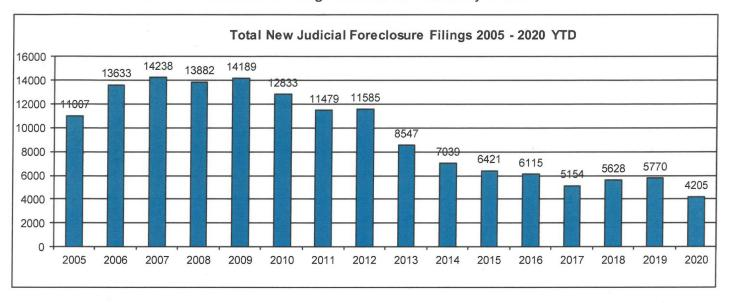




Total New Judicial Foreclosure Filings

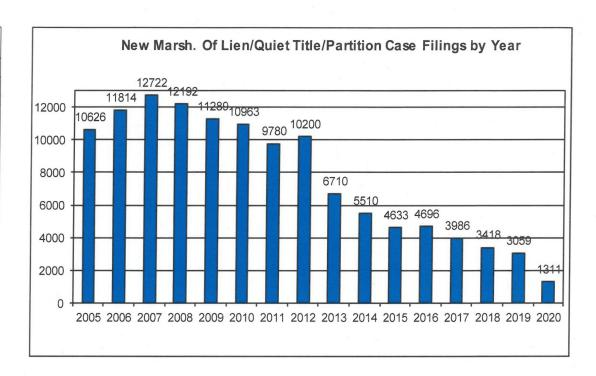
The following charts are provided as a historical view of new judicial foreclosure filings.

- 1. Total New Judicial Foreclosure Filings from 2000 2020 by year
- 2. Total New Marsh of Lien/Quiet Title/Partition Filings from 2005 2020 by month
- 3. Total New Tax Lien & Tax Certificate Filings for 2005 2020 by month
- 4. Total New Judicial Foreclosure Filings from 2005 2020 by month

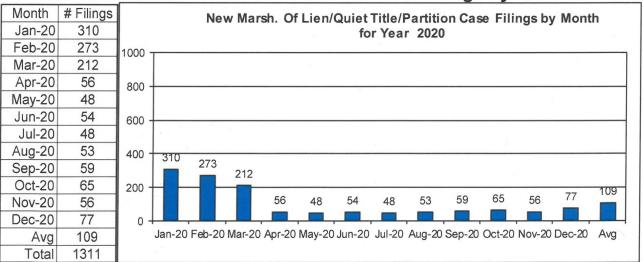


New Marsh of Lien/Quiet Title/Partition Case Filings for Years 2005 - 2020 YTD

#
Filings
10626
11814
12722
12192
11289
10963
9780
10200
6710
5510
4633
4696
3986
3418
3059
1311

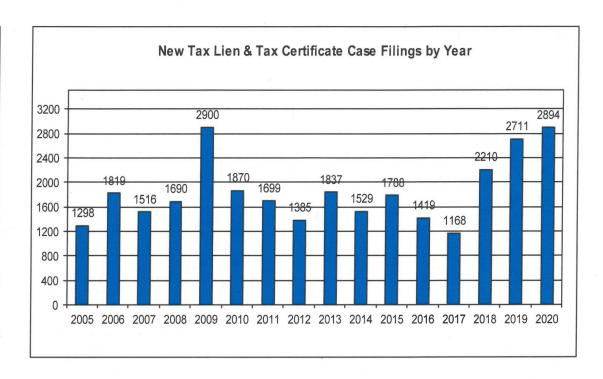


New Marsh of Lien/Quiet Title/Partition Case Filings by month for 2020 YTD



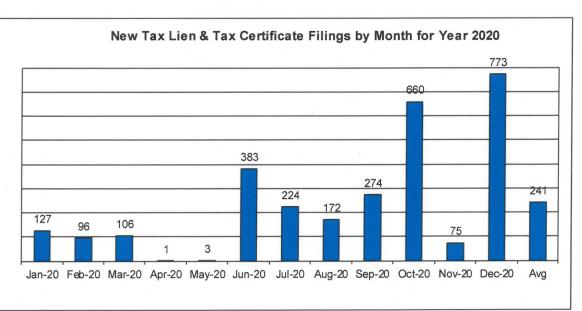
New Tax Lien & Certificate Filings for Years 2005 - 2020 YTD

#
Filings
1298
1819
1516
1690
2900
1870
1699
1385
1837
1529
1788
1419
1168
2210
2711
2894



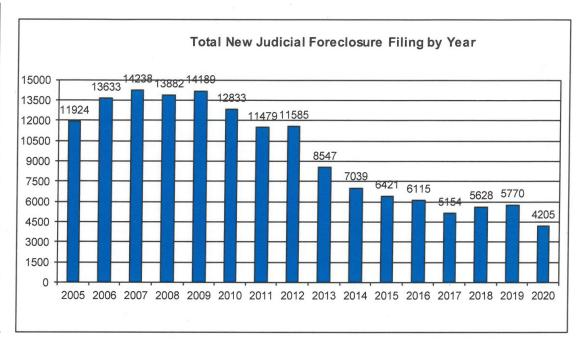
New Tax Lien & Certificate Filings by Month for Year 2020 YTD



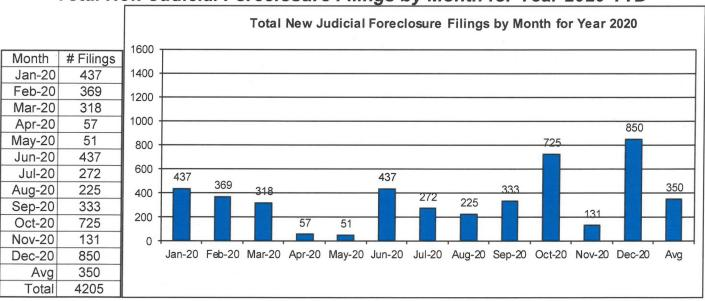


Total New Judicial Foreclosure Filings Years 2005 – 2020 YTD

Year	# Filings
2005	11924
2006	13633
2007	14238
2008	13882
2009	14189
2010	12833
2011	11479
2012	11585
2013	8547
2014	7039
2015	6421
2016	6115
2017	5154
2018	5628
2019	5770
2020YTD	4205



Total New Judicial Foreclosure Filings by Month for Year 2020 YTD



Magistrate's Monthly Reports

The Magistrates' Monthly Report consists of 5 reports. Below is a description of each.

Magistrate's Monthly Supplemental Journal Entry Report (R415)

Retrieves total number of supplemental entries and Decrees of Confirmation of Sheriff's sale created during a specific period. A supplemental entry is any journal created by a magistrate, which does not close out a case. For example, any magistrate's order (MG) setting a hearing, any journal entry (JE) ruling on a motion, journals confirming Sheriff's sales, etc.).

Magistrate's Full Disposition Count by Magistrate Report (R413)

Retrieves total number of cases disposed of during a specific period. The dispositions are grouped by Magistrate and then broken down by the type of disposition (i. e. Default, Dismissed with Prejudice, Dismissed without Prejudice, etc.) This report can be printed three different ways. Including tax cases (Full Dispositions), excluding tax cases (Non-Tax Dispositions), and Tax cases only (Tax Dispositions).

Magistrate's Monthly Cases Referred/Reinstated Report (R418)

Retrieves newly filed cases referred to the Magistrates Dept. and cases previously disposed by the Magistrates Dept. that are reinstated and re-referred to the magistrates. The cases are separated by Tax (filing code 1465; Tax Judicial Foreclosure & 1466; Tax Certificate Judicial Foreclosure) and Non-Tax (1460; Judicial Foreclosure Marsh. Of Lien, 1480; Partition, 1470; Quiet Title, misc. (i. e. 1391; Contract Other, etc.).

Magistrate's Monthly Hearing Totals Report (R3146)

Retrieves total number of hearings held during one month. The hearings are grouped by Magistrate and then broken down by what type hearing was held (i. e. Default, Pretrial, etc.).

Magistrate's Monthly Case Load Report (R3147)

Retrieves individual caseload totals for individual magistrates during a specific period. The cases are grouped by magistrate and then broken down by case type (i. e. tax judicial foreclosure, tax certificate judicial foreclosure and non-tax judicial foreclosure).

DATE: 01/13/2021 TIME: 9:04 AM OFFICE OF THE MAGISTRATES
MAGISTRATE'S MONTHLY SUPPLEMENTALS BY CASE
REPORTING PERIOD: DECEMBER 2020

PAGE: 1 CMSR415D

SUPPLEMENTALS		
AUGUSTYN		143
BAKER		0
BUCHA		275
DAY		170
DYKE		208
GONZALEZ		0
GOZELANCZYK		139
HEGYES		0
HIPPLEY		0
JACKSON		184
JACKSON		91
KLEIN		77
LUCAS		152
LUNSFORD		209
WEISS		0
UNACCOUNTED I	FOR	0
	TOTAL	1648
CONFIRMATIONS		
	TOTAL	0

OFFICE OF THE MAGISTRATES

Full Disposition Count by Magistrate REPORTING PERIOD: FROM 12/01/2020 TO 12/31/2020

Decrees

Defaults Other

Bankruptcy

Ref. Vacated

Grand Total

Court Trial Dismissals

211

42 168

85

8

0

304

PAGE: 1 CMSR413

0 0 3				VC.
	0	0	Bank Def	KCA
	0	0	Dism	
0	0	0	Ref. Vacate Court Trial	
17	15	0	Other	
<u>20</u>	15	0	OTAL	MAG'S T
,				GDB
1	0	0	Bank	022
1	0	0 1	Def Dism	
0	ő	0	Ref. Vacate	
0	0	0	Court Trial Other	
1 9	0 0	0 1		MAG'S T
				SMB
2	1	0	Bank	SMB
2	0	0	Def	
5	2	0	Dism Ref. Vacate	
1	0	0	Court Trial	
23	23	0	Other	NA CIG TO
<u>33</u>	26	0	<u>OTAL</u>	MAG'S T
			_	CED
1 1	1	0	Bank Def	
8	1	1	Dism	
0	0	0	Ref. Vacate	
0 24	0° 19	0 1	Court Trial Other	
34	21	2		MAG'S T
				JTD
1	0	0	Bank	OID
5	1	0	Def	
5 0	2	0	Dism Ref. Vacate	
0	0	0	Court Trial	
16 27	16 19	0 0	Other <u>OTAL</u>	MAG'S TO
		121	2	
0	0	0	Bank	BSG
11	Ö	0	Def	
8	1	1	Dism	
0	0	0	Ref. Vacate Court Trial	
13	13	0	Other	
<u>32</u>	14	1	<u>OTAL</u>	MAG'S TO
				ARJ
2 2	1		Bank	
11				
0	0	0	Ref. Vacate	
0 23				
38 38	25 25	1		MAG'S TO
, , , , , , , , , , , , , , , , , , ,				лл
0	0	0	Bank	010
7	1	0	Def	
6	2	1	DISIII	E 1997 - 2021
	0 4 0 0 20 25	0 1 1 1	Def Dism Ref. Vacate Court Trial Other DTAL	

DATE: 01/13/2021

TIME: 9:05 AM

Ţ	1		

OFFICE OF THE MAGISTRATES

Full Disposition Count by Magistrate REPORTING PERIOD: FROM 12/01/2020 TO 12/31/2020

PAGE: 2 CMSR413

MagID	Dispose Type	Tax Cert.	Tax Treas.	Total
	Ref. Vacate	0	0	0
	Court Trial	0	0	0
	Other	1	12	14
MAG'S T	OTAL	2	15	<u>27</u>
MK	7 7			
IVIIX	Bank	0	0	0
	Def	0	1	3
	Dism	0	2	5
	Ref. Vacate	0	0	0
	Court Trial	0	0	0
	Other	0	5	6
MAG'S T	OTAL	0	8	<u>14</u>
PL				-
	Bank	0	1	1
	Def	ő	0	5
	Dism	0	10	17
	Ref. Vacate	0	0	0
	Court Trial	0	0	0
	Other	0	12	13
MAG'S T	OTAL	0	23	<u>36</u>
GL				
GL	Bank	0	0	0
	Def	1	0	5
	Dism	0	4	10
	Ref. Vacate	0	0	0
	Court Trial	0	Ö	0
	Other	0	18	18
MAG'S T	OTAL	1	22	<u>33</u>
-	OTAL	1	22	33
	Bank	0 0	0 0	0
-		0	0	
MAG'S To	Bank Def	0 0	0 0	0 0
-	Bank Def Dism	0 0 0	0 0 1	0 0 1
-	Bank Def Dism Ref. Vacate	0 0 0 0	0 0 1 0	0 0 1 0

DATE: 01/13/2021

TIME: 9:05 AM

DATE: 01/13/2021 **TIME:** 09:06

OFFICE OF THE MAGISTRATES MAGISTRATE'S MONTHLY REF/REIN CASES FROM 12/01/2020

TO 12/31/2020

CMSR418

MAGISTRATE		NEW REFE	RRALS		REINSTATED						
	Tax Treas.	Tax Cert.	Non-Tax	Total	Tax Treas.	Tax Cert.	Non-Tax	Total			
AUGUSTYN/KEVIN/C	40	3	9	52	0	0	1	1			
BAKER/GAIL/D	51	2	6	59	0	0	1	1			
BUCHA/STEPHEN/M	29	1	4	34	0	0	0	0			
DAY/CHRISTOPHER/E	66	6	12	84	0	0	1	1			
DYKE/JOHN/T	65	5	9	79	0	0	0	0			
GOZELANCZYK/BRIAN/S	62	3	3	68	0	0	0	0			
JACKSON/AMY/R	68	6	15	89	0	0	1	1			
JACKSON/JIM/L	64	3	9	76	0	1	0	1			
KLEIN/MONICA/	43	6	2	51	0	0	0	0			
LUCAS/PAUL/	52	6	7	65	0	0	2	2			
LUNSFORD/GINA/	52	4	13	69	0	0	0	0			
WEISS/CAROL/	41	2	6	49	0	0	0	0			
TOTAL	633	47	95	775	0	1	6	7			

COMBINED TOTAL

782

DATE: 01/13/2021 TIME: 09:06 AM

OFFICE OF THE MAGISTRATES MAG MONTHLY HEARING TOTALS Reporting Period: December 2020

PAGE: 1 CMSR3146

7		Monthly Hearing Total	323
AUGUSTYN			
Default Hearings	0		
Tax Hearings	0		
Pretrials	23		
TOTAL:	23		
DIICIIA			
BUCHA Default Hearings	0		
Tax Hearings	0		
Pretrials	58		
TOTAL:	58		
DAY			
Default Hearings	0		
Tax Hearings	0		
Pretrials	34		
TOTAL:	34		
DYKE			
Default Hearings	0		
Tax Hearings	ő		
Pretrials	25		
TOTAL:	25		
	23		
GOZELANCZYK			
Default Hearings	0		
Tax Hearings	0		
Pretrials	32		
TOTAL:	32		
JACKSON			
Default Hearings	0		
Tax Hearings	0		
Pretrials	30		
TOTAL:	30		
JACKSON			
Default Hearings	0		
Tax Hearings	0		
Pretrials	34		
TOTAL:	34		
KLEIN			
Default Hearings	0		
Tax Hearings	0		
Pretrials	12		
TOTAL:	12		
LUCAS			
Default Hearings	0		
Tax Hearings	0		
Pretrials	36		
TOTAL:	36		
LUNSFORD			
Default Hearings	0		
Tax Hearings	0		
D 1	~ ~		

39

Pretrials

DATE: 01/13/2021 TIME: 09:06 AM OFFICE OF THE MAGISTRATES MAG MONTHLY HEARING TOTALS Reporting Period: December 2020

PAGE: 2 CMSR3146

TOTAL:

39

DATE: 01/13/2021 TIME: 9:06 AM Office of the Magistrates Magistrate's Monthly Case Load MONTH: DECEMBER 2020 PAGE: 1 CMSR3147

Magistrate Name	e N	lon Tax Tota	l	Tax Cert		Tax Treas.	Total Tax	To	otal Cases
AUGUSTYN		68		6		115	121	4	189
BAKER		110		8		232	240		350
BUCHA		108		6		169	175		283
DAY		100		13		150	163		263
DYKE		75		7		182	189		264
GOZELANCZYK		154		9		255	264		418
JACKSON		156		13		239	252		408
JACKSON		119		9		197	206		325
KLEIN		104		13		162	175		279
LUCAS		180		18		349	367		547
LUNSFORD		139		10		215	225		364
WEISS		142		15		212	227		369
	Non Tax Total:	1455	Cert.Tax Total:	127	Tax Treas. Total:	2477	Total Tax: 2604	Total Cases:	4059

Report CMSR1062 - Judicial Foreclosure Statistics by Judge

Report CMSR1062 provides a list of judicial foreclosure case activity for each Judge. The report identifies how many cases were pending at the beginning of the period. The new cases filed and cases that were transferred in or reactivated are added to the number pending at the beginning of the period. It then shows the type and number of terminations for the period. The total terminations are subtracted from the total pending which provides the pending at the end of the period.

DATE: 01/13/2021 TIME: 09:02 AM Foreclosure Statistics by Judge

Reporting Period: December 2020

PAGE: CMSR1062

Judge						
AMBROSE, DICK Pending at Beg of Period 63	3	New Cases Filed	Cases Tra	insferred In / Reactiv	vated	Total 94
Terminations Bankruptcy 1	Default 0	RefVacated 0	Court Trial	Dismiss 2	Other 12	Total 15
				Total Pending at	End of Period	79
BELL, RICHARD A Pending at Beg of Period 0 Terminations	90	New Cases Filed 24	Cases Tra	nsferred In / Reactiv	vated	Total 158
Bankruptcy 0	Default 0	RefVacated 0	Court Trial 0	Dismiss 1	Other 3	Total 4
				Total Pending at I	End of Period	154
CALABRESE, DEENA R Pending at Beg of Period 107 Terminations		New Cases Filed 26	Cases Tra	nsferred In / Reactiv 0	rated	Total 133
Bankruptcy 0	Default 2	RefVacated 0	Court Trial 0	Dismiss 2	Other 2	Total 6
				Total Pending at I	End of Period	127
CALABRESE, J. PHILIP Pending at Beg of Period 167 Terminations		New Cases Filed 29	Cases Trai	nsferred In / Reactiv 0	ated	Total 196
Bankruptcy 0	Default 2	RefVacated 0	Court Trial 0	Dismiss 4	Other 5	Total 11
			×	Total Pending at E	End of Period	185
CLANCY, MAUREEN Pending at Beg of Period 89		New Cases Filed 23	Cases Tran	nsferred In / Reactive	ated	Total 112
Terminations Bankruptcy 0	Default 1	RefVacated 0	Court Trial	Dismiss 3	Other 8	Total 12
				Total Pending at E	and of Period	100
COLLIER-WILLIAMS, CASSANDRA Pending at Beg of Period 101		New Cases Filed 31	Cases Tran	nsferred In / Reactive	ated	Total 132
Terminations Bankruptcy 0	Default 0	RefVacated 0	Court Trial	Dismiss 1	Other 0	Total 1
				Total Pending at E	nd of Period	131
CORRIGAN, BRIAN J Pending at Beg of Period 123		New Cases Filed 23	Cases Tran	asferred In / Reactive	ated	Total 146
Terminations Bankruptcy 0	Default 1	RefVacated 0	Court Trial	Dismiss 3	Other 5	Total 9
				Total Pending at E	nd of Period	137

DATE: 01/13/2021 TIME: 09:02 AM Foreclosure Statistics by Judge Reporting Period: December 2020

PAGE: 2 CMSR1062

Judge							
Pending	at Beg of Period		New Cases Filed 25	Cases Tra	nsferred In / Reactiv	vated	Total
Terminations	Bankruptcy 0	Default 2	RefVacated 0	Court Trial 0	Dismiss 0	Other 5	Total
					Total Pending at	End of Period	95
-	at Beg of Period 81		New Cases Filed 22	Cases Tra	nsferred In / Reactiv	vated	Total 104
Terminations	Bankruptcy 0	Default 0	RefVacated 0	Court Trial 0	Dismiss 1	Other 9	Total
					Total Pending at I	End of Period	94
GALL, STEVEN E Pending Terminations	at Beg of Period 124		New Cases Filed 26	Cases Trai	nsferred In / Reactiv 0	rated	Total 150
Terminations	Bankruptcy 0	Default 0	RefVacated 0	Court Trial 0	Dismiss 1	Other 0	Total 1
					Total Pending at I	End of Period	149
	L at Beg of Period 72		New Cases Filed 28	Cases Trai	nsferred In / Reactiv	ated	Total 101
Terminations	Bankruptcy 0	Default 0	RefVacated 0	Court Trial 0	Dismiss 4	Other 3	Total 7
					Total Pending at E	End of Period	94
	ANN at Beg of Period 118	1	New Cases Filed 30	Cases Tran	nsferred In / Reactiv 0	ated	Total 148
Terminations	Bankruptcy 0	Default 3	RefVacated 0	Court Trial	Dismiss 2	Other 2	Total 7
					Total Pending at E	and of Period	141
	ON M at Beg of Period 172]	New Cases Filed 27	Cases Tran	nsferred In / Reactive	ated	Total 200
Terminations	Bankruptcy 0	Default 0	RefVacated 0	Court Trial 0	Dismiss 7	Other 0	Total 7
					Total Pending at E	nd of Period	193
	at Beg of Period 105	1	New Cases Filed 27	Cases Tran	sferred In / Reactive	ated	Total 133
Terminations	Bankruptcy 0	Default 4	RefVacated 0	Court Trial 0	Dismiss 2	Other 3	Total 9
					Total Pending at E	nd of Period	124

HAGAN, EMILY

DATE: 01/13/2021 TIME: 09:02 AM Foreclosure Statistics by Judge Reporting Period: December 2020

PAGE: 3 CMSR1062

Judge						
Pending at Beg of Period 102		New Cases Filed 28	Cases Tra	nsferred In / Reactiv 0	vated	Total 130
Terminations Bankruptcy 0	Default 0	RefVacated 0	Court Trial 0	Dismiss 2	Other 4	Total 6
				Total Pending at I	End of Period	124
JONES, WANDA C Pending at Beg of Period 132 Terminations		New Cases Filed 3	Cases Tra	nsferred In / Reactiv 0	vated	Total 135
Bankruptcy 0	Default 2	RefVacated 0	Court Trial 0	Dismiss 0	Other 133	Total 135
	2			Total Pending at I	End of Period	0
KILBANE, ASHLEY Pending at Beg of Period 97 Terminations		New Cases Filed 30	Cases Tra	nsferred In / Reactiv 0	rated	Total 127
Bankruptcy 0	Default 2	RefVacated 0	Court Trial 0	Dismiss 3	Other 6	Total 11
			7	Total Pending at I	End of Period	116
MATIA, DAVID T Pending at Beg of Period 137		New Cases Filed 27	Cases Trai	nsferred In / Reactiv	ated	Total 165
Terminations Bankruptcy 1	Default 1	RefVacated 0	Court Trial	Dismiss 3	Other 7	Total 12
				Total Pending at E	End of Period	153
MCCLELLAND, ROBERT C Pending at Beg of Period 71		New Cases Filed 30	Cases Trai	nsferred In / Reactive	ated	Total 102
Terminations Bankruptcy 0	Default 0	RefVacated 0	Court Trial	Dismiss 0	Other 7	Total 7
				Total Pending at E	and of Period	95
MCCORMICK, TIMOTHY Pending at Beg of Period 76		New Cases Filed 18	Cases Tran	nsferred In / Reactive 0	ated	Total 94
Terminations Bankruptcy 0	Default 0	RefVacated 0	Court Trial 0	Dismiss 0	Other 6	Total 6
				Total Pending at E	and of Period	88
MCDONNELL, NANCY R Pending at Beg of Period 134		New Cases Filed	Cases Tran	nsferred In / Reactive 0	ated	Total 134
Terminations Bankruptcy 0	Default 0	RefVacated 0	Court Trial 0	Dismiss 2	Other 2	Total 4
				Total Pending at E	nd of Period	130

DATE: 01/13/2021 TIME: 09:02 AM Foreclosure Statistics by Judge Reporting Period: December 2020

PAGE: 4 CMSR1062

Judge									
Pending at Beg of Period 109		New Cases Filed 33	Cases Tra	nsferred In / Reactiv 0	vated	Tota 142			
Terminations Bankruptcy 0	Default 2	RefVacated 0	Court Trial 0	Dismiss 3	Other 3	Total			
				Total Pending at l	End of Period	134			
MIDAY, SHERRIE Pending at Beg of Period 90		New Cases Filed 24	Cases Tra	nsferred In / Reactiv	vated	Total 115			
Terminations Bankruptcy 0	Default 1	RefVacated 0	Court Trial 0	Dismiss 2	Other 2	Total 5			
				Total Pending at I	End of Period	110			
O'DONNELL, JOHN P Pending at Beg of Period 74 Terminations	¥.	New Cases Filed 23	Cases Trai	nsferred In / Reactiv 0	rated	Total 97			
Bankruptcy 0	Default 1	RefVacated 0	Court Trial 0	Dismiss 2	Other 8	Total 11			
				Total Pending at I	End of Period	86			
RUSSO, JOHN J Pending at Beg of Period 85		New Cases Filed 21	Cases Tran	Cases Transferred In / Reactivated 0					
Terminations Bankruptcy 1	Default 0	RefVacated 0	Court Trial 0	Dismiss 1	Other 6	Total 8			
				Total Pending at E	End of Period	98			
RUSSO, JOSEPH D Pending at Beg of Period 102 Terminations		New Cases Filed 27	Cases Tran	nsferred In / Reactive	ated	Total 129			
Bankruptcy	Default 0	RefVacated 0	Court Trial 0	Dismiss 1	Other 10	Total 12			
				Total Pending at E	and of Period	117			
RUSSO, MICHAEL J Pending at Beg of Period 113		New Cases Filed 24	Cases Tran	nsferred In / Reactiva 1	ated	Total 138			
Terminations Bankruptcy 1	Default 0	RefVacated 0	Court Trial 0	Dismiss 4	Other 6	Total 11			
				Total Pending at E	nd of Period	127			
RUSSO, NANCY MARGARET Pending at Beg of Period 54		New Cases Filed 32	Cases Tran	sferred In / Reactive	ated	Total 86			
Terminations Bankruptcy 0	Default 1	RefVacated 0	Court Trial	Dismiss 2	Other 7	Total 10			
				Total Pending at E	nd of Period	76			

SAFFOLD, SHIRLEY STRICKLAND

DATE: 01/13/2021 TIME: 09:02 AM Foreclosure Statistics by Judge

Reporting Period: December 2020

PAGE: 5 CMSR1062

Judge					_ 3X _23	
Pending at Beg of Po	eriod 127	New Cases Filed 25	Cases Tra	nsferred In / Reactiv 0	vated	Total 152
Terminations Bankru	optcy Default 0 4		Court Trial 0	Dismiss 4	Other 16	Total 24
				Total Pending at l	End of Period	128
SHAUGHNESSY, MICHAEL P Pending at Beg of Pe	eriod 167	New Cases Filed 30	Cases Tra	nsferred In / Reactiv	vated	Total 198
Bankru	ptcy Default 1 3		Court Trial 0	Dismiss 5	Other 6	Total 15
				Total Pending at I	End of Period	183
SHEEHAN, BRENDAN J Pending at Beg of Pe	eriod 26	New Cases Filed 0	Cases Trai	nsferred In / Reactiv 0	rated	Total 26
Bankru	ptcy Default 0		Court Trial 0	Dismiss 1	Other 1	Total 2
				Total Pending at E	End of Period	24
SUTULA, JOHN D Pending at Beg of Pe	riod 155	New Cases Filed 21	Cases Tran	nsferred In / Reactive	ated	Total 176
Terminations Bankru	ptcy Default 0 4	RefVacated 0	Court Trial 0	Dismiss 3	Other 5	Total 12
				Total Pending at E	and of Period	164
SUTULA, KATHLEEN ANN Pending at Beg of Pe	riod 82	New Cases Filed 23	Cases Tran	asferred In / Reactive	ated	Total 106
Terminations Bankruj	ptcy Default 1 2	RefVacated 0	Court Trial	Dismiss 3	Other 1	Total 7
				Total Pending at E	and of Period	99
	riod 118	New Cases Filed 25	Cases Tran	sferred In / Reactive	ated	Total 143
Terminations Bankrup	otcy Default 1	RefVacated 0	Court Trial 0	Dismiss 2	Other 6	Total 10
				Total Pending at E	nd of Period	133
	riod 117	New Cases Filed 35	Cases Tran	sferred In / Reactive	ated	Total 152
Terminations Bankrup	otcy Default 0 2	RefVacated 0	Court Trial 0	Dismiss 2	Other 5	Total 9
				Total Pending at E	nd of Period	143

Monthly Summary

MONTHLY SUMMARY December 2020

TRIALS

		4.9	SSIGN	ED		JUI		ALS C	OUR'	T			PENL	ING		
NAME	PEND	CV	CR	TOT	CV	CR	TOT	CV	CR	TOT	DISP	CV	FR	CR	TOT	+
Dick Ambrose	456	62	29	91	0	0	0	0	0	0	63	273	79	132	484	- 28
Richard A. Bell	584	49	37	86	0	0	0	0	0	0	58	285	152	175	612	- 28
Deena R. Calabrese	436	59	35	94	0	0	0	3	0	3	53	224	127	126	477	- 41
J. Philip Calabrese	508	57	38	95	0	0	0	0	0	0	21	234	184	164	582	- 74
Maureen Clancy	383	60	29	89	0	0	0	0	0	0	55	227	100	90	417	- 34
Cassandra Collier-Willia	443	63	32	95	0	0	0	0	0	0	55	215	131	137	483	- 40
Brian J. Corrigan	611	63	30	93	0	0	0	0	9 0	0	41	412	136	115	663	- 52
Peter J. Corrigan	504	57	31	88	0	0	0	0	0	0	70	284	94	144	522	- 18
Nancy A. Fuerst	422	58	25	83	0	0	0	1	0	1	54	256	94	101	451	- 29
Steven E. Gall	547	56	30	86	0	0	0	0	0	0	59	263	149	162	574	- 27
Hollie L. Gallagher	399	60	24	84	0	0	0	0	0	0	56	248	94	85	427	- 28
Kelly A. Gallagher	486	62	30	92	0	0	0	0	0	0	56	258	141	123	522	- 36
Shannon M. Gallagher	512	58	38	96	0	0	0	0	0	0	60	234	193	121	548	- 36
Daniel Gaul	468	60	38	98	0	0	0	0	0	0	73	203	124	166	493	- 25
Emily Hagan	451	59	34	93	0	0	0	0	0	0	53	216	123	152	491	- 40
Ashley Kilbane	472	63	30	93	0	0	0	0	0	0	59	248	115	143	506	- 34
David T. Matia	492	59	22	81	0	0	0	0	0	0	38	260	153	122	535	- 43
Robert C. McClelland	481	58	21	79	0	0	0	0	2	2	95	264	93	108	465	+ 16
Timothy McCormick	455	62	27	89	0	0	0	0	0	0	59	309	88	88	485	- 30
Nancy R. McDonnell	435	2	16	18	0	1	1	1	0	1	42	220	130	61	411	+ 24
William T. McGinty	548	56	36	92	0	1	1	0	1	1	73	306	132	129	567	- 19
Sherrie Miday	480	60	36	96	0	0	0	0	0	0	60	278	110	128	516	- 36
John P. O'Donnell	435	58	37	95	0	0	0	0	0	0	59	253	86	132	471	- 36
John J. Russo	328	58	20	78	0	0	0	0	0	0	51	208	97	50	355	- 27
Joseph D. Russo	554	60	26	86	0	0	0	0	0	0	72	273	117	178	568	- 14
Michael J. Russo	420	59	36	95	0	0	0	0	0	0	48	236	127	104	467	- 47
Nancy Margaret Russo	228	62	30	92	0	0	0	0	0	0	62	102	75	81	258	- 30
Shirley Strickland Saffold	519	61	36	97	0	0	0	0	0	0	81	274	125	136	535	- 16
Michael P. Shaughnessy	521	65	30	95	0	0	0	1	0	1	76	256	183	101	540	- 19
Brendan J. Sheehan	103	1	4	5	0	0	0	0	0	0	10	61	23	14	98	+ 5
John D. Sutula	673	57	46	103	0	0	0	0	0	0	76	318	163	219	700	- 27
Kathleen Ann Sutula	475	57	27	84	0	1	1	0	0	0	65	252	98	144	494	- 19
Joan Synenberg	448	60	28	88	0	0	0	1	0	1	54	265	132	85	482	- 34
Deborah M. Turner	517	61	28	89	0	0	0	0	0	0	53	267	142	144	553	- 36
TOTALS	15794	1902	1016	2918	0	3	3	7	3	10	1960	8482	4110	4160	16752	- 958

Year to Date Summary

SUMMARY FOR THE COURT January - December 2020

TIP	W 4	TO	
		/ /	

		AS	SSIGN	ED		JU	RY		OUR	T			PENL	OING		+
NAME	PEND	CV	CR	TOT	CV	CR	TOT	CV	CR	TOT	DISP	CV	FR	CR	TOT	
Dick Ambrose	469	515	265	780	0	3	3	1	2	3	765	273	79	132	484	- 15
Richard A. Bell	472	525	295	820	1	2	3	1	0	1	680	285	152	175	612	- 140
Deena R. Calabrese	422	516	257	773	0	2	2	4	0	4	718	224	127	126	477	- 55
J. Philip Calabrese	449	508	283	791	0	3	3	0	1	1	658	234	184	164	582	- 133
Maureen Clancy	398	499	241	740	0	4	4	0	1	1	721	227	100	90	417	- 19
Cassandra Collier-Willia	442	516	307	823	0	4	4	0	0	0	782	215	131	137	483	- 41
Brian J. Corrigan	511	499	276	775	0	4	4	1	1	2	623	412	136	115	663	- 152
Peter J. Corrigan	454	498	263	761	0	1	1	0	0	0	693	284	94	144	522	- 68
Nancy A. Fuerst	415	501	232	733	0	2	2	1	1	2	697	256	94	101	451	- 36
Steven E. Gall	490	513	327	840	0	0	0	0	0	0	756	263	149	162	574	- 84
Hollie L. Gallagher	397	514	242	756	1	0	1	0	3	3	726	248	94	85	427	- 30
Kelly A. Gallagher	480	503	266	769	1	2	3	1	0	1	727	258	141	123	522	- 42
Shannon M. Gallagher	486	513	287	800	2	0	2	1	0	1	738	234	193	121	548	- 62
Daniel Gaul	480	510	304	814	1	4	5	1	0	1	801	203	124	166	493	- 13
Emily Hagan	470	530	261	791	0	0	0	1	0	1	770	216	123	152	491	- 21
Ashley Kilbane	524	510	300	810	0	1	1	0	1	1	828	248	115	143	506	+ 18
David T. Matia	456	518	261	779	1	2	3	0	2	2	700	260	153	122	535	- 79
Robert C. McClelland	531	- 507	258	765	2	1	3	0	3	3	831	264	93	108	465	+ 66
Timothy McCormick	417	515	236	751	0	2	2	1	3	4	683	309	88	88	485	- 68
Nancy R. McDonnell	469	449	158	607	0	9	9	2	1	3	665	220	130	61	411	+ 58
William T. McGinty	516	501	291	792	0	2	2	0	1	1	741	306	132	129	567	- 51
Sherrie Miday	498	510	283	793	2	1	3	1	2	3	775	278	110	128	516	- 18
John P. O'Donnell	412	511	250	761	0	2	2	1	2	3	702	253	86	132	471	- 59
John J. Russo	152	487	188	675	0	1	1	1	0	1	472	208	97	50	355	- 203
Joseph D. Russo	501	499	262	761	0	0	0	0	1	1	694	273	117	178	568	- 67
Michael J. Russo	427	503	239	742	0	0	0	4	3	7	702	236	127	104	467	- 40
Nancy Margaret Russo	280	529	242	771	0	3	3	0	1	1	793	102	75	81	258	+ 22
Shirley Strickland Saffold	456	530	252	782	1	4	5	0	1	1	703	274	125	136	535	- 79
Michael P. Shaughnessy	492	515	239	754	0	0	0	3	1	4	706	256	183	101	540	- 48
Brendan J. Sheehan	358	49	88	137	0	1	1	0	1	1	397	61	23	14	98	+ 260
John D. Sutula	667	511	363	874	1	0	1	2	0	2	841	318	163	219	700	- 33
Kathleen Ann Sutula	446	515	243	758	0	4	4	0	0	0	710	252	98	144	494	- 48
Joan Synenberg	408	513	297	810	1	0	1	1	1	2	736	265	132	85	482	- 74
Deborah M. Turner	517	517	250	767	0	3	3	0	1	1	731	267	142	144	553	- 36
TOTALS	15362	16849	8806	25655	14	67	81	28	34	62	24265	8482	4110	4160	16752	- 1390

Corrections/Adjustments