

Statistics Report February 2021

Brendan J. Sheehan Administrative and Presiding Judge

## TABLE OF CONTENTS

#### **Criminal Statistics**

Newly Filed, Re-Activated and Transferred in Cases	4
Yearly Criminal Terminations	5
Pending Criminal Cases End of Period	6
Clearance Rate	7
Arrest to Disposition Timeline	8
Average Arrest to Disposition Timeline (Jail Cases)	9
Average Arrest to Disposition Timeline (Non-Jail Cases)	10
Average Arrest to Disposition Timeline (Jail and Non-Jail Cases)	11
Yearly Average Arrest to Disposition Timeline	12
Indictments and Informations Filed With the Clerk of Courts	13
Bail Case Arraignment Activity	14
Overall Arraignment Statistics	15
Foreclosure Statistics	
Total Pending Judicial Foreclosure Cases Referred to Magistrates	17
Total Pending Tax Lien & Certificate Cases Referred to Magistrates	18
Percentage of Pending Judicial Foreclosure Cases By Filing Year	19
Judicial Foreclosure Clearance Rate Year 2021	20
Avg. Number of Days to Disp. (Excl. Bank. Stays & Tax Lien & Tax Cert.)	21
Avg. Number of Days to Disp. (Excl. Bank. Stays & Incl. Tax Lien & Tax Cert.)	22
Total New Judicial Foreclosure Filings	23
New Marsh of Lien/Quiet Title/Partition Case Filings for Years 2005 – 2021 YTD	24
New Marsh of Lien/Quiet Title/Partition Case Filings by month for 2021 YTD	24
New Tax Lien & Certificate Filings for Years 2005 – 2021 YTD	25
New Tax Lien & Certificate Filings by Month for Year 2021 YTD	25
Total New Judicial Foreclosure Filings Years 2005 – 2021 YTD	26
Total New Judicial Foreclosure Filings by Month for Year 2021 YTD	26
Magistrate's Monthly Reports	27
Report CMSR1062 - Judicial Foreclosure Statistics by Judge	35
Monthly Summary	41
Year to Date Summary	43
Corrections/Adjustments	45

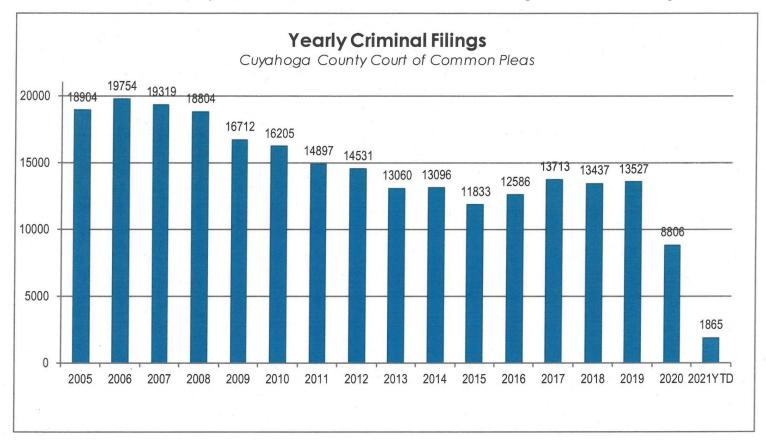


# **Criminal Case Statistics**



#### Newly Filed, Re-Activated and Transferred in Cases

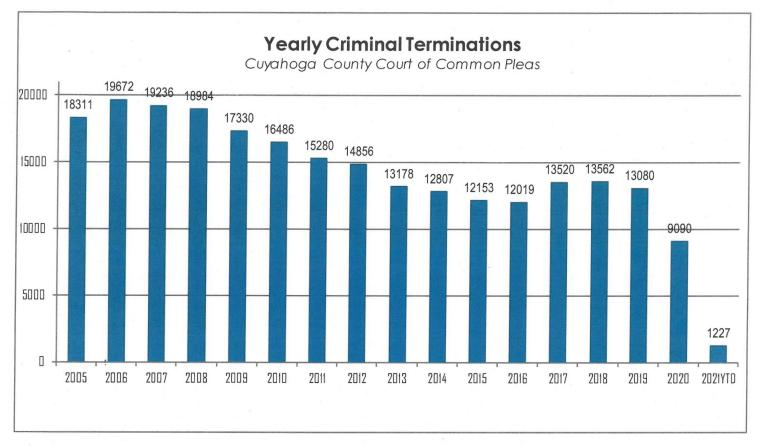
The following chart is a representation of all filed cases in Cuyahoga County Court of Common Pleas from 2005 – February 2021. Newly filed cases are defined as having been arraigned and assigned to a Judge. Re-activated cases are defined as cases where a defendant was unavailable for trial and has now become ready to proceed. Transferred cases are defined as cases moved from one judge's docket to another. This could be due to re-assignment to a Mental Health Judge or after additional information indicates that by Court rule, the case should have been assigned to another Judge.





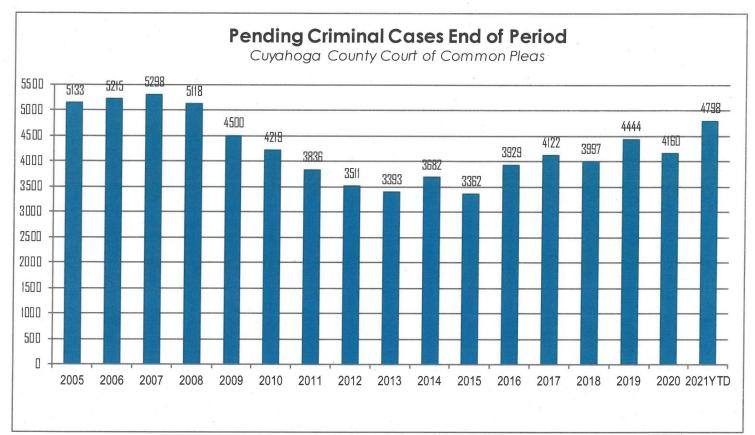
### Yearly Criminal Terminations

The following chart represents cases that have been terminated by the court from 2005 – February 2021. These cases have been terminated either by trial; plea, dismissal or a defendant is unavailable for trial or sentencing.



#### Pending Criminal Cases End of Period

The following chart represents the total number of cases pending at the end of the reporting period from 2005 – February 2021. Pending criminal cases at the end of the period is determined by adding the total number of pending cases at the beginning of the reporting period, and all newly filed, reactivated and transferred in cases. The total number of cases terminated in the period is subtracted from the sum total pending at the beginning of the period to give the value pending at the end of the period.

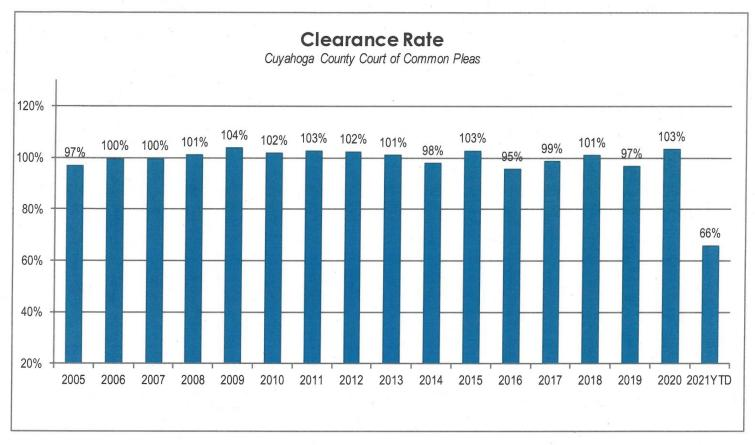


[6]



#### **Clearance** Rate

The Clearance Rate is the total number of outgoing cases as a percentage of the number of incoming cases. Clearance rate measures whether the court is keeping up with its incoming caseload. If cases are not disposed in a timely manner, a backlog of cases awaiting disposition will grow. A Clearance Rate of 100% indicates that at least as many cases have been filed, reopened, or reactivated in a period have been disposed.





#### Arrest to Disposition Timeline

Arrest to disposition timeline is a method to measure how felony cases flow through the Cuyahoga County Criminal Justice System. By capturing how long a case takes to move from stage to stage, we can examine where problems may exist and where potential improvements in case processing can be made.

The source data was extracted from the Cuyahoga County Court of Common Pleas Case Management System. The overall population of sample data was based on cases terminated in a given month excluding cases that have gone through diversion programs. A case is defined as a defendant and all charges involved in a single incident. The period for the extracted data is from February 2021.

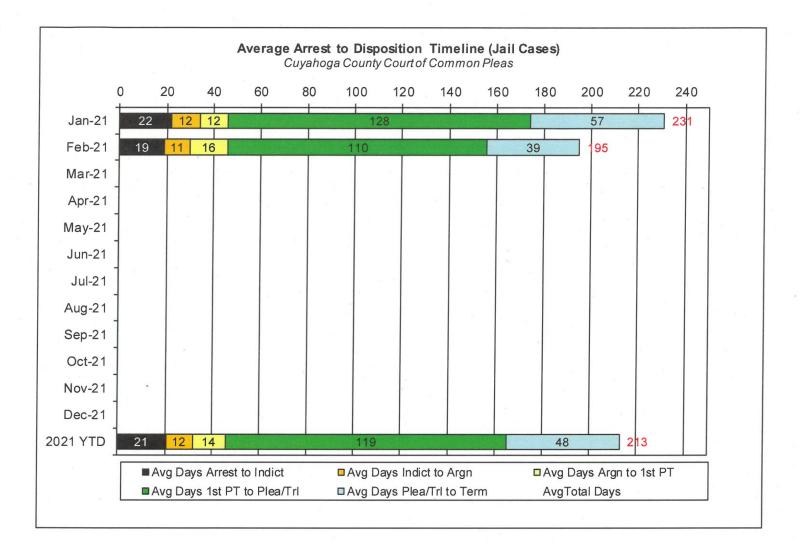
The stages examined were:

Arrest to Indictment Indictment to Arraignment Arraignment to 1<sup>st</sup> Pre-Trial 1<sup>st</sup> Pre-Trial to Plea/Trial Plea/Trial to Termination

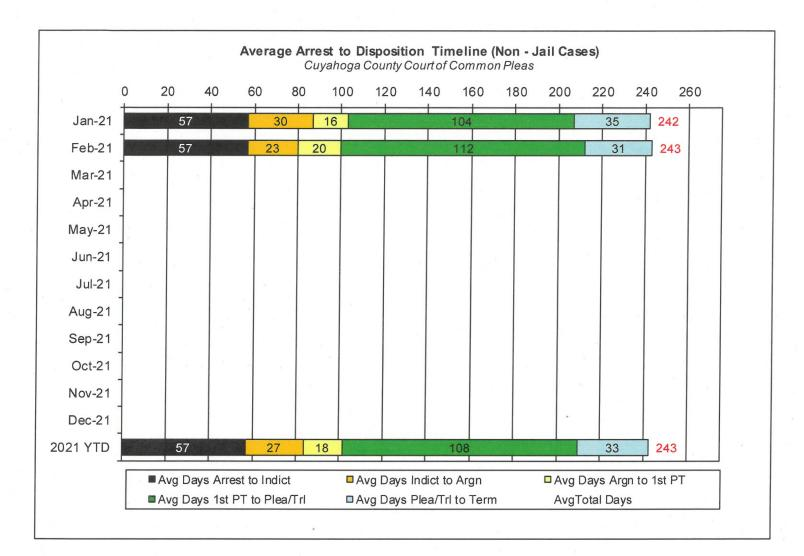
Due to the fact that each case may or may not have all of the stage date elements, a method to arrive at stage averages was applied. For a case to be included in the average for a stage there would need to be both dates for the given stage. A case would be included in the Arrest to Indictment stage if both arrest date and indictment date were available. This method was applied to each of the five stages. Next we calculated the total number of cases that met the date criteria for each of the ranges and also the total number of days between each date. To arrive at an average, the total number of days for each case in each range was calculated and divided by the total number of cases that met the date criteria. If a case had a time period or periods where the defendant was capiased or referred to the Psych Clinic, that amount of time was subtracted from the appropriate range. For re-indicted cases, the original arrest date is used.

The following three charts are for Jail, Non-Jail and combined Jail and Non-Jail cases. Jail and Non-Jail cases are defined by the posting of bond prior to plea or trial.

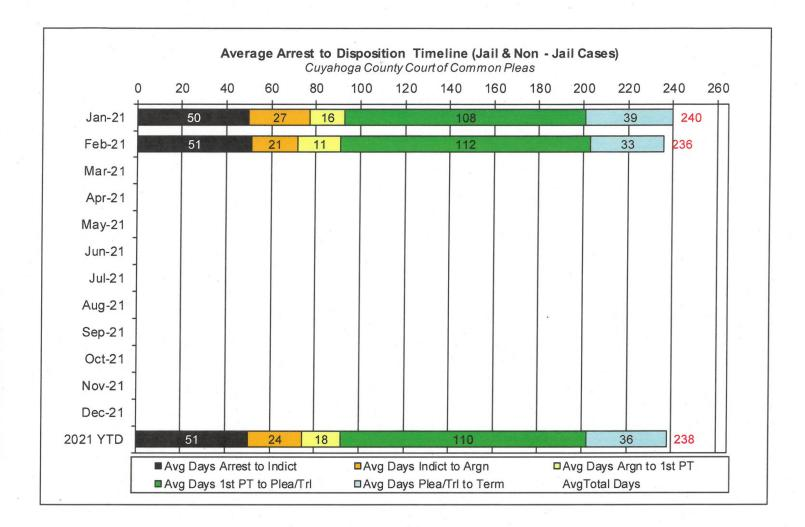
### Average Arrest to Disposition Timeline (Jail Cases)

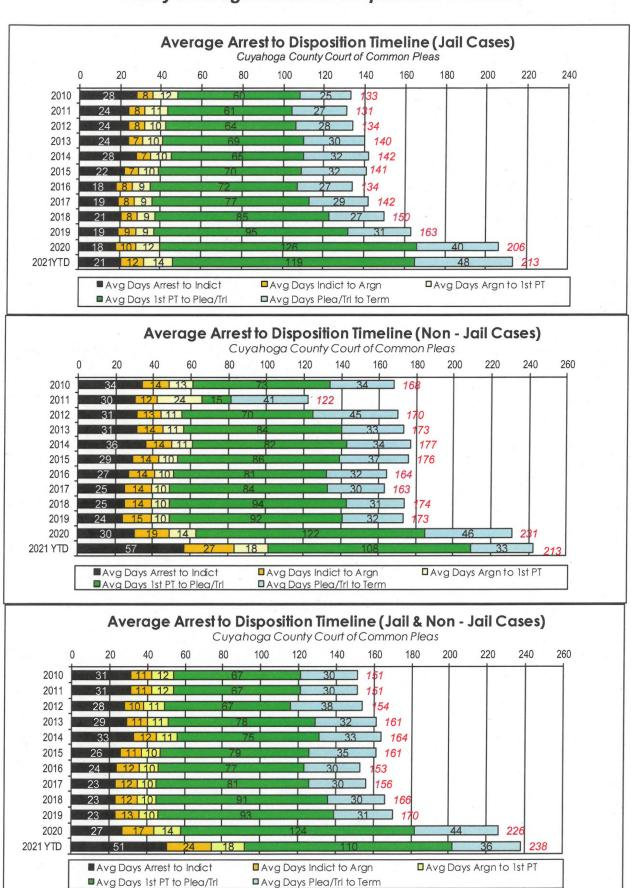


## Average Arrest to Disposition Timeline (Non-Jail Cases)



## Average Arrest to Disposition Timeline (Jail and Non-Jail Cases)

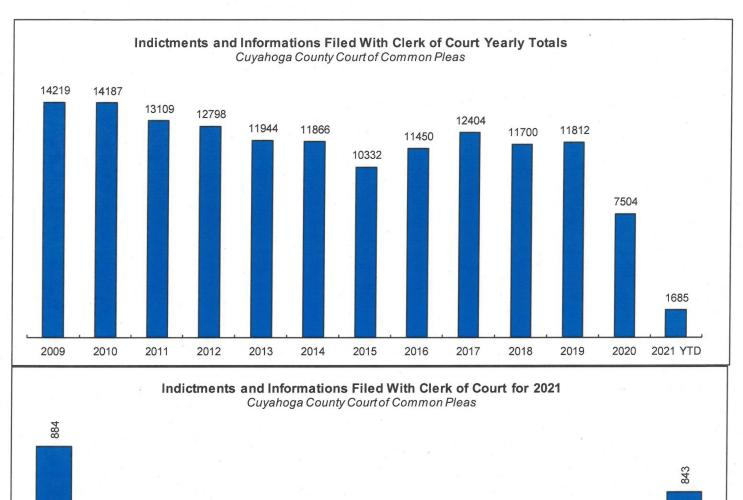




#### Yearly Average Arrest to Disposition Timeline

#### Indictments and Informations Filed With the Clerk of Courts

The following charts are reflective of Indictments and Informations filed with the Criminal Clerk of Courts from 2000. The source for this information was the Criminal Clerk's Office.



801

Feb-21

Mar-21

Apr-21

May-21

Jun-21

Jan-21

Jul-21

Aug-21

Sep-21

Oct-21

Nov-21

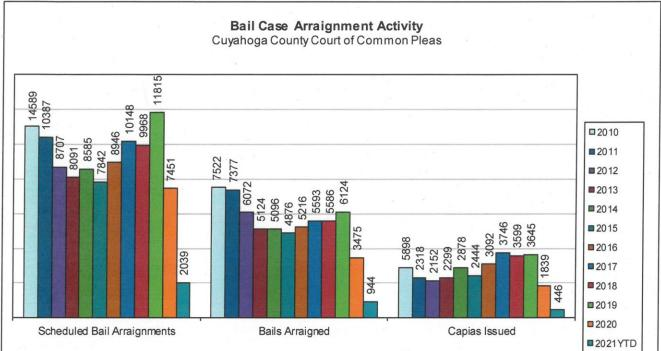
Dec-21

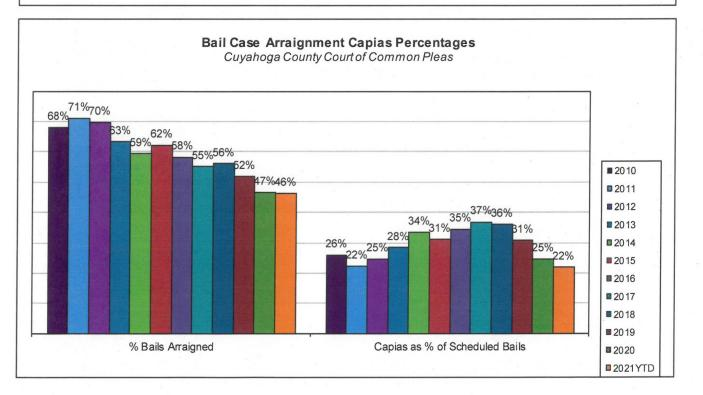
Monthly Avg.



#### Bail Case Arraignment Activity

The following charts are reflective of arraignment activity where the defendant was not incarcerated at the time of arraignment. The source for this information was the Criminal Records Department.

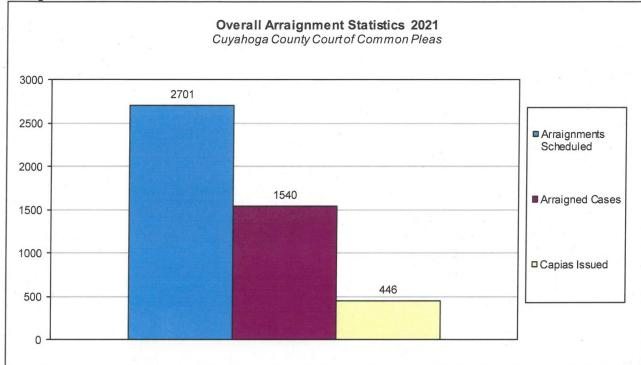


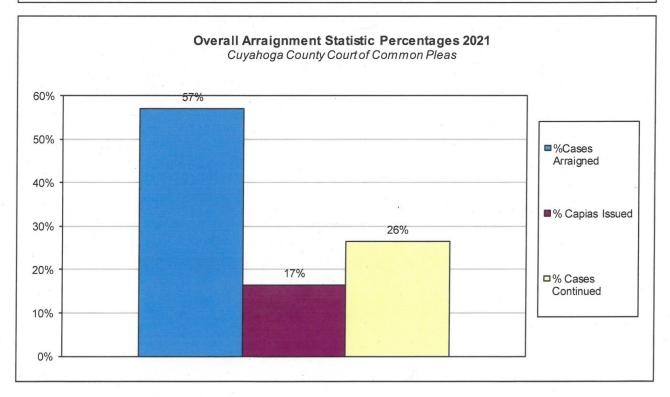




#### **Overall Arraignment Statistics**

The arraignment statistics were provided by the Criminal Records Department. They are provided to give a representation of arraignment activity in the Court in 2021. These statistics include jail and non – jail arraignments.








# Judicial Foreclosure Statistics

<sup>1</sup> For clarification purposes, Foreclosure cases in this report are identified as Judicial Foreclosure filings (filing codes 1460 (Foreclosure Marsh. Of Lien), 1465(Tax Lien), 1466 (Tax Certificate), 1470 (Quiet Title), and 1480 (Partition)). These cases are different from Board of Revision Foreclosures, which are not reported here.

### **Total Pending Judicial Foreclosure Cases Referred to Magistrates**


The following chart is a display of the total number of pending Judicial Foreclosure cases referred to the Magistrates on specific dates. The table below shows the number of these cases pending from each year since 2005.



	of:	2/10/2021	3/10/2021								×	
	As	2/1	3/1									
Year							1		3.1			
2011		0	0	×	-	1. 1						
2012		1	1									
2013		2	2								-	
2014		3	4					1.5				
2015		6	6									
2016		10	9									
2017	-	16	15									
2018		60	58									
2019		721	631		1.1	1						
2020		2911	2660							18		
2021		212	362	_								-
Total		3942	3748									

## Total Pending Tax Lien & Certificate Cases Referred to Magistrates

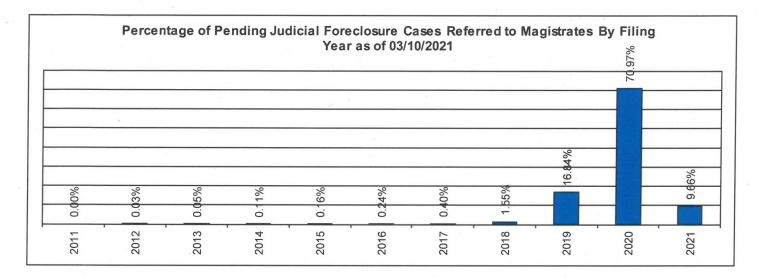
The following chart is a display of the number of pending tax Judicial Foreclosure cases referred to the Magistrates on specific dates. The table below shows the number of pending tax Judicial Foreclosure cases in each year since 2005.



	As of:	2/10/2021	3/10/2021							
Year										
2010		1	1							-
2011		0	0			-				
2012		1	1					5 C		
2013		2	2						20 20	
2014		0	1							
2015		5	5	4						
2016		3	3							
2017		2	2							
2018		16	13							•
2019		249	183				A			
2020		2183	2007							
2021		83	160							
Total		2545	2378							

### Percentage of Pending Judicial Foreclosure Cases By Filing Year

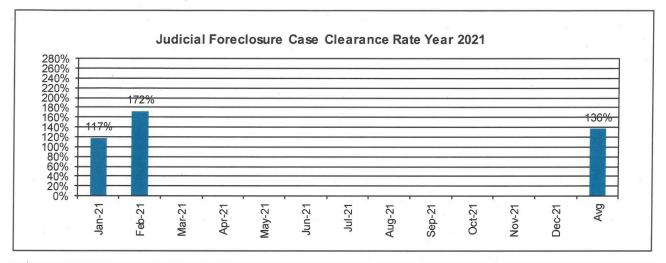
The following chart is a representation of the total number of pending Judicial Foreclosure cases by filing year expressed as a percentage on a specific date. The table below is the supporting data for this chart.

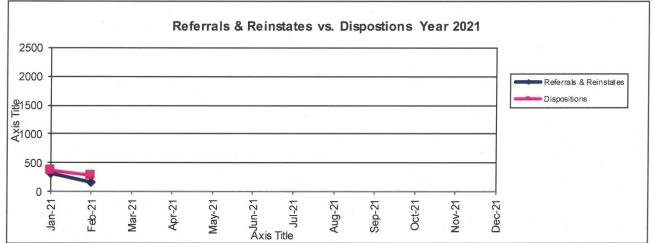


4	As of:	3/10/2021	% of Total
Year			
2011		0	0.00%
2012		1	0.03%
2013		2	0.05%
2014		4	0.11%
2015		6	0.16%
2016		9	0.24%
2017		15	0.40%
2018		58	1.55%
2019		631	16.84%
2020		2660	70.97%
2021		362	9.66%
Total		3748	100.00%

## Judicial Foreclosure Clearance Rate Year 2021

The Clearance Rate is the number of outgoing cases as a percentage of the number of incoming cases. Clearance rate measures whether the court is keeping up with its incoming caseload. If cases are not disposed in a timely manner, a backlog of cases awaiting disposition will grow. A Clearance Rate of 100% indicates that at least as many cases as have been filed, reopened, or reactivated in a period have been disposed.



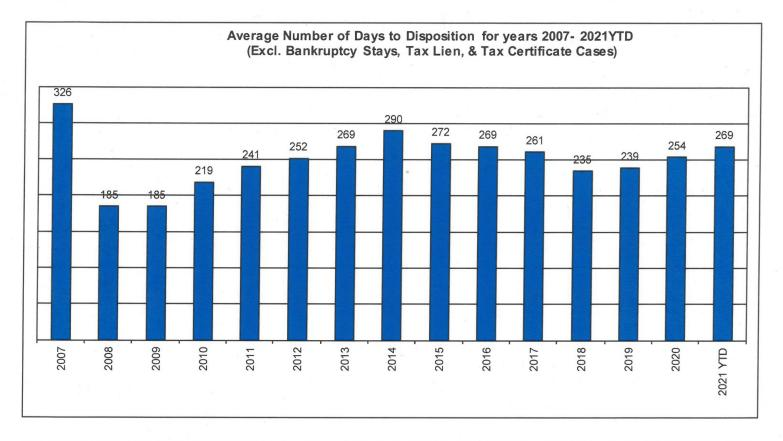


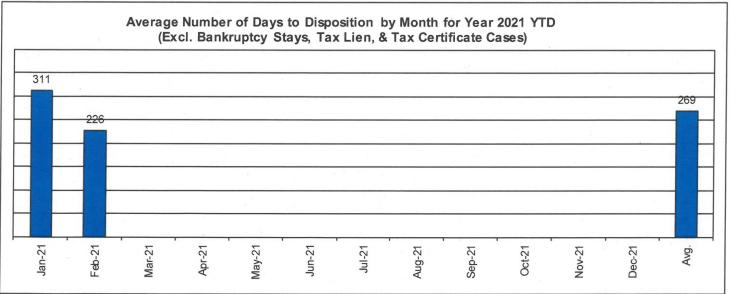
	<b>Referrals &amp;</b>		Clearance
5 U.	Reinstates	Dispositions	Rate
Jan-21	316	371	117%
Feb-21	167	288	172%
Mar-21			
Apr-21			
May-21	-		
Jun-21			
Jul-21			
Aug-21			
Sep-21		2	
Oct-21			
Nov-21			
Dec-21	a		
Avg	242	330	136%
Total	483	659	



#### Avg. Number of Days to Disp. (Excl. Bank. Stays & Tax Lien & Tax Cert.)

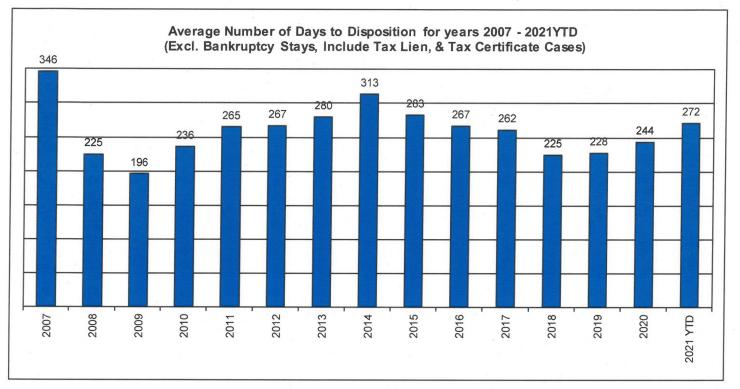
The average number of days to disposition is the number of days from filing to a final disposition entry being filed with the Clerk of Court. The data sample is based on all judicial foreclosure cases terminated by decree or dismissal (cases terminated by bankruptcy are not included) in a month. Each case is examined to determine the number of days between filing and termination with the periods that a case may have been in bankruptcy subtracted. Adding the total days of all of the cases minus bankruptcy periods and dividing by the total number of cases calculates the average. In the following chart, tax judicial foreclosure cases are excluded.

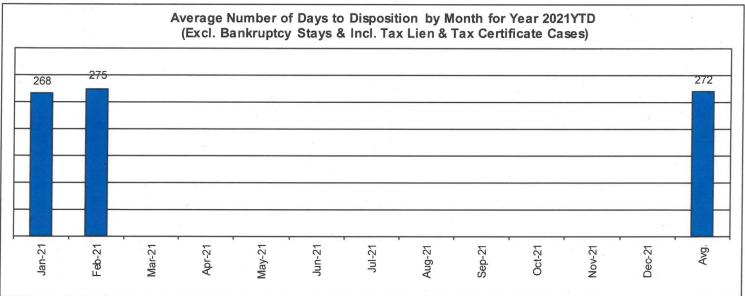




## Avg. Number of Days to Disp. (Excl. Bank. Stays & Incl. Tax Lien & Tax Cert.)

The average number of days to disposition is the number of days from filing to a final disposition entry being filed with the Clerk of Court. The data sample is based on all Judicial Foreclosure cases terminated by decree or dismissal (cases terminated by bankruptcy are not included) in a month. Each case is examined to determine the number of days between filing and termination with the periods that a case may have been in bankruptcy subtracted. Adding the total days of all of the cases minus bankruptcy periods and dividing by the total number of cases calculates the average. In the following chart, all types of Judicial Foreclosure cases are included.



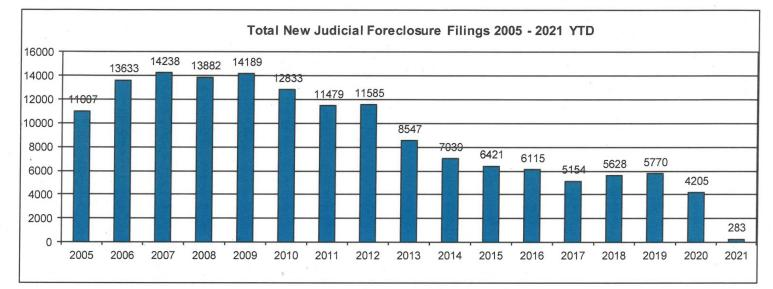




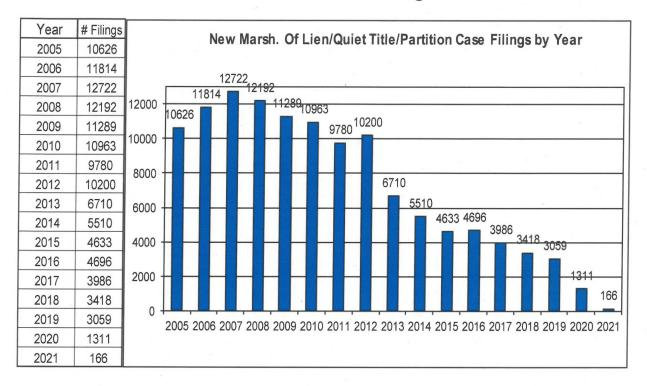
### **Total New Judicial Foreclosure Filings**

The following charts are provided as a historical view of new judicial foreclosure filings.

- 1. Total New Judicial Foreclosure Filings from 2000 2021 by year
- 2. Total New Marsh of Lien/Quiet Title/Partition Filings from 2005 2021 by month
- 3. Total New Tax Lien & Tax Certificate Filings for 2005 2021 by month
- 4. Total New Judicial Foreclosure Filings from 2005 2021 by month



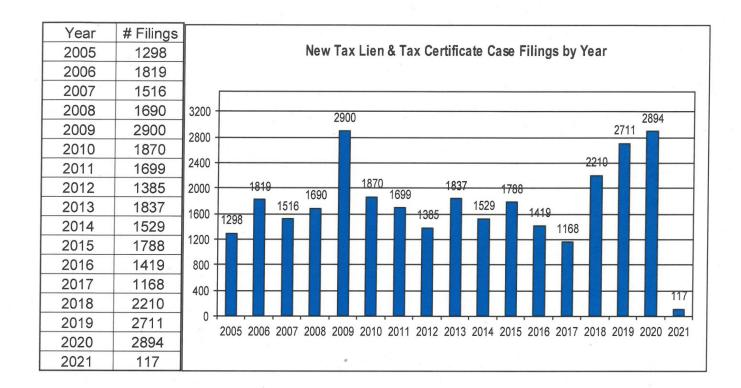
New Marsh of Lien/Quiet Title/Partition Case Filings for Years 2005 – 2021 YTD




### New Marsh of Lien/Quiet Title/Partition Case Filings by month for 2021 YTD

Month	# Filings	New Marsh. Of Lien/Quiet Title/Partition Case Filings by Month
Jan-21	77	for Year 2021
Feb-21	89	1000
Mar-21		
Apr-21		800
May-21		
Jun-21	4	600
Jul-21		
Aug-21		400
Sep-21		
Oct-21		200 77 89 83
Nov-21	2	
Dec-21		
Avg	83	Jan-21 Feb-21 Mar-21 Apr-21 May-21 Jun-21 Jul-21 Aug-21 Sep-21 Oct-21 Nov-21 Dec-21 Avg
Total	166	

New Tax Lien & Certificate Filings for Years 2005 – 2021 YTD



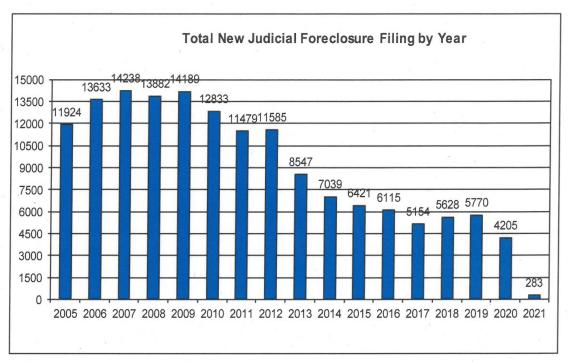
New Tax Lien & Certificate Filings by Month for Year 2021 YTD



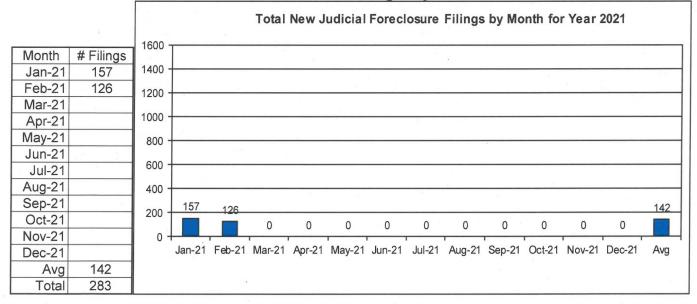


#### Total New Judicial Foreclosure Filings Years 2005 – 2021 YTD

Year	# Filings
2005	11924
2006	13633
2007	14238
2008	13882
2009	14189
2010	12833
2011	11479
2012	11585
2013	8547
2014	7039
2015	6421
2016	6115
2017	5154
2018	5628
2019	5770
2020	4205
2021YTD	283



#### Total New Judicial Foreclosure Filings by Month for Year 2021 YTD





### Magistrate's Monthly Reports

The Magistrates' Monthly Report consists of 5 reports. Below is a description of each.

#### Magistrate's Monthly Supplemental Journal Entry Report (R415)

Retrieves total number of supplemental entries and Decrees of Confirmation of Sheriff's sale created during a specific period. A supplemental entry is any journal created by a magistrate, which does not close out a case. For example, any magistrate's order (MG) setting a hearing, any journal entry (JE) ruling on a motion, journals confirming Sheriff's sales, etc.).

#### Magistrate's Full Disposition Count by Magistrate Report (R413)

Retrieves total number of cases disposed of during a specific period. The dispositions are grouped by Magistrate and then broken down by the type of disposition (i. e. Default, Dismissed with Prejudice, Dismissed without Prejudice, etc.) This report can be printed three different ways. Including tax cases (Full Dispositions), excluding tax cases (Non-Tax Dispositions), and Tax cases only (Tax Dispositions).

#### Magistrate's Monthly Cases Referred/Reinstated Report (R418)

Retrieves newly filed cases referred to the Magistrates Dept. and cases previously disposed by the Magistrates Dept. that are reinstated and re-referred to the magistrates. The cases are separated by Tax (filing code 1465; Tax Judicial Foreclosure & 1466; Tax Certificate Judicial Foreclosure) and Non-Tax (1460; Judicial Foreclosure Marsh. Of Lien, 1480; Partition, 1470; Quiet Title, misc. (i. e. 1391; Contract Other, etc.).

#### Magistrate's Monthly Hearing Totals Report (R3146)

Retrieves total number of hearings held during one month. The hearings are grouped by Magistrate and then broken down by what type hearing was held (i. e. Default, Pretrial, etc.).

#### Magistrate's Monthly Case Load Report (R3147)

Retrieves individual caseload totals for individual magistrates during a specific period. The cases are grouped by magistrate and then broken down by case type (i. e. tax judicial foreclosure, tax certificate judicial foreclosure and non-tax judicial foreclosure).

OFFICE OF THE MAGISTRATES MAGISTRATE'S MONTHLY SUPPLEMENTALS BY CASE REPORTING PERIOD: FEBRUARY 2021

PAGE: 1 CMSR415D

SUPPLEMENTALS
AUGUSTVN

AUGUSTYN			252
BAKER			0
BUCHA			220
DAY		*	255
DYKE			178
GONZALEZ			0
GOZELANCZYK			136
HEGYES			200
HIPPLEY			0
JACKSON			115
JACKSON			135
KLEIN			116
LUCAS			106
LUNSFORD			236
WEISS			0
UNACCOUNTED	FOR		0
	TOTAL		1949
CONFIRMATIONS			
	TOTAL		0

#### DATE: 03/10/2021 TIME: 9:47 AM

DATE: 03/10/2021

TIME: 9:50 AM

#### CUYAHOGA COUNTY COURT OF COMMON PLEAS OFFICE OF THE MAGISTRATES Full Disposition Count by Magistrate REPORTING PERIOD: FROM 02/01/2021 TO 02/28/2021

PAGE: 1 CMSR413

MagID	Dispose Type	Tax Cert.	Tax Treas.	Total
KCA	D I	^	-	
	Bank Def	0	1	2
	Dism	0	1	4
	Ref. Vacate	0	0	0
	Court Trial	ő	Ő	0
	Other	0	10	12
MAG'S 1	OTAL	1	12	<u>20</u>
SMB	Bank	0	0	0
	Def	1	0	3
	Dism	0	2	3
	Ref. Vacate	0	0	0
	<b>Court Trial</b>	0	0	4
	Other	0	11	13
MAG'S T	OTAL	1	13	<u>23</u>
CED				
	Bank	0	1	1
	Def Dism	2	0	5
	Dism Ref. Vacate	1	2 0	7 0
	Court Trial	0	0	2
	Other	0	10	12
MAG'S T		3	13	27
JTD				
0110	Bank	0	1	3
	Def	0	0	0
	Dism	1	5	10
	Ref. Vacate	0	0	0
	Court Trial	0	0	0
MACIST	Other	0 1	30 <b>36</b>	32
MAG'S T		1	30	<u>45</u>
BSG				
	Bank	0	0	0
	Def	1	0	1
	Dism	1	2	7
	Ref. Vacate	0	0 0	0
	Court Trial Other	0	11	15
MAG'S TO		2	13	<u>23</u>
DVU				
DKH	Bank	0	0	3
	Def	0	0	0
	Dism	0	3	7
	Ref. Vacate	0	0	0
	<b>Court Trial</b>	0	0	0
MAG'S TO	Other DTAL	0	3 6	3 <u>13</u>
ARJ	Doulz	0	1	2
	Bank Def	0 1	1 0	2 1
	Dism	1	2	8
	Ref. Vacate	0	0	0
	Court Trial	Ő	Ő	0
	Other	0	10	12
MAG'S TO	DTAL	2	13	<u>23</u>
JLJ		an a geographic data a ser face de carde e ser constan a		
JLJ	Bank	0	0	1
JLJ	Bank Def	0	0 0	1 3 3

Decrees	200
Defaults	27
Other	161
<b>Court Trial</b>	12
Dismissals	72
Bankruptcy	16
Ref. Vacated	0
Grand Total	288

DATE: 03/10/2021

TIME: 9:50 AM

#### CUYAHOGA COUNTY COURT OF COMMON PLEAS OFFICE OF THE MAGISTRATES Full Disposition Count by Magistrate REPORTING PERIOD: FROM 02/01/2021 TO 02/28/2021

MagID	Dispose Type	Tax Cert.	Tax Treas.	Total
	Ref. Vacate	0	0	0
	<b>Court Trial</b>	0	0	0
	Other	0	6	6
MAG'S 1	TOTAL	1	6	<u>13</u>
МК				
IVIA	Bank	0	0	0
	Def	1	Ő	4
	Dism	0	1	2
	Ref. Vacate	Ő	Ô	õ
	Court Trial	0	Õ	2
	Other	0	7	8
MAG'S T	OTAL	1	8	<u>16</u>
PL				
	Bank	0	1	3
	Def	1	0	3
	Dism	0	4	9
	Ref. Vacate	0	0	0
	<b>Court Trial</b>	0	0	3
	Other	0	25	28
MAG'S T	OTAL	1	30	<u>46</u>
GL				
	Bank	0	0	1
	Def	1	0	5
	Dism	2	2	12
	Ref. Vacate	0	0	0
	<b>Court Trial</b>	0	0	1
	Other	0	20	20
MAG'S T	OTAL	3	22	<u>39</u>

**DATE:** 03/10/2021 **TIME:** 09:50 AM

#### OFFICE OF THE MAGISTRATES MAGISTRATE'S MONTHLY REF/REIN CASES FROM 02/01/2021 TO 02/28/2021

**CMSR418** 

MAGISTRATE		NEW REFE	RRALS		REINSTATED				
	Tax Treas.	Tax Cert.	Non-Tax	Total	Tax Treas.	Tax Cert.	Non-Tax	Total	
AUGUSTYN/KEVIN/C	2	2	14	18	0	0	1	1	
BAKER/GAIL/D	0	0	0	0	1	0	0	1	
BUCHA/STEPHEN/M	1	2	7	10	0	0	1	1	
DAY/CHRISTOPHER/E	7	0	14	21	0	0	0	0	
DYKE/JOHN/T	4	0	8	12	1	0	0	1	
GOZELANCZYK/BRIAN/S	3	0	14	17	0	0	0	0	
HEGYES/DEAN/K	0	1	8	9	0	0	1	1	
JACKSON/AMY/R	2	0	14	16	0	0	0	0	
JACKSON/JIM/L	3	0	9	12	0	0	1	1	
KLEIN/MONICA/	1	1	10	12	1	0	0	1	
LUCAS/PAUL/	2	1	13	16	0	0	0	0	
LUNSFORD/GINA/	2	0	15	17	0	0	0	0	
TOTAL	27	7	126	160	3	0	4	7	
COMBINED TOTAL	167								

DATE: 03/10/2021 TIME: 09:51 AM

PAGE: 1 CMSR3146

OFFICE OF THE MAG MONTHLY H Reporting Period:	EARING	<b>FOTALS</b>
Monthly Hearing	Total	443

AUGUSTYN Default Hearings	0
Default Hearings Tax Hearings	0
Pretrials	36
TOTAL:	36
	50
BUCHA Default Hearings	0
Tax Hearings	0
Pretrials	46
TOTAL:	46
DAY	
Default Hearings	0
Tax Hearings	0
Pretrials	48
TOTAL:	48
DYKE	
Default Hearings	0
Tax Hearings	0
Pretrials	36
TOTAL:	36
GOZELANCZYK	
Default Hearings	0
Tax Hearings	0
Pretrials	27
TOTAL:	27
HEGYES	
Default Hearings	0
Tax Hearings	Ő
Pretrials	53
TOTAL:	53
JACKSON	
Default Hearings	0
Tax Hearings	0
Pretrials	43
TOTAL:	43
JACKSON	
Default Hearings	0
Tax Hearings	0
Pretrials	30
TOTAL:	30
KLEIN	
Default Hearings	0
Tax Hearings	0
Pretrials	41
TOTAL:	41
LUCAS	
Default Hearings	0
Tax Hearings	0
Pretrials	36

ø

DATE: 03/10/2021 TIME: 09:51 AM

#### **OFFICE OF THE MAGISTRATES** MAG MONTHLY HEARING TOTALS Reporting Period: February 2021

PAGE: 2 CMSR3146

		0		
TOTAL:	36	240	(M)	
LUNSFORD				
Default Hearings Tax Hearings	0			
Tax Hearings	0			
Pretrials	47			
TOTAL:	47			

CUYAHOGA COUNTY COURT OF COMMON PLEAS	S
---------------------------------------	---

DATE: 03/10/2021 TIME: 9:51 AM

#### Office of the Magistrates Magistrate's Monthly Case Load MONTH: FEBRUARY 2021

PAGE: 1 CMSR3147

Magistrate Name	Non Tax Total	Tax Cert.	Tax Treas.	Total Tax	Total Cases
AUGUSTYN	81	10	124	134	215
BAKER	2	0	0	0	2
BUCHA	103	9	157	166	269
DAY	110	15	143	158	268
DYKE	85	12	154	166	251
GOZELANCZYK	175	15	268	283	458
HEGYES	234	29	364	393	627
ACKSON	154	18	232	250	404
ACKSON	134	11	211	222	356
KLEIN	114	14	176	190	304
LUCAS	191	21	353	374	565
UNSFORD	148	7	201	208	356
VEISS	0	0	1	1	1

Non Tax Total: 1531

Cert.Tax Total: 161

Tax Treas. Total: 2384

Total Tax: 2545

Total Cases:

4076

#### Report CMSR1062 - Judicial Foreclosure Statistics by Judge

Report CMSR1062 provides a list of judicial foreclosure case activity for each Judge. The report identifies how many cases were pending at the beginning of the period. The new cases filed and cases that were transferred in or reactivated are added to the number pending at the beginning of the period. It then shows the type and number of terminations for the period. The total terminations are subtracted from the total pending which provides the pending at the end of the period.

#### Foreclosure Statistics by Judge

DATE: 03/10/2021 TIME: 09:45 AM

**Reporting Period:** February 2021

Judge								
AMBROSE, DICK						Total		
Pending at Beg of Period 76		New Cases Filed 7	Cases Tra	Cases Transferred In / Reactivated 0				
Terminations			0	D: .	01	T ( 1		
Bankruptcy 1	Default 2	RefVacated 0	Court Trial 0	Dismiss 1	Other 6	Total 10		
,				Total Pending at	End of Period	73		
BELL, RICHARD A								
Pending at Beg of Period 150		New Cases Filed 3	Cases Tra	nsferred In / Reactiv 1	vated	Total 154		
Terminations			G	D	0.1	T + 1		
Bankruptcy 1	Default 1	RefVacated 0	Court Trial 0	Dismiss 3	Other 12	Total 17		
				Total Pending at End of Period				
CALABRESE, DEENA R		New Course File I	С	Construction (Description		T-4-1		
Pending at Beg of Period 125		New Cases Filed 5	Cases Ira	nsferred In / Reactiv 0	ated	Total 130		
Terminations Bankruptcy	Default	RefVacated	Court Trial	Dismiss	Other	Total		
0	1	0	0	2	3	6		
				Total Pending at I	End of Period	124		
CLANCY, MAUREEN		New Cases Filed	Cases Tree	nsferred In / Reactiv		Total		
Pending at Beg of Period 95		New Cases Filed 2	Cases Irai	0	ateu	Total 97		
Terminations Bankruptcy	Default	RefVacated	Court Trial	Dismiss	Other	Total		
0	1	0	0	3	7	11		
				Total Pending at H	End of Period	86		
COLLIER-WILLIAMS, CASSANDRA		New Cases Filed	Cases Tree	nsferred In / Reactiv	atad	Total		
Pending at Beg of Period 115		New Cases Flied 4	Cases IIal	0	aleu	119		
Terminations Bankruptcy	Default	RefVacated	Court Trial	Dismiss	Other	Total		
0	0	0	0	1	4	5		
,				Total Pending at E	and of Period	114		
CORRIGAN, BRIAN J								
Pending at Beg of Period 124		New Cases Filed 5	Cases Tran	nsferred In / Reactive 0	ated	Total 129		
Terminations		5				129		
Bankruptcy 1	Default 2	RefVacated 0	Court Trial 0	Dismiss 3	Other 7	Total 13		
				Total Pending at E	nd of Period	116		
ORRIGAN, PETER J								
Pending at Beg of Period 90	1	New Cases Filed 2	Cases Tran	sferred In / Reactiva 0	ated	Total 92		
Terminations Bankruptcy	Default	RefVacated	Court Trial	Dismiss	Other	Total		
Bankrupicy 0	Default 0	0	Court That 0	Dismiss 1	10	11		
				Total Pending at E	nd of Period	81		

FUERST, NANCY A

Foreclosure Statistics by Judge

DATE: 03/10/2021 TIME: 09:45 AM

Reporting Period: February 2021

PAGE: 2 CMSR1062

Judge								
	at Beg of Period 94		New Cases Filed 3	Cases Tra	vated	Total 98		
Terminations	Bankruptcy 0		Bankruptcy		RefVacated 0	Court Trial 0	Other 2	Total 4
					Total Pending at I	End of Period	94	
GALL, STEVEN E Pending	at Beg of Period 130		New Cases Filed	Cases Tra	nsferred In / Reactiv	rated	Total 136	
Terminations	Bankruptcy	Default	RefVacated	Court Trial	Dismiss	Other	Total	
	1	1	0	0	1	5	8	
					Total Pending at I	End of Period	128	
GALLAGHER, HOLLIE L Pending at Beg of Period 87			New Cases Filed 4	Cases Tra	nsferred In / Reactiv 2	ated	Total 93	
Terminations	Bankruptcy 0	Default 1	RefVacated 0	Court Trial 0	Dismiss 3	Other 2	Total 6	
					Total Pending at E	End of Period	87	
GALLAGHER, KELLY ANN Pending at Beg of Period 144			New Cases Filed	Cases Tra	ated	Total 147		
Terminations	Bankruptcy 0	Default 0	RefVacated 0	Court Trial 0	Dismiss 3	Other 0	Total 3	
					Total Pending at E	nd of Period	144	
	ON M at Beg of Period 185	]	New Cases Filed 4	Cases Tra	nsferred In / Reactive 0	ated	Total 189	
Terminations	Bankruptcy 0	Default 1	RefVacated 0	Court Trial 0	Dismiss 4	Other 12	Total 17	
					Total Pending at E	nd of Period	172	
	at Beg of Period 122	1	New Cases Filed 6	Cases Trar	nted	Total 128		
Terminations	Bankruptcy 0	Default 0	RefVacated 0	Court Trial 0	Dismiss 0	Other 4	Total 4	
					Total Pending at E	nd of Period	124	
IAGAN, EMILY Pending	at Beg of Period 121	1	New Cases Filed	Cases Tran	sferred In / Reactiva	ted	Total 125	
Terminations	Bankruptcy 0	Default 1	RefVacated 0	Court Trial 0	Dismiss 0	Other 1	Total 2	
					Total Pending at En	nd of Period	123	

KILBANE, ASHLEY

#### Foreclosure Statistics by Judge

DATE: 03/10/2021 TIME: 09:45 AM

Reporting Period: February 2021

PAGE: 3 CMSR1062

Judge						
Pending at Beg of Period 111		New Cases Filed 5	Cases Tra	vated	Tota 116	
Terminations Bankruptcy 0	Default 0	RefVacated 0	Court Trial 0	Dismiss 1	Other 1	Tota 2
				Total Pending at l	End of Period	114
MATIA, DAVID T Pending at Beg of Period 155	1	New Cases Filed 0	Cases Tra	nsferred In / Reactiv 0	vated	Total 155
Terminations Bankruptcy 0	Default 1	RefVacated 0	Court Trial 0	Dismiss 1	Other 3	Total 5
				End of Period	150	
MCCORMICK, TIMOTHY Pending at Beg of Period 86 Terminations		New Cases Filed 7	Cases Tra	nsferred In / Reactiv 0	rated	Total 93
Bankruptcy 1	Default 2	RefVacated 0	Court Trial 0	Dismiss 1	Other 3	Total 7
				Total Pending at E	End of Period	86
MCDONNELL, NANCY R Pending at Beg of Period 130		New Cases Filed 6	Cases Trai	ated	Total 137	
Terminations Bankruptcy 0	Default 0	RefVacated 0	Court Trial 0	Dismiss 3	Other 3	Total 6
				Total Pending at E	End of Period	131
MCGINTY, WILLIAM T Pending at Beg of Period 125 Terminations		New Cases Filed 4	Cases Trar	ated	Total 130	
Bankruptcy 0	Default 1	RefVacated 0	Court Trial 0	Dismiss 5	Other 6	Total 12
				Total Pending at E	nd of Period	118
MIDAY, SHERRIE Pending at Beg of Period 110 Terminations		New Cases Filed 4	Cases Tran	ated	Total 114	
Bankruptcy 0	Default 0	RefVacated 0	Court Trial 0	Dismiss 2	Other 1	Total 3
				Total Pending at E	nd of Period	111
D'DONNELL, JOHN P Pending at Beg of Period 77		New Cases Filed 3	Cases Tran	sferred In / Reactiva 1	ated	Total 81
Terminations Bankruptcy 0	Default 2	RefVacated 0	Court Trial 0	Dismiss 3	Other 3	Total 8
				Total Pending at En	nd of Period	73

RUSSO, JOHN J

Foreclosure Statistics by Judge

DATE: 03/10/2021 TIME: 09:45 AM

Reporting Period: February 2021

Judge	4- 2-					
Pending at Beg of Period 94				Total 98		
Terminations						
Bankruptcy	Default 0	RefVacated 0	Court Trial 0	Dismiss 0	Other 3	Total 3
0	0	0	0	0	3	3
				Total Pending at	End of Period	95
RUSSO, JOSEPH D			C T	6 11 (D (	. 1	T. (. 1
Pending at Beg of Period		New Cases Filed 6	Cases Ira	nsferred In / Reactiv	vated	Total 117
Terminations						
Bankruptcy	Default	RefVacated	Court Trial	Dismiss	Other	Total
0	0	0	0	2	2	4
				Total Pending at	End of Period	113
RUSSO, MICHAEL J						
Pending at Beg of Period		New Cases Filed	Cases Trai	nsferred In / Reactiv	vated	Total
Terminations 116		1		0		117
Bankruptcy	Default	RefVacated	Court Trial	Dismiss	Other	Total
0	0	0	0	1	2	3
				Total Pending at End of Period		
RUSSO, NANCY MARGARET Pending at Beg of Period		New Cases Filed	Cases Trat	nsferred In / Reactiv	vated	Total
70		New Cases Filed	Cases IIa	1	ateu	74
Terminations						
Bankruptcy	Default	RefVacated	Court Trial	Dismiss	Other	Total
1	0	0	0	1	5	7
				Total Pending at I	End of Period	67
SAFFOLD, SHIRLEY STRICKLAND						
Pending at Beg of Period		New Cases Filed	Cases Tran	nsferred In / Reactiv	ated	Total
125		3		2		130
Terminations Bankruptcy	Default	RefVacated	Court Trial	Dismiss	Other	Total
3	Delault 0	0	0	3	2	8
			2	Total Pending at E	End of Period	122
ANTOLI, ANDREW J.						
Pending at Beg of Period		New Cases Filed	Cases Tran	sferred In / Reactiv	ated	Total
91		1		. 1		93
Terminations Bankruptcy	Default	RefVacated	Court Trial	Dismiss	Other	Total
Bankruptey 1	Default 0	0	Court Inal 0	Disiliss 2	6	10tai 9
		-				
				Total Pending at E	nd of Period	84
HAUGHNESSY, MICHAEL P						
Pending at Beg of Period		New Cases Filed	Cases Tran	sferred In / Reactive	ated	Total
Terminations 182		7		0		189
Bankruptcy	Default	RefVacated	Court Trial	Dismiss	Other	Total
1	1	0	0	3	9	14
				T	- 1 - CD - 1	100
				Total Pending at E	na of Period	175

SHEEHAN, BRENDAN J

Foreclosure Statistics by Judge

DATE: 03/10/2021 TIME: 09:45 AM

Reporting Period: February 2021

PAGE: 5 CMSR1062

					0			
Judge								
	Pending at Beg of Period 20		20		New Cases Filed 0	Cases Tra	vated	Tota 20
Terminations								
	Bankruptcy	Default	RefVacated	Court Trial	Dismiss	Other	Tota	
	0	2	0	0	0	2		
					Total Pending at I	End of Period	1	
SUTULA, JOHN D								
Pending at	Beg of Period		New Cases Filed	Cases Tra	nsferred In / Reactiv	ated	Tota	
	162		4		0		16	
Terminations	Dul		D GI / 1	0.0	D' '	0.1	<b>T</b> (	
	Bankruptcy 0	Default	RefVacated 0	Court Trial 0	Dismiss	Other 12	Tota 1:	
	0	1	0	0	2	12	1.	
					Total Pending at End of Period			
UTULA, KATHLEEN AN								
Pending at	Beg of Period		New Cases Filed	Cases Trai	nsferred In / Reactiv	ated	Tota	
The state of the s	100		4		1		10:	
Terminations	Devil	D-6-1	D 07 1	O (T 1	D' '	0.1	<b>T</b> (	
	Bankruptcy	Default 0	RefVacated 0	Court Trial 0	Dismiss 5	Other 13	Tota 19	
	1	0	0	0	3	15	1	
					Total Pending at E	ind of Period	86	
YNENBERG, JOAN								
Pending at	Beg of Period		New Cases Filed	Cases Trar	nsferred In / Reactive	ated	Tota	
	125		1		1		127	
Terminations	Donkruntov	Default	RefVacated	Court Trial	Diamica	Othor	Toto	
	Bankruptcy 0	Default 3	Rei vacated	Court Inal 0	Dismiss 2	Other 2	Tota	
	0	3	0	0	2	Z	/	
					Total Pending at E	nd of Period	120	
URNER, DEBORAH M								
Pending at 1	Beg of Period		New Cases Filed	Cases Tran	sferred In / Reactiva	ated	Total	
·	129		2		0		131	
Terminations	Doulimentory	Default	Deflerented	Court Trial	Dimin	Other	T- 4-1	
	Bankruptcy 2	Default 1	RefVacated 0	Court Trial 0	Dismiss 4	Other 6	Total 13	
	2	1	0	0	4	0	15	
					Total Pending at E	nd of Period	118	
ODREY, WILLIAM F. B.								
Pending at I	Beg of Period		New Cases Filed	Cases Tran	sferred In / Reactiva	ted	Total	
	184		4		1		189	
Terminations								
	Bankruptcy	Default	RefVacated	Court Trial	Dismiss	Other	Total	
	2	0	0	0	1	3	6	
					Total Pending at En	nd of Period	183	



# Monthly Summary

# MONTHLY SUMMARY February 2021

		1	OLCINI	ED		JU		ALS C(	OUR	Г	1	1	PEND	INC		1
NAME	PEND	CV CV	SIGNI CR	TOT	CV	CR	тот	CV		ΤΟΤ	DISP	CV	FR	CR	тот	+ -
Dick Ambrose	489	33	25	58	0	0	0	0	0	0	51	273	73	150	496	- 7
Richard A. Bell	589	33	39	72	0	0	. 0	1	1	2	78	268	135	180	583	+6
Deena R. Calabrese	498	36	27	63	0	0	0	0	0	0	68	228	124	141	493	+ 5
Maureen Clancy	416	38	31	69	0	0	0	0	0	0	61	225	86	113	424	- 8
Cassandra Collier-Willia	476	37	35	72	0	0	0	0	0	0	49	210	114	175	499	- 23
Brian J. Corrigan	675	35	21	56	0	0	0	0	0	0	34	446	115	136	697	- 22
Peter J. Corrigan	528	28	30	58	0	0	0	0	0	0	83	267	80	156	503	+ 25
Nancy A. Fuerst	450	32	29	61	0	0	0	0	0	0	44	256	94	117	467	- 17
Steven E. Gall	554	34	25	59	0	0	0	1	0	1	65	264	128	156	548	+ 6
Hollie L. Gallagher	429	38	32	70	0	0	0	0	0	0	45	250	87	117	454	- 25
Kelly A. Gallagher	516	36	26	62	0	0	0	0	0	0	45	239	144	150	533	- 17
Shannon M. Gallagher	542	33	27	60	0	0	0	0	0	0	75	232	172	123	527	+ 15
Daniel Gaul	507	36	24	60	0	0	0	0	0	0	39	224	124	180	528	- 21
Emily Hagan	508	33	30	63	0	0	0	0	0	0	51	220	122	178	520	- 12
Ashley Kilbane	527	35	23	58	0	0	0	0	0	0	55	256	112	162	530	- 3
David T. Matia	531	32	30	62	0	0	0	0	0	0	49	252	150	142	544	- 13
Timothy McCormick	489	37	27	64	0	0	0	0	0	0	58	307	86	102	495	- 6
Nancy R. McDonnell	405	35	26	61	0	0	0	0	0	0	36	216	131	83	430	- 25
William T. McGinty	563	35	29	64	0	0	0	0	1	1	82	281	116	148	545	+ 18
Sherrie Miday	525	34	44	78	0	0	0	0	0	0	58	266	111	168	545	- 20
John P. O'Donnell	464	33	27	60	0	0	0	0	2	2	53	247	73	151	471	- 7
John J. Russo	357	29	27	56	0	0	0	0	0	0	45	205	94	69	368	- 11
Joseph D. Russo	565	33	25	58	0	0	0	0	0	0	60	265	113	185	563	+ 2
Michael J. Russo	470	31	26	57	0	0	0	0	0	0	42	245	114	126	485	- 15
Nancy Margaret Russo	258	36	32	68	0	0	0	0	0	0	44	122	66	94	282	- 24
Shirley Strickland Saffold	552	35	26	61	0	0	0	0	0	0	43	289	118	163	570	- 18
Andrew J. Santoli	443	35	38	73	0	0	0	0	0	0	51	260	83	122	465	- 22
Michael P. Shaughnessy	547	34	23	57	0	0	0	0	0	0	69	240	174	121	535	+ 12
Brendan J. Sheehan	93	7	6	13	0	0	0	0	0	0	11	66	15	14	95	- 2
John D. Sutula	716	33	31	64	0	0	0	0	0	0	61	322	150	247	719	- 3
Kathleen Ann Sutula	491	33	24	57	0	1	1	0	1	1	83	230	86	149	465	+ 26
Joan Synenberg	512	34	28	62	0	0	0	0	0	0	48	283	119	124	526	- 14
Deborah M. Turner	568	34	26	60	0	0	0	0	0	0	61	276	117	174	567	+ 1
William F.B. Vodrey	600	34	26	60	0	0	0	0	0	0	45	251	182	182	615	- 15
TOTALS	16853	1131	945	2076	0	1	1	2	5	7	1842	8481	3808	4798	17087	- 234



# Year to Date Summary

# SUMMARY FOR THE COURT January - February 2021

\_\_\_\_

	TRIALS ASSIGNED JURY COURT PENDING															
	DEMD	ASSIGNED			CIV					DICD	PENDING CV FR CR TOT			+		
NAME	PEND	CV	CR	ΤΟΤ	CV	CR	ΤΟΤ	CV		and the second	DISP	CV	FR	CR	and the second	
Dick Ambrose	484	68	61	129	0	0	0	0	0	0	117	273	73	150	496	- 12
Richard A. Bell	612	68	68	136	0	0	0	1	1	2	165	268	135	180	583	+ 29
Deena R. Calabrese	477	70	57	127	0	0	0	0	0	0	111	228	124	141	493	- 16
Maureen Clancy	417	70	61	131	0	0	0	0	0	0	124	225	86	113	424	- 7
Cassandra Collier-Willia	483	71	67	138	0	0	0	0	0	0	122	210	114	175	499	- 16
Brian J. Corrigan	663	69	47	116	0	0	0	0	1	1	82	446	115	136	697	- 34
Peter J. Corrigan	522	64	54	118	0	0	0	0	0	0	137	267	80	156	503	+ 19
Nancy A. Fuerst	451	68	49	117	0	0	0	0	0	0	101	256	94	117	467	- 16
Steven E. Gall	574	74	45	119	0	0	0	1	0	1	145	264	128	156	548	+ 26
Hollie L. Gallagher	427	71	60	131	0	0	0	0	0	0	104	250	87	117	454	- 27
Kelly A. Gallagher	522	69	55	124	0	0	0	0	0	0	113	239	144	150	533	- 11
Shannon M. Gallagher	548	69	56	125	0	0	0	0	0	0	146	232	172	123	527	+ 21
Daniel Gaul	493	69	57	126	0	0	0	0	0	0	91	224	124	180	528	- 35
Emily Hagan	491	71	56	127	0	0	0	0	0	0	98	220	122	178	520	- 29
Ashley Kilbane	506	66	53	119	0	0	0	0	0	0	95	256	112	162	530	- 24
David T. Matia	535	64	58	122	0	0	0	0	0	0	113	252	150	142	544	- 9
Timothy McCormick	485	71	50	121	0	0	0	0	2	2	111	307	86	102	495	- 10
Nancy R. McDonnell	411	55	40	95	0	0	0	0	0	0	76	216	131	83	430	- 19
William T. McGinty	567	69	55	124	0	0	0	0	1	1	146	281	116	148	545	+ 22
Sherrie Miday	516	72	75	147	0	0	0	0	0	0	118	266	111	168	545	- 29
John P. O'Donnell	471	70	49	119	0	0	0	0	2	2	119	247	73	151	471	0
John J. Russo	355	66	50	116	0	0	0	0	0	0	103	205	94	69	368	- 13
Joseph D. Russo	568	69	47	116	0	0	0	0	0	0	121	265	113	185	563	+ 5
Michael J. Russo	467	63	49	112	0	0	0	0	0	0	94	245	114	126	485	- 18
Nancy Margaret Russo	258	72	50	122	0	0	0	0	0	0	98	122	66	94	282	- 24
Shirley Strickland Saffold	535	73	50	123	0	0	0	0	0	0	88	289	118	163	570	- 35
Andrew J. Santoli	465	65	71	136	0	0	0	0	0	0	136	260	83	122	465	0
Michael P. Shaughnessy	540	67	60	127	0	0	0	0	0	0	132	240	174	121	535	+ 5
Brendan J. Sheehan	98	14	10	24	0	0	0	0	0	0	27	66	15	14	95	+ 3
John D. Sutula	700	66	71	137	0	0	0	0	0	0	118	322	150	247	719	- 19
Kathleen Ann Sutula	494	74	49	123	0	1	1	0	1	1	152	230	86	149	465	+ 29
Joan Synenberg	482	66	58	124	0	0	0	0	0	0	80	283	119	124	526	- 44
Deborah M. Turner	553	68	81	149	0	0	0	0	0	0	135	276	117	174	567	- 14
William F.B. Vodrey	582	68	46	114	0	0	0	1	0	1	81	251	182	182	615	- 33
TOTALS	16752	2269	1865	4134	0	1	1		8		3799		3808	1700	17087	
		2209		-1104		1		3		11		8481		4798		- 335



# **Corrections/Adjustments**