

Statistics Report March 2021

Brendan J. Sheehan Administrative and Presiding Judge

TABLE OF CONTENTS

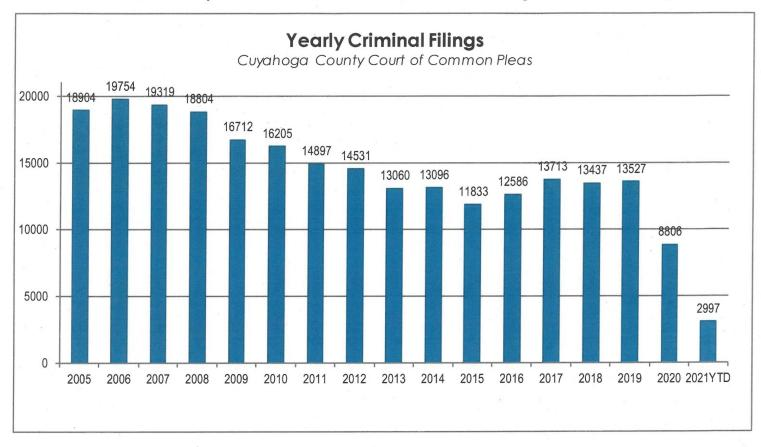
Criminal Statistics

Newly Filed, Re-Activated and Transferred in Cases	4
Yearly Criminal Terminations	
Pending Criminal Cases End of Period	6
Clearance Rate	7
Arrest to Disposition Timeline	
Average Arrest to Disposition Timeline (Jail Cases)	9
Average Arrest to Disposition Timeline (Non-Jail Cases)	10
Average Arrest to Disposition Timeline (Jail and Non-Jail Cases)	11
Yearly Average Arrest to Disposition Timeline	12
Indictments and Informations Filed With the Clerk of Courts	
Bail Case Arraignment Activity	14
Overall Arraignment Statistics	15
Foreclosure Statistics	
Total Pending Judicial Foreclosure Cases Referred to Magistrates	17
Total Pending Tax Lien & Certificate Cases Referred to Magistrates	
Percentage of Pending Judicial Foreclosure Cases By Filing Year	
Judicial Foreclosure Clearance Rate Year 2021	20
Avg. Number of Days to Disp. (Excl. Bank. Stays & Tax Lien & Tax Cert.)	21
Avg. Number of Days to Disp. (Excl. Bank. Stays & Incl. Tax Lien & Tax Cert.)	22
Total New Judicial Foreclosure Filings	
New Marsh of Lien/Quiet Title/Partition Case Filings for Years 2005 – 2021 YTD	24
New Marsh of Lien/Quiet Title/Partition Case Filings by month for 2021 YTD	24
New Tax Lien & Certificate Filings for Years 2005 – 2021 YTD	25
New Tax Lien & Certificate Filings by Month for Year 2021 YTD	25
Total New Judicial Foreclosure Filings Years 2005 – 2021 YTD	
Total New Judicial Foreclosure Filings by Month for Year 2021 YTD	26
Magistrate's Monthly Reports	27
Report CMSR1062 - Judicial Foreclosure Statistics by Judge	35
Monthly Summary	41
Year to Date Summary	43
Corrections/Adjustments	45

Criminal Case Statistics

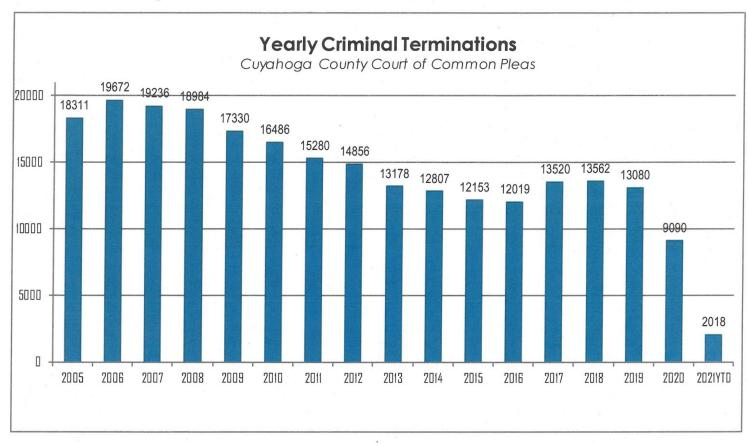
Newly Filed, Re-Activated and Transferred in Cases

The following chart is a representation of all filed cases in Cuyahoga County Court of Common Pleas from 2005 – March 2021. Newly filed cases are defined as having been arraigned and assigned to a Judge. Re-activated cases are defined as cases where a defendant was unavailable for trial and has now become ready to proceed. Transferred cases are defined as cases moved from one judge's docket to another. This could be due to re-assignment to a Mental Health Judge or after additional information indicates that by Court rule, the case should have been assigned to another Judge.



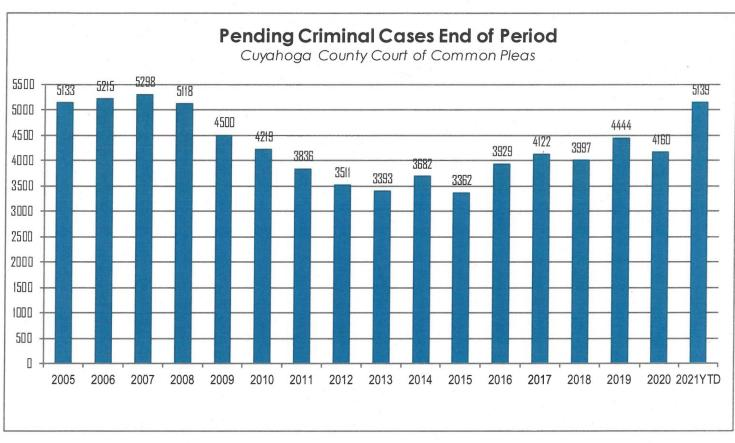
Yearly Criminal Terminations

The following chart represents cases that have been terminated by the court from 2005 – March 2021. These cases have been terminated either by trial; plea, dismissal or a defendant is unavailable for trial or sentencing.



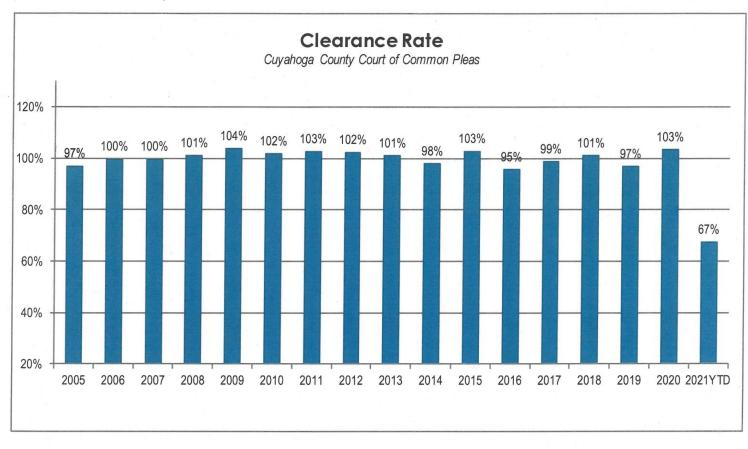
Pending Criminal Cases End of Period

The following chart represents the total number of cases pending at the end of the reporting period from 2005 – March 2021. Pending criminal cases at the end of the period is determined by adding the total number of pending cases at the beginning of the reporting period, and all newly filed, reactivated and transferred in cases. The total number of cases terminated in the period is subtracted from the sum total pending at the beginning of the period to give the value pending at the end of the period.



Clearance Rate

The Clearance Rate is the total number of outgoing cases as a percentage of the number of incoming cases. Clearance rate measures whether the court is keeping up with its incoming caseload. If cases are not disposed in a timely manner, a backlog of cases awaiting disposition will grow. A Clearance Rate of 100% indicates that at least as many cases have been filed, reopened, or reactivated in a period have been disposed.



Arrest to Disposition Timeline

Arrest to disposition timeline is a method to measure how felony cases flow through the Cuyahoga County Criminal Justice System. By capturing how long a case takes to move from stage to stage, we can examine where problems may exist and where potential improvements in case processing can be made.

The source data was extracted from the Cuyahoga County Court of Common Pleas Case Management System. The overall population of sample data was based on cases terminated in a given month excluding cases that have gone through diversion programs. A case is defined as a defendant and all charges involved in a single incident. The period for the extracted data is from March 2021.

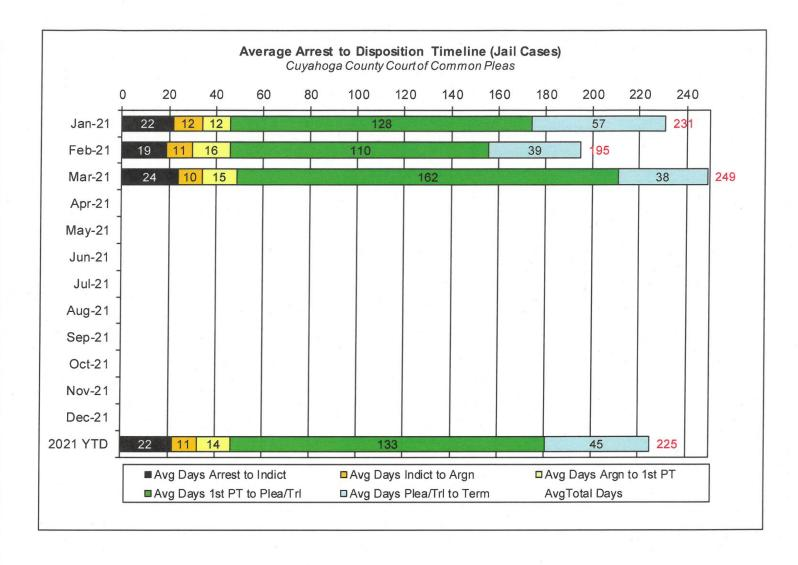
The stages examined were:

Arrest to Indictment
Indictment to Arraignment
Arraignment to 1st Pre-Trial
1st Pre-Trial to Plea/Trial
Plea/Trial to Termination

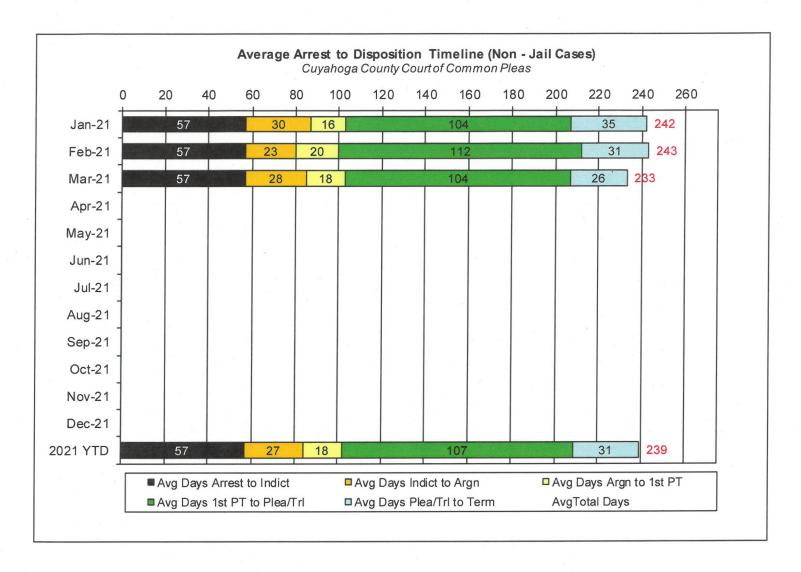
Due to the fact that each case may or may not have all of the stage date elements, a method to arrive at stage averages was applied. For a case to be included in the average for a stage there would need to be both dates for the given stage. A case would be included in the Arrest to Indictment stage if both arrest date and indictment date were available. This method was applied to each of the five stages. Next we calculated the total number of cases that met the date criteria for each of the ranges and also the total number of days between each date. To arrive at an average, the total number of days for each case in each range was calculated and divided by the total number of cases that met the date criteria. If a case had a time period or periods where the defendant was capiased or referred to the Psych Clinic, that amount of time was subtracted from the appropriate range. For re-indicted cases, the original arrest date is used.

The following three charts are for Jail, Non-Jail and combined Jail and Non-Jail cases. Jail and Non-Jail cases are defined by the posting of bond prior to plea or trial.

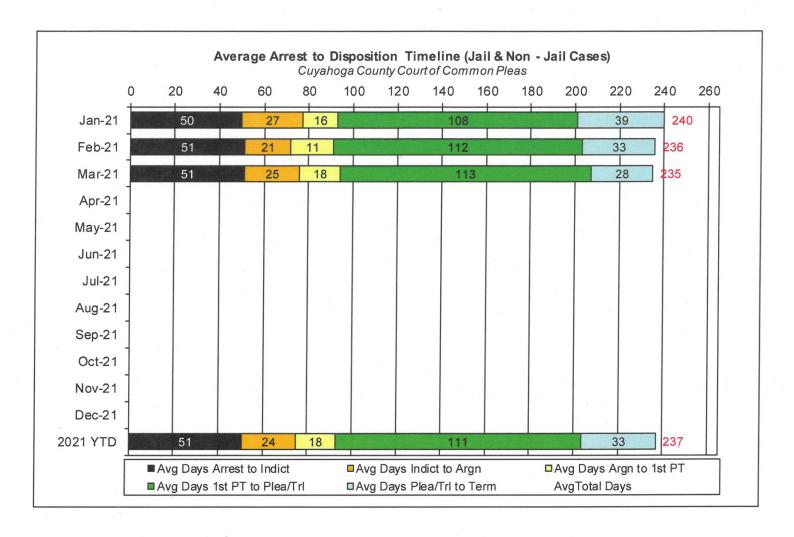
Average Arrest to Disposition Timeline (Jail Cases)



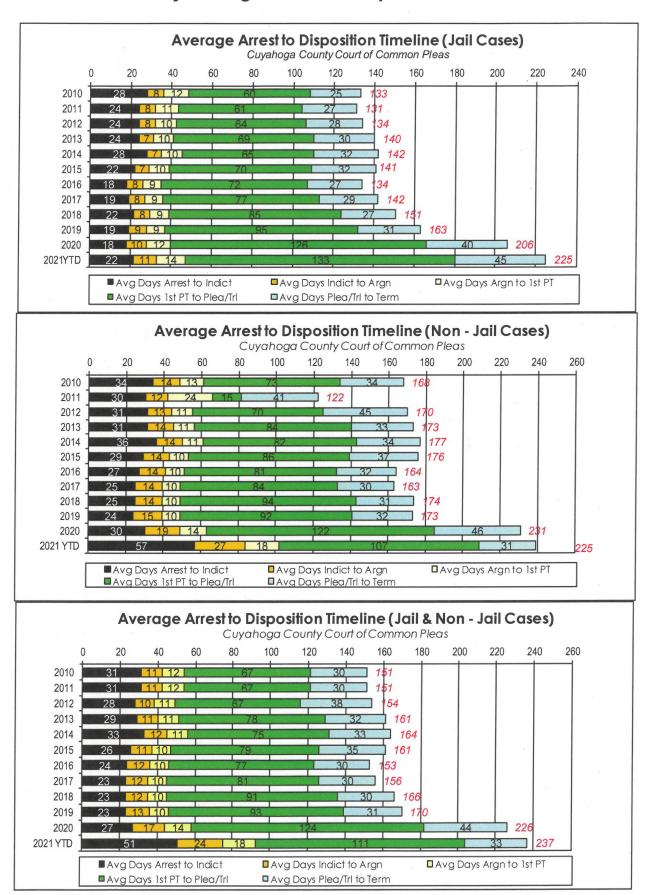
Average Arrest to Disposition Timeline (Non-Jail Cases)



Average Arrest to Disposition Timeline (Jail and Non-Jail Cases)

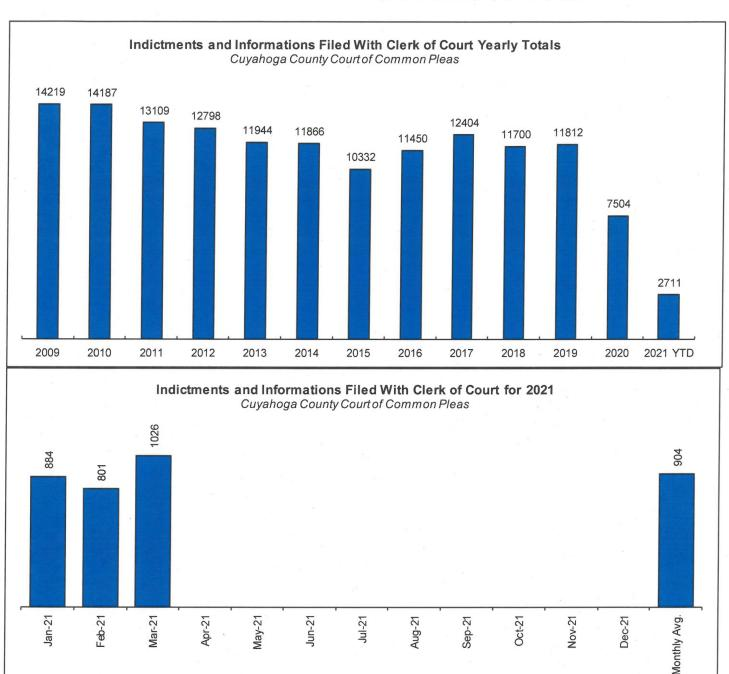


Yearly Average Arrest to Disposition Timeline



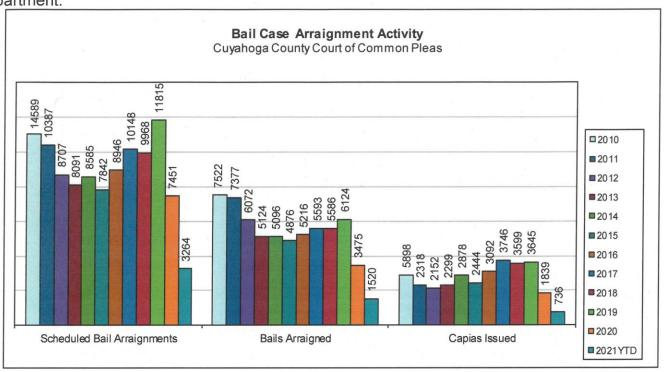
Indictments and Informations Filed With the Clerk of Courts

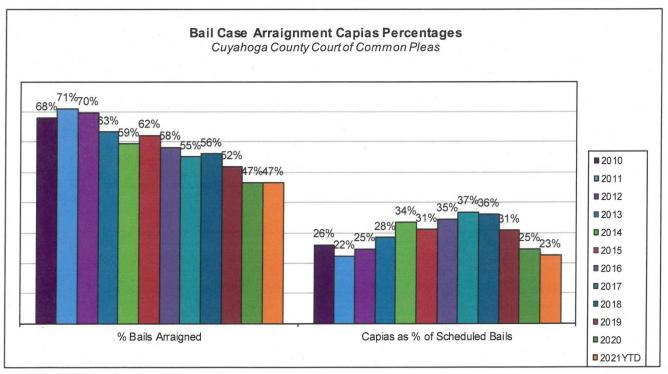
The following charts are reflective of Indictments and Informations filed with the Criminal Clerk of Courts from 2000. The source for this information was the Criminal Clerk's Office.



Bail Case Arraignment Activity

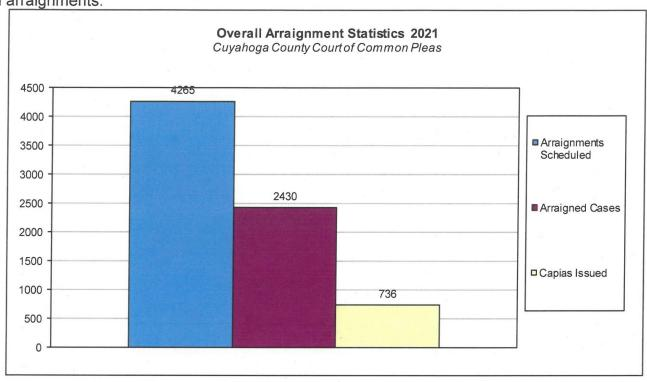
The following charts are reflective of arraignment activity where the defendant was not incarcerated at the time of arraignment. The source for this information was the Criminal Records Department.

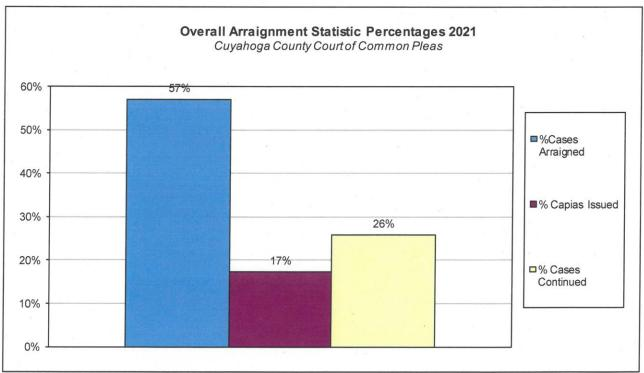




Overall Arraignment Statistics

The arraignment statistics were provided by the Criminal Records Department. They are provided to give a representation of arraignment activity in the Court in 2021. These statistics include jail and non – jail arraignments.






Judicial Foreclosure Statistics

¹ For clarification purposes, Foreclosure cases in this report are identified as Judicial Foreclosure filings (filing codes 1460 (Foreclosure Marsh. Of Lien), 1465(Tax Lien), 1466 (Tax Certificate), 1470 (Quiet Title), and 1480 (Partition)). These cases are different from Board of Revision Foreclosures, which are not reported here.

Total Pending Judicial Foreclosure Cases Referred to Magistrates


The following chart is a display of the total number of pending Judicial Foreclosure cases referred to the Magistrates on specific dates. The table below shows the number of these cases pending from each year since 2005.



	As of:	2/10/2021	3/10/2021	4/13/2021						9. ⁵² 38.
Year								N		
2011		0	0	0						
2012		1	1	1						
2013		2	2	2						
2014		3	4	4						
2015		6	6	7						
2016		10	9	8	•			19		
2017		16	15	15	1					
2018		60	58	50			-	et.		
2019		721	631	577						
2020		2911	2660	2342		la la			FI .	
2021		212	362	569						-
Total		3942	3748	3575						

Total Pending Tax Lien & Certificate Cases Referred to Magistrates

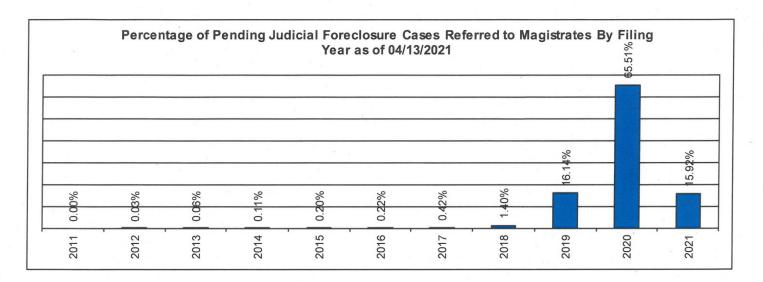
The following chart is a display of the number of pending tax Judicial Foreclosure cases referred to the Magistrates on specific dates. The table below shows the number of pending tax Judicial Foreclosure cases in each year since 2005.



	As of:	2/10/2021	3/10/2021	4/13/2021					*		
Year											
2010		1	1	1							
2011		0	0	0							
2012		1	1	1							
2013		2	2	2							
2014		0	1	1				t .			
2015		5	5	6							
2016		3	3	3							
2017	10.0	2	2	2			-				
2018		16	13	9							
2019		249	183	157							
2020		2183	2007	1784					6		
2021		83	160	302		1					
Total		2545	2378	2268							

Percentage of Pending Judicial Foreclosure Cases By Filing Year

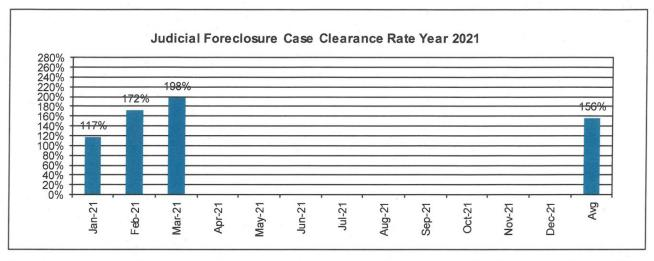
The following chart is a representation of the total number of pending Judicial Foreclosure cases by filing year expressed as a percentage on a specific date. The table below is the supporting data for this chart.




	As of:	4/13/2021	% of Total
Year	13%		
2011		0	0.00%
2012		1	0.03%
2013		2	0.06%
2014		4	0.11%
2015		7	0.20%
2016		8	0.22%
2017		15	0.42%
2018		50	1.40%
2019		577	16.14%
2020		2342	65.51%
2021		569	15.92%
Total		3575	100.00%

Judicial Foreclosure Clearance Rate Year 2021

The Clearance Rate is the number of outgoing cases as a percentage of the number of incoming cases. Clearance rate measures whether the court is keeping up with its incoming caseload. If cases are not disposed in a timely manner, a backlog of cases awaiting disposition will grow. A Clearance Rate of 100% indicates that at least as many cases as have been filed, reopened, or reactivated in a period have been disposed.

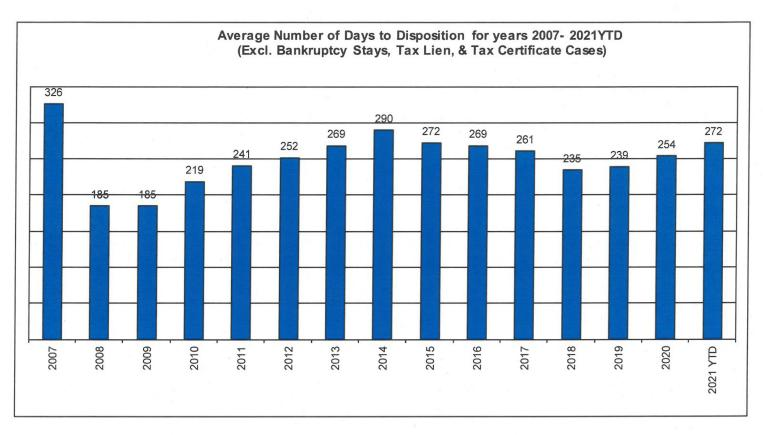


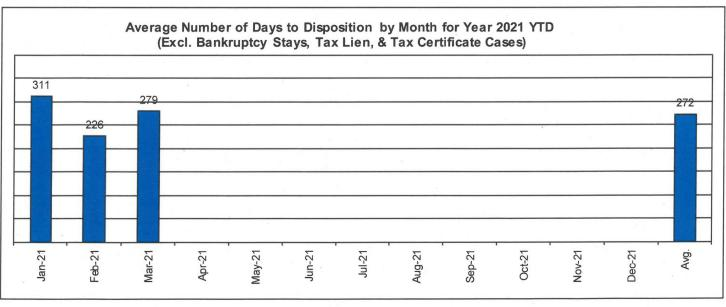


	Referrals &		Clearance
	Reinstates	Dispositions	Rate
Jan-21	316	371	117%
Feb-21	167	288	172%
Mar-21	234	463	198%
Apr-21			
May-21			8.
Jun-21	the second	Wo is	
Jul-21	-		
Aug-21			
Sep-21			
Oct-21			
Nov-21			
Dec-21			
Avg	239	374	156%
Total	717	1122	

Avg. Number of Days to Disp. (Excl. Bank. Stays & Tax Lien & Tax Cert.)

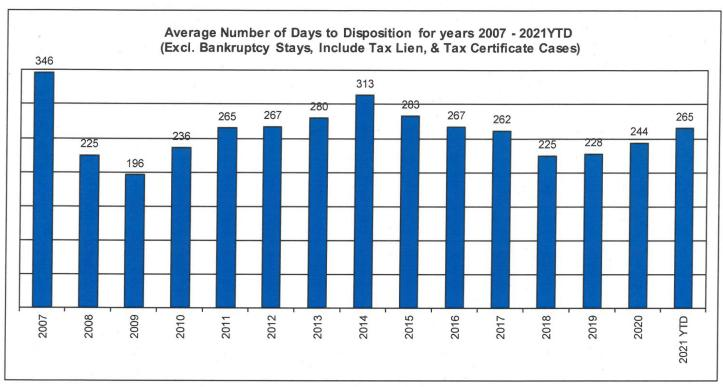
The average number of days to disposition is the number of days from filing to a final disposition entry being filed with the Clerk of Court. The data sample is based on all judicial foreclosure cases terminated by decree or dismissal (cases terminated by bankruptcy are not included) in a month. Each case is examined to determine the number of days between filing and termination with the periods that a case may have been in bankruptcy subtracted. Adding the total days of all of the cases minus bankruptcy periods and dividing by the total number of cases calculates the average. In the following chart, tax judicial foreclosure cases are excluded.

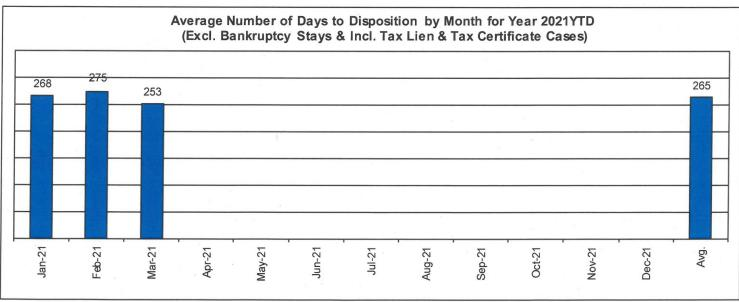




Avg. Number of Days to Disp. (Excl. Bank. Stays & Incl. Tax Lien & Tax Cert.)

The average number of days to disposition is the number of days from filing to a final disposition entry being filed with the Clerk of Court. The data sample is based on all Judicial Foreclosure cases terminated by decree or dismissal (cases terminated by bankruptcy are not included) in a month. Each case is examined to determine the number of days between filing and termination with the periods that a case may have been in bankruptcy subtracted. Adding the total days of all of the cases minus bankruptcy periods and dividing by the total number of cases calculates the average. In the following chart, all types of Judicial Foreclosure cases are included.

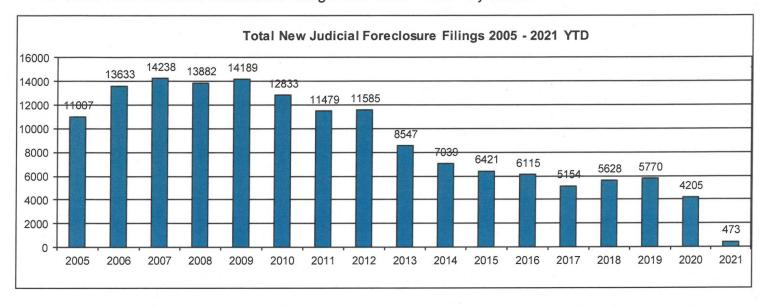




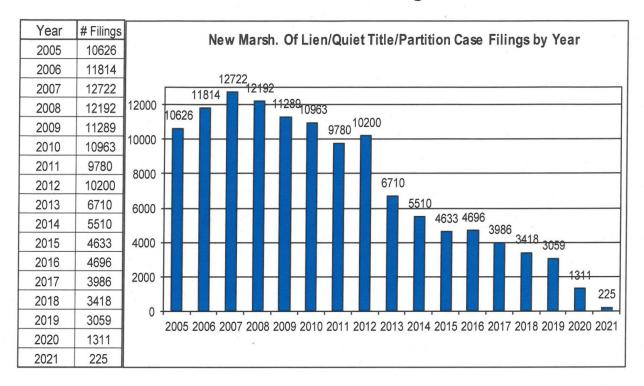
Total New Judicial Foreclosure Filings

The following charts are provided as a historical view of new judicial foreclosure filings.

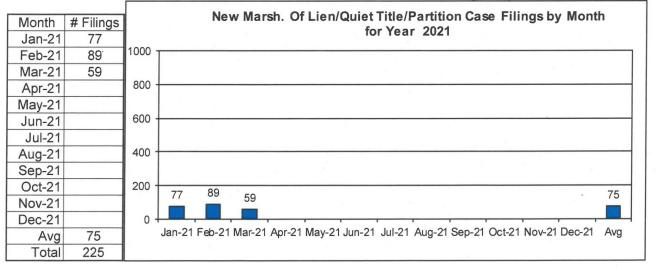
- 1. Total New Judicial Foreclosure Filings from 2000 2021 by year
- 2. Total New Marsh of Lien/Quiet Title/Partition Filings from 2005 2021 by month
- 3. Total New Tax Lien & Tax Certificate Filings for 2005 2021 by month
- 4. Total New Judicial Foreclosure Filings from 2005 2021 by month



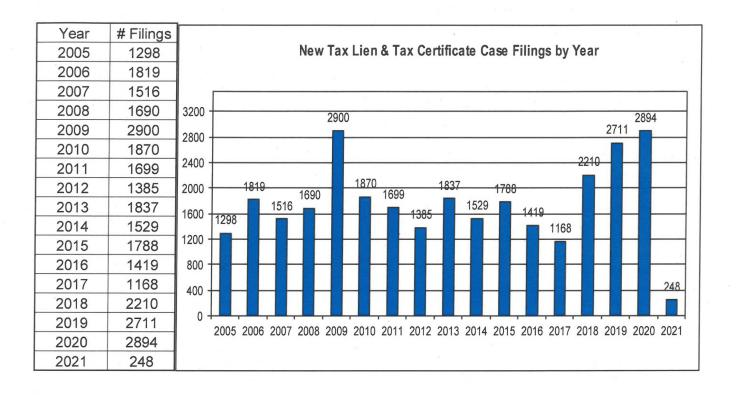
New Marsh of Lien/Quiet Title/Partition Case Filings for Years 2005 - 2021 YTD



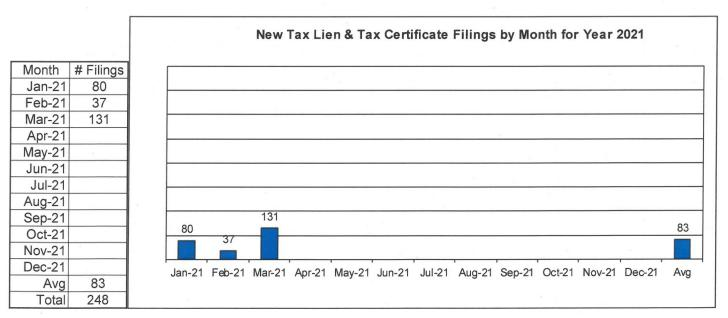
New Marsh of Lien/Quiet Title/Partition Case Filings by month for 2021 YTD



New Tax Lien & Certificate Filings for Years 2005 - 2021 YTD

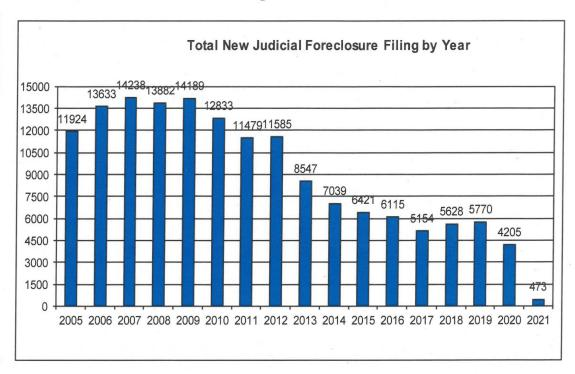


New Tax Lien & Certificate Filings by Month for Year 2021 YTD

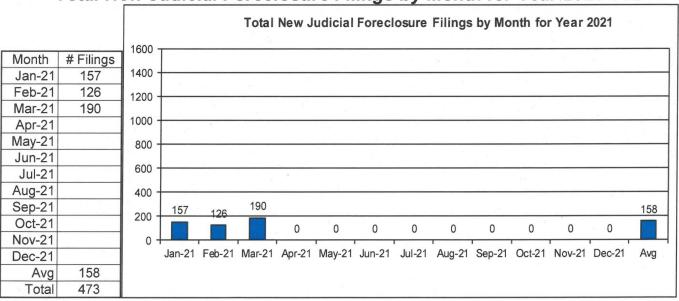


Total New Judicial Foreclosure Filings Years 2005 – 2021 YTD

Year	# Filings
2005	11924
2006	13633
2007	14238
2008	13882
2009	14189
2010	12833
2011	11479
2012	11585
2013	8547
2014	7039
2015	6421
2016	6115
2017	5154
2018	5628
2019	5770
2020	4205
2021YTD	473



Total New Judicial Foreclosure Filings by Month for Year 2021 YTD



Magistrate's Monthly Reports

The Magistrates' Monthly Report consists of 5 reports. Below is a description of each.

Magistrate's Monthly Supplemental Journal Entry Report (R415)

Retrieves total number of supplemental entries and Decrees of Confirmation of Sheriff's sale created during a specific period. A supplemental entry is any journal created by a magistrate, which does not close out a case. For example, any magistrate's order (MG) setting a hearing, any journal entry (JE) ruling on a motion, journals confirming Sheriff's sales, etc.).

Magistrate's Full Disposition Count by Magistrate Report (R413)

Retrieves total number of cases disposed of during a specific period. The dispositions are grouped by Magistrate and then broken down by the type of disposition (i. e. Default, Dismissed with Prejudice, Dismissed without Prejudice, etc.) This report can be printed three different ways. Including tax cases (Full Dispositions), excluding tax cases (Non-Tax Dispositions), and Tax cases only (Tax Dispositions).

Magistrate's Monthly Cases Referred/Reinstated Report (R418)

Retrieves newly filed cases referred to the Magistrates Dept. and cases previously disposed by the Magistrates Dept. that are reinstated and re-referred to the magistrates. The cases are separated by Tax (filing code 1465; Tax Judicial Foreclosure & 1466; Tax Certificate Judicial Foreclosure) and Non-Tax (1460; Judicial Foreclosure Marsh. Of Lien, 1480; Partition, 1470; Quiet Title, misc. (i. e. 1391; Contract Other, etc.).

Magistrate's Monthly Hearing Totals Report (R3146)

Retrieves total number of hearings held during one month. The hearings are grouped by Magistrate and then broken down by what type hearing was held (i. e. Default, Pretrial, etc.).

Magistrate's Monthly Case Load Report (R3147)

Retrieves individual caseload totals for individual magistrates during a specific period. The cases are grouped by magistrate and then broken down by case type (i. e. tax judicial foreclosure, tax certificate judicial foreclosure and non-tax judicial foreclosure).

DATE: 04/12/2021 TIME: 3:57 PM OFFICE OF THE MAGISTRATES
MAGISTRATE'S MONTHLY SUPPLEMENTALS BY CASE
REPORTING PERIOD: MARCH 2021

PAGE: 1 CMSR415D

SUPPLEMENTALS	
AUGUSTYN	180
BAKER	0
BUCHA	338
DAY	276
DYKE	219
GONZALEZ	0
GOZELANCZYK	314
HEGYES	200
HIPPLEY	0
JACKSON	307
JACKSON	135
KLEIN	129
LUCAS	142
LUNSFORD	182
WEISS	0
UNACCOUNTED FOR	0
TOTAL	2422
CONFIRMATIONS	
TOTAL	0

CUYAHOGA COUNTY COURT OF COMMON PLEAS OFFICE OF THE MAGISTRATES

Full Disposition Count by Magistrate
REPORTING PERIOD: FROM 03/01/2021 TO 03/31/2021

Decrees
Defaults
Other
Court Trial

Dismissals
Bankruptcy

Ref. Vacated

Grand Total

12

0

463

PAGE: 1 CMSR413

KCA Bank	MagID	Dispose Type	Tax Cert.	Tax Treas.	Total
Def 1	KCA				
Dism					
Ref. Vacate					
Court Trial					
Other					
MAG'S TOTAL					
SMB Bank	MACICI				
Bank	MAGS	TOTAL	1	10	27
Bank	SMB				
Def		Bank	0	2	3
Ref. Vacate			0		
Court Tirial			_		
Other 1 20 27			-		
MAG'S TOTAL 2 24 56					
CED Bank					
Bank	MAG'S 1	OTAL	2	24	<u>56</u>
Def 2 0 11 Dism	CED				
Dism 1		Bank	0	0	0
Ref. Vacate		Def	2	0	11
Court Trial O			1	0	6
Other MAG'S TOTAL 0 45 49 MAG'S TOTAL 3 45 66 JTD Bank 0 0 0 0 Def 2 0 11 5 8 Ref. Vacate 0					
MAG'S TOTAL 3 45 66					
Sank 0 0 0 0 0 0 0 0 0					
Bank	MAG'S 1	OTAL	3	45	<u>66</u>
Def 2	JTD				
Dism 1 5 8 Ref. Vacate 0 0 0 Court Trial 0 0 0 Other 0 18 20 MAG'S TOTAL 3 23 39 BSG		Bank	0	0	0
Ref. Vacate		Def	2	0	11
Court Trial O		Dism	1	5	8
Other MAG'S TOTAL 0 18 20 MAG'S TOTAL 3 23 39 BSG Bank 0 0 0 Def 0 0 4 Dism 2 4 14 Ref. Vacate 0 0 0 Court Trial 0 0 2 Other 1 22 25 MAG'S TOTAL 3 26 45 DKH Bank O 1 1 3 Pef 0 0 0 0 0 0 0 0 0 0 0 0 0 0 0 0 0 0 0		Ref. Vacate	0	0	0
BSG Bank				0	0
BSG Bank 0 0 0 0 0 0 0 0 0					
Bank 0	MAG'S T	OTAL	3	23	<u>39</u>
Def 0	BSG				
Dism 2		Bank	0	0	0
Ref. Vacate 0		Def	0	0	4
Court Trial 0		Dism	2	4	14
Other MAG'S TOTAL 1 22 25 MAG'S TOTAL 3 26 45 DKH Bank 0 1 3 Def 0 0 6 Dism 0 1 3 Ref. Vacate 0 0 0 Court Trial 0 0 0 Other 1 3 12 Ref. Vacate 0 0 0 Court Trial 0 0 0 Other 0 12 15 MAG'S TOTAL 2 15 31 JLJ Bank 0 1 1 1 Def 0 0 7		Ref. Vacate	0	0	0
DKH Bank			0	0	
DKH Bank		Other		22	
Bank 0	MAG'S T	<u>OTAL</u>	3	26	<u>45</u>
Bank 0	DKH				
Dism 0		Bank	0	1	3
Ref. Vacate		Def	0	0	6
Court Trial 0 0 0 0 0 0 0 23 23			0	1	
Other 0 23 23 MAG'S TOTAL 0 25 35 ARJ Bank 0 0 0 Def 1 0 4 Dism 1 3 12 Ref. Vacate 0 0 0 Court Trial 0 0 0 Other 0 12 15 MAG'S TOTAL 2 15 31 JLJ Bank 0 1 1 Def 0 0 7					
MAG'S TOTAL 0 25 35					
ARJ Bank 0 0 0 0 Def 1 0 4 Dism 1 3 12 Ref. Vacate 0 0 0 Court Trial 0 0 0 Other 0 12 15 MAG'S TOTAL 2 15 Bank 0 1 1 1 Def 0 0 7	MAG'S T				
Bank 0 0 0 Def 1 0 4 Dism 1 3 12 Ref. Vacate 0 0 0 Court Trial 0 0 0 Other 0 12 15 MAG'S TOTAL 2 15 31 JLJ Bank 0 1 1 Def 0 0 7	WILL OF	<u> </u>	•		
Def	ARJ			_	
Dism 1 3 12 Ref. Vacate 0 0 0 0					
Ref. Vacate					
Court Trial 0 0 0 0 0 0 0 12 15 15 MAG'S TOTAL 2 15 31					
Other 0 12 15 MAG'S TOTAL 2 15 31 JLJ Bank 0 1 1 Def 0 0 7					
MAG'S TOTAL 2 15 31					
JLJ Bank 0 1 1 Def 0 0 7	MACIO				
Bank 0 1 1 Def 0 0 7	MAGST	UIAL	2	15	<u>31</u>
Bank 0 1 1 Def 0 0 7	JLJ				
		Bank	0	1	1
Dism 1 1 10					7
		Dism	1	1	10

DATE: 04/12/2021

TIME: 3:58 PM

© PROWARE 1997 - 2021

:	FR	C

OFFICE OF THE MAGISTRATES

Full Disposition Count by Magistrate REPORTING PERIOD: FROM 03/01/2021 TO 03/31/2021

PAGE: 2 CMSR413

N	/lagID	Dispose Type	Tax Cert.	Tax Tr	eas.	Total
-		Ref. Vacate	0	()	0
		Court Trial	0	()	0
		Other	0	20)	22
N	AAG'S T	OTAL	1	22	2	40
N	1K					
		Bank	0	0)	1
		Def	0	0)	2
		Dism	2	2		6
		Ref. Vacate	0	0		0
		Court Trial	0	0	1	1
		Other	0	13		14
N	IAG'S T	OTAL	2	15		24
P	L					
		Bank	0	0		1
		Def	0	0		3
		Dism	3	6		17
		Ref. Vacate	0	0		0
		Court Trial	0	0		3
		Other	0	12		14
M	IAG'S TO	OTAL	3	18		<u>38</u>
G	L					
		Bank	0	0		2
		Def	0	0		5
		Dism	1	1		15
		Ref. Vacate	0	0		0
		Court Trial	0	0		0
		Other	1	33		38
M	AG'S TO	DTAL	2	34		<u>60</u>

DATE: 04/12/2021

TIME: 3:58 PM

DATE: 04/12/2021 **TIME:** 03:58 PM

COMBINED TOTAL

234

OFFICE OF THE MAGISTRATES
MAGISTRATE'S MONTHLY REF/REIN CASES
FROM 03/01/2021 TO 03/31/2021

CMSR418

MAGISTRATE		NEW REFE	RRALS			REINSTA	TED	
	Tax Treas.	Tax Cert.	Non-Tax	Total	Tax Treas.	Tax Cert.	Non-Tax	Total
AUGUSTYN/KEVIN/C	7	2	5	14	0	0	2	2
BUCHA/STEPHEN/M	6	2	11	19	0	1	0	1
DAY/CHRISTOPHER/E	3	0	10	13	0	0	1	1
DYKE/JOHN/T	9	2	4	15	0	0	0	0
GOZELANCZYK/BRIAN/S	10	5	10	25	0	0	0	0
HEGYES/DEAN/K	14	2	15	31	1	0	0	1
JACKSON/AMY/R	10	6	8	24	0	0	0	0
JACKSON/JIM/L	10	7	5	22	2	0	2	4
KLEIN/MONICA/	7	0	2	9	0	0	0	0
LUCAS/PAUL/	10	3	14	27	0	0	0	0
LUNSFORD/GINA/	13	2	10	25	0	0	1	1
TOTAL	99	31	94	224	3	1	6	10
TOTAL	99	31	94	224	3	1	6	

© PROWARE 1997 - 2021

OFFICE OF THE MAGISTRATES MAG MONTHLY HEARING TOTALS

576

Monthly Hearing Total

DATE: 04/12/2021 TIME: 03:58 PM

PAGE: 1 CMSR3146 Reporting Period: March 2021

AT LOT ICENTAL	
AUGUSTYN Default Hearings	0
Tax Hearings	0
Pretrials	44
TOTAL:	44
BUCHA	
Default Hearings	0
Tax Hearings	0
Pretrials	70
TOTAL:	70
DAY	
Default Hearings	0
Tax Hearings Pretrials	67
TOTAL:	67
DYKE Default Hearings	0
Tax Hearings	0
Pretrials	34
TOTAL:	34
GOZELANCZYK	
Default Hearings	0
Tax Hearings	0
Pretrials	50
TOTAL:	50
HEGYES	
Default Hearings	0
Tax Hearings Pretrials	0 64
rietitais	
TOTAL:	64
JACKSON	
Default Hearings	0
Tax Hearings Pretrials	0 54
TOTAL:	54
	31
JACKSON Default Hearings	0
Tax Hearings	0
Pretrials	73
TOTAL:	73
KLEIN	
Default Hearings	0
Tax Hearings	0
Pretrials	26
TOTAL:	26
LUCAS	-
Default Hearings	0
Tax Hearings Pretrials	1 36
. 1001000	
TOTAI.	27

37

TOTAL:

OFFICE OF THE MAGISTRATES MAG MONTHLY HEARING TOTALS

DATE: 04/12/2021 TIME: 03:58 PM Reporting Period: March 2021

PAGE: 2 CMSR3146

LUNSFORD	
Default Hearings	0
Tax Hearings	0
Pretrials	57
TOTAL:	57

DATE: 04/12/2021 TIME: 3:59 PM Office of the Magistrates Magistrate's Monthly Case Load MONTH: MARCH 2021 PAGE: 1 CMSR3147

Magistrate Name	Non Tax Total	Tax Cert.	Tax Treas.	Total Tax	Total Cases
AUGUSTYN	76	11	115	126	202
BUCHA	85	10	142	152	237
DAY	104	12	101	113	217
DYKE	77	11	140	151	228
GOZELANCZYK	169	17	252	269	438
EGYES	153	20	252	272	425
ACKSON	147	22	227	249	396
ACKSON	126	17	201	218	344
LEIN	110	12	168	180	290
UCAS	188	21	345	366	554
UNSFORD	136	7	180	187	323
VEISS	0	0	1	1	1
	Non Tax Total: 1371	Cert.Tax Total: 160	Tax Treas. Total: 2124 Tot	ral Tax: 2284	Total Cases: 3655

Report CMSR1062 - Judicial Foreclosure Statistics by Judge

Report CMSR1062 provides a list of judicial foreclosure case activity for each Judge. The report identifies how many cases were pending at the beginning of the period. The new cases filed and cases that were transferred in or reactivated are added to the number pending at the beginning of the period. It then shows the type and number of terminations for the period. The total terminations are subtracted from the total pending which provides the pending at the end of the period.

DATE: 04/12/2021 TIME: 03:49 PM Foreclosure Statistics by Judge Reporting Period: March 2021

PAGE: 1 CMSR1062

Judge									
AMBROSE, DICK									
Pending at Beg of Period 73		New Cases Filed	Cases Tra	nsferred In / Reactive	ated	Total 75			
Terminations	Calle Del Calle								
Bankruptcy 0	Default 2	RefVacated 0	Court Trial 0	Dismiss 2	Other 7	Total 11			
v	2	v				64			
				Total Pending at I	end of Period	04			
BELL, RICHARD A Pending at Beg of Period		New Cases Filed	Cases Tra	nsferred In / Reactive	ated	Total			
137		7	Cases III	0		144			
Terminations Bankruptcy	Default	RefVacated	Court Trial	Dismiss	Other	Total			
Baliki upicy 2	3	0	0	5	24	34			
				Total Pending at End of Period					
CALABRESE, DEENA R									
Pending at Beg of Period 124		New Cases Filed 3	Cases Trai	nsferred In / Reactive 2	ited	Total 129			
Terminations	90 C 100								
Bankruptcy 0	Default 2	RefVacated 0	Court Trial 0	Dismiss 0	Other 4	Total 6			
	_			Total Pending at E	nd of Period	123			
CLANCY, MAUREEN									
Pending at Beg of Period		New Cases Filed	Cases Tran	nsferred In / Reactiva	ted	Total			
Terminations 86		6		0		92			
Bankruptcy	Default	RefVacated	Court Trial	Dismiss	Other	Total			
0	2	0	0	4	10	16			
				Total Pending at E	nd of Period	76			
COLLIER-WILLIAMS, CASSANDRA									
Pending at Beg of Period		New Cases Filed	Cases Tran	nsferred In / Reactiva 1	ted	Total 118			
Terminations 114		3		, 1		110			
Bankruptcy 0	Default 1	RefVacated 0	Court Trial 0	Dismiss 2	Other 12	Total 15			
Ü	1	U	Ů,						
				Total Pending at E	nd of Period	103			
CORRIGAN, BRIAN J						m . 1			
Pending at Beg of Period 116		New Cases Filed 5	Cases Tran	sferred In / Reactiva 0	ted	Total 121			
Terminations		-		v					
Bankruptcy 2	Default 1	RefVacated 0	Court Trial 0	Dismiss 2	Other 14	Total 19			
				Total Pending at E	nd of Period	102			
CORRIGAN, PETER J									
Pending at Beg of Period	100	New Cases Filed	Cases Tran	sferred In / Reactiva	ted	Total			
Terminations 81		2		0		83			
Bankruptcy	Default	RefVacated	Court Trial	Dismiss	Other	Total			
0	5	0	0	2	9	16			
U									

DATE: 04/12/2021 TIME: 03:49 PM Foreclosure Statistics by Judge Reporting Period: March 2021

PAGE: 2 CMSR1062

Judge						
Pending at Beg of Period 94		New Cases Filed 3	Cases Tra	nsferred In / Reactiv	ated	Total
Terminations Bankruptcy 0	Default 2	RefVacated 0	Court Trial 0	Dismiss	Other 2	Total
				Total Pending at 1	End of Period	93
GALL, STEVEN E	×	The same of the sa				
Pending at Beg of Period 128		New Cases Filed 8	Cases Tra	nsferred In / Reactive 1	ated	Total 137
Terminations Bankruptcy	Default	RefVacated	Court Trial	Dismiss	Other	Total
0	7	0	0	1	24	32
				Total Pending at I	End of Period	105
GALLAGHER, HOLLIE L Pending at Beg of Period 87 Terminations		New Cases Filed 4	Cases Trai	nsferred In / Reactive	ated	Total 91
Bankruptcy 0	Default 2	RefVacated 0	Court Trial 0	Dismiss 3	Other 19	Total 24
				Total Pending at E	End of Period	67
GALLAGHER, KELLY ANN Pending at Beg of Period 144	->	New Cases Filed	Cases Tran	nsferred In / Reactiva	ated	Total 153
Terminations Bankruptcy 0	Default 3	RefVacated 0	Court Trial	Dismiss 5	Other 11	Total 19
				Total Pending at E	ind of Period	134
GALLAGHER, SHANNON M Pending at Beg of Period 172		New Cases Filed	Cases Tran	asferred In / Reactiva 0	ited	Total 179
Terminations Bankruptcy 0	Default 1	RefVacated 0	Court Trial 0	Dismiss 2	Other 0	Total 3
				Total Pending at E	nd of Period	176
GAUL, DANIEL Pending at Beg of Period 124		New Cases Filed	Cases Tran	sferred In / Reactiva	ted	Total 136
Terminations Bankruptcy 0	Default 1	RefVacated 0	Court Trial 0	Dismiss 3	Other 4	Total 8
				Total Pending at E	nd of Period	128
HAGAN, EMILY Pending at Beg of Period 123		New Cases Filed 3	Cases Trans	sferred In / Reactiva	ted	Total 126
Terminations Bankruptcy 0	Default 0	RefVacated 0	Court Trial 0	Dismiss 3	Other 6	Total 9
				Total Pending at E	ad aCDaniad	117

DATE: 04/12/2021 TIME: 03:49 PM Foreclosure Statistics by Judge Reporting Period: March 2021

PAGE: 3 CMSR1062

Judge							
Pending at Beg of Period 114		New Cases Filed 6	Cases Tra	nsferred In / Reactiv	ated	Tota	
Terminations Bankruptcy 0	Default RefVacate		Court Trial	Dismiss 3	Other 4	Tota	
				Total Pending at	End of Period	113	
MATIA, DAVID T	A Control of the Cont						
Pending at Beg of Period 150		New Cases Filed 6	Cases Tra	nsferred In / Reactiv 0	ated	Tota 156	
Terminations Bankruptcy	Default	RefVacated	Court Trial	Dismiss	Other	Total	
2	3	0	0	1	13	19	
				Total Pending at 1	End of Period	137	
MCCORMICK, TIMOTHY Pending at Beg of Period 86		New Cases Filed 4	Cases Tran	Cases Transferred In / Reactivated			
Terminations Bankruptcy 0	Default 2	RefVacated 0	Court Trial 0	Dismiss 1	Other 5	Total 8	
				Total Pending at I	End of Period	83	
MCDONNELL, NANCY R		N C P1 1	O T	C 17 /D .:	. 1	TD + 1	
Pending at Beg of Period 131 Terminations	, 1	New Cases Filed 8	Cases Irai	nsferred In / Reactive 0	ated	Total 139	
Bankruptcy 1	Default 2	RefVacated 0	Court Trial 0	Dismiss 2	Other 2	Total 7	
				Total Pending at E	and of Period	132	
MCGINTY, WILLIAM T Pending at Beg of Period 118	1	New Cases Filed	Cases Tran	nsferred In / Reactive	uted	Total 129	
Terminations Bankruptcy 0	Default 1	RefVacated 0	Court Trial 0	Dismiss 4	Other 9	Total 14	
				Total Pending at E	nd of Period	115	
MIDAY, SHERRIE Pending at Beg of Period 111	1	New Cases Filed 4	Cases Tran	nsferred In / Reactiva	ted	Total 116	
Terminations Bankruptcy 1	Default 4	RefVacated 0	Court Trial	Dismiss 1	Other 4	Total 10	
				Total Pending at E	nd of Period	106	
D'DONNELL, JOHN P Pending at Beg of Period 73	1	New Cases Filed 5	Cases Tran	sferred In / Reactiva 2	ted	Total 80	
Terminations Bankruptcy 0	Default 4	RefVacated 0	Court Trial 0	Dismiss 1	Other 15	Total 20	
				Total Pending at E	1 CD 1 1	60	

DATE: 04/12/2021 TIME: 03:49 PM Foreclosure Statistics by Judge Reporting Period: March 2021

PAGE: 4 CMSR1062

Judge								
	ng at Beg of Period 95	1 -	New Cases Filed 9	Cases Tra	ated	Total 104		
Terminations	Bankruptcy 2	Default 0	RefVacated 0	Court Trial 0	Dismiss 13	Other 8	Total 23	
					Total Pending at	End of Period	81	
RUSSO, JOSEPH D Pendin	g at Beg of Period]	New Cases Filed	Cases Tra	nsferred In / Reactiv	ated	Total	
Terminations	113		8		0		121	
	Bankruptcy 0	Default 1	RefVacated 0	Court Trial 0	Dismiss 2	Other 5	Total 8	
					Total Pending at I	End of Period	113	
RUSSO, MICHAEL J Pending at Beg of Period 114 Terminations		1	New Cases Filed	Cases Trai	Cases Transferred In / Reactivated			
TOTHIRMIONS	Bankruptcy 0	Default 0	RefVacated 0	Court Trial 0	Dismiss 6	Other 4	Total 10	
					Total Pending at I	and of Period	108	
	GARET g at Beg of Period 67	1	New Cases Filed	Cases Tran	nsferred In / Reactive	ıted	Total 71	
Terminations	Bankruptcy 0	Default 0	RefVacated 0	Court Trial	Dismiss 1	Other 2	Total 3	
					Total Pending at E	nd of Period	68	
	STRICKLAND g at Beg of Period 122	Ν	New Cases Filed Cases Transferred In / Reactivated 7 1					
Terminations	Bankruptcy 0	Default 1	RefVacated 0	Court Trial 0	Dismiss 0	Other 3	Total 4	
					Total Pending at E	nd of Period	126	
	g at Beg of Period 84	N	ew Cases Filed	Cases Tran	sferred In / Reactiva 0	ted	Total 89	
Terminations	Bankruptcy 1	Default 2	RefVacated 0	Court Trial	Dismiss 2	Other 10	Total 15	
					Total Pending at E	nd of Period	74	
_	HAEL P at Beg of Period 175	N	ew Cases Filed	Cases Tran	sferred In / Reactival	ed	Total 184	
Terminations	Bankruptcy 0	Default 0	RefVacated 0	Court Trial 0	Dismiss 5	Other 1	Total 6	
					Total Pending at Er	nd of Dowind	178	

DATE: 04/12/2021 TIME: 03:49 PM Foreclosure Statistics by Judge Reporting Period: March 2021

PAGE: 5 CMSR1062

Judge							
	at Beg of Period		New Cases Filed	Cases Trai	nsferred In / Reactiv 0	ated	Total
Terminations	Bankruptcy 0	Default 0	RefVacated 0	Court Trial 0	Dismiss 1	Other 0	Total
					Total Pending at 1	End of Period	16
SUTULA, JOHN D							
Pending	at Beg of Period		New Cases Filed 6	Cases Trai	nsferred In / Reactive 0	ated	Total 157
Terminations	131		Ŭ		v		157
	Bankruptcy 0	Default 1	RefVacated 0	Court Trial 0	Dismiss 4	Other 4	Total 9
					Total Pending at I	End of Period	148
SUTULA, KATHLEEN	ANN						
Pending	at Beg of Period 86		New Cases Filed 4	Cases Tran	nsferred In / Reactiva 1	ated	Total 91
Terminations	Bankruptcy 0	Default 3	RefVacated 0	Court Trial	Dismiss 4	Other 5	Total
					Total Pending at E	and of Period	79
SYNENBERG, JOAN							
Pending	at Beg of Period 120		New Cases Filed Cases Transferred In / Reactivated 0				Total 120
Terminations	Bankruptcy	Default	RefVacated	Court Trial	Dismiss	Other	Total
	1	2	0	0	3	8	14
					Total Pending at E	nd of Period	106
TURNER, DEBORAH M	ſ				111		***************************************
Pending	at Beg of Period 118		New Cases Filed	Cases Tran	sferred In / Reactiva	ted	Total 127
Terminations	110		9		0		127
	Bankruptcy 0	Default 1	RefVacated 0	Court Trial 0	Dismiss 4	Other 2	Total 7
					Total Pending at E	nd of Period	120
VODREY, WILLIAM F. I				(e)			
Pending a	at Beg of Period 183]	New Cases Filed	Cases Trans	sferred In / Reactiva 0	ted	Total 192
Terminations			,				1,72
	Bankruptcy 0	Default 2	RefVacated 0	Court Trial 0	Dismiss 4	Other 12	Total 18
					Total Pending at E	nd of Dariod	174

Monthly Summary

MONTHLY SUMMARY March 2021

TID	T A	7	C
I K	IA	11 .	

		AS	SIGNI	ED		JU		ALS C	OUR'	T			PEND	ING		+
NAME	PEND	CV	CR	TOT	CV	CR	TOT	CV	CR	TOT	DISP	CV	FR	CR	TOT	-
Dick Ambrose	496	45	36	81	0	0	0	0	1	1	87	275	64	151	490	+ 6
Richard A. Bell	583	39	44	83	0	0	0	0	0	0	123	264	109	170	543	+ 40
Deena R. Calabrese	493	37	27	64	0	0	0	0	0	0	50	241	122	144	507	- 14
Maureen Clancy	424	42	29	71	0	0	0	0	0	0	87	224	76	108	408	+ 16
Cassandra Collier-Willia	499	40	35	75	0	0	0	0	0	0	45	229	103	197	529	- 30
Brian J. Corrigan	697	40	32	72	0	0	0	0	0	0	68	455	101	145	701	- 4
Peter J. Corrigan	503	38	37	75	0	0	0	0	1	1	58	280	66	174	520	- 17
Nancy A. Fuerst	467	38	24	62	0	0	0	0	0	0	52	258	93	126	477	- 10
Steven E. Gall	548	38	40	78	0	0	0	0	0	0	83	253	105	185	543	+ 5
Hollie L. Gallagher	454	40	21	61	0	0	0	1	0	1	81	257	67	110	434	+ 20
Kelly A. Gallagher	533	39	38	77	0	0	0	0	0	0	77	242	134	157	533	0
Shannon M. Gallagher	527	42	36	78	0	0	0	0	0	0	49	243	176	137	556	- 29
Daniel Gaul	528	40	33	73	0	0	0	0	0	0	75	213	128	185	526	+ 2
Emily Hagan	520	43	32	75	0	0	0	0	0	0	64	227	116	188	531	- 11
Ashley Kilbane	530	44	40	84	0	0	0	0	0	0	72	249	111	182	542	- 12
David T. Matia	544	40	40	80	0	0	0	0	0	0	67	252	137	168	557	- 13
Timothy McCormick	495	42	30	72	0	0	0	1	0	1	78	295	83	111	489	+ 6
Nancy R. McDonnell	430	41	29	70	0	0	0	0	0	0	68	213	132	87	432	- 2
William T. McGinty	545	40	27	67	0	0	0	0	1	1	54	293	113	152	558	- 13
Sherrie Miday	545	46	49	95	0	0	0	0	0	0	63	280	106	191	577	- 32
John P. O'Donnell	471	43	38	81	0	0	0	0	0	0	77	252	60	163	475	- 4
John J. Russo	368	42	32	74	0	0	0	0	0	0	79	207	80	76	363	+ 5
Joseph D. Russo	563	39	30	69	0	0	0	0	0	0	44	273	113	202	588	- 25
Michael J. Russo	485	43	30	73	0	0	0	1	0	1	65	250	108	135	493	- 8
Nancy Margaret Russo	282	45	29	74	0	0	0	0	1	1	62	130	67	97	294	- 12
Shirley Strickland Saffold	570	46	40	86	0	0	0	0	0	0	75	285	122	174	581	- 11
Andrew J. Santoli	465	43	47	90	0	0	0	0	0	0	71	263	73	148	484	- 19
Michael P. Shaughnessy	535	39	40	79	0	0	0	0	0	0	57	237	177	143	557	- 22
Brendan J. Sheehan	95	11	10	21	0	0	0	0	0	0	10	70	15	21	106	- 11
John D. Sutula	719	41	32	73	0	0	0	0	0	0	62	330	147	253	730	- 11
Kathleen Ann Sutula	465	43	34	77	0	0	0	0	0	0	68	234	79	161	474	- 9
Joan Synenberg	526	44	31	75	0	0	0	0	0	0	94	274	105	128	507	+ 19
Deborah M. Turner	567	42	28	70	0	0	0	0	0	0	54	284	119	180	583	- 16
William F.B. Vodrey	615	41	32	73	0	0	0	0	0	0	82	243	173	190	606	+ 9
TOTALS	17087	1376	1132	2508	0	0	0	3	4	7	2301	8575	3580	5139	17294	- 207

Year to Date Summary

SUMMARY FOR THE COURT January - March 2021

n	CET	T 4	W	C
- /	K	lΑ	L	2

		AS	SSIGNI	ED		JUI		C	OUR	r			PEND	ING		+
NAME	PEND	CV	CR	TOT	CV	CR	TOT	CV	CR	TOT	DISP	CV	FR	CR	TOT	_
Dick Ambrose	484	113	97	210	0	0	0	0	1	•1	204	275	64	151	490	- 6
Richard A. Bell	612	107	112	219	0	0	0	1	1	2	288	264	109	170	543	+ 69
Deena R. Calabrese	477	107	84	191	0	0	0	0	0	0	161	241	122	144	507	- 30
Maureen Clancy	417	112	90	202	0	0	0	0	0	0	211	224	76	108	408	+ 9
Cassandra Collier-Willia	483	111	102	213	0	0	0	0	0	0	167	229	103	197	529	- 46
Brian J. Corrigan	663	109	79	188	0	0	0	0	1	1	150	455	101	145	701	- 38
Peter J. Corrigan	522	102	91	193	0	0	0	0	, 1	1	195	280	66	174	520	+ 2
Nancy A. Fuerst	451	106	73	179	0	0	0	0	0	0	153	258	93	126	477	- 26
Steven E. Gall	574	112	85	197	0	0	0	1	0	1	228	253	105	185	543	+ 31
Hollie L. Gallagher	427	111	81	192	0	0	0	1	0	1	185	257	67	110	434	- 7
Kelly A. Gallagher	522	108	93	201	0	0	0	0	0	0	190	242	134	157	533	- 11
Shannon M. Gallagher	548	111	92	203	0	0	0	0	0	0	195	243	176	137	556	- 8
Daniel Gaul	493	109	90	199	0	0	0	0	0	0	166	213	128	185	526	- 33
Emily Hagan	491	114	88	202	0	0	0	0	0	0	162	227	116	188	531	- 40
Ashley Kilbane	506	110	93	203	0	0	0	0	0	0	167	249	111	182	542	- 36
David T. Matia	535	104	98	202	0	0	0	0	0	0	180	252	137	168	557	- 22
Timothy McCormick	485	113	80	193	0	0	0	1	2	3	189	295	83	111	489	- 4
Nancy R. McDonnell	411	96	69	165	0	0	0	0	0	0	144	213	132	87	432	- 21
William T. McGinty	567	109	82	191	0	0	0	0	2	2	200	293	113	152	558	+ 9
Sherrie Miday	516	118	124	242	0	0	0	0	0	0	181	280	106	191	577	- 61
John P. O'Donnell	471	113	87	200	0	0	, 0	0	2	2	196	252	60	163	475	- 4
John J. Russo	355	108	82	190	0	0	0	0	0	0	182	207	80	76	363	- 8
Joseph D. Russo	568	108	77	185	0	0	0	0	0	0	165	273	113	202	588	- 20
Michael J. Russo	467	106	79	185	0	0	0	1	0	. 1	159	250	108	135	493	- 26
Nancy Margaret Russo	258	117	79	196	0	0	0	0	1	1	160	130	67	97	294	- 36
Shirley Strickland Saffold	535	119	90	209	0	0	0	0	0	0	163	285	122	174	581	- 46
Andrew J. Santoli	465	108	118	226	0	0	0	0	0	0	207	263	73	148	484	- 19
Michael P. Shaughnessy	540	106	100	206	0	0	0	0	0	0	189	237	177	143	557	- 17
Brendan J. Sheehan	98	25	20	45	0	0	0	0	0	0	37	70	15	21	106	- 8
John D. Sutula	700	107	103	210	0	0	0	0	0	0	180	330	147	253	730	- 30
Kathleen Ann Sutula	494	117	83	200	0	1	1	0	1	1	220	234	79	161	474	+ 20
Joan Synenberg	482	110	89	199	0	0	0	0	0	0	174	274	105	128	507	- 25
Deborah M. Turner	553	110	109	219	0	0	0	0	0	0	189	284	119	180	583	- 30
William F.B. Vodrey	582	109	78	187	0	0	0	1	0	1	163	243	173	190	606	- 24
TOTALS	16752	3645	2997	6642	0	1	1	6	12	18	6100	8575	3580	5139	17294	- 542
								U		10		55.0				

Corrections/Adjustments