

Statistics Report April 2021

Brendan J. Sheehan Administrative and Presiding Judge

TABLE OF CONTENTS

Criminal Statistics

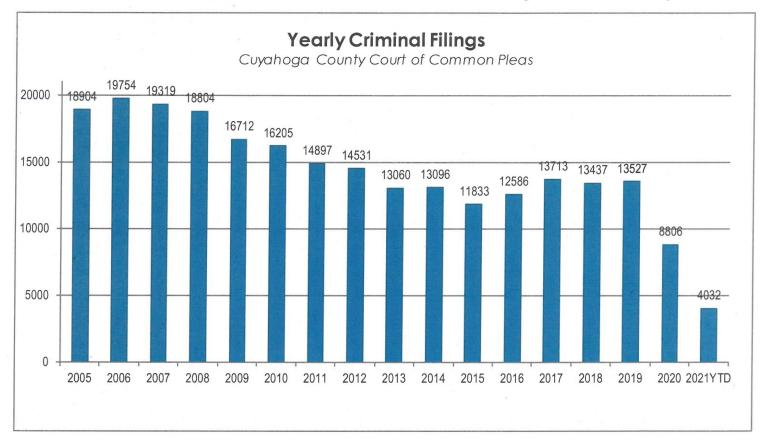
Newly Filed, Re-Activated and Transferred in Cases	4
Yearly Criminal Terminations	5
Pending Criminal Cases End of Period	6
Clearance Rate	7
Arrest to Disposition Timeline	8
Average Arrest to Disposition Timeline (Jail Cases)	9
Average Arrest to Disposition Timeline (Non-Jail Cases)	10
Average Arrest to Disposition Timeline (Jail and Non-Jail Cases)	11
Yearly Average Arrest to Disposition Timeline	12
Indictments and Informations Filed With the Clerk of Courts	13
Bail Case Arraignment Activity	14
Overall Arraignment Statistics	15
Foreclosure Statistics	
Total Pending Judicial Foreclosure Cases Referred to Magistrates	17
Total Pending Tax Lien & Certificate Cases Referred to Magistrates	18
Percentage of Pending Judicial Foreclosure Cases By Filing Year	19
Judicial Foreclosure Clearance Rate Year 2021	20
Avg. Number of Days to Disp. (Excl. Bank. Stays & Tax Lien & Tax Cert.)	21
Avg. Number of Days to Disp. (Excl. Bank. Stays & Incl. Tax Lien & Tax Cert.)	22
Total New Judicial Foreclosure Filings	23
New Marsh of Lien/Quiet Title/Partition Case Filings for Years 2005 – 2021 YTD	24
New Marsh of Lien/Quiet Title/Partition Case Filings by month for 2021 YTD	24
New Tax Lien & Certificate Filings for Years 2005 – 2021 YTD	25
New Tax Lien & Certificate Filings by Month for Year 2021 YTD	25
Total New Judicial Foreclosure Filings Years 2005 – 2021 YTD	26
Total New Judicial Foreclosure Filings by Month for Year 2021 YTD	26
Magistrate's Monthly Reports	27
Report CMSR1062 - Judicial Foreclosure Statistics by Judge	35
Monthly Summary	41
Year to Date Summary	43
Corrections/Adjustments	45



Criminal Case Statistics

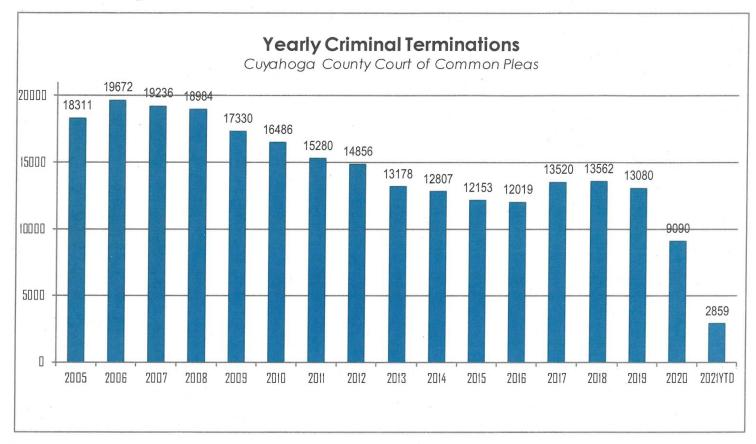
Newly Filed, Re-Activated and Transferred in Cases

The following chart is a representation of all filed cases in Cuyahoga County Court of Common Pleas from 2005 – April 2021. Newly filed cases are defined as having been arraigned and assigned to a Judge. Re-activated cases are defined as cases where a defendant was unavailable for trial and has now become ready to proceed. Transferred cases are defined as cases moved from one judge's docket to another. This could be due to re-assignment to a Mental Health Judge or after additional information indicates that by Court rule, the case should have been assigned to another Judge.



Yearly Criminal Terminations

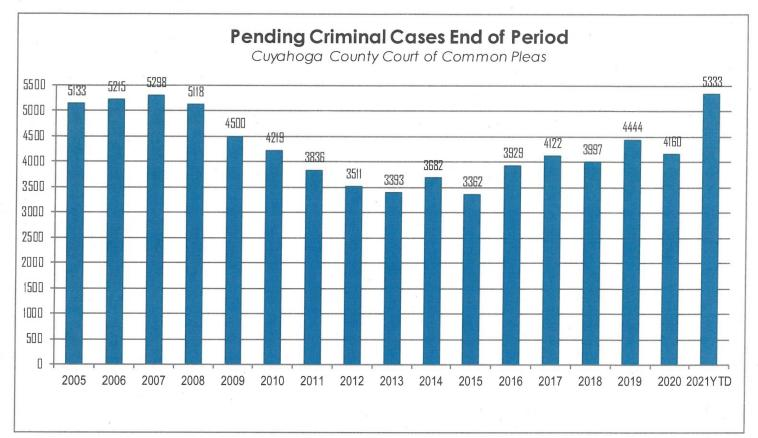
The following chart represents cases that have been terminated by the court from 2005 – April 2021. These cases have been terminated either by trial; plea, dismissal or a defendant is unavailable for trial or sentencing.





Pending Criminal Cases End of Period

The following chart represents the total number of cases pending at the end of the reporting period from 2005 – April 2021. Pending criminal cases at the end of the period is determined by adding the total number of pending cases at the beginning of the reporting period, and all newly filed, reactivated and transferred in cases. The total number of cases terminated in the period is subtracted from the sum total pending at the beginning of the period to give the value pending at the end of the period.

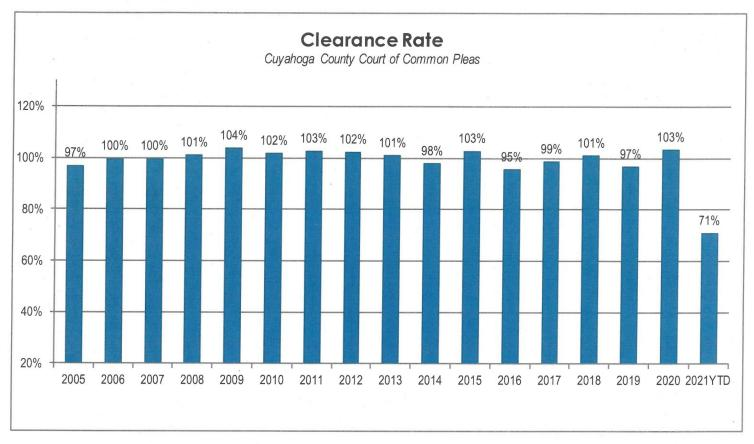


[6]



Clearance Rate

The Clearance Rate is the total number of outgoing cases as a percentage of the number of incoming cases. Clearance rate measures whether the court is keeping up with its incoming caseload. If cases are not disposed in a timely manner, a backlog of cases awaiting disposition will grow. A Clearance Rate of 100% indicates that at least as many cases have been filed, reopened, or reactivated in a period have been disposed.



Arrest to Disposition Timeline

Arrest to disposition timeline is a method to measure how felony cases flow through the Cuyahoga County Criminal Justice System. By capturing how long a case takes to move from stage to stage, we can examine where problems may exist and where potential improvements in case processing can be made.

The source data was extracted from the Cuyahoga County Court of Common Pleas Case Management System. The overall population of sample data was based on cases terminated in a given month excluding cases that have gone through diversion programs. A case is defined as a defendant and all charges involved in a single incident. The period for the extracted data is from April 2021.

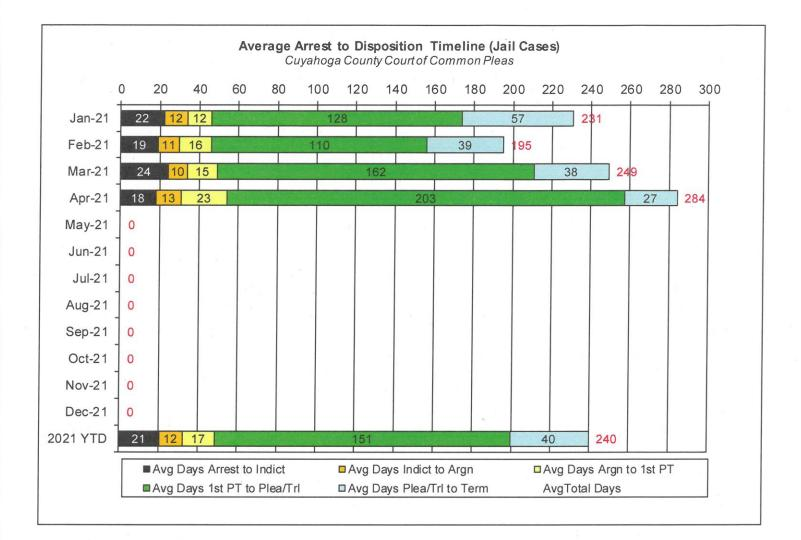
The stages examined were:

Arrest to Indictment Indictment to Arraignment Arraignment to 1st Pre-Trial 1st Pre-Trial to Plea/Trial Plea/Trial to Termination

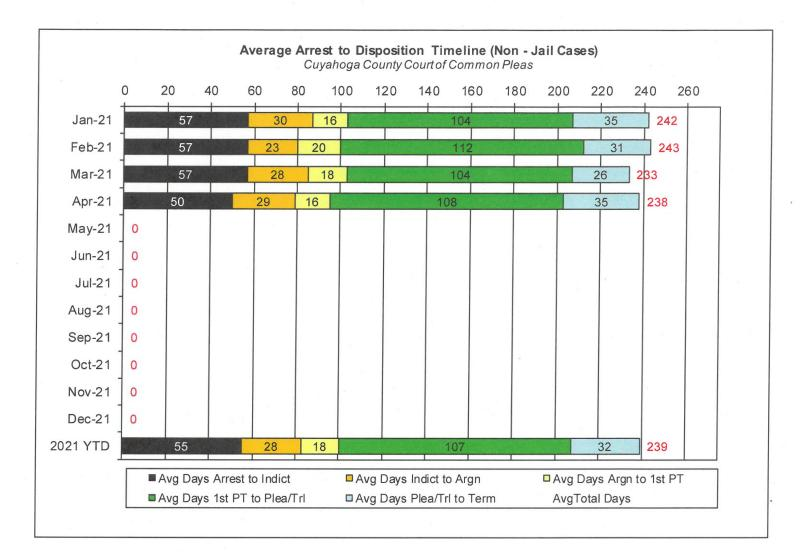
Due to the fact that each case may or may not have all of the stage date elements, a method to arrive at stage averages was applied. For a case to be included in the average for a stage there would need to be both dates for the given stage. A case would be included in the Arrest to Indictment stage if both arrest date and indictment date were available. This method was applied to each of the five stages. Next we calculated the total number of cases that met the date criteria for each of the ranges and also the total number of days between each date. To arrive at an average, the total number of days for each case in each range was calculated and divided by the total number of cases that met the date criteria. If a case had a time period or periods where the defendant was capiased or referred to the Psych Clinic, that amount of time was subtracted from the appropriate range. For re-indicted cases, the original arrest date is used.

The following three charts are for Jail, Non-Jail and combined Jail and Non-Jail cases. Jail and Non-Jail cases are defined by the posting of bond prior to plea or trial.

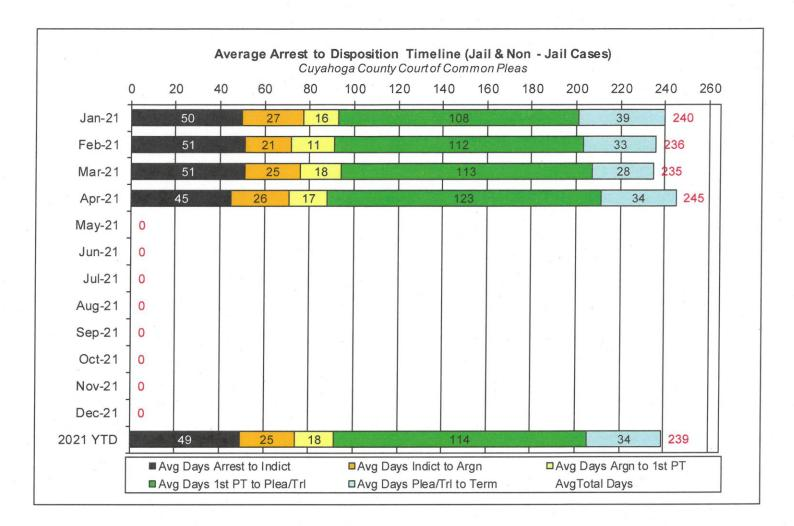
Average Arrest to Disposition Timeline (Jail Cases)

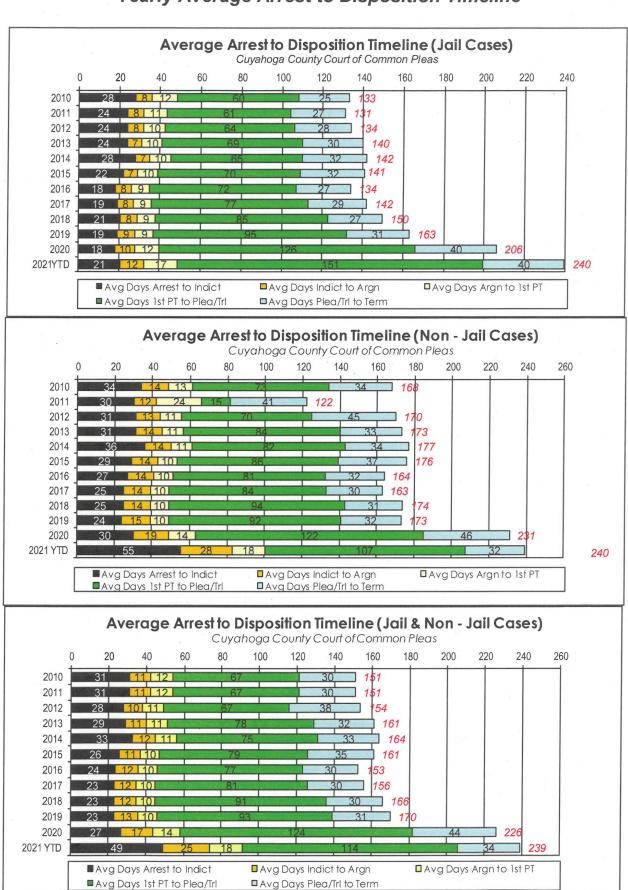


Average Arrest to Disposition Timeline (Non-Jail Cases)



Average Arrest to Disposition Timeline (Jail and Non-Jail Cases)

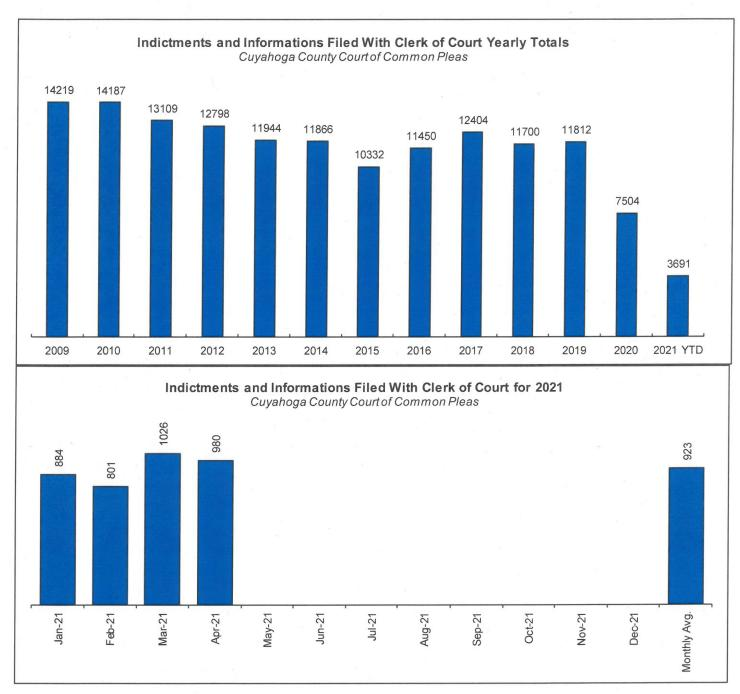




Yearly Average Arrest to Disposition Timeline

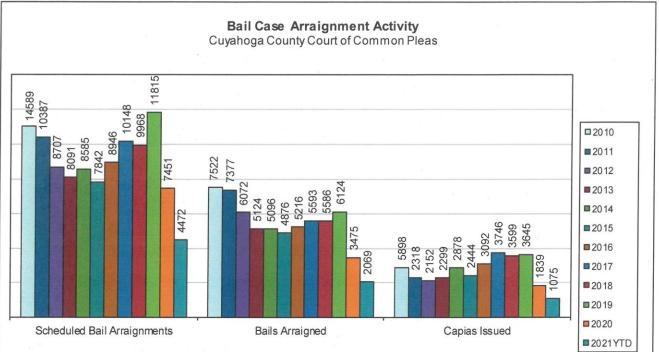
Indictments and Informations Filed With the Clerk of Courts

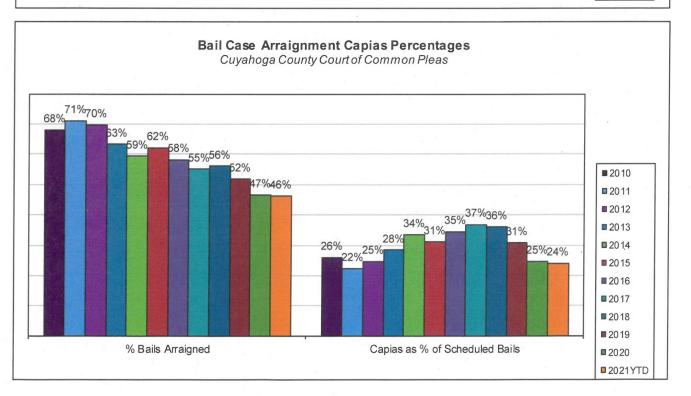
The following charts are reflective of Indictments and Informations filed with the Criminal Clerk of Courts from 2000. The source for this information was the Criminal Clerk's Office.



Bail Case Arraignment Activity

The following charts are reflective of arraignment activity where the defendant was not incarcerated at the time of arraignment. The source for this information was the Criminal Records Department.

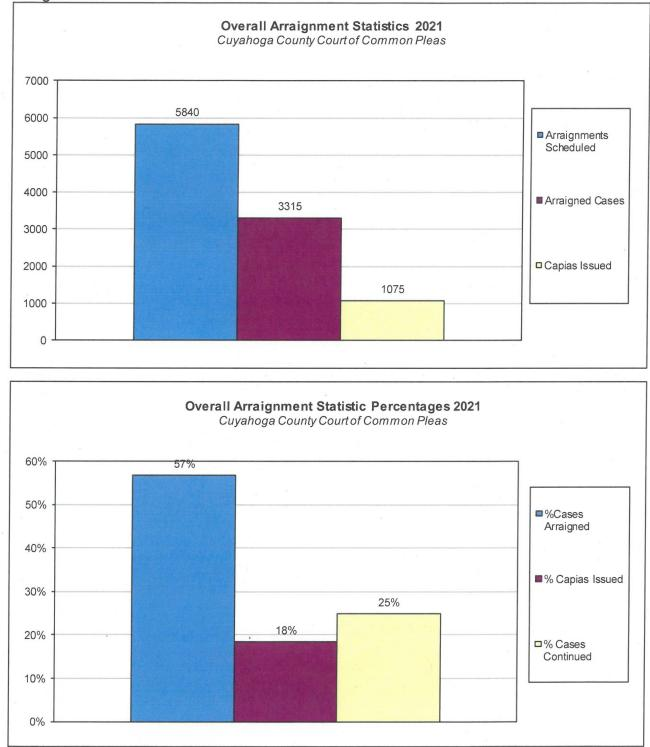






Overall Arraignment Statistics

The arraignment statistics were provided by the Criminal Records Department. They are provided to give a representation of arraignment activity in the Court in 2021. These statistics include jail and non – jail arraignments.



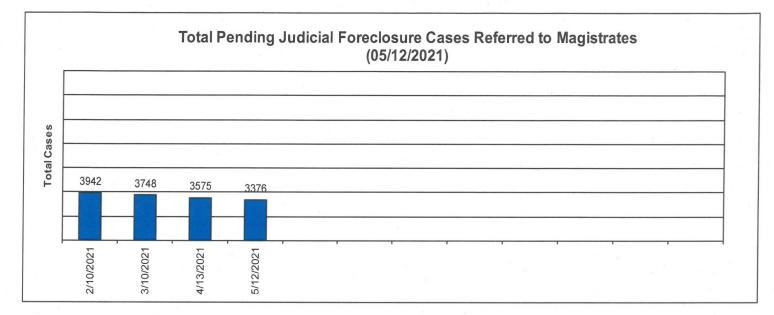


Judicial Foreclosure Statistics

¹ For clarification purposes, Foreclosure cases in this report are identified as Judicial Foreclosure filings (filing codes 1460 (Foreclosure Marsh. Of Lien), 1465(Tax Lien), 1466 (Tax Certificate), 1470 (Quiet Title), and 1480 (Partition)). These cases are different from Board of Revision Foreclosures, which are not reported here.

Total Pending Judicial Foreclosure Cases Referred to Magistrates

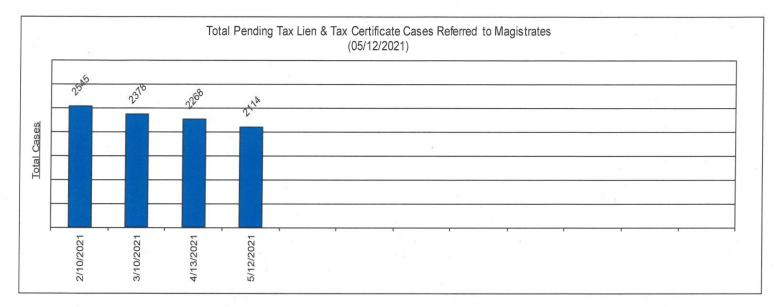
The following chart is a display of the total number of pending Judicial Foreclosure cases referred to the Magistrates on specific dates. The table below shows the number of these cases pending from each year since 2005.



	As of:	2/10/2021	3/10/2021	4/13/2021	5/12/2021						
Year				5							
2011		0	0	0	0						
2012		1	1	1	1						r.
2013		2	2	2	1						
2014		3	4	4	4	-					
2015		6	6	7	7						
2016		10	9	8	8						1.22
2017		16	15	15	13		3. 2				
2018		60	58	50	47						
2019		721	631	577	514						
2020		2911	2660	2342	2021					22	-
2021		212	362	569	760						
Total		3942	3748	3575	3376						

Total Pending Tax Lien & Certificate Cases Referred to Magistrates

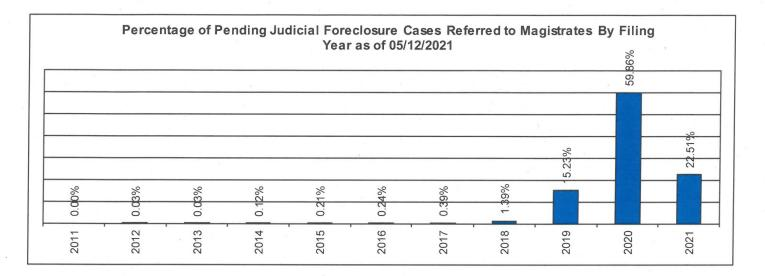
The following chart is a display of the number of pending tax Judicial Foreclosure cases referred to the Magistrates on specific dates. The table below shows the number of pending tax Judicial Foreclosure cases in each year since 2005.



1 mar 1 m											
	As of:	2/10/2021	3/10/2021	4/13/2021	5/12/2021						
Year											
2010		1	1	1	1	· .					
2011		0	0	0	0						
2012	Č	1	1	1	1	- C					
2013		2	2	2	1				3		
2014		0	1	1	1					5.1.0	
2015		5	5	6	6						
2016		3	3	3	3						
2017		2	2	2	1						
2018		16	13	9	9						
2019		249	183	157	131						
2020		2183	2007	1784	1533						
2021		83	160	302	427			1	1		
Total		2545	2378	2268	2114				8.1		

Percentage of Pending Judicial Foreclosure Cases By Filing Year

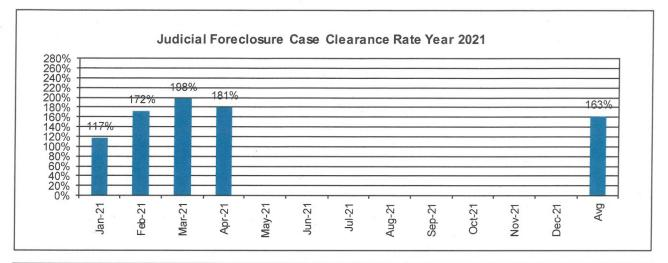
The following chart is a representation of the total number of pending Judicial Foreclosure cases by filing year expressed as a percentage on a specific date. The table below is the supporting data for this chart.

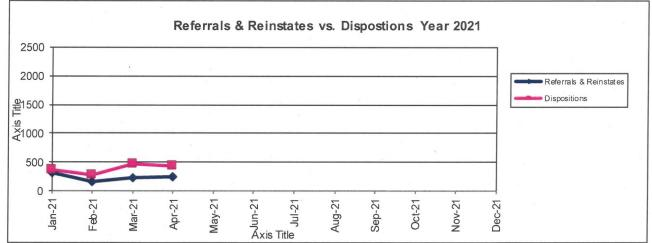


		1	
	As of:	5/12/2021	% of Total
Year			
2011		0	0.00%
2012		1	0.03%
2013		1	0.03%
2014		4	0.12%
2015		7	0.21%
2016		8	0.24%
2017	4	13	0.39%
2018		47	1.39%
2019		514	15.23%
2020		2021	59.86%
2021		760	22.51%
Total		3376	100.00%

Judicial Foreclosure Clearance Rate Year 2021

The Clearance Rate is the number of outgoing cases as a percentage of the number of incoming cases. Clearance rate measures whether the court is keeping up with its incoming caseload. If cases are not disposed in a timely manner, a backlog of cases awaiting disposition will grow. A Clearance Rate of 100% indicates that at least as many cases as have been filed, reopened, or reactivated in a period have been disposed.



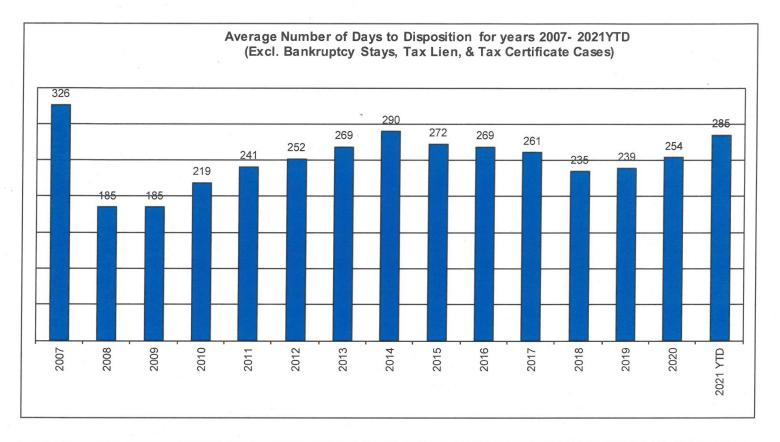


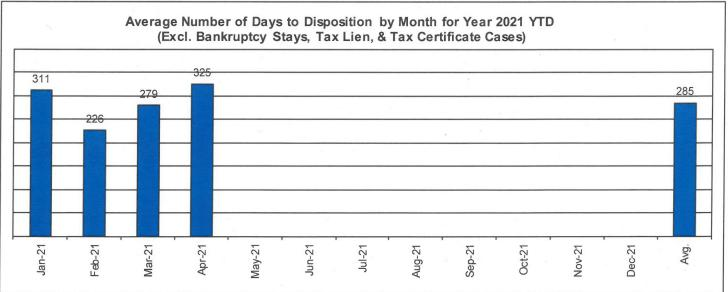
	Referrals &	1.00	Clearance
	Reinstates	Dispositions	Rate
Jan-21	316	371	117%
Feb-21	167	288	172%
Mar-21	234	463	198%
Apr-21	243	439	181%
May-21			
Jun-21			
Jul-21			
Aug-21			
Sep-21			
Oct-21			
Nov-21		4	
Dec-21			
Avg	240	390	163%
Total	960	1561	



Avg. Number of Days to Disp. (Excl. Bank. Stays & Tax Lien & Tax Cert.)

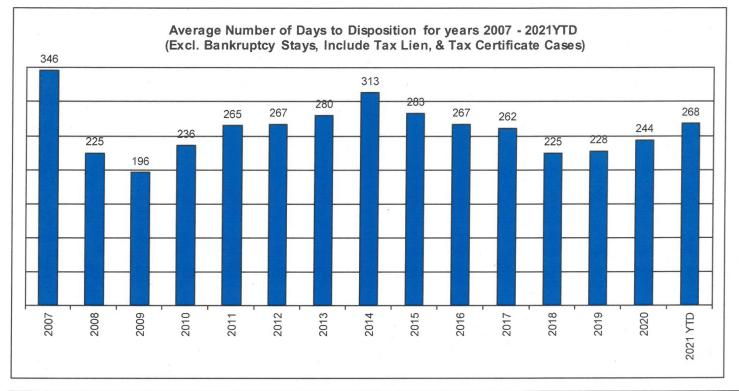
The average number of days to disposition is the number of days from filing to a final disposition entry being filed with the Clerk of Court. The data sample is based on all judicial foreclosure cases terminated by decree or dismissal (cases terminated by bankruptcy are not included) in a month. Each case is examined to determine the number of days between filing and termination with the periods that a case may have been in bankruptcy subtracted. Adding the total days of all of the cases minus bankruptcy periods and dividing by the total number of cases calculates the average. In the following chart, tax judicial foreclosure cases are excluded.

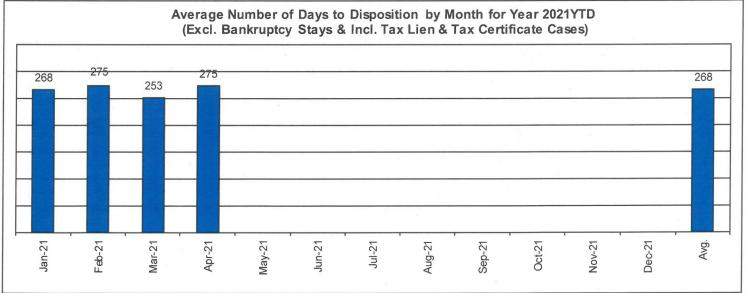




Avg. Number of Days to Disp. (Excl. Bank. Stays & Incl. Tax Lien & Tax Cert.)

The average number of days to disposition is the number of days from filing to a final disposition entry being filed with the Clerk of Court. The data sample is based on all Judicial Foreclosure cases terminated by decree or dismissal (cases terminated by bankruptcy are not included) in a month. Each case is examined to determine the number of days between filing and termination with the periods that a case may have been in bankruptcy subtracted. Adding the total days of all of the cases minus bankruptcy periods and dividing by the total number of cases calculates the average. In the following chart, all types of Judicial Foreclosure cases are included.

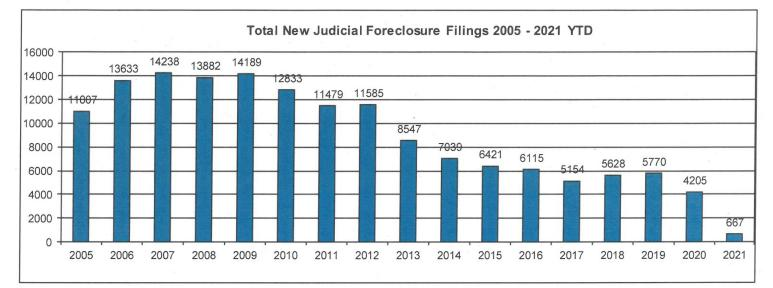




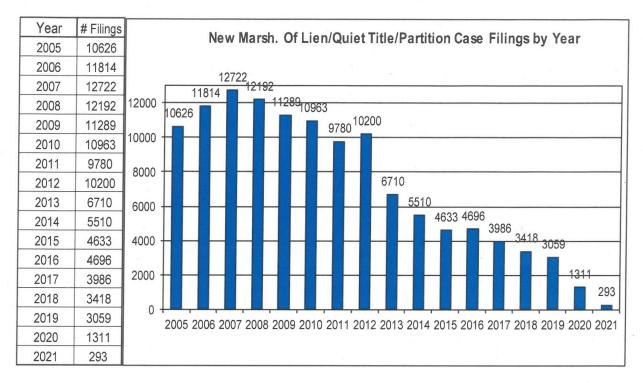
Total New Judicial Foreclosure Filings

The following charts are provided as a historical view of new judicial foreclosure filings.

- 1. Total New Judicial Foreclosure Filings from 2000 2021 by year
- 2. Total New Marsh of Lien/Quiet Title/Partition Filings from 2005 2021 by month
- 3. Total New Tax Lien & Tax Certificate Filings for 2005 2021 by month
- 4. Total New Judicial Foreclosure Filings from 2005 2021 by month



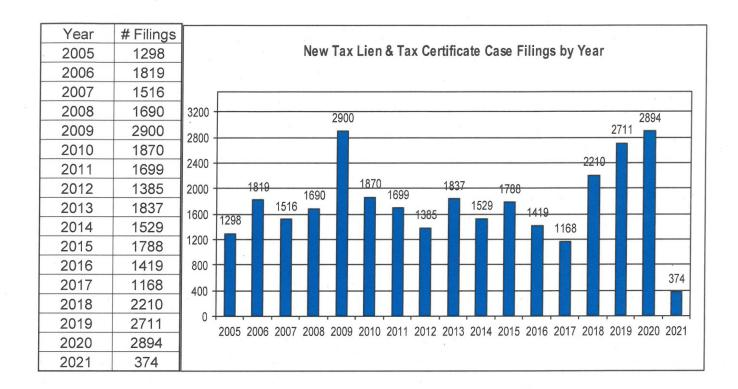
New Marsh of Lien/Quiet Title/Partition Case Filings for Years 2005 – 2021 YTD



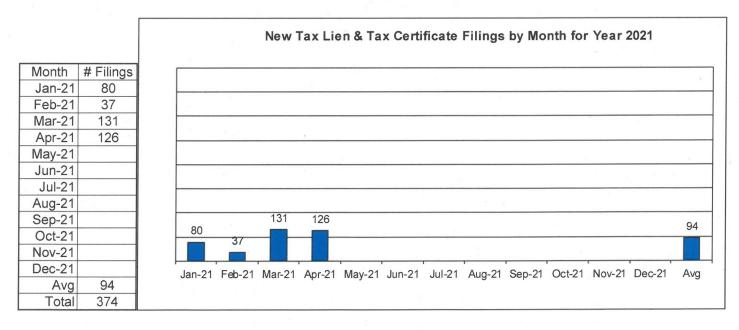
New Marsh of Lien/Quiet Title/Partition Case Filings by month for 2021 YTD

Month	# Filings	New Marsh. Of Lien/Quiet Title/Partition Case Filings by Month
Jan-21	77	for Year 2021
Feb-21	89	1000
Mar-21	59	
Apr-21	68	800
May-21		
Jun-21		600
Jul-21		
Aug-21		400
Sep-21		
Oct-21		200 77 89 50 68 73
Nov-21		77 89 59 68 73
Dec-21		
Avg	73	Jan-21 Feb-21 Mar-21 Apr-21 May-21 Jun-21 Jul-21 Aug-21 Sep-21 Oct-21 Nov-21 Dec-21 Avg
Total	293	

New Tax Lien & Certificate Filings for Years 2005 – 2021 YTD



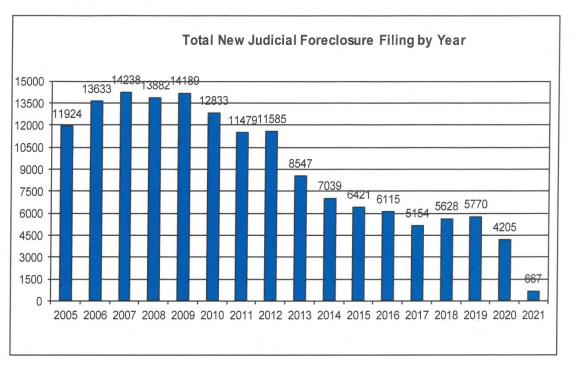
New Tax Lien & Certificate Filings by Month for Year 2021 YTD



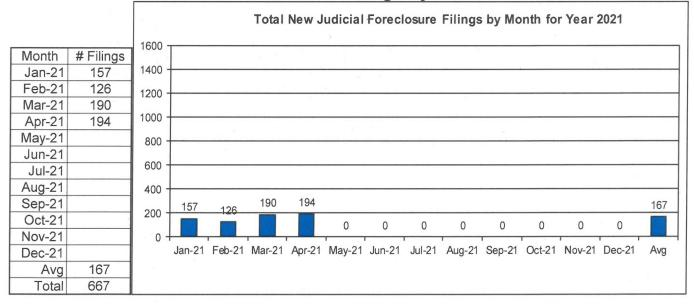


Total New Judicial Foreclosure Filings Years 2005 – 2021 YTD

Year	# Filings
2005	11924
2006	13633
2007	14238
2008	13882
2009	14189
2010	12833
2011	11479
2012	11585
2013	8547
2014	7039
2015	6421
2016	6115
2017	5154
2018	5628
2019	5770
2020	4205
2021YTD	667



Total New Judicial Foreclosure Filings by Month for Year 2021 YTD



Magistrate's Monthly Reports

The Magistrates' Monthly Report consists of 5 reports. Below is a description of each.

Magistrate's Monthly Supplemental Journal Entry Report (R415)

Retrieves total number of supplemental entries and Decrees of Confirmation of Sheriff's sale created during a specific period. A supplemental entry is any journal created by a magistrate, which does not close out a case. For example, any magistrate's order (MG) setting a hearing, any journal entry (JE) ruling on a motion, journals confirming Sheriff's sales, etc.).

Magistrate's Full Disposition Count by Magistrate Report (R413)

Retrieves total number of cases disposed of during a specific period. The dispositions are grouped by Magistrate and then broken down by the type of disposition (i. e. Default, Dismissed with Prejudice, Dismissed without Prejudice, etc.) This report can be printed three different ways. Including tax cases (Full Dispositions), excluding tax cases (Non-Tax Dispositions), and Tax cases only (Tax Dispositions).

Magistrate's Monthly Cases Referred/Reinstated Report (R418)

Retrieves newly filed cases referred to the Magistrates Dept. and cases previously disposed by the Magistrates Dept. that are reinstated and re-referred to the magistrates. The cases are separated by Tax (filing code 1465; Tax Judicial Foreclosure & 1466; Tax Certificate Judicial Foreclosure) and Non-Tax (1460; Judicial Foreclosure Marsh. Of Lien, 1480; Partition, 1470; Quiet Title, misc. (i. e. 1391; Contract Other, etc.).

Magistrate's Monthly Hearing Totals Report (R3146)

Retrieves total number of hearings held during one month. The hearings are grouped by Magistrate and then broken down by what type hearing was held (i. e. Default, Pretrial, etc.).

Magistrate's Monthly Case Load Report (R3147)

Retrieves individual caseload totals for individual magistrates during a specific period. The cases are grouped by magistrate and then broken down by case type (i. e. tax judicial foreclosure, tax certificate judicial foreclosure and non-tax judicial foreclosure).

DATE: 05/12/2021 TIME: 10:36 AM

OFFICE OF THE MAGISTRATES MAGISTRATE'S MONTHLY SUPPLEMENTALS BY CASE REPORTING PERIOD: APRIL 2021

PAGE: 1 CMSR415D

SUPPLEMENTALS		
AUGUSTYN		130
BAKER		0
BUCHA		222
DAY		186
DYKE		205
GONZALEZ		0
GOZELANCZYK		224
HEGYES		220
HIPPLEY		0
JACKSON		216
JACKSON		126
KLEIN		118
LUCAS		164
LUNSFORD		234
WEISS		0
UNACCOUNTED	FOR	0
	TOTAL	2045
CONFIRMATIONS		
	TOTAL	2

DATE: 05/12/2021

TIME: 10:37 AM

CUYAHOGA COUNTY COURT OF COMMON PLEAS OFFICE OF THE MAGISTRATES Full Disposition Count by Magistrate REPORTING PERIOD: FROM 04/01/2021 TO 04/30/2021

PAGE: 1 CMSR413

Magin	Dispose Type	Tax Cert.	Tax Treas.	Total
KCA				3
	Bank	0	1	
	Def Dism	2 0	0 0	
	Ref. Vacate	0	0	
	Court Trial	0	0	
	Other	0	7	
MAG'S T	OTAL	2	8	2
		Υ.		
SMB	Bank	0	0	
	Def	2	0	
	Dism	0	1	3
	Ref. Vacate	0	0	1
	Court Trial	0	0	
MAG'S T	Other OTAL	1 3	23 24	2) <u>4</u> ;
				-
CED	Bank	0	0	(
	Def	4	0	1
	Dism	1	8	1'
	Ref. Vacate	0	0	(
	Court Trial	0	0	
MAG'S T	Other	0	19	20
MAG'S I	UIAL	5	27	<u>49</u>
JTD				
	Bank	0	0	(
	Def	2	0	7
	Dism	0	4	9
	Ref. Vacate Court Trial	0	0 0	C
	Other	1	13	15
MAG'S T		3	17	31
BGG				
BSG	Bank	0	0	0
	Def	1	0	7
	Dism	0	3	7
	Ref. Vacate	0	0	0
	Court Trial	0	0	0
MAG'S TO	Other DTAL	0 1	26 29	28 <u>42</u>
DKH	Bank	0	1	3
	Def	4	0	. 10
	Dism	1	10	24
	Ref. Vacate	0	0	0
	Court Trial Other	0 0	0 32	0 34
MAG'S TO		5	43	<u>54</u> <u>71</u>
ARJ	Bank	0	1	1
	Def	Ő	0	4
	Dism	2	4	13
	Ref. Vacate	0	0	0
	Court Trial	0	0	1
MACIST	Other	0 2	30 35	33
MAG'S TO	TAL	2	35	<u>52</u>
JLJ				
JLJ	Bank	0	0	1
JLJ	Bank Def Dism	0 1 0	0 0 1	1 8 4

Decrees	315
Defaults	73
Other	237
Court Trial	5
Dismissals	117
Bankruptcy	7
Ref. Vacated	0
Grand Total	439

DATE: 05/12/2021

TIME: 10:37 AM

PAGE:	2
CMSR41	3

MagID	Dispose Type	Tax Cert.	Tax Treas.	Total
	Ref. Vacate	0	0	0
	Court Trial	0	0	0
	Other	0	24	25
MAG'S]	MAG'S TOTAL		25	38
MK			1	
IVIN	Bank	0	0	0
	Def	1	0	2
	Dism	0	1	7
	Ref. Vacate	0	0	0
	Court Trial	0	0	0
	Other	0	18	18
<u>MAG'S 1</u>	OTAL	1	19	<u>27</u>
PL) (
FL	Bank	0	0	0
	Def	0	0	0
	Dism	1	6	11
	Ref. Vacate	0	0	0
	Court Trial	0	0	0
	Other	0	9	9
MAG'S T		1	15	<u>20</u>
,				
GL				
	Bank	0	0	0
	Def	1	0	10
	Dism	. 0	4	8
	Ref. Vacate	0	0	0
	Court Trial	0	0	0
MACIC	Other	0	17	20
MAG'S T	UTAL	1	21	<u>38</u>

DATE: 05/12/2021 **TIME:** 10:37 AM

OFFICE OF THE MAGISTRATES MAGISTRATE'S MONTHLY REF/REIN CASES FROM 04/01/2021 TO 04/30/2021

CMSR418

MAGISTRATE			NEW REFE	RRALS			REINSTA	TED	
	-	Tax Treas.	Tax Cert.	Non-Tax	Total	Tax Treas.	Tax Cert.	Non-Tax	Total
AUGUSTYN/KEVIN/C		2	5	9	16	0	0	0	0
BUCHA/STEPHEN/M		5	4	6	15	2	1	0	3
DAY/CHRISTOPHER/E		4	6	10	20	0	0	2	2
DYKE/JOHN/T		8	2	9	19	0	0	0	0
GOZELANCZYK/BRIAN/S		- 12	4	11	27	0	0	0	0
HEGYES/DEAN/K		8	6	12	26	0	0	2	2
JACKSON/AMY/R		7	6	16	29	0	0	0	0
JACKSON/JIM/L		11	6	2	19	0	0	0	0
KLEIN/MONICA/		2	6	5	13	2	0	0	2
LUCAS/PAUL/		9	5	15	29	1	0	0	1
LUNSFORD/GINA/		4	6	10	20	0	0	0	0
TOTAL		72	56	105	233	 5	1	4	10
<u>COMBINED TOTAL</u>	243	11							

DATE: 05/12/2021 TIME: 10:37 AM

OFFICE OF THE MAGISTRATES MAG MONTHLY HEARING TOTALS Reporting Period: April 2021

460

Monthly Hearing Total

PAGE: 1 CMSR3146

AUGUSTYN	3
Default Hearings	0
Tax Hearings Pretrials	0 36
TOTAL:	36
BUCHA	0
Default Hearings Tax Hearings	0
Pretrials	51
TOTAL:	51
DAY	
Default Hearings	0
Tax Hearings	0
Pretrials	25
TOTAL:	25
DYKE	
Default Hearings	0
Tax Hearings Pretrials	0
	31
TOTAL:	31
GOZELANCZYK	
Default Hearings	0
Tax Hearings Pretrials	0 56
TOTAL:	56
HEGYES	
Default Hearings	0
Tax Hearings Pretrials	0 52
TOTAL:	52
JACKSON	
Default Hearings	0
Tax Hearings	0
Pretrials	35
TOTAL:	35
JACKSON	0
Default Hearings	0
Tax Hearings Pretrials	0 44
TOTAL:	44
KLEIN	0
Default Hearings Tax Hearings	0
Pretrials	41
TOTAL:	41
LUCAS Default Hearings	0
Tax Hearings	0
Pretrials	39

DATE: 05/12/2021 TIME: 10:37 AM

OFFICE OF THE MAGISTRATES MAG MONTHLY HEARING TOTALS Reporting Period: April 2021

PAGE: 2 CMSR3146

TOTAL:	39	
LUNSFORD		
Default Hearings	0	
Tax Hearings	0	
Pretrials	50	
TOTAL:	50	

DATE: 05/12/2021 TIME: 10:37 AM

Office of the Magistrates Magistrate's Monthly Case Load MONTH: APRIL 2021

PAGE: 1 CMSR3147

				MO	NTH: APRIL 2021					
Magistrate Name	<i>4</i> 3	Non Tax Total		Tax Cert.	5	Fax Treas.		Total Tax		Total Cases
AUGUSTYN	nus.	72		14		109		123		195
BUCHA		70		12		125		137		207
DAY		99		13		78		91		190
YKE		74		10		131		141		215
OZELANCZYK		169		20		235		255		424
EGYES		144		21		217		238		382
ACKSON		148		26		199		225		373
ACKSON		116		22		187		209		325
LEIN		108		17		153		170		278
UCAS		199		25		340		365		564
UNSFORD		129		12		163		175		304
/EISS		0		0		1		1		1
	Mars (Pars (Pars)	1229		102		1039	-	2120	-	2459
	Non Tax Tot	al: 1328	Cert.Tax Total:	192	Tax Treas. Total:	1938	Total Tax:	2130	Total Cases:	3458

Report CMSR1062 - Judicial Foreclosure Statistics by Judge

Report CMSR1062 provides a list of judicial foreclosure case activity for each Judge. The report identifies how many cases were pending at the beginning of the period. The new cases filed and cases that were transferred in or reactivated are added to the number pending at the beginning of the period. It then shows the type and number of terminations for the period. The total terminations are subtracted from the total pending which provides the pending at the end of the period.

DATE: 05/12/2021 TIME: 10:32 AM Foreclosure Statistics by Judge Reporting Period: April 2021

borting Feriod. April 202

Judge						
AMBROSE, DICK Pending at Beg of Period 64		New Cases Filed 4	Cases Tra	nsferred In / Reactiv 2	vated	Total 70
Terminations Bankruptcy 0	Default 5		Court Trial 0	Dismiss 3	Other 6	Total 14
				Total Pending at	End of Period	56
BELL, RICHARD A Pending at Beg of Period 110		New Cases Filed 2	Cases Tra	nsferred In / Reactiv 1	vated	Total 113
Terminations Bankruptcy 0	Default 1	RefVacated 0	Court Trial 0	Dismiss 2	Other 7	Total 10
			, Y	Total Pending at I	End of Period	103
CALABRESE, DEENA R Pending at Beg of Period 123 Terminations		New Cases Filed 8	Cases Tran	nsferred In / Reactiv 1	rated	Total 132
Bankruptcy 0	Default 0	RefVacated 0	Court Trial 0	Dismiss 4	Other 4	Total 8
1				Total Pending at I	End of Period	124
CLANCY, MAUREEN Pending at Beg of Period 76		New Cases Filed 7	Cases Trar	nsferred In / Reactiv 0	rated	Total 83
Terminations Bankruptcy 0	Default 1	RefVacated 0	Court Trial 0	Dismiss 4	Other 3	Total 8
				Total Pending at E	End of Period	75
COLLIER-WILLIAMS, CASSANDRA Pending at Beg of Period 103		New Cases Filed 6	Cases Tran	nsferred In / Reactiv 0	ated	Total 109
Terminations Bankruptcy 1	Default 2	RefVacated 0	Court Trial 0	Dismiss 2	Other 9	Total 14
				Total Pending at E	End of Period	95
CORRIGAN, BRIAN J Pending at Beg of Period 102		New Cases Filed 5	Cases Tran	sferred In / Reactive 0	ated	Total 107
Terminations Bankruptcy 0	Default 2	RefVacated 0	Court Trial 0	Dismiss 1	Other 6	Total 9
				Total Pending at E	ind of Period	98
CORRIGAN, PETER J Pending at Beg of Period 67		New Cases Filed 3	Cases Tran	sferred In / Reactiva 1	ated	Total 71
Terminations Bankruptcy 0	Default 1	RefVacated 0	Court Trial 0	Dismiss 1	Other 2	Total 4
				Total Pending at E	nd of Period	67

FUERST, NANCY A

7

Cases Transferred In / Reactivated

0

Foreclosure Statistics by Judge

Reporting Period: April 2021

New Cases Filed

PAGE: 2 CMSR1062

Total

100

DATE: 05/12/2021 TIME: 10:32 AM

Pending at Beg of Period

93

Judge

Terminations	95		1		0		100
Terminations	Bankruptcy	Default 1		Court Trial 0	Dismiss 1	Other 6	Total 9
					Total Pending at	End of Period	91
GALL, STEVEN E				14. 14			
	at Beg of Period 105		New Cases Filed 5	Cases Tr	ansferred In / Reacti 0	vated	Total 110
Terminations	Bankruptcy 0	Default 7		Court Trial 0	Dismiss 1	Other 12	Total 20
					Total Pending at	End of Period	90
ALLAGHER, HOLLIE	L						
Pending	at Beg of Period 67		New Cases Filed 4	Cases Tr	ansferred In / Reacting	vated	Total 72
reminations	Bankruptcy 0	Default 3		Court Trial 0	Dismiss 5	Other 5	Total 13
					Total Pending at	End of Period	59
ALLAGHER, KELLY	ANN						
Pending . Terminations	at Beg of Period 134		New Cases Filed 8	Cases Tra	ansferred In / Reactiv 0	vated	Total 142
Terminations	Bankruptcy 0	Default 0	RefVacated 0	Court Trial 0	Dismiss 1	Other 8	Total 9
					Total Pending at 1	End of Period	133
ALLAGHER, SHANN	ON M			-		1	
Pending a	at Beg of Period 176		New Cases Filed 6	Cases Tra	insferred In / Reactiv 1	vated	Total 183
Terminations	Bankruptcy 0	Default 0	RefVacated 0	Court Trial 0	Dismiss 1	Other 0	Total 1
					Total Pending at I	End of Period	182
AUL, DANIEL	1					k.	
	at Beg of Period 128		New Cases Filed 5	Cases Tra	nsferred In / Reactiv 0	rated	Total 133
Terrimitations	Bankruptcy 0	Default 2	RefVacated 0	Court Trial 0	Dismiss 1	Other 15	Total 18
					Total Pending at I	End of Period	115
AGAN, EMILY							
	at Beg of Period 117		New Cases Filed 3	Cases Tra	nsferred In / Reactiv 1	rated	Total 121
rennmations	Bankruptcy 0	Default 1	RefVacated 0	Court Trial 0	Dismiss 1	Other 7	Total 9
				- 18 2	Total Pending at H	End of Period	112
Pending a Terminations AGAN, EMILY	Bankruptcy 0 at Beg of Period 117	2 Default	RefVacated 0 New Cases Filed 3 RefVacated	Court Trial 0 Cases Tra Court Trial	nsferred In / Reactiv O Dismiss 1 Total Pending at H nsferred In / Reactiv 1 Dismiss 1	vated Other 15 End of Period vated Other 7	Tc 1 Tc 1 Tc 1 Tc

KILBANE, ASHLEY

Foreclosure Statistics by Judge

Reporting Period: April 2021

PAGE: 3 CMSR1062

DATE:	05/12/2	021
TIME:	10:32	AM

Judge

Pending at Be	g of Period 113		New Cases Filed 9	Cases Tra	nsferred In / Reactiv 0	vated	Total 122
Terminations	Bankruptcy 0	Default 3	RefVacated 0	Court Trial	Dismiss 3	Other 10	Total 16
					Total Pending at 1	End of Period	106
MATIA, DAVID T Pending at Beg Terminations	g of Period 137	с Ф	New Cases Filed 6	Cases Tra	nsferred In / Reactiv 0	vated	Total 143
	Bankruptcy 0	Default 0	RefVacated 0	Court Trial 0	Dismiss 5	Other 8	Total 13
					Total Pending at H	End of Period	130
MCCORMICK, TIMOTHY Pending at Beg Terminations	g of Period 83	1.485	New Cases Filed 5	Cases Tran	nsferred In / Reactiv 0	rated	Total 88
	Bankruptcy 0	Default 1	RefVacated 0	Court Trial 0	Dismiss 2	Other 4	Total 7
					Total Pending at E	End of Period	81
MCDONNELL, NANCY R Pending at Beg Terminations	g of Period 132		New Cases Filed 10	Cases Trar	sferred In / Reactiv	ated	Total 142
	ankruptcy 1	Default 7	RefVacated 0	Court Trial 0	Dismiss 6	Other 21	Total 35
					Total Pending at E	nd of Period	107
MCGINTY, WILLIAM T Pending at Beg	of Period 115		New Cases Filed	Cases Tran	sferred In / Reactive 0	ated	Total 117
Terminations	ankruptcy 0	Default 6	RefVacated 0	Court Trial 0	Dismiss 1	Other 9	Total 16
					Total Pending at E	nd of Period	101
MIDAY, SHERRIE Pending at Beg	of Period 106		New Cases Filed 6	Cases Tran	sferred In / Reactiva 0	ated	Total 112
Terminations Ba	ankruptcy 0	Default 4	RefVacated 0	Court Trial 0	Dismiss 3	Other 5	Total 12
					Total Pending at E	nd of Period	100
O'DONNELL, JOHN P Pending at Beg	of Period 60		New Cases Filed 7	Cases Trans	sferred In / Reactiva 0	ited	Total 67
Terminations	ankruptcy 0	Default 2	RefVacated 0	Court Trial 0	Dismiss 6	Other 6	Total 14
i.					Total Pending at En	nd of Period	53

RUSSO, JOHN J

Foreclosure Statistics by Judge

Reporting Period: April 2021

PAGE: 4 CMSR1062

Judge						
Pending at Beg of Period 81		New Cases Filed 8	Cases Tra	ansferred In / Reactiv	vated	Total 90
Terminations Bankruptcy 0	Default 3	RefVacated 0	Court Trial 0	Dismiss 2	Other 7	Total 12
×.				Total Pending at	End of Period	78
RUSSO, JOSEPH D						
Pending at Beg of Period 113 Terminations		New Cases Filed 5	Cases Tra	nsferred In / Reactiv 0	vated	Total 118
Bankruptcy	Default 0	RefVacated 0	Court Trial 1	Dismiss 2	Other 8	Total 12
				Total Pending at I	End of Period	106
RUSSO, MICHAEL J						
Pending at Beg of Period 108 Terminations		New Cases Filed 7	Cases Tra	nsferred In / Reactiv 0	rated	Total 115
Bankruptcy 0	Default 1	RefVacated 0	Court Trial 0	Dismiss 3	Other 10	Total 14
				Total Pending at H	End of Period	101
RUSSO, NANCY MARGARET Pending at Beg of Period		New Cases Filed	Cases Tra	nsferred In / Reactiv	ated	Total
Terminations		10	Cases IIa	0	ateu	78
Bankruptcy 0	Default 2	RefVacated 0	Court Trial 0	Dismiss 5	Other 0	Total 7
				Total Pending at E	End of Period	71
SAFFOLD, SHIRLEY STRICKLAND Pending at Beg of Period 126		New Cases Filed 6	Cases Tra	nsferred In / Reactive 1	ated	Total 133
Terminations Bankruptcy 1	Default 2	RefVacated 0	Court Trial 0	Dismiss 12	Other 5	Total 20
				Total Pending at E	nd of Period	113
SANTOLI, ANDREW J. Pending at Beg of Period 74	55 5	New Cases Filed 7	Cases Trar	nsferred In / Reactiva 0	ated	Total 81
Terminations Bankruptcy 1	Default 3	RefVacated 0	Court Trial 0	Dismiss 1	Other 3	Total 8
				Total Pending at E	nd of Period	73
SHAUGHNESSY, MICHAEL P Pending at Beg of Period 178		New Cases Filed 5	Cases Tran	nsferred In / Reactive	ated	Total 183
Terminations Bankruptcy 0	Default 0	RefVacated 0	Court Trial 0	Dismiss 2	Other 9	Total 11
				Total Pending at E	nd of Period	172

SHEEHAN, BRENDAN J

DATE: 05/12/2021

AM

TIME: 10:32

Judge

DATE: 05/12/2021 TIME: 10:32 AM

Foreclosure Statistics by Judge Reporting Period: April 2021

Judge			<i>b</i>			
Pending at Beg of Period 16		New Cases Filed	Cases Tra	nsferred In / Reactiv 0	vated	Tota 1'
Terminations Bankruptcy 0	Default 0	RefVacated 0	Court Trial	Dismiss 1	Other 0	Tota
				Total Pending at I	End of Period	10
SUTULA, JOHN D Pending at Beg of Period		New Cases Filed	Cases Tra	nsferred In / Reactiv	rated	Tota
148 Terminations		6		0		154
Bankruptcy 0	Default 4	RefVacated 0	Court Trial 0	Dismiss 1	Other 6	Tota 1
				Total Pending at E	End of Period	143
SUTULA, KATHLEEN ANN			5. 10	1	ы. <u>1</u>	
Pending at Beg of Period 79 Terminations		New Cases Filed 2	Cases Tran	nsferred In / Reactiv 0	ated	Tota 81
Bankruptcy 0	Default 3	RefVacated 0	Court Trial 0	Dismiss 2	Other 11	Tota 16
				Total Pending at E	End of Period	65
YNENBERG, JOAN						
Pending at Beg of Period 106 Terminations		New Cases Filed 4	Cases Tran	nsferred In / Reactive 2	ated	Tota 112
Bankruptcy	Default 3	RefVacated 0	Court Trial	Dismiss 4	Other 12	Total 20
				Total Pending at E	nd of Period	92
URNER, DEBORAH M Pending at Beg of Period 120	20	New Cases Filed 6	Cases Tran	sferred In / Reactive 0	ated	Total 126
Terminations Bankruptcy 0	Default 3	RefVacated 0	Court Trial 0	Dismiss 5	Other 7	Total 15
				Total Pending at E	nd of Period	111
ODREY, WILLIAM F. B.						
Pending at Beg of Period 174 Terminations		New Cases Filed 9	Cases Tran	sferred In / Reactiva 0	ited	Total 183
Bankruptcy 0	Default 0	RefVacated 0	Court Trial 0	Dismiss 6	Other 1	Total 7
				Total Pending at En		176



Monthly Summary

MONTHLY SUMMARY April 2021

		Г				JU		ALS	OUR	r	ſ	ſ				ſ
NAME	PEND	AS CV	SSIGNI CR	ED TOT	CV	CR	TOT	CV		ΤΟΤ	DISP	CV	PEND FR	DING CR	тот	+ -
			the second second second			-		the second second	-	and the local division of						45
Dick Ambrose	490	43	32	75	0	0	0	0	0	0	60	288	55	162	505	- 15
Richard A. Bell	543	47	31	78	0	0	0	0	0	0	85	269	102	165	536	+ 7
Deena R. Calabrese	507	45	36	81	0	0	0	2	0	2	59	252	123	154	529	- 22
Maureen Clancy	408	40	24	64	0	0	0	0	0	0	71	217	75	109	401	+ 7
Cassandra Collier-Willia	529	45	39	84	0	0	0	0	0	0	86	229	95	203	527	+ 2
Brian J. Corrigan	701	40	28	68	0	0	0	2	0	2	80	455	96	138	689	+ 12
Peter J. Corrigan	520	40	29	69	0	0	0	0	0	0	59	277	66	187	530	- 10
Nancy A. Fuerst	477	37	24	61	0	0	0	0	0	0	78	236	91	133	460	+ 17
Steven E. Gall	543	42	38	80	0	0	0	0	0	0	70	260	90	203	553	- 10
Hollie L. Gallagher	434	44	28	72	0	0	0	1	0	1	72	260	59	115	434	0
Kelly A. Gallagher	533	41	34	75	0	0	0	0	1	1	56	250	133	169	552	- 19
Shannon M. Gallagher	556	41	33	74	0	0	0	0	0	0	50	255	182	143	580	- 24
Daniel Gaul	526	41	33	74	0	0	0	0	0	0	59	229	115	197	541	- 15
Emily Hagan	531	43	31	74	0	0	0	0	0	0	66	229	111	199	539	- 8
Ashley Kilbane	542	42	34	76	0	0	0	0	0	0	84	240	104	190	534	+ 8
David T. Matia	557	40	31	71	0	0	0	0	0	0	80	250	130	168	548	+ 9
Timothy McCormick	489	41	27	68	0	0	0	0	0	0	53	306	81	117	504	- 15
Nancy R. McDonnell	432	42	35	77	0	0	0	0	0	0	77	220	107	105	432	0
William T. McGinty	558	40	29	69	0	0	0	1	0	1	93	276	99	159	534	+ 24
Sherrie Miday	577	43	40	83	0	0	0	0	0	0	65	290	100	205	595	- 18
John P. O'Donnell	475	40	36	76	0	0	0	0	0	0	79	245	53	174	472	+ 3
John J. Russo	363	41	36	77	0	0	0	0	0	0	47	220	77	96	393	- 30
Joseph D. Russo	588	41	29	70	0	0	0	0	0	0	66	281	106	205	592	- 4
Michael J. Russo	493	37	25	62	0	1	1	0	1	1	69	254	101	131	486	+ 7
Nancy Margaret Russo	294	43	23	66	0	0	0	2	0	2	86	120	70	84	274	+ 20
Shirley Strickland Saffold	581	42	31	73	0	0	0	0	0	0	72	294	109	179	582	- 1
Andrew J. Santoli	484	45	39	84	0	0	0	0	0	0	45	283	72	168	523	- 39
Michael P. Shaughnessy	557	42	33	75	0	0	0	1	0	1	70	251	170	141	562	- 5
Brendan J. Sheehan	106	10	5	15	0	0	0	0	0	0	13	72	15	21	108	- 2
John D. Sutula	730	43	33	76	0	0	0	0	0	0	82	330	142	252	724	+ 6
Kathleen Ann Sutula	474	40	30	70	0	0	0	0	0	0	67	239	65	173	477	- 3
Joan Synenberg	507	43	32	75	0	0	0	0	0	0	104	267	91	120	478	+ 29
Deborah M. Turner	583	43	21	64	0	0	0	1	0	1	71	287	110	179	576	+ 7
William F.B. Vodrey	606	41	26	67	0	0	0	0	0	0	72	238	174	189	601	+ 5
TOTALS	17294	1388	1035	2423	0	1	1	10	2	12	2346	8669	3369	5333	17371	- 77
								10		12		0000		0000		



Year to Date Summary

SUMMARY FOR THE COURT January - April 2021

						JU		ALS	OURI	r	1		DEM			
NAME	PEND	CV CV	SSIGNI CR	ED TOT	CV	CR	ΤΟΤ	CV		TOT	DISP	CV	PEND FR	CR	тот	+
Dick Ambrose	484	156	129	285	0	0	0	0	1	1	264	288	55	162	505	- 21
Richard A. Bell	612	154	143	203	0	0	0	1	1	2	373	269	102	165	536	+ 76
Deena R. Calabrese	477	152	120	272	0	0	0	2	0	2	220	252	123	154	529	- 52
Maureen Clancy	417	152	114	266	0	0	0	0	0	0	282	217	75	109	401	+ 16
Cassandra Collier-Willia	483	156	141	297	0	0	0	0	0	0	253	229	95	203	527	- 44
Brian J. Corrigan	663	149	107	256	0	0	0	2	1	3	230	455	96	138	689	- 26
Peter J. Corrigan	522	142	120	262	0	0	0	0	1	1	254	277	66	187	530	- 8
Nancy A. Fuerst	451	143	97	240	0	0	0	0	0	0	231	236	91	133	460	- 9
Steven E. Gall	574	154	123	277	0	0	0	1	0	1	298	260	90	203	553	+ 21
Hollie L. Gallagher	427	155	109	264	0	0	0	2	0	2	257	260	59	115	434	- 7
Kelly A. Gallagher	522	149	127	276	0	0	0	0	1	1	246	250	133	169	552	- 30
Shannon M. Gallagher	548	152	125	277	0	0	0	0	0	0	245	255	182	143	580	- 32
Daniel Gaul	493	150	123	273	0	0	0	0	0	0	225	229	115	197	541	- 48
Emily Hagan	491	157	119	276	0	0	0	0	0	0	228	229	111	199	539	- 48
Ashley Kilbane	506	152	127	279	0	0	0	0	0	0	251	240	104	190	534	- 28
David T. Matia	535	144	129	273	0	0	0	0	0	0	260	250	130	168	548	- 13
Timothy McCormick	485	154	107	261	0	0	0	1	2	3	242	306	81	117	504	- 19
Nancy R. McDonnell	411	138	104	242	0	0	0	0	0	0	221	220	107	105	432	- 21
William T. McGinty	567	149	111	260	0	0	0	1	2	3	293	276	99	159	534	+ 33
Sherrie Miday	516	161	164	325	0	0	0	0	0	0	246	290	100	205	595	- 79
John P. O'Donnell	471	153	123	276	0	0	0	0	2	2	275	245	53	174	472	- 1
John J. Russo	355	149	118	267	0	0	0	0	0	0	229	220	77	96	393	- 38
Joseph D. Russo	568	149	106	255	0	0	0	0	0	0	231	281	106	205	592	- 24
Michael J. Russo	467	143	104	247	0	1	1	1	1	2	228	254	101	131	486	- 19
Nancy Margaret Russo	258	160	102	262	0	0	0	2	1	3	246	120	70	84	274	- 16
Shirley Strickland Saffold	535	161	121	282	0	0	0	0	0	0	235	294	109	179	582	- 47
Andrew J. Santoli	465	153	157	310	0	0	0	0	0	0	252	283	72	168	523	- 58
Michael P. Shaughnessy	540	148	133	281	0	0	0	1	0	1	259	251	170	141	562	- 22
Brendan J. Sheehan	98	35	25	60	0	0	0	0	0	0	50	72	15	21	108	- 10
John D. Sutula	700	150	136	286	0	0	0	0	0	0	262	330	142	252	724	- 24
Kathleen Ann Sutula	494	157	113	270	0	1	1	0	1	1	287	239	65	173	477	+ 17
Joan Synenberg	482	153	121	274	0	0	0	0	0	0	278	267	91	120	478	+ 4
Deborah M. Turner	553	153	130	283	0	0	0	1	0	1	260	287	110	179	576	- 23
William F.B. Vodrey	582	150	104	254	0	0	0	1	0	1	235	238	174	189	601	- 19
TOTALS	16752	5033	4032	9065	0	2	2	16	14	30	8446	8669	3369	5333	17371	- 619



Corrections/Adjustments