

Statistics Report May 2021

Brendan J. Sheehan Administrative and Presiding Judge

TABLE OF CONTENTS

Criminal Statistics

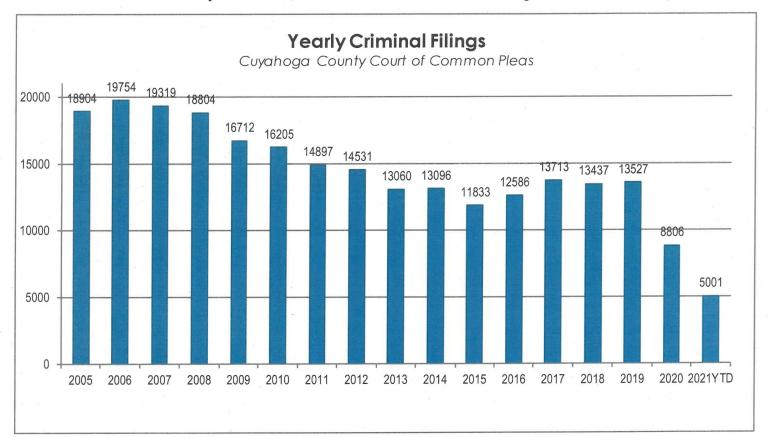
Newly Filed, Re-Activated and Transferred in Cases	4
Yearly Criminal Terminations	
Pending Criminal Cases End of Period	
Clearance Rate	
Arrest to Disposition Timeline	8
Average Arrest to Disposition Timeline (Jail Cases)	9
Average Arrest to Disposition Timeline (Non-Jail Cases)	10
Average Arrest to Disposition Timeline (Jail and Non-Jail Cases)	11
Yearly Average Arrest to Disposition Timeline	12
Indictments and Informations Filed With the Clerk of Courts	13
Bail Case Arraignment Activity	14
Overall Arraignment Statistics	
Foreclosure Statistics	
Total Pending Judicial Foreclosure Cases Referred to Magistrates	17
Total Pending Tax Lien & Certificate Cases Referred to Magistrates	18
Percentage of Pending Judicial Foreclosure Cases By Filing Year	19
Judicial Foreclosure Clearance Rate Year 2021	20
Avg. Number of Days to Disp. (Excl. Bank. Stays & Tax Lien & Tax Cert.)	21
Avg. Number of Days to Disp. (Excl. Bank. Stays & Incl. Tax Lien & Tax Cert.)	22
Total New Judicial Foreclosure Filings	23
New Marsh of Lien/Quiet Title/Partition Case Filings for Years 2005 – 2021 YTD	24
New Marsh of Lien/Quiet Title/Partition Case Filings by month for 2021 YTD	24
New Tax Lien & Certificate Filings for Years 2005 – 2021 YTD	25
New Tax Lien & Certificate Filings by Month for Year 2021 YTD	25
Total New Judicial Foreclosure Filings Years 2005 – 2021 YTD	26
Total New Judicial Foreclosure Filings by Month for Year 2021 YTD	26
Magistrate's Monthly Reports	27
Report CMSR1062 - Judicial Foreclosure Statistics by Judge	35
Monthly Summary	41
Year to Date Summary	
Corrections/Adjustments	45



Criminal Case Statistics

Newly Filed, Re-Activated and Transferred in Cases

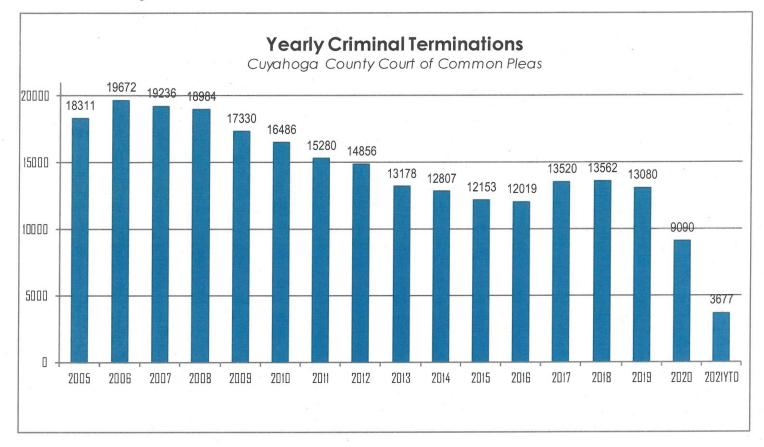
The following chart is a representation of all filed cases in Cuyahoga County Court of Common Pleas from 2005 – May 2021. Newly filed cases are defined as having been arraigned and assigned to a Judge. Re-activated cases are defined as cases where a defendant was unavailable for trial and has now become ready to proceed. Transferred cases are defined as cases moved from one judge's docket to another. This could be due to re-assignment to a Mental Health Judge or after additional information indicates that by Court rule, the case should have been assigned to another Judge.





Yearly Criminal Terminations

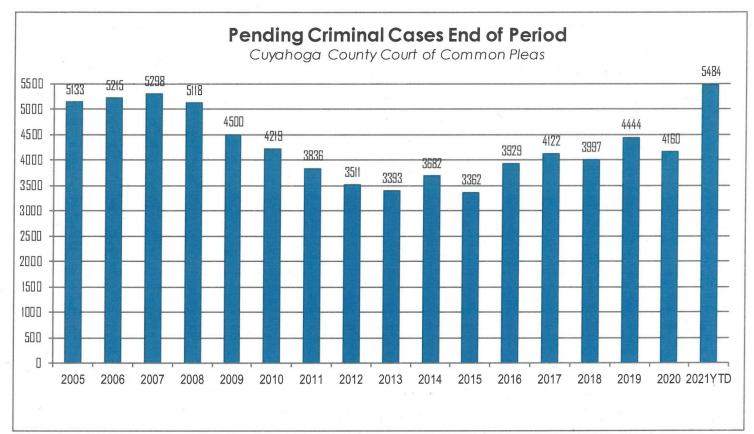
The following chart represents cases that have been terminated by the court from 2005 – May 2021. These cases have been terminated either by trial; plea, dismissal or a defendant is unavailable for trial or sentencing.





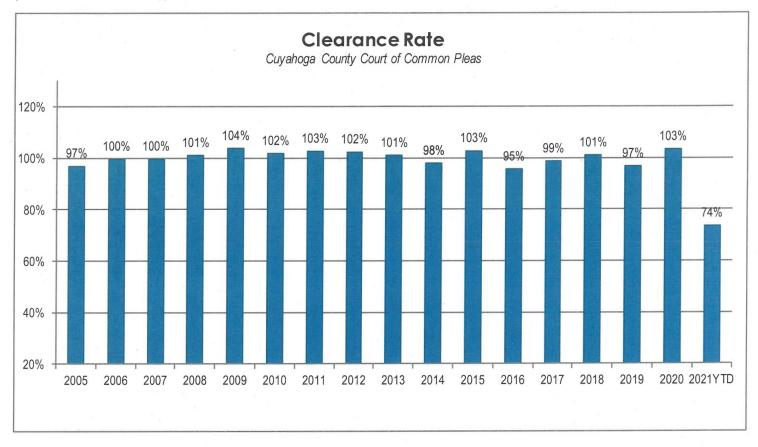
Pending Criminal Cases End of Period

The following chart represents the total number of cases pending at the end of the reporting period from 2005 – May 2021. Pending criminal cases at the end of the period is determined by adding the total number of pending cases at the beginning of the reporting period, and all newly filed, reactivated and transferred in cases. The total number of cases terminated in the period is subtracted from the sum total pending at the beginning of the period to give the value pending at the end of the period.



Clearance Rate

The Clearance Rate is the total number of outgoing cases as a percentage of the number of incoming cases. Clearance rate measures whether the court is keeping up with its incoming caseload. If cases are not disposed in a timely manner, a backlog of cases awaiting disposition will grow. A Clearance Rate of 100% indicates that at least as many cases have been filed, reopened, or reactivated in a period have been disposed.



Arrest to Disposition Timeline

Arrest to disposition timeline is a method to measure how felony cases flow through the Cuyahoga County Criminal Justice System. By capturing how long a case takes to move from stage to stage, we can examine where problems may exist and where potential improvements in case processing can be made.

The source data was extracted from the Cuyahoga County Court of Common Pleas Case Management System. The overall population of sample data was based on cases terminated in a given month excluding cases that have gone through diversion programs. A case is defined as a defendant and all charges involved in a single incident. The period for the extracted data is from May 2021.

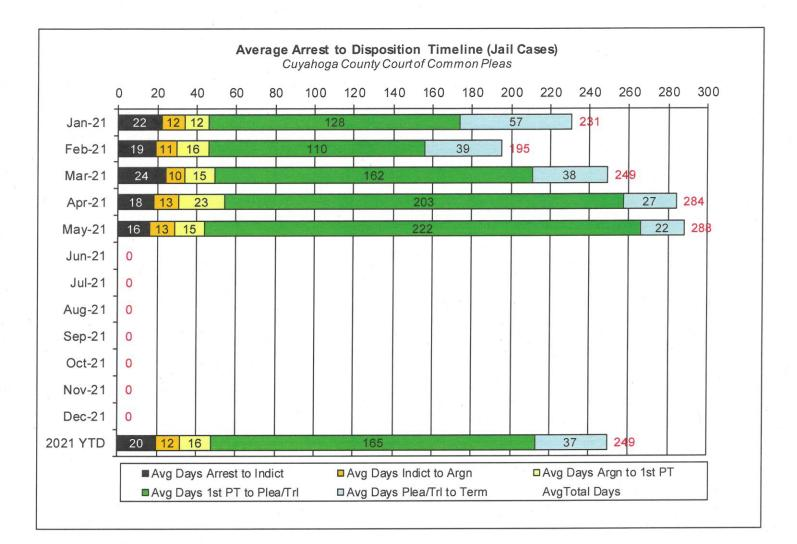
The stages examined were:

Arrest to Indictment Indictment to Arraignment Arraignment to 1st Pre-Trial 1st Pre-Trial to Plea/Trial Plea/Trial to Termination

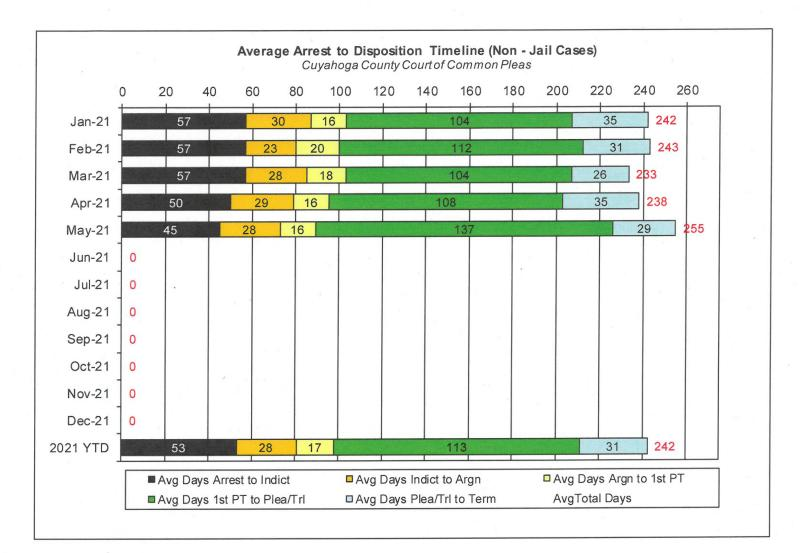
Due to the fact that each case may or may not have all of the stage date elements, a method to arrive at stage averages was applied. For a case to be included in the average for a stage there would need to be both dates for the given stage. A case would be included in the Arrest to Indictment stage if both arrest date and indictment date were available. This method was applied to each of the five stages. Next we calculated the total number of cases that met the date criteria for each of the ranges and also the total number of days between each date. To arrive at an average, the total number of days for each case in each range was calculated and divided by the total number of cases that met the date criteria. If a case had a time period or periods where the defendant was capiased or referred to the Psych Clinic, that amount of time was subtracted from the appropriate range. For re-indicted cases, the original arrest date is used.

The following three charts are for Jail, Non-Jail and combined Jail and Non-Jail cases. Jail and Non-Jail cases are defined by the posting of bond prior to plea or trial.

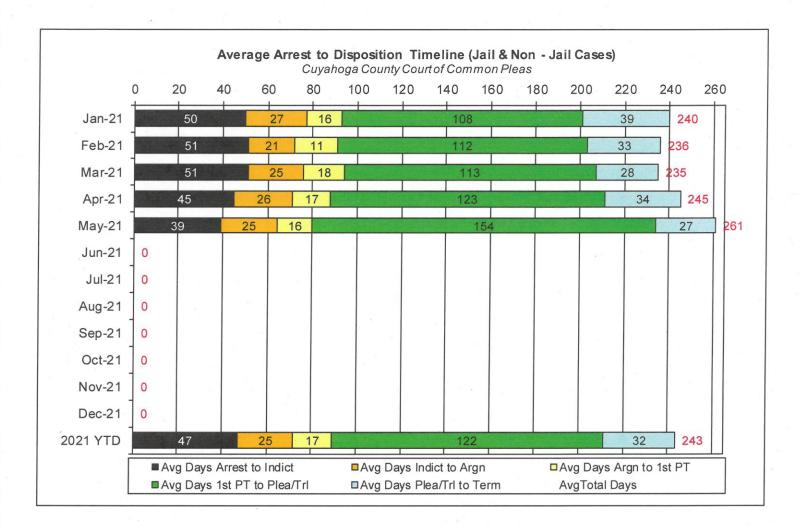
Average Arrest to Disposition Timeline (Jail Cases)

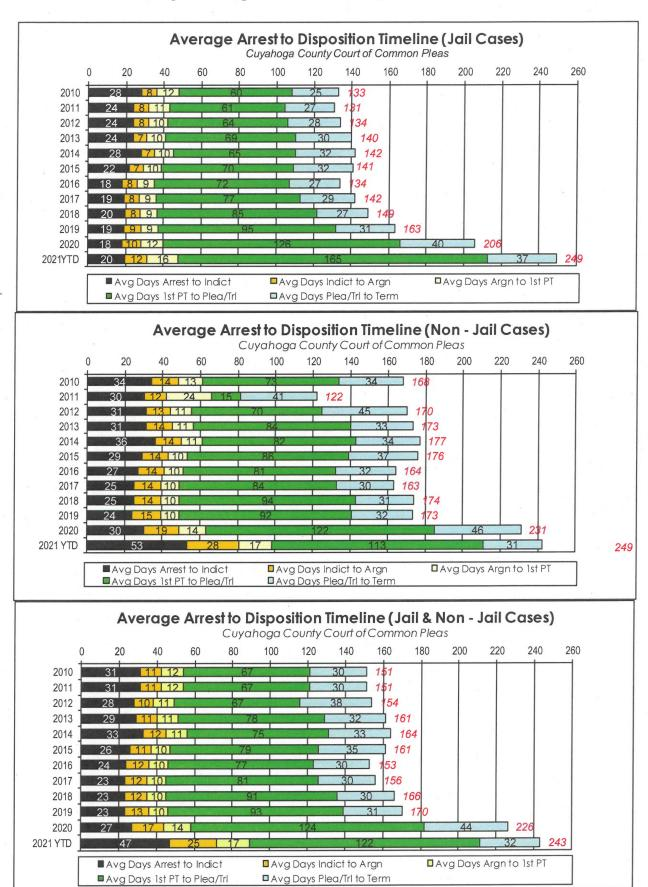


Average Arrest to Disposition Timeline (Non-Jail Cases)



Average Arrest to Disposition Timeline (Jail and Non-Jail Cases)

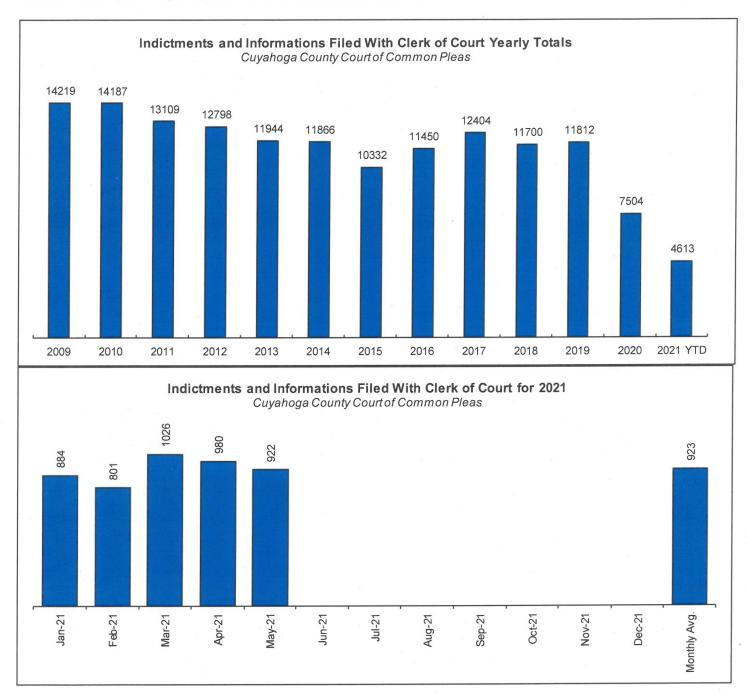




Yearly Average Arrest to Disposition Timeline

Indictments and Informations Filed With the Clerk of Courts

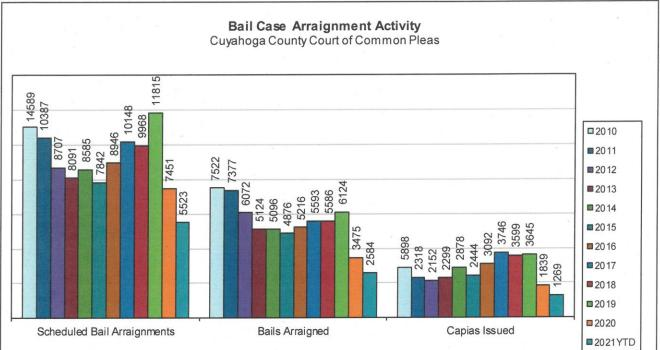
The following charts are reflective of Indictments and Informations filed with the Criminal Clerk of Courts from 2000. The source for this information was the Criminal Clerk's Office.

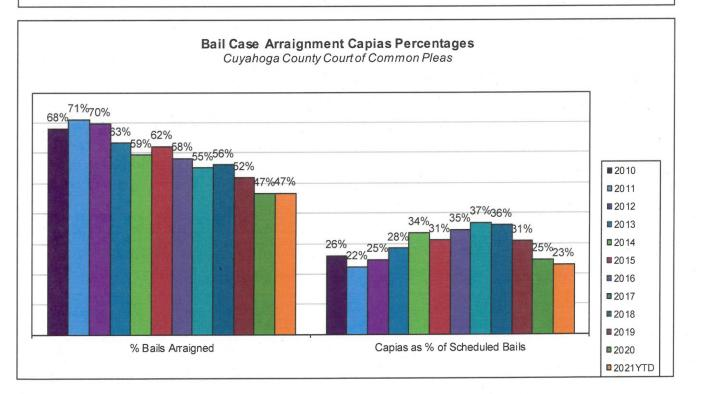




Bail Case Arraignment Activity

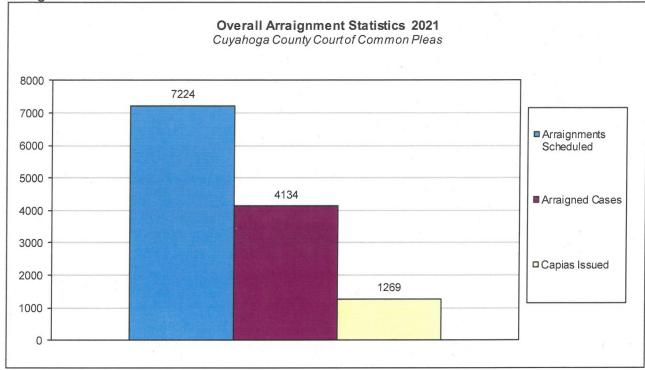
The following charts are reflective of arraignment activity where the defendant was not incarcerated at the time of arraignment. The source for this information was the Criminal Records Department.

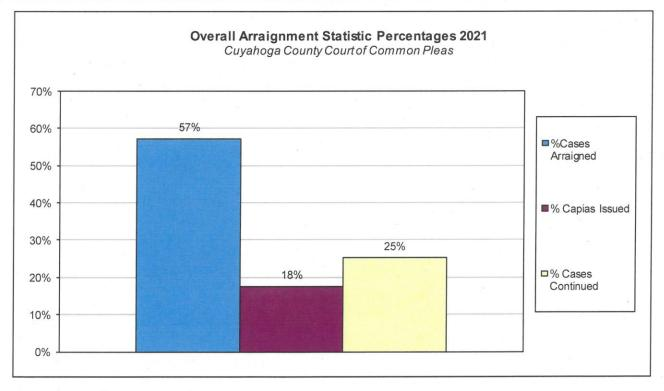




Overall Arraignment Statistics

The arraignment statistics were provided by the Criminal Records Department. They are provided to give a representation of arraignment activity in the Court in 2021. These statistics include jail and non – jail arraignments.





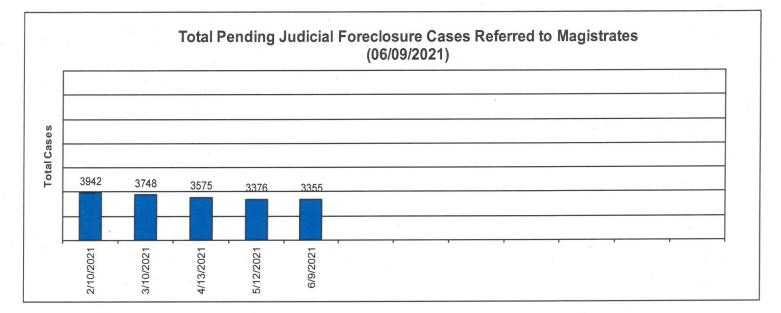


Judicial Foreclosure Statistics

¹ For clarification purposes, Foreclosure cases in this report are identified as Judicial Foreclosure filings (filing codes 1460 (Foreclosure Marsh. Of Lien), 1465(Tax Lien), 1466 (Tax Certificate), 1470 (Quiet Title), and 1480 (Partition)). These cases are different from Board of Revision Foreclosures, which are not reported here.

Total Pending Judicial Foreclosure Cases Referred to Magistrates

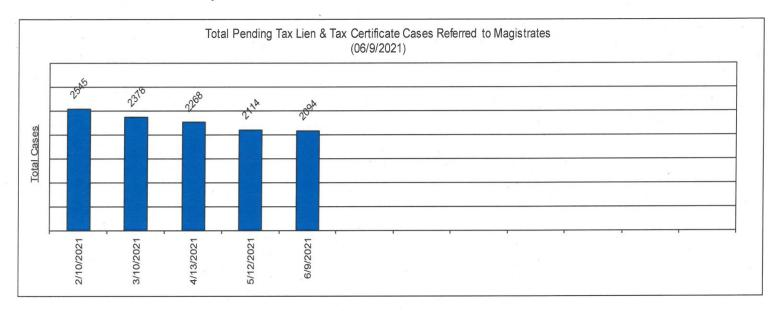
The following chart is a display of the total number of pending Judicial Foreclosure cases referred to the Magistrates on specific dates. The table below shows the number of these cases pending from each year since 2005.



	As of:	2/10/2021	3/10/2021	4/13/2021	5/12/2021	6/9/2021				
Year	-								*	
2011		0	0	0	0	0	 			
2012		1	1	1	1	1		E.		
2013		2	2	2	1	1				
2014		3	4	4	4	4				
2015		6	6	7	7	6				
2016		10	9	8	8	9				
2017		16	15	15	13	12				
2018		60	58	50	47	44		1 C		1
2019		721	631	577	514	483		P		
2020		2911	2660	2342	2021	1824				
2021		212	362	569	760	971				
Total		3942	3748	3575	3376	3355				

Total Pending Tax Lien & Certificate Cases Referred to Magistrates

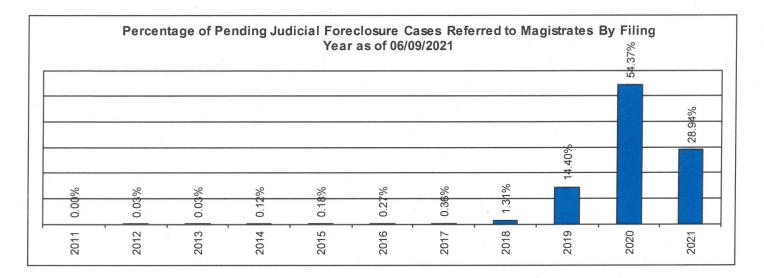
The following chart is a display of the number of pending tax Judicial Foreclosure cases referred to the Magistrates on specific dates. The table below shows the number of pending tax Judicial Foreclosure cases in each year since 2005.



		-								
	As of:	2/10/2021	3/10/2021	4/13/2021	5/12/2021	6/9/2021				
Year										
2010		1	1	1	1	1				
2011		0	0	0	0	0				
2012		1	1	1	1	1				
2013		2	2	2	1	1				
2014	3	0	1	1	1	1				
2015		5	5	6	6	5				
2016		3	3	3	3	4		1.1		
2017		2	2	2	1	1				
2018		16	13	9	9	8				
2019		249	183	157	131	122				
2020		2183	2007	1784	1533	1373				
2021		83	160	302	427	577				
Total		2545	2378	2268	2114	2094				

Percentage of Pending Judicial Foreclosure Cases By Filing Year

The following chart is a representation of the total number of pending Judicial Foreclosure cases by filing year expressed as a percentage on a specific date. The table below is the supporting data for this chart.

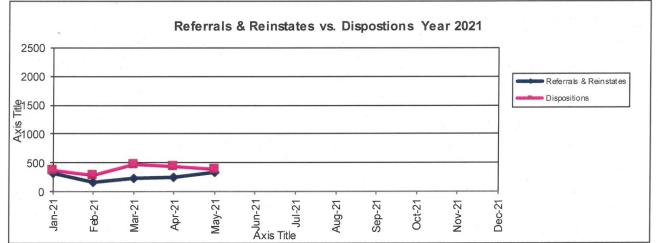


	As of:	6/9/2021	% of Total
Year			
2011		0	0.00%
2012		1	0.03%
2013		1	0.03%
2014		4	0.12%
2015		6	0.18%
2016		9	0.27%
2017	-	12	0.36%
2018		44	1.31%
2019		483	14.40%
2020		1824	54.37%
2021		971	28.94%
Total		3355	100.00%

Judicial Foreclosure Clearance Rate Year 2021

The Clearance Rate is the number of outgoing cases as a percentage of the number of incoming cases. Clearance rate measures whether the court is keeping up with its incoming caseload. If cases are not disposed in a timely manner, a backlog of cases awaiting disposition will grow. A Clearance Rate of 100% indicates that at least as many cases as have been filed, reopened, or reactivated in a period have been disposed.



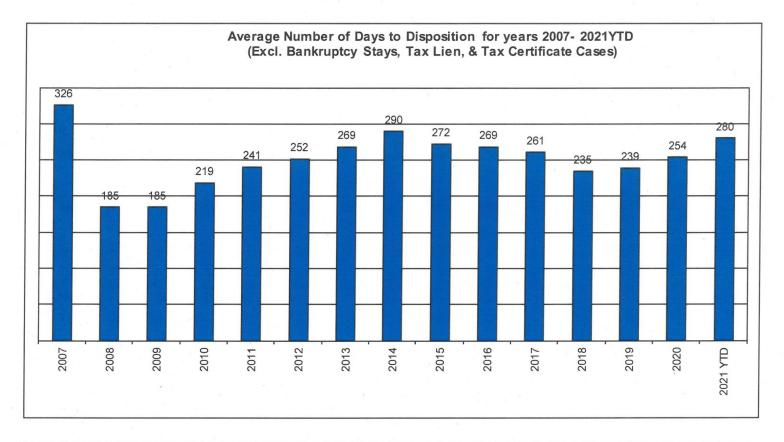


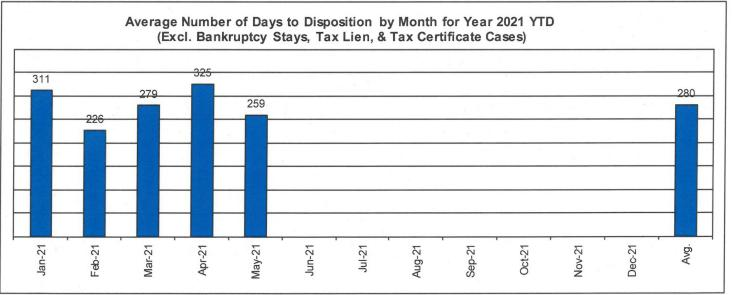
	Referrals &		Clearance
	Reinstates	Dispositions	Rate
Jan-21	316	371	117%
Feb-21	167	288	172%
Mar-21	234	463	198%
Apr-21	243	439	181%
May-21	326	380	117%
Jun-21			
Jul-21			
Aug-21			
Sep-21		10 gr	
Oct-21			
Nov-21			
Dec-21		5-	
Avg	257	388	151%
Total	1286	1941	



Avg. Number of Days to Disp. (Excl. Bank. Stays & Tax Lien & Tax Cert.)

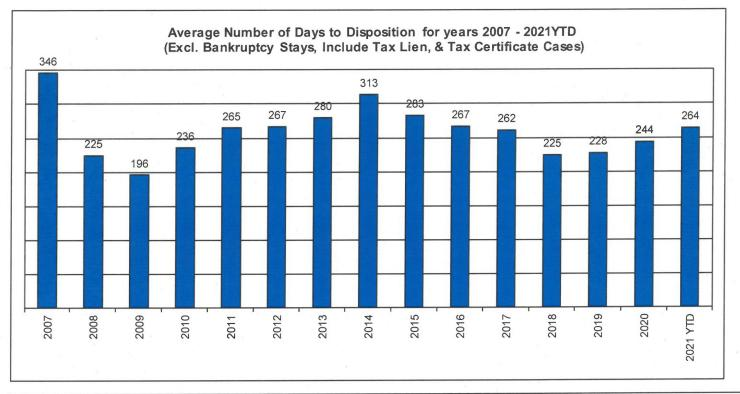
The average number of days to disposition is the number of days from filing to a final disposition entry being filed with the Clerk of Court. The data sample is based on all judicial foreclosure cases terminated by decree or dismissal (cases terminated by bankruptcy are not included) in a month. Each case is examined to determine the number of days between filing and termination with the periods that a case may have been in bankruptcy subtracted. Adding the total days of all of the cases minus bankruptcy periods and dividing by the total number of cases calculates the average. In the following chart, tax judicial foreclosure cases are excluded.

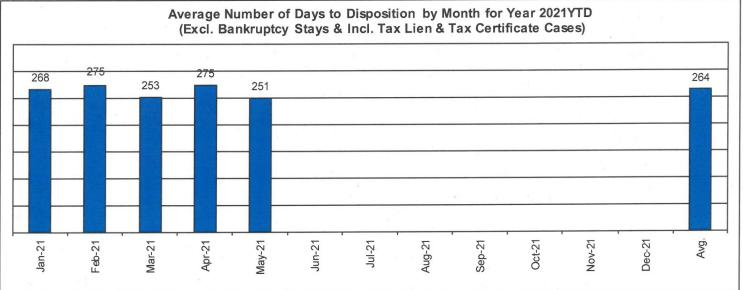




Avg. Number of Days to Disp. (Excl. Bank. Stays & Incl. Tax Lien & Tax Cert.)

The average number of days to disposition is the number of days from filing to a final disposition entry being filed with the Clerk of Court. The data sample is based on all Judicial Foreclosure cases terminated by decree or dismissal (cases terminated by bankruptcy are not included) in a month. Each case is examined to determine the number of days between filing and termination with the periods that a case may have been in bankruptcy subtracted. Adding the total days of all of the cases minus bankruptcy periods and dividing by the total number of cases calculates the average. In the following chart, all types of Judicial Foreclosure cases are included.

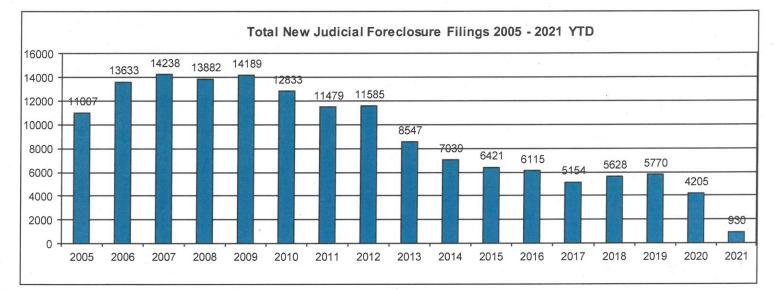




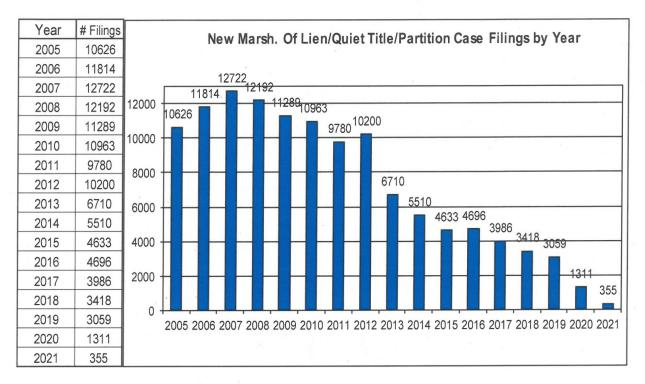
Total New Judicial Foreclosure Filings

The following charts are provided as a historical view of new judicial foreclosure filings.

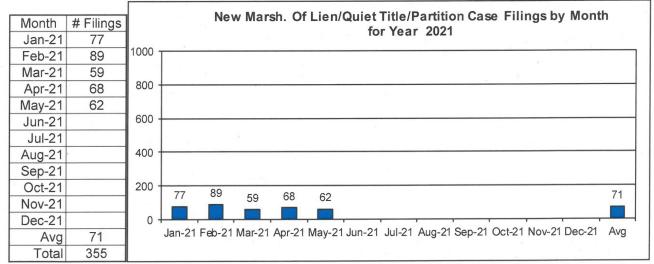
- 1. Total New Judicial Foreclosure Filings from 2000 2021 by year
- 2. Total New Marsh of Lien/Quiet Title/Partition Filings from 2005 2021 by month
- 3. Total New Tax Lien & Tax Certificate Filings for 2005 2021 by month
- 4. Total New Judicial Foreclosure Filings from 2005 2021 by month



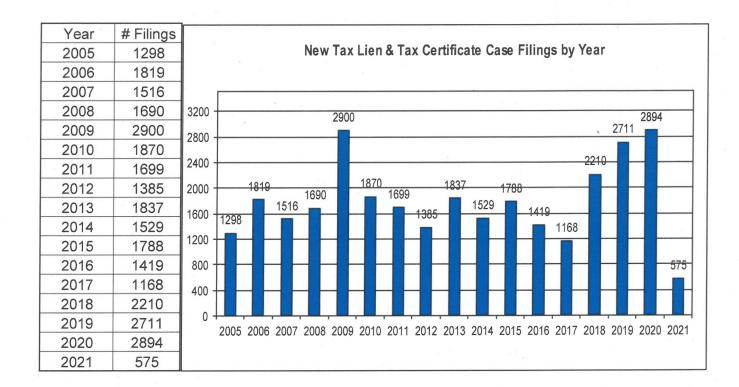
New Marsh of Lien/Quiet Title/Partition Case Filings for Years 2005 – 2021 YTD



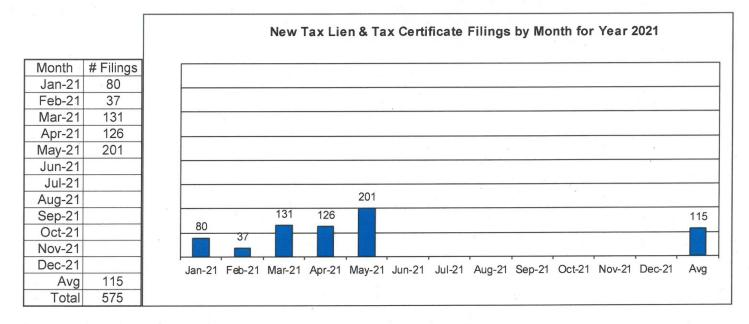
New Marsh of Lien/Quiet Title/Partition Case Filings by month for 2021 YTD



New Tax Lien & Certificate Filings for Years 2005 – 2021 YTD



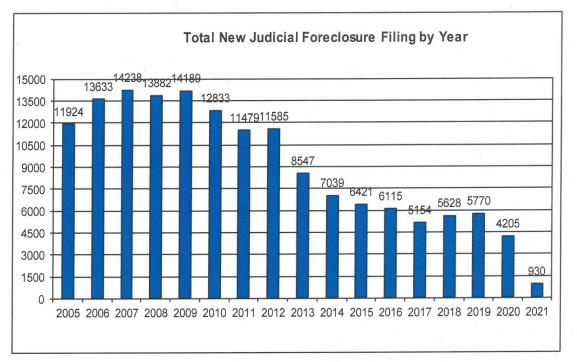
New Tax Lien & Certificate Filings by Month for Year 2021 YTD



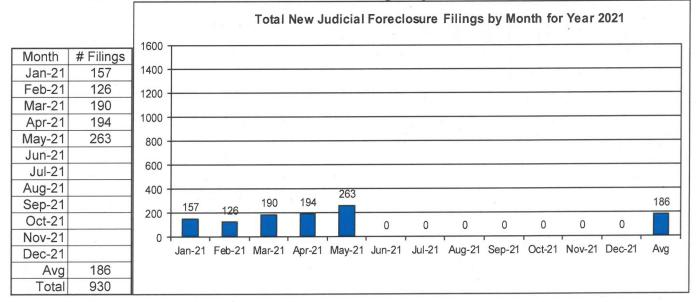
[25]

Total New Judicial Foreclosure Filings Years 2005 – 2021 YTD

Year	# Filings
2005	11924
2006	13633
2007	14238
2008	13882
2009	14189
2010	12833
2011	11479
2012	11585
2013	8547
2014	7039
2015	6421
2016	6115
2017	5154
2018	5628
2019	5770
2020	4205
2021YTD	930



Total New Judicial Foreclosure Filings by Month for Year 2021 YTD



Magistrate's Monthly Reports

The Magistrates' Monthly Report consists of 5 reports. Below is a description of each.

Magistrate's Monthly Supplemental Journal Entry Report (R415)

Retrieves total number of supplemental entries and Decrees of Confirmation of Sheriff's sale created during a specific period. A supplemental entry is any journal created by a magistrate, which does not close out a case. For example, any magistrate's order (MG) setting a hearing, any journal entry (JE) ruling on a motion, journals confirming Sheriff's sales, etc.).

Magistrate's Full Disposition Count by Magistrate Report (R413)

Retrieves total number of cases disposed of during a specific period. The dispositions are grouped by Magistrate and then broken down by the type of disposition (i. e. Default, Dismissed with Prejudice, Dismissed without Prejudice, etc.) This report can be printed three different ways. Including tax cases (Full Dispositions), excluding tax cases (Non-Tax Dispositions), and Tax cases only (Tax Dispositions).

Magistrate's Monthly Cases Referred/Reinstated Report (R418)

Retrieves newly filed cases referred to the Magistrates Dept. and cases previously disposed by the Magistrates Dept. that are reinstated and re-referred to the magistrates. The cases are separated by Tax (filing code 1465; Tax Judicial Foreclosure & 1466; Tax Certificate Judicial Foreclosure) and Non-Tax (1460; Judicial Foreclosure Marsh. Of Lien, 1480; Partition, 1470; Quiet Title, misc. (i. e. 1391; Contract Other, etc.).

Magistrate's Monthly Hearing Totals Report (R3146)

Retrieves total number of hearings held during one month. The hearings are grouped by Magistrate and then broken down by what type hearing was held (i. e. Default, Pretrial, etc.).

Magistrate's Monthly Case Load Report (R3147)

Retrieves individual caseload totals for individual magistrates during a specific period. The cases are grouped by magistrate and then broken down by case type (i. e. tax judicial foreclosure, tax certificate judicial foreclosure and non-tax judicial foreclosure).

DATE: 06/09/2021 TIME: 10:55 AM

OFFICE OF THE MAGISTRATES MAGISTRATE'S MONTHLY SUPPLEMENTALS BY CASE REPORTING PERIOD: MAY 2021

PAGE: 1 CMSR415D

SUPPLEMENTALS		
AUGUSTYN		117
BAKER		0
BUCHA		195
DAY		163
DYKE		214
GONZALEZ		0
GOZELANCZYK		161
HEGYES		151
HIPPLEY		0
JACKSON		183
JACKSON		118
KLEIN		114
LUCAS		52
LUNSFORD		189
WEISS		0
UNACCOUNTED	FOR	0
	TOTAL	1657
CONFIRMATIONS		
	TOTAL	0

DATE: 06/09/2021

TIME: 10:57 AM

CUYAHOGA COUNTY COURT OF COMMON PLEAS OFFICE OF THE MAGISTRATES Full Disposition Count by Magistrate REPORTING PERIOD: FROM 05/01/2021 TO 05/31/2021

Decrees

Dismissals

Bankruptcy

Ref. Vacated

Grand Total

Defaults Other Court Trial 265 59 194

12

109

6

0

380

PAGE: 1 CMSR413

	Dispose Type	Tax Cert.	Tax Treas.	Total
KCA				
	Bank	0	0	
	Def Dism	0	0	4
	Ref. Vacate	0	$1 \\ 0$	
	Court Trial	0	0	
	Other	0	11	1
MAG'S T		0	12	24
				14.1
SMB				
	Bank	0	0	(
	Def	1	0	
	Dism	0	5	12
	Ref. Vacate	0	0	(
	Court Trial	0	0]
MAG'S T	Other OTAL	0 1	13 18	14 <u>30</u>
	7			
CED				
	Bank	0	0	1
	Def	1	0	2
	Dism Def Vegete	2 0	0	7
	Ref. Vacate		0	0
	Court Trial Other	0	0 12	2 13
MAG'S T		3	12	<u>25</u>
JTD				
	Bank	0	0	0
	Def	1	0	2
	Dism	2	5	14
	Ref. Vacate	0	0	0
	Court Trial Other	0	0 13	0 16
MAG'S T		3	13	<u>32</u>
MARCO D I			10	54
BSG				
200	Bank	0	0	0
	Def	2	0	2
	Dism	0	2	11
	Ref. Vacate	0	0	0
	Court Trial	0	0	0
	Other	0	16	17
MAG'S T	<u>OTAL</u>	2	18	<u>30</u>
DKH				
DKII	Bank	0	0	0
	Def	1	0	14
	Dism	0	4	8
	Ref. Vacate	0	0	0
	Court Trial	0	0	0
MACIET	Other	1 2	44	48
MAG'S TO	JIAL	2	48	<u>70</u>
ARJ				
	Bank	0	0	1
	Def	0	0	3
	Dism	1	1	11
	Ref. Vacate	0	0	0
	Court Trial	0	0	0 4
	Other	0	2 3	4 19
MACIET	JIAL	1	3	19
MAG'S TO				
			2 2	
MAG'S TO	Bank	0	0	0
	Bank Def	0 0	0 0	05

1	11	n	1

DATE: 06/09/2021

TIME: 10:57 AM

CUYAHOGA COUNTY COURT OF COMMON PLEAS OFFICE OF THE MAGISTRATES Full Disposition Count by Magistrate REPORTING PERIOD: FROM 05/01/2021 TO 05/31/2021

MagID	Dispose Type	Tax Cert.	Tax Treas.	Total
	Ref. Vacate	0	0	C
	Court Trial	0	0	C
	Other	0	14	16
MAG'S	<u>FOTAL</u>	0	16	28
МК	i.			
IVIA	Bank	0	2	3
	Def	6	õ	13
	Dism	1	2	9
	Ref. Vacate	0	0	0
	Court Trial	0	Ő	1
	Other	Ő	14	16
MAG'S		7	18	<u>42</u>
PL				
rL	Bank	0	0	0
	Def	1	0	5
	Dism	0	3	9
	Ref. Vacate	0	0	0
	Court Trial	0	0	2
	Other	0	12	12
MAG'S 1		ů 1	15	28
GL				
0.0	Bank	0	1	1
	Def	0	0	6
	Dism	0	6	18
	Ref. Vacate	. 0	0	0
	Court Trial	0	0	1
	Other	0	26	26
MAG'S 1	OTAL	0	33	52

DATE: 06/09/2021 **TIME:** 10:58 AM

OFFICE OF THE MAGISTRATES MAGISTRATE'S MONTHLY REF/REIN CASES FROM 05/01/2021 TO 05/31/2021

CMSR418

MAGISTRATE			NEW REFE	RRALS		REINSTA	TED		
		Tax Treas.	Tax Cert.	Non-Tax	Total	Tax Treas.	Tax Cert.	Non-Tax	Total
AUGUSTYN/KEVIN/C		8	1	9	18	0	0	0	0
BUCHA/STEPHEN/M		5	4	13	22	1	0	0	1
DAY/CHRISTOPHER/E		22	4	14	40	0	0	0	0
DYKE/JOHN/T		12	5	7	24	0	0	0	0
GOZELANCZYK/BRIAN/S		16	4	13	33	0	0 .	0	0
HEGYES/DEAN/K		14	4	10	28	0	0	1	1
JACKSON/AMY/R		11	4	8	23	0	0	0	0
JACKSON/JIM/L		16	2	14	32	0	0	1	1
KLEIN/MONICA/		15	8	15	38	0	0	0	0
LUCAS/PAUL/		21	1	13	35	0	0	0	0
LUNSFORD/GINA/		17	2	10	29	0	0	1	1
3		12							
TOTAL		157	39	126	322	1	0	3	4
COMBINED TOTAL	326								

DATE: 06/09/2021 TIME: 10:58 AM

516

PAGE: 1 **CMSR3146**

OFFICE OF THE MAGISTRATES MAG MONTHLY HEARING TOTALS Reporting Period: May 2021

Monthly Hearing Total

AUGUSTYN		0
Default Hearings		0
Tax Hearings Pretrials		0
Pretrials		32
TOTAL:		32
BUCHA		
Default Hearings		0
Tax Hearings		Ő
Pretrials		52
TOTAL:	40 - H	52
DAV		
DAY Default Hearings		0
Default Hearings		0
Tax Hearings Pretrials		
Pretriais		29
TOTAL:		29
DYKE		
Default Hearings		0
Tax Hearings		0
Pretrials		53
TOTAL:	· · · · · · · · · · · · · · · · · · ·	53
TOTAL.		55
GOZELANCZYK		
Default Hearings		0
Tax Hearings		0
Pretrials		44
TOTAL:		44
HEGYES		
Default Hearings		0
Tax Hearings		0
Pretrials		51
	-	
TOTAL:		51
JACKSON		
Default Hearings		0
Tax Hearings		0
Pretrials		48
TOTAL:		48
JACKSON		
Default Hearings		0
Tax Hearings		0
Pretrials		70
TOTAL:		70
KLEIN		0
Default Hearings		0
Tax Hearings		0
Pretrials		34
TOTAL:	3	34
LUCAS		
Default Hearings		0
Tax Hearings		0
Pretrials	4	56

DATE: 06/09/2021 TIME: 10:58 AM

OFFICE OF THE MAGISTRATES MAG MONTHLY HEARING TOTALS Reporting Period: May 2021

TOTAL:	56
LUNSFORD	
Default Hearings	0
Tax Hearings	0
Pretrials	47
TOTAL:	47

PAGE: 2 CMSR3146

CUYAHOGA	COUNTY	COURT O	F COMMON J	PLEAS

DATE: 06/09/2021 TIME: 10:58 AM

Office of the Magistrates Magistrate's Monthly Case Load MONTH: MAY 2021

PAGE: 1 CMSR3147

Magistrate Name	ľ	Non Tax Total		Tax Cert.	1	Tax Treas.		Total Tax		Total Cases
AUGUSTYN		69		15	30	105		120		189
BUCHA		71		15		113		128		199
DAY		103		14		88		102		205
OYKE		70		12		125		137		207
OZELANCZYK		171		22		233		255		426
EGYES		135		23		183		206		341
ACKSON		140		29		207		236		376
ACKSON		119		24		187		211		330
LEIN		105		18		150		168		273
UCAS		200		25		346		371		571
UNSFORD		121		14		147		161		282
VEISS		0		0		1		1		1
	-	1204		211		1005	-	2006	Tetel Comm	2400
	Non Tax Total:	1304	Cert.Tax Total:	211	Tax Treas. Total:	1885	Total Tax:	2096	Total Cases:	3400

Report CMSR1062 - Judicial Foreclosure Statistics by Judge

Report CMSR1062 provides a list of judicial foreclosure case activity for each Judge. The report identifies how many cases were pending at the beginning of the period. The new cases filed and cases that were transferred in or reactivated are added to the number pending at the beginning of the period. It then shows the type and number of terminations for the period. The total terminations are subtracted from the total pending which provides the pending at the end of the period.

DATE: 06/09/2021 TIME: 10:48 AM Foreclosure Statistics by Judge Reporting Period: May 2021

PAGE: 1 CMSR1062

Judge										
AMBROSE, DICK Pending at Beg of Period 56		New Cases Filed 14	Cases Tr	Cases Transferred In / Reactivated 0						
Terminations Bankruptcy 0	Default 1	RefVacated 0	Court Trial 0	Dismiss 2	Other 1	Total 4				
				Total Pending at E	and of Period	66				
BELL, RICHARD A Pending at Beg of Period 103		New Cases Filed	Cases Tra	ansferred In / Reactiva 0	ated	Total 116				
Terminations Bankruptcy 0	Default 2	RefVacated 0	Court Trial 0	Dismiss 7	Other 12	Total 21				
	5.			Total Pending at E	nd of Period	95				
CALABRESE, DEENA R Pending at Beg of Period 124 Terminations		New Cases Filed 12	Cases Tra	ansferred In / Reactiva 0	ated	Total 136				
Bankruptcy 2	Default 6	RefVacated 0	Court Trial 0	Dismiss 1	Other 9	Total 18				
				Total Pending at E	nd of Period	118				
CLANCY, MAUREEN Pending at Beg of Period 75		New Cases Filed 8	Cases Tra	ansferred In / Reactiva 0	ated	Total 83				
Terminations Bankruptcy 0	Default 0	RefVacated 0	Court Trial 0	Dismiss 3	Other 9	Total 12				
				Total Pending at Er	nd of Period	71				
COLLIER-WILLIAMS, CASSANDRA Pending at Beg of Period 95	17 - 1 14	New Cases Filed 9	Cases Tra	Total 105						
Terminations Bankruptcy 0	Default 4	RefVacated 0	Court Trial 0	Dismiss 1	Other 2	Total 7				
	£			Total Pending at Er	nd of Period	98				
ORRIGAN, BRIAN J Pending at Beg of Period 98		New Cases Filed 8	Cases Tra	nsferred In / Reactiva 0	ted	Total 106				
Terminations Bankruptcy 0	Default 1	RefVacated 0	Court Trial 0	Dismiss 3	Other 5	Total 9				
				Total Pending at Er	nd of Period	97				
ORRIGAN, PETER J Pending at Beg of Period 67		New Cases Filed 5	Cases Tra	nsferred In / Reactiva 0	ted	Total 72				
Terminations Bankruptcy 0	Default 2	RefVacated 0	Court Trial 0	Dismiss 3	Other 6	Total 11				
				Total Pending at Er	nd of Period	61				

FUERST, NANCY A

DATE: 06/09/2021 TIME: 10:48 AM Foreclosure Statistics by Judge

Reporting Period: May 2021

Judge					D 8				
Pending at Beg of Period 91		New Cases Filed 7	Cases Tra	ansferred In / Reactivated 0	Total 98				
Terminations				0	20				
Bankruptcy 0	Default 0	RefVacated 0	Court Trial 0	Dismiss Of 1	ther Total 3 4				
				Total Pending at End of Per	riod 94				
GALL, STEVEN E Pending at Beg of Period 90	2	New Cases Filed 10	Cases Tra	ansferred In / Reactivated 0	Total 100				
Terminations Bankruptcy 0	Default 1	RefVacated 0	Court Trial 0	Dismiss Ot	her Total 5 9				
				Total Pending at End of Per	iod 91				
GALLAGHER, HOLLIE L Pending at Beg of Period 59	e e .	New Cases Filed 6	Cases Tra	nsferred In / Reactivated	Total 65				
Terminations Bankruptcy 0	Default 0	RefVacated 0	Court Trial 0	Dismiss Ot	her Total 5 8				
				Total Pending at End of Per	iod 57				
GALLAGHER, KELLY ANN Pending at Beg of Period 133		New Cases Filed 7	Cases Tra	Total 140					
Terminations Bankruptcy 0	Default 1	RefVacated 0	Court Trial	Dismiss Oth 3	her Total 7 11				
				Total Pending at End of Peri	iod 129				
GALLAGHER, SHANNON M Pending at Beg of Period 182 Terminations	8) 8	New Cases Filed 11	Cases Tra	Total 193					
Bankruptcy 0	Default 5	RefVacated 0	Court Trial 0	Dismiss Oth 1	ner Total 9 15				
				Total Pending at End of Peri	od 178				
GAUL, DANIEL Pending at Beg of Period 115	6	New Cases Filed 12	Cases Tra	nsferred In / Reactivated 0	Total 127				
Terminations Bankruptcy 0	Default 1	RefVacated 0	Court Trial 0	Dismiss Oth	ner Total 7 9				
				Total Pending at End of Period					
IAGAN, EMILY Pending at Beg of Period 112		New Cases Filed 10	Cases Tra	Cases Transferred In / Reactivated 0					
Terminations Bankruptcy 1	Default 5	RefVacated 0	Court Trial 0	Dismiss Oth 6	ther Total 4 16				
				Total Pending at End of Peri	od 106				

KILBANE, ASHLEY

DATE: 06/09/2021 TIME: 10:48 AM Foreclosure Statistics by Judge

Reporting Period: May 2021

Judge									
Pending at Be	eg of Period 106		New Cases Filed 9	Cases Tra	nsferred In / Reactiv	vated	Total 115		
Terminations	Bankruptcy 0	Default 0		Court Trial	Dismiss 1	Other 2	Total		
					Total Pending at I	End of Period	112		
MATIA, DAVID T Pending at Be	g of Period 130		New Cases Filed 10	Cases Tra	nsferred In / Reactiv 0	vated	Total 140		
Terminations	Bankruptcy 0	Default 4	RefVacated 0	Court Trial 0	Dismiss 3	Other 20	Total 27		
3					Total Pending at H	End of Period	113		
MCCORMICK, TIMOTHY Pending at Beg of Period 81 Terminations			New Cases Filed 9	ated	Total 90				
	Bankruptcy 0	Default 3	RefVacated 0	Court Trial 0	Dismiss 1	Other 3	Total 7		
					Total Pending at E	End of Period	83		
MCDONNELL, NANCY R Pending at Beg of Period 107			New Cases Filed 5	Cases Tra	nsferred In / Reactive 0	ated	Total 112		
Terminations Bai	Bankruptcy 0	Default 4	RefVacated 0	Court Trial 0	Dismiss 2	Other 7	Total 13		
					Total Pending at E	and of Period	99		
MCGINTY, WILLIAM T Pending at Be Terminations	g of Period 101		New Cases Filed 5						
	Bankruptcy 1	Default 4	RefVacated 0	Court Trial 0	Dismiss 5	Other 10	Total 20		
					Total Pending at E	nd of Period	86		
MIDAY, SHERRIE Pending at Beg Terminations	g of Period 100		New Cases Filed 4	Cases Tran	sferred In / Reactiva 0	ated	Total 104		
	ankruptcy 0	Default 4	RefVacated 0	Court Trial 0	Dismiss 4	Other 6	Total 14		
	N				Total Pending at E	nd of Period	90		
D'DONNELL, JOHN P Pending at Beg	of Period		New Cases Filed 10	Cases Tran	sferred In / Reactiva 0	ited	Total 64		
Terminations	ankruptcy 1	Default 0	RefVacated 0	Court Trial 0	Dismiss 1	Other 1	Total 3		
					Total Pending at Er	nd of Period	61		

RUSSO, JOHN J

021 AM

DATE: 06/09/2021

TIME: 10:48

Foreclosure Statistics by Judge Reporting Period: May 2021

PAGE: 4 CMSR1062

Judge										
Pending	at Beg of Period 78		New Cases Filed 7	Cases Tra	nsferred In / Reactiv	vated	Total 86			
Terminations	Bankruptcy 0	Default 1	RefVacated 0	Court Trial	Dismiss 4	Other 4	Total 9			
					Total Pending at 1	End of Period	77			
	at Beg of Period 106		New Cases Filed 7	Cases Tra	nsferred In / Reactiv 0	vated	Total 113			
Terminations	Bankruptcy	Default 0	RefVacated 0	Court Trial 0	Dismiss 1	Other 0	Total 2			
			8 2		Total Pending at I	End of Period	111			
RUSSO, MICHAEL J Pending at Beg of Period 101 Terminations			New Cases Filed 6	Cases Tra	nsferred In / Reactiv 0	rated	Total 107			
Tommutons	Bankruptcy 0	Default 2	RefVacated 0	Court Trial 0	Dismiss 2	Other 1	Total 5			
					Total Pending at H	End of Period	102			
RUSSO, NANCY MARGARET Pending at Beg of Period 71			New Cases Filed 7	Cases Tran	nsferred In / Reactiv 0	ated	Total 78			
Terminations	Bankruptcy 0	Default 0	RefVacated 0	Court Trial 0	Dismiss 8	Other 2	Total 10			
					Total Pending at E	End of Period	68			
SAFFOLD, SHIRLEY ST Pending a Terminations	RICKLAND t Beg of Period 113	ji B	New Cases Filed 5	ated	Total 119					
Terminations	Bankruptcy 0	Default 4	RefVacated 0	Court Trial 0	Dismiss 1	Other 18	Total 23			
					Total Pending at E	ind of Period	96			
-	t Beg of Period 73		New Cases Filed 6	Cases Tran	Cases Transferred In / Reactivated					
Terminations	Bankruptcy 0	Default 1	RefVacated 0	Court Trial 0	Dismiss 1	Other 6	Total 8			
					Total Pending at E	nd of Period	72			
	AEL P t Beg of Period 172		New Cases Filed 6	Cases Tran	sferred In / Reactive 0	ated	Total 178			
Terminations	Bankruptcy 0	Default 0	RefVacated 0	Court Trial 0	Dismiss 1	Other 1	Total 2			
					Total Pending at E	nd of Period	176			

SHEEHAN, BRENDAN J

DATE: 06/09/2021 TIME: 10:48 AM

Foreclosure Statistics by Judge Reporting Period: May 2021

Judge								
Pending at Beg of Per	iod 16	New Cases Filed 3	Cases Tra	rated	Tota 1			
Terminations			0	D' '	01	T- 4-		
Bankrup	tcy Default 0 1		Court Trial 0	Dismiss 0	Other 1	Tota		
		Ũ	Ū					
			2	Total Pending at I	End of Period	1'		
SUTULA, JOHN D								
Pending at Beg of Per		New Cases Filed	Cases Tra	nsferred In / Reactiv	ated	Tota		
Terminations	43	9		0		15		
Bankrup	tcy Default	RefVacated	Court Trial	Dismiss	Other	Tota		
	0 0	0	0	0	7			
				Total Pending at End of Period				
SUTULA, KATHLEEN ANN								
Pending at Beg of Per	iod	New Cases Filed	Cases Tran	ated	Tota			
	65	5		0		7		
Terminations Bankrup	tcy Default	RefVacated	Court Trial	Dismiss	Other	Tota		
2 unit up	0 0	0	0	2	5			
				Total Danding at D	ad of Dominal	C		
				Total Pending at E	ind of Period	6.		
SYNENBERG, JOAN	8							
Pending at Beg of Peri	od 92	New Cases Filed 7	Cases Trai	nsferred In / Reactive	ated	Tota 10		
Terminations	92	1		1		100		
Bankrupt			Court Trial	Dismiss	Other	Tota		
	0 1	0	0	2	9	12		
				Total Pending at E	nd of Period	8		
URNER, DEBORAH M								
Pending at Beg of Peri		New Cases Filed	Cases Tran	nsferred In / Reactiva	ated	Tota		
1 Terminations	11	2		0		113		
Bankrupt	cy Default	RefVacated	Court Trial	Dismiss	Other	Tota		
<u>î</u>	0 0	0	0	2	0	2		
				Total Pending at E	nd of Period	111		
ODREY, WILLIAM F. B.								
Pending at Beg of Peri	od	New Cases Filed	Cases Tran	sferred In / Reactiva	ited	Tota		
1	76	9		0		185		
Terminations Bankrupt	cy Default	RefVacated	Court Trial	Dismiss	Other	Tota		
Банкгир	0 0	0	Court Inal 0	2	3	1014		
		1.1						
				Total Pending at En	nd of Period	180		



Monthly Summary

MONTHLY SUMMARY May 2021

		TRIALS ASSIGNED JURY COURT PENDING												ř.		
	DEMD		SIGN	10.00							DIGD	<i>C</i> 11	PEND		m 0 m	+
NAME	PEND	CV	CR	ΤΟΤ	CV	CR	ΤΟΤ	CV	CR	ΤΟΤ	DISP	CV	FR	CR	ΤΟΤ	
Dick Ambrose	505	35	29	64	0	0	0	0	0	0	51	282	65	171	518	- 13
Richard A. Bell	536	37	33	70	0	0	0	0	2	2	74	259	94	179	532	+ 4
Deena R. Calabrese	529	39	31	70	0	0	0	0	0	0	96	231	117	155	503	+ 26
Maureen Clancy	401	36	29	65	0	0	0	0	0	0	58	220	71	117	408	- 7
Cassandra Collier-Willia	527	38	24	62	0	0	0	0	2	2	72	230	98	189	517	+ 10
Brian J. Corrigan	689	41	21	62	0	1	1	0	0	0	141	380	95	135	610	+ 79
Peter J. Corrigan	530	33	32	65	0	1	1	0	0	0	58	287	60	190	537	- 7
Nancy A. Fuerst	460	34	24	58	0	0	0	0	0	0	42	243	94	139	476	- 16
Steven E. Gall	553	36	37	73	0	0	0	0	0	0	58	250	91	227	568	- 15
Hollie L. Gallagher	434	36	25	61	0	0	0	1	0	1	71	256	57	111	424	+ 10
Kelly A. Gallagher	552	34	27	61	0	0	0	0	2	2	89	225	129	170	524	+ 28
Shannon M. Gallagher	580	38	28	66	0	0	0	0	0	0	83	245	178	140	563	+ 17
Daniel Gaul	541	34	35	69	0	1	1	0	0	0	65	225	118	202	545	- 4
Emily Hagan	539	34	22	56	0	2	2	0	0	0	59	230	105	201	536	+ 3
Ashley Kilbane	534	36	27	63	0	0	0	0	0	0	53	243	110	191	544	- 10
David T. Matia	548	38	30	68	0	1	1	0	0	0	96	232	113	175	520	+ 28
Timothy McCormick	504	36	26	62	0	0	0	0	0	0	71	293	83	119	495	+ 9
Nancy R. McDonnell	432	35	26	61	0	0	0	0	0	0	58	227	99	109	435	- 3
William T. McGinty	534	33	38	71	0	0	0	0	1	1	77	273	84	171	528	+ 6
Sherrie Miday	595	35	26	61	0	0	0	0	1	1	62	294	90	210	594	+ 1
John P. O'Donnell	472	36	35	71	0	2	2	0	0	0	69	234	60	180	474	- 2
John J. Russo	393	35	29	64	0	1	1	0	0	0	53	220	76	108	404	- 11
Joseph D. Russo	592	36	31	67	0	0	0	0	0	0	60	276	111	212	599	- 7
Michael J. Russo	486	33	26	59	0	0	0	0	0	0	73	231	102	139	472	+ 14
Nancy Margaret Russo	274	37	32	69	0	0	0	0	0	0	75	113	67	88	268	+ 6
Shirley Strickland Saffold	582	36	20	56	0	0	0	0	0	0	87	290	92	169	551	+ 31
Andrew J. Santoli	523	35	28	63	0	0	0	. 1	0	1	62	282	71	171	524	- 1
Michael P. Shaughnessy	562	34	28	62	0	0	0	0	0	0	73	247	174	130	551	+ 11
Brendan J. Sheehan	108	10	13	23	0	0	0	0	0	0	22	69	16	24	109	- 1
John D. Sutula	724	38	47	85	0	0	0	0	0	0	45	337	144	283	764	- 40
Kathleen Ann Sutula	477	36	27	63	0	0	0	0	0	0	60	235	63	182	480	- 3
Joan Synenberg	478	37	26	63	0	0	0	0	0	· 0	70	264	87	120	471	+ 7
Deborah M. Turner	576	36	30	66	0	1	1	0	0	0	55	291	110	186	587	- 11
William F.B. Vodrey	601	38	27	65	0	0	0	0	0	0	52	245	178	191	614	- 13
TOTALS	17371	1195	969	2164	0	10	10	2	8	10	2290	8459	3302	5484	17245	+ 126



Year to Date Summary

SUMMARY FOR THE COURT January - May 2021

		TRIALS										1					
			SSIGN			JU			OURI				PEND			+	
NAME	PEND	CV	CR	ΤΟΤ	CV	CR	ΤΟΤ	CV	CR	ΤΟΤ	DISP	CV	FR	CR	ΤΟΤ		
Dick Ambrose	484	191	158	349	0	0	0	0	1	1	315	282	65	171	518	- 34	
Richard A. Bell	612	191	176	367	0	0	0	1	3	4	447	259	94	179	532	+ 80	
Deena R. Calabrese	477	191	151	342	0	0	0	2	0	2	316	231	117	155	503	- 26	
Maureen Clancy	417	188	143	331	0	0	0	0	0	0	340	220	71	117	408	+ 9	
Cassandra Collier-Willia	483	194	165	359	0	0	0	0	2	2	325	230	98	189	517	- 34	
Brian J. Corrigan	663	190	128	318	0	1	1	2	1	3	371	380	95	135	610	+ 53	
Peter J. Corrigan	522	175	152	327	0	1	1	0	1	1	312	287	60	190	537	- 15	
Nancy A. Fuerst	451	177	121	298	0	0	0	0	0	0	273	243	94	139	476	- 25	
Steven E. Gall	574	190	160	350	0	0	0	1	0	1	356	250	91	227	568	+ 6	
Hollie L. Gallagher	427	191	134	325	0	0	0	3	0	3	328	256	57	111	424	+ 3	
Kelly A. Gallagher	522	183	154	337	0	0	0	0	3	3	335	225	129	170	524	- 2	
Shannon M. Gallagher	548	190	153	343	0	0	0	0	0	0	328	245	178	140	563	- 15	
Daniel Gaul	493	184	158	342	0	1	1	0	0	0	290	225	118	202	545	- 52	
Emily Hagan	491	191	141	332	0	2	2	0	0	0	287	230	105	201	536	- 45	
Ashley Kilbane	506	188	154	342	0	0	0	0	0	0	304	243	110	191	544	- 38	
David T. Matia	535	182	159	341	0	1	1	0	0	0	356	232	113	175	520	+ 15	
Timothy McCormick	485	190	133	323	0	0	0	1	2	3	313	293	83	119	495	- 10	
Nancy R. McDonnell	411	173	130	303	0	0	0	0	0	0	279	227	99	109	435	- 24	
William T. McGinty	567	182	149	331	0	0	0	1	3	4	370	273	84	171	528	+ 39	
Sherrie Miday	516	196	190	386	0	0	0	0	1	1	308	294	90	210	594	- 78	
John P. O'Donnell	471	189	158	347	0	2	2	0	2	2	344	234	60	180	474	- 3	
John J. Russo	355	184	147	331	0	1	1	0	0	0	282	220	76	108	404	- 49	
Joseph D. Russo	568	185	137	322	0	0	0	0	0	0	291	276	111	212	599	- 31	
Michael J. Russo	467	176	130	306	0	1	1	1	1	2	301	231	102	139	472	- 5	
Nancy Margaret Russo	258	197	134	331	0	0	0	2	1	3	321	113	67	88	268	- 10	
Shirley Strickland Saffold	535	197	141	338	0	0	0	0	0	0	322	290	92	169	551	- 16	
Andrew J. Santoli	465	188	185	373	0	0	0	1	0	1	314	282	71	171	524	- 59	
Michael P. Shaughnessy	540	182	161	343	0	0	0	1	0	1	332	247	174	130	551	- 11	
Brendan J. Sheehan	98	45	38	83	0	0	0	0	0	0	72	69	16	24	109	- 11	
John D. Sutula	700	188	183	371	0	0	0	0	0	0	307	337	144	283	764	- 64	
Kathleen Ann Sutula	494	193	140	333	0	1	1	0	1	1	347	235	63	182	480	+ 14	
Joan Synenberg	482	190	147	337	0	0	0	0	0	0	348	264	87	120	471	+ 11	
Deborah M. Turner	553	189	160	349	0	1	1	1	0	1	315	291	110	186	587	- 34	
William F.B. Vodrey	582	188	131	319	0	0	0	1	0	1	287	245	178	191	614	- 32	
TOTALS	16752	6228	5001	11229	0	12	12	40	22		10736	0.450	3302	E 40 4	17245	402	
		0220		11223		14		18		40		8459		5484		- 493	



Corrections/Adjustments