

Statistics Report June 2021

Brendan J. Sheehan Administrative and Presiding Judge

TABLE OF CONTENTS

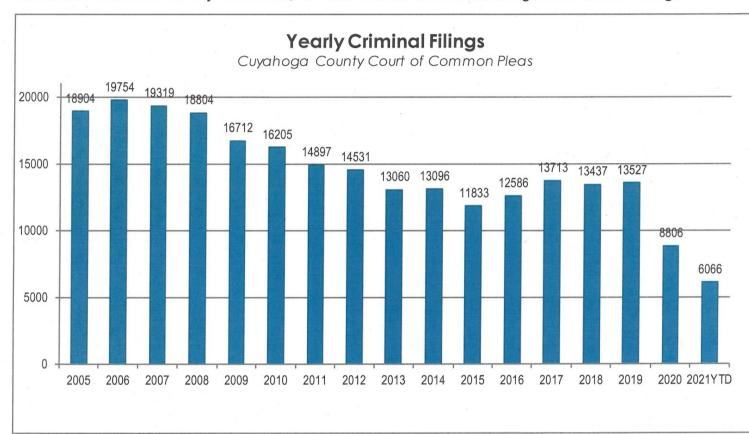
Criminal Statistics

Newly Filed, Re-Activated and Transferred in Cases	4
Yearly Criminal Terminations	5
Pending Criminal Cases End of Period	
Clearance Rate	7
Arrest to Disposition Timeline	8
Average Arrest to Disposition Timeline (Jail Cases)	9
Average Arrest to Disposition Timeline (Non-Jail Cases)	10
Average Arrest to Disposition Timeline (Jail and Non-Jail Cases)	11
Yearly Average Arrest to Disposition Timeline	12
Indictments and Informations Filed With the Clerk of Courts	13
Bail Case Arraignment Activity	14
Overall Arraignment Statistics	15
Foreclosure Statistics	
Total Pending Judicial Foreclosure Cases Referred to Magistrates	17
Total Pending Tax Lien & Certificate Cases Referred to Magistrates	18
Percentage of Pending Judicial Foreclosure Cases By Filing Year	
Judicial Foreclosure Clearance Rate Year 2021	20
Avg. Number of Days to Disp. (Excl. Bank. Stays & Tax Lien & Tax Cert.)	21
Avg. Number of Days to Disp. (Excl. Bank. Stays & Incl. Tax Lien & Tax Cert.)	22
Total New Judicial Foreclosure Filings	
New Marsh of Lien/Quiet Title/Partition Case Filings for Years 2005 – 2021 YTD	24
New Marsh of Lien/Quiet Title/Partition Case Filings by month for 2021 YTD	24
New Tax Lien & Certificate Filings for Years 2005 – 2021 YTD	25
New Tax Lien & Certificate Filings by Month for Year 2021 YTD	25
Total New Judicial Foreclosure Filings Years 2005 – 2021 YTD	26
Total New Judicial Foreclosure Filings by Month for Year 2021 YTD	26
Magistrate's Monthly Reports	27
Report CMSR1062 - Judicial Foreclosure Statistics by Judge	35
Monthly Summary	41
Year to Date Summary	43
Corrections/Adjustments	45

Criminal Case Statistics

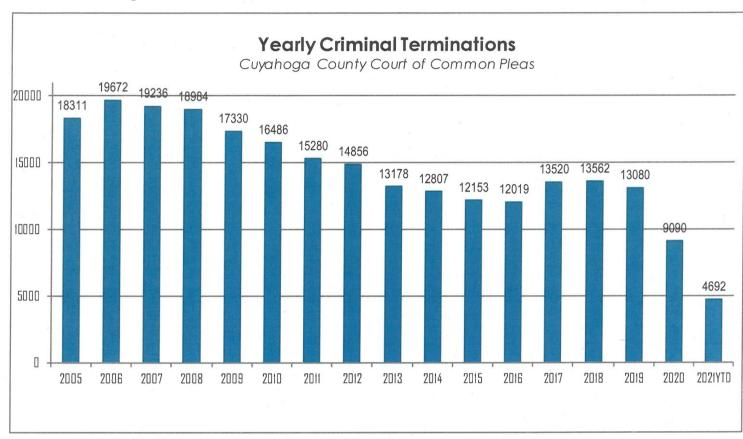
Newly Filed, Re-Activated and Transferred in Cases

The following chart is a representation of all filed cases in Cuyahoga County Court of Common Pleas from 2005 – June 2021. Newly filed cases are defined as having been arraigned and assigned to a Judge. Re-activated cases are defined as cases where a defendant was unavailable for trial and has now become ready to proceed. Transferred cases are defined as cases moved from one judge's docket to another. This could be due to re-assignment to a Mental Health Judge or after additional information indicates that by Court rule, the case should have been assigned to another Judge.



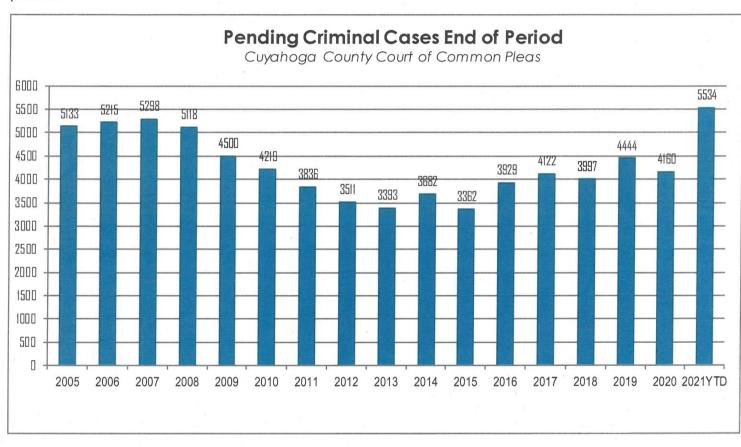
Yearly Criminal Terminations

The following chart represents cases that have been terminated by the court from 2005 – June 2021. These cases have been terminated either by trial; plea, dismissal or a defendant is unavailable for trial or sentencing.



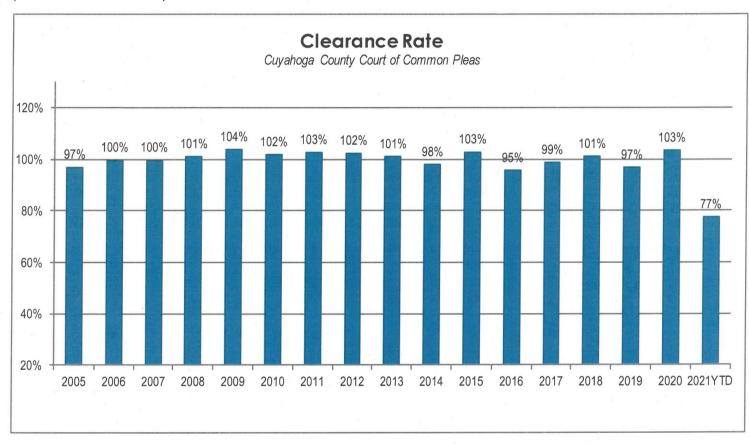
Pending Criminal Cases End of Period

The following chart represents the total number of cases pending at the end of the reporting period from 2005 – June 2021. Pending criminal cases at the end of the period is determined by adding the total number of pending cases at the beginning of the reporting period, and all newly filed, reactivated and transferred in cases. The total number of cases terminated in the period is subtracted from the sum total pending at the beginning of the period to give the value pending at the end of the period.



Clearance Rate

The Clearance Rate is the total number of outgoing cases as a percentage of the number of incoming cases. Clearance rate measures whether the court is keeping up with its incoming caseload. If cases are not disposed in a timely manner, a backlog of cases awaiting disposition will grow. A Clearance Rate of 100% indicates that at least as many cases have been filed, reopened, or reactivated in a period have been disposed.



Arrest to Disposition Timeline

Arrest to disposition timeline is a method to measure how felony cases flow through the Cuyahoga County Criminal Justice System. By capturing how long a case takes to move from stage to stage, we can examine where problems may exist and where potential improvements in case processing can be made.

The source data was extracted from the Cuyahoga County Court of Common Pleas Case Management System. The overall population of sample data was based on cases terminated in a given month excluding cases that have gone through diversion programs. A case is defined as a defendant and all charges involved in a single incident. The period for the extracted data is from June 2021.

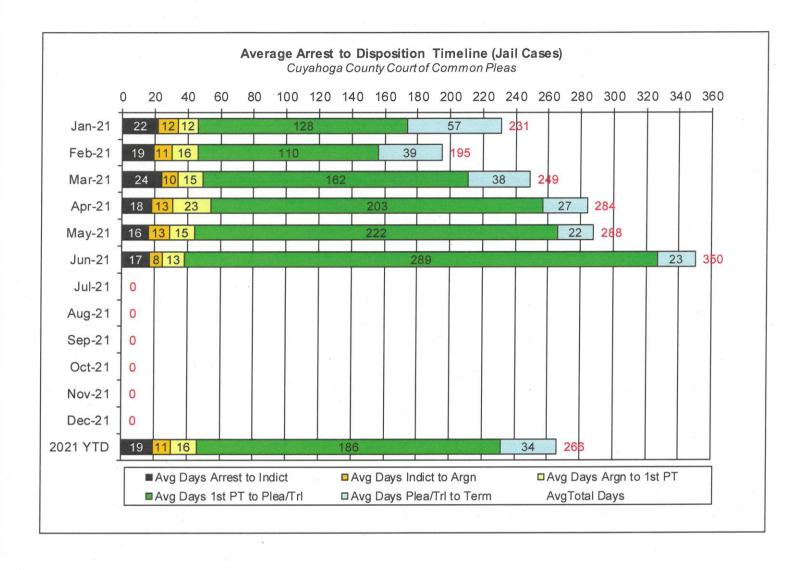
The stages examined were:

Arrest to Indictment
Indictment to Arraignment
Arraignment to 1st Pre-Trial
1st Pre-Trial to Plea/Trial
Plea/Trial to Termination

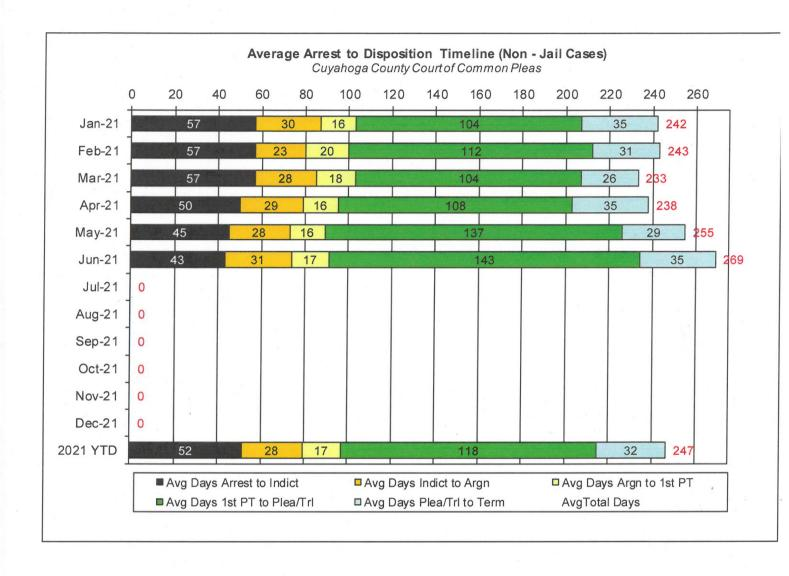
Due to the fact that each case may or may not have all of the stage date elements, a method to arrive at stage averages was applied. For a case to be included in the average for a stage there would need to be both dates for the given stage. A case would be included in the Arrest to Indictment stage if both arrest date and indictment date were available. This method was applied to each of the five stages. Next we calculated the total number of cases that met the date criteria for each of the ranges and also the total number of days between each date. To arrive at an average, the total number of days for each case in each range was calculated and divided by the total number of cases that met the date criteria. If a case had a time period or periods where the defendant was capiased or referred to the Psych Clinic, that amount of time was subtracted from the appropriate range. For re-indicted cases, the original arrest date is used.

The following three charts are for Jail, Non-Jail and combined Jail and Non-Jail cases. Jail and Non-Jail cases are defined by the posting of bond prior to plea or trial.

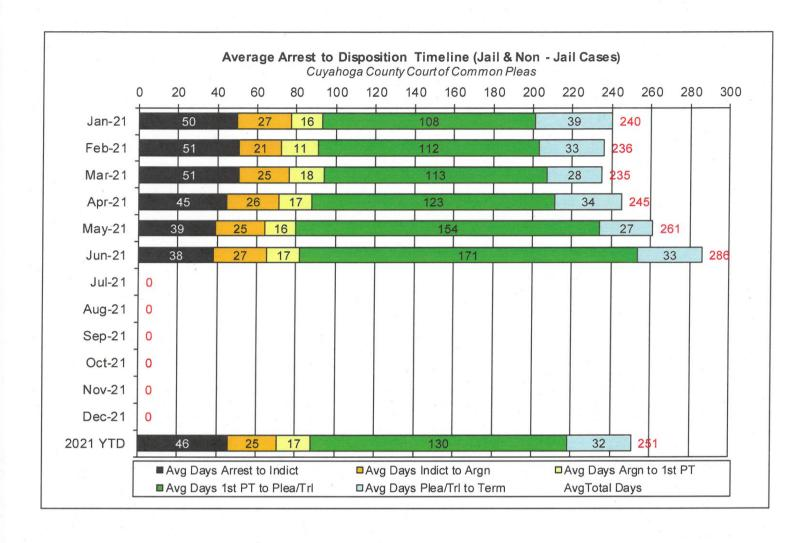
Average Arrest to Disposition Timeline (Jail Cases)



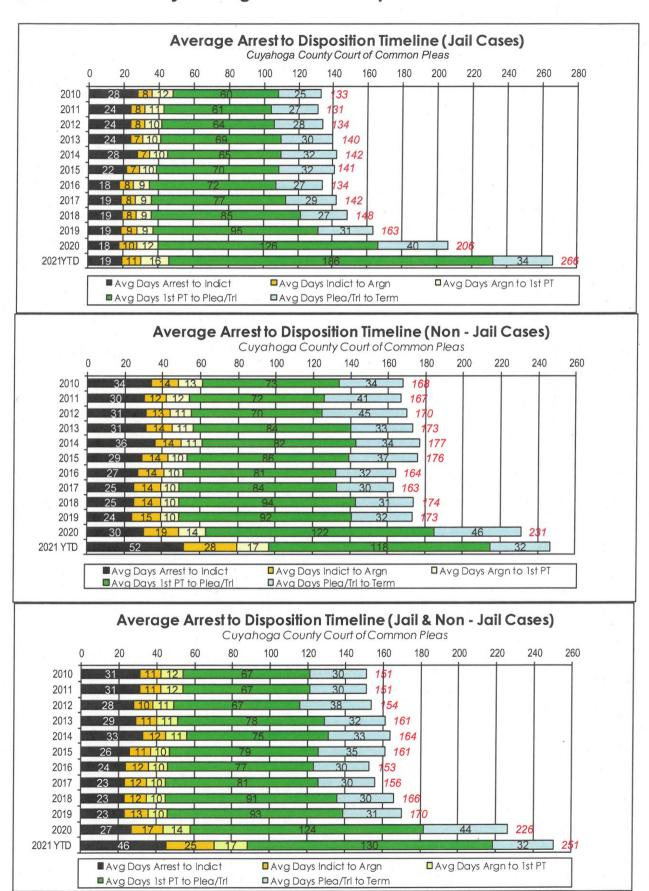
Average Arrest to Disposition Timeline (Non-Jail Cases)



Average Arrest to Disposition Timeline (Jail and Non-Jail Cases)

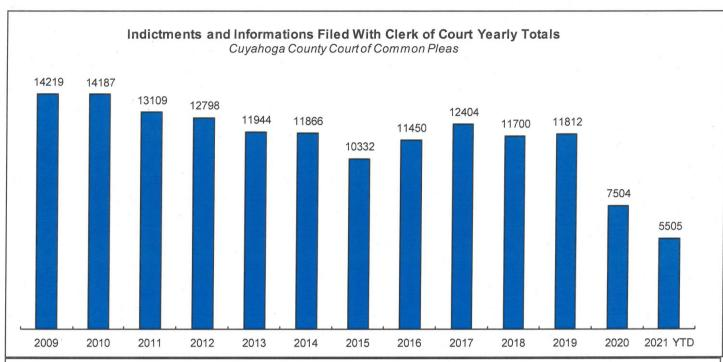


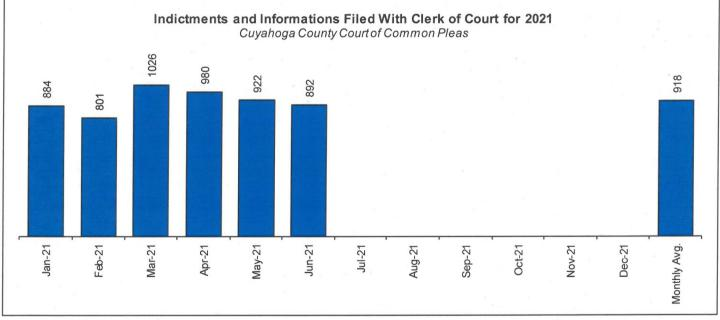
Yearly Average Arrest to Disposition Timeline



Indictments and Informations Filed With the Clerk of Courts

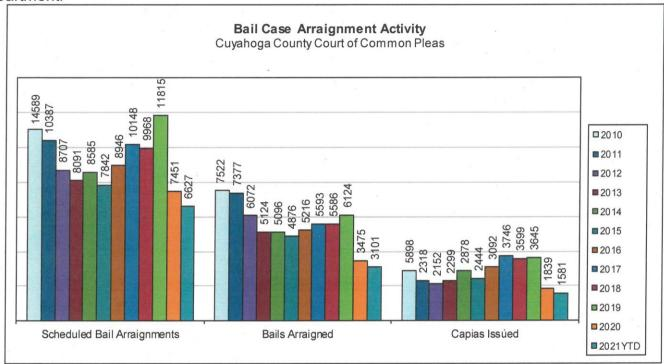
The following charts are reflective of Indictments and Informations filed with the Criminal Clerk of Courts from 2000. The source for this information was the Criminal Clerk's Office.

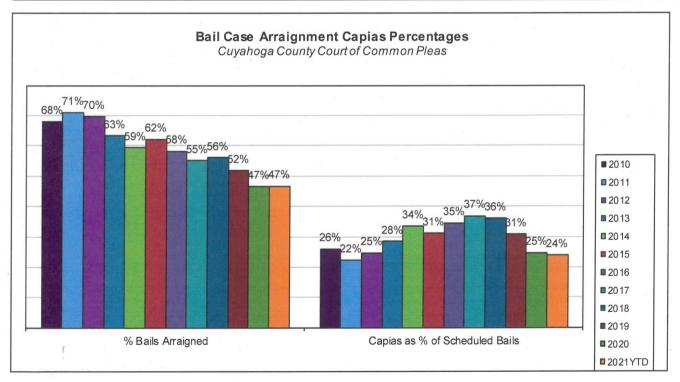




Bail Case Arraignment Activity

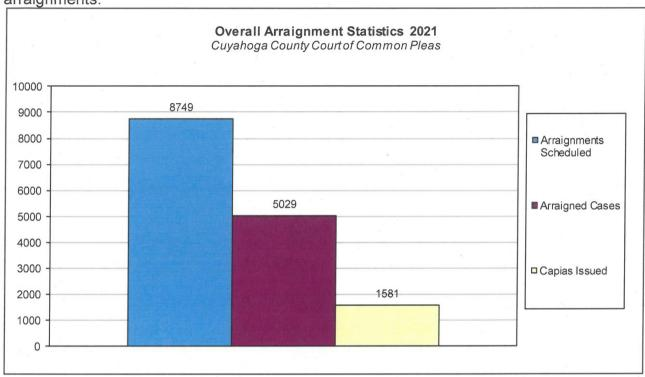
The following charts are reflective of arraignment activity where the defendant was not incarcerated at the time of arraignment. The source for this information was the Criminal Records Department.

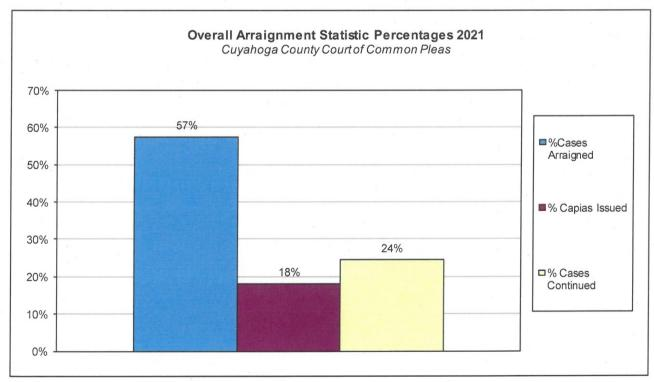




Overall Arraignment Statistics

The arraignment statistics were provided by the Criminal Records Department. They are provided to give a representation of arraignment activity in the Court in 2021. These statistics include jail and non – jail arraignments.



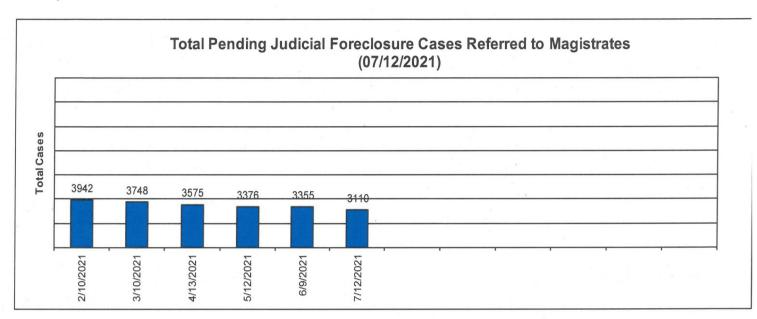


Judicial Foreclosure Statistics

¹ For clarification purposes, Foreclosure cases in this report are identified as Judicial Foreclosure filings (filing codes 1460 (Foreclosure Marsh. Of Lien), 1465(Tax Lien), 1466 (Tax Certificate), 1470 (Quiet Title), and 1480 (Partition)). These cases are different from Board of Revision Foreclosures, which are not reported here.

Total Pending Judicial Foreclosure Cases Referred to Magistrates

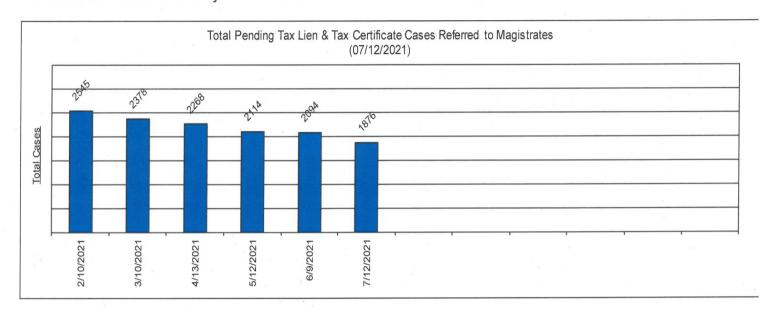
The following chart is a display of the total number of pending Judicial Foreclosure cases referred to the Magistrates on specific dates. The table below shows the number of these cases pending from each year since 2005.



	As of:	2/10/2021	3/10/2021	4/13/2021	5/12/2021	6/9/2021	7/12/2021				
Year						1					
2011		0	0	0	0	0	0				
2012		1	1	1	1	1	1				
2013		2	2	2	1	1	1				
2014		3	4	4	4	4	4		_ =		
2015		6	6	7	7	6	6				
2016		10	9	8	8	9	8				
2017		16	15	15	13	12	11				
2018		60	58	50	47	44	41			0	
2019		721	631	577	514	483	425				
2020		2911	2660	2342	2021	1824	1496				
2021		212	362	569	760	971	1117				
Total		3942	3748	3575	3376	3355	3110				

Total Pending Tax Lien & Certificate Cases Referred to Magistrates

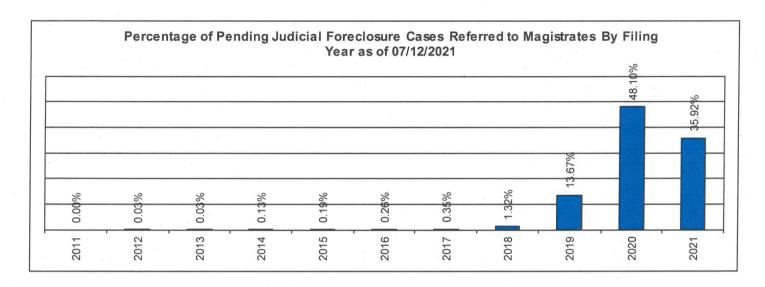
The following chart is a display of the number of pending tax Judicial Foreclosure cases referred to the Magistrates on specific dates. The table below shows the number of pending tax Judicial Foreclosure cases in each year since 2005.



	As of:	2/10/2021	3/10/2021	4/13/2021	5/12/2021	6/9/2021	7/12/2021	, , , , , , , , , , , , , , , , , , ,	9		
Year											
2010		1	- 1	1	1	1	1			74	
2011		0	0	0	0	0	0				-
2012		1	1	1	1	1	1				
2013		2	2	2	1	1	1				
2014		0	1	1	1	1	1				
2015	-	5	5	6	6	5	5				
2016		3	3	3	3	4	2	7.			
2017		2	2	2	1	1	1				et .
2018		16	13	9	9	8	6				
2019		249	183	157	131	122	94				
2020		2183	2007	1784	1533	1373	1083				
2021		83	160	302	427	577	681				
Total		2545	2378	2268	2114	2094	1876				

Percentage of Pending Judicial Foreclosure Cases By Filing Year

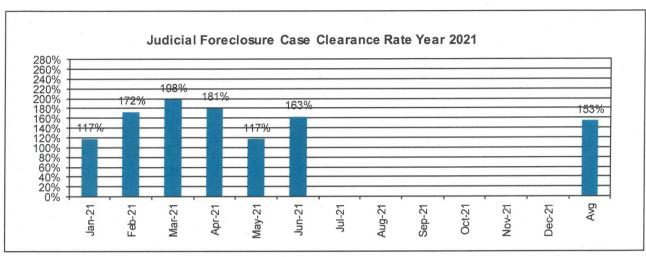
The following chart is a representation of the total number of pending Judicial Foreclosure cases by filing year expressed as a percentage on a specific date. The table below is the supporting data for this chart.

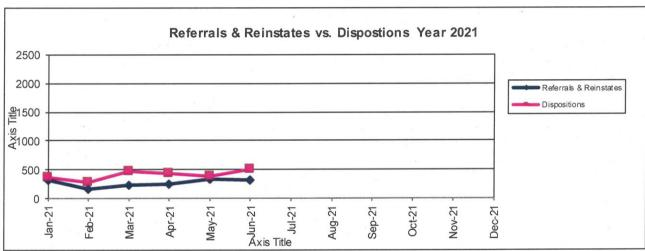


- 60 - 7	As of:	7/12/2021	% of Total
Year			
2011		0	0.00%
2012		1	0.03%
2013		1	0.03%
2014		4	0.13%
2015		6	0.19%
2016		8	0.26%
2017		11	0.35%
2018		41	1.32%
2019		425	13.67%
2020		1496	48.10%
2021		1117	35.92%
Total		3110	100.00%

Judicial Foreclosure Clearance Rate Year 2021

The Clearance Rate is the number of outgoing cases as a percentage of the number of incoming cases. Clearance rate measures whether the court is keeping up with its incoming caseload. If cases are not disposed in a timely manner, a backlog of cases awaiting disposition will grow. A Clearance Rate of 100% indicates that at least as many cases as have been filed, reopened, or reactivated in a period have been disposed.

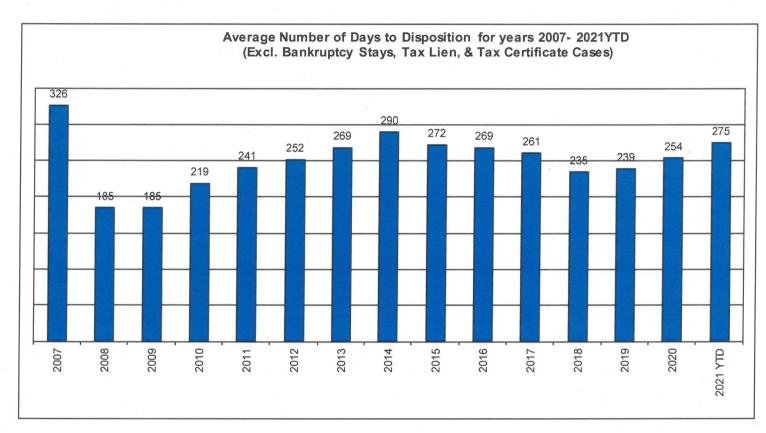


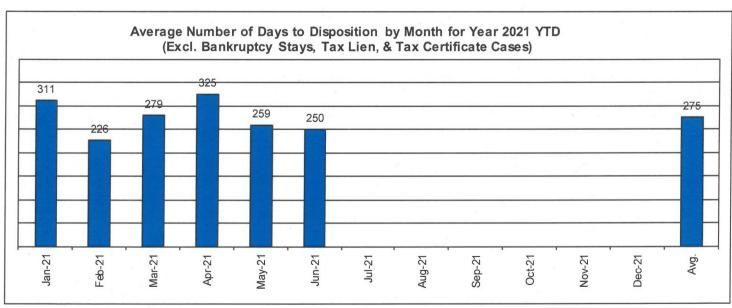


	Referrals &		Clearance
= 1	Reinstates	Dispositions	Rate
Jan-21	316	371	117%
Feb-21	167	288	172%
Mar-21	234	463	198%
Apr-21	243	439	181%
May-21	326	380	117%
Jun-21	310	504	163%
Jul-21			
Aug-21			9
Sep-21	E		
Oct-21	6		
Nov-21	-		
Dec-21			
Avg	266	408	153%
Total	1596	2445	

Avg. Number of Days to Disp. (Excl. Bank. Stays & Tax Lien & Tax Cert.)

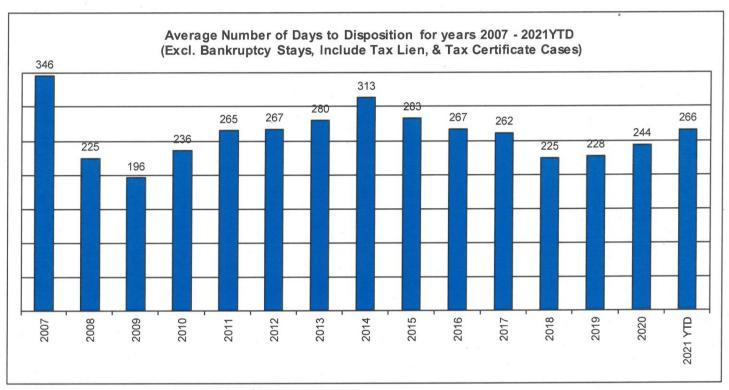
The average number of days to disposition is the number of days from filing to a final disposition entry being filed with the Clerk of Court. The data sample is based on all judicial foreclosure cases terminated by decree or dismissal (cases terminated by bankruptcy are not included) in a month. Each case is examined to determine the number of days between filing and termination with the periods that a case may have been in bankruptcy subtracted. Adding the total days of all of the cases minus bankruptcy periods and dividing by the total number of cases calculates the average. In the following chart, tax judicial foreclosure cases are excluded.

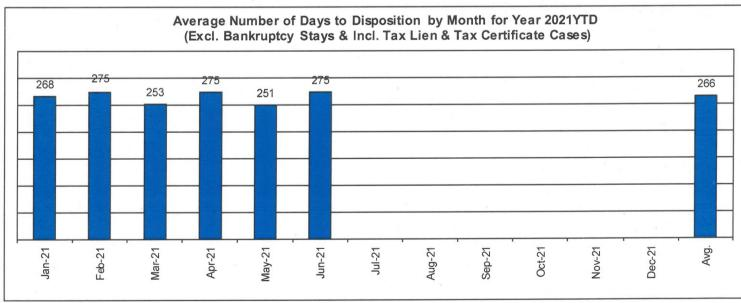




Avg. Number of Days to Disp. (Excl. Bank. Stays & Incl. Tax Lien & Tax Cert.)

The average number of days to disposition is the number of days from filing to a final disposition entry being filed with the Clerk of Court. The data sample is based on all Judicial Foreclosure cases terminated by decree or dismissal (cases terminated by bankruptcy are not included) in a month. Each case is examined to determine the number of days between filing and termination with the periods that a case may have been in bankruptcy subtracted. Adding the total days of all of the cases minus bankruptcy periods and dividing by the total number of cases calculates the average. In the following chart, all types of Judicial Foreclosure cases are included.

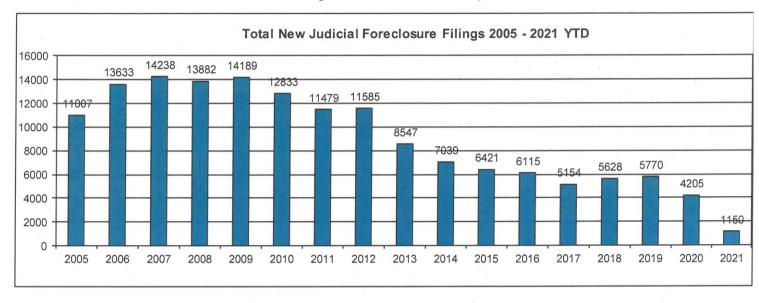




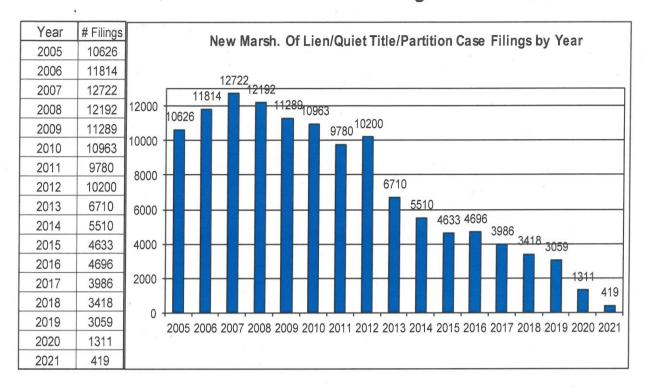
Total New Judicial Foreclosure Filings

The following charts are provided as a historical view of new judicial foreclosure filings.

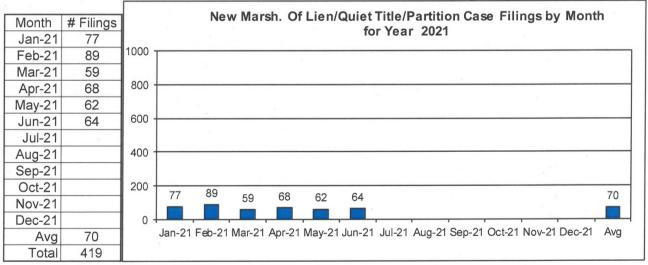
- 1. Total New Judicial Foreclosure Filings from 2000 2021 by year
- 2. Total New Marsh of Lien/Quiet Title/Partition Filings from 2005 2021 by month
- 3. Total New Tax Lien & Tax Certificate Filings for 2005 2021 by month
- 4. Total New Judicial Foreclosure Filings from 2005 2021 by month



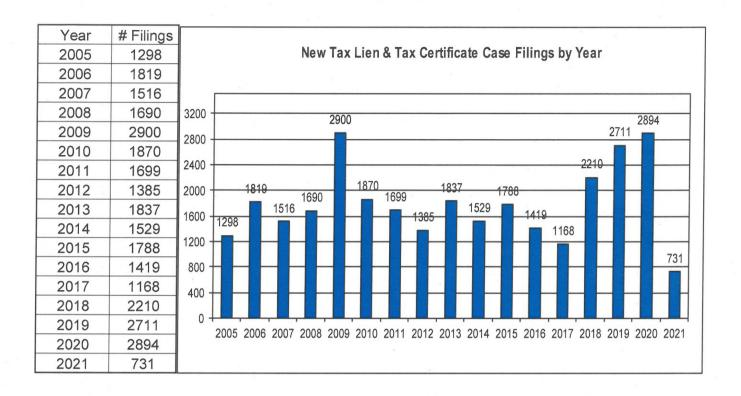
New Marsh of Lien/Quiet Title/Partition Case Filings for Years 2005 - 2021 YTD



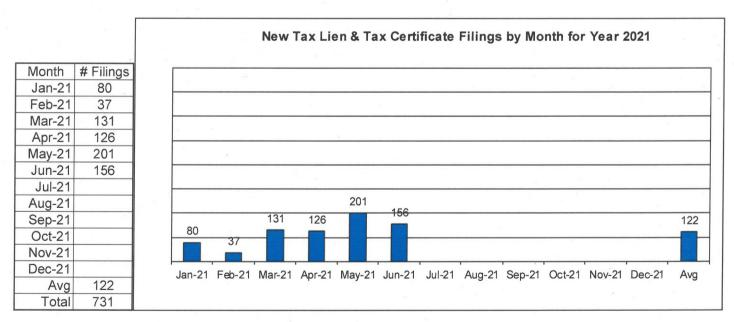
New Marsh of Lien/Quiet Title/Partition Case Filings by month for 2021 YTD



New Tax Lien & Certificate Filings for Years 2005 - 2021 YTD

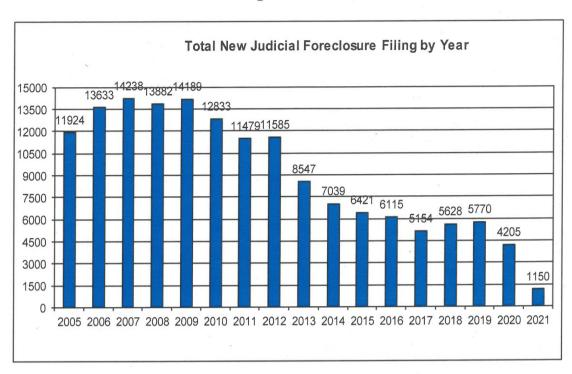


New Tax Lien & Certificate Filings by Month for Year 2021 YTD

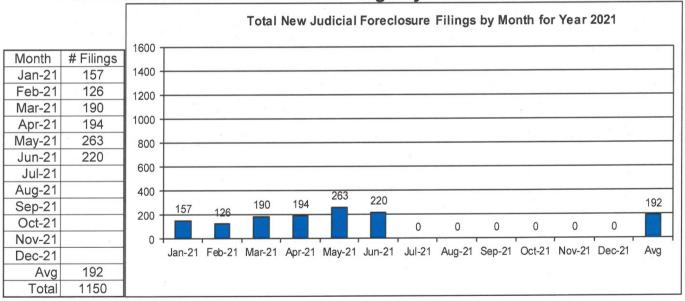


Total New Judicial Foreclosure Filings Years 2005 - 2021 YTD

Year	# Filings
2005	11924
2006	13633
2007	14238
2008	13882
2009	14189
2010	12833
2011	11479
2012	11585
2013	8547
2014	7039
2015	6421
2016	6115
2017	5154
2018	5628
2019	5770
2020	4205
2021YTD	1150



Total New Judicial Foreclosure Filings by Month for Year 2021 YTD



Magistrate's Monthly Reports

The Magistrates' Monthly Report consists of 5 reports. Below is a description of each.

Magistrate's Monthly Supplemental Journal Entry Report (R415)

Retrieves total number of supplemental entries and Decrees of Confirmation of Sheriff's sale created during a specific period. A supplemental entry is any journal created by a magistrate, which does not close out a case. For example, any magistrate's order (MG) setting a hearing, any journal entry (JE) ruling on a motion, journals confirming Sheriff's sales, etc.).

Magistrate's Full Disposition Count by Magistrate Report (R413)

Retrieves total number of cases disposed of during a specific period. The dispositions are grouped by Magistrate and then broken down by the type of disposition (i. e. Default, Dismissed with Prejudice, Dismissed without Prejudice, etc.) This report can be printed three different ways. Including tax cases (Full Dispositions), excluding tax cases (Non-Tax Dispositions), and Tax cases only (Tax Dispositions).

Magistrate's Monthly Cases Referred/Reinstated Report (R418)

Retrieves newly filed cases referred to the Magistrates Dept. and cases previously disposed by the Magistrates Dept. that are reinstated and re-referred to the magistrates. The cases are separated by Tax (filing code 1465; Tax Judicial Foreclosure & 1466; Tax Certificate Judicial Foreclosure) and Non-Tax (1460; Judicial Foreclosure Marsh. Of Lien, 1480; Partition, 1470; Quiet Title, misc. (i. e. 1391; Contract Other, etc.).

Magistrate's Monthly Hearing Totals Report (R3146)

Retrieves total number of hearings held during one month. The hearings are grouped by Magistrate and then broken down by what type hearing was held (i. e. Default, Pretrial, etc.).

Magistrate's Monthly Case Load Report (R3147)

Retrieves individual caseload totals for individual magistrates during a specific period. The cases are grouped by magistrate and then broken down by case type (i. e. tax judicial foreclosure, tax certificate judicial foreclosure and non-tax judicial foreclosure).

DATE: 07/12/2021 TIME: 7:39 AM OFFICE OF THE MAGISTRATES
MAGISTRATE'S MONTHLY SUPPLEMENTALS BY CASE
REPORTING PERIOD: JUNE 2021

PAGE: 1 CMSR415D

SUPPLEMENTALS		
AUGUSTYN		175
BAKER		0
BUCHA		237
DAY		298
DYKE		200
GONZALEZ		0
GOZELANCZYK		350
HEGYES		210
HIPPLEY		0
JACKSON		109
JACKSON		143
KLEIN		153
LUCAS		181
LUNSFORD		357
WEISS		0
UNACCOUNTEL	FOR	0
	TOTAL	2413
CONFIRMATIONS		
	TOTAL	1

OFFICE OF THE MAGISTRATES

Full Disposition Count by Magistrate REPORTING PERIOD: FROM 06/01/2021 TO 06/30/2021

REPORTING PERIOD:

359 55 287

128

17

0

504

Decrees Defaults Other Court Trial

Dismissals Bankruptcy

Ref. Vacated

Grand Total

PAGE: 1 CMSR413

MagID	Dispose Type	Tax Cert.	Tax Treas.	Total
KCA	Bank Def Dism Ref. Vacate Court Trial	1 1 0 0	0 0 1 0	2 3 12 0 2
MAG'S T	Other OTAL	0 2	15 16	17 36
SMB				
	Bank Def Dism Ref. Vacate Court Trial Other	1 0 0 0 0	1 0 1 0 0 17	2 2 5 0 5 19
MAG'S T	<u>OTAL</u>	1	19	33
CD	Bank Def Dism Ref. Vacate Court Trial	0 1 2 0	0 0 7 0	0 4 16 0 3
MAG'S T	Other OTAL	1 4	15 22	17 40
JTD	Bank Def Dism Ref. Vacate	0 2 0 0	0 0 8 0	2 3 11 0
MAG'S T	Court Trial Other	0 0 2	0 27 35	0 31 <u>47</u>
BSG MAG'S TO	Bank Def Dism Ref. Vacate Court Trial Other	0 3 1 0 0 0 0	0 0 3 0 0 48 51	0 10 14 0 0 48 72
DKH	Bank Def Dism Ref. Vacate Court Trial	0 1 0 0	0 0 1 0	1 9 6 0
MAG'S To	Other	1 2	30 31	32 49
ARJ	D le	0	1	2
MA CIC TO	Bank Def Dism Ref. Vacate Court Trial Other	0 1 0 0 0	1 0 4 0 0	2 2 7 0 0 24
MAG'S To	<u>OTAL</u>	2	24	<u>35</u>
JLJ	Bank Def Dism	1 0 2	1 0 1	2 1 13

DATE: 07/12/2021

TIME: 7:43 AM

1	(C	0		
	F	R	0		
		_			
		,			
ì					

U10.3

OFFICE OF THE MAGISTRATES Full Disposition Count by Magistrate REPORTING PERIOD: FROM 06/01/2021 TO 06/30/2021

PAGE: 2 CMSR413

MagID	Dispose Type	Tax Cert.	Tax Treas.	Total	
	Ref. Vacate	0	0	0	
	Court Trial	0	0	0	
	Other	0	18	18	
MAG'S	<u> FOTAL</u>	3	20	<u>34</u>	
MK					
17444	Bank	0	3	3	
	Def	0	0	2	
-	Dism	0	5	13	
	Ref. Vacate	0	0	0	
	Court Trial	0	0	3	
	Other	0	21	22	
MAG'S T		0	29	43	
PL	15	9			
	Bank	0	2	2	
	Def	2	0	16	
	Dism	1	7	20	
	Ref. Vacate	0	0	0	
	Court Trial	0	0	2	
	Other	1	31	37	
MAG'S T	OTAL	4	40	<u>77</u>	
GL					
	Bank	0	0	1	
	Def	2	0	3	
	Dism	1	4	11	
	Ref. Vacate	0	0	0	
	Court Trial	0	0	1	
	Other	0	22	22	
MAG'S T	OTAL	3	26	38	
	_				

DATE: 07/12/2021

TIME: 7:43 AM

DATE: 07/12/2021 **TIME:** 07:43 AM

OFFICE OF THE MAGISTRATES MAGISTRATE'S MONTHLY REF/REIN CASES FROM 06/01/2021 TO 06/30/2021

CMSR418

MAGISTRATE		NEW REFE	RRAIS	REINSTATED				
MAGISTRATE	Tax Treas.	Tax Cert.	Non-Tax	Total	Tax Treas.	Tax Cert.	Non-Tax	Total
AUGUSTYN/KEVIN/C	9	4	16	29	2	0	1	3
BUCHA/STEPHEN/M	7	1	14	22	0	0	0	0
DAY/CHRISTOPHER/	17	5	21	43	1	0	1	2
DYKE/JOHN/T	11	6	9	26	0	0	0	0
GOZELANCZYK/BRIAN/S	8	2	9	19	0	0	0	0
HEGYES/DEAN/K	13	5	19	37	0	0	0	0
JACKSON/AMY/R	12	3	13	28	0	0	0	0
JACKSON/JIM/L	10	6	7	23	0	0	0	0
KLEIN/MONICA/	8	5	6	19	0	0	1	1
LUCAS/PAUL/	14	4	13	31	0	0	0	0
LUNSFORD/GINA/	13	4	10	27	0	0	0	0
						18		
TOTAL	122	45	137	304	3	0	3	6
COMBINED TOTAL 310								

Monthly Hearing Total

OFFICE OF THE MAGISTRATES MAG MONTHLY HEARING TOTALS

555

DATE: 07/12/2021 MAG MONTHLY HEARING T TIME: 07:44 AM Reporting Period: June 2021 PAGE: 1 CMSR3146

AUGUSTYN	
Default Hearings	0
Tax Hearings Pretrials	0 46
TOTAL:	46
	40
BUCHA Default Hearings	0
Tax Hearings	0
Pretrials	56
TOTAL:	56
DAY	
Default Hearings	0
Tax Hearings	0
Pretrials	33
TOTAL:	33
DYKE	
Default Hearings	0
Tax Hearings Pretrials	0
Premais	29
TOTAL:	29
GOZELANCZYK	
Default Hearings	0
Tax Hearings Pretrials	0 66
TOTAL:	66
	00
HEGYES	0
Default Hearings Tax Hearings	0
Pretrials	62
TOTAL:	62
	02
JACKSON Default Hearings	0
Tax Hearings	0
Pretrials	53
TOTAL:	53
LACUSON	
JACKSON Default Hearings	0
Tax Hearings	0
Pretrials	67
TOTAL:	67
KLEIN	
Default Hearings	0
Tax Hearings	0
Pretrials	51
TOTAL:	51
LUCAS	
Default Hearings	0
Tax Hearings Pretrials	0 36
11001015	50

OFFICE OF THE MAGISTRATES MAG MONTHLY HEARING TOTALS Reporting Period: June 2021 DATE: 07/12/2021 PAGE: 2 TIME: 07:44 AM CMSR3146

TOTAL:	36
LUNSFORD	
Default Hearings	0
Tax Hearings	0
Pretrials	56
TOTAL:	56

DATE: 07/12/2021 TIME: 7:44 AM Office of the Magistrates Magistrate's Monthly Case Load MONTH: JUNE 2021 PAGE: 1 CMSR3147

Magistrate Name	Non Tax Total	Tax Cert.	Tax Treas.	Total Tax	Total Cases
AUGUSTYN	68	17	100	117	185
BUCHA	74	15	101	116	190
DAY	111	15	83	98	209
DYKE	69	16	101	117	186
GOZELANCZYK	162	20	190	210	372
HEGYES	136	26	165	191	327
JACKSON	143	30	195	225	368
JACKSON	115	27	177	204	319
KLEIN	98	23	129	152	250
LUCAS	180	25	320	345	525
LUNSFORD	122	15	134	149	271
WEISS	0	0	1	1	1
Non Ta	ax Total: 1278 Cert.	Tax Total: 229 Tax Tre	eas. Total: 1696 To	tal Tax: 1925 T	Total Cases: 3203

Report CMSR1062 - Judicial Foreclosure Statistics by Judge

Report CMSR1062 provides a list of judicial foreclosure case activity for each Judge. The report identifies how many cases were pending at the beginning of the period. The new cases filed and cases that were transferred in or reactivated are added to the number pending at the beginning of the period. It then shows the type and number of terminations for the period. The total terminations are subtracted from the total pending which provides the pending at the end of the period.

DATE: 07/12/2021 TIME: 07:36 AM Foreclosure Statistics by Judge

Reporting Period: June 2021

PAGE: 1 CMSR1062

Judge			10 ¹⁰					
AMBROSE, DICK Pending at Beg of Period 66		New Cases Filed 8	Cases Tra	ansferred In / Reacti	vated	Tota		
Terminations Bankruptcy		RefVacated 0	Court Trial 0	Dismiss 6	Other 5	Tota		
				Total Pending at	End of Period	64		
BELL, RICHARD A Pending at Beg of Period 95		New Cases Filed	Cases Tra	nsferred In / Reactive	vated	Tota 104		
Terminations Bankruptcy 0		RefVacated 0	Court Trial 0	Dismiss 4	Other 5	Tota		
				Total Pending at	End of Period	93		
CALABRESE, DEENA R Pending at Beg of Period 118	•	New Cases Filed 5	Cases Tra	nsferred In / Reactiv	vated	Total		
Terminations Bankruptcy	Default 1	RefVacated 0	Court Trial 0	Dismiss 7	Other 6	Total		
				Total Pending at I	End of Period	108		
CLANCY, MAUREEN Pending at Beg of Period 71		New Cases Filed Cases Transferred In / Reactivated 5 0						
Terminations Bankruptcy 0	Default 1	RefVacated 0	Court Trial 0	Dismiss 0	Other 3	Total 4		
				Total Pending at I	End of Period	72		
COLLIER-WILLIAMS, CASSANDRA Pending at Beg of Period 98		New Cases Filed	Cases Trai	nsferred In / Reactiv 0	rated	Total 105		
Terminations Bankruptcy 0	Default 2	RefVacated 0	Court Trial	Dismiss 3	Other 12	Total		
				Total Pending at E	End of Period	88		
CORRIGAN, BRIAN J Pending at Beg of Period 97	a e	New Cases Filed	Cases Tran	nsferred In / Reactive	ated	Total 104		
Terminations Bankruptcy	Default 0	RefVacated 0	Court Trial	Dismiss 4	Other 12	Total		
				Total Pending at E	and of Period	87		
CORRIGAN, PETER J Pending at Beg of Period 61		New Cases Filed 4	Cases Tran	asferred In / Reactive	ated	Total 65		
Terminations Bankruptcy 0	Default 0	RefVacated 0	Court Trial	Dismiss 0	Other	Total		
			130	Total Pending at E	nd of Period	50		

DATE: 07/12/2021 TIME: 07:36 AM Foreclosure Statistics by Judge

Reporting Period: June 2021

PAGE: 2 CMSR1062

Judge	7 +			Ξ.		
Pending at Beg of Period 94	5	New Cases Filed 2	Cases Tra	rated	Tota	
Terminations Bankruptcy 2	Default 1	RefVacated 0	Court Trial	Dismiss 3	Other 3	Tota
				Total Pending at I	End of Period	8
GALL, STEVEN E Pending at Beg of Period 91 Terminations		New Cases Filed 8	Cases Tra	ansferred In / Reactiv 0	ated	Tota
Bankruptcy 0	Default 3	RefVacated 0	Court Trial 0	Dismiss 2	Other 5	Tota
				and of Period	89	
GALLAGHER, HOLLIE L Pending at Beg of Period 57 Terminations		New Cases Filed 5	Cases Tra	insferred In / Reactive 0	ated	Total
Bankruptcy 0	Default 2	RefVacated 0	Court Trial 0	Dismiss 4	Other 8	Tota 14
			4 4	Total Pending at E	and of Period	48
GALLAGHER, KELLY ANN Pending at Beg of Period 129 Terminations	n.	New Cases Filed 3	Cases Tra	nted	Tota	
Bankruptcy 0	Default 2	RefVacated 0	Court Trial 0	Dismiss 2	Other 10	Tota 14
				Total Pending at E	nd of Period	118
GALLAGHER, SHANNON M Pending at Beg of Period 178		New Cases Filed 8	Cases Tra	nsferred In / Reactive	ated	Tota
Terminations Bankruptcy 1	Default 2	RefVacated 0	Court Trial 0	Dismiss 7	Other 6	Total
			=	Total Pending at E	nd of Period	170
GAUL, DANIEL Pending at Beg of Period 118 Terminations		New Cases Filed 6	Cases Tran	nsferred In / Reactiva 0	ited	Total 124
Bankruptcy 0	Default 0	RefVacated 0	Court Trial 0	Dismiss 4	Other 6	Total
*	× ×	u 5=		Total Pending at En	nd of Period	114
AGAN, EMILY Pending at Beg of Period 106		New Cases Filed 5	Cases Tran	nsferred In / Reactiva	ted	Total
Terminations Bankruptcy 2	Default 1	RefVacated 0	Court Trial 0	Dismiss 2	Other 13	Total
				Total Pending at En	nd of Period	94

DATE: 07/12/2021 TIME: 07:36 AM Foreclosure Statistics by Judge

Reporting Period: June 2021

PAGE: 3 CMSR1062

Judge Pending at Beg of Period New Cases Filed Cases Transferred In / Reactivated Total 112 112 **Terminations** Default Bankruptcy RefVacated Court Trial Other Total Dismiss 24 Total Pending at End of Period 88 MATIA, DAVID T Pending at Beg of Period New Cases Filed Cases Transferred In / Reactivated Total 11 124 Terminations Bankruptcy Default RefVacated Court Trial Dismiss Other Total 13 18 Total Pending at End of Period 106 MCCORMICK, TIMOTHY Pending at Beg of Period New Cases Filed Cases Transferred In / Reactivated Total 95 **Terminations** Bankruptcy Default RefVacated Court Trial Dismiss Other Total 15 Total Pending at End of Period 80 MCDONNELL, NANCY R Pending at Beg of Period New Cases Filed Cases Transferred In / Reactivated Total 105 Terminations Bankruptcy Court Trial Default RefVacated Dismiss Other Total 11 Total Pending at End of Period 94 MCGINTY, WILLIAM T Cases Transferred In / Reactivated Pending at Beg of Period New Cases Filed Total **Terminations** Default RefVacated Court Trial Dismiss Other Total Bankruptcy 11 83 Total Pending at End of Period MIDAY, SHERRIE Pending at Beg of Period New Cases Filed Cases Transferred In / Reactivated Total 99 Terminations Bankruptcy Default RefVacated Court Trial **Dismiss** Other Total 0 0 10 Total Pending at End of Period 89 O'DONNELL, JOHN P Pending at Beg of Period New Cases Filed Cases Transferred In / Reactivated Total 72 Terminations Bankruptcy Default RefVacated Court Trial **Dismiss** Other Total 6 Total Pending at End of Period 66

DATE: 07/12/2021 TIME: 07:36 AM Foreclosure Statistics by Judge

Reporting Period: June 2021

PAGE: 4 CMSR1062

Judge							
	t Beg of Period	e e s	New Cases Filed	Cases Tra	ansferred In / Reacti	vated	Tota
Terminations	Bankruptcy 2	Default 1	RefVacated 0	Court Trial 0	Dismiss 1	Other 8	Tota
					Total Pending at	End of Period	7
RUSSO, JOSEPH D Pending a Terminations	t Beg of Period		New Cases Filed	Cases Tra	nnsferred In / Reactiv	vated	Tota 11
Terminations	Bankruptcy 0	Default 2	RefVacated 0	Court Trial 0	Dismiss 1	Other 9	Tota
			×		Total Pending at	End of Period	10:
RUSSO, MICHAEL J Pending at Beg of Period 102 Terminations			New Cases Filed 7	Cases Tra	nsferred In / Reactiv 0	rated	Total
4	Bankruptcy 0	Default 0	RefVacated 0	Court Trial 0	Dismiss 2	Other 6	Tota 8
_	ş			·	Total Pending at I	End of Period	101
RUSSO, NANCY MARGARET Pending at Beg of Period 68			New Cases Filed 10	Cases Tra	ated	Tota 79	
Terminations Bankruptcy 0		Default 1	RefVacated 0	Court Trial	Dismiss 9	Other 9	Tota 19
					Total Pending at E	End of Period	60
	RICKLAND Beg of Period 96		New Cases Filed 7	Cases Trai	nsferred In / Reactiv	ated	Total
Terminations	Bankruptcy 1	Default 2	RefVacated 0	Court Trial 0	Dismiss 2	Other 8	Total
					Total Pending at E	and of Period	90
ANTOLI, ANDREW J. Pending at Terminations	Beg of Period 72		New Cases Filed 5	Cases Tran	nsferred In / Reactive	ated	Total 78
Terminations	Bankruptcy 0	Default 0	RefVacated 0	Court Trial	Dismiss 1	Other 4	Total 5
	. 71				Total Pending at E	nd of Period	73
	EL P Beg of Period 176		New Cases Filed	Cases Tran	asferred In / Reactive	ated	Total 185
Terminations	Bankruptcy 1	Default 4	RefVacated 0	Court Trial	Dismiss 7	Other 12	Total 24
					Total Pending at E		161

DATE: 07/12/2021 TIME: 07:36 A Foreclosure Statistics by Judge

Reporting Period: June 2021

PAGE: 5 CMSR1062

Judge						
Pending at Beg of Period		New Cases Filed 4	Cases Tra	vated	Total	
Terminations Bankruptcy 0	Default 0		Court Trial	Dismiss 0	Other	Total 1
				Total Pending at I	End of Period	20
SUTULA, JOHN D Pending at Beg of Period 145		New Cases Filed	Cases Tra	nsferred In / Reactiv	rated	Total 150
Terminations Bankruptcy 0	Default 3	RefVacated 0	Court Trial	Dismiss 4	Other 14	Total 21
				Total Pending at I	End of Period	129
SUTULA, KATHLEEN ANN Pending at Beg of Period 63		New Cases Filed 5	Cases Trai	nsferred In / Reactiv 0	ated	Total 68
Terminations Bankruptcy 2	Default 2	RefVacated 0	Court Trial 0	Dismiss 1	Other 3	Total 8
				Total Pending at E	and of Period	60
SYNENBERG, JOAN Pending at Beg of Period 88		New Cases Filed	Cases Trar	nsferred In / Reactive	ated	Total 95
Terminations Bankruptcy 0	Default 0	RefVacated 0	Court Trial 0	Dismiss 0	Other 6	Total 6
				Total Pending at E	nd of Period	89
CURNER, DEBORAH M Pending at Beg of Period 111	2	New Cases Filed Cases Transferred In / Reactivated 6 0				Total 117
Terminations Bankruptcy 2	Default 0	RefVacated 0	Court Trial	Dismiss 2	Other 7	Total 11
				Total Pending at End of Period		106
ODREY, WILLIAM F. B. Pending at Beg of Period 180 Terminations	ı	New Cases Filed 7	Cases Tran	sferred In / Reactiva	ated	Total 187
Bankruptcy 0	Default 10	RefVacated 0	Court Trial 0	Dismiss 4	Other 16	Total 30
				Total Pending at E	nd of Period	157

Monthly Summary

MONTHLY SUMMARY June 2021

TRIALS

	TRIALS JURY COURT																
			SIGN								*		PEND			+	
NAME	PEND	CV	CR	TOT	CV	CR	TOT	CV	CR	TOT	DISP	CV	FR	CR	TOT		
Dick Ambrose	518	41	37	78	0	0	0	0	1	1	77	284	63	172	519	- 1	
Richard A. Bell	532	37	30	67	0	0	0	0	1	1	79	254	92	174	520	+ 12	
Deena R. Calabrese	503	40	28	68	1	0	1	0	0	0	82	234	107	148	489	+ 14	
Maureen Clancy	408	42	27	69	0	2	2	0	0	0	77	212	71	117	400	+ 8	
Cassandra Collier-Willia	517	39	45	84	0	0	0	0	0	0	97	219	87	198	504	+ 13	
Brian J. Corrigan	610	37	28	65	0	0	0	0	1	1	62	380	85	148	613	- 3	
Peter J. Corrigan	537	36	33	69	0	0	0	0	0	0	75	289	49	193	531	+ 6	
Nancy A. Fuerst	476	33	25	58	0	0	0	0	0	0	50	247	87	150	484	- 8	
Steven E. Gall	568	38	39	77	0	0	0	0	0	0	58	250	89	248	587	- 19	
Hollie L. Gallagher	424	37	22	59	0	1	1	0	0	0	67	253	48	115	416	+ 8	
Kelly A. Gallagher	524	36	35	71	0	3	3	0	0	0	94	228	118	155	501	+ 23	
Shannon M. Gallagher	563	40	24	64	1	0	1	1	0	1	71	246	170	140	556	+ 7	
Daniel Gaul	545	39	45	84	0	0	0	0	0	0	70	241	114	204	559	- 14	
Emily Hagan	536	42	31	73	0	1	1	0	1	1	108	223	93	185	501	+ 35	
Ashley Kilbane	544	39	42	81	0	0	0	0	1	1	92	250	86	197	533	+ 11	
David T. Matia	520	38	33	71	0	2	2	0	0	0	104	217	106	164	487	+ 33	
Timothy McCormick	495	42	25	67	0	0	0	0	0	0	84	285	80	113	478	+ 17	
Nancy R. McDonnell	435	40	33	73	0	0	0	0	0	0	51	236	94	127	457	- 22	
William T. McGinty	528	39	33	72	0	0	0	1	0	1	73	267	81	179	527	+ 1	
Sherrie Miday	594	42	9	51	0	1	1	0 .	0	0	73	295	89	188	572	+ 22	
John P. O'Donnell	474	40	36	76	1	1	2	0	0	0	92	221	66	171	458	+ 16	
John J. Russo	404	37	31	68	0	1	1	0	0	0	78	217	69	108	394	+ 10	
Joseph D. Russo	599	37	35	72	0	0	0	0	0	0	59	278	105	229	612	- 13	
Michael J. Russo	472	40	33	73	0	0	0	1	0	1	63	234	101	147	482	- 10	
Nancy Margaret Russo	268	46	38	84	0	0	0	1	0	1	92	115	59	86	260	+ 8	
Shirley Strickland Saffold	551	40	30	70	0	0	0	0	0	0	76	283	86	176	545	+ 6	
Andrew J. Santoli	524	44	32	76	0	0	0	0	0	0	80	285	72	163	520	+ 4	
Michael P. Shaughnessy	551	40	34	74	0	0	0	0	0	0	91	240	160	134	534	+ 17	
Brendan J. Sheehan	109	15	12	27	0	0	0	0	1	1	23	71	19	23	113	- 4	
John D. Sutula	764	39	30	69	0	0	0	0	1	1	99	327	128	279	734	+ 30	
Kathleen Ann Sutula	480	41	32	73	0	0	0	0	0	0	75	232	60	186	478	+ 2	
Joan Synenberg	471	39	25	64	0	0	0	0	1	1	60	267	88	120	475	- 4	
Deborah M. Turner	587	42	50	92	0	0	0	0	0	0	78	287	105	209	601	- 14	
William F.B. Vodrey	614	36	23	59	0	0	0	0	0	0	89	240	156	188	584	+ 30	
TOTALS	17245	1313	1065	2378	3	12	15	4	8	12	2599	8407	3083	5534	17024	+ 221	

Year to Date Summary

SUMMARY FOR THE COURT January - June 2021

TRIALS

TRIALS ASSIGNED JURY COURT PENDING													1			
N 4 M E	DEMO				CI.						Dran	CI.			TOT	+
NAME	PEND	CV	CR	TOT	CV	CR	TOT	CV	-	TOT	DISP	CV	FR	CR	TOT	
Dick Ambrose	484	232	195	427	0	0	0	0	2	2	392	284	63	172	519	- 35
Richard A. Bell	612	228	206	434	, 0	0	0	1	4	5	526	254	92	174	520	+ 92
Deena R. Calabrese	477	231	179	410	1	0	1	2	0	2	398	234	107	148	489	- 12
Maureen Clancy	417	230	170	400	0	2	2	0	0	0	417	212	71	117	400	+ 17
Cassandra Collier-Willia	483	233	210	443	0	0	0	0	2	2	422	219	87	198	504	- 21
Brian J. Corrigan	663	227	156	383	.0	1	1	2	2	4	433	380	85	148	613	+ 50
Peter J. Corrigan	522	211	185	396	0	1	1	0	1	1	387	289	49	193	531	- 9
Nancy A. Fuerst	451	210	146	356	0	0	0	0	0	0	323	247	87	150	484	- 33
Steven E. Gall	574	228	199	427	0	0	0	1	0	1	414	250	89	248	587	- 13
Hollie L. Gallagher	427	228	156	384	0	1	1	3	0	3	395	253	48	115	416	+ 11
Kelly A. Gallagher	522	219	189	408	0	3	3	0	3	3	429	228	118	155	501	+ 21
Shannon M. Gallagher	548	230	177	407	1	0	1	1	0	1	399	246	170	140	556	- 8
Daniel Gaul	493	223	203	426	0	1	1	0	0	0	360	241	114	204	559	- 66
Emily Hagan	491	233	172	405	0	3	3	0	1	1	395	223	93	185	501	- 10
Ashley Kilbane	506	227	196	423	0	0	0	0	1	1	396	250	86	197	533	- 27
David T. Matia	535	220	192	412	0	3	3.	0	0	0	460	217	106	164	487	+ 48
Timothy McCormick	485	232	158	390	0	0	0	1	2	3	397	285	80	113	478	+ 7
Nancy R. McDonnell	411	213	163	376	0	0	0	0	0	0	330	236	94	127	457	- 46
William T. McGinty	567	221	182	403	0	0	0	2	3	5	443	267	81	179	527	+ 40
Sherrie Miday	516	238	199	437	0	1	1	0	1	1	381	295	89	188	572	- 56
John P. O'Donnell	471	229	194	423	1	3	4	0	2	2	436	221	66	171	458	+ 13
John J. Russo	355	221	178	399	0	2	2	0	0	0	360	217	69	108	394	- 39
Joseph D. Russo	568	222	172	394	0	0	0	0	0	0	350	278	105	229	612	- 44
Michael J. Russo	467	216	163	379	0	1	1	2	1	3	364	234	101	147	482	- 15
Nancy Margaret Russo	258	243	172	415	0	0	0	3	1	4	413	115	59	86	260	- 2
Shirley Strickland Saffold	535	237	171	408	0	0	0	0	0	0	398	283	86	176	545	- 10
Andrew J. Santoli	465	232	217	449	0	0	0	1	0	1	394	285	72	163	520	- 55
Michael P. Shaughnessy	540	222	195	417	0	0	0	1	0	1	423	240	160	134	534	+ 6
Brendan J. Sheehan	98	60	50	110	0	0	0	0	1	1	95	71	19	23	113	- 15
John D. Sutula	700	227	213	440	0	0	0	0	1	1	406	327	128	279	734	- 34
Kathleen Ann Sutula	494	234	172	406	0	1	1	0	1	1	422	232	60	186	478	+ 16
Joan Synenberg	482	229	172	401	0	0	0	0	1	1	408	267	88	120	475	+ 7
Deborah M. Turner	553	231	210	441	0	1	1	1	0	1	393	287	105	209	601	- 48
William F.B. Vodrey	582	224	154	378	0	0	0	1	0	1	376	240	156	188	584	- 2
TOTALS	16752	7541	6066	13607	3	24	27		30	50	13335	0407	3083	EE24	17024	272
		, 071		10007		-7		22		52		8407		5534		- 272

Thursday, July 15, 2021

Corrections/Adjustments