

Statistics Report July 2021

Brendan J. Sheehan Administrative and Presiding Judge

TABLE OF CONTENTS

Criminal Statistics

Newly Filed, Re-Activated and Transferred in Cases	4
Yearly Criminal Terminations	5
Pending Criminal Cases End of Period	
Clearance Rate	
Arrest to Disposition Timeline	
Average Arrest to Disposition Timeline (Jail Cases)	9
Average Arrest to Disposition Timeline (Non-Jail Cases)	10
Average Arrest to Disposition Timeline (Jail and Non-Jail Cases)	
Yearly Average Arrest to Disposition Timeline	12
Indictments and Informations Filed With the Clerk of Courts	
Bail Case Arraignment Activity	14
Overall Arraignment Statistics	15
Foreclosure Statistics	
Total Pending Judicial Foreclosure Cases Referred to Magistrates	17
Total Pending Tax Lien & Certificate Cases Referred to Magistrates	18
Percentage of Pending Judicial Foreclosure Cases By Filing Year	19

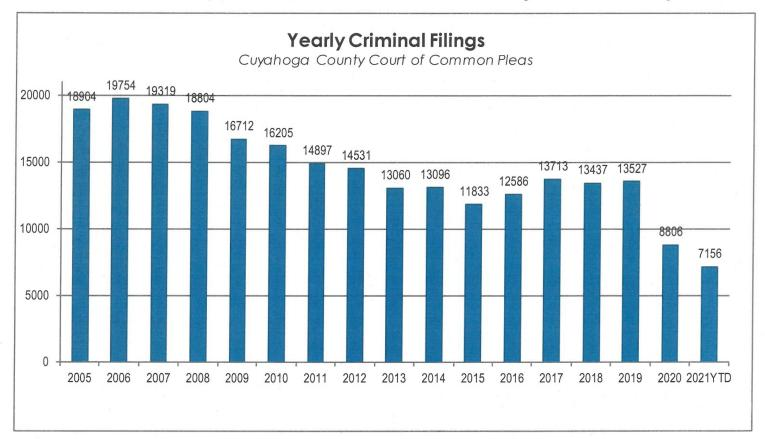
Judicial Foreclosure Clearance Rate Year 2021	20
Avg. Number of Days to Disp. (Excl. Bank. Stays & Tax Lien & Tax Cert.)	21
Avg. Number of Days to Disp. (Excl. Bank. Stays & Incl. Tax Lien & Tax Cert.)	
Total New Judicial Foreclosure Filings	23
New Marsh of Lien/Quiet Title/Partition Case Filings for Years 2005 – 2021 YTD	24
New Marsh of Lien/Quiet Title/Partition Case Filings by month for 2021 YTD	24
New Tax Lien & Certificate Filings for Years 2005 – 2021 YTD	25
New Tax Lien & Certificate Filings by Month for Year 2021 YTD	
Total New Judicial Foreclosure Filings Years 2005 – 2021 YTD	26
Total New Judicial Foreclosure Filings by Month for Year 2021 YTD	26
Magistrate's Monthly Reports	27
Report CMSR1062 - Judicial Foreclosure Statistics by Judge	35
Monthly Summary	41
Year to Date Summary	43
Corrections/Adjustments	45



Criminal Case Statistics

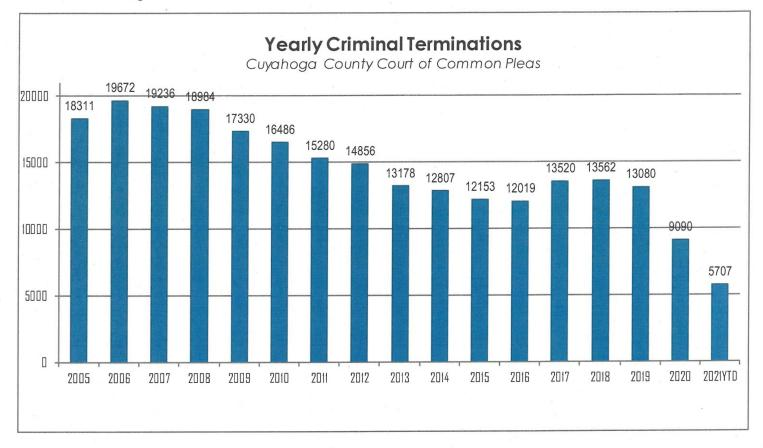
Newly Filed, Re-Activated and Transferred in Cases

The following chart is a representation of all filed cases in Cuyahoga County Court of Common Pleas from 2005 – July 2021. Newly filed cases are defined as having been arraigned and assigned to a Judge. Re-activated cases are defined as cases where a defendant was unavailable for trial and has now become ready to proceed. Transferred cases are defined as cases moved from one judge's docket to another. This could be due to re-assignment to a Mental Health Judge or after additional information indicates that by Court rule, the case should have been assigned to another Judge.



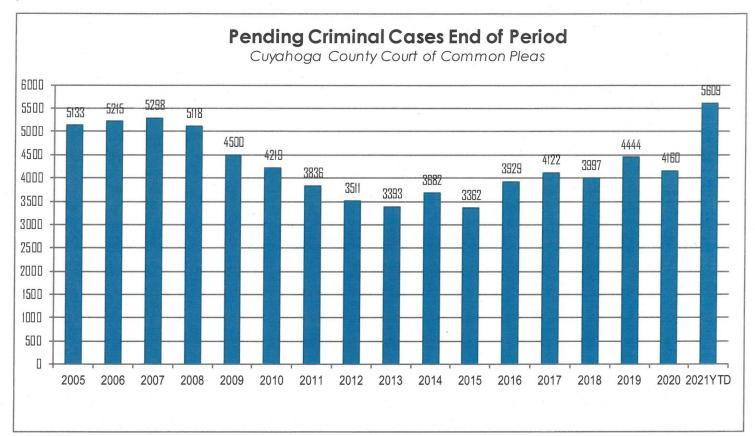
Yearly Criminal Terminations

The following chart represents cases that have been terminated by the court from 2005 – July 2021. These cases have been terminated either by trial; plea, dismissal or a defendant is unavailable for trial or sentencing.



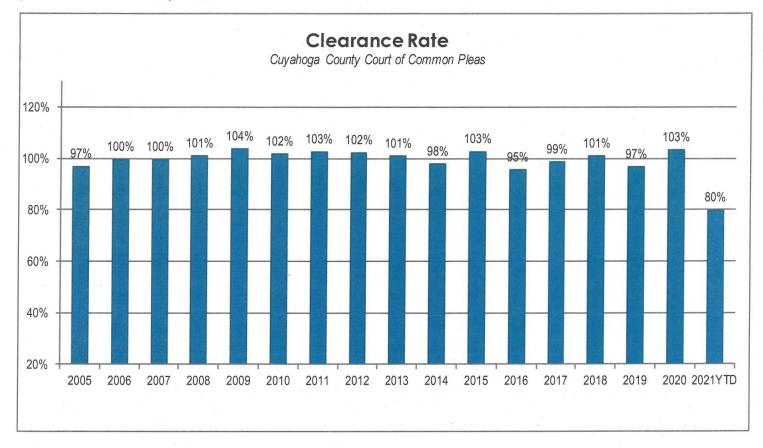
Pending Criminal Cases End of Period

The following chart represents the total number of cases pending at the end of the reporting period from 2005 – July 2021. Pending criminal cases at the end of the period is determined by adding the total number of pending cases at the beginning of the reporting period, and all newly filed, reactivated and transferred in cases. The total number of cases terminated in the period is subtracted from the sum total pending at the beginning of the period to give the value pending at the end of the period.



Clearance Rate

The Clearance Rate is the total number of outgoing cases as a percentage of the number of incoming cases. Clearance rate measures whether the court is keeping up with its incoming caseload. If cases are not disposed in a timely manner, a backlog of cases awaiting disposition will grow. A Clearance Rate of 100% indicates that at least as many cases have been filed, reopened, or reactivated in a period have been disposed.



Arrest to Disposition Timeline

Arrest to disposition timeline is a method to measure how felony cases flow through the Cuyahoga County Criminal Justice System. By capturing how long a case takes to move from stage to stage, we can examine where problems may exist and where potential improvements in case processing can be made.

The source data was extracted from the Cuyahoga County Court of Common Pleas Case Management System. The overall population of sample data was based on cases terminated in a given month excluding cases that have gone through diversion programs. A case is defined as a defendant and all charges involved in a single incident. The period for the extracted data is from July 2021.

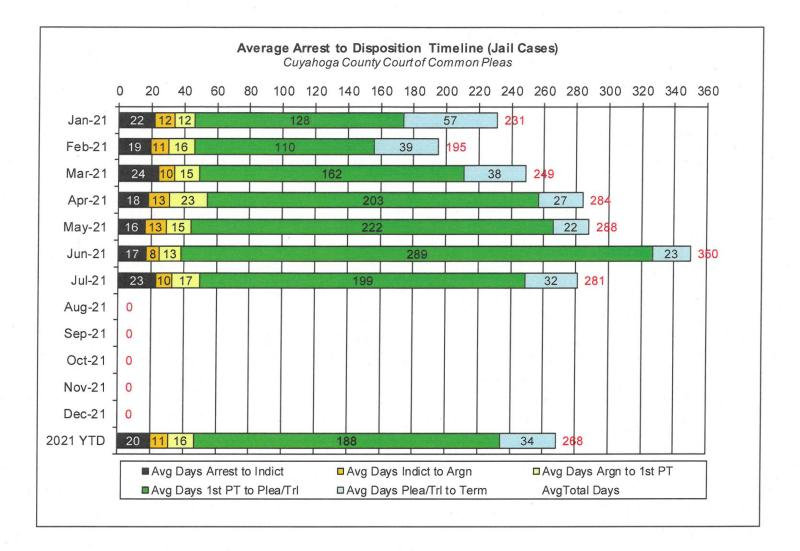
The stages examined were:

Arrest to Indictment Indictment to Arraignment Arraignment to 1st Pre-Trial 1st Pre-Trial to Plea/Trial Plea/Trial to Termination

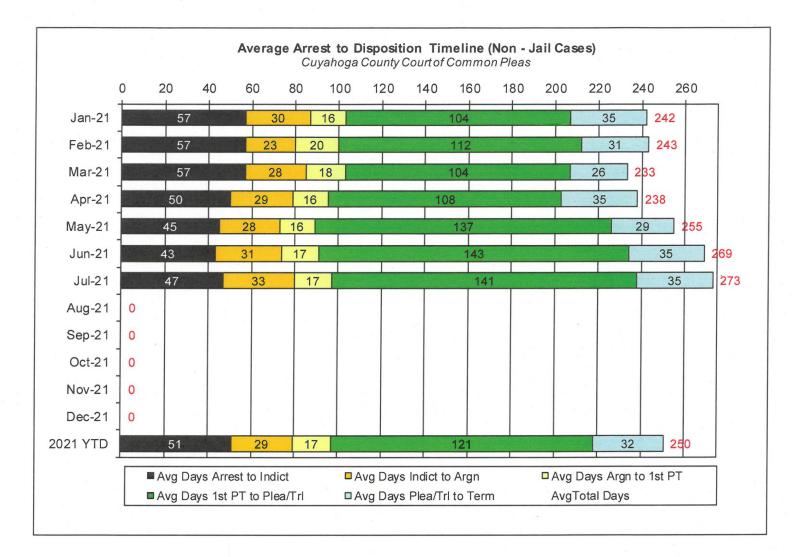
Due to the fact that each case may or may not have all of the stage date elements, a method to arrive at stage averages was applied. For a case to be included in the average for a stage there would need to be both dates for the given stage. A case would be included in the Arrest to Indictment stage if both arrest date and indictment date were available. This method was applied to each of the five stages. Next we calculated the total number of cases that met the date criteria for each of the ranges and also the total number of days between each date. To arrive at an average, the total number of days for each case in each range was calculated and divided by the total number of cases that met the date criteria. If a case had a time period or periods where the defendant was capiased or referred to the Psych Clinic, that amount of time was subtracted from the appropriate range. For re-indicted cases, the original arrest date is used.

The following three charts are for Jail, Non-Jail and combined Jail and Non-Jail cases. Jail and Non-Jail cases are defined by the posting of bond prior to plea or trial.

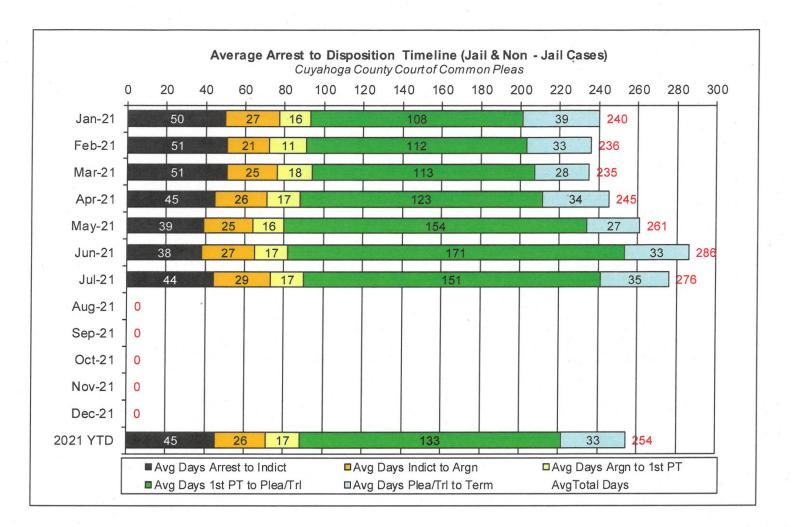
Average Arrest to Disposition Timeline (Jail Cases)

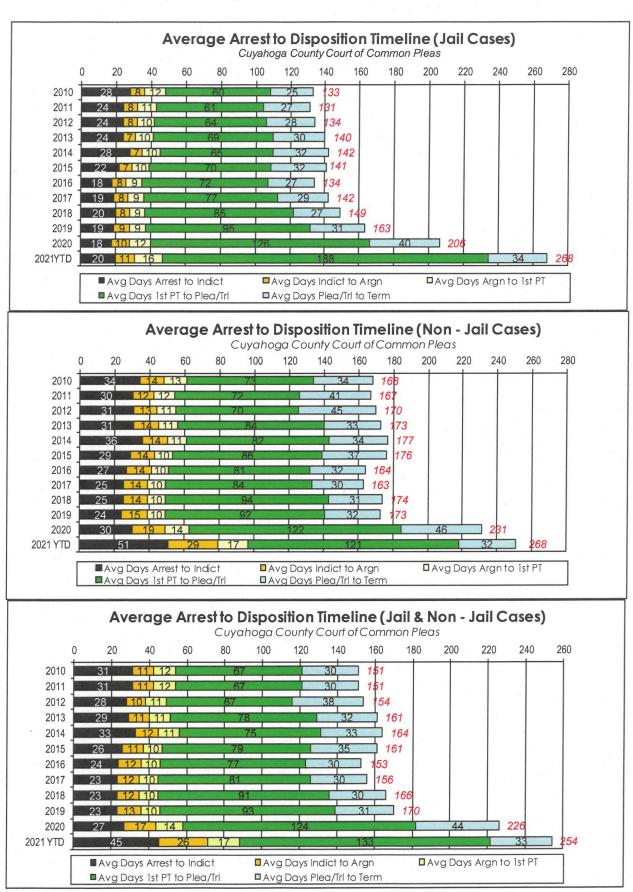


Average Arrest to Disposition Timeline (Non-Jail Cases)



Average Arrest to Disposition Timeline (Jail and Non-Jail Cases)

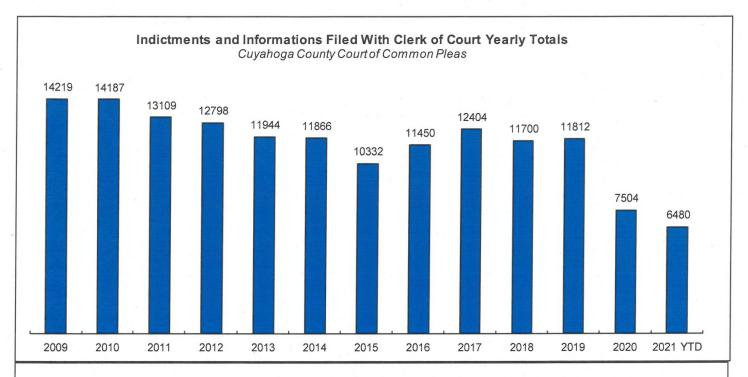




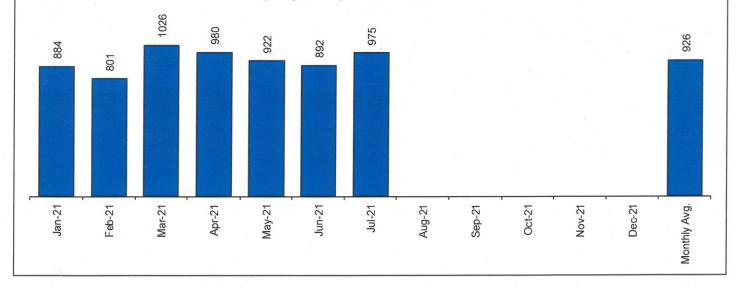
Yearly Average Arrest to Disposition Timeline

Indictments and Informations Filed With the Clerk of Courts

The following charts are reflective of Indictments and Informations filed with the Criminal Clerk of Courts from 2000. The source for this information was the Criminal Clerk's Office.

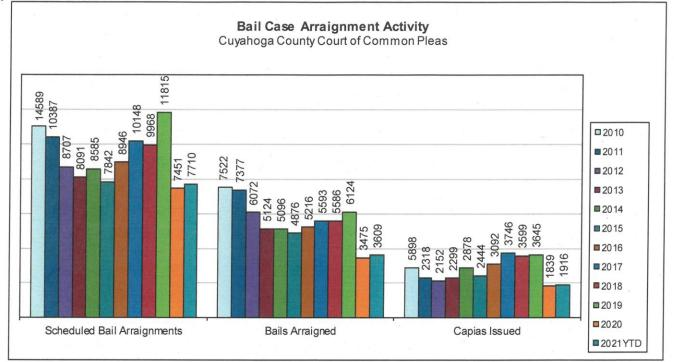


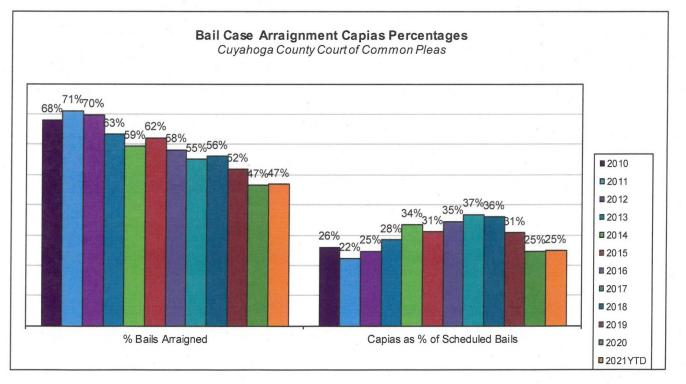
Indictments and Informations Filed With Clerk of Court for 2021 Cuyahoga County Court of Common Pleas



Bail Case Arraignment Activity

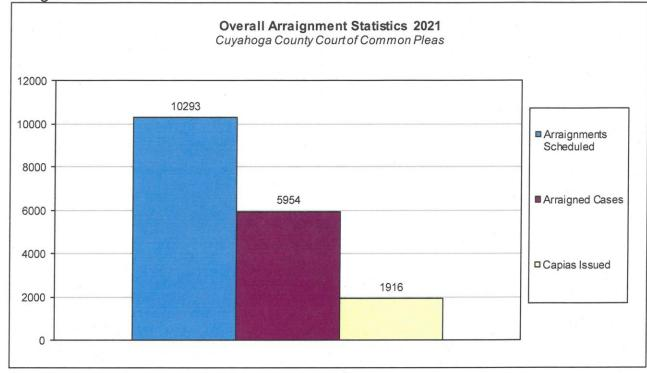
The following charts are reflective of arraignment activity where the defendant was not incarcerated at the time of arraignment. The source for this information was the Criminal Records Department.

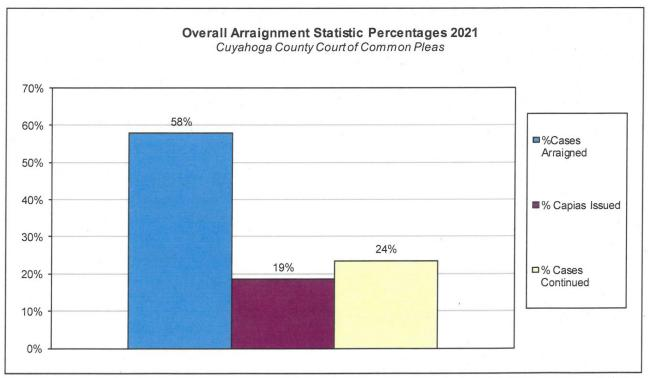




Overall Arraignment Statistics

The arraignment statistics were provided by the Criminal Records Department. They are provided to give a representation of arraignment activity in the Court in 2021. These statistics include jail and non – jail arraignments.





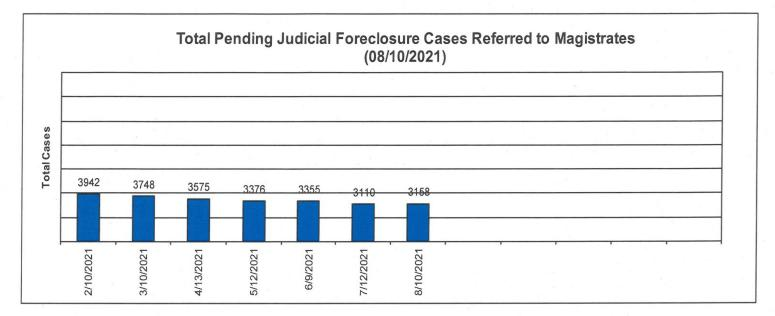


Judicial Foreclosure Statistics

¹ For clarification purposes, Foreclosure cases in this report are identified as Judicial Foreclosure filings (filing codes 1460 (Foreclosure Marsh. Of Lien), 1465(Tax Lien), 1466 (Tax Certificate), 1470 (Quiet Title), and 1480 (Partition)). These cases are different from Board of Revision Foreclosures, which are not reported here.

Total Pending Judicial Foreclosure Cases Referred to Magistrates

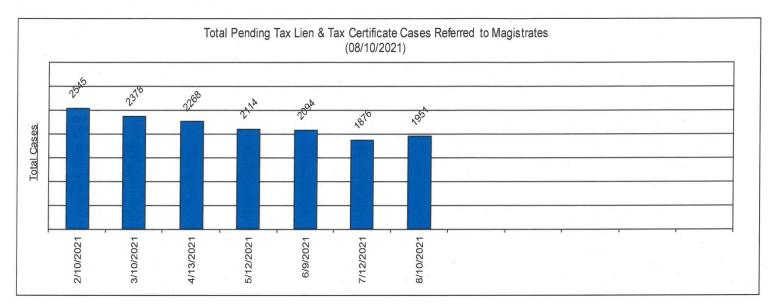
The following chart is a display of the total number of pending Judicial Foreclosure cases referred to the Magistrates on specific dates. The table below shows the number of these cases pending from each year since 2005.



	As of:	2/10/2021	3/10/2021	4/13/2021	5/12/2021	6/9/2021	7/12/2021	8/10/2021				
Year						10 T				1	ì	
2011		0	0	0	0	0	0	0				
2012		1	1	1	1	1	1	1				
2013		2	2	2	1	1	1	1				
2014		3	4	4	4	4	4	4				
2015		6	6	7	7	6	6	6			1. A	
2016		10	9	8	8	9	8	8	A			
2017		16	15	15	13	12	11	12				
2018		60	58	50	47	44	41	43				
2019		721	631	577	514	483	425	385				1
2020		2911	2660	2342	2021	1824	1496	1240				
2021		212	362	569	760	971	1117	1458		8		
Total		3942	3748	3575	3376	3355	3110	3158				×

Total Pending Tax Lien & Certificate Cases Referred to Magistrates

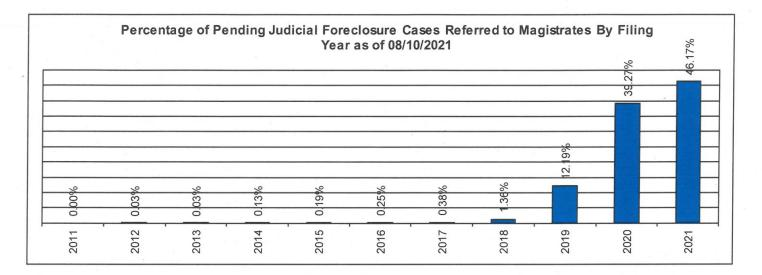
The following chart is a display of the number of pending tax Judicial Foreclosure cases referred to the Magistrates on specific dates. The table below shows the number of pending tax Judicial Foreclosure cases in each year since 2005.



	As of:	2/10/2021	3/10/2021	4/13/2021	5/12/2021	6/9/2021	7/12/2021	8/10/2021			
Year											
2010		1	1	1	1	1	1	1			
2011		0	0	0	0	0	0	0			
2012		1	1	1	1	1	1	1			
2013		2	2	2	1	1	1	1			
2014		0	1	1	1	1	1	1			
2015		5	5	6	6	5	5	7			
2016		3	3	3	3	4	2	2			
2017	1.5	2	2	2	1	1	1	1			
2018		16	13	9	9	8	6	7			
2019		249	183	157	131	122	94	76			
2020		2183	2007	1784	1533	1373	1083	872			
2021		83	160	302	427	577	681	982			
Total		2545	2378	2268	2114	2094	1876	1951			

Percentage of Pending Judicial Foreclosure Cases By Filing Year


The following chart is a representation of the total number of pending Judicial Foreclosure cases by filing year expressed as a percentage on a specific date. The table below is the supporting data for this chart.

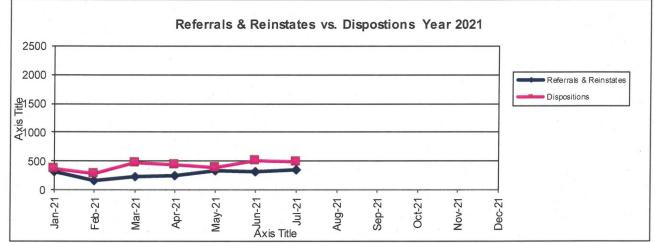


	As of:	8/10/2021	% of Total
Year			
2011	3	0	0.00%
2012		1	0.03%
2013		1	0.03%
2014		4	0.13%
2015		6	0.19%
2016		8	0.25%
2017		12	0.38%
2018		43	1.36%
2019		385	12.19%
2020		1240	39.27%
2021		1458	46.17%
Total		3158	100.00%

Judicial Foreclosure Clearance Rate Year 2021

The Clearance Rate is the number of outgoing cases as a percentage of the number of incoming cases. Clearance rate measures whether the court is keeping up with its incoming caseload. If cases are not disposed in a timely manner, a backlog of cases awaiting disposition will grow. A Clearance Rate of 100% indicates that at least as many cases as have been filed, reopened, or reactivated in a period have been disposed.

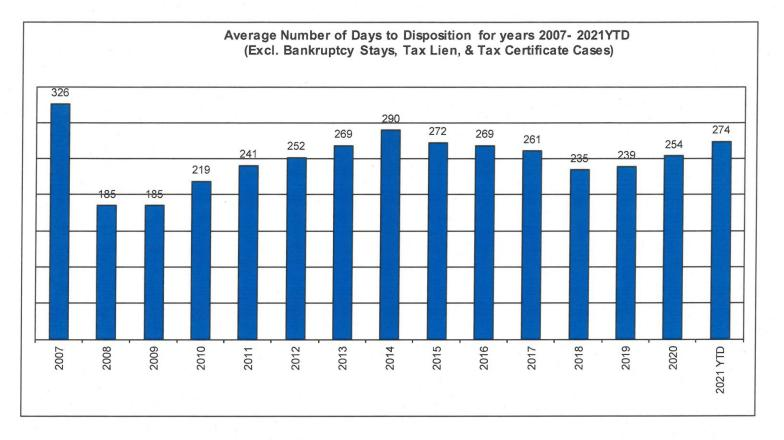


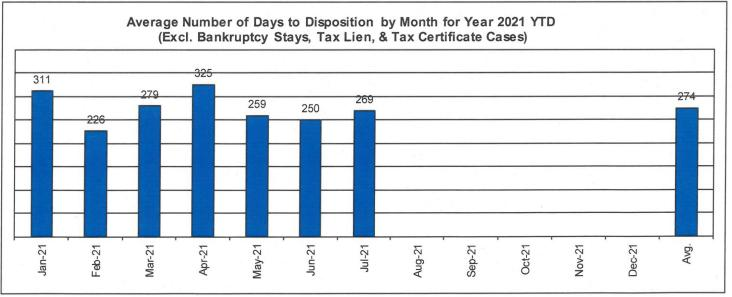


	Referrals &		Clearance
	Reinstates	Dispositions	Rate
Jan-21	316	371	117%
Feb-21	167	288	172%
Mar-21	234	463	198%
Apr-21	243	439	181%
May-21	326	380	117%
Jun-21	310	504	163%
Jul-21	359	490	136%
Aug-21			
Sep-21			
Oct-21			
Nov-21			
Dec-21		4	
Avg	279	419	150%
Total	1955	2935	

Avg. Number of Days to Disp. (Excl. Bank. Stays & Tax Lien & Tax Cert.)

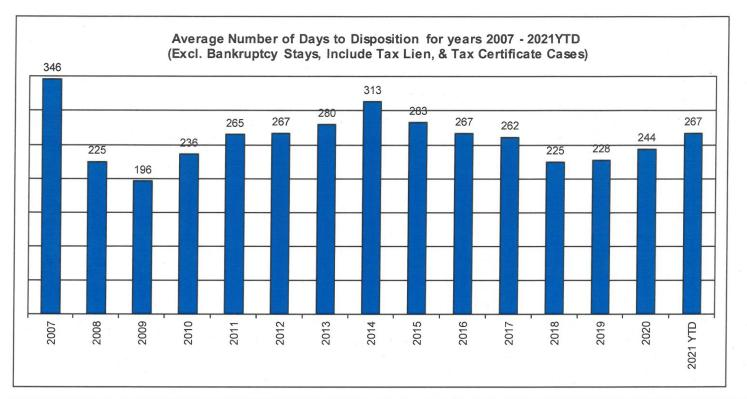
The average number of days to disposition is the number of days from filing to a final disposition entry being filed with the Clerk of Court. The data sample is based on all judicial foreclosure cases terminated by decree or dismissal (cases terminated by bankruptcy are not included) in a month. Each case is examined to determine the number of days between filing and termination with the periods that a case may have been in bankruptcy subtracted. Adding the total days of all of the cases minus bankruptcy periods and dividing by the total number of cases calculates the average. In the following chart, tax judicial foreclosure cases are excluded.

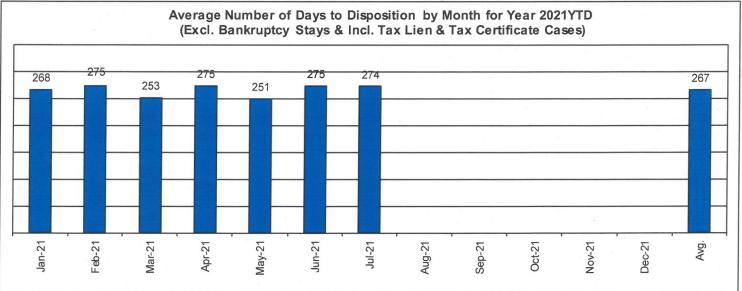




Avg. Number of Days to Disp. (Excl. Bank. Stays & Incl. Tax Lien & Tax Cert.)

The average number of days to disposition is the number of days from filing to a final disposition entry being filed with the Clerk of Court. The data sample is based on all Judicial Foreclosure cases terminated by decree or dismissal (cases terminated by bankruptcy are not included) in a month. Each case is examined to determine the number of days between filing and termination with the periods that a case may have been in bankruptcy subtracted. Adding the total days of all of the cases minus bankruptcy periods and dividing by the total number of cases calculates the average. In the following chart, all types of Judicial Foreclosure cases are included.

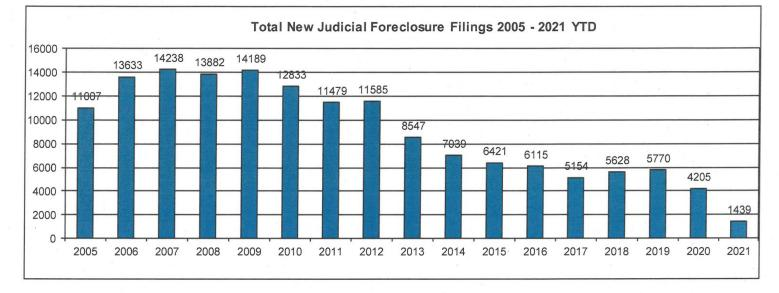




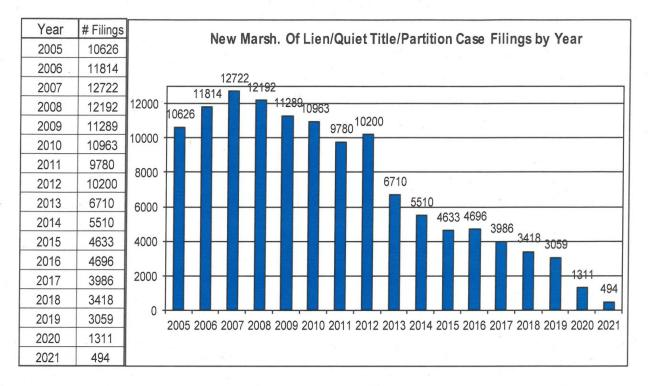
Total New Judicial Foreclosure Filings

The following charts are provided as a historical view of new judicial foreclosure filings.

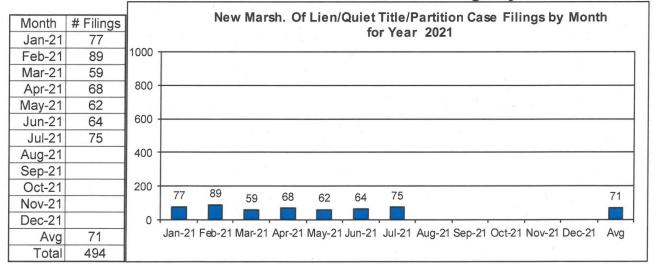
- 1. Total New Judicial Foreclosure Filings from 2000 2021 by year
- 2. Total New Marsh of Lien/Quiet Title/Partition Filings from 2005 2021 by month
- 3. Total New Tax Lien & Tax Certificate Filings for 2005 2021 by month
- 4. Total New Judicial Foreclosure Filings from 2005 2021 by month



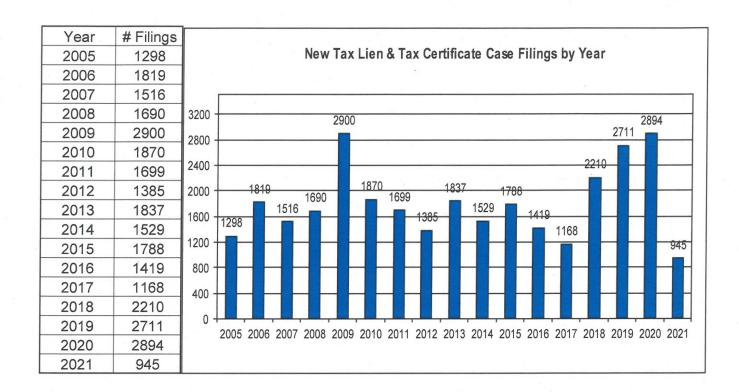
New Marsh of Lien/Quiet Title/Partition Case Filings for Years 2005 – 2021 YTD



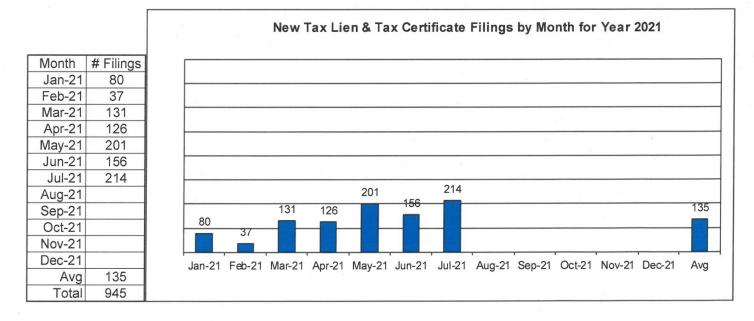
New Marsh of Lien/Quiet Title/Partition Case Filings by month for 2021 YTD



New Tax Lien & Certificate Filings for Years 2005 – 2021 YTD

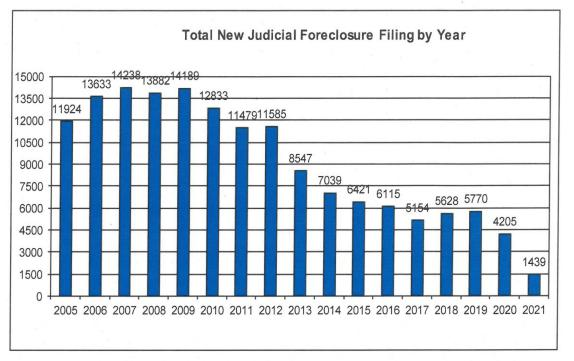


New Tax Lien & Certificate Filings by Month for Year 2021 YTD

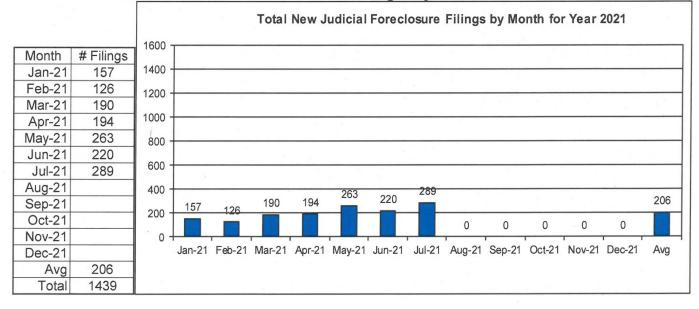


Total New Judicial Foreclosure Filings Years 2005 – 2021 YTD

Year	# Filings
2005	11924
2006	13633
2007	14238
2008	13882
2009	14189
2010	12833
2011	11479
2012	11585
2013	8547
2014	7039
2015	6421
2016	6115
2017	5154
2018	5628
2019	5770
2020	4205
2021YTD	1439



Total New Judicial Foreclosure Filings by Month for Year 2021 YTD



Magistrate's Monthly Reports

The Magistrates' Monthly Report consists of 5 reports. Below is a description of each.

Magistrate's Monthly Supplemental Journal Entry Report (R415)

Retrieves total number of supplemental entries and Decrees of Confirmation of Sheriff's sale created during a specific period. A supplemental entry is any journal created by a magistrate, which does not close out a case. For example, any magistrate's order (MG) setting a hearing, any journal entry (JE) ruling on a motion, journals confirming Sheriff's sales, etc.).

Magistrate's Full Disposition Count by Magistrate Report (R413)

Retrieves total number of cases disposed of during a specific period. The dispositions are grouped by Magistrate and then broken down by the type of disposition (i. e. Default, Dismissed with Prejudice, Dismissed without Prejudice, etc.) This report can be printed three different ways. Including tax cases (Full Dispositions), excluding tax cases (Non-Tax Dispositions), and Tax cases only (Tax Dispositions).

Magistrate's Monthly Cases Referred/Reinstated Report (R418)

Retrieves newly filed cases referred to the Magistrates Dept. and cases previously disposed by the Magistrates Dept. that are reinstated and re-referred to the magistrates. The cases are separated by Tax (filing code 1465; Tax Judicial Foreclosure & 1466; Tax Certificate Judicial Foreclosure) and Non-Tax (1460; Judicial Foreclosure Marsh. Of Lien, 1480; Partition, 1470; Quiet Title, misc. (i. e. 1391; Contract Other, etc.).

Magistrate's Monthly Hearing Totals Report (R3146)

Retrieves total number of hearings held during one month. The hearings are grouped by Magistrate and then broken down by what type hearing was held (i. e. Default, Pretrial, etc.).

Magistrate's Monthly Case Load Report (R3147)

Retrieves individual caseload totals for individual magistrates during a specific period. The cases are grouped by magistrate and then broken down by case type (i. e. tax judicial foreclosure, tax certificate judicial foreclosure and non-tax judicial foreclosure).

DATE: 08/10/2021 TIME: 8:27 AM

OFFICE OF THE MAGISTRATES MAGISTRATE'S MONTHLY SUPPLEMENTALS BY CASE REPORTING PERIOD: JULY 2021

PAGE: 1 CMSR415D

SUPPLEMENTALS	
AUGUSTYN	173
BAKER	0
BUCHA	259
DAY	232
DYKE	165
GONZALEZ	0
GOZELANCZYK	252
HEGYES	192
HIPPLEY	0
JACKSON	184
JACKSON	153
KLEIN	121
LUCAS	80
LUNSFORD	265
WEISS	0
UNACCOUNTED FOR	0
TOTAL	2076
CONFIRMATIONS	
TOTAL	1

TIME: 8:30 AM

© PROWARE 1997 - 2021

CUYAHOGA COUNTY COURT OF COMMON PLEAS OFFICE OF THE MAGISTRATES Full Disposition Count by Magistrate REPORTING PERIOD: FROM 07/01/2021 TO 07/31/2021

PAGE: 1 CMSR413

MagID	Dispose Type	Tax Cert.	Tax Treas.	Total
KCA	Bank	0	0	
	Def	4	0	
	Dism	0	2	
	Ref. Vacate	0	0	(
	Court Trial	0	0	0 1 2 1 2 1 2 1 1 2 1 1 1 1 1 1 1 1 1 1 1 1 1
MACIG	Other	0	10	
MAG'S 1		4	12	20
SMB				
	Bank	1	0	3
	Def	3	0	(
	Dism Ref. Vacate	2 0	2 0	
	Court Trial	0	0	
	Other	0	12	
MAG'S T		6	14	29
CD				
CD	Bank	0	0	(
	Def	3	0	
	Dism Def Veceto	0 0	2 0	
	Ref. Vacate Court Trial	0	0	
	Other	0	11	
MAG'S T		3	13	35
JTD				
UID	Bank	0	0	C
	Def	2	0	
	Dism	2	3	18
	Ref. Vacate	0	0	
	Court Trial	* 0	0	
MACIET	Other	1 5	28	
MAG'S T	UIAL	5	31	<u>54</u>
BSG				
	Bank	0	0	
	Def	3	0	
	Dism Ref. Vacate	0	4	
	Court Trial	0	0	
	Other	0	15	
MAG'S T	OTAL	3	19	39
DKH				
~~~!!	Bank	0	0	0
	Def	2	0	
	Dism	1	0	
	Ref. Vacate	0	0	
	Court Trial Other	0 3	0 30	
MAG'S T		5 6	30 30	<u>61</u>
ADT	2			
ARJ	Bank	0	0	0
·	Def	2	0	8
	Dism	1	1	9
	Ref. Vacate	0	0	0
			0	0
	Court Trial	0		
	Court Trial Other	0	26	33
MAG'S T	Court Trial Other			33 <u>50</u>
MAG'S T	Court Trial Other	0 3	26	<u>50</u>
-	Court Trial Other OTAL Bank	0 3 1	26 27	<u>50</u> 2
	Court Trial Other <u>OTAL</u>	0 3	26 27	<u>50</u>

Decrees	359
Defaults	67
Other	281
<b>Court Trial</b>	11
Dismissals	123
Bankruptcy	8
Ref. Vacated	0
Grand Total	490

DATE: 08/10/2021

TIME: 8:30 AM

#### CUYAHOGA COUNTY COURT OF COMMON PLEAS OFFICE OF THE MAGISTRATES Full Disposition Count by Magistrate REPORTING PERIOD: FROM 07/01/2021 TO 07/31/2021

	MagID	Dispose Type	Tax Cert.	Tax Treas.	Total
		Ref. Vacate	0	0	0
		<b>Court Trial</b>	0	0	0
		Other	0	25	26
	MAG'S	<u>FOTAL</u>	5	28	<u>42</u>
	MK				
		Bank	0	1	1
		Def	Ő	0	1
		Dism	1	1	6
		Ref. Vacate	0	Ô	Ő
		Court Trial	Ő	Ő	1
		Other	0	40	44
	MAG'S 1	TOTAL	1	42	<u>53</u>
	PL				
		Bank	0	2	2
		Def	1	0	5
		Dism	1	4	14
		Ref. Vacate	0	0	0
		<b>Court Trial</b>	0	0	4
		Other	1	31	33
	MAG'S T	OTAL	3	37	<u>58</u>
-	GL	-			
		Bank	1	0	1
		Def	2	0	5
		Dism	0	4	12
		Ref. Vacate	0	0	0
		<b>Court Trial</b>	0	0	3
	1	Other	1	21	22
	MAG'S T	OTAL	4	25	<u>43</u>

**DATE:** 08/10/2021 **TIME:** 08:30 AM

#### OFFICE OF THE MAGISTRATES MAGISTRATE'S MONTHLY REF/REIN CASES FROM 07/01/2021 TO 07/31/2021

CMSR418

MAGISTRATE	T. T	REINSTATED							
	Tax Treas.	Tax Cert.	Non-Tax	Total		Tax Treas.	Tax Cert.	Non-Tax	Total
AUGUSTYN/KEVIN/C	11	1	7	19		0	0	0	0
BUCHA/STEPHEN/M	7	1	6	14		0	0	0	0
DAY/CHRISTOPHER/	11	5	15	31		0	0	1	1
DYKE/JOHN/T	17	1	20	38		0	0	1	1
GOZELANCZYK/BRIAN/S	21	4	11	36		0	0	0	0
HEGYES/DEAN/K	23	2	20	45		0	0	0	0
JACKSON/AMY/R	13	7	14	34		0	0	3	3
JACKSON/JIM/L	16	4	21	41		1	0	0	1
KLEIN/MONICA/	15	2	10	27		1	0	0	1
LUCAS/PAUL/	15	3	12	30		0	0	0	0
LUNSFORD/GINA/	20	5	12	37		0	0	0	0
TOTAL	169	35	148	352		2	0	5	7
COMBINED TOTAL 359									

455

**OFFICE OF THE MAGISTRATES** 

MAG MONTHLY HEARING TOTALS Reporting Period: July 2021

Monthly Hearing Total

PAGE:	1
CMSR31	46

AUGUSTYN		
Default Hearings		0
Tax Hearings		0
Pretrials		34
TOTAL:		34
BUCHA		
Default Hearings		0
Tax Hearings		0
Pretrials		39
TOTAL:		39
DAY		
Default Hearings		0
Tax Hearings		0
Pretrials		23
TOTAL:		23
		20
DYKE Default Hearings		0
Tax Hearings		5
Pretrials		35
TOTAL:		40
GOZELANCZYK		
Default Hearings		0
Tax Hearings		0
Pretrials		63
TOTAL:	ŝ	63
HEGYES		
Default Hearings		0
Tax Hearings		0
Pretrials		40
TOTAL:		40
JACKSON		
Default Hearings		0
Tax Hearings		0
Pretrials		51
TOTAL:		51
JACKSON		
Default Hearings		0
Tax Hearings		0
Pretrials		50
TOTAL:		50
KLEIN		
Default Hearings		0
Tax Hearings		0
Pretrials		37
TOTAL:		37
LUCAS		
		0
Default Hearings		U
Default Hearings Tax Hearings		0

DATE: 08/10/2021 TIME: 08:30 AM

#### **OFFICE OF THE MAGISTRATES**

DATE: 08/10/2021 TIME: 08:30 AM

#### MAG MONTHLY HEARING TOTALS Reporting Period: July 2021

PAGE: 2 CMSR3146

TOTAL:	31
LUNSFORD	
Default Hearings	0
Tax Hearings	0
Pretrials	47
TOTAL:	47

DATE: 08/10/2021 TIME: 8:31 AM

# Office of the Magistrates Magistrate's Monthly Case Load MONTH: JULY 2021

PAGE: 1 CMSR3147 1

				111	IONTH: JULY 2021				
Magistrate Name	1	Non Tax Total		Tax Cert.		Tax Treas.	Total Tax	1	fotal Cases
AUGUSTYN	4	65		14		99	113		178
BUCHA		71		10		94	104		175
DAY		107		17		81	98		205
DYKE		72		12		87	99		171
GOZELANCZYK		156		21		192	213		369
HEGYES		132		22		158	180		312
JACKSON		139		34		181	215		354
JACKSON		127		26		166	192		319
KLEIN		99		24		103	127		226
LUCAS		175		25		298	323		498
LUNSFORD		118		16		129	145		263
WEISS		0		0		1	1		1
	Non Tax Total:	1261	Cert.Tax Total:	221	Tax Treas. Total:	1589	Total Tax: 1810		3071

#### Report CMSR1062 - Judicial Foreclosure Statistics by Judge

Report CMSR1062 provides a list of judicial foreclosure case activity for each Judge. The report identifies how many cases were pending at the beginning of the period. The new cases filed and cases that were transferred in or reactivated are added to the number pending at the beginning of the period. It then shows the type and number of terminations for the period. The total terminations are subtracted from the total pending which provides the pending at the end of the period.

DATE: 08/10/2021 TIME: 08:24 AM Foreclosure Statistics by Judge Reporting Period: July 2021

PAGE: 1 CMSR1062

Judge									
AMBROSE, DICK Pending at Beg of Period 64	ē.	New Cases Filed 8		Cases Tra	vated	Т	Total 72		
Terminations Bankruptcy 0	Default 0	RefVacated		Court Trial 0	Dismiss 2	Other 6	Т	Total 8	
					Total Pending at I	End of Period		64	
BELL, RICHARD A Pending at Beg of Period 93		New Cases Filed 8		Cases Tra		`otal 101			
Terminations Bankruptcy 0	Default 2	RefVacated 0		Court Trial 0	Dismiss 3				
					Total Pending at E	End of Period		83	
CALABRESE, DEENA R Pending at Beg of Period 108 Terminations	5	New Cases Filed 7		Cases Tra		otal 115			
Bankruptcy 0	Default 0	RefVacated 0		Court Trial 0	Dismiss 1	Other 20	Te	otal 21	
					Total Pending at E	and of Period		94	
CLANCY, MAUREEN Pending at Beg of Period 72		New Cases Filed Cases Transferred In / Reactivated 10 0							
Terminations Bankruptcy 0	Default 0	RefVacated 0		Court Trial 0	Dismiss 6	Other 5	То	otal 11	
					Total Pending at E	nd of Period		71	
COLLIER-WILLIAMS, CASSANDRA Pending at Beg of Period 88 Terminations		New Cases Filed 6	nsferred In / Reactive 1						
Bankruptcy	Default 1	RefVacated 0		Court Trial 0	Dismiss 1	Other 3	Tc	otal 6	
					Total Pending at E	nd of Period		89	
CORRIGAN, BRIAN J Pending at Beg of Period 87 Terminations		New Cases Filed	10	Cases Trar	sferred In / Reactive 0	ated		otal 99	
Bankruptcy	Default 1	RefVacated 0		Court Trial 0	Dismiss 1	Other 6	То	otal 9	
					Total Pending at E	nd of Period		90	
CORRIGAN, PETER J Pending at Beg of Period 50	5	New Cases Filed 8		Cases Tran	sferred In / Reactiva 0	ted		otal 58	
Terminations Bankruptcy 0	Default 2	RefVacated 0		Court Trial 0	Dismiss 2	Other 6		tal 10	
					Total Pending at Er	nd of Period		48	

FUERST, NANCY A

DATE: 08/10/2021 TIME: 08:24 AM Foreclosure Statistics by Judge Reporting Period: July 2021

PAGE: 2 CMSR1062

Judge										
Pending at Beg of Period 87		New Cases Filed 12	Cases Tra	Cases Transferred In / Reactivated 0						
Terminations Bankruptcy 0	Default 0	RefVacated 0	Court Trial 0	Dismiss 2	Other 8	Tota 10				
				Total Pending at I	End of Period	89				
GALL, STEVEN E Pending at Beg of Period 89	-	New Cases Filed 6	Cases Tra	nsferred In / Reactiv 1	rated	Total 96				
Terminations Bankruptcy 0	Default 3	RefVacated 0	Court Trial	Dismiss 3	Other 6	Total 12				
			Total Pending at End of Period							
GALLAGHER, HOLLIE L Pending at Beg of Period 48 Terminations		New Cases Filed 9	Cases Tran	nsferred In / Reactiv 1	ated	Total 58				
Bankruptcy 0	Default 1	RefVacated 0	Court Trial 0	Dismiss 4	Other 5	Total 10				
				Total Pending at E	End of Period	48				
GALLAGHER, KELLY ANN Pending at Beg of Period 118	а Э. "	New Cases Filed 8	Cases Trar	nsferred In / Reactive 1	ated	Total 127				
Terminations Bankruptcy 0	Default 2	RefVacated 0	Court Trial 0	Other 6	Total 10					
				Total Pending at E	nd of Period	117				
GALLAGHER, SHANNON M Pending at Beg of Period 170 Terminations		New Cases Filed 11	Cases Trar	ated	Total 181					
Bankruptcy 0	Default 1	RefVacated 0	Court Trial 0	Dismiss 2	Other 3	Total 6				
				Total Pending at E	nd of Period	175				
GAUL, DANIEL Pending at Beg of Period 114 Terminations		New Cases Filed 13	Cases Tran	sferred In / Reactiva 0	ited	Total 127				
Bankruptcy 2	Default 3	RefVacated 0	Court Trial 0	Dismiss 1	Other 13	Total 19				
				Total Pending at E	nd of Period	108				
IAGAN, EMILY Pending at Beg of Period 94		New Cases Filed 6	Cases Tran	Cases Transferred In / Reactivated						
Terminations Bankruptcy 0	Default 1	RefVacated 0	Court Trial	Dismiss 2	Other 15	Total 18				
				Total Pending at En	nd of Period	82				

KILBANE, ASHLEY

DATE: 08/10/2021 TIME: 08:24 AM Foreclosure Statistics by Judge Reporting Period: July 2021

PAGE: 3 CMSR1062

Judge								
	g at Beg of Period 88		New Cases Filed 10	Cases Tra	nsferred In / Reactiv 0	rated	Total 98	
Terminations	Bankruptcy 0	Default 3		Court Trial 0	Dismiss 2	Other 3	Total 8	
					Total Pending at E	End of Period	90	
	g at Beg of Period 106		New Cases Filed 14	Cases Tra	nsferred In / Reactiv	ated	Total 120	
Terminations	Bankruptcy 0	Default 5	RefVacated 0	Court Trial 0	Dismiss 2	Other 14	Total 21	
					Total Pending at E	End of Period	99	
MCCORMICK, TIMOT Pending Terminations	THY g at Beg of Period 80		New Cases Filed 7	Cases Tra	nsferred In / Reactive 0	ated	Total 87	
Terminations	Bankruptcy	Default 4	RefVacated 0	Court Trial 0	Dismiss 4	Other 1	Total 10	
					Total Pending at E	ind of Period	77	
ICDONNELL, NANCY R Pending at Beg of Period 94			New Cases Filed 7	Cases Tra	ated	Total 101		
Terminations	Bankruptcy 0	Default 5	RefVacated 0	Court Trial 0	Dismiss 1	Other 9	Total 15	
					Total Pending at E	nd of Period	86	
	T at Beg of Period 83		New Cases Filed 8	Cases Tra	Cases Transferred In / Reactivated 0			
Terminations	Bankruptcy 0	Default 3	RefVacated 0	Court Trial 0	Dismiss 4	Other 7	Total 14	
					Total Pending at E	nd of Period	77	
	at Beg of Period 89	a I I	New Cases Filed 10	Cases Tran	nsferred In / Reactiva 0	ited	Total 99	
Terminations	Bankruptcy 0	Default 0	RefVacated 0	Court Trial 0	Dismiss 6	Other 4	Total 10	
					Total Pending at En	nd of Period	89	
	at Beg of Period	- - -	New Cases Filed	Cases Tran	nsferred In / Reactiva 1	ted	Total 74	
Terminations	Bankruptcy 0	Default 4	RefVacated 0	Court Trial 0	Dismiss 5	Other 0	Total 9	
					Total Pending at En	nd of Period	65	

RUSSO, JOHN J

DATE: 08/10/2021 TIME: 08:24 AM Foreclosure Statistics by Judge Reporting Period: July 2021

PAGE: 4 CMSR1062

Judge											
	t Beg of Period 71		New Cases Filed 6	Cases Tra	Cases Transferred In / Reactivated 0						
Terminations	Bankruptcy 1	Default 2	RefVacated 0	Court Trial 0	Dismiss 3	Other 6	Total 12				
					Total Pending at 1	End of Period	65				
	t Beg of Period 105		New Cases Filed 10	Cases Tra	nsferred In / Reactiv 3	vated	Total 118				
Terminations	Bankruptcy 0	Default 4	RefVacated 0	Court Trial 0	Dismiss 3	Other 8	Total 15				
			* 01.		Total Pending at I	End of Period	103				
RUSSO, MICHAEL J Pending a Terminations	t Beg of Period 101		New Cases Filed 7	Cases Tra	rated	Total 109					
reminations	Bankruptcy	Default 1	RefVacated 0	Court Trial 0	Dismiss 1	Other 10	Total 12				
					Total Pending at H	End of Period	97				
	ARET Beg of Period 60		New Cases Filed 9	Cases Tra	Cases Transferred In / Reactivated 0						
Terminations	Bankruptcy 0	Default 2	RefVacated 0	Court Trial 0	Dismiss 7	Other 18	Total 27				
					Total Pending at E	End of Period	42				
	RICKLAND Beg of Period 90		New Cases Filed 10	Cases Tra	ated	Total 103					
Terminations	Bankruptcy 0	Default 2	RefVacated 0	Court Trial 0	Dismiss 1	Other 14	Total 17				
					Total Pending at E	and of Period	86				
ANTOLI, ANDREW J. Pending at Terminations	Beg of Period 73	20 20	New Cases Filed 4	Cases Trar	nsferred In / Reactive 0	ated	Total 77				
reminations	Bankruptcy 0	Default 1	RefVacated 0	Court Trial 0	Dismiss 0	Other 7	Total 8				
					Total Pending at E	nd of Period	69				
	EL P Beg of Period 161		New Cases Filed 10	Cases Tran	sferred In / Reactiva 0	ated	Total 171				
Terminations	Bankruptcy 1	Default 2	RefVacated 0	Court Trial 0	Dismiss 4	Other 6	Total 13				
					Total Pending at E	nd of Period	158				

SHEEHAN, BRENDAN J

DATE: 08/10/2021 TIME: 08:24 AM Foreclosure Statistics by Judge Reporting Period: July 2021

PAGE: 5 CMSR1062

Judge							
Pending at Beg of Period 20		New Cases Filed 6	Cases Tra	Tota 2			
Terminations							
Bankruptcy 0	Default 0	RefVacated	Court Trial	Dismiss	Other	Tota	
0	0	0	0	3	1	2	
				Total Pending at	End of Period	23	
UTULA, JOHN D							
Pending at Beg of Period		New Cases Filed	Cases Tran	nsferred In / Reactiv	vated	Tota	
129		9		0		13	
Terminations Bankruptcy	Default	RefVacated	Court Trial	Dismiss	Other	Tota	
Danki upicy	Jelault 3	Nel vacaleu 0	Court Inal	5	5	1012	
			Ū		C .		
	Total Pending at End of Period						
UTULA, KATHLEEN ANN							
Pending at Beg of Period		New Cases Filed	Cases Tran	sferred In / Reactiv	vated	Tota	
60 Terminations		7		1		6	
Bankruptcy	Default	RefVacated	Court Trial	Dismiss	Other	Tota	
0	0	0	0	3	3	(	
				Total Pending at I	End of Period	62	
YNENBERG, JOAN							
Pending at Beg of Period		New Cases Filed	Cases Tran	sferred In / Reactiv	rated	Tota	
89 Terminations		5		0		94	
Bankruptcy	Default	RefVacated	Court Trial	Dismiss	Other	Tota	
0	4	0	0	1	2	1010	
				Total Pending at H	End of Period	87	
URNER, DEBORAH M							
Pending at Beg of Period		New Cases Filed	Cases Tran	sferred In / Reactiv	ated	Total	
106 Terminations		10		. 0		116	
Bankruptcy	Default	RefVacated	Court Trial	Dismiss	Other	Total	
0	3	0	0	4	9	16	
				Total Day diag at F	and of Doute d	100	
				Total Pending at E		100	
ODREY, WILLIAM F. B.							
Pending at Beg of Period		New Cases Filed	Cases Tran	sferred In / Reactive	ated	Total	
157 Terminations		9		0		166	
Bankruptcy	Default	RefVacated	Court Trial	Dismiss	Other	Total	
1	2	0	0	6	27	36	
				R.			
				Total Pending at E	and of Period	130	



# Monthly Summary

# MONTHLY SUMMARY July 2021

		TRIALS JURY COURT							1		DEMO					
NAME	PEND	AS CV	CR	ED TOT	CV	CR	ΤΟΤ	CV		ΤΟΤ	DISP	CV	PEND FR	CR	тот	+
Dick Ambrose	519	42	32	74	0	0	0	0	0	0	69	281	63	180	524	- 5
Richard A. Bell	520	46	31	77	0	2	2	0	0	0	92	258	82	165	505	+ 15
Deena R. Calabrese	489	47	37	84	0	0	0	0	0	0	95	230	93	155	478	+ 11
Maureen Clancy	400	43	30	73	1	0	1	1	0	1	71	215	70	117	402	- 2
Cassandra Collier-Willia	504	39	47	86	0	0	0	0	0	0	79	217	88	206	511	- 7
Brian J. Corrigan	613	45	33	78	0	2	2	1	2	3	73	376	88	154	618	- 5
Peter J. Corrigan	531	39	29	68	0	1	1	0	0	0	66	286	47	200	533	- 2
Nancy A. Fuerst	484	45	38	83	0	1	1	0	1	1	70	250	89	158	497	- 13
Steven E. Gall	587	41	34	75	1	0	1	0	0	0	87	248	84	243	575	+ 12
Hollie L. Gallagher	416	41	31	72	0	0	0	0	0	0	48	264	48	128	440	- 24
Kelly A. Gallagher	501	47	38	85	0	0	0	1	0	1	81	235	117	153	505	- 4
Shannon M. Gallagher	556	40	31	71	0	1	1	0	0	0	80	238	174	135	547	+ 9
Daniel Gaul	559	42	41	83	0	1	1	0	0	0	80	240	108	214	562	- 3
Emily Hagan	501	46	28	74	0	0	0	0	1	1	96	221	81	177	479	+ 22
Ashley Kilbane	533	42	36	78	0	0	0	0	1	1	69	243	88	211	542	- 9
David T. Matia	487	44	26	70	0	1	1	0	0	0	75	217	99	166	482	+ 5
Timothy McCormick	478	41	31	72	0	1	1	0	0	0	73	286	77	114	477	+ 1
Nancy R. McDonnell	457	44	27	71	0	2	2	0	0	0	78	233	86	131	450	+ 7
William T. McGinty	527	41	31	72	1	0	1	1	1	2	95	266	75	163	504	+ 23
Sherrie Miday	572	42	11	53	0	0	0	0	0	0	49	303	89	184	576	- 4
John P. O'Donnell	458	43	38	81	0	1	1	0	0	0	77	217	64	181	462	- 4
John J. Russo	394	43	27	70	0	0	0	0	0	0	73	225	63	103	391	+ 3
Joseph D. Russo	612	45	21	66	0	0	0	0	0	0	87	275	103	213	591	+ 21
Michael J. Russo	482	38	30	68	1	0	1	0	0	0	71	229	97	153	479	+ 3
Nancy Margaret Russo	260	42	29	71	0	0	0	2	0	2	91	115	42	83	240	+ 20
Shirley Strickland Saffold	545	44	28	72	0	0	0	0	0	0	51	305	82	179	566	- 21
Andrew J. Santoli	520	39	28	67	0	0	0	0	0	0	75	283	68	161	512	+ 8
Michael P. Shaughnessy	534	39	45	84	0	0	0	0	0	0	95	225	157	141	523	+ 11
Brendan J. Sheehan	113	22	23	45	0	0	0	0	0	0	28	74	22	34	130	- 17
John D. Sutula	734	40	45	85	0	0	0	1	0	1	78	335	124	282	741	- 7
Kathleen Ann Sutula	478	43	37	80	0	1	1	0	0	0	89	223	62	184	469	+ 9
Joan Synenberg	475	41	33	74	0	1	1	0	0	0	78	266	86	119	471	+ 4
Deborah M. Turner	601	40	29	69	0	0	0	0	0	0	79	278	99	214	591	+ 10
William F.B. Vodrey	584	43	35	78	0	0	0	0	0	0	83	242	129	208	579	+ 5
TOTALS	17024	1419	1090	2509	4	15	19	7	6	13	2581	8399	2944	5609	16952	+ 72

Friday, August 13, 2021

Page 1 of 1

# Year to Date Summary

# SUMMARY FOR THE COURT January - July 2021

			TOLCA!	ED		JU		ALS Cl	OUR	r		PENDING				ĺ
NAME	PEND	CV CV	SSIGN. CR	ED TOT	CV	CR	ΤΟΤ	CV	CR	ΤΟΤ	DISP	CV	FR	CR	тот	+
Dick Ambrose	484	274	227	501	0	0	0	0	2	2	461	281	63	180	524	- 40
Richard A. Bell	612	274	237	511	0	2	2	1	4	5	618	258	82	165	505	+ 107
Deena R. Calabrese	477	278	216	494	1	0	1	2	0	2	493	230	93	155	478	- 1
Maureen Clancy	417	273	200	473	1	2	3	1	0	1	488	215	70	117	402	+ 15
Cassandra Collier-Willia	483	272	257	529	0	0	0	0	2	2	501	217	88	206	511	- 28
Brian J. Corrigan	663	272	189	461	0	3	3	3	4	7	506	376	88	154	618	+ 45
Peter J. Corrigan	522	250	214	464	0	2	2	0	1	1	453	286	47	200	533	- 11
Nancy A. Fuerst	451	255	184	439	0	1	1	0	1	1	393	250	89	158	497	- 46
Steven E. Gall	574	269	233	502	1	0	1	1	0	1	501	248	84	243	575	- 1
Hollie L. Gallagher	427	269	187	456	0	1	1	3	0	3	443	264	48	128	440	- 13
Kelly A. Gallagher	522	266	227	493	0	3	3	1	3	4	510	235	117	153	505	+ 17
Shannon M. Gallagher	548	270	208	478	1	1	2	1	0	1	479	238	174	135	547	+ 1
Daniel Gaul	493	265	244	509	0	2	2	0	0	0	440	240	108	214	562	- 69
Emily Hagan	491	279	200	479	0	3	3	0	2	2	491	221	81	177	479	+ 12
Ashley Kilbane	506	269	232	501	0	0	0	0	2	2	465	243	88	211	542	- 36
David T. Matia	535	264	218	482	0	4	4	0	0	0	535	217	99	166	482	+ 53
Timothy McCormick	485	273	189	462	0	1	1	1	2	3	470	286	77	114	477	+ 8
Nancy R. McDonnell	411	257	190	447	0	2	2	0	0	0	408	233	86	131	450	- 39
William T. McGinty	567	262	213	475	1	0	1	3	4	7	538	266	75	163	504	+ 63
Sherrie Miday	516	280	210	490	0	1	1	0	1	1	430	303	89	184	576	- 60
John P. O'Donnell	471	272	232	504	1	4	5	0	2	2	513	217	64	181	462	+ 9
John J. Russo	355	264	205	469	0	2	2	0	0	0	433	225	63	103	391	- 36
Joseph D. Russo	568	267	193	460	0	0	0	0	0	0	437	275	103	213	591	- 23
Michael J. Russo	467	254	193	447	1	1	2	2	1	3	435	229	97	153	479	- 12
Nancy Margaret Russo	258	285	201	486	0	0	0	5	1	6	504	115	42	83	240	+ 18
Shirley Strickland Saffold	535	281	199	480	0	0	0	0	0	0	449	305	82	179	566	- 31
Andrew J. Santoli	465	271	245	516	0	0	0	1	0	1	469	283	68	161	512	- 47
Michael P. Shaughnessy	540	261	240	501	0	0	0	1	0	1	518	225	157	141	523	+ 17
Brendan J. Sheehan	98	82	73	155	0	0	0	0	1	1	123	74	22	34	130	- 32
John D. Sutula	700	267	258	525	0	0	0	1	1	2	484	335	124	282	741	- 41
Kathleen Ann Sutula	494	277	209	486	0	2	2	0	1	1	511	223	62	184	469	+ 25
Joan Synenberg	482	270	205	475	0	1	1	0	1	1	486	266	86	119	471	+ 11
Deborah M. Turner	553	271	239	510	0	1	1	1	0	1	472	278	99	214	591	- 38
William F.B. Vodrey	582	267	189	456	0	0	0	1	0	1	459	242	129	208	579	+ 3
TOTALS	16752	8960	7156	16116	7	39	46	29	36	65	15916	8399	2944	5609	16952	- 200

Friday, August 13, 2021

Page 1 of 1

# **Corrections/Adjustments**