

# Statistics Report August 2021

Brendan J. Sheehan Administrative and Presiding Judge

# **TABLE OF CONTENTS**

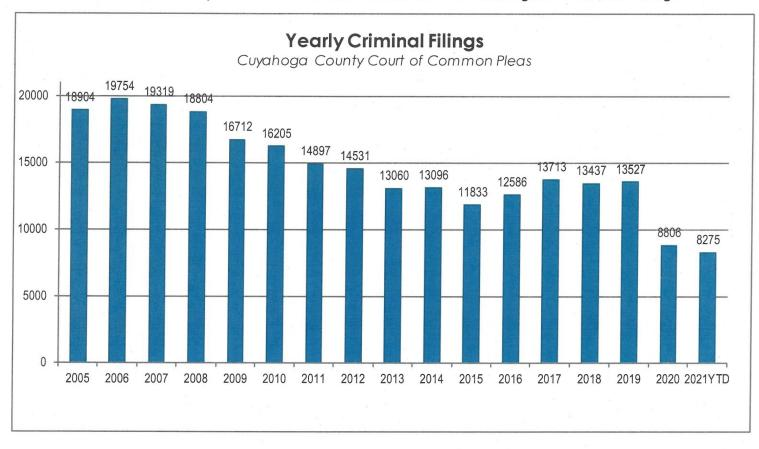
#### **Criminal Statistics**

Newly Filed, Re-Activated and Transferred in Cases	4
Yearly Criminal Terminations	5
Pending Criminal Cases End of Period	
Clearance Rate	7
Arrest to Disposition Timeline	8
Average Arrest to Disposition Timeline (Jail Cases)	9
Average Arrest to Disposition Timeline (Non-Jail Cases)	10
Average Arrest to Disposition Timeline (Jail and Non-Jail Cases)	11
Yearly Average Arrest to Disposition Timeline	12
Indictments and Informations Filed With the Clerk of Courts	13
Bail Case Arraignment Activity	14
Overall Arraignment Statistics	15
Foreclosure Statistics	
Total Pending Judicial Foreclosure Cases Referred to Magistrates	17
Total Pending Tax Lien & Certificate Cases Referred to Magistrates	18
Percentage of Pending Judicial Foreclosure Cases By Filing Year	19
Judicial Foreclosure Clearance Rate Year 2021	20
Avg. Number of Days to Disp. (Excl. Bank. Stays & Tax Lien & Tax Cert.)	21
Avg. Number of Days to Disp. (Excl. Bank. Stays & Incl. Tax Lien & Tax Cert.)	22
Total New Judicial Foreclosure Filings	23
New Marsh of Lien/Quiet Title/Partition Case Filings for Years 2005 – 2021 YTD	24
New Marsh of Lien/Quiet Title/Partition Case Filings by month for 2021 YTD	24
New Tax Lien & Certificate Filings for Years 2005 – 2021 YTD	
New Tax Lien & Certificate Filings by Month for Year 2021 YTD	25
Total New Judicial Foreclosure Filings Years 2005 – 2021 YTD	26
Total New Judicial Foreclosure Filings by Month for Year 2021 YTD	26
Magistrate's Monthly Reports	27
Report CMSR1062 - Judicial Foreclosure Statistics by Judge	35
Monthly Summary	41
Year to Date Summary	43
Corrections/Adjustments	45

# Criminal Case Statistics

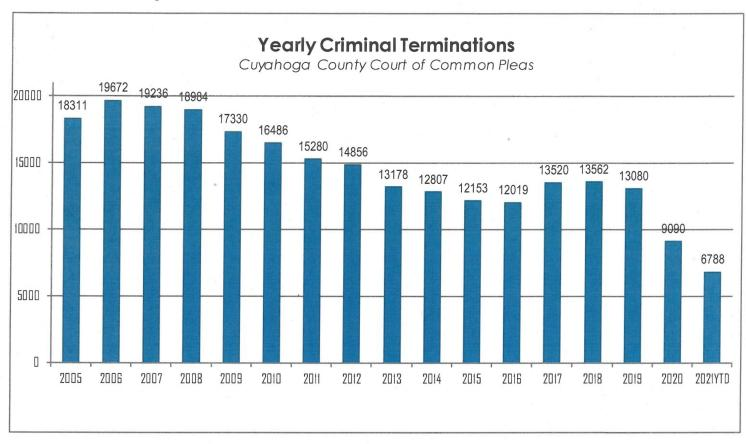
#### Newly Filed, Re-Activated and Transferred in Cases

The following chart is a representation of all filed cases in Cuyahoga County Court of Common Pleas from 2005 – August 2021. Newly filed cases are defined as having been arraigned and assigned to a Judge. Re-activated cases are defined as cases where a defendant was unavailable for trial and has now become ready to proceed. Transferred cases are defined as cases moved from one judge's docket to another. This could be due to re-assignment to a Mental Health Judge or after additional information indicates that by Court rule, the case should have been assigned to another Judge.



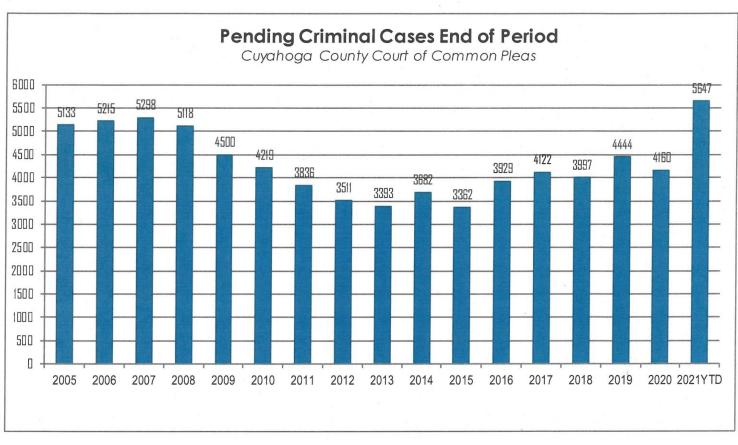
#### **Yearly Criminal Terminations**

The following chart represents cases that have been terminated by the court from 2005 – August 2021. These cases have been terminated either by trial; plea, dismissal or a defendant is unavailable for trial or sentencing.



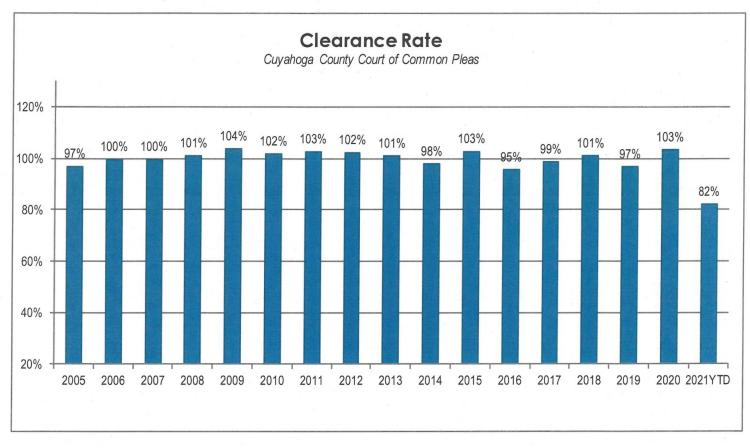
#### Pending Criminal Cases End of Period

The following chart represents the total number of cases pending at the end of the reporting period from 2005 – August 2021. Pending criminal cases at the end of the period is determined by adding the total number of pending cases at the beginning of the reporting period, and all newly filed, reactivated and transferred in cases. The total number of cases terminated in the period is subtracted from the sum total pending at the beginning of the period to give the value pending at the end of the period.



#### Clearance Rate

The Clearance Rate is the total number of outgoing cases as a percentage of the number of incoming cases. Clearance rate measures whether the court is keeping up with its incoming caseload. If cases are not disposed in a timely manner, a backlog of cases awaiting disposition will grow. A Clearance Rate of 100% indicates that at least as many cases have been filed, reopened, or reactivated in a period have been disposed.



#### Arrest to Disposition Timeline

Arrest to disposition timeline is a method to measure how felony cases flow through the Cuyahoga County Criminal Justice System. By capturing how long a case takes to move from stage to stage, we can examine where problems may exist and where potential improvements in case processing can be made.

The source data was extracted from the Cuyahoga County Court of Common Pleas Case Management System. The overall population of sample data was based on cases terminated in a given month excluding cases that have gone through diversion programs. A case is defined as a defendant and all charges involved in a single incident. The period for the extracted data is from August 2021.

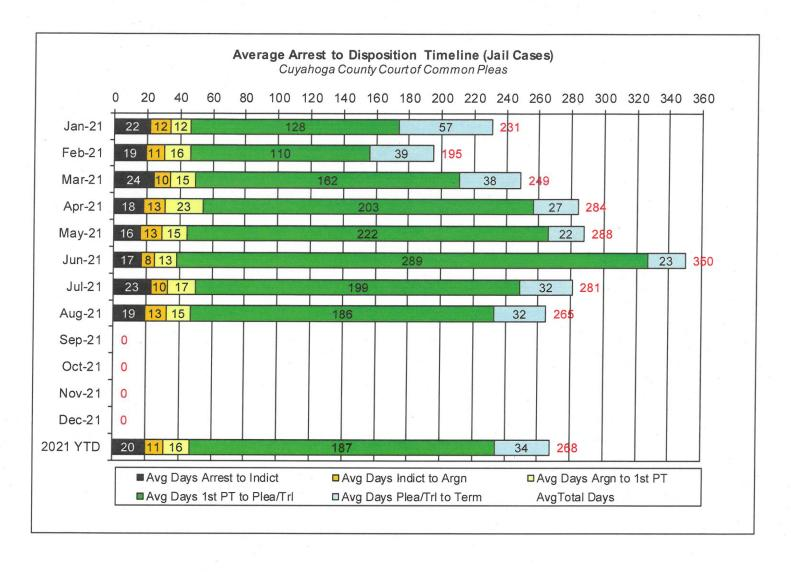
The stages examined were:

Arrest to Indictment
Indictment to Arraignment
Arraignment to 1st Pre-Trial
1st Pre-Trial to Plea/Trial
Plea/Trial to Termination

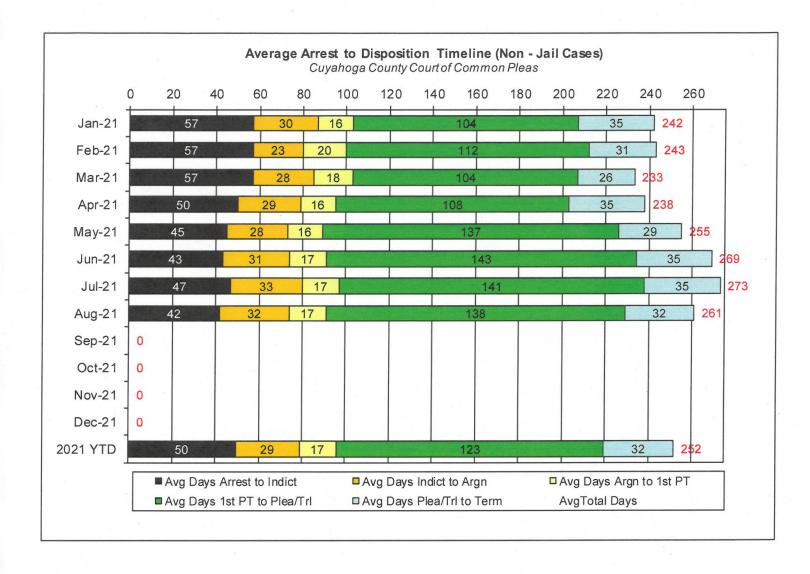
Due to the fact that each case may or may not have all of the stage date elements, a method to arrive at stage averages was applied. For a case to be included in the average for a stage there would need to be both dates for the given stage. A case would be included in the Arrest to Indictment stage if both arrest date and indictment date were available. This method was applied to each of the five stages. Next we calculated the total number of cases that met the date criteria for each of the ranges and also the total number of days between each date. To arrive at an average, the total number of days for each case in each range was calculated and divided by the total number of cases that met the date criteria. If a case had a time period or periods where the defendant was capiased or referred to the Psych Clinic, that amount of time was subtracted from the appropriate range. For re-indicted cases, the original arrest date is used.

The following three charts are for Jail, Non-Jail and combined Jail and Non-Jail cases. Jail and Non-Jail cases are defined by the posting of bond prior to plea or trial.

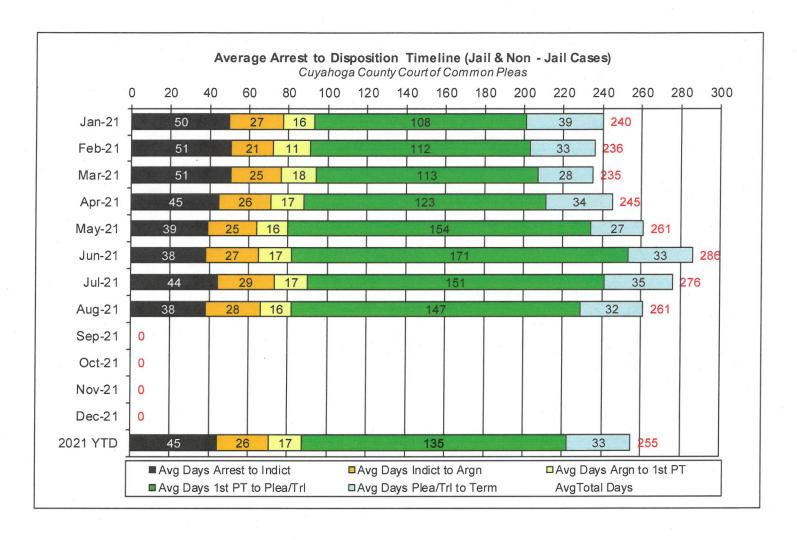
# Average Arrest to Disposition Timeline (Jail Cases)



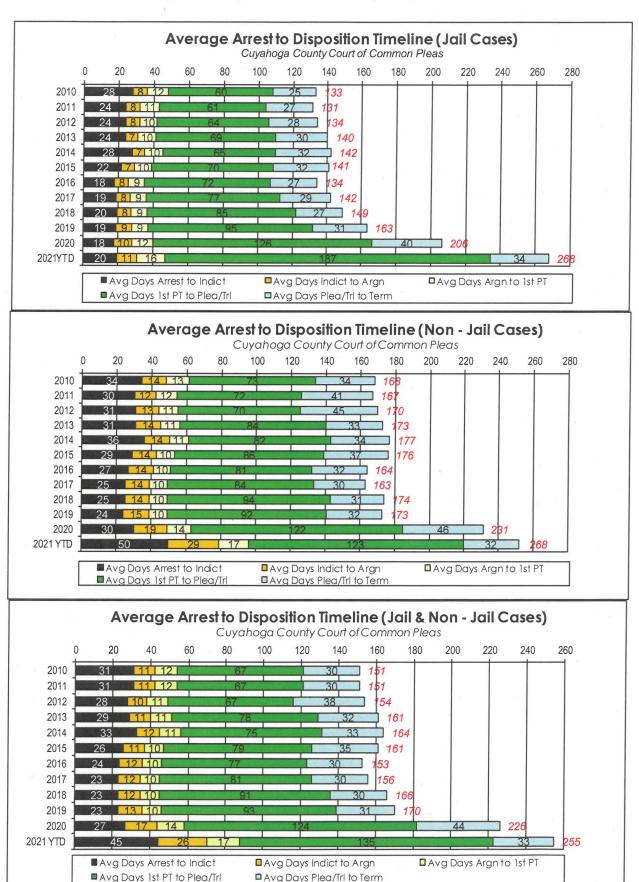
#### Average Arrest to Disposition Timeline (Non-Jail Cases)



#### Average Arrest to Disposition Timeline (Jail and Non-Jail Cases)

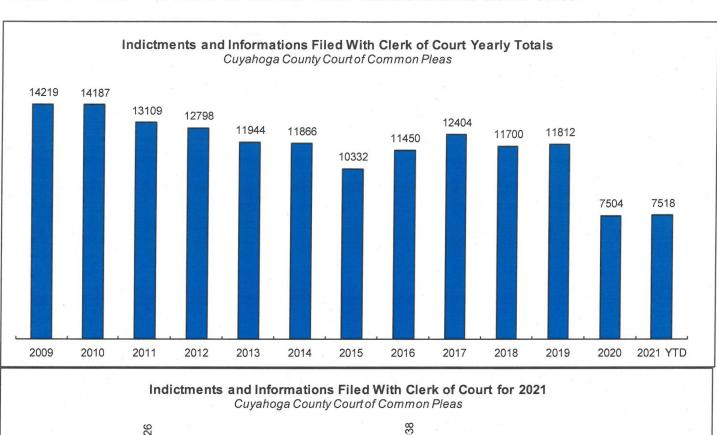


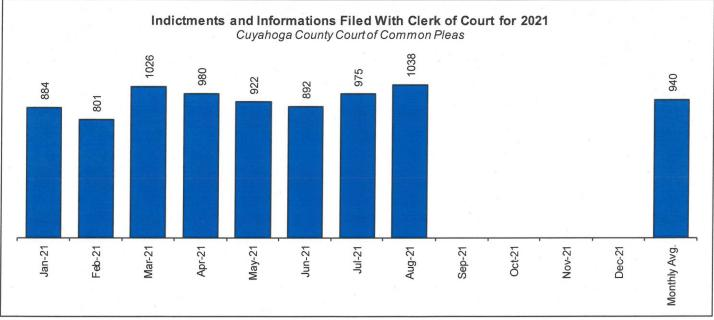
#### Yearly Average Arrest to Disposition Timeline



#### Indictments and Informations Filed With the Clerk of Courts

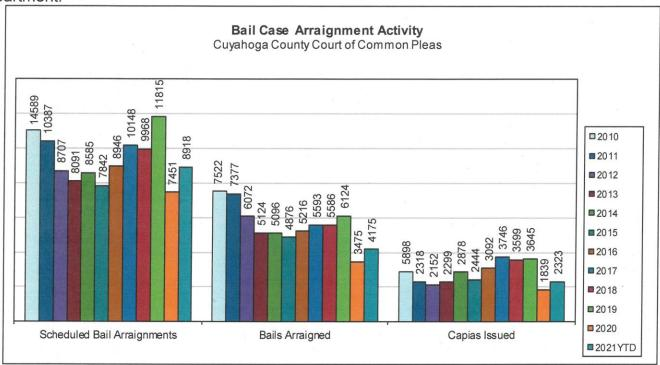
The following charts are reflective of Indictments and Informations filed with the Criminal Clerk of Courts from 2000. The source for this information was the Criminal Clerk's Office.

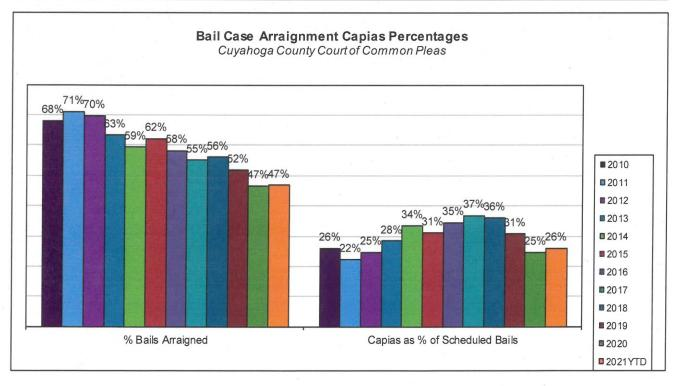




#### Bail Case Arraignment Activity

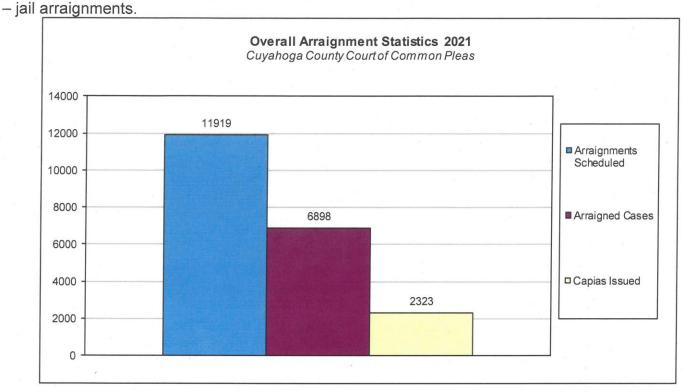
The following charts are reflective of arraignment activity where the defendant was not incarcerated at the time of arraignment. The source for this information was the Criminal Records Department.

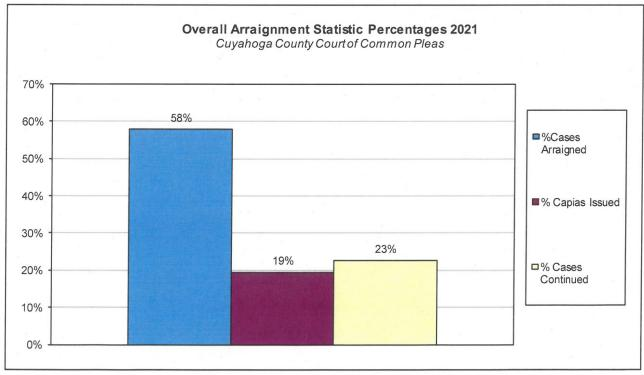




#### **Overall Arraignment Statistics**

The arraignment statistics were provided by the Criminal Records Department. They are provided to give a representation of arraignment activity in the Court in 2021. These statistics include jail and non



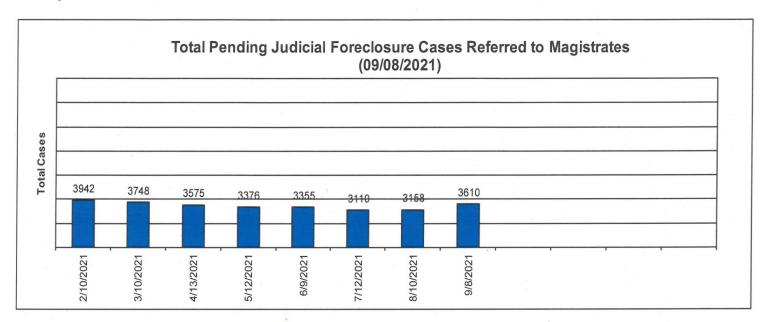


# Judicial Foreclosure Statistics

<sup>&</sup>lt;sup>1</sup> For clarification purposes, Foreclosure cases in this report are identified as Judicial Foreclosure filings (filing codes 1460 (Foreclosure Marsh. Of Lien), 1465(Tax Lien), 1466 (Tax Certificate), 1470 (Quiet Title), and 1480 (Partition)). These cases are different from Board of Revision Foreclosures, which are not reported here.

# Total Pending Judicial Foreclosure Cases Referred to Magistrates

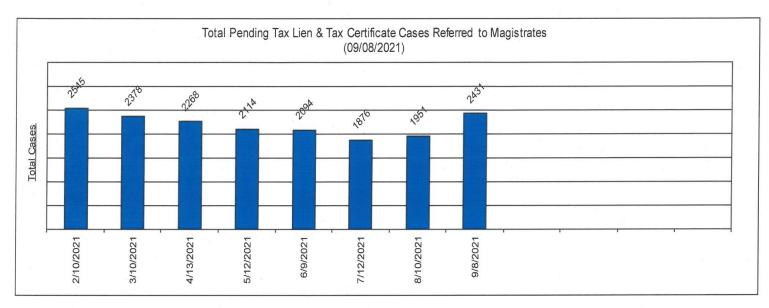
The following chart is a display of the total number of pending Judicial Foreclosure cases referred to the Magistrates on specific dates. The table below shows the number of these cases pending from each year since 2005.



	As of:	2/10/2021	3/10/2021	4/13/2021	5/12/2021	6/9/2021	7/12/2021	8/10/2021	9/8/2021		
Year										65	
2011		0	0	0	0	0	0	0	0		
2012		1	1	1	1	1	1	1	1		
2013		2	2	2	1	1	1	1	.1		
2014		3	4	4	4	4	4	4	4		
2015		6	6	7	7	6	6	6	6		
2016		10	9	8	8	9	8	8	7		
2017		16	15	15	13	12	11	12	11		
2018		60	58	50	47	44	41	43	36		
2019		721	631	577	514	483	425	385	350		
2020		2911	2660	2342	2021	1824	1496	1240	1073		
2021		212	362	569	760	971	1117	1458	2121		
Total		3942	3748	3575	3376	3355	3110	3158	3610		

#### Total Pending Tax Lien & Certificate Cases Referred to Magistrates

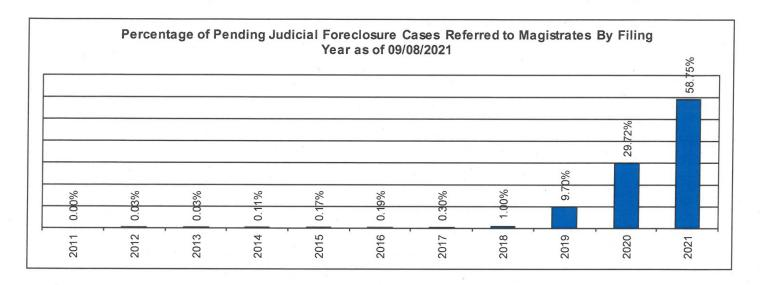
The following chart is a display of the number of pending tax Judicial Foreclosure cases referred to the Magistrates on specific dates. The table below shows the number of pending tax Judicial Foreclosure cases in each year since 2005.



	As of:	2/10/2021	3/10/2021	4/13/2021	5/12/2021	6/9/2021	7/12/2021	8/10/2021	9/8/2021			
Year												
2010		1	1	1	1	1	1	1	. 1			
2011		0	0	0	0	0	0	0	0			
2012		1	1	1	1	1	1	1	1			
2013		2	2	2	1	1	1	1	1	la la		
2014		0	1	- 1	1	1	1	1	1			
2015		5	5	6	6	5	5	7	7			
2016		3	3	3	3	4	2	2	2			
2017		2	2	2	. 1	1	1	1	0			
2018		16	13	9	9	8	6	7	7			
2019		249	183	157	131	122	94	76	70			
2020		2183	2007	1784	1533	1373	1083	872	748			51
2021		83	160	302	427	577	681	982	1593			
Total		2545	2378	2268	2114	2094	1876	1951	2431			

# Percentage of Pending Judicial Foreclosure Cases By Filing Year

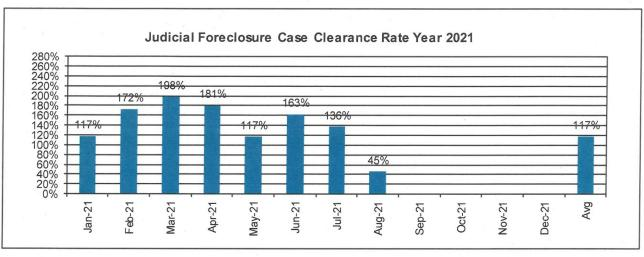
The following chart is a representation of the total number of pending Judicial Foreclosure cases by filing year expressed as a percentage on a specific date. The table below is the supporting data for this chart.

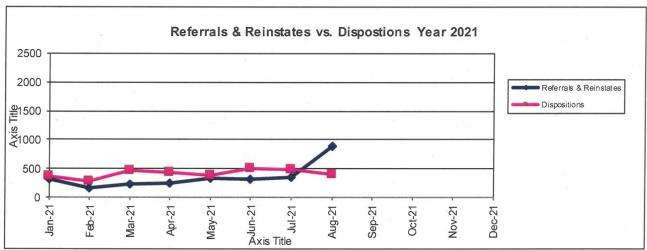


	As of:	9/8/2021	% of Total
Year			
2011		0	0.00%
2012		1	0.03%
2013		1	0.03%
2014		4	0.11%
2015		6	0.17%
2016		7	0.19%
2017		11	0.30%
2018		36	1.00%
2019		350	9.70%
2020		1073	29.72%
2021		2121	58.75%
Total		3610	100.00%

#### Judicial Foreclosure Clearance Rate Year 2021

The Clearance Rate is the number of outgoing cases as a percentage of the number of incoming cases. Clearance rate measures whether the court is keeping up with its incoming caseload. If cases are not disposed in a timely manner, a backlog of cases awaiting disposition will grow. A Clearance Rate of 100% indicates that at least as many cases as have been filed, reopened, or reactivated in a period have been disposed.

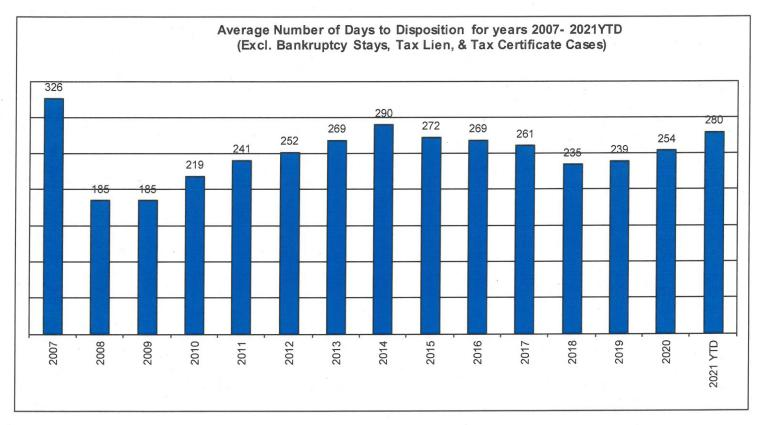


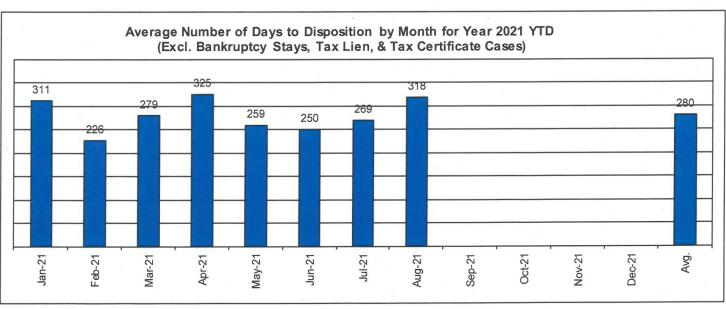


1 2 7 7 7	Referrals &		Clearance
	Reinstates	Dispositions	Rate
Jan-21	316	371	117%
Feb-21	167	288	172%
Mar-21	234	463	198%
Apr-21	243	439	181%
May-21	326	380	117%
Jun-21	310	504	163%
Jul-21	359	490	136%
Aug-21	887	400	45%
Sep-21			
Oct-21			
Nov-21			
Dec-21			
Avg	355	417	117%
Total	2842	3335	

#### Avg. Number of Days to Disp. (Excl. Bank. Stays & Tax Lien & Tax Cert.)

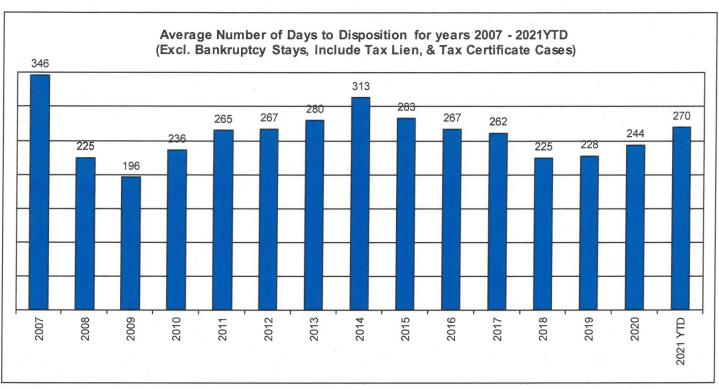
The average number of days to disposition is the number of days from filing to a final disposition entry being filed with the Clerk of Court. The data sample is based on all judicial foreclosure cases terminated by decree or dismissal (cases terminated by bankruptcy are not included) in a month. Each case is examined to determine the number of days between filing and termination with the periods that a case may have been in bankruptcy subtracted. Adding the total days of all of the cases minus bankruptcy periods and dividing by the total number of cases calculates the average. In the following chart, tax judicial foreclosure cases are excluded.

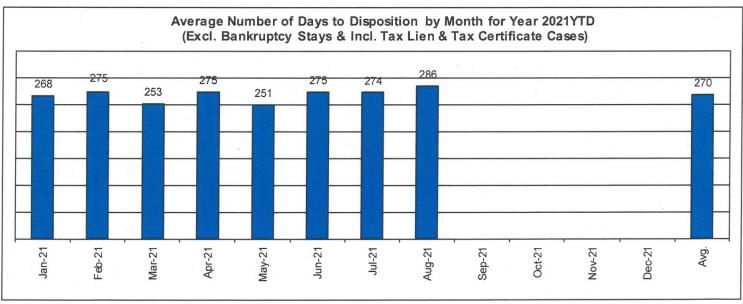




#### Avg. Number of Days to Disp. (Excl. Bank. Stays & Incl. Tax Lien & Tax Cert.)

The average number of days to disposition is the number of days from filing to a final disposition entry being filed with the Clerk of Court. The data sample is based on all Judicial Foreclosure cases terminated by decree or dismissal (cases terminated by bankruptcy are not included) in a month. Each case is examined to determine the number of days between filing and termination with the periods that a case may have been in bankruptcy subtracted. Adding the total days of all of the cases minus bankruptcy periods and dividing by the total number of cases calculates the average. In the following chart, all types of Judicial Foreclosure cases are included.

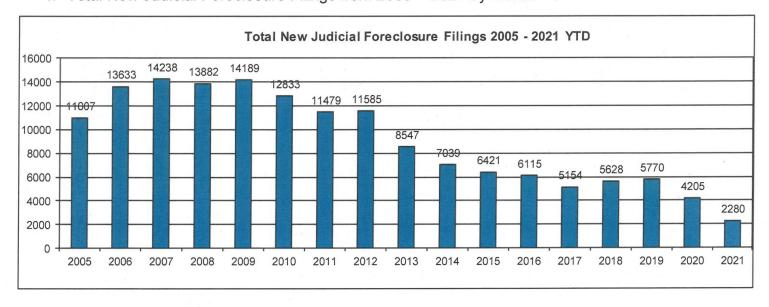




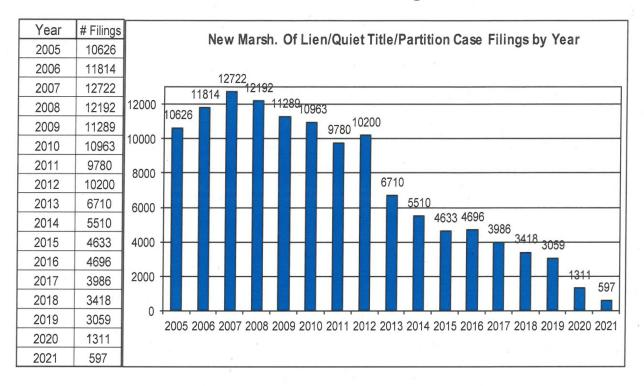
#### Total New Judicial Foreclosure Filings

The following charts are provided as a historical view of new judicial foreclosure filings.

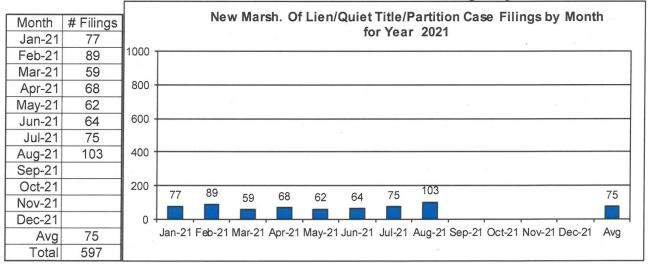
- 1. Total New Judicial Foreclosure Filings from 2000 2021 by year
- 2. Total New Marsh of Lien/Quiet Title/Partition Filings from 2005 2021 by month
- 3. Total New Tax Lien & Tax Certificate Filings for 2005 2021 by month
- 4. Total New Judicial Foreclosure Filings from 2005 2021 by month



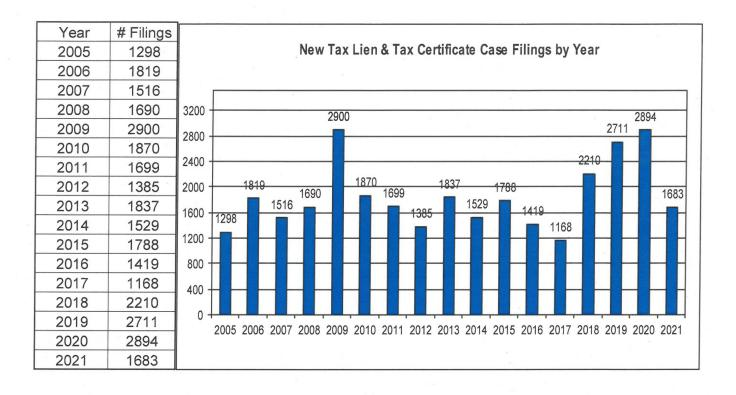
#### New Marsh of Lien/Quiet Title/Partition Case Filings for Years 2005 – 2021 YTD



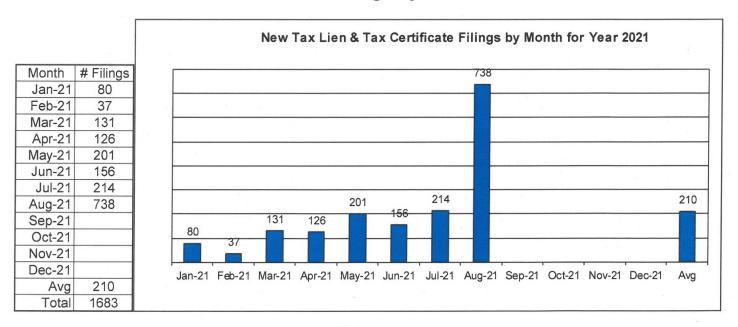
#### New Marsh of Lien/Quiet Title/Partition Case Filings by month for 2021 YTD



#### New Tax Lien & Certificate Filings for Years 2005 - 2021 YTD

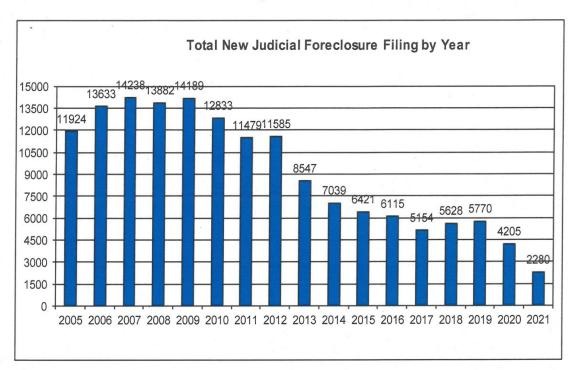


#### New Tax Lien & Certificate Filings by Month for Year 2021 YTD

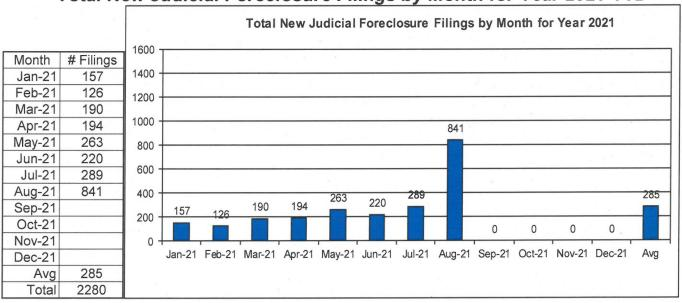


#### Total New Judicial Foreclosure Filings Years 2005 – 2021 YTD

Year	# Filings
2005	11924
2006	13633
2007	14238
2008	13882
2009	14189
2010	12833
2011	11479
2012	11585
2013	8547
2014	7039
2015	6421
2016	6115
2017	5154
2018	5628
2019	5770
2020	4205
2021YTD	2280
2011 2012 2013 2014 2015 2016 2017 2018 2019 2020	11479 11585 8547 7039 6421 6115 5154 5628 5770 4205



Total New Judicial Foreclosure Filings by Month for Year 2021 YTD



#### Magistrate's Monthly Reports

The Magistrates' Monthly Report consists of 5 reports. Below is a description of each.

#### Magistrate's Monthly Supplemental Journal Entry Report (R415)

Retrieves total number of supplemental entries and Decrees of Confirmation of Sheriff's sale created during a specific period. A supplemental entry is any journal created by a magistrate, which does not close out a case. For example, any magistrate's order (MG) setting a hearing, any journal entry (JE) ruling on a motion, journals confirming Sheriff's sales, etc.).

#### Magistrate's Full Disposition Count by Magistrate Report (R413)

Retrieves total number of cases disposed of during a specific period. The dispositions are grouped by Magistrate and then broken down by the type of disposition (i. e. Default, Dismissed with Prejudice, Dismissed without Prejudice, etc.) This report can be printed three different ways. Including tax cases (Full Dispositions), excluding tax cases (Non-Tax Dispositions), and Tax cases only (Tax Dispositions).

#### Magistrate's Monthly Cases Referred/Reinstated Report (R418)

Retrieves newly filed cases referred to the Magistrates Dept. and cases previously disposed by the Magistrates Dept. that are reinstated and re-referred to the magistrates. The cases are separated by Tax (filing code 1465; Tax Judicial Foreclosure & 1466; Tax Certificate Judicial Foreclosure) and Non-Tax (1460; Judicial Foreclosure Marsh. Of Lien, 1480; Partition, 1470; Quiet Title, misc. (i. e. 1391; Contract Other, etc.).

#### Magistrate's Monthly Hearing Totals Report (R3146)

Retrieves total number of hearings held during one month. The hearings are grouped by Magistrate and then broken down by what type hearing was held (i. e. Default, Pretrial, etc.).

#### Magistrate's Monthly Case Load Report (R3147)

Retrieves individual caseload totals for individual magistrates during a specific period. The cases are grouped by magistrate and then broken down by case type (i. e. tax judicial foreclosure, tax certificate judicial foreclosure and non-tax judicial foreclosure).

DATE: 09/08/2021 TIME: 8:55 AN OFFICE OF THE MAGISTRATES
MAGISTRATE'S MONTHLY SUPPLEMENTALS BY CASE
REPORTING PERIOD: AUGUST 2021

PAGE: 1 CMSR415D

SUPPLEMENTALS		
AUGUSTYN		227
BAKER		0
BUCHA		233
DAY		292
DYKE		186
GONZALEZ		0
GOZELANCZYK		273
HEGYES		207
HIPPLEY		0
JACKSON		189
JACKSON		123
KLEIN		135
LUCAS		121
LUNSFORD		321
WEISS		0
UNACCOUNTED	FOR	0
	TOTAL	2307
CONFIRMATIONS		
CONFIRMATIONS	TOTAL	0
	TOTAL	0

#### OFFICE OF THE MAGISTRATES

# Full Disposition Count by Magistrate REPORTING PERIOD: FROM 08/01/2021 TO 08/31/2021

PAGE: 1 CMSR413

MagID Dispose Type	Tax Cert.	Tax Treas.	Total
KCA	^		
Bank Def	0	0	
Dism	1	1	1
Ref. Vacate	0	0	_
Court Trial	0	0	
Other	0	8	1
MAG'S TOTAL	4	9	3
SMB	2		.5
Bank	0	0	)
Def	0	0	
Dism	0	4	1
Ref. Vacate	0	0	
Court Trial Other	0	0	
MAG'S TOTAL	0	8	10
CD Bank	0	0	
Def	0	0	
Dism	3	8	20
Ref. Vacate	0 -	0	(
Court Trial	0	0	(
Other MAG'S TOTAL	0 3	15 <b>23</b>	17 <u>47</u>
JTD Bank	0	0	-
Def	0	0	(
Dism	0	5	20
Ref. Vacate	0	0	(
Court Trial	0	0	(
Other MAG'S TOTAL	1	17 <b>22</b>	24 48
BSG			
Bank	0	0	0
Def Dism	1	0	5 7
Ref. Vacate	0	0	0
Court Trial	0	0	0
Other	0	39	44
MAG'S TOTAL	2	40	<u>56</u>
DKH			
Bank	0	0	0
Def	1	0	2
Dism Pof Vocate	0	0	17
Ref. Vacate Court Trial	0	0	0
Other	0	11	12
MAG'S TOTAL	4	11	32
ADI		7 6	- a
ARJ Bank	0	0	1
Def	3	0	8
Dism	2	2	15
Ref. Vacate	0	0	0
Court Trial	0	0 36	0
Other MAG'S TOTAL	5	36 38	38 <u><b>62</b></u>
		4	
JLJ	0		
Bank	0	0	0
	0 0 1	0 1 3	0 3 14

DATE: 09/08/2021

TIME: 8:56 AM

Decrees	246
Defaults	37
Other	194
<b>Court Trial</b>	15
Dismissals	151
Bankruptcy	3
Ref. Vacated	0
Grand Total	400

OFFICE OF THE MAGISTRATES

Full Disposition Count by Magistrate
REPORTING PERIOD: FROM 08/01/2021 TO 08/31/2021

PAGE: 2 CMSR413

MagID	Dispose Type		Tax Cert.	Tax Treas.	Total
	Ref. Vacate	-	0	0	0
	Court Trial		0	0	1
	Other		1	12	13
MAG'S T	OTAL		2	16	<u>31</u>
MK					8
IVIX	Bank		0	0	0
	Def		2	0	3
	Dism		2	1	13
	Ref. Vacate		0	0	0
	Court Trial		0	0	1
	Other		0	11	13
MAG'S T			4	12	30
PL MAG'S T	Bank Def Dism Ref. Vacate Court Trial Other		0 0 0 0 0	1 0 1 0 0 1 3	1 3 7 0 3 2 16
GL					
	Bank		0	0	0
	Def		0	0	2
	Dism		2	3	9
	Ref. Vacate		0	0	0
	Court Trial		0	0	2
	Other		0	15	18
MAG'S TO	OTAL		2	18	<u>31</u>

DATE: 09/08/2021

TIME: 8:56 AM

**DATE:** 09/08/2021 **TIME:** 08:57 AM

OFFICE OF THE MAGISTRATES
MAGISTRATE'S MONTHLY REF/REIN CASES
FROM 08/01/2021 TO 08/31/2021

CMSR418

MAGISTRATE		NEW REFERRALS				REINSTATED				
	Tax Treas.	Tax Cert.	Non-Tax	Total	Tax Treas.	Tax Cert.	Non-Tax	Total		
AUGUSTYN/KEVIN/C	40	0	13	53	1	0	1	2		
BUCHA/STEPHEN/M	43	1	17	61	0	0	2	2		
DAY/CHRISTOPHER/	70	5	11	86	0	0	0	0		
DYKE/JOHN/T	63	6	13	82	0	0	0	0		
GOZELANCZYK/BRIAN/S	66	3	18	87	0	0	0	0		
HEGYES/DEAN/K	74	4	12	90	0	0	0	0		
JACKSON/AMY/R	65	6	15	86	0	0	0	0		
JACKSON/JIM/L	65	2	11	78	0	0 -	2	2		
KLEIN/MONICA/	61	1	14	76	2	0	0	2		
LUCAS/PAUL/	65	5	17	87	0	0	0	0		
LUNSFORD/GINA/	69	7	17	93	0	0	0	0		
TOTAL	681	40	158	879	3	0	5	8		
COMBINED TOTAL	97									

**COMBINED TOTAL** 

887

#### OFFICE OF THE MAGISTRATES MAG MONTHLY HEARING TOTALS Reporting Period: August 2021

DATE: 09/08/2021 TIME: 08:57 AM PAGE: 1 CMSR3146

		Monthly Hearing Total	519
AUGUSTYN			
Default Hearings	0		
Tax Hearings	0		
Pretrials	33		
TOTAL:	33		
BUCHA			
Default Hearings	0		
Tax Hearings	0		
Pretrials	58		N .
-			
TOTAL:	58		
DAY			
Default Hearings	0		
Tax Hearings	0		
Pretrials	49		
TOTAL:	49		
TOTAL.	37		
DYKE			
Default Hearings	2		
Tax Hearings	4		
Pretrials	29		
TOTAL:	35		
GOZELANCZYK			
Default Hearings	0		
Tax Hearings	0		
Pretrials	54		
TOTAL:	54		
HEGYES			
Default Hearings	0		
Tax Hearings	0		
Pretrials	56		
TOTAL:	56		
JACKSON			
Default Hearings	0		
Tax Hearings	0		
Pretrials	60		
TOTAL:	60		
JACKSON			
Default Hearings	0		
Tax Hearings	0		
Pretrials	53		
TOTAL:	53	195	
KLEIN			
Default Hearings	0		
Tax Hearings	0		
Pretrials	42		
TOTAL:	42		
LUCAS			
Default Hearings	0		
Tax Hearings	0		

20

Pretrials

#### OFFICE OF THE MAGISTRATES

DATE: 09/08/2021 MAG MONTHLY HEARING TOTALS
TIME: 08:57 AM Reporting Period: August 2021 CMSR3146

TOTAL: 20

LUNSFORD
Default Hearings 0

TOTAL:	20
LUNSFORD	
Default Hearings	0
Tax Hearings	0
Pretrials	59
TOTAL:	59

DATE: 09/08/2021 TIME: 8:57 AM Office of the Magistrates Magistrate's Monthly Case Load MONTH: AUGUST 2021 PAGE: 1 CMSR3147

Magistrate Name	Non Tax Total	Tax Cert.	Tax Treas.	Total Tax	<b>Total Cases</b>
AUGUSTYN	62	10	131	141	203
BUCHA	80	11	129	140	220
DAY	96	19	127	146	242
DYKE	61	17	128	145	206
GOZELANCZYK	159	22	218	240	399
HEGYES	127	22	221	243	370
JACKSON	136	35	208	243	379
JACKSON	127	26	215	241	368
KLEIN	98	21	154	175	273
LUCAS	179	30	360	390	569
LUNSFORD	124	21	180	201	325
WEISS	0	0	1	1	1
Non Tax 7	Total: 1249 Cert.Ta	ax Total: 234	Tax Treas, Total: 2072 T	Fotal Tax: 2306 Total Ca	

#### Report CMSR1062 - Judicial Foreclosure Statistics by Judge

Report CMSR1062 provides a list of judicial foreclosure case activity for each Judge. The report identifies how many cases were pending at the beginning of the period. The new cases filed and cases that were transferred in or reactivated are added to the number pending at the beginning of the period. It then shows the type and number of terminations for the period. The total terminations are subtracted from the total pending which provides the pending at the end of the period.

DATE: 09/08/2021 TIME: 08:53 AM Foreclosure Statistics by Judge Reporting Period: August 2021

PAGE: CMSR1062

Judge					-		
AMBROSE, DICK							
Pending at Beg of Period 64		New Cases Filed 34	Cases Tra	nsferred In / Reactiv 0	rated	Total 98	
Terminations  Bankruptcy  1	Default 1	RefVacated 0	Court Trial 0	Dismiss 7	Other 7	Total	
				Total Pending at I	End of Period	82	
BELL, RICHARD A Pending at Beg of Period 83 Terminations	) I	New Cases Filed 19	Cases Tra	nsferred In / Reactiv 0	ated	Total 102	
Bankruptcy 1	Default 0	RefVacated 0	Court Trial 0	Dismiss 4	Other 1	Total 6	
				Total Pending at E	and of Period	96	
CALABRESE, DEENA R Pending at Beg of Period 94 Terminations		New Cases Filed 25	Cases Trai	nsferred In / Reactive	ated	Total 120	
Bankruptcy 0	Default 3	RefVacated 0	Court Trial	Dismiss 2	Other 3	Total 8	
				Total Pending at E	nd of Period	112	
CLANCY, MAUREEN Pending at Beg of Period 71	la.	New Cases Filed 23	Cases Tran	Cases Transferred In / Reactivated 0			
Terminations Bankruptcy 0	Default 0	RefVacated 0	Court Trial 0	Dismiss 1	Other 7	Total 8	
				Total Pending at E	nd of Period	86	
COLLIER-WILLIAMS, CASSANDRA Pending at Beg of Period 89 Terminations	14	New Cases Filed 21	Cases Tran	nsferred In / Reactive 2	nted	Total	
Bankruptcy 0	Default 3	RefVacated 0	Court Trial	Dismiss 2	Other 7	Total 12	
				Total Pending at E	nd of Period	100	
CORRIGAN, BRIAN J Pending at Beg of Period 90	5	New Cases Filed 36	Cases Tran	sferred In / Reactiva 0	ted	Total 126	
Terminations Bankruptcy 0	Default	RefVacated 0	Court Trial 0	Dismiss 1	Other 7	Total 9	
				Total Pending at En	nd of Period	117	
ORRIGAN, PETER J Pending at Beg of Period 48		New Cases Filed 24	Cases Tran	sferred In / Reactiva 0	ted	Total 72	
Terminations Bankruptcy 0	Default 2	RefVacated 0	Court Trial	Dismiss 5	Other 6	Total	
				Total Pending at Er	nd of Period	59	

DATE: 09/08/2021 TIME: 08:53 AM Foreclosure Statistics by Judge Reporting Period: August 2021

PAGE: 2 CMSR1062

Judge Pending at Beg of Period New Cases Filed Cases Transferred In / Reactivated Total 108 Terminations Bankruptcy Default RefVacated Court Trial Other Total **Dismiss** 10 Total Pending at End of Period 98 GALL, STEVEN E Pending at Beg of Period New Cases Filed Cases Transferred In / Reactivated Total 115 Terminations Bankruptcy Default RefVacated Court Trial Dismiss Other Total 6 Total Pending at End of Period 109 GALLAGHER, HOLLIE L Pending at Beg of Period New Cases Filed Cases Transferred In / Reactivated Total 70 21 **Terminations** Other Total Bankruptcy Default RefVacated Court Trial Dismiss 14 Total Pending at End of Period 56 GALLAGHER, KELLY ANN Pending at Beg of Period New Cases Filed Cases Transferred In / Reactivated Total 143 Terminations RefVacated Court Trial Other Total Bankruptcy Default **Dismiss** 2 17 126 Total Pending at End of Period GALLAGHER, SHANNON M Pending at Beg of Period New Cases Filed Cases Transferred In / Reactivated Total 203 Terminations Bankruptcy Default RefVacated Court Trial Dismiss Other Total 1 Total Pending at End of Period 202 GAUL, DANIEL Cases Transferred In / Reactivated Pending at Beg of Period New Cases Filed Total 108 140 Terminations Court Trial Other Total Bankruptcy Default RefVacated **Dismiss** 8 Total Pending at End of Period 132 HAGAN, EMILY Pending at Beg of Period New Cases Filed Cases Transferred In / Reactivated Total 29 111 Terminations Default RefVacated Court Trial Dismiss Other Total Bankruptcy 8 103 Total Pending at End of Period

KILBANE, ASHLEY

DATE: 09/08/2021 TIME: 08:53 AM Foreclosure Statistics by Judge

Reporting Period: August 2021

PAGE: 3 CMSR1062

Judge Pending at Beg of Period New Cases Filed Cases Transferred In / Reactivated Total 117 Terminations Bankruptcy Default RefVacated Court Trial Other **Dismiss** Total 11 Total Pending at End of Period 106 MATIA, DAVID T Pending at Beg of Period New Cases Filed Cases Transferred In / Reactivated Total 126 Terminations Bankruptcy Default RefVacated Court Trial Dismiss Other Total 7 Total Pending at End of Period 119 MCCORMICK, TIMOTHY Pending at Beg of Period New Cases Filed Cases Transferred In / Reactivated Total 2.1 98 Terminations Bankruptcy Default RefVacated Court Trial **Dismiss** Other Total 14 Total Pending at End of Period 84 MCDONNELL, NANCY R Pending at Beg of Period New Cases Filed Cases Transferred In / Reactivated Total 111 Terminations Default RefVacated Bankruptcy Court Trial Dismiss Other Total 2 10 101 Total Pending at End of Period MCGINTY, WILLIAM T Pending at Beg of Period New Cases Filed Cases Transferred In / Reactivated Total 106 **Terminations** Bankruptcy Default RefVacated Court Trial Other **Dismiss** Total 11 95 Total Pending at End of Period MIDAY, SHERRIE Pending at Beg of Period New Cases Filed Cases Transferred In / Reactivated Total 111 Terminations Default Bankruptcy RefVacated Court Trial Dismiss Other Total Total Pending at End of Period 102 O'DONNELL, JOHN P Pending at Beg of Period New Cases Filed Cases Transferred In / Reactivated Total 65 22 89 Terminations Default RefVacated Court Trial Other Bankruptcy Dismiss Total 12 Total Pending at End of Period 77

RUSSO, JOHN J

DATE: 09/08/2021 TIME: 08:53 AM Foreclosure Statistics by Judge

Reporting Period: August 2021

PAGE: 4 CMSR1062

Judge							
Pending at Beg of Period 65		New Cases Filed 23	Cases Tra	nsferred In / Reactiv	ated		Total 90
Terminations Bankruptcy 0	Default 0	RefVacated 0	Court Trial 0	Dismiss 6	Other 3		Total 9
			•	Total Pending at E	and of Period		81
RUSSO, JOSEPH D Pending at Beg of Period 103		New Cases Filed 28	Cases Tran	nsferred In / Reactiv 0	ated		Total 131
Terminations Bankruptcy 0	Default 2	RefVacated 0	Court Trial 0	Dismiss 4	Other 8		Total 14
				Total Pending at E	and of Period		117
RUSSO, MICHAEL J Pending at Beg of Period 97 Terminations	7	New Cases Filed 22	Cases Trai	Cases Transferred In / Reactivated 0			
Bankruptcy 0	Default 2	RefVacated 0	Court Trial 0	Dismiss 5	Other 16		Total 23
				Total Pending at E	nd of Period		96
RUSSO, NANCY MARGARET Pending at Beg of Period 42	Y2-1	New Cases Filed 21	Cases Tran	ated		Total 64	
Terminations Bankruptcy 0	Default 1	RefVacated 0	Court Trial	Dismiss 2	Other 3		Total 6
				Total Pending at E	nd of Period		58
SAFFOLD, SHIRLEY STRICKLAND Pending at Beg of Period 86		New Cases Filed 27	Cases Tran	nted		Total 113	
Terminations Bankruptcy 0	Default 0	RefVacated 0	Court Trial 0	Dismiss 3	Other 7		Total 10
				Total Pending at E	nd of Period		103
SANTOLI, ANDREW J.  Pending at Beg of Period  69		New Cases Filed 25	Cases Tran	nsferred In / Reactive	ited		Total 94
Terminations Bankruptcy 0	Default 1	RefVacated 0	Court Trial	Dismiss 4	Other 2		Total 7
				Total Pending at E	nd of Period		87
SHAUGHNESSY, MICHAEL P Pending at Beg of Period 158		New Cases Filed 24	Cases Tran	nsferred In / Reactive 2	ited		Total 184
Terminations Bankruptcy 0	Default	RefVacated 0	Court Trial	Dismiss 0	Other 2		Total 3
				Total Pending at E	ad of Dominad		181

DATE: 09/08/2021 TIME: 08:53 AM Foreclosure Statistics by Judge

Reporting Period: August 2021

PAGE: 5 CMSR1062

Judge						
Pending at Beg of Period 23	-	New Cases Filed	Cases Tra	nsferred In / Reactiv	ated	Total 35
Terminations						
Bankruptcy	Default		Court Trial	Dismiss	Other 0	Total 7
. 0	0	0	0	7	U	/
				Total Pending at E	End of Period	28
SUTULA, JOHN D						
Pending at Beg of Period 125		New Cases Filed 22	Cases Trai	nsferred In / Reactive	ated	Total 147
Terminations		22		· ·		147
Bankruptcy	Default	RefVacated	Court Trial	Dismiss	Other	Total
0	3	0	0	3	17	23
				Total Pending at E	and of Period	124
SUTULA, KATHLEEN ANN						
Pending at Beg of Period		New Cases Filed	Cases Tran	nsferred In / Reactiva	ated	Total
62		28		0		90
Terminations	D - C 14	D - 07	Court Trial	Dismiss	O41	Total
Bankruptcy 0	Default 1	RefVacated 0	Court Trial 0	Dismiss 9	Other 12	Total 22
Ü	1	O	0	,	12	22
				Total Pending at E	nd of Period	68
SYNENBERG, JOAN				1 _ 11		
Pending at Beg of Period		New Cases Filed	Cases Tran	nsferred In / Reactiva	ated	Total
Terminations 87		25		1		113
Bankruptcy	Default	RefVacated	Court Trial	Dismiss	Other	Total
0	0	0	0	3	1	4
				m . I n . II F	1 00 1 1	100
				Total Pending at E	nd of Period	109
TURNER, DEBORAH M						
Pending at Beg of Period		New Cases Filed	Cases Tran	sferred In / Reactiva	ited	Total
100		28		0		128
Terminations Bankruptcy	Default	RefVacated	Court Trial	Dismiss	Other	Total
Bankrupicy 0	Default 1	Rei vacated	Court That	Dismiss 2	13	16
	-		· ·	-		
		4	_ 11 R	Total Pending at E	nd of Period	112
ODREY, WILLIAM F. B.						
Pending at Beg of Period		New Cases Filed	Cases Tran	sferred In / Reactiva	ited	Total
Terminations 130		22		0		152
Bankruptcy	Default	RefVacated	Court Trial	Dismiss	Other	Total
1	2	0	0	2	1	6
				Total Pending at En	nd of Period	146

# Monthly Summary

# MONTHLY SUMMARY August 2021

TRIALS

		1 46	VOY CONT	ED.		JU		ALS C	OUR	$\boldsymbol{r}$	1	1	DEST	TATO		I
NAME	PEND	CV AS	SIGNI CR	ED TOT	CV	CR	TOT	CV	CR	TOT	DISP	CV	PEND FR	CR	TOT	+
						-					-					- 7
Dick Ambrose	524	54	29	83	0	3	3	0	0	0	76	268	80	183 152	531 509	- 4
Richard A. Bell	505	52	31	83	0	0	0	0	0	0	79	262	95			
Deena R. Calabrese	478	57	36	. 93	1	0	1	0	0	0	74	226	111	160	497	- 19
Maureen Clancy	402	56	28	84	0	0	0	0	0	0	74	213	85	114	412	- 10
Cassandra Collier-Willia	511	59	34	93	0	0	0	0	Ö	. 0	64	228	99	213	540	- 29
Brian J. Corrigan	618	55	30	85	0	0	0	0	0	0	70	363	114	156	633	- 15
Peter J. Corrigan	533	53	26	79	0	1	1	1	0	1	59	290	58	205	553	- 20
Nancy A. Fuerst	497	49	34	83	0	0	0	1	0	1	78	246	98	158	502	- 5
Steven E. Gall	575	59	48	107	0	2	2	0	2	2	66	258	109	249	616	- 41
Hollie L. Gallagher	440	57	35	92	2	0	2	0	0	0	77	260	56	139	455	- 15
Kelly A. Gallagher	505	56	40	96	1	2	3	0	0	0	84	230	126	161	517	- 12
Shannon M. Gallagher	547	58	39	97	0	0	0	2	0	2	75	236	201	132	569	- 22
Daniel Gaul	562	57	32	89	0	0	0	0	0	0	78	232	132	209	573	- 11
Emily Hagan	479	56	34	90	0	0	0	0	1	1	75	213	102	179	494	- 15
Ashley Kilbane	542	63	38	101	0	1	1	0	0	0	75	246	104	218	568	- 26
David T. Matia	482	51	25	76	0	0	0	1	0	1	59	223	119	157	499	- 17
Timothy McCormick	477	55	40	95	1	0	1	0	1	1	94	279	84	115	478	- 1
Nancy R. McDonnell	450	54	22	76	0	0	0	0	0	0	81	219	101	125	445	+ 5
William T. McGinty	504	62	31	93.	0	0	0	0	0	0	61	271	93	172	536	- 32
Sherrie Miday	576	56	45	101	0	0	0	0	0	0	56	325	100	196	621	- 45
John P. O'Donnell	462	57	38	95	0	1	1	0	0	0	82	212	76	187	475	- 13
John J. Russo	391	57	27	84	0	1	1	0	0	0	66	226	80	103	409	- 18
Joseph D. Russo	591	54	38	92	0	0	0	0	1	1	57	279	117	230	626	- 35
Michael J. Russo	479	58	23	81	0	0	0	0	0	0	- 80	237	96	147	480	- 1
Nancy Margaret Russo	240	57	29	86	0	0	0	0	0	0	69	120	58	79	257	- 17
Shirley Strickland Saffold	566	54	34	88	0	0	0	0	0	0	88	276	99	191	566	0
Andrew J. Santoli	512	57	30	87	0	0	0	0	0	0	114	270	86	129	485	+ 27
Michael P. Shaughnessy	523	60	32	92	1	1	2	0	0	0	98	224	180	113	517	+ 6
Brendan J. Sheehan	130	27	14	41	0	0	0	0	0	0	26	77	27	41	145	- 15
John D. Sutula	741	55	41	96	0	1	- 1	0	0	0	92	332	123	290	745	- 4
Kathleen Ann Sutula	469	57	31	88	0	1	1	0	0	0	78	227	68	184	479	- 10
Joan Synenberg	471	59	38	97	0	0	0	0	0	0	76	262	108	122	492	- 21
Deborah M. Turner	591	57	40	97	0	1	1	0	0	0	71	277	111	229	617	- 26
William F.B. Vodrey	579	57	27	84	0	0	0	0	0	0	68	242	144	209	595	- 16
TOTALS	16952	1885	1119	3004	6	15	21	5	5	10	2520	8349	3440	5647	17436	- 484

# Year to Date Summary

# **SUMMARY FOR THE COURT January - August 2021**

7	DT.	4 T	a
11	RL	$\mathbf{L}$	2

Part			AS	SSIGN	ED		JU	RY	C	OUR	T			PEND	ING		+
Richard A. Bell	NAME	PEND	CV	CR	TOT	CV	CR	TOT	CV	CR	TOT	DISP	CV	FR	CR	TOT	
Deena R. Calabrese	Dick Ambrose	484	328	256	584	0	3	3	0	2	2	537	268	80	183	531	- 47
Maureen Clancy 417 329 228 657 1 2 2 3 1 0 0 1 662 213 85 114 412 +5  Cassandra Collier-Willia 483 331 291 622 0 0 0 0 0 0 2 2 2 666 228 99 213 640 -57  Brian J. Corrigan 663 327 219 546 0 3 3 3 3 4 7 7 576 938 114 166 633 +30  Peter J. Corrigan 522 303 240 543 0 3 3 3 1 1 1 2 512 290 58 205 553 -31  Sleven E. Gall 574 328 281 699 1 2 2 3 1 0 2 471 246 98 158 502 -51  Sleven E. Gall 574 328 281 699 1 2 2 3 1 2 2 471 246 98 158 502 -51  Sleven E. Gall 574 328 281 699 1 2 2 3 1 2 2 3 567 259 109 249 616 -42  Hollie L. Gallagher 427 326 222 548 2 1 3 3 3 0 3 567 258 109 249 616 -42  Hollie L. Gallagher 522 322 287 589 1 5 6 6 1 3 3 4 594 230 126 161 577 +5  Shannon M. Gallagher 548 328 247 575 1 1 2 2 3 5 56 2 32 20 126 161 577 +5  Shannon M. Gallagher 493 322 276 598 0 2 2 2 0 0 0 0 3 564 238 201 132 569 -21  Daniel Gaul 493 322 276 598 0 2 2 2 0 0 0 0 3 566 238 100 279 577 494 -3  Ashley Kilbane 506 332 270 602 0 1 1 0 0 2 2 2 6 40 246 104 218 568 -62  David T. Matla 535 315 243 558 0 4 4 4 1 0 0 1 5 594 223 119 157 494 -3  Timothy McCormick 485 328 229 557 1 1 2 2 1 3 4 564 279 84 115 478 +7  Nancy R. McDonnell 411 311 212 523 0 2 2 0 0 0 0 0 489 219 101 125 444 -3  Sherrie Midday 516 336 325 559 1 0 1 1 1 0 0 1 1 599 228 80 103 409 -54  John P. O'Donnell 471 329 270 599 1 5 58 0 0 0 0 0 489 219 101 125 444 5-3  John P. O'Donnell 471 329 270 599 1 5 5 6 0 0 0 0 0 0 0 0 0 0 0 0 0 0 0 0 0	Richard A. Bell	612	326	268	594	0	2	2	1	4	5	697	262	95	152	509	+ 103
Cassandra Collier-Willia 483 331 291 622 0 0 0 0 0 2 2 5 565 228 99 213 540 -57 Brian J. Corrigan 663 327 219 546 0 3 3 3 3 4 7 5 576 363 114 156 633 +30 Peter J. Corrigan 522 303 240 543 0 3 3 3 1 1 1 2 2 612 290 56 205 553 -31 Nancy A. Fuerst 451 304 218 522 0 1 1 1 1 1 1 2 471 246 98 158 502 -51 Steven E. Gall 574 326 281 609 1 2 3 3 1 2 2 3 567 258 109 249 616 -42 Hollie L. Gallagher 427 326 222 548 2 2 1 3 3 3 0 3 567 258 109 249 616 -42 Kelly A. Gallagher 522 322 267 569 1 5 6 6 1 3 3 4 594 280 16 6 139 455 -28 Kelly A. Gallagher 548 328 247 575 1 1 1 2 2 3 0 0 3 554 238 201 132 569 -21 Daniel Gaul 493 322 276 598 0 2 2 2 3 0 0 0 0 5 18 232 132 209 573 -80 Emily Hapan 491 335 234 569 0 3 3 3 0 3 3 566 213 102 179 494 -3 Ashley Kilbane 506 332 270 602 0 1 1 1 0 0 2 2 2 5 540 246 104 217 494 -3 Ashley Kilbane 505 332 270 602 0 1 1 2 0 0 0 0 1 5 594 223 119 157 498 -3 Nancy R. McDonnell 411 311 212 523 0 2 2 0 0 0 0 0 0 489 219 101 125 445 -34 William T. McGinty 567 324 244 568 1 0 0 1 1 2 0 3 4 5 56 22 5 50 24 8 10 1 125 445 -34 William T. McGinty 567 324 244 568 1 0 0 1 1 1 0 0 1 1 1 486 325 100 196 621 -105 John J. Russo 355 321 262 553 0 0 0 0 0 0 0 489 219 101 125 445 -34 William T. McGinty 567 324 244 568 1 0 0 0 0 0 0 0 0 0 489 219 101 125 445 -34 William T. McGinty 567 324 244 568 1 0 0 0 0 0 0 0 0 0 0 0 0 0 0 0 0 0 0	Deena R. Calabrese	477	335	252	587	2	0	2	2	0	2	567	226	111	160	497	- 20
Brian J. Corrigan   663   327   219   546   0   3   3   3   4   7   576   363   114   156   633   3   3   3   4   7   576   363   114   156   633   3   3   3   3   4   7   576   363   114   156   633   3   3   3   3   4   7   576   363   114   156   633   3   3   3   3   3   4   7   576   363   114   156   633   3   3   3   3   3   3   3   3	Maureen Clancy	417	329	228	557	1	2	3	1	0	1	562	213	85	114	412	+ 5
Peter J. Corrigan   522   303   240   543   0   3   3   1   1   2   512   290   58   205   553   -31     Nancy A. Fuerst   451   304   218   522   0   1   1   1   1   2   471   246   98   158   502   -51     Steven E. Gall   574   328   281   609   1   2   3   1   2   3   567   258   109   249   616   -42     Hollie L. Gallagher   427   326   222   548   2   1   3   3   3   0   3   560   250   260   56   139   455   -28     Kelly A. Gallagher   522   322   267   559   1   5   6   1   3   4   594   230   126   161   517   +5     Shannon M. Gallagher   548   328   247   575   1   1   1   2   3   0   3   554   238   201   132   569   -21     Daniel Gaul   493   322   276   5598   0   2   2   0   0   0   518   232   210   210   210   573   -88     Emily Hagan   491   335   234   569   0   3   3   3   0   3   3   566   213   102   179   494   -3     Ashley Kilbane   506   332   270   602   0   1   1   0   2   2   2   540   246   104   218   568   -62     David T. Matia   535   315   243   558   0   4   4   1   0   1   594   223   119   157   499   +36     Timothy McCormick   485   328   229   557   1   1   2   1   3   4   564   279   84   115   478   +7     Nancy R. McDonnell   411   311   212   523   0   2   2   0   0   0   489   219   101   125   445   -34     William T. McGinty   567   324   244   568   1   0   1   3   4   564   279   84   115   478   +7     John J. Russo   356   321   232   553   0   3   3   0   0   0   0   489   226   80   103   409   -54     Joseph D. Russo   568   321   232   553   0   3   3   0   0   0   0   499   226   80   103   409   -54     John J. Russo   467   312   216   528   1   1   2   2   1   3   515   237   96   147   480   -58     Michael J. Russo   467   312   216   528   1   1   2   2   2   5   5   3   2   5   5   2   2   5   5   2   2   5   5	Cassandra Collier-Willia	483	331	291	622	0	0	0	0	2	2	565	228	99	213	540	- 57
Nancy A. Fuerst 451 304 218 522 0 1 1 1 1 1 1 2 471 246 98 158 502 -51 Steven E. Gall 574 328 281 609 1 2 2 3 1 2 2 3 567 258 109 249 616 -42 Hollie L. Gallagher 427 326 222 548 2 1 3 3 3 0 3 567 258 109 249 616 -42 Hollie L. Gallagher 522 322 267 569 1 5 6 6 1 3 3 4 594 230 126 161 517 +5 Shannon M. Gallagher 548 322 276 569 1 1 5 6 6 1 3 3 4 594 230 126 161 517 +5 Shannon M. Gallagher 548 322 276 569 0 2 2 0 0 0 0 518 232 209 573 -80 Emily Hagan 491 335 234 569 0 3 3 3 566 213 102 179 494 -33 Ashley Kilbane 506 332 270 602 0 1 1 1 0 0 2 2 2 540 246 104 218 568 -62 David T. Matia 535 315 243 568 0 2 0 1 1 1 0 0 1 594 223 119 157 499 +36 Timothy McCormick 485 328 229 557 1 1 1 2 2 1 3 3 4 564 246 104 218 568 -62 David T. Matia 535 316 243 568 1 0 2 2 2 0 0 0 0 0 489 219 101 125 445 -34 William T. McGinty 567 324 244 568 1 0 0 1 3 3 4 564 279 84 115 478 +7 Nancy R. McDonnell 411 311 212 523 0 2 2 0 0 0 0 489 219 101 125 445 -34 William T. McGinty 567 324 244 568 1 0 0 1 3 3 4 569 271 93 172 538 +31 Sherie Miday 516 336 255 591 0 1 1 0 0 1 0 4 88 325 100 196 621 105 John P. O'Donnell 471 329 270 599 1 5 5 6 0 0 0 0 0 499 226 80 103 409 -54 Joseph D. Russo 568 321 232 553 0 3 0 0 0 0 0 499 226 80 103 409 -54 Joseph D. Russo 568 321 232 553 0 3 0 0 0 0 0 0 499 226 80 103 409 -54 Joseph D. Russo 568 321 232 553 0 0 0 0 0 0 0 0 57 276 99 191 566 -31 Nancy Margaret Russo 258 342 230 572 0 0 0 0 0 0 0 0 0 57 276 99 191 566 -31 Nancy Margaret Russo 258 342 270 599 1 1 0 0 0 0 0 0 0 0 0 0 0 0 0 0 0 0 0	Brian J. Corrigan	663	327	219	546	0	3	3	3	4	7	576	363	114	156	633	+ 30
Steven E. Gall   574   328   281   609   1   2   3   1   2   3   567   258   109   249   616   -42	Peter J. Corrigan	522	303	240	543	0	3	3	1	1	2	512	290	58	205	553	- 31
Hollie L. Gallagher 427 326 222 548 2 1 3 3 3 0 3 520 260 56 139 455 -28 Kelly A. Gallagher 522 322 267 589 1 5 6 1 3 3 4 594 230 126 161 517 +5 Shannon M. Gallagher 548 328 247 575 1 1 2 2 3 0 0 0 518 232 132 209 573 -80 Emily Hagan 491 335 234 568 0 2 0 1 1 1 1 0 2 3 3 5 568 213 102 179 494 -3 Ashley Kilbane 506 332 270 602 0 1 1 1 0 0 2 2 2 5 540 246 104 218 568 -62 David T. Matla 535 315 243 568 0 4 4 1 0 0 1 594 223 119 157 499 +36 Timothy McCormick 485 328 229 557 1 1 2 2 1 3 4 564 279 84 115 478 +7 Nancy R. McCormick 485 328 229 557 1 1 2 2 1 3 4 564 279 84 115 478 +7 Nancy R. McCormick 485 328 229 557 1 1 2 2 1 3 4 564 279 84 115 478 +7 Nancy R. McCormick 485 328 229 557 1 1 1 2 2 1 3 4 564 279 84 115 478 +7 Nancy R. McCormick 485 328 229 557 1 1 1 2 2 1 3 4 564 279 84 115 478 +7 Nancy R. McCormick 485 328 229 557 1 1 1 2 2 1 3 4 564 279 84 115 478 +7 Nancy R. McCormick 485 328 229 557 1 1 1 2 2 1 3 4 564 279 84 115 478 +7 Nancy R. McCormick 485 328 229 557 1 1 1 2 2 1 3 4 564 279 84 115 478 +7 Nancy R. McCormick 485 328 229 557 59 1 0 1 1 3 4 564 279 84 115 478 478 +7 Nancy R. McCormick 485 328 229 557 59 1 0 1 1 3 4 7 599 271 93 172 536 431 100 100 100 100 100 100 100 100 100 1	Nancy A. Fuerst	451	304	218	522	0	1	1	1	1	2	471	246	98	158	502	- 51
Kelly A. Callagher 522 322 287 589 1 5 6 1 3 4 594 230 126 161 517 +5 Shannon M. Gallagher 548 328 247 576 1 1 2 2 3 0 0 3 554 236 201 132 569 -21 Daniel Gaul 493 322 276 598 0 2 2 2 0 0 0 0 518 232 132 209 573 -80 Emily Hagan 491 335 234 569 0 3 3 3 0 3 3 566 213 102 179 494 -3 Ashley Kilbane 506 332 270 602 0 1 1 1 0 0 2 2 2 540 246 104 218 568 -62 David T. Matia 535 315 243 558 0 4 4 1 1 0 0 1 594 223 119 157 499 +36 Timothy McCornick 485 328 229 557 1 1 2 2 1 3 3 4 564 279 84 115 478 +7 Nancy R. McDonnell 411 311 212 523 0 2 2 2 0 0 0 0 489 219 101 125 445 -34 William T. McGinty 567 324 244 568 1 0 0 1 3 4 7 599 271 93 172 536 +31 Sherine Miday 516 336 255 591 0 1 1 1 0 1 1 486 325 100 196 621 -105 John P. C'Donnell 471 329 270 599 1 5 6 6 0 2 2 2 595 212 76 187 475 -4 John P. C'Donnell 471 329 270 599 1 5 6 6 0 2 2 2 595 212 76 187 475 -4 John P. C'Donnell 471 329 270 599 1 5 6 6 0 2 2 2 595 212 76 187 475 -4 John P. C'Donnell 471 329 270 599 1 5 6 6 0 2 2 2 595 212 76 187 475 -4 John P. C'Donnell 471 329 270 599 1 5 6 6 0 2 2 2 595 212 76 187 475 -4 John P. C'Donnell 471 329 270 599 1 5 6 6 0 0 2 2 2 595 212 76 187 475 -4 John P. C'Donnell 471 329 270 599 1 5 6 6 0 0 2 2 2 5 595 212 76 187 475 -4 John P. C'Donnell 471 329 270 599 1 5 6 6 0 0 0 0 1 1 1 494 279 117 230 626 526 58 Michael J. Russo 467 312 216 528 1 1 1 2 2 2 1 1 3 515 237 96 147 480 -13 Nancy Margaret Russo 258 321 231 552 68 0 0 0 0 0 0 0 0 5 57 276 99 191 566 -31 Andrew J. Santoli 465 328 275 603 0 0 0 0 0 0 0 0 5 57 276 99 191 566 -31 Andrew J. Santoli 464 334 240 574 0 3 3 3 0 0 1 0 1 1 1 49 77 27 41 1145 -47 John D. Sutula 700 322 299 621 0 1 1 1 0 1 1 0 1 1 588 227 68 144 479 +15 John Sutula 700 322 299 621 0 1 1 1 0 1 1 0 1 1 588 227 68 144 479 +15 John Sutula 494 334 240 574 0 3 3 3 0 1 1 1 1 589 277 68 148 479 +15 John Sutula 494 334 240 574 0 3 3 3 0 0 1 1 1 1 589 277 68 148 479 +15 John Sutula 494 334 240 574 0 3 3 3 0 0 1 1 1 588 277 68 148 479 +15 John Sutula 494 334 240 574 0 3 3 3 0 0 1 0 1 584 277 111 229 617 64 William F.B.	Steven E. Gall	574	328	281	609	1	2	3	1	2	3	567	258	109	249	616	- 42
Shannon M. Gallagher	Hollie L. Gallagher	427	326	222	548	2	1	3	3	0	3	520	260	56	139	455	- 28
Daniel Gaul	Kelly A. Gallagher	522	322	267	589	1	5	6	1	3	4	594	230	126	161	517	+ 5
Emily Hagan 491 335 234 569 0 3 3 3 0 3 566 213 102 179 494 -3  Ashley Kilbane 506 332 270 602 0 1 1 1 0 2 2 540 246 104 218 568 -62  David T. Matia 535 315 243 558 0 4 4 1 0 0 1 594 223 119 157 499 +36  Tronthy McCormick 485 328 229 557 1 1 2 1 3 4 564 279 84 115 478 +7  Nancy R. McDonnell 411 311 212 523 0 2 2 0 0 0 0 489 219 101 125 445 -34  William T. McGinty 567 324 244 568 1 0 1 3 4 7 599 271 93 172 536 +31  Sherrie Miday 516 336 255 591 0 1 1 0 1 1 486 325 100 196 621 -105  John P. O'Donnell 471 329 270 599 1 5 6 0 2 2 5 595 212 76 187 475 -4  John J. Russo 355 321 232 553 0 3 3 0 0 0 0 499 226 80 103 409 -54  Joseph D. Russo 568 321 231 552 0 0 0 0 0 1 1 1 494 279 117 230 626 -58  Michael J. Russo 467 312 216 528 1 1 2 2 1 3 515 237 96 147 480 -13  Nancy Margaret Russo 258 342 230 572 0 0 0 0 0 1 1 1 583 270 86 129 465 -31  Andrew J. Santoli 465 328 275 603 0 0 0 0 1 1 1 583 270 86 129 465 -31  Brendam J. Sheehan 98 109 87 196 0 0 0 0 1 0 1 583 270 86 129 745 -45  Kathleen Ann Sutula 494 334 240 574 0 3 3 3 0 1 1 589 227 68 184 479 +15  Joan Synenberg 482 329 243 572 0 1 1 0 1 1 562 262 108 122 492 -110  Deborah M. Turner 553 328 279 607 0 2 2 1 0 1 5 543 277 111 229 617 -64  William F.B. Vodrey 582 324 216 540 0 0 0 1 0 1 5 543 277 111 229 617 -64  William F.B. Vodrey 582 324 216 540 0 0 0 1 0 1 5 543 277 111 229 617 -64	Shannon M. Gallagher	548	328	247	575	1	1	2	3	0	3	554	236	201	132	569	- 21
Ashley Kilbane 506 332 270 602 0 1 1 1 0 2 2 540 246 104 218 568 -62  David T. Matia 535 315 243 558 0 4 4 4 1 0 1 594 223 119 157 499 +36  Timothy McCormick 485 328 229 557 1 1 2 2 1 3 4 564 279 84 115 478 +7  Nancy R. McDonnell 411 311 212 523 0 2 2 2 0 0 0 489 219 101 125 445 -34  William T. McGinty 567 324 244 568 1 0 1 1 3 4 7 599 271 93 172 536 +31  Sherrie Miday 516 336 255 591 0 1 1 0 1 1 486 325 100 196 621 -105  John P. O'Donnell 471 329 270 599 1 5 6 0 2 2 2 595 212 76 187 475 -4  John J. Russo 355 321 232 553 0 3 3 3 0 0 0 499 226 80 103 409 -54  Joseph D. Russo 588 321 231 552 0 0 0 0 0 0 499 226 80 103 409 -54  Michael J. Russo 467 312 216 528 1 1 2 2 2 1 3 515 237 96 147 2480 -13  Nancy Margaret Russo 258 342 230 572 0 0 0 0 0 0 5 1 6 573 120 58 79 257 +1  Shirley Strickland Saffold 535 328 275 603 0 0 0 0 0 0 0 537 276 99 191 566 -31  Andrew J. Santoli 465 328 275 603 0 0 0 0 0 1 0 1 583 270 86 129 485 -20  Michael P. Shaughnessy 540 321 272 593 1 1 2 2 1 0 0 1 66 224 180 113 517 +23  Brendan J. Sheehan 98 109 87 196 0 0 0 0 0 1 1 1 149 77 27 41 145 -47  John D. Sutula 700 322 299 621 0 1 1 0 1 1 589 227 68 184 479 +15  Joan Synenberg 482 329 243 572 0 1 1 0 1 1 562 262 108 122 492 -10  Deborah M. Turner 553 328 279 607 0 2 2 2 1 0 1 567 242 144 209 595 -13  William F.B. Vodrey 582 324 218 540 0 0 0 0 1 0 1 527 242 144 209 595 -13	Daniel Gaul	493	322	276	598	0	2	2	0	0	0	518	232	132	209	573	- 80
David T. Matia 535 315 243 558 0 4 4 4 1 0 1 594 223 119 157 499 + 36  Timothy McCormick 485 328 229 557 1 1 2 2 1 3 4 564 279 84 115 478 +7  Nancy R. McDonnell 411 311 212 523 0 2 2 2 0 0 0 489 219 101 125 445 -34  William T. McGinty 567 324 244 568 1 0 1 3 3 4 7 599 271 93 172 536 +31  Sherrie Miday 516 336 255 591 0 1 1 0 1 1 486 325 100 196 621 -105  John P. O'Donnell 471 329 270 599 1 5 6 0 2 2 595 212 76 187 475 -4  John J. Russo 355 321 232 553 0 3 3 3 0 0 0 499 226 80 103 409 -54  Joseph D. Russo 568 321 231 552 0 0 0 0 0 0 1 1 4 494 279 117 230 626 -58  Michael J. Russo 467 312 216 528 1 1 2 2 2 1 3 515 237 96 147 480 -13  Nancy Margaret Russo 258 342 230 572 0 0 0 0 0 0 5 1 6 573 120 58 79 257 +1  Shirley Strickland Saffold 535 335 233 568 0 0 0 0 0 0 0 537 276 99 191 566 -31  Andrew J. Santoli 465 328 275 603 0 0 0 0 0 1 0 1 583 270 86 129 485 -20  Michael P. Shaughnessy 540 321 272 593 1 1 2 2 1 0 1 616 224 180 113 517 +23  Brendan J. Sheehan 98 109 87 196 0 0 0 0 0 1 1 1 1 499 77 27 41 145 -47  John D. Sutula 700 322 299 621 0 1 1 1 0 1 1 589 227 68 184 479 +15  Joan Synenberg 482 329 243 572 0 1 1 1 0 1 583 277 111 229 617 -64  William F.B. Vodrey 582 324 216 540 0 0 0 0 1 1 0 1 577 242 144 209 595 -13	Emily Hagan	491	335	234	569	0	3	3	0	3	3	566	213	102	179	494	- 3
Timothy McCormick 485 328 229 557 1 1 2 2 1 3 4 564 279 84 115 478 +7  Nancy R. McDonnell 411 311 212 523 0 2 2 2 0 0 0 0 489 219 101 125 445 -34  William T. McGinty 567 324 244 568 1 0 1 1 1 0 1 1 486 325 100 196 621 -105  Sherrie Miday 516 336 255 591 0 1 1 1 0 1 1 486 325 100 196 621 -105  John P. O'Donnell 471 329 270 599 1 5 6 0 2 2 5 595 212 76 187 475 -4  John J. Russo 355 321 232 553 0 3 3 3 0 0 0 499 226 80 103 409 -54  Joseph D. Russo 568 321 231 552 0 0 0 0 0 1 1 1 494 279 117 230 626 -58  Michael J. Russo 467 312 216 528 1 1 2 2 2 1 3 515 237 96 147 480 -13  Nancy Margaret Russo 258 342 230 572 0 0 0 0 0 1 1 4 494 279 177 230 626 -58  Michael P. Shaughnessy 540 321 272 593 1 1 2 2 1 0 1 583 270 86 129 485 -20  Michael P. Shaughnessy 540 321 272 593 1 1 2 2 1 0 1 616 224 180 113 517 +23  Brendan J. Sheehan 98 109 87 196 0 0 0 0 0 1 1 1 149 77 27 41 145 -47  John D. Sutula 700 322 299 621 0 1 1 1 0 1 1 562 262 108 123 290 745 -45  Kathleen Ann Sutula 494 334 240 574 0 3 3 3 0 1 0 1 563 277 111 229 617 -64  William F. B. Vodrey 582 324 216 540 0 0 0 0 1 1 0 1 563 277 111 229 617 -64  William F. B. Vodrey 582 324 216 540 0 0 0 0 1 1 0 1 577 242 144 209 595 -13	Ashley Kilbane	506	332	270	602	0	1	1	0	2	2	540	246	104	218	568	- 62
Nancy R. McDonnell 411 311 212 523 0 2 2 0 0 0 489 219 101 125 445 -34  William T. McGinty 567 324 244 568 1 0 1 3 4 7 569 271 93 172 536 +31  Sherrie Miday 516 336 255 591 0 1 1 1 0 1 1 486 325 100 196 621 -105  John P. O'Donnell 471 329 270 599 1 5 6 0 2 2 2 595 212 76 187 475 -4  John J. Russo 355 321 232 553 0 3 3 3 0 0 0 499 226 80 103 409 -54  Joseph D. Russo 568 321 231 552 0 0 0 0 0 1 1 1 494 279 117 230 626 -58  Michael J. Russo 467 312 216 528 1 1 2 2 2 1 3 515 237 96 147 480 -13  Nancy Margaret Russo 258 342 230 572 0 0 0 0 0 5 1 6 573 120 58 79 257 +1  Shirley Strickland Saffold 535 335 233 568 0 0 0 0 0 0 5 1 6 573 120 58 79 257 +1  Shirley Strickland Saffold 535 335 233 568 0 0 0 0 0 0 1 583 270 86 129 485 -20  Michael P. Shaughnessy 540 321 272 593 1 1 2 2 1 0 1 583 270 86 129 485 -20  Michael P. Shaughnessy 540 321 272 593 1 1 2 2 1 0 1 516 224 180 113 517 +23  Brendan J. Sheehan 98 109 87 196 0 0 0 0 0 1 1 1 583 270 86 129 485 -20  Michael P. Shaughnessy 482 329 243 572 0 1 1 1 1 2 2 5 576 332 123 290 745 -45  Kathleen Ann Sutula 494 334 240 574 0 3 3 3 0 1 1 1 589 227 68 184 479 +15  Joan Synenberg 482 329 243 572 0 1 1 1 0 1 562 262 108 122 492 -10  Deborah M. Turner 553 328 279 607 0 2 2 2 1 0 1 5 57 242 144 209 595 -13	David T. Matia	535	315	243	558	0	4	4	1	0	1	594	223	119	157	499	+ 36
William T. McGinty 567 324 244 568 1 0 1 3 4 7 599 271 93 172 536 +31 Sherrie Miday 516 336 255 591 0 1 1 1 0 1 1 486 325 100 196 621 -105 John P. O'Donnell 471 329 270 599 1 5 6 0 2 2 595 212 76 187 475 -4 John J. Russo 355 321 232 553 0 3 3 3 0 0 0 0 499 226 80 103 409 -54 Joseph D. Russo 568 321 231 552 0 0 0 0 0 1 1 1 494 279 117 230 626 -58 Michael J. Russo 467 312 216 528 1 1 2 2 2 1 3 515 237 96 1147 480 -13 Nancy Margaret Russo 258 342 230 572 0 0 0 0 5 1 6 573 120 58 79 257 +1 Shirley Strickland Saffold 535 335 233 568 0 0 0 0 0 5 1 6 573 120 58 79 257 +1 Shirley Strickland Saffold 535 332 272 593 1 1 2 1 2 1 0 1 583 270 86 129 485 -20 Michael P. Shaughnessy 540 321 272 593 1 1 2 2 1 0 1 583 270 86 129 485 -20 Michael P. Shaughnessy 540 321 272 593 1 1 2 2 1 0 1 1 149 77 27 41 145 -47 John D. Sutula 700 322 299 621 0 1 1 1 1 1 1 1 1 1 1 1 1 1 1 1 1 1 1	Timothy McCormick	485	328	229	557	1	1	2	1	3	4	564	279	84	115	478	+ 7
Sherrie Miday 516 336 255 591 0 1 1 1 0 1 1 486 325 100 196 621 -105  John P. O'Donnell 471 329 270 599 1 5 6 0 2 2 595 212 76 187 475 -4  John J. Russo 355 321 232 553 0 3 3 3 0 0 0 499 226 80 103 409 -54  Joseph D. Russo 568 321 231 552 0 0 0 0 0 1 1 494 279 117 230 626 -58  Michael J. Russo 467 312 216 528 1 1 2 2 2 1 3 515 237 96 147 480 -13  Nancy Margaret Russo 258 342 230 572 0 0 0 0 5 1 6 573 120 58 79 257 +1  Shirley Strickland Saffold 535 335 233 568 0 0 0 0 0 0 5 37 276 99 191 566 -31  Andrew J. Santoli 465 328 275 603 0 0 0 0 1 0 1 583 270 86 129 485 -20  Michael P. Shaughnessy 540 321 272 593 1 1 2 1 0 1 616 224 180 113 517 +23  Brendan J. Sheehan 98 109 87 196 0 0 0 0 0 1 1 1 149 77 27 41 145 -47  John D. Sutula 700 322 299 621 0 1 1 1 1 1 2 576 332 123 290 745 -45  Kathleen Ann Sutula 494 334 240 574 0 3 3 3 0 1 1 589 227 68 184 479 +15  Joan Synenberg 482 329 243 572 0 1 1 1 0 1 562 262 108 122 492 -10  Deborah M. Turner 553 328 279 607 0 2 2 1 1 0 1 543 277 111 229 617 -64  William F.B. Vodrey 582 324 216 540 0 0 0 0 1 0 1 527 242 144 209 595 -13	Nancy R. McDonnell	411	311	212	523	0	2	2	0	0	0	489	219	101	125	445	- 34
John P. O'Donnell 471 329 270 599 1 5 6 0 2 2 595 212 76 187 475 -4  John J. Russo 355 321 232 553 0 3 3 3 0 0 0 0 499 226 80 103 409 -54  Joseph D. Russo 568 321 231 552 0 0 0 0 0 1 1 494 279 117 230 626 -58  Michael J. Russo 467 312 216 528 1 1 2 2 2 1 3 515 237 96 147 480 -13  Nancy Margaret Russo 258 342 230 572 0 0 0 0 5 1 6 573 120 58 79 257 +1  Shirley Strickland Saffold 535 335 233 568 0 0 0 0 0 5 1 6 573 120 58 79 257 +1  Shirley Strickland Saffold 535 335 233 568 0 0 0 0 0 0 5 37 276 99 191 566 -31  Andrew J. Santoli 465 328 275 603 0 0 0 1 0 1 583 270 86 129 485 -20  Michael P. Shaughnessy 540 321 272 593 1 1 2 1 0 1 616 224 180 113 517 +23  Brendan J. Sheehan 98 109 87 196 0 0 0 0 1 1 1 149 77 27 41 145 -47  John D. Sutula 700 322 299 621 0 1 1 1 1 1 2 576 332 123 290 745 -45  Kathleen Ann Sutula 494 334 240 574 0 3 3 3 0 1 1 562 262 108 122 492 -10  Deborah M. Turner 553 328 279 607 0 2 2 2 1 0 1 543 277 111 229 617 -64  William F.B. Vodrey 582 324 216 540 0 0 0 0 1 0 1 527 242 144 209 595 -13	William T. McGinty	567	324	244	568	1	0	1	3	4	7	599	271	93	172	536	+ 31
John J. Russo 355 321 232 553 0 3 3 0 0 0 499 226 80 103 409 -54  Joseph D. Russo 568 321 231 552 0 0 0 0 0 1 1 494 279 117 230 626 -58  Michael J. Russo 467 312 216 528 1 1 2 2 1 3 515 237 96 147 480 -13  Nancy Margaret Russo 258 342 230 572 0 0 0 0 5 1 6 573 120 58 79 257 +1  Shirley Strickland Saffold 535 335 233 568 0 0 0 0 0 5 1 6 573 120 58 79 257 +1  Shirley Strickland Saffold 465 328 275 603 0 0 0 0 1 0 1 583 270 86 129 485 -20  Michael P. Shaughnessy 540 321 272 593 1 1 2 2 1 0 1 616 224 180 113 517 +23  Brendan J. Sheehan 98 109 87 196 0 0 0 0 0 1 1 1 149 77 27 41 145 -47  John D. Sutula 700 322 299 621 0 1 1 1 1 1 2 576 332 123 290 745 -45  Kathleen Ann Sutula 494 334 240 574 0 3 3 3 0 1 1 589 227 68 184 479 +15  Joan Synenberg 482 329 243 572 0 1 1 1 0 1 562 262 108 122 492 -10  Deborah M. Turner 553 328 279 607 0 2 2 1 1 0 1 527 242 144 209 595 -13	Sherrie Miday	516	336	255	591	0	1	. 1	0	1	1	486	325	100	196	621	- 105
Joseph D. Russo 568 321 231 552 0 0 0 0 1 1 494 279 117 230 626 -58  Michael J. Russo 467 312 216 528 1 1 2 2 2 1 3 515 237 96 147 480 -13  Nancy Margaret Russo 258 342 230 572 0 0 0 0 5 1 6 573 120 58 79 257 +1  Shirley Strickland Saffold 535 335 233 568 0 0 0 0 0 5 1 6 573 276 99 191 566 -31  Andrew J. Santoli 465 328 275 603 0 0 0 1 0 1 583 270 86 129 485 -20  Michael P. Shaughnessy 540 321 272 593 1 1 2 1 0 1 616 224 180 113 517 +23  Brendan J. Sheehan 98 109 87 196 0 0 0 0 1 1 1 149 77 27 41 145 -47  John D. Sutula 700 322 299 621 0 1 1 1 1 1 2 576 332 123 290 745 -45  Kathleen Ann Sutula 494 334 240 574 0 3 3 3 0 1 1 589 227 68 184 479 +15  Joan Synenberg 482 329 243 572 0 1 1 0 1 562 262 108 122 492 -10  Deborah M. Turner 553 328 279 607 0 2 2 2 1 0 1 543 277 111 229 617 -64  William F.B. Vodrey 582 324 216 540 0 0 0 1 0 1 527 242 144 209 595 -13	John P. O'Donnell	471	329	270	599	1	5	6	0	2	2	595	212	76	187	475	- 4
Michael J. Russo 467 312 216 528 1 1 2 2 1 3 515 237 96 147 480 -13  Nancy Margaret Russo 258 342 230 572 0 0 0 0 5 1 6 573 120 58 79 257 +1  Shirley Strickland Saffold 535 335 233 568 0 0 0 0 0 0 5 37 276 99 191 566 -31  Andrew J. Santoli 465 328 275 603 0 0 0 1 0 1 583 270 86 129 485 -20  Michael P. Shaughnessy 540 321 272 593 1 1 2 1 0 1 616 224 180 113 517 +23  Brendan J. Sheehan 98 109 87 196 0 0 0 0 1 1 1 149 77 27 41 145 -47  John D. Sutula 700 322 299 621 0 1 1 1 1 1 2 576 332 123 290 745 -45  Kathleen Ann Sutula 494 334 240 574 0 3 3 0 1 1 589 227 68 184 479 +15  Joan Synenberg 482 329 243 572 0 1 1 0 1 562 262 108 122 492 -10  Deborah M. Turner 553 328 279 607 0 2 2 2 1 0 1 527 242 144 209 595 -13	John J. Russo	355	321	232	553	0	3	3	0	0	0	499	226	80	103	409	- 54
Nancy Margaret Russo 258 342 230 572 0 0 0 5 1 6 573 120 58 79 257 +1  Shirley Strickland Saffold 535 335 233 568 0 0 0 0 0 0 537 276 99 191 566 -31  Andrew J. Santoli 465 328 275 603 0 0 0 1 0 1 583 270 86 129 485 -20  Michael P. Shaughnessy 540 321 272 593 1 1 2 1 0 1 616 224 180 113 517 +23  Brendan J. Sheehan 98 109 87 196 0 0 0 0 1 1 1 149 77 27 41 145 -47  John D. Sutula 700 322 299 621 0 1 1 1 1 2 576 332 123 290 745 -45  Kathleen Ann Sutula 494 334 240 574 0 3 3 3 0 1 1 589 227 68 184 479 +15  Joan Synenberg 482 329 243 572 0 1 1 0 1 562 262 108 122 492 -10  Deborah M. Turner 553 328 279 607 0 2 2 1 0 1 543 277 111 229 617 -64  William F.B. Vodrey 582 324 216 540 0 0 0 0 1 0 1 527 242 144 209 595 -13	Joseph D. Russo	568	321	231	552	0	0	0	0	1	1	494	279	117	230	626	- 58
Shirley Strickland Saffold 535 335 233 568 0 0 0 0 0 0 537 276 99 191 566 -31  Andrew J. Santoli 465 328 275 603 0 0 0 1 0 1 583 270 86 129 485 -20  Michael P. Shaughnessy 540 321 272 593 1 1 2 1 0 1 616 224 180 113 517 +23  Brendan J. Sheehan 98 109 87 196 0 0 0 0 1 1 1 149 77 27 41 145 -47  John D. Sutula 700 322 299 621 0 1 1 1 1 2 576 332 123 290 745 -45  Kathleen Ann Sutula 494 334 240 574 0 3 3 0 1 1 589 227 68 184 479 +15  Joan Synenberg 482 329 243 572 0 1 1 0 1 562 262 108 122 492 -10  Deborah M. Turner 553 328 279 607 0 2 2 1 0 1 543 277 111 229 617 -64  William F.B. Vodrey 582 324 216 540 0 0 0 1 0 1 527 242 144 209 595 -13	Michael J. Russo	467	312	216	528	1	1	2	2	1	3	515	237	96	147	480	- 13
Andrew J. Santoli 465 328 275 603 0 0 0 1 0 1 583 270 86 129 485 - 20  Michael P. Shaughnessy 540 321 272 593 1 1 2 1 0 1 616 224 180 113 517 + 23  Brendan J. Sheehan 98 109 87 196 0 0 0 0 1 1 1 149 77 27 41 145 - 47  John D. Sutula 700 322 299 621 0 1 1 1 1 2 576 332 123 290 745 - 45  Kathleen Ann Sutula 494 334 240 574 0 3 3 3 0 1 1 589 227 68 184 479 + 15  Joan Synenberg 482 329 243 572 0 1 1 0 1 562 262 108 122 492 - 10  Deborah M. Turner 553 328 279 607 0 2 2 1 0 1 543 277 111 229 617 - 64  William F.B. Vodrey 582 324 216 540 0 0 0 0 1 0 1 527 242 144 209 595 - 13	Nancy Margaret Russo	258	342	230	572	0	0	0,	5	1	6	573	120	58	79	257	+ 1
Michael P. Shaughnessy 540 321 272 593 1 1 2 1 0 1 616 224 180 113 517 + 23  Brendan J. Sheehan 98 109 87 196 0 0 0 0 1 1 1 149 77 27 41 145 - 47  John D. Sutula 700 322 299 621 0 1 1 1 1 2 576 332 123 290 745 - 45  Kathleen Ann Sutula 494 334 240 574 0 3 3 0 1 1 589 227 68 184 479 + 15  Joan Synenberg 482 329 243 572 0 1 1 0 1 562 262 108 122 492 - 10  Deborah M. Turner 553 328 279 607 0 2 2 1 0 1 543 277 111 229 617 - 64  William F.B. Vodrey 582 324 216 540 0 0 0 0 1 0 1 527 242 144 209 595 - 13	Shirley Strickland Saffold	535	335	233	568	0	0	0	0	0	0	537	276	99	191	566	- 31
Brendan J. Sheehan 98 109 87 196 0 0 0 0 1 1 149 77 27 41 145 -47  John D. Sutula 700 322 299 621 0 1 1 1 1 2 576 332 123 290 745 -45  Kathleen Ann Sutula 494 334 240 574 0 3 3 0 1 1 589 227 68 184 479 +15  Joan Synenberg 482 329 243 572 0 1 1 0 1 562 262 108 122 492 -10  Deborah M. Turner 553 328 279 607 0 2 2 1 0 1 543 277 111 229 617 -64  William F.B. Vodrey 582 324 216 540 0 0 0 0 1 0 1 527 242 144 209 595 -13	Andrew J. Santoli	465	328	275	603	0	0	0	1	0	1	583	270	86	129	485	- 20
John D. Sutula       700       322       299       621       0       1       1       1       1       2       576       332       123       290       745       - 45         Kathleen Ann Sutula       494       334       240       574       0       3       3       0       1       1       589       227       68       184       479       + 15         Joan Synenberg       482       329       243       572       0       1       1       0       1       1       562       262       108       122       492       - 10         Deborah M. Turner       553       328       279       607       0       2       2       1       0       1       543       277       111       229       617       - 64         William F.B. Vodrey       582       324       216       540       0       0       0       0       1       0       1       527       242       144       209       595       - 13	Michael P. Shaughnessy	540	321	272	593	1	1	2	1	0	1	616	224	180	113	517	+ 23
Kathleen Ann Sutula 494 334 240 574 0 3 3 0 1 1 589 227 68 184 479 + 15  Joan Synenberg 482 329 243 572 0 1 1 0 1 562 262 108 122 492 - 10  Deborah M. Turner 553 328 279 607 0 2 2 1 0 1 543 277 111 229 617 - 64  William F.B. Vodrey 582 324 216 540 0 0 0 1 0 1 527 242 144 209 595 - 13	Brendan J. Sheehan	98	109	87	196	0	0	0	0	1	1	149	77	27	41	145	- 47
Joan Synenberg     482     329     243     572     0     1     1     0     1     1     562     262     108     122     492     -10       Deborah M. Turner     553     328     279     607     0     2     2     1     0     1     543     277     111     229     617     -64       William F.B. Vodrey     582     324     216     540     0     0     0     1     0     1     527     242     144     209     595     -13       TOTALS     16752     8275     13     67     41     18436     3440     17436	John D. Sutula	700	322	299	621	0	1	1	1	1	2	576	332	123	290	745	- 45
Deborah M. Turner 553 328 279 607 0 2 2 1 0 1 543 277 111 229 617 - 64  William F.B. Vodrey 582 324 216 540 0 0 0 1 0 1 527 242 144 209 595 - 13  TOTALS 16752 8275 13 - 67 41 18436 3440 17436	Kathleen Ann Sutula	494	334	240	574	0	3	3	0	1	1	589	227	68	184	479	+ 15
William F.B. Vodrey 582 324 216 540 0 0 0 1 0 1 527 242 144 209 595 -13  TOTALS 16752 8275 13 7. 67 41 18436 3440 17436	Joan Synenberg	482	329	243	572	0	1	1	0	1	1	562	262	108	122	492	- 10
TOTALS 16752 8275 13 67 41 18436 3440 17436	Deborah M. Turner	553	328	279	607	0	2	2	1	0	1	543	277	111	229	617	- 64
	William F.B. Vodrey	582	324	216	540	0	0	0	1	0	1	527	242	144	209	595	- 13
	TOTALS	16752	10845	8275	19120	13	54	67	34	41	75	18436	8349	3440	5647	17436	- 684

# Corrections/Adjustments