

# Statistics Report September 2021

Brendan J. Sheehan Administrative and Presiding Judge

### **TABLE OF CONTENTS**

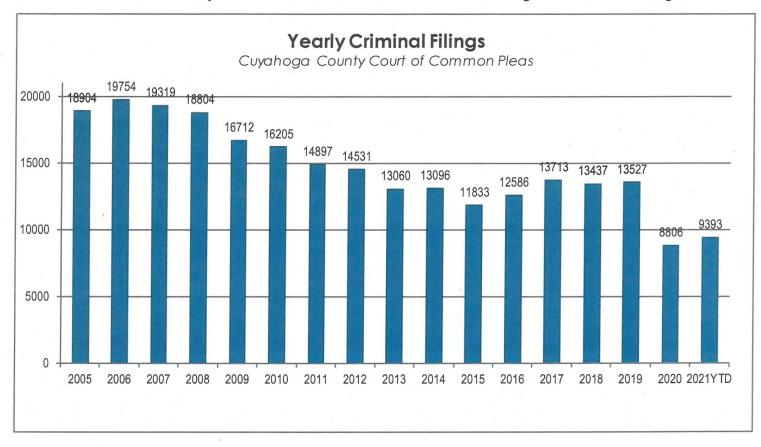
#### **Criminal Statistics**

Newly Filed, Re-Activated and Transferred in Cases	4
Yearly Criminal Terminations	5
Pending Criminal Cases End of Period	6
Clearance Rate	7
Arrest to Disposition Timeline	8
Average Arrest to Disposition Timeline (Jail Cases)	9
Average Arrest to Disposition Timeline (Non-Jail Cases)	10
Average Arrest to Disposition Timeline (Jail and Non-Jail Cases)	
Yearly Average Arrest to Disposition Timeline	12
Indictments and Informations Filed With the Clerk of Courts	13
Bail Case Arraignment Activity	14
Overall Arraignment Statistics	15
Foreclosure Statistics	
Total Pending Judicial Foreclosure Cases Referred to Magistrates	17
Total Pending Tax Lien & Certificate Cases Referred to Magistrates	
Percentage of Pending Judicial Foreclosure Cases By Filing Year	
Judicial Foreclosure Clearance Rate Year 2021	20
Avg. Number of Days to Disp. (Excl. Bank. Stays & Tax Lien & Tax Cert.)	21
Avg. Number of Days to Disp. (Excl. Bank. Stays & Incl. Tax Lien & Tax Cert.)	
Total New Judicial Foreclosure Filings	23
New Marsh of Lien/Quiet Title/Partition Case Filings for Years 2005 – 2021 YTD	24
New Marsh of Lien/Quiet Title/Partition Case Filings by month for 2021 YTD	24
New Tax Lien & Certificate Filings for Years 2005 – 2021 YTD	25
New Tax Lien & Certificate Filings by Month for Year 2021 YTD	25
Total New Judicial Foreclosure Filings Years 2005 – 2021 YTD	26
Total New Judicial Foreclosure Filings by Month for Year 2021 YTD	26
Magistrate's Monthly Reports	27
Report CMSR1062 - Judicial Foreclosure Statistics by Judge	35
Monthly Summary	41
Year to Date Summary	43
Corrections/Adjustments	45

# Criminal Case Statistics

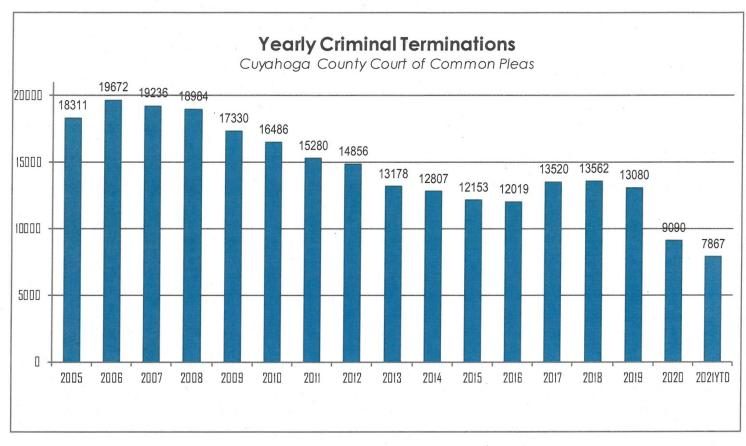
#### Newly Filed, Re-Activated and Transferred in Cases

The following chart is a representation of all filed cases in Cuyahoga County Court of Common Pleas from 2005 – September 2021. Newly filed cases are defined as having been arraigned and assigned to a Judge. Re-activated cases are defined as cases where a defendant was unavailable for trial and has now become ready to proceed. Transferred cases are defined as cases moved from one judge's docket to another. This could be due to re-assignment to a Mental Health Judge or after additional information indicates that by Court rule, the case should have been assigned to another Judge.



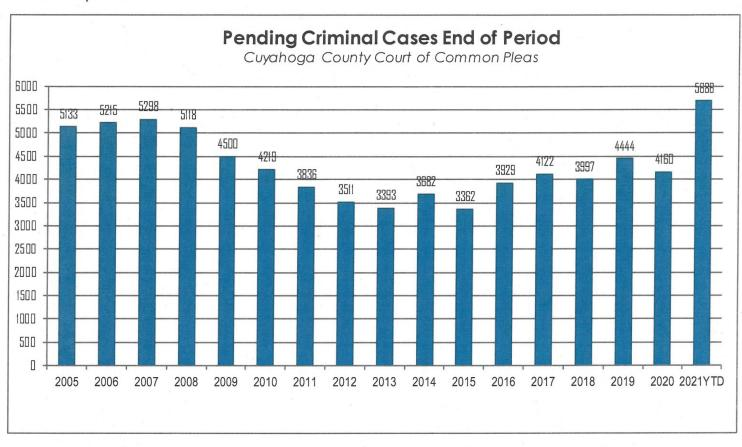
#### **Yearly Criminal Terminations**

The following chart represents cases that have been terminated by the court from 2005 – September 2021. These cases have been terminated either by trial; plea, dismissal or a defendant is unavailable for trial or sentencing.



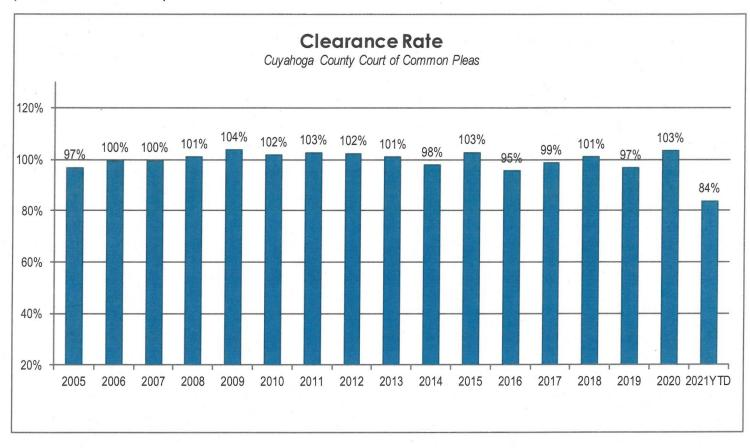
#### Pending Criminal Cases End of Period

The following chart represents the total number of cases pending at the end of the reporting period from 2005 – September 2021. Pending criminal cases at the end of the period is determined by adding the total number of pending cases at the beginning of the reporting period, and all newly filed, re-activated and transferred in cases. The total number of cases terminated in the period is subtracted from the sum total pending at the beginning of the period to give the value pending at the end of the period.



#### Clearance Rate

The Clearance Rate is the total number of outgoing cases as a percentage of the number of incoming cases. Clearance rate measures whether the court is keeping up with its incoming caseload. If cases are not disposed in a timely manner, a backlog of cases awaiting disposition will grow. A Clearance Rate of 100% indicates that at least as many cases have been filed, reopened, or reactivated in a period have been disposed.



#### Arrest to Disposition Timeline

Arrest to disposition timeline is a method to measure how felony cases flow through the Cuyahoga County Criminal Justice System. By capturing how long a case takes to move from stage to stage, we can examine where problems may exist and where potential improvements in case processing can be made.

The source data was extracted from the Cuyahoga County Court of Common Pleas Case Management System. The overall population of sample data was based on cases terminated in a given month excluding cases that have gone through diversion programs. A case is defined as a defendant and all charges involved in a single incident. The period for the extracted data is from September 2021.

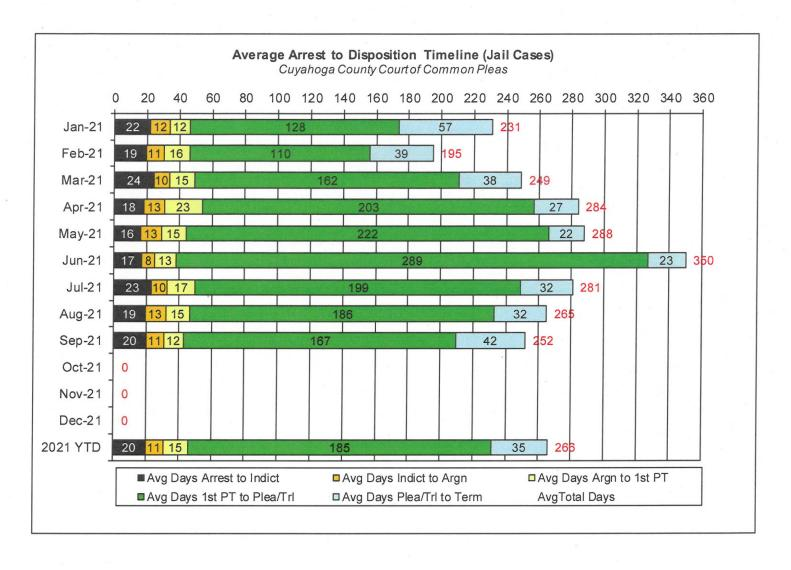
The stages examined were:

Arrest to Indictment
Indictment to Arraignment
Arraignment to 1st Pre-Trial
1st Pre-Trial to Plea/Trial
Plea/Trial to Termination

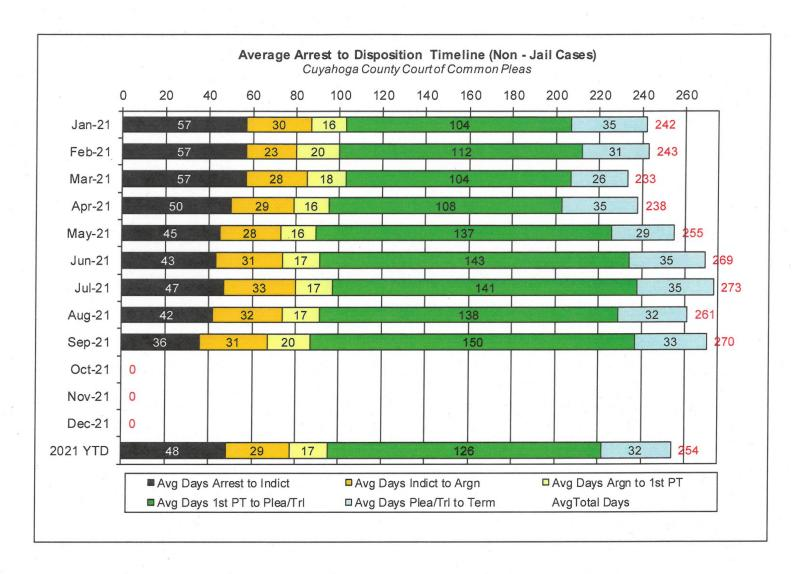
Due to the fact that each case may or may not have all of the stage date elements, a method to arrive at stage averages was applied. For a case to be included in the average for a stage there would need to be both dates for the given stage. A case would be included in the Arrest to Indictment stage if both arrest date and indictment date were available. This method was applied to each of the five stages. Next we calculated the total number of cases that met the date criteria for each of the ranges and also the total number of days between each date. To arrive at an average, the total number of days for each case in each range was calculated and divided by the total number of cases that met the date criteria. If a case had a time period or periods where the defendant was capiased or referred to the Psych Clinic, that amount of time was subtracted from the appropriate range. For re-indicted cases, the original arrest date is used.

The following three charts are for Jail, Non-Jail and combined Jail and Non-Jail cases. Jail and Non-Jail cases are defined by the posting of bond prior to plea or trial.

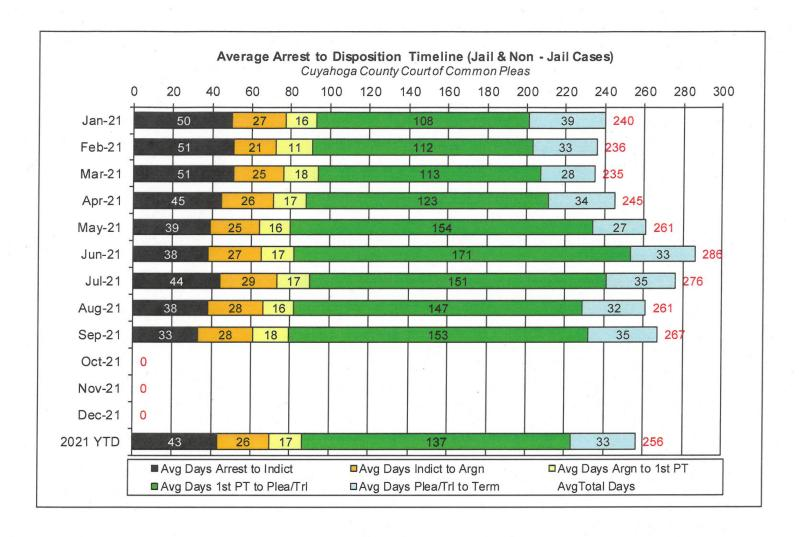
#### Average Arrest to Disposition Timeline (Jail Cases)



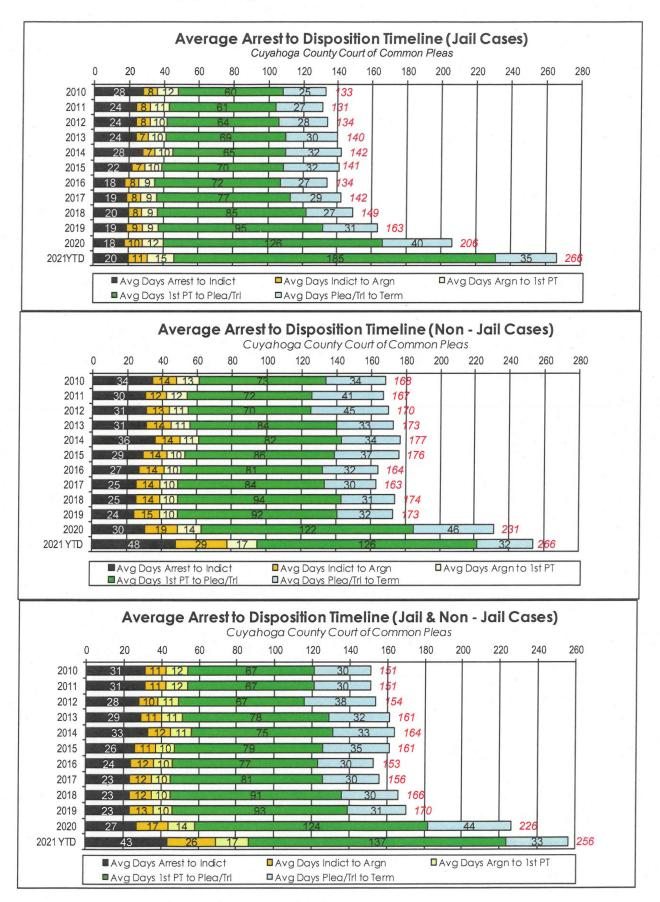
#### Average Arrest to Disposition Timeline (Non-Jail Cases)



#### Average Arrest to Disposition Timeline (Jail and Non-Jail Cases)

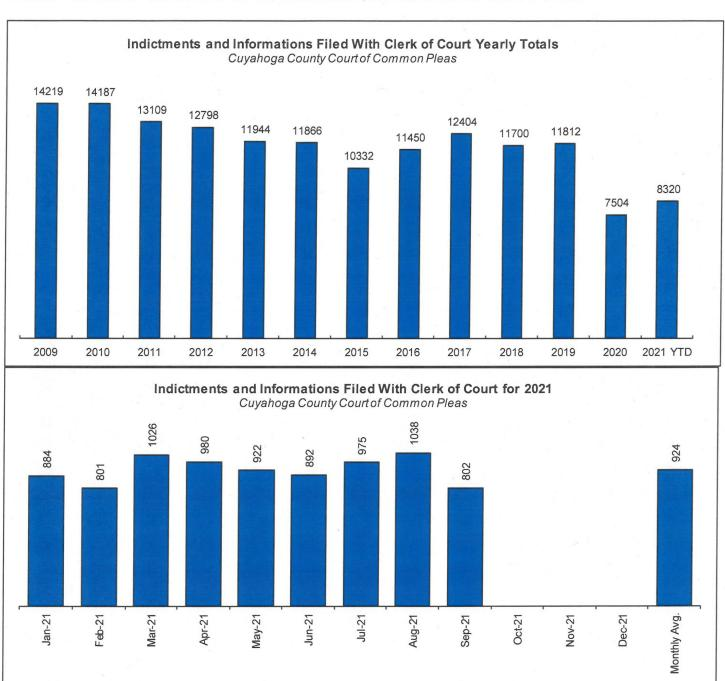


#### Yearly Average Arrest to Disposition Timeline



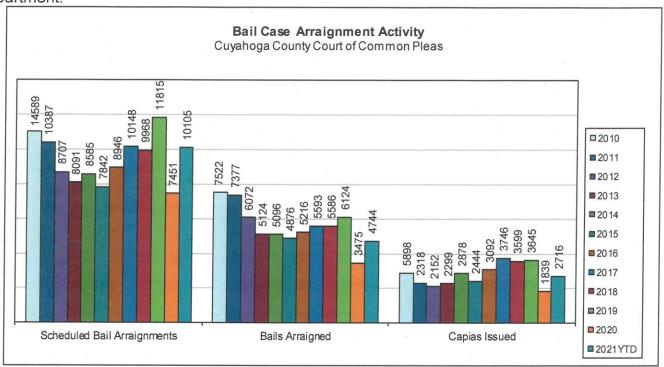
#### Indictments and Informations Filed With the Clerk of Courts

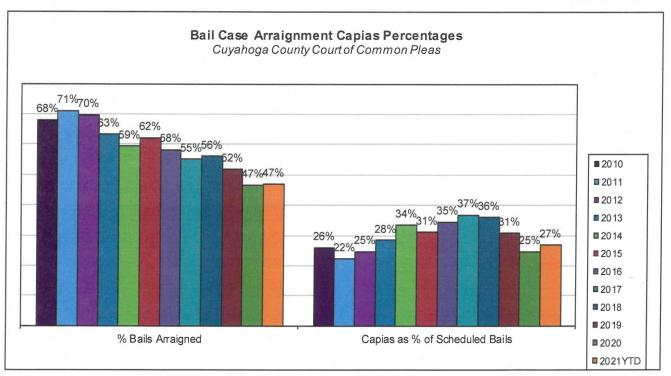
The following charts are reflective of Indictments and Informations filed with the Criminal Clerk of Courts from 2000. The source for this information was the Criminal Clerk's Office.



#### Bail Case Arraignment Activity

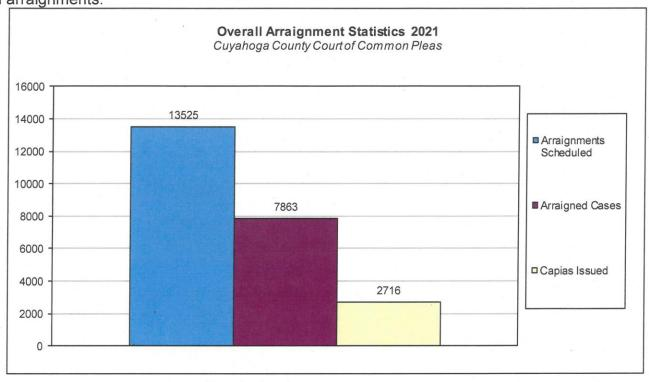
The following charts are reflective of arraignment activity where the defendant was not incarcerated at the time of arraignment. The source for this information was the Criminal Records Department.

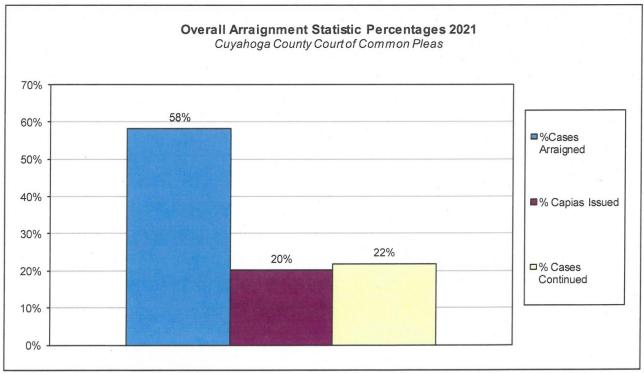




#### **Overall Arraignment Statistics**

The arraignment statistics were provided by the Criminal Records Department. They are provided to give a representation of arraignment activity in the Court in 2021. These statistics include jail and non – jail arraignments.



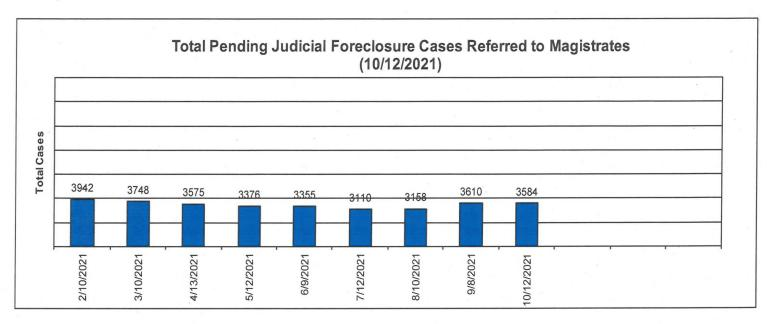


# Judicial Foreclosure Statistics

<sup>&</sup>lt;sup>1</sup> For clarification purposes, Foreclosure cases in this report are identified as Judicial Foreclosure filings (filing codes 1460 (Foreclosure Marsh. Of Lien), 1465(Tax Lien), 1466 (Tax Certificate), 1470 (Quiet Title), and 1480 (Partition)). These cases are different from Board of Revision Foreclosures, which are not reported here.

### Total Pending Judicial Foreclosure Cases Referred to Magistrates

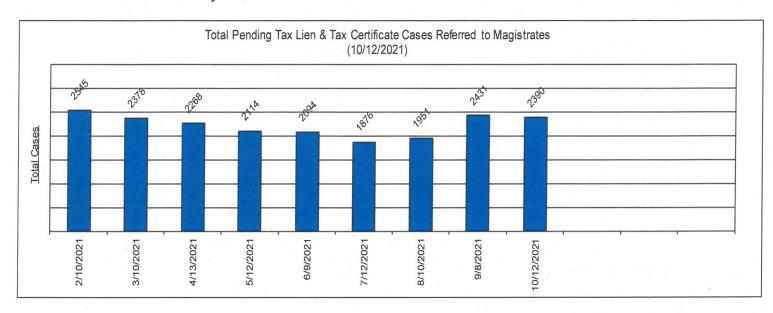
The following chart is a display of the total number of pending Judicial Foreclosure cases referred to the Magistrates on specific dates. The table below shows the number of these cases pending from each year since 2005.



	As of:	2/10/2021	3/10/2021	4/13/2021	5/12/2021	6/9/2021	7/12/2021	8/10/2021	9/8/2021	10/12/2021		
Year		-										
2011		0	0	0	0	0	0	0	0	0		
2012		1	1	1	1	1	1	1	1	1		
2013		2	2	2	1	1	1	1	1	1		
2014		3	4	4	4	4	4	4	4	4		
2015		6	6	7	7	6	6	6	6	. 5		j=
2016		10	9	8	8	9	8	8	7	7		
2017		16	15	15	13	12	11	12	11	11		
2018		60	58	50	47	44	41	43	36	30		
2019		721	631	577	514	483	425	385	350	312		
2020		2911	2660	2342	2021	1824	1496	1240	1073	865		
2021		212	362	569	760	971	1117	1458	2121	2348		
Total		3942	3748	3575	3376	3355	3110	3158	3610	3584	11	

# Total Pending Tax Lien & Certificate Cases Referred to Magistrates

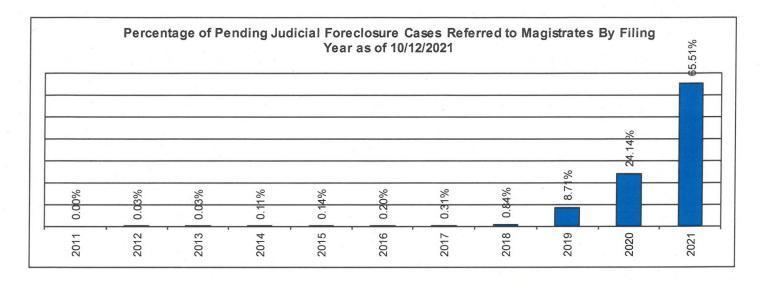
The following chart is a display of the number of pending tax Judicial Foreclosure cases referred to the Magistrates on specific dates. The table below shows the number of pending tax Judicial Foreclosure cases in each year since 2005.



	As of:	2/10/2021	3/10/2021	4/13/2021	5/12/2021	6/9/2021	7/12/2021	8/10/2021	9/8/2021	10/12/2021		
Year												
2010		1	1	1	1	1	1	1	1	1		
2011		0	0	0	0	0	0	0	0	0		
2012		1	1	1	1	1	1	1	1	1		
2013		2	2	2	1	1	1	1	1	1		
2014		0	1	1	1	1	1	1	1	1		
2015		5	5	6	6	5	5	7	7	5		
2016		3	3	3	3	4	2	2	2	2		
2017		2	2	2	1	1	1	1	0	0		
2018		16	13	9	9	8	6	7	7	6		
2019		249	183	157	131	122	94	76	70	55	*	
2020		2183	2007	1784	1533	1373	1083	872	748	585		
2021		83	160	302	427	577	681	982	1593	1733		
Total		2545	2378	2268	2114	2094	1876	1951	2431	2390		

#### Percentage of Pending Judicial Foreclosure Cases By Filing Year

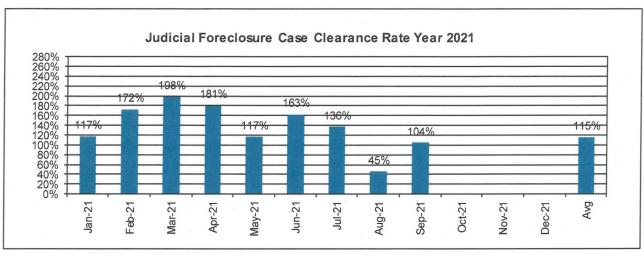
The following chart is a representation of the total number of pending Judicial Foreclosure cases by filing year expressed as a percentage on a specific date. The table below is the supporting data for this chart.

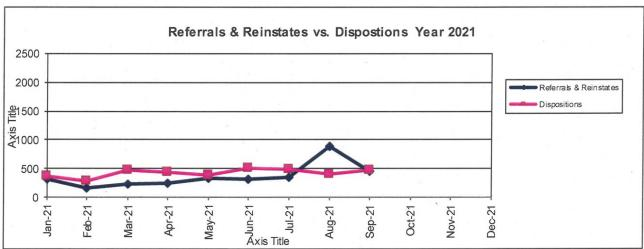


			War and the same a
	As of:	10/12/2021	% of Total
Year			
2011	-	0	0.00%
2012		1	0.03%
2013		1	0.03%
2014	15	4	0.11%
2015		5	0.14%
2016		7	0.20%
2017		11	0.31%
2018		30	0.84%
2019	2	312	8.71%
2020		865	24.14%
2021		2348	65.51%
Total		3584	100.00%

#### Judicial Foreclosure Clearance Rate Year 2021

The Clearance Rate is the number of outgoing cases as a percentage of the number of incoming cases. Clearance rate measures whether the court is keeping up with its incoming caseload. If cases are not disposed in a timely manner, a backlog of cases awaiting disposition will grow. A Clearance Rate of 100% indicates that at least as many cases as have been filed, reopened, or reactivated in a period have been disposed.

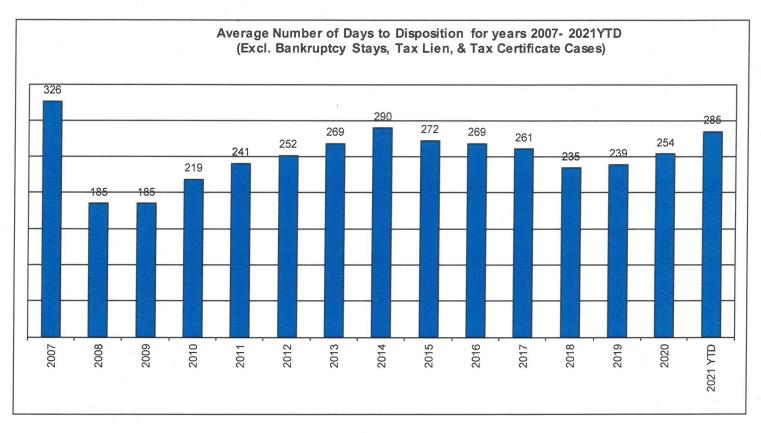


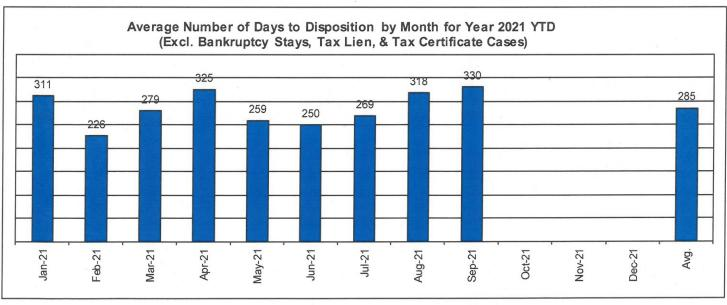


	Referrals &		Clearance
10	Reinstates	Dispositions	Rate
Jan-21	316	371	117%
Feb-21	167	288	172%
Mar-21	234	463	198%
Apr-21	243	439	181%
May-21	326	380	117%
Jun-21	310	504	163%
Jul-21	359	490	136%
Aug-21	887	400	45%
Sep-21	456	474	104%
Oct-21			175
Nov-21			
Dec-21			
Avg	366	423	115%
Total	3298	3809	

#### Avg. Number of Days to Disp. (Excl. Bank. Stays & Tax Lien & Tax Cert.)

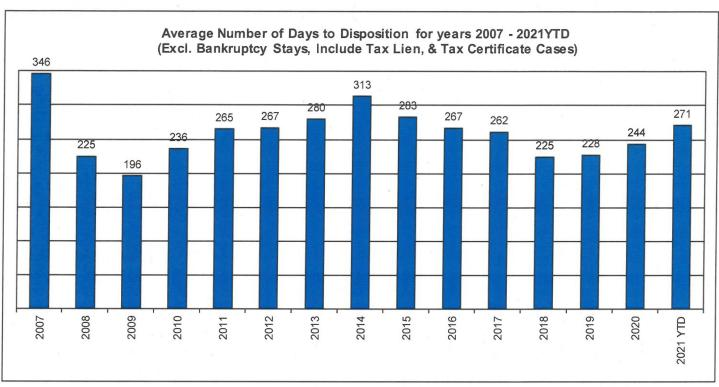
The average number of days to disposition is the number of days from filing to a final disposition entry being filed with the Clerk of Court. The data sample is based on all judicial foreclosure cases terminated by decree or dismissal (cases terminated by bankruptcy are not included) in a month. Each case is examined to determine the number of days between filing and termination with the periods that a case may have been in bankruptcy subtracted. Adding the total days of all of the cases minus bankruptcy periods and dividing by the total number of cases calculates the average. In the following chart, tax judicial foreclosure cases are excluded.

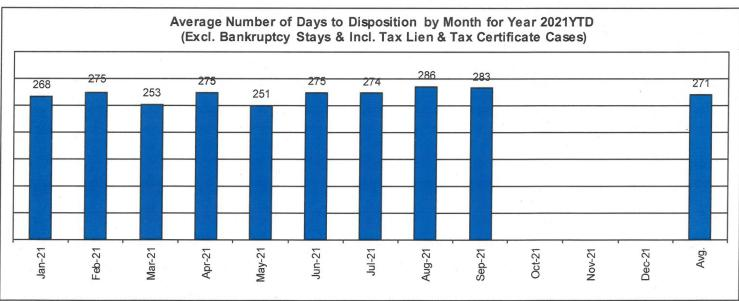




#### Avg. Number of Days to Disp. (Excl. Bank. Stays & Incl. Tax Lien & Tax Cert.)

The average number of days to disposition is the number of days from filing to a final disposition entry being filed with the Clerk of Court. The data sample is based on all Judicial Foreclosure cases terminated by decree or dismissal (cases terminated by bankruptcy are not included) in a month. Each case is examined to determine the number of days between filing and termination with the periods that a case may have been in bankruptcy subtracted. Adding the total days of all of the cases minus bankruptcy periods and dividing by the total number of cases calculates the average. In the following chart, all types of Judicial Foreclosure cases are included.

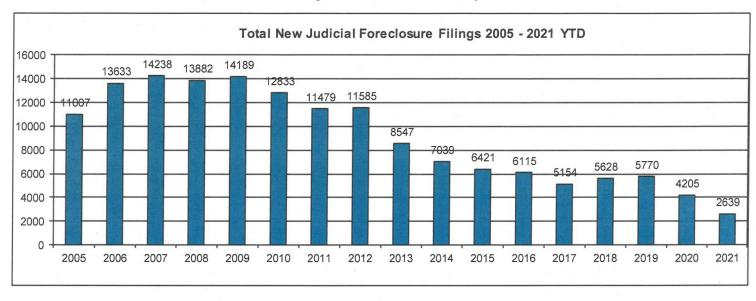




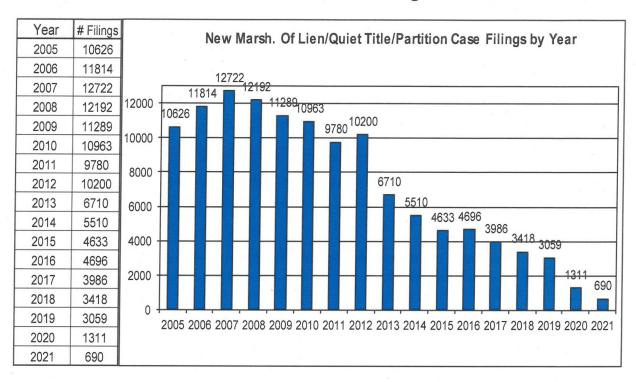
#### Total New Judicial Foreclosure Filings

The following charts are provided as a historical view of new judicial foreclosure filings.

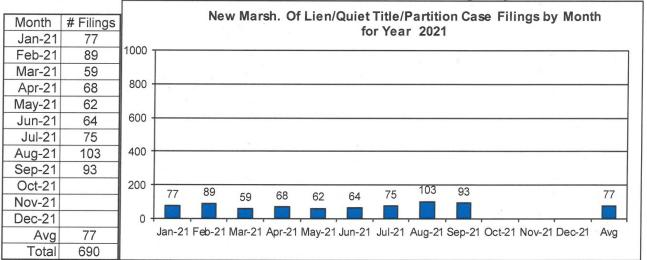
- 1. Total New Judicial Foreclosure Filings from 2000 2021 by year
- 2. Total New Marsh of Lien/Quiet Title/Partition Filings from 2005 2021 by month
- 3. Total New Tax Lien & Tax Certificate Filings for 2005 2021 by month
- 4. Total New Judicial Foreclosure Filings from 2005 2021 by month



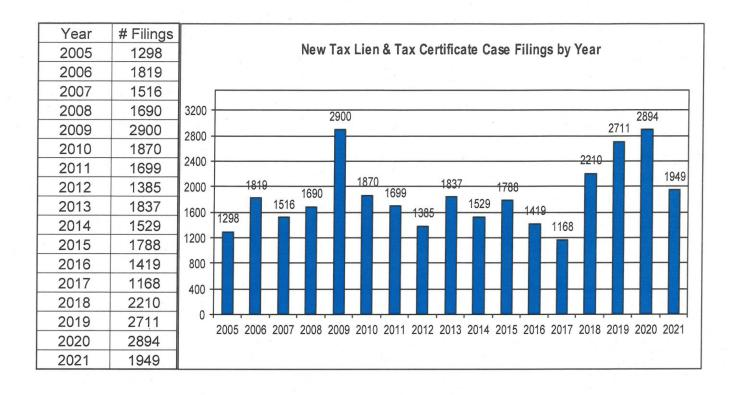
#### New Marsh of Lien/Quiet Title/Partition Case Filings for Years 2005 - 2021 YTD



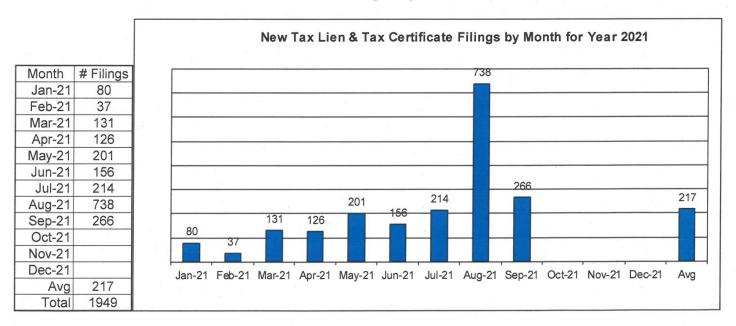
### New Marsh of Lien/Quiet Title/Partition Case Filings by month for 2021 YTD



#### New Tax Lien & Certificate Filings for Years 2005 – 2021 YTD

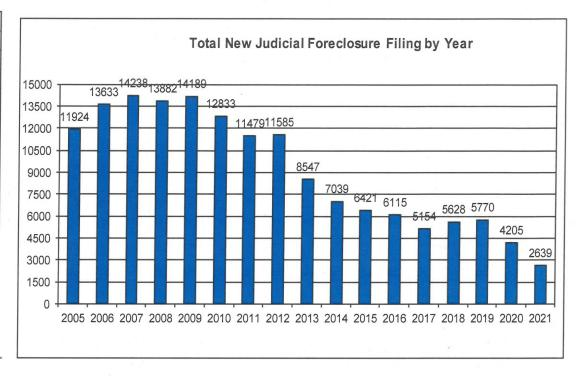


#### New Tax Lien & Certificate Filings by Month for Year 2021 YTD

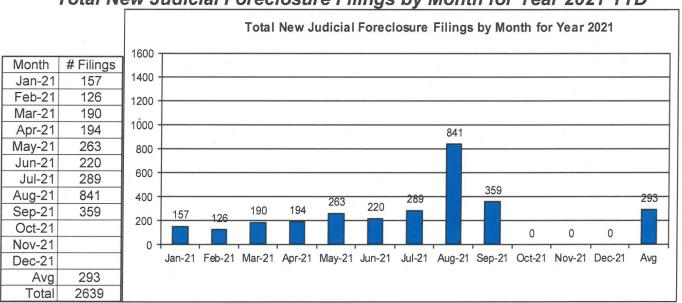


#### Total New Judicial Foreclosure Filings Years 2005 – 2021 YTD

Year	# Filings				
2005	11924				
2006	13633				
2007	14238				
2008	13882				
2009	14189				
2010	12833				
2011	11479				
2012	11585				
2013	8547				
2014	7039				
2015	6421				
2016	6115				
2017	5154				
2018	5628				
2019	5770				
2020	4205				
2021YTD	2639				



Total New Judicial Foreclosure Filings by Month for Year 2021 YTD



#### Magistrate's Monthly Reports

The Magistrates' Monthly Report consists of 5 reports. Below is a description of each.

#### Magistrate's Monthly Supplemental Journal Entry Report (R415)

Retrieves total number of supplemental entries and Decrees of Confirmation of Sheriff's sale created during a specific period. A supplemental entry is any journal created by a magistrate, which does not close out a case. For example, any magistrate's order (MG) setting a hearing, any journal entry (JE) ruling on a motion, journals confirming Sheriff's sales, etc.).

#### Magistrate's Full Disposition Count by Magistrate Report (R413)

Retrieves total number of cases disposed of during a specific period. The dispositions are grouped by Magistrate and then broken down by the type of disposition (i. e. Default, Dismissed with Prejudice, Dismissed without Prejudice, etc.) This report can be printed three different ways. Including tax cases (Full Dispositions), excluding tax cases (Non-Tax Dispositions), and Tax cases only (Tax Dispositions).

#### Magistrate's Monthly Cases Referred/Reinstated Report (R418)

Retrieves newly filed cases referred to the Magistrates Dept. and cases previously disposed by the Magistrates Dept. that are reinstated and re-referred to the magistrates. The cases are separated by Tax (filing code 1465; Tax Judicial Foreclosure & 1466; Tax Certificate Judicial Foreclosure) and Non-Tax (1460; Judicial Foreclosure Marsh. Of Lien, 1480; Partition, 1470; Quiet Title, misc. (i. e. 1391; Contract Other, etc.).

#### Magistrate's Monthly Hearing Totals Report (R3146)

Retrieves total number of hearings held during one month. The hearings are grouped by Magistrate and then broken down by what type hearing was held (i. e. Default, Pretrial, etc.).

#### Magistrate's Monthly Case Load Report (R3147)

Retrieves individual caseload totals for individual magistrates during a specific period. The cases are grouped by magistrate and then broken down by case type (i. e. tax judicial foreclosure, tax certificate judicial foreclosure and non-tax judicial foreclosure).

DATE: 10/12/2021 TIME: 8:43 AM OFFICE OF THE MAGISTRATES
MAGISTRATE'S MONTHLY SUPPLEMENTALS BY CASE
REPORTING PERIOD: SEPTEMBER 2021

PAGE: 1 CMSR415D

SUPPLEMENTALS	
AUGUSTYN	173
BAKER	0
BUCHA	262
DAY	247
DYKE	148
GONZALEZ	0
GOZELANCZYK	273
HEGYES	127
HIPPLEY	0
JACKSON	251
JACKSON	160
KLEIN	110
LUCAS	158
LUNSFORD	198
WEISS	0
UNACCOUNTED FOR	0
TOTAL	2107
TOTAL	2107
CONFIRMATIONS	
TOTAL	1

#### OFFICE OF THE MAGISTRATES

# Full Disposition Count by Magistrate REPORTING PERIOD: FROM 09/01/2021 TO 09/30/2021

REPORTING PERIOD:

Decrees **Defaults** Other Court Trial Dismissals

Bankruptcy

Ref. Vacated

**Grand Total** 

336 79 243

14 134

4

0

474

PAGE: 1 CMSR413

MagID	Dispose Type	Tax Cert.	Tax Treas.	Total
KCA	Davile	0	0	
	Bank Def	0	0	
	Dism	0	2	1
	Ref. Vacate	Ö	0	•
	<b>Court Trial</b>	0	0	
	Other	1	12	1
MAG'S T	OTAL	1	14	2
SMB	Bank	0	0	
	Def	3	0	
	Dism	1	2	
	Ref. Vacate	0	0	
	Court Trial	0	0	1
MAG'S T	Other	0 4	16 <b>18</b>	1 3
MAGSI	<u>OTAL</u>	*	16	3
CD				
	Bank	0	0	
	Def	2	5	10
	Dism Ref. Vacate	0	0	12
	Court Trial	0	0	(
	Other	1	22	25
MAG'S T	OTAL	4	27	48
JTD	•	(F)	Fi.	
OID	Bank	0	0	(
	Def	3	0	8
	Dism	3	2	15
	Ref. Vacate	0	0	(
	Court Trial Other	0	0 16	24
MAG'S T		7	18	47
BSG	Danis	0	0	(
	Bank Def	0 1	0	(
	Dism	0	1	15
	Ref. Vacate	0	0	(
	Court Trial	0	0	0
3.5.1. CHO PT	Other	0	20	24
MAG'S T	<u>UIAL</u>	1	21	44
DKH				
	Bank	0	0	0
	Def	2	0	10
	Dism Ref. Vacate	0	0	2
	Court Trial	0	0	0
	Other	1	28	30
MAG'S TO	OTAL	3	28	42
ARJ				
	Bank	0	0	0
	Def	7	0	12
	Dism	0	5	13
	Ref. Vacate	0	0	0
	Court Trial	0	0 9	0 11
MAG'S TO	Other OTAL	7	14	36
JLJ	Pauls			1
JLJ	Bank Def	0 7	0	1 8

DATE: 10/12/2021

TIME: 8:44 AM

F	R	)	

OFFICE OF THE MAGISTRATES

Full Disposition Count by Magistrate REPORTING PERIOD: FROM 09/01/2021 TO 09/30/2021

PAGE: 2 CMSR413

MagID	Dispose Type	Tax Cert.	Tax Treas.	Total
	Ref. Vacate	0	0	0
	Court Trial	0	0	1
	Other	0	19	21
MAG'S	TOTAL	8	21	<u>39</u>
MK				
IVIK	Bank	0	0	0
	Def	2	0	6
	Dism	2	0	24
	Ref. Vacate	0	0	0
	Court Trial	0	0	4
	Other	0	14	16
MAG'S T		4	14	<u>50</u>
PL				
	Bank	0	0	0
	Def	2	0	7
	Dism	1	0	9
	Ref. Vacate	0	0	0
	Court Trial	0	0	3
	Other	1	20	23
MAG'S T	OTAL	4	20	<u>42</u>
GL	5			
02	Bank	0	1	2
	Def	3	Ô	7
	Dism	2	4	16
	Ref. Vacate	0	0	0
	<b>Court Trial</b>	0	0	3
	Other	0	35	38
MAG'S T	OTAL	5	40	66
	<del></del>			

DATE: 10/12/2021

TIME: 8:44 AM

**DATE:** 10/12/2021 **TIME:** 08:44 AM

OFFICE OF THE MAGISTRATES
MAGISTRATE'S MONTHLY REF/REIN CASES
FROM 09/01/2021 TO 09/30/2021

CMSR418

MAGISTRATE			NEW REFE	RRALS		REINSTA	ATED		
	50	Tax Treas.	Tax Cert.	Non-Tax	Total	Tax Treas.	Tax Cert.	Non-Tax	Total
AUGUSTYN/KEVIN/C		13	2	9	24	1	0	1	2
BUCHA/STEPHEN/M		9	1	15	25	0	0	2	2
DAY/CHRISTOPHER/		20	6	19	45	0	0	0	0
DYKE/JOHN/T		24	5	18	47	0	0	0	0
GOZELANCZYK/BRIAN/S		26	2	18	46	0	0	0	0
HEGYES/DEAN/K		24	5	17	46	0	0	0	0
JACKSON/AMY/R		28	3	15	46	0	0	3	3
JACKSON/JIM/L		25	9	10	44	.0	0	1	1
KLEIN/MONICA/		21	3	10	34	0	0	1	1
LUCAS/PAUL/		28	2	15	45	0	0	0	0
LUNSFORD/GINA/		24	6	15	45	0	0	0	0
TOTAL		242	44	161	447	1	0	8	9
COMPINED TOTAL	150								

**COMBINED TOTAL** 

456

#### OFFICE OF THE MAGISTRATES MAG MONTHLY HEARING TOTALS Reporting Period: September 2021

DATE: 10/12/2021 TIME: 08:44 AM PAGE: 1 CMSR3146

		Monthly Hearing Total 530
AUGUSTYN		
Default Hearings	0	
Tax Hearings	0	
Pretrials	50	
TOTAL:	50	
BUCHA		
Default Hearings	0	
Tax Hearings	0	
Pretrials	58	
TOTAL:	58	
DAY		
Default Hearings	0	
Tax Hearings	0	
Pretrials	32	
TOTAL:	32	
DYKE		
Default Hearings	3	
Tax Hearings	2	
Pretrials	31	
TOTAL:	36	
GOZELANCZYK		
Default Hearings	0	
Tax Hearings	0	
Pretrials	72	
TOTAL:	72	
HEGYES		
Default Hearings	0	
Tax Hearings	0	
Pretrials	40	
TOTAL:	40	
JACKSON		
Default Hearings	0	
Tax Hearings	0	
Pretrials	51	
TOTAL:	51	
JACKSON		
Default Hearings	0	
Tax Hearings	0	
Pretrials	65	
TOTAL:	65	
KLEIN		
Default Hearings	0	
Tax Hearings	0	
Pretrials	27	
TOTAL:	27	
LUCAS		
Default Hearings	0	
Tax Hearings	0	
D 1	4.5	

46

Pretrials

DATE: 10/12/2021 TIME: 08:44 AM OFFICE OF THE MAGISTRATES MAG MONTHLY HEARING TOTALS Reporting Period: September 2021

PAGE: 2 CMSR3146

TOTAL:	46
LUNSFORD	
Default Hearings	0
Tax Hearings	0
Pretrials	53
TOTAL:	53

DATE: 10/12/2021 TIME: 8:45 AM Office of the Magistrates Magistrate's Monthly Case Load MONTH: SEPTEMBER 2021 PAGE: 1 CMSR3147

Magistrate Name	e I	Non Tax Total	8	Tax Cert.	,	Tax Treas.	Total Tax	<b>Total Cases</b>
AUGUSTYN		58		11		131	142	200
BUCHA		87		8		120	128	215
DAY		99		20		120	140	239
DYKE		56		16		134	150	206
GOZELANCZYK		156		23		223	246	402
HEGYES		133		24		217	241	374
JACKSON		137		31		222	253	390
JACKSON		129		27		219	246	375
KLEIN		76		20		161	181	257
LUCAS		177		28		368	396	573
LUNSFORD		115		22		164	186	301
WEISS		0		0		. 1	1	1
	-							
	Non Tax Total:	1223	Cert.Tax Total:	230	Tax Treas. Total:	2080	Total Tax: 2310 Total	Cases: 3533

#### Report CMSR1062 - Judicial Foreclosure Statistics by Judge

Report CMSR1062 provides a list of judicial foreclosure case activity for each Judge. The report identifies how many cases were pending at the beginning of the period. The new cases filed and cases that were transferred in or reactivated are added to the number pending at the beginning of the period. It then shows the type and number of terminations for the period. The total terminations are subtracted from the total pending which provides the pending at the end of the period.

DATE: 10/12/2021 TIME: 08:10 AM Foreclosure Statistics by Judge Reporting Period: September 2021

PAGE: 1 CMSR1062

Judge							
AMBROSE, DICK Pending at E		- 1	New Cases Filed	Cases Tra	ansferred In / Reactiv	rated	Tota
Terminations	82		8		2		9
	Bankruptcy 0	Default 2	RefVacated 0	Court Trial 0	Dismiss 5	Other 10	Tota 1
					Total Pending at I	End of Period	7
BELL, RICHARD A Pending at B	eg of Period 96		New Cases Filed	Cases Tra	nnsferred In / Reactiv	ated	Tota
Terminations	Bankruptcy 0	Default 1	RefVacated 0	Court Trial 0	Dismiss 3	Other 8	Tota
					Total Pending at F	and of Period	9
CALABRESE, DEENA R Pending at Beg of Period 112 Terminations			New Cases Filed	Cases Tra	nsferred In / Reactiv	ated	Tota
	Bankruptcy 0	Default 1	RefVacated 0	Court Trial	Dismiss 11	Other 8	Tota
					Total Pending at E	nd of Period	104
CLANCY, MAUREEN Pending at Beg of Period 86 Terminations			New Cases Filed	Cases Tra	nsferred In / Reactive	ated	Tota
	Bankruptcy 1	Default 2	RefVacated 0	Court Trial	Dismiss 4	Other 10	Tota
					Total Pending at E	nd of Period	83
COLLIER-WILLIAMS, CAS Pending at Bo			New Cases Filed 10	Cases Trai	nsferred In / Reactiva	ited	Tota 111
	Bankruptcy 0	Default 1	RefVacated 0	Court Trial 0	Dismiss 3	Other 2	Tota
					Total Pending at E	nd of Period	105
CORRIGAN, BRIAN J Pending at Be Terminations	eg of Period 117		New Cases Filed 5	Cases Tran	nsferred In / Reactiva 0	ted	Total
	Bankruptcy 1	Default 3	RefVacated 0	Court Trial 0	Dismiss 3	Other 8	Total
				50 <u>31</u> 55	Total Pending at En	nd of Period	107
ORRIGAN, PETER J Pending at Be	eg of Period 59		New Cases Filed	Cases Tran	nsferred In / Reactiva 2	ted	Total 74
Terminations	Bankruptcy 0	Default 5	RefVacated 0	Court Trial 0	Dismiss 3	Other 9	Total

DATE: 10/12/2021 TIME: 08:10 AM Foreclosure Statistics by Judge Reporting Period: September 2021

PAGE: 2 CMSR1062

Judge	th.		to to		-	(*)	
Pending at Beg of Period 98		New Cases Filed 9	Cases Tra	ansferred In / Reacti	vated	Total	
Terminations Bankruptcy	Default 3	RefVacated 0	Court Trial 0	Dismiss 1	Other 5	Total	
				Total Pending at	End of Period	97	
GALL, STEVEN E Pending at Beg of Period 109		New Cases Filed	Cases Tra	ansferred In / Reactiv	vated	Total 123	
Terminations Bankruptcy 0	Default 6	RefVacated 0	Court Trial	Dismiss 3	Other 6	Total 15	
				Total Pending at 1	End of Period	108	
GALLAGHER, HOLLIE L Pending at Beg of Period 56 Terminations		New Cases Filed 7	Cases Tra	nsferred In / Reactiv 0	rated	Total 63	
Bankruptcy 0	Default 3	RefVacated 0	Court Trial	Dismiss 1	Other 8	Total 12	
				Total Pending at I	End of Period	51	
GALLAGHER, KELLY ANN Pending at Beg of Period 126		New Cases Filed 17	Cases Tra	Cases Transferred In / Reactivated 0			
Terminations Bankruptcy 0	Default 1	RefVacated 0	Court Trial	Dismiss 4	Other 5	Total 10	
				Total Pending at I	End of Period	133	
GALLAGHER, SHANNON M Pending at Beg of Period 202	-	New Cases Filed	Cases Trai	Cases Transferred In / Reactivated			
Terminations Bankruptcy 0	Default 4	RefVacated 0	Court Trial 0	Dismiss 2	Other 8	Total	
				Total Pending at E	and of Period	197	
GAUL, DANIEL Pending at Beg of Period 132		New Cases Filed	Cases Tran	nsferred In / Reactive	ated	Total 144	
Terminations Bankruptcy 0	Default 3	RefVacated 0	Court Trial	Dismiss 3	Other 10	Total 16	
				Total Pending at E	nd of Period	128	
HAGAN, EMILY Pending at Beg of Period 103	. 1	New Cases Filed	Cases Tran	nsferred In / Reactive	ated	Total 113	
Terminations Bankruptcy 0	Default 4	RefVacated 0	Court Trial	Dismiss 9	Other 6	Total	
				Total Pending at E	1 CD : 1	94	

KILBANE, ASHLEY

DATE: 10/12/2021 TIME: 08:10 AM Foreclosure Statistics by Judge Reporting Period: September 2021

PAGE: 3 CMSR1062

Judge			-				
Pending at Beg of Period 106		New Cases Filed 8	Cases Tra	nsferred In / Reactiv	vated	Tota 114	
Terminations Bankruptcy 0	Default 4	RefVacated 0	Court Trial 0	Dismiss 2	Other 7	Tota	
				Total Pending at	End of Period	101	
MATIA, DAVID T Pending at Beg of Period 119 Terminations	5	New Cases Filed 16	Cases Tra	nsferred In / Reactiv	vated	Total	
Bankruptcy 0	Default 2	RefVacated 0	Court Trial 0	Dismiss 1	Other 13	Total	
				Total Pending at I	End of Period	119	
MCCORMICK, TIMOTHY Pending at Beg of Period 84		New Cases Filed 10	Cases Tra	rated	Total 95		
Bankruptcy 0	Default 1	RefVacated 0	Court Trial 0	Dismiss 2	Other 7	Total	
				Total Pending at I	End of Period	85	
MCDONNELL, NANCY R Pending at Beg of Period 101		New Cases Filed	Cases Trai	ated	Total		
Terminations Bankruptcy 0	Default 5	RefVacated 0	Court Trial	Dismiss 0	Other 7	Total 12	
				Total Pending at E	End of Period	103	
ACGINTY, WILLIAM T Pending at Beg of Period 95		New Cases Filed Cases Transferred In / Reactivated 10 1					
Terminations Bankruptcy 0	Default 2	RefVacated 0	Court Trial 0	Dismiss 4	Other 22	Total 28	
				Total Pending at E	and of Period	78	
MIDAY, SHERRIE Pending at Beg of Period 102		New Cases Filed	Cases Tran	nsferred In / Reactive	ated	Total 117	
Terminations Bankruptcy 0	Default 0	RefVacated 0	Court Trial 0	Dismiss 2	Other 3	Total 5	
				Total Pending at E	nd of Period	112	
D'DONNELL, JOHN P Pending at Beg of Period 77	P	New Cases Filed	Cases Tran	sferred In / Reactive	ated	Total 89	
Terminations Bankruptcy 1	Default 3	RefVacated 0	Court Trial	Dismiss 5	Other 5	Total 14	
				Total Pending at E	nd of Period	75	

RUSSO, JOHN J

DATE: 10/12/2021 TIME: 08:10 AM Foreclosure Statistics by Judge Reporting Period: September 2021

PAGE: 4 CMSR1062

Judge		7								
Pending at Beg of Period 81 Terminations		New Cases Filed 9	Cases Tra	Cases Transferred In / Reactivated						
Bankruptcy 0	Default 3	RefVacated 0	Court Trial 0	Dismiss 4	Other 7	Total				
				Total Pending at	End of Period	77				
RUSSO, JOSEPH D		100	n							
Pending at Beg of Period 117		New Cases Filed 11	Cases Tra	insferred In / Reactive 0	vated	Total 128				
Terminations  Bankruptcy	Default	RefVacated	Court Trial	Dismiss	Other	Total				
Bankruptey 0	Default 4	0	0	4	7	15				
				Total Pending at I	End of Period	113				
RUSSO, MICHAEL J		8 L			1					
Pending at Beg of Period 96		New Cases Filed	Cases Tra	nsferred In / Reactiv 1	rated	Total 106				
Terminations	D-f14		Court Trial	Diamina	Othor	Total				
Bankruptcy 0	Default 2	RefVacated 0	Court Iriai 0	Dismiss 3	Other 2	Total 7				
				Total Pending at I	End of Period	99				
RUSSO, NANCY MARGARET					>					
Pending at Beg of Period 58		New Cases Filed	Cases Tran	nsferred In / Reactiv	rated	Total 71				
Terminations	Default	RefVacated	Court Trial	Dismiss	Other	Total				
Bankruptcy 0	2	Rei vacated 0	0	6	6	14				
				Total Pending at E	End of Period	57				
SAFFOLD, SHIRLEY STRICKLAND	* 4			# 7						
Pending at Beg of Period 103		New Cases Filed 9	Cases Trai	nsferred In / Reactive 0	ated	Total 112				
Terminations  Bankruptcy	Default	RefVacated	Court Trial	Dismiss	Other	Total				
Bankruptey 0	3	0	0	0	8	11				
				Total Pending at E	End of Period	101				
SANTOLI, ANDREW J.		y				1				
Pending at Beg of Period 87		New Cases Filed	Cases Tran	nsferred In / Reactive	ated	Total 100				
Terminations	D ( 1	*	G . Til		0.1					
Bankruptcy 0	Default 0	RefVacated 0	Court Trial 0	Dismiss 3	Other 4	Total 7				
				Total Pending at E	and of Period	93				
SHAUGHNESSY, MICHAEL P						16				
Pending at Beg of Period 181		New Cases Filed	Cases Tran	nsferred In / Reactive	ated	Total 191				
Terminations	-			1	0.1					
Bankruptcy 0	Default 2	RefVacated 0	Court Trial 0	Dismiss 1	Other 14	Total				
				Total Pending at E		174				

SHEEHAN, BRENDAN J

DATE: 10/12/2021 TIME: 08:10 AM Foreclosure Statistics by Judge Reporting Period: September 2021

PAGE: 5 CMSR1062

Judge								
Pending at Beg of Period 28		New Cases Filed 4	Cases Tra	vated	Total 33			
Terminations Bankruptcy 0	Default 1	RefVacated 0	Court Trial	Dismiss 1	Other 2	Total 4		
	- '			Total Pending at 1	End of Period	29		
SUTULA, JOHN D Pending at Beg of Period 124 Terminations		New Cases Filed 8	Cases Tra	nsferred In / Reactiv	rated	Total 132		
Bankruptcy 0	Default 0	RefVacated 0	Court Trial 0	Dismiss 0	Other 8	Total 8		
			Total Pending at End of Period					
SUTULA, KATHLEEN ANN Pending at Beg of Period 68		New Cases Filed	Cases Tra	nsferred In / Reactiv 0	ated	Total 81		
Terminations Bankruptcy 0	Default 0	RefVacated 0	Court Trial	Dismiss 3	Other 7	Total 10		
				Total Pending at I	End of Period	71		
SYNENBERG, JOAN Pending at Beg of Period 109 Terminations		New Cases Filed 8	Cases Trai	ated	Total			
Bankruptcy 0	Default 0	RefVacated 0	Court Trial	Dismiss 3	Other 8	Total 11		
				ind of Period	106			
TURNER, DEBORAH M Pending at Beg of Period 112	* g	New Cases Filed	Cases Trai	ated	Total 125			
Terminations Bankruptcy 0	Default 6	RefVacated 0	Court Trial	Dismiss 1	Other 1	Total 8		
				Total Pending at E	nd of Period	117		
VODREY, WILLIAM F. B.  Pending at Beg of Period  146	(d)	New Cases Filed	Cases Trar	nted	Total 157			
Terminations Bankruptcy 0	Default 0	RefVacated 0	Court Trial	Dismiss 1	Other 1	Total 2		
				Total Pending at E	nd of Period	155		

# Monthly Summary

# MONTHLY SUMMARY September 2021

TO	Y 4	TO	

		AS	SSIGN	ED		JU		C	OUR	T			PEND	OING		+
NAME	PEND	CV	CR	TOT	CV	CR	TOT	CV	CR	TOT	DISP	CV	FR	CR	TOT	_
Dick Ambrose	531	40	31	71	0	0	0	0	0	0	73	272	73	184	529	+ 2
Richard A. Bell	509	45	44	89	0	0	0	0	0	0	76	269	97	156	522	- 13
Deena R. Calabrese	497	43	33	76	1	4	5	0	0	0	101	213	103	156	472	+ 25
Maureen Clancy	412	44	35	79	0	0	0	0	0	0	79	210	82	120	412	0
Cassandra Collier-Willia	540	42	39	81	0	0	0	0	0	0	65	226	104	226	556	- 16
Brian J. Corrigan	633	39	33	72	0	0	0	0	0	0	63	375	104	163	642	- 9
Peter J. Corrigan	553	39	38	77	0	2	2	0	0	0	89	276	56	209	541	+ 12
Nancy A. Fuerst	502	38	29	67	0	1	1	0	0	0	97	225	97	150	472	+ 30
Steven E. Gall	616	41	46	87	0	0	0	1	0	1	114	231	108	250	589	+ 27
Hollie L. Gallagher	455	38	26	64	0	0	0	0	0	0	75	254	51	139	444	+ 11
Kelly A. Gallagher	517	41	46	87	0	1	1	0	1	1	91	209	133	171	513	+ 4
Shannon M. Gallagher	569	38	34	72	0	0	0	0	0	0	78	239	196	128	563	+ 6
Daniel Gaul	573	41	39	80	0	2	2	0	1	1	76	237	128	212	577	- 4
Emily Hagan	494	37	29	66	0	0	0	0	0	0	76	207	93	184	484	+ 10
Ashley Kilbane	568	41	34	75	0	0	0	1	0	1	73	248	99	223	570	- 2
David T. Matia	499	46	39	85	0	3	3	0	1	1	100	220	119	145	484	+ 15
Timothy McCormick	478	39	27	66	0	0	0	1	0	1	70	278	85	111	474	+ 4
Nancy R. McDonnell	445	40	6	46	0	0	0	0	0	0	73	211	103	104	418	+ 27
William T. McGinty	536	40	23	63	0	0	0	0	0	0	90	264	77	168	509	+ 27
Sherrie Miday	621	39	28	67	0	0	0	0	0	0	90	313	110	175	598	+ 23
John P. O'Donnell	475	40	37	77	1	1	2	0	0	0	82	213	74	183	470	+ 5
John J. Russo	409	40	36	76	2	0	2	0	0	0	84	208	76	117	401	+ 8
Joseph D. Russo	626	40	32	72	0	0	0	0	1	1	66	278	113	241	632	- 6
Michael J. Russo	480	40	40	80	0	0	0	0	1	1	52	244	99	165	508	- 28
Nancy Margaret Russo	257	44	28	72	0	0	0	0	0	0	65	118	57	89	264	- 7
Shirley Strickland Saffold	566	40	33	73	0	0	0	0	0	0	75	267	97	200	564	+ 2
Andrew J. Santoli	485	40	36	76	0	0	0	0	0	0	80	261	92	128	481	+ 4
Michael P. Shaughnessy	517	43	37	80	1	0	1	1	0	1	89	220	172	116	508	+ 9
Brendan J. Sheehan	145	22	16	38	0	0	0	0	0	0	37	79	28	39	146	- 1
John D. Sutula	745	42	35	77	0	1	1	0	0	0	60	345	123	294	762	- 17
Kathleen Ann Sutula	479	42	27	69	0	1	1	0	0	0	79	218	71	180	469	+ 10
Joan Synenberg	492	39	26	65	0	0	0	0	0	0	73	262	105	117	484	+ 8
Deborah M. Turner	617	43	40	83	0	1	1	0	1	1	83	278	116	223	617	0
William F.B. Vodrey	595	37	36	73	0	1	1	0	1	. 1	50	245	153	220	618	- 23
TOTALS	17436	1363	1118	2481	5	18	23	4	7	11	2624	8213	3394	5686	17293	+ 143*

# Year to Date Summary

# **SUMMARY FOR THE COURT January - September 2021**

	_		_	
T	D.	IA	1	C.
	n		11 11	

		AS	SSIGN	ED		JU	RY	C	OUR	T			PEND	ING		+
NAME	PEND	CV	CR	TOT	CV	CR	TOT	CV	CR	TOT	DISP	CV	FR	CR	TOT	-
Dick Ambrose	484	368	287	655	0	3	3	0	2	2	610	272	73	184	529	- 45
Richard A. Bell	612	371	312	683	0	2	2	1	4	5	773	269	97	156	522	+ 90
Deena R. Calabrese	477	378	285	663	3	4	7	2	0	2	668	213	103	156	472	+ 5
Maureen Clancy	417	373	263	636	1	2	3	1	0	1	641	210	82	120	412	+ 5
Cassandra Collier-Willia	483	373	330	703	0	0	0	0	2	2	630	226	104	226	556	- 73
Brian J. Corrigan	663	366	252	618	0	3	3	3	4	7	639	375	104	163	642	+ 21
Peter J. Corrigan	522	342	278	620	0	5.	5	1	1	2	601	276	56	209	541	- 19
Nancy A. Fuerst	451	342	247	589	0	2	2	1	1	2	568	225	97	150	472	- 21
Steven E. Gall	574	369	327	696	1	2	3	2	2	4	681	231	108	250	589	- 15
Hollie L. Gallagher	427	364	248	612	2	1	3	3	0	3	595	254	51	139	444	- 17
Kelly A. Gallagher	522	363	313	676	1	6	7	1	4	5	685	209	133	171	513	+ 9
Shannon M. Gallagher	548	366	281	647	1	1	2	3	0	3	632	239	196	128	563	- 15
Daniel Gaul	493	363	315	678	0	4	4	0	1	1	594	237	128	212	577	- 84
Emily Hagan	491	372	263	635	0	3	3	0	3	3	642	207	93	184	484	+ 7
Ashley Kilbane	506	373	304	677	0	1	1	1	2	3	613	248	99	223	570	- 64
David T. Matia	535	361	282	643	0	7	7	1	1	2	694	220	119	145	484	+ 51
Timothy McCormick	485	367	256	623	1	1	2	2	3	5	634	278	85	111	474	+ 11
Nancy R. McDonnell	411	351	218	569	0	2	2	0	0	0	562	211	103	104	418	- 7
William T. McGinty	567	364	267	631	1	0	1	3	4	7	689	264	77	168	509	+ 58
Sherrie Miday	516	375	283	658	0	1	1	0	1	1	576	313	110	175	598	- 82
John P. O'Donnell	471	369	307	676	2	6	8	0	2	2	677	213	74	183	470	+ 1
John J. Russo	355	361	268	629	2	3	5	0	0	0	583	208	76	117	401	- 46
Joseph D. Russo	568	361	263	624	0	0	0	0	2	2	560	278	113	241	632	- 64
Michael J. Russo	467	352	256	608	1	1	2	2	2	4	567	244	99	165	508	- 41
Nancy Margaret Russo	258	386	258	644	0	0	0	5	1	6	638	118	57	89	264	- 6
Shirley Strickland Saffold	535	375	266	641	0	0	0 ,	0	0	0	612	267	97	200	564	- 29
Andrew J. Santoli	465	368	311	679	0	0	0	1	0	1	663	261	92	128	481	- 16
Michael P. Shaughnessy	540	364	309	673	2	1	3	2	0	2	705	220	172	116	508	+ 32
Brendan J. Sheehan	98	131	103	234	0	0	0	0	1	1	186	79	28	39	146	- 48
John D. Sutula	700	364	334	698	0	2	2	1	1	2	636	345	123	294	762	- 62
Kathleen Ann Sutula	494	376	267	643	0	4	4	0	1	1	668	218	71	180	469	+ 25
Joan Synenberg	482	368	269	637	0	1	1	0	1	1	635	262	105	117	484	- 2
Deborah M. Turner	553	371	319	690	0	3	3	1	1	2	626	278	116	223	617	- 64
William F.B. Vodrey	582	361	252	613	0	1	1	1	1	2	577	245	153	220	618	- 36
TOTALS	16752	12208	9393	21601	18	72	90	38	48	86	21060	8213	3394	5686	17293	- 541

# Corrections/Adjustments