

# Statistics Report October 2021

Brendan J. Sheehan Administrative and Presiding Judge

#### **TABLE OF CONTENTS**

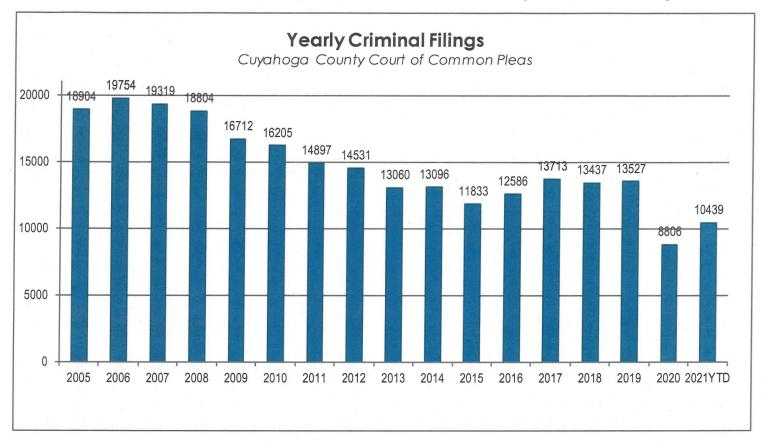
#### **Criminal Statistics**

Newly Filed, Re-Activated and Transferred in Cases	4
Yearly Criminal Terminations	5
Pending Criminal Cases End of Period	6
Clearance Rate	7
Arrest to Disposition Timeline	8
Average Arrest to Disposition Timeline (Jail Cases)	
Average Arrest to Disposition Timeline (Non-Jail Cases)	
Average Arrest to Disposition Timeline (Jail and Non-Jail Cases)	
Yearly Average Arrest to Disposition Timeline	12
Indictments and Informations Filed With the Clerk of Courts	13
Bail Case Arraignment Activity	14
Overall Arraignment Statistics	
Foreclosure Statistics	
Total Pending Judicial Foreclosure Cases Referred to Magistrates	17
Total Pending Tax Lien & Certificate Cases Referred to Magistrates	18
Percentage of Pending Judicial Foreclosure Cases By Filing Year	
Judicial Foreclosure Clearance Rate Year 2021	20
Avg. Number of Days to Disp. (Excl. Bank. Stays & Tax Lien & Tax Cert.)	21
Avg. Number of Days to Disp. (Excl. Bank. Stays & Incl. Tax Lien & Tax Cert.)	22
Total New Judicial Foreclosure Filings	
New Marsh of Lien/Quiet Title/Partition Case Filings for Years 2005 – 2021 YTD	24
New Marsh of Lien/Quiet Title/Partition Case Filings by month for 2021 YTD	24
New Tax Lien & Certificate Filings for Years 2005 – 2021 YTD	25
New Tax Lien & Certificate Filings by Month for Year 2021 YTD	25
Total New Judicial Foreclosure Filings Years 2005 – 2021 YTD	26
Total New Judicial Foreclosure Filings by Month for Year 2021 YTD	26
Magistrate's Monthly Reports	27
Report CMSR1062 - Judicial Foreclosure Statistics by Judge	35
Monthly Summary	41
Year to Date Summary	43
Corrections/Adjustments	45

### Criminal Case Statistics

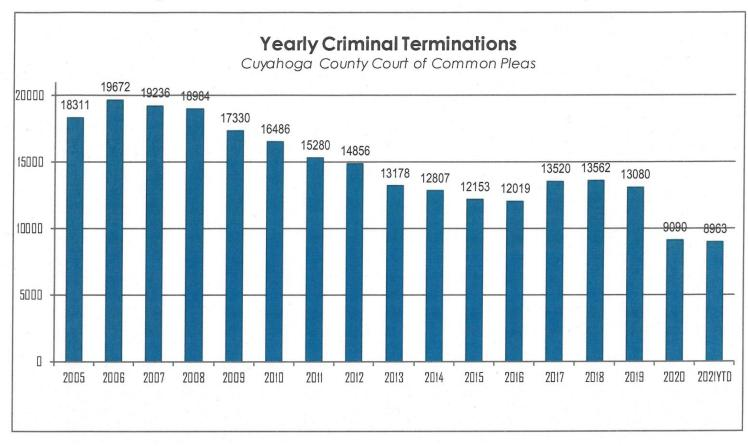
#### Newly Filed, Re-Activated and Transferred in Cases

The following chart is a representation of all filed cases in Cuyahoga County Court of Common Pleas from 2005 – October 2021. Newly filed cases are defined as having been arraigned and assigned to a Judge. Re-activated cases are defined as cases where a defendant was unavailable for trial and has now become ready to proceed. Transferred cases are defined as cases moved from one judge's docket to another. This could be due to re-assignment to a Mental Health Judge or after additional information indicates that by Court rule, the case should have been assigned to another Judge.



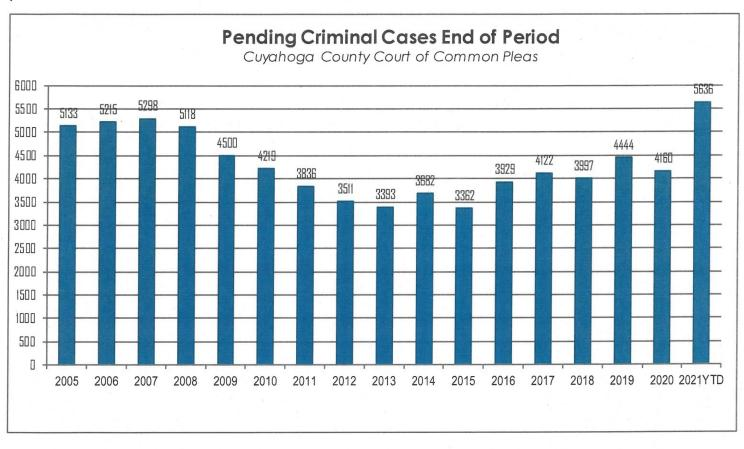
#### **Yearly Criminal Terminations**

The following chart represents cases that have been terminated by the court from 2005 – October 2021. These cases have been terminated either by trial; plea, dismissal or a defendant is unavailable for trial or sentencing.



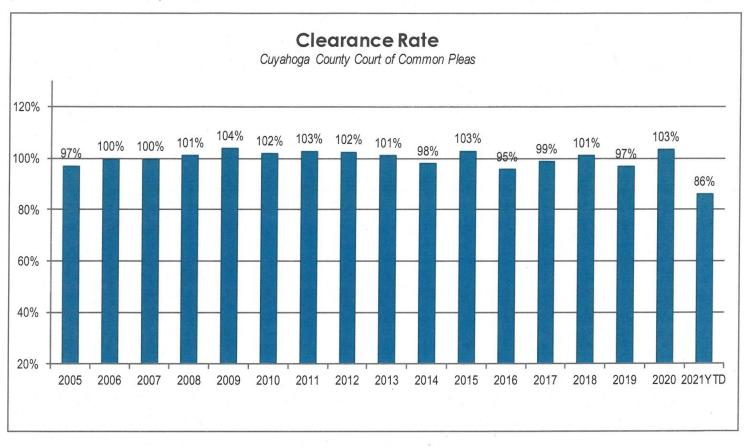
#### Pending Criminal Cases End of Period

The following chart represents the total number of cases pending at the end of the reporting period from 2005 – October 2021. Pending criminal cases at the end of the period is determined by adding the total number of pending cases at the beginning of the reporting period, and all newly filed, reactivated and transferred in cases. The total number of cases terminated in the period is subtracted from the sum total pending at the beginning of the period to give the value pending at the end of the period.



#### Clearance Rate

The Clearance Rate is the total number of outgoing cases as a percentage of the number of incoming cases. Clearance rate measures whether the court is keeping up with its incoming caseload. If cases are not disposed in a timely manner, a backlog of cases awaiting disposition will grow. A Clearance Rate of 100% indicates that at least as many cases have been filed, reopened, or reactivated in a period have been disposed.



#### Arrest to Disposition Timeline

Arrest to disposition timeline is a method to measure how felony cases flow through the Cuyahoga County Criminal Justice System. By capturing how long a case takes to move from stage to stage, we can examine where problems may exist and where potential improvements in case processing can be made.

The source data was extracted from the Cuyahoga County Court of Common Pleas Case Management System. The overall population of sample data was based on cases terminated in a given month excluding cases that have gone through diversion programs. A case is defined as a defendant and all charges involved in a single incident. The period for the extracted data is from October 2021.

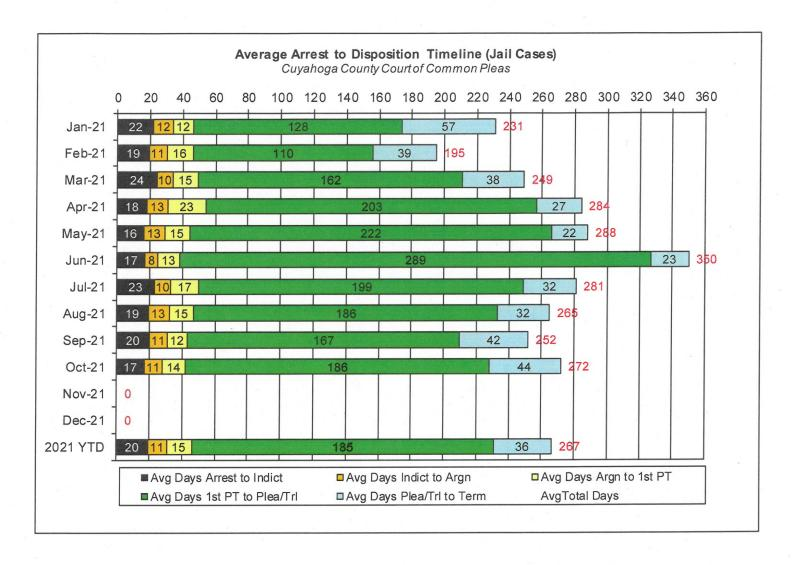
The stages examined were:

Arrest to Indictment
Indictment to Arraignment
Arraignment to 1st Pre-Trial
1st Pre-Trial to Plea/Trial
Plea/Trial to Termination

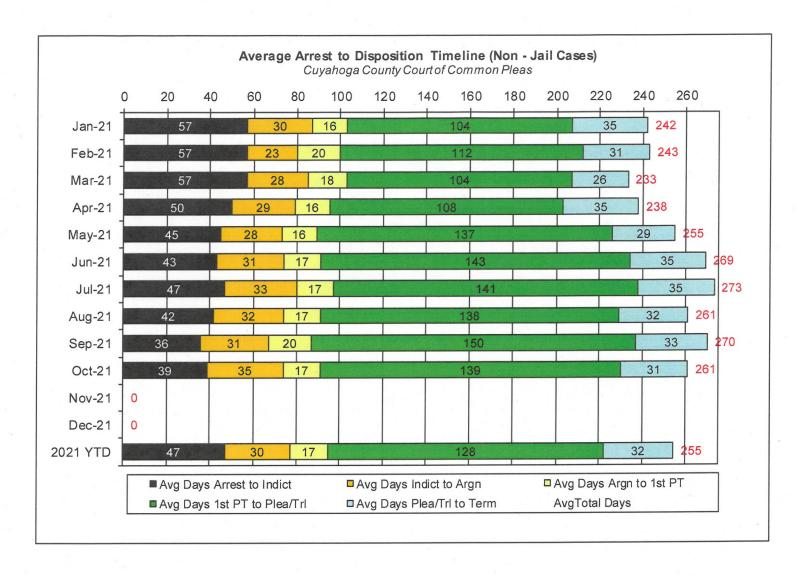
Due to the fact that each case may or may not have all of the stage date elements, a method to arrive at stage averages was applied. For a case to be included in the average for a stage there would need to be both dates for the given stage. A case would be included in the Arrest to Indictment stage if both arrest date and indictment date were available. This method was applied to each of the five stages. Next we calculated the total number of cases that met the date criteria for each of the ranges and also the total number of days between each date. To arrive at an average, the total number of days for each case in each range was calculated and divided by the total number of cases that met the date criteria. If a case had a time period or periods where the defendant was capiased or referred to the Psych Clinic, that amount of time was subtracted from the appropriate range. For re-indicted cases, the original arrest date is used.

The following three charts are for Jail, Non-Jail and combined Jail and Non-Jail cases. Jail and Non-Jail cases are defined by the posting of bond prior to plea or trial.

#### Average Arrest to Disposition Timeline (Jail Cases)



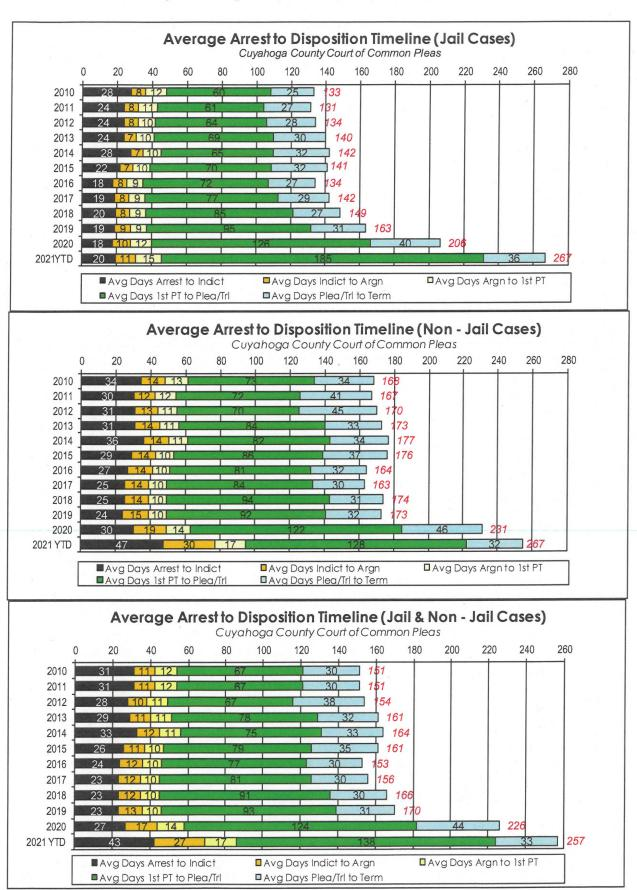
#### Average Arrest to Disposition Timeline (Non-Jail Cases)



#### Average Arrest to Disposition Timeline (Jail and Non-Jail Cases)

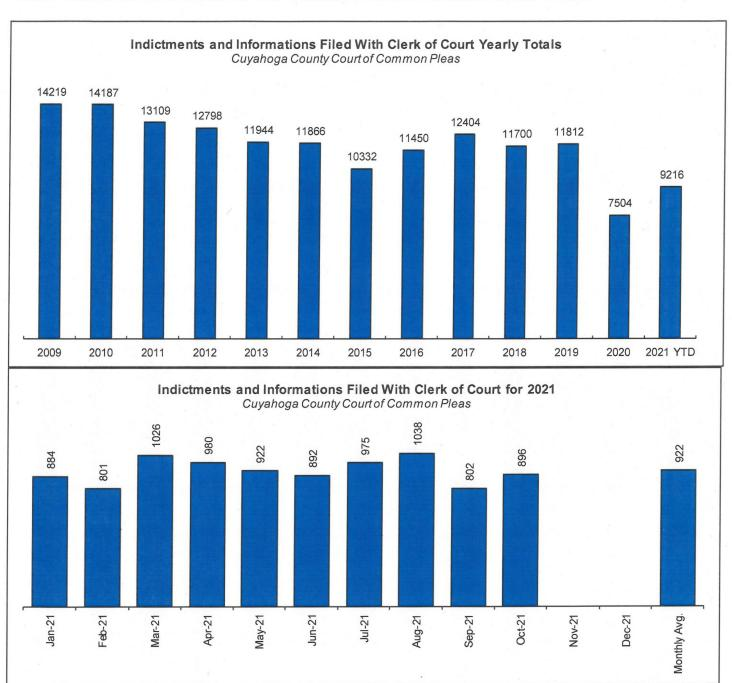


#### Yearly Average Arrest to Disposition Timeline



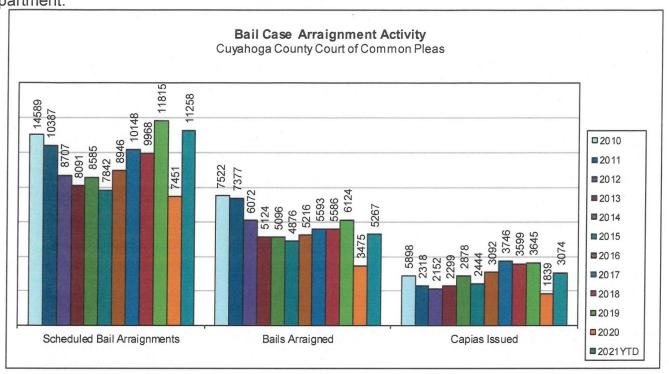
#### Indictments and Informations Filed With the Clerk of Courts

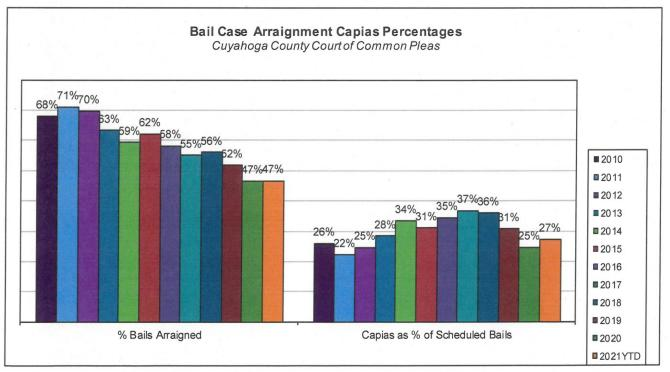
The following charts are reflective of Indictments and Informations filed with the Criminal Clerk of Courts from 2000. The source for this information was the Criminal Clerk's Office.



#### Bail Case Arraignment Activity

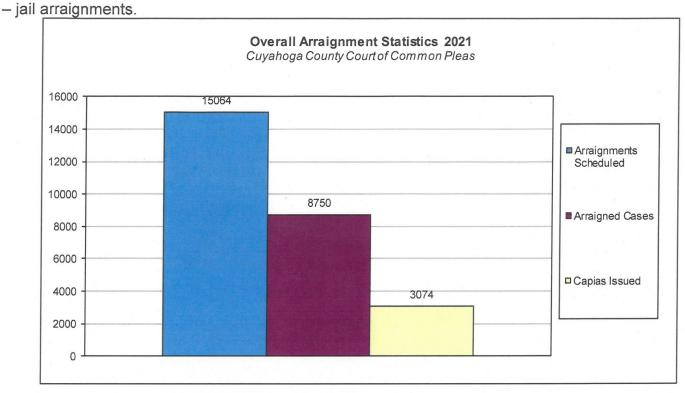
The following charts are reflective of arraignment activity where the defendant was not incarcerated at the time of arraignment. The source for this information was the Criminal Records Department.

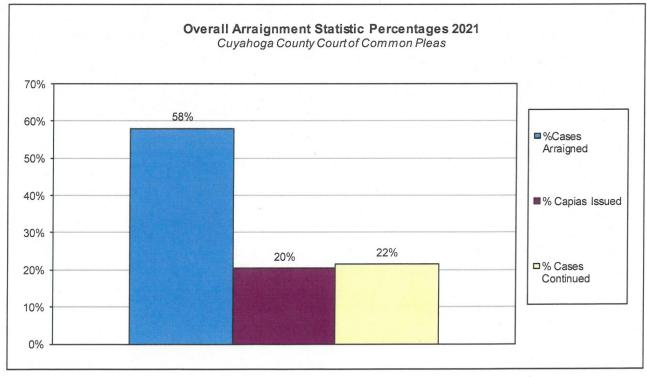




#### **Overall Arraignment Statistics**

The arraignment statistics were provided by the Criminal Records Department. They are provided to give a representation of arraignment activity in the Court in 2021. These statistics include jail and non



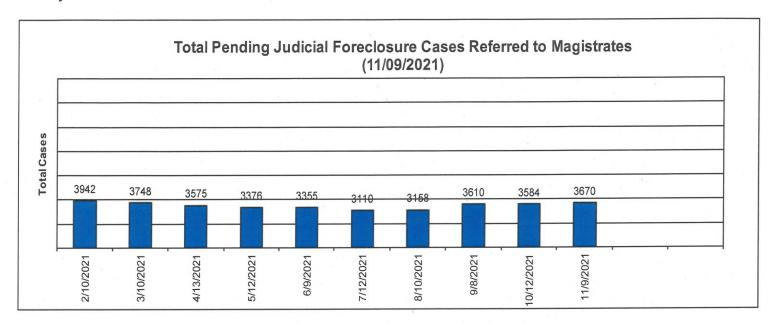


# Judicial Foreclosure Statistics

<sup>&</sup>lt;sup>1</sup> For clarification purposes, Foreclosure cases in this report are identified as Judicial Foreclosure filings (filing codes 1460 (Foreclosure Marsh. Of Lien), 1465(Tax Lien), 1466 (Tax Certificate), 1470 (Quiet Title), and 1480 (Partition)). These cases are different from Board of Revision Foreclosures, which are not reported here.

#### Total Pending Judicial Foreclosure Cases Referred to Magistrates

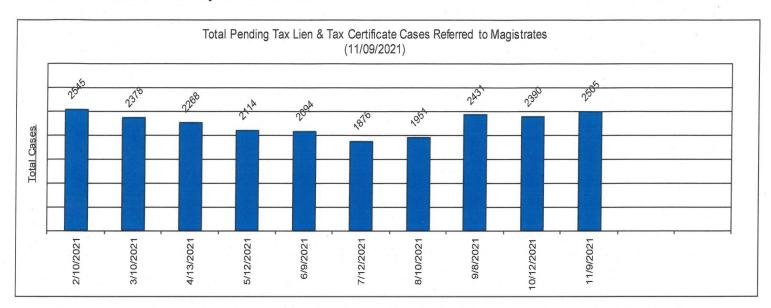
The following chart is a display of the total number of pending Judicial Foreclosure cases referred to the Magistrates on specific dates. The table below shows the number of these cases pending from each year since 2005.



	As of:	2/10/2021	3/10/2021	4/13/2021	5/12/2021	6/9/2021	7/12/2021	8/10/2021	9/8/2021	10/12/2021	11/9/2021		
Year								7.1					
2011		0	0	0	0	0	0	0	0	0	0		
2012		1	1	1	1	1	1	1	1	1	1		
2013		2	2	2	1	1	1	1	1	1	1		
2014		3	4	4	4	4	4	4	4	4	3		
2015		6	6	7	7	6	6	6	6	5	5		
2016		10	9	8	8	9	8	8	7	7	7		
2017		16	15	15	13	12	11	12	11	11	12		
2018		60	58	50	47	44	41	43	36		26		
2019		721	631	577	514	483	425	385	350		278		
2020		2911	2660	2342	2021	1824	1496	1240	1073	865	713	4	
2021		212	362	569	760	971	1117	1458	2121	2348	2624		
Total		3942	3748	3575	3376	3355	3110	3158	3610	3584	3670		

#### Total Pending Tax Lien & Certificate Cases Referred to Magistrates

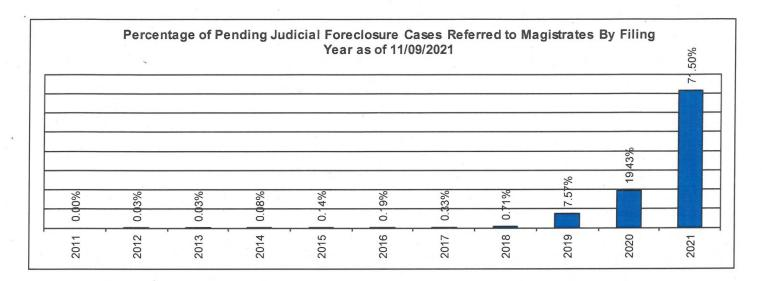
The following chart is a display of the number of pending tax Judicial Foreclosure cases referred to the Magistrates on specific dates. The table below shows the number of pending tax Judicial Foreclosure cases in each year since 2005.



	As of:	2/10/2021	3/10/2021	4/13/2021	5/12/2021	6/9/2021	7/12/2021	8/10/2021	9/8/2021	10/12/2021	11/9/2021	
Year												
2010		1	1	1	1	1	1	1	1	1	1	
2011		0	0	0	0	0	0	0	0	0	0	
2012		1	1	1	1	1	1	1	1	1	1	
2013		2	2	2	1	1	1	1	1	1	1	
2014		0	1	1	1	1	1	1	1	1	1	
2015		5	5	6	6	5	5	7	7	5	5	
2016		3	3	3	3	4	2	2	2	2	2	
2017		2	2	2	1	1	1	1	0	0	1	
2018		16	13	9	9	. 8	6	7	7	6	4	= = 1 2
2019		249	183	157	131	122	94	76	70	55	52	
2020		2183	2007	1784	1533	1373	1083	872	748	585	483	
2021		83	160	302	427	577	681	982	1593	1733	1954	
Total		2545	2378	2268	2114	2094	1876	1951	2431	2390	2505	

#### Percentage of Pending Judicial Foreclosure Cases By Filing Year

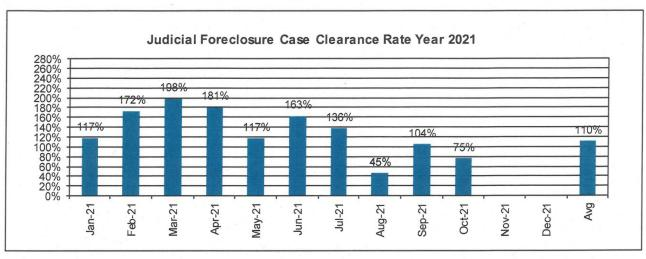
The following chart is a representation of the total number of pending Judicial Foreclosure cases by filing year expressed as a percentage on a specific date. The table below is the supporting data for this chart.

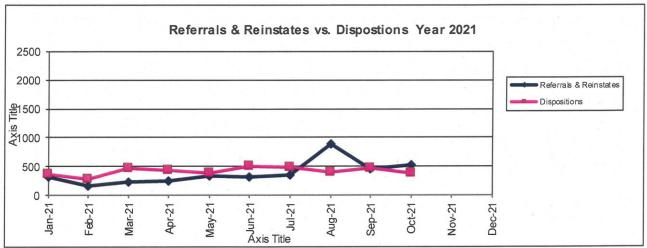


	As of:	11/9/2021	% of Total
Year			
2011		0	0.00%
2012		1	0.03%
2013		1	0.03%
2014		3	0.08%
2015		5	0.14%
2016		7	0.19%
2017		12	0.33%
2018		26	0.71%
2019		278	7.57%
2020		713	19.43%
2021		2624	71.50%
Total		3670	100.00%

#### Judicial Foreclosure Clearance Rate Year 2021

The Clearance Rate is the number of outgoing cases as a percentage of the number of incoming cases. Clearance rate measures whether the court is keeping up with its incoming caseload. If cases are not disposed in a timely manner, a backlog of cases awaiting disposition will grow. A Clearance Rate of 100% indicates that at least as many cases as have been filed, reopened, or reactivated in a period have been disposed.

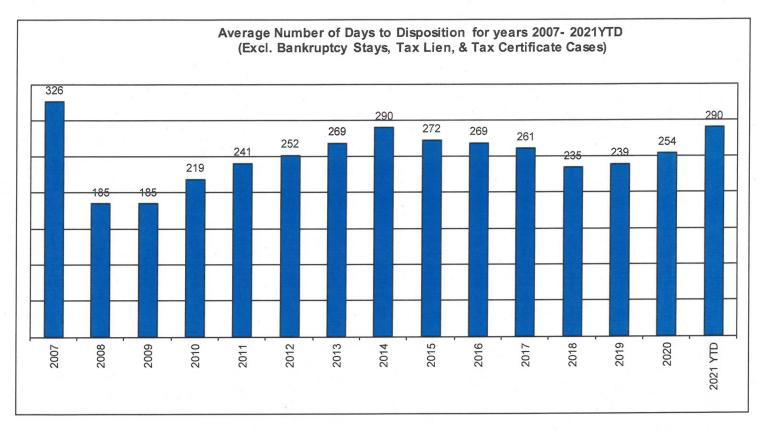


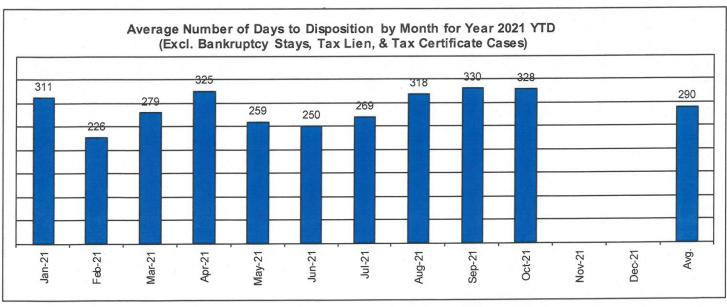


	Referrals &		Clearance
	Reinstates	Dispositions	Rate
Jan-21	316	371	117%
Feb-21	167	288	172%
Mar-21	234	463	198%
Apr-21	243	439	181%
May-21	326	380	117%
Jun-21	310	504	163%
Jul-21	359	490	136%
Aug-21	887	400	45%
Sep-21	456	474	104%
Oct-21	522	393	75%
Nov-21			
Dec-21			
Avg	382	420	110%
Total	3820	4202	

#### Avg. Number of Days to Disp. (Excl. Bank. Stays & Tax Lien & Tax Cert.)

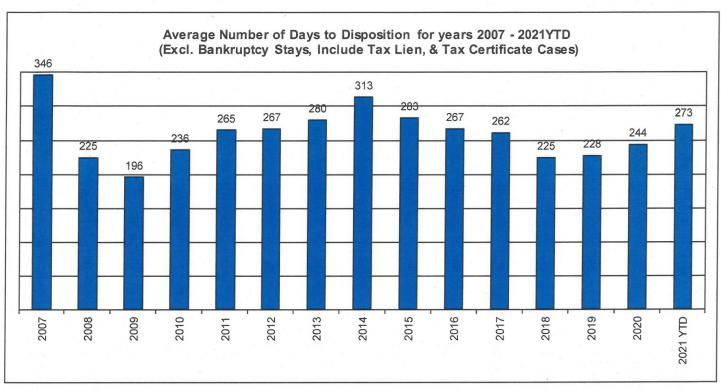
The average number of days to disposition is the number of days from filing to a final disposition entry being filed with the Clerk of Court. The data sample is based on all judicial foreclosure cases terminated by decree or dismissal (cases terminated by bankruptcy are not included) in a month. Each case is examined to determine the number of days between filing and termination with the periods that a case may have been in bankruptcy subtracted. Adding the total days of all of the cases minus bankruptcy periods and dividing by the total number of cases calculates the average. In the following chart, tax judicial foreclosure cases are excluded.

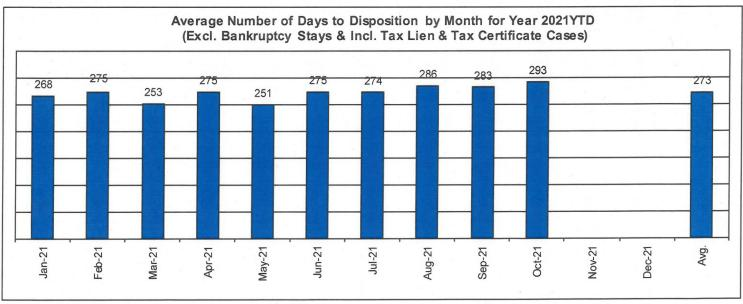




#### Avg. Number of Days to Disp. (Excl. Bank. Stays & Incl. Tax Lien & Tax Cert.)

The average number of days to disposition is the number of days from filing to a final disposition entry being filed with the Clerk of Court. The data sample is based on all Judicial Foreclosure cases terminated by decree or dismissal (cases terminated by bankruptcy are not included) in a month. Each case is examined to determine the number of days between filing and termination with the periods that a case may have been in bankruptcy subtracted. Adding the total days of all of the cases minus bankruptcy periods and dividing by the total number of cases calculates the average. In the following chart, all types of Judicial Foreclosure cases are included.

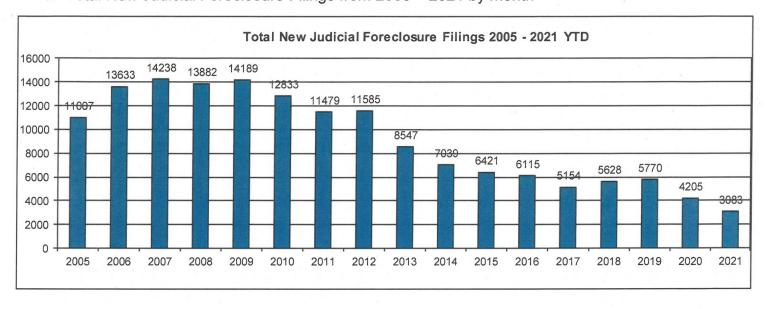




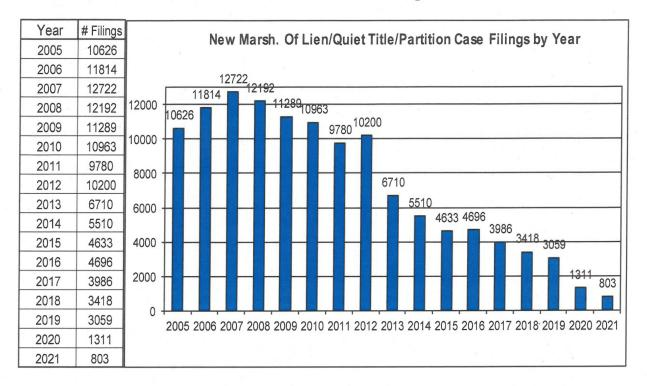
#### Total New Judicial Foreclosure Filings

The following charts are provided as a historical view of new judicial foreclosure filings.

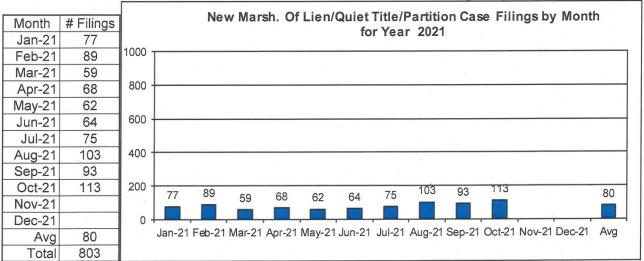
- 1. Total New Judicial Foreclosure Filings from 2000 2021 by year
- 2. Total New Marsh of Lien/Quiet Title/Partition Filings from 2005 2021 by month
- 3. Total New Tax Lien & Tax Certificate Filings for 2005 2021 by month
- 4. Total New Judicial Foreclosure Filings from 2005 2021 by month



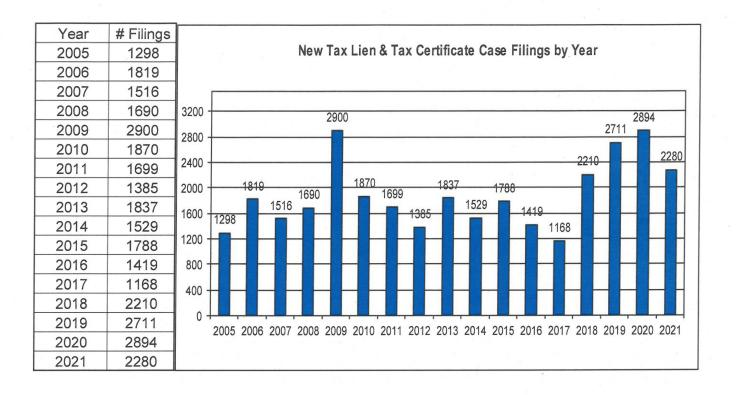
#### New Marsh of Lien/Quiet Title/Partition Case Filings for Years 2005 – 2021 YTD



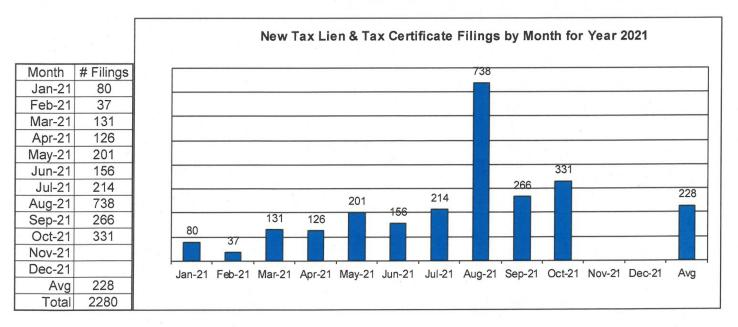
#### New Marsh of Lien/Quiet Title/Partition Case Filings by month for 2021 YTD



#### New Tax Lien & Certificate Filings for Years 2005 – 2021 YTD

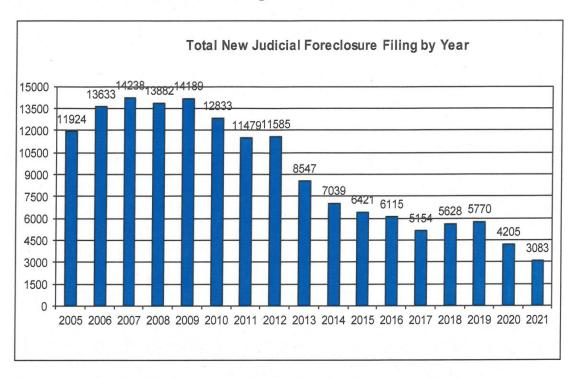


#### New Tax Lien & Certificate Filings by Month for Year 2021 YTD

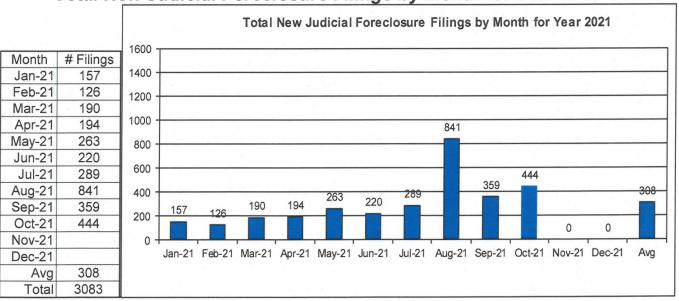


#### Total New Judicial Foreclosure Filings Years 2005 – 2021 YTD

Year	# Filings
2005	11924
2006	13633
2007	14238
2008	13882
2009	14189
2010	12833
2011	11479
2012	11585
2013	8547
2014	7039
2015	6421
2016	6115
2017	5154
2018	5628
2019	5770
2020	4205
2021YTD	3083



Total New Judicial Foreclosure Filings by Month for Year 2021 YTD



#### Magistrate's Monthly Reports

The Magistrates' Monthly Report consists of 5 reports. Below is a description of each.

#### Magistrate's Monthly Supplemental Journal Entry Report (R415)

Retrieves total number of supplemental entries and Decrees of Confirmation of Sheriff's sale created during a specific period. A supplemental entry is any journal created by a magistrate, which does not close out a case. For example, any magistrate's order (MG) setting a hearing, any journal entry (JE) ruling on a motion, journals confirming Sheriff's sales, etc.).

#### Magistrate's Full Disposition Count by Magistrate Report (R413)

Retrieves total number of cases disposed of during a specific period. The dispositions are grouped by Magistrate and then broken down by the type of disposition (i. e. Default, Dismissed with Prejudice, Dismissed without Prejudice, etc.) This report can be printed three different ways. Including tax cases (Full Dispositions), excluding tax cases (Non-Tax Dispositions), and Tax cases only (Tax Dispositions).

#### Magistrate's Monthly Cases Referred/Reinstated Report (R418)

Retrieves newly filed cases referred to the Magistrates Dept. and cases previously disposed by the Magistrates Dept. that are reinstated and re-referred to the magistrates. The cases are separated by Tax (filing code 1465; Tax Judicial Foreclosure & 1466; Tax Certificate Judicial Foreclosure) and Non-Tax (1460; Judicial Foreclosure Marsh. Of Lien, 1480; Partition, 1470; Quiet Title, misc. (i. e. 1391; Contract Other, etc.).

#### Magistrate's Monthly Hearing Totals Report (R3146)

Retrieves total number of hearings held during one month. The hearings are grouped by Magistrate and then broken down by what type hearing was held (i. e. Default, Pretrial, etc.).

#### Magistrate's Monthly Case Load Report (R3147)

Retrieves individual caseload totals for individual magistrates during a specific period. The cases are grouped by magistrate and then broken down by case type (i. e. tax judicial foreclosure, tax certificate judicial foreclosure and non-tax judicial foreclosure).

DATE: 11/09/2021 TIME: 10:39 AM OFFICE OF THE MAGISTRATES
MAGISTRATE'S MONTHLY SUPPLEMENTALS BY CASE
REPORTING PERIOD: OCTOBER 2021

PAGE: 1 CMSR415D

<b>SUPPLEMENTA</b>	LS	
AUGUSTY	V	163
BAKER		Ó
BUCHA		264
DAY		282
DYKE		192
GONZALEZ		.0
GOZELANO	CZYK	268
HEGYES		149
HIPPLEY		0
JACKSON		168
JACKSON		120
KLEIN		114
LUCAS		88
LUNSFORD	)	105
WEISS		0
UNACCOU	NTED FOR	0
	TOTAL	1913
CONFIRMATIO	NS	
	TOTAL	0

#### OFFICE OF THE MAGISTRATES

#### **Full Disposition Co** by Magistrate 0/01/2021 TO 10/31/2021

REPORTING PERIOD: FRO

**Court Trial** 

255

66 174

15

134

4

0

393

PAGE: 1 CMSR413

MagID	Dispose Type	Tax Cert.	Tax Treas.	Total
KCA	Bank Def Dism Ref. Vacate Court Trial Other	0 2 0 0 0 0 0 2	0 0 9 0 0 18 27	0 7 20 0 2 22 51
SMB	Bank Def Dism Ref. Vacate Court Trial Other	0 2 0 0 0 0 0	0 0 3 0 0 15 18	0 7 12 0 5 15 <u>39</u>
CD MAG'S T	Bank Def Dism Ref. Vacate Court Trial Other	0 1 2 0 0 0 0 3	0 0 6 0 0 7	0 7 20 0 4 8 39
JTD  MAG'S TO	Bank Def Dism Ref. Vacate Court Trial Other	0 1 1 0 0 0	0 0 2 0 0 4 6	2 1 6 0 0 9 18
BSG MAG'S TO	Bank Def Dism Ref. Vacate Court Trial Other	0 3 1 0 0 1 5	0 0 2 0 0 24 26	0 6 16 0 0 28 <b>50</b>
DKH MAG'S TO	Bank Def Dism Ref. Vacate Court Trial Other	0 4 2 0 0 0 0 6	0 0 4 0 0 7	0 12 12 0 0 10 34
ARJ MAG'S TO	Bank Def Dism Ref. Vacate Court Trial Other	0 5 1 0 0 1 7	1 0 4 0 0 14 19	1 7 17 0 0 25 <b>50</b>
JLJ © PROWARE 1997 - 2021	Bank Def Dism	0 1 2	0 0 5	0 5 10

DATE: 11/09/2021

TIME: 10:40 AM

ount om 1	by Ma 10/01/202	agist 1 TO
	Ot Co Dismis	faults her urt Tri sals
	Bankr	uptcy
	Ref. Va	cated
	Grand	Total

OFFICE OF THE MAGISTRATES

### Full Disposition Count by Magistrate REPORTING PERIOD: FROM 10/01/2021 TO 10/31/2021

PAGE: 2 CMSR413

MagID	Dispose Type	Tax Cert.	Tax Treas.	Total
	Ref. Vacate	0	0	0
	Court Trial	0	0	0
	Other	4	21	25
MAG'S T	TOTAL	7	26	40
MK		*		
17444	Bank	0	0	0
	Def	2	Ő	5
	Dism	1	2	6
	Ref. Vacate	0	0	0
	Court Trial	0	0	1
	Other	1	5	7
MAG'S T		4	7	19
PL	3	,		
FL	Bank	0	0	0
	Def	0	0	1
	Dism	1	1	7
	Ref. Vacate	0	0	ó
	Court Trial	0	0	2
	Other	0	9	11
MAG'S T		1	10	21
GL	in a		7	
GL	Bank	0	0	1
	Def	1	0	8
	Dism	2	1	8
	Ref. Vacate	0	0	0
	Court Trial	0	0	1
	Other	0	12	14
MAG'S T		3	13	32
MAGSI	UIAL	3	13	34

DATE: 11/09/2021

TIME: 10:40 AM

**DATE:** 11/09/2021 **TIME:** 10:40 AM

OFFICE OF THE MAGISTRATES
MAGISTRATE'S MONTHLY REF/REIN CASES
FROM 10/01/2021 TO 10/31/2021

CMSR418

MAGISTRATE		NEW REFERRALS					REINST	REINSTATED		
	¥ 31	Tax Treas.	Tax Cert.	Non-Tax	Total	Tax Treas	. Tax Cert.	Non-Tax	Total	
AUGUSTYN/KEVIN/C		17	2	16	35	0	1	1 .	2	
BUCHA/STEPHEN/M		19	3	19	41	0	0	0	0	
DAY/CHRISTOPHER/		31	8	21	60	0	0	0	0	
DYKE/JOHN/T		27	9	19	55	0	0	0	0	
GOZELANCZYK/BRIAN/S		28	5	14	47	0	0	0	0	
HEGYES/DEAN/K		35	2	15	52	0	0	2	2	
JACKSON/AMY/R		19	4	14	37	1	0	2	3	
JACKSON/JIM/L		26	6	14	46	0	0	0	0	
KLEIN/MONICA/		23	3	19	45	0	0	0	0	
LUCAS/PAUL/		26	4	25	55	1	0	0	1	
LUNSFORD/GINA/		26	5	10	41	0	0	0	0	
TOTAL		277	51	186	514	2	1	5	8	
COMBINED TOTAL	522									

COMBINED TOTAL

522

DATE: 11/09/2021 TIME: 10:40 AM

#### OFFICE OF THE MAGISTRATES MAG MONTHLY HEARING TOTALS Reporting Period: October 2021

PAGE: 1 CMSR3146

Monthly Hearing Total

465

AUGUSTYN Default Hearings Tax Hearings Pretrials	0 0 43
TOTAL:	43
BUCHA Default Hearings Tax Hearings Pretrials	0 0 61
TOTAL:	61
DAY Default Hearings Tax Hearings Pretrials	0 0 44
TOTAL:	44
DYKE Default Hearings Tax Hearings Pretrials	0 0 27
TOTAL:	27
GOZELANCZYK Default Hearings Tax Hearings Pretrials	0 0 59
TOTAL:	59
HEGYES Default Hearings Tax Hearings Pretrials	0 0 33
TOTAL:	33
JACKSON Default Hearings Tax Hearings Pretrials	0 0 51
TOTAL:	51
JACKSON Default Hearings Tax Hearings Pretrials	0 0 50
TOTAL:	50
KLEIN Default Hearings Tax Hearings Pretrials	0 0 30
TOTAL:	30
LUCAS Default Hearings Tax Hearings Pretrials	0 1 60

OFFICE OF THE MAGISTRATES MAG MONTHLY HEARING TOTALS

MAG MONTHLY HEARING TOTALS Reporting Period: October 2021	PAGE: 2 CMSR3146
61	
0 0	
6	
	Reporting Period: October 2021

DATE: 11/09/2021 TIME: 10:44 AM Office of the Magistrates Magistrate's Monthly Case Load MONTH: OCTOBER 2021 PAGE: 1 CMSR3147

Magistrate Name	ľ	Non Tax Total		Tax Cert.		Tax Treas.	Total Tax		<b>Total Cases</b>
AUGUSTYN		52		12		121	133	3	185
BUCHA		88		9		121	130		218
DAY		97		25		138	163		260
DYKE		65		23		155	178		243
GOZELANCZYK		150		23		226	. 249		399
HEGYES		133		20		241	261		394
JACKSON		128		28		223	251		379
JACKSON		137		26		219	245		382
KLEIN		86		20		177	197		283
LUCAS		191		31		385	416		607
LUNSFORD		108		24		177	201		309
WEISS		0		0		1 -	1		1
ľ	– Non Tax Total:	1235	Cert.Tax Total:	241	Tax Treas. Total:	2184	Total Tax: 2425	Total Cases:	3660

#### Report CMSR1062 - Judicial Foreclosure Statistics by Judge

Report CMSR1062 provides a list of judicial foreclosure case activity for each Judge. The report identifies how many cases were pending at the beginning of the period. The new cases filed and cases that were transferred in or reactivated are added to the number pending at the beginning of the period. It then shows the type and number of terminations for the period. The total terminations are subtracted from the total pending which provides the pending at the end of the period.

DATE: 11/09/2021 TIME: 10:34 AM Foreclosure Statistics by Judge Reporting Period: October 2021

PAGE: 1 CMSR1062

Judge									
AMBROSE, DICK Pending at Beg of Period 75	r.	New Cases Filed	Cases Tra	nsferred In / Reactivated	Total 91				
Terminations Bankruptcy	Default 2	RefVacated 0	Court Trial 0	Dismiss Other 5 4	Total				
0	2	Ü	O	Total Pending at End of Period	80				
BELL, RICHARD A	2	-		2					
Pending at Beg of Period 97		New Cases Filed 13	Cases Tra	nsferred In / Reactivated	Total 111				
Terminations Bankruptcy	Default 5	RefVacated 0	Court Trial	Dismiss Other 5 7	Total 19				
×		8.0	W 20 1	Total Pending at End of Period	92				
CALABRESE, DEENA R Pending at Beg of Period 104		New Cases Filed	Cases Trai	nsferred In / Reactivated	Total 118				
Terminations Bankruptcy 0	Default 0	RefVacated 0	Court Trial	Dismiss Other 0 4	Total 4				
				Total Pending at End of Period	114				
CLANCY, MAUREEN Pending at Beg of Period 83		New Cases Filed	Cases Tran	Cases Transferred In / Reactivated 0					
Terminations Bankruptcy 0	Default 4	RefVacated 0	Court Trial	Dismiss Other 0 2	Total 6				
				Total Pending at End of Period	92				
COLLIER-WILLIAMS, CASSANDRA Pending at Beg of Period 105 Terminations		New Cases Filed	Cases Tran	sferred In / Reactivated	Total 120				
Bankruptcy 0	Default 6	RefVacated 0	Court Trial 0	Dismiss Other 4 6	Total 16				
				Total Pending at End of Period	104				
CORRIGAN, BRIAN J Pending at Beg of Period 107 Terminations		New Cases Filed 10	Cases Tran	sferred In / Reactivated	Total 117				
Bankruptcy 1	Default 2	RefVacated 0	Court Trial 0	Dismiss Other 3	Total 14				
·	5 9 H	÷		Total Pending at End of Period	103				
CORRIGAN, PETER J Pending at Beg of Period 57		New Cases Filed 8	Cases Tran	sferred In / Reactivated	Total 66				
Terminations Bankruptcy 0	Default 0	RefVacated 0	Court Trial	Dismiss Other 0 0	Total 0				
				Total Pending at End of Period	66				

DATE: 11/09/2021 TIME: 10:34 AM Foreclosure Statistics by Judge Reporting Period: October 2021

PAGE: 2 CMSR1062

Judge					*				
Pending at Beg of Period 97		New Cases Filed 10	Cases Tr	ransferred In / Reactivated 0	Total 107				
Terminations Bankruptcy 0	Default 0		Court Trial 0	Dismiss Other 3	Total				
				Total Pending at End of Period	93				
GALL, STEVEN E Pending at Beg of Period 108 Terminations		New Cases Filed 17	Cases Tr	ansferred In / Reactivated	Total 126				
Bankruptcy 0	Default 4		Court Trial	Dismiss Other 7 4	Total 15				
			V:	Total Pending at End of Period	111				
GALLAGHER, HOLLIE L Pending at Beg of Period 51 Terminations		New Cases Filed 14	Cases Tra	ansferred In / Reactivated	Total 66				
Bankruptcy 0	Default 1	RefVacated 0	Court Trial 0	Dismiss Other 5	Total 7				
				Total Pending at End of Period	59				
GALLAGHER, KELLY ANN Pending at Beg of Period 133		New Cases Filed 14	Cases Tra	Cases Transferred In / Reactivated 0					
Terminations Bankruptcy 0	Default 2	RefVacated 0	Court Trial 0	Dismiss Other 2 12	Total 16				
				Total Pending at End of Period	131				
GALLAGHER, SHANNON M Pending at Beg of Period 197 Terminations		New Cases Filed 17	Cases Tra	nnsferred In / Reactivated	Total 215				
Bankruptcy 0	Default 0	RefVacated 0	Court Trial 0	Dismiss Other 2 1	Total 3				
				Total Pending at End of Period	212				
GAUL, DANIEL Pending at Beg of Period 128	- 1	New Cases Filed	Cases Tra	nsferred In / Reactivated	Total 141				
Terminations Bankruptcy 0	Default 2	RefVacated 0	Court Trial 0	Dismiss Other 4 8	Total 14				
				Total Pending at End of Period	127				
HAGAN, EMILY Pending at Beg of Period 94		New Cases Filed	Cases Tra	nsferred In / Reactivated	Total 108				
Terminations Bankruptcy 0	Default 3	RefVacated 0	Court Trial 0	Dismiss Other 1 2	Total 6				
				Total Pending at End of Period	102				

DATE: 11/09/2021 TIME: 10:34 AM Foreclosure Statistics by Judge Reporting Period: October 2021

PAGE: 3 CMSR1062

Judge					8	
Pending at Beg of Period 101 Terminations	x	New Cases Filed	Cases Tra	nsferred In / Reactiv	vated	Total 115
Bankruptcy 0	Default 1		Court Trial 0	Dismiss 4	Other 8	Total
				Total Pending at	End of Period	102
MATIA, DAVID T			G	C 17 (D ::		m . 1
Pending at Beg of Period 119		New Cases Filed 14	Cases Ira	nsferred In / Reactiv	vated	Total 134
Terminations  Bankruptcy	Default	RefVacated	Court Trial	Dismiss	Other	Total
Danki upicy 0	Default 4		0	1	1	6
				Total Pending at l	End of Period	128
MCCORMICK, TIMOTHY		9			To a	
Pending at Beg of Period 85		New Cases Filed 14	Cases Tra	nsferred In / Reactiv	vated	Total 100
Terminations	Default	RefVacated	Court Trial	Dismiss	Other	Total
Bankruptcy 0	Default 3		0	4	9	16
				Total Pending at I	End of Period	84
MCDONNELL, NANCY R		N. C. F. I	G T	C 11 /D /	. 1	T-4-1
Pending at Beg of Period 103		New Cases Filed 16	Cases Trai	nsferred In / Reactiv 0	rated	Total 119
Terminations  Bankruptcy	Default	RefVacated	Court Trial	Dismiss	Other	Total
0	4	0	0	3	2	9
a %		121		Total Pending at I	End of Period	110
MCGINTY, WILLIAM T		N. G. F.1.1	G	C 17 / D :	. 1	T. 4 . 1
Pending at Beg of Period 78		New Cases Filed 11	Cases Tran	nsferred In / Reactiv 2	ated	Total 91
Terminations Bankruptcy	Default	RefVacated	Court Trial	Dismiss	Other	Total
0	0	0	0	1	1	2
				Total Pending at E	End of Period	89
MIDAY, SHERRIE						
Pending at Beg of Period 112		New Cases Filed 16	Cases Tran	nsferred In / Reactive 0	ated	Total 128
Terminations	D - C14		Count Trial	Dismiss	Othor	Total
Bankruptcy 0	Default 0	RefVacated 0	Court Trial	Dismiss 1	Other 4	Total 5
				Total Pending at E	and of Period	123
D'DONNELL, JOHN P						
Pending at Beg of Period 75		New Cases Filed 16	Cases Tran	sferred In / Reactive	ated	Total 91
Terminations					Cd	
Bankruptcy 0	Default 1	RefVacated 0	Court Trial 0	Dismiss 7	Other 2	Total 10
				Total Pending at E	nd of Period	81
I MUOI O22110						

DATE: 11/09/2021 TIME: 10:34 AM Foreclosure Statistics by Judge

Reporting Period: October 2021

PAGE: 4 CMSR1062

Judge						
Pending at Beg of Period 77		New Cases Filed 17	Cases Tra	nsferred In / Reactiv	vated	Total 95
Terminations Bankruptcy 0	Default 1	RefVacated 0	Court Trial 0	Dismiss 2	Other 10	Total
				Total Pending at I	End of Period	82
RUSSO, JOSEPH D Pending at Beg of Period 113	,	New Cases Filed	Cases Tra	nsferred In / Reactiv 0	rated	Total 123
Terminations  Bankruptcy  1	Default 3	RefVacated 0	Court Trial 0	Dismiss 6	Other 4	Total 14
A				Total Pending at E	End of Period	109
RUSSO, MICHAEL J Pending at Beg of Period 99 Terminations		New Cases Filed 8	Cases Trai	nsferred In / Reactiv 2	ated	Total 109
Bankruptcy 0	Default 2	RefVacated 0	Court Trial 0	Dismiss 4	Other 4	Total 10
				Total Pending at E	and of Period	99
RUSSO, NANCY MARGARET Pending at Beg of Period 57	]	New Cases Filed 16	Cases Tran	nsferred In / Reactive 2	ated	Total 75
Terminations Bankruptcy	Default 1	RefVacated 0	Court Trial	Dismiss 3	Other 1	Total 6
				Total Pending at E	nd of Period	69
SAFFOLD, SHIRLEY STRICKLAND Pending at Beg of Period 101 Terminations	1	New Cases Filed	Cases Tran	sferred In / Reactive	nted	Total 115
Bankruptcy 0	Default 3	RefVacated 0	Court Trial 0	Dismiss 2	Other 5	Total 10
				Total Pending at E	nd of Period	105
SANTOLI, ANDREW J. Pending at Beg of Period 93	1	New Cases Filed	Cases Tran	sferred In / Reactiva 0	ited	Total 106
Terminations Bankruptcy 0	Default 0	RefVacated 0	Court Trial 0	Dismiss 4	Other 5	Total 9
				Total Pending at En	nd of Period	97
HAUGHNESSY, MICHAEL P Pending at Beg of Period 174	1	New Cases Filed	Cases Trans	sferred In / Reactiva	ted	Total 188
Terminations Bankruptcy 0	Default 3	RefVacated 0	Court Trial 0	Dismiss 4	Other 7	Total 14
				Total Pending at Er		174

DATE: 11/09/2021 TIME: 10:34 AM Foreclosure Statistics by Judge Reporting Period: October 2021

PAGE: 5 CMSR1062

Judge	18					- 1					
Pending at Beg of Period 29		New Cases Filed 5	Cases Tra	Cases Transferred In / Reactivated 0							
Terminations Bankruptcy 0	Default 0	RefVacated 0	Court Trial	Dismiss 2	Other	Total 3					
				Total Pending at	End of Period	31					
SUTULA, JOHN D Pending at Beg of Period 124 Terminations	×	New Cases Filed 9	Cases Tra	nsferred In / Reactiv 0	vated	Total 133					
Bankruptcy 0	Default 2	RefVacated 0	Court Trial 0	Dismiss 1	Other 9	Total					
				Total Pending at End of Period							
SUTULA, KATHLEEN ANN Pending at Beg of Period 71	ı	New Cases Filed	Cases Tran	ated	Total 87						
Terminations Bankruptcy 0	Default 0	RefVacated 0	Court Trial 0	Dismiss 3	Other 1	Total 4					
				Total Pending at E	End of Period	83					
SYNENBERG, JOAN Pending at Beg of Period 106		New Cases Filed	Cases Tran	nsferred In / Reactiv 0	ated	Total 119					
Terminations Bankruptcy 0	Default 5	RefVacated 0	Court Trial	Dismiss 5	Other 5	Total 15					
				Total Pending at E	and of Period	104					
TURNER, DEBORAH M Pending at Beg of Period 117		New Cases Filed	Cases Tran	nsferred In / Reactive 2	ated	Total 129					
Terminations Bankruptcy 0	Default 1	RefVacated 0	Court Trial	Dismiss 5	Other 5	Total 11					
				Total Pending at E	nd of Period	118					
VODREY, WILLIAM F. B. Pending at Beg of Period 155		New Cases Filed	Cases Tran	nsferred In / Reactive 0	ated	Total 169					
Terminations Bankruptcy 0	Default 0	RefVacated 0	Court Trial	Dismiss 0	Other 6	Total 6					
				Total Pending at E	nd of Period	163					

# Monthly Summary

# MONTHLY SUMMARY October 2021

TID	TA	TO	
IK	IA	1	

		AS	SIGN	ED		JU	RY	C	OUR	T			PEND	ING		+
NAME	<b>PEND</b>	CV	CR	TOT	CV	CR	TOT	CV	CR	TOT	DISP	CV	FR	CR	TOT	
Dick Ambrose	529	48	46	94	0	0	. 0	0	0	0	68	272	78	205	555	- 26
Richard A. Bell	522	48	37	85	0	1	1	0	0	0	103	264	92	148	504	+ 18
Deena R. Calabrese	472	43	31	74	0	0	0	0	0	0	82	198	113	153	464	+ 8
Maureen Clancy	412	45	26	71	0	0	0	0	1	1	69	202	91	121	414	- 2
Cassandra Collier-Willia	556	42	24	66	0	0	0	0	0	0	69	223	103	227	553	+ 3
Brian J. Corrigan	642	44	24	68	0	1	1	0	0	0	73	385	100	152	637	+ 5
Peter J. Corrigan	541	43	36	79	0	0	0	0	0	0	79	265	65	211	541	0
Nancy A. Fuerst	472	43	29	72	0	0	0	1	0	1	73	227	93	151	471	+ 1
Steven E. Gall	589	46	36	82	0	0	0	0	0	0	99	221	111	240	572	+ 17
Hollie L. Gallagher	444	47	35	82	0	0	0	0	0	0	92	245	58	131	434	+ 10
Kelly A. Gallagher	513	43	35	78	0	1	1	0	0	0	89	214	131	157	502	+ 11
Shannon M. Gallagher	563	44	41	85	0	0	0	1	1	2	61	237	211	139	587	- 24
Daniel Gaul	577	44	34	78	0	1	1	0	1	1	81	229	127	218	574	+ 3
Emily Hagan	484	42	27	69	0	0	0	0	0	0	68	197	102	186	485	- 1
Ashley Kilbane	570	45	26	71	0	0	0	0	0	0	64	249	101	227	577	- 7
David T. Matia	484	41	30	71	0	1	1	0	0	0	75	222	128	130	480	+ 4
Timothy McCormick	474	45	26	71	0	0	0	0	1	1	93	274	84	94	452	+ 22
Nancy R. McDonnell	418	43	6	49	0	2	2	0	0	0	51	217	110	89	416	+ 2
William T. McGinty	509	48	32	80	0	0	0	0	1	1	65	266	86	172	524	- 15
Sherrie Miday	598	44	31	75	1	1	2	0	0	0	63	307	121	182	610	- 12
John P. O'Donnell	470	43	27	70	1	3	4	2	0	2	77	212	80	171	463	+ 7
John J. Russo	401	48	28	76	0	1	1	0	0	0	98	200	81	98	379	+ 22
Joseph D. Russo	632	44	32	76	0	0	0	0	0	0	87	273	109	239	621	+ 11
Michael J. Russo	508	44	30	74	0	1	1	0	0	0	64	249	98	171	518	- 10
Nancy Margaret Russo	264	49	29	78	0	0	0	0	0	0	71	122	69	80	271	- 7
Shirley Strickland Saffold	564	45	39	84	0	0	0	0	0	0	73	263	101	211	575	- 11
Andrew J. Santoli	481	42	28	70	0	0	0	0	0	0	61	261	97	132	490	- 9
Michael P. Shaughnessy	508	43	41	84	1 .	0	1	0	0	0	76	209	172	135	516	- 8
Brendan J. Sheehan	146	23	18	41	0	1	1	1	0	1	, 34	86	30	37	153	- 7
John D. Sutula	762	46	29	75	1	0	1	0	0	0	80	349	120	288	757	+ 5
Kathleen Ann Sutula	469	47	29	76	0	0	0	1	0	1	52	226	83	184	493	- 24
Joan Synenberg	484	44	38	82	0	0	0	0	0	0	94	243	104	125	472	+ 12
Deborah M. Turner	617	50	40	90	0	0	0	0	0	0	100	270	117	220	607	+ 10
William F.B. Vodrey	618	45	26	71	0	1	1	0	0	0	77	239	161	212	612	+ 6
TOTALS	17293	1501	1046	2547	4	15	19	6	5	11	2561	8116	3527	5636	17279	+ 14

# Year to Date Summary

# **SUMMARY FOR THE COURT January - October 2021**

_			_	-
7	כניי	I A	1	CT.
	$\Lambda$	I A	11 1	

		A	SSIGN	ED		JU	RY	ALS C	OUR	T			PENL	DING		+
NAME	PEND	CV	CR	TOT	CV	CR	TOT	CV	CR	TOT	DISP	, CV	FR	CR	TOT	-
Dick Ambrose	484	416	333	749	0	3	3	0	2	2	678	272	78	205	555	- 71
Richard A. Bell	612	419	349	768	0	3	3	1	4	5	876	264	92	148	504	+ 108
Deena R. Calabrese	477	421	316	737	3	4	7	2	0	2	750	198	113	153	464	+ 13
Maureen Clancy	417	418	289	707	1	2	3	1	1	2	710	202	91	121	414	+ 3
Cassandra Collier-Willia	483	415	354	769	0	0	0	0	2	2	699	223	103	227	553	- 70
Brian J. Corrigan	663	410	276	686	0	4	4	3	4	7	712	385	100	152	637	+ 26
Peter J. Corrigan	522	385	314	699	.0	5	5	1	1	2	680	265	65	211	541	- 19
Nancy A. Fuerst	451	385	276	661	0	2	2	2	1	3	641	227	93	151	471	- 20
Steven E. Gall	574	415	363	778	1	2	3	2	2	4	780	221	111	240	572	+ 2
Hollie L. Gallagher	427	411	283	694	2	1	3	3	0	3	687	245	58	131	434	- 7
Kelly A. Gallagher	522	406	348	754	1	7	8	1	4	5	774	214	131	157	502	+ 20
Shannon M. Gallagher	548	410	322	732	1	1	2	4	1	5	693	237	211	139	587	- 39
Daniel Gaul	493	407	349	756	0	5	5	0	2	2	675	229	127	218	574	- 81
Emily Hagan	491	414	290	704	0	3	3	0	3	3	710	197	102	186	485	+ 6
Ashley Kilbane	506	418	330	748	0	1	1	1	2	3	677	249	101	227	577	- 71
David T. Matia	535	402	312	714	0	8	8	1	r 1	2	769	222	128	130	480	+ 55
Timothy McCormick	485	412	282	694	1	1	2	2	4	6	727	274	84	94	452	+ 33
Nancy R. McDonnell	411	394	224	618	0	4	4	0	0	0	613	217	110	89	416	- 5
William T. McGinty	567	412	299	711	1	0	1	3	5	8	754	266	86	172	524	+ 43
Sherrie Miday	516	419	314	733	1	2	3	0	1	1	639	307	121	182	610	- 94
John P. O'Donnell	471	412	334	746	3	9	12	2	2	4	754	212	80	171	463	+ 8
John J. Russo	355	409	296	705	2	4	6	0	0	0	681	200	81	98	379	- 24
Joseph D. Russo	568	405	295	700	0	0	0	0	2 .	2	647	273	109	239	621	- 53
Michael J. Russo	467	396	286	682	1	2	3	2	2	4	631	249	98	171	518	- 51
Nancy Margaret Russo	258	435	287	722	0	0	0	5	1	6	709	122	69	80 -	271	- 13
Shirley Strickland Saffold	535	420	305	725	0	0	0	0	0	0	685	263	101	211	575	- 40
Andrew J. Santoli	465	410	339	749	0	0	0	1	0	1	724	261	97	132	490	- 25
Michael P. Shaughnessy	540	407	350	757	3	1	4	2	0	2	781	209	172	135	516	+ 24
Brendan J. Sheehan	98	154	121	275	0	1	1	1	1	2	220	86	30	37	153	- 55
John D. Sutula	700	410	363	773	1	2	3	1	1	2	716	349	120	288	757	- 57
Kathleen Ann Sutula	494	423	296	719	0	4	4	1	1	2	720	226	83	184	493	+ 1
Joan Synenberg	482	412	307	719	0	1	1	0	1	1	729	243	104	125	472	+ 10
Deborah M. Turner	553	421	359	780	0	3	3	1	1	2	726	270	117	220	607	- 54
William F.B. Vodrey	582	406	278	684	0	2	2	1	1	2	654	239	161	212	612	- 30
TOTALS	16752	13709	10439	24148	22	87	109	44	53	97	23621	8116	3527	5636	17279	- 527
										٥,		0.10				

# Corrections/Adjustments