

Statistics Report November 2021

Brendan J. Sheehan Administrative and Presiding Judge

TABLE OF CONTENTS

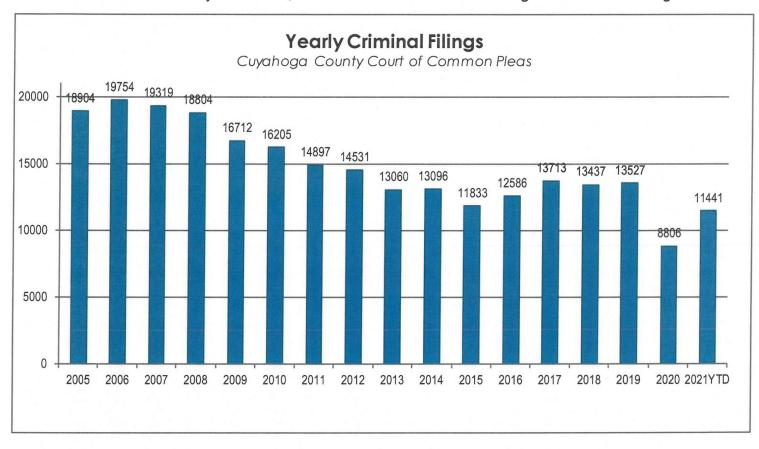
Criminal Statistics

Newly Filed, Re-Activated and Transferred in Cases	4
Yearly Criminal Terminations	5
Pending Criminal Cases End of Period	6
Clearance Rate	
Arrest to Disposition Timeline	8
Average Arrest to Disposition Timeline (Jail Cases)	9
Average Arrest to Disposition Timeline (Non-Jail Cases)	
Average Arrest to Disposition Timeline (Jail and Non-Jail Cases)	11
Yearly Average Arrest to Disposition Timeline	12
Indictments and Informations Filed With the Clerk of Courts	13
Bail Case Arraignment Activity	14
Overall Arraignment Statistics	15
Foreclosure Statistics	
Total Pending Judicial Foreclosure Cases Referred to Magistrates	17
Total Pending Tax Lien & Certificate Cases Referred to Magistrates	
Percentage of Pending Judicial Foreclosure Cases By Filing Year	19
Judicial Foreclosure Clearance Rate Year 2021	20
Avg. Number of Days to Disp. (Excl. Bank. Stays & Tax Lien & Tax Cert.)	21
Avg. Number of Days to Disp. (Excl. Bank. Stays & Incl. Tax Lien & Tax Cert.)	22
Total New Judicial Foreclosure Filings	23
New Marsh of Lien/Quiet Title/Partition Case Filings for Years 2005 – 2021 YTD	24
New Marsh of Lien/Quiet Title/Partition Case Filings by month for 2021 YTD	24
New Tax Lien & Certificate Filings for Years 2005 – 2021 YTD	25
New Tax Lien & Certificate Filings by Month for Year 2021 YTD	25
Total New Judicial Foreclosure Filings Years 2005 – 2021 YTD	26
Total New Judicial Foreclosure Filings by Month for Year 2021 YTD	26
Magistrate's Monthly Reports	27
Report CMSR1062 - Judicial Foreclosure Statistics by Judge	35
Monthly Summary	41
Year to Date Summary	43
Corrections/Adjustments	45

Criminal Case Statistics

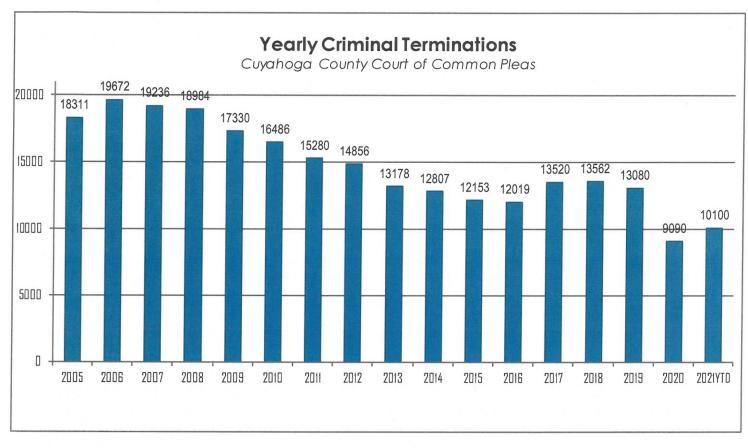
Newly Filed, Re-Activated and Transferred in Cases

The following chart is a representation of all filed cases in Cuyahoga County Court of Common Pleas from 2005 – November 2021. Newly filed cases are defined as having been arraigned and assigned to a Judge. Re-activated cases are defined as cases where a defendant was unavailable for trial and has now become ready to proceed. Transferred cases are defined as cases moved from one judge's docket to another. This could be due to re-assignment to a Mental Health Judge or after additional information indicates that by Court rule, the case should have been assigned to another Judge.



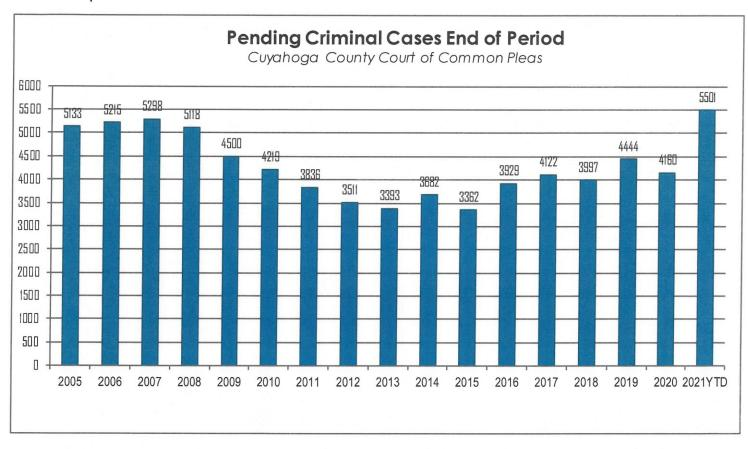
Yearly Criminal Terminations

The following chart represents cases that have been terminated by the court from 2005 – November 2021. These cases have been terminated either by trial; plea, dismissal or a defendant is unavailable for trial or sentencing.



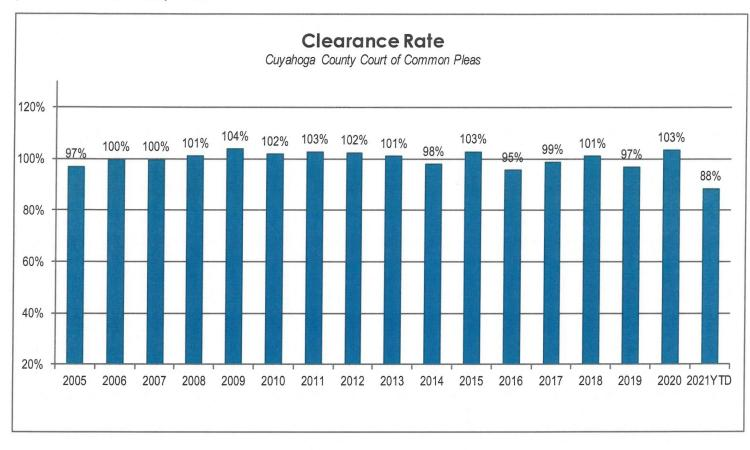
Pending Criminal Cases End of Period

The following chart represents the total number of cases pending at the end of the reporting period from 2005 – November 2021. Pending criminal cases at the end of the period is determined by adding the total number of pending cases at the beginning of the reporting period, and all newly filed, re-activated and transferred in cases. The total number of cases terminated in the period is subtracted from the sum total pending at the beginning of the period to give the value pending at the end of the period.



Clearance Rate

The Clearance Rate is the total number of outgoing cases as a percentage of the number of incoming cases. Clearance rate measures whether the court is keeping up with its incoming caseload. If cases are not disposed in a timely manner, a backlog of cases awaiting disposition will grow. A Clearance Rate of 100% indicates that at least as many cases have been filed, reopened, or reactivated in a period have been disposed.



Arrest to Disposition Timeline

Arrest to disposition timeline is a method to measure how felony cases flow through the Cuyahoga County Criminal Justice System. By capturing how long a case takes to move from stage to stage, we can examine where problems may exist and where potential improvements in case processing can be made.

The source data was extracted from the Cuyahoga County Court of Common Pleas Case Management System. The overall population of sample data was based on cases terminated in a given month excluding cases that have gone through diversion programs. A case is defined as a defendant and all charges involved in a single incident. The period for the extracted data is from November 2021.

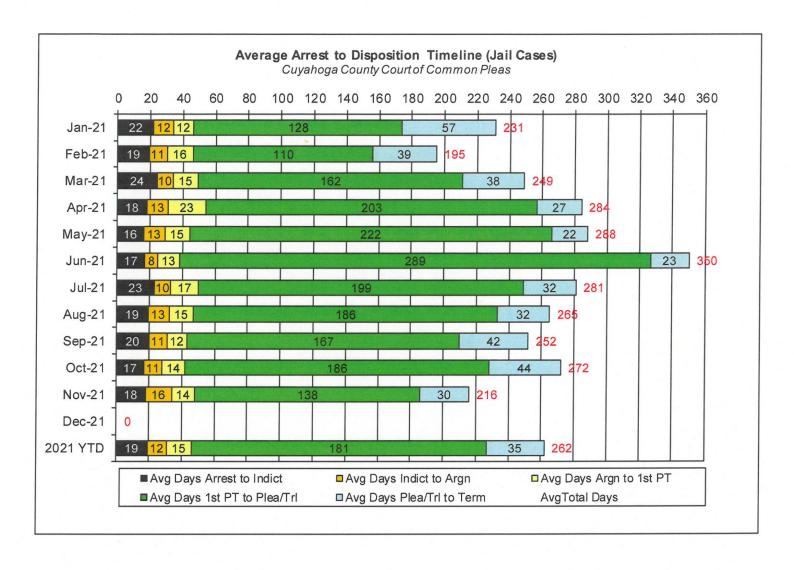
The stages examined were:

Arrest to Indictment
Indictment to Arraignment
Arraignment to 1st Pre-Trial
1st Pre-Trial to Plea/Trial
Plea/Trial to Termination

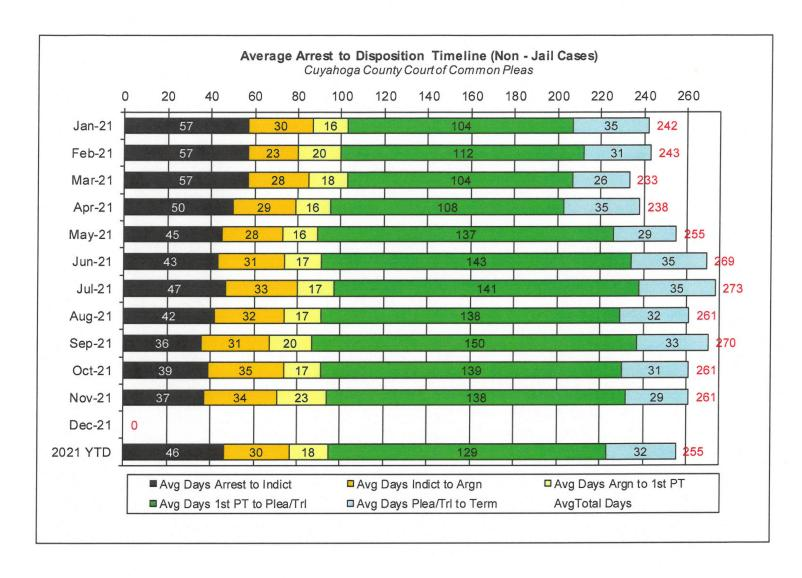
Due to the fact that each case may or may not have all of the stage date elements, a method to arrive at stage averages was applied. For a case to be included in the average for a stage there would need to be both dates for the given stage. A case would be included in the Arrest to Indictment stage if both arrest date and indictment date were available. This method was applied to each of the five stages. Next we calculated the total number of cases that met the date criteria for each of the ranges and also the total number of days between each date. To arrive at an average, the total number of days for each case in each range was calculated and divided by the total number of cases that met the date criteria. If a case had a time period or periods where the defendant was capiased or referred to the Psych Clinic, that amount of time was subtracted from the appropriate range. For re-indicted cases, the original arrest date is used.

The following three charts are for Jail, Non-Jail and combined Jail and Non-Jail cases. Jail and Non-Jail cases are defined by the posting of bond prior to plea or trial.

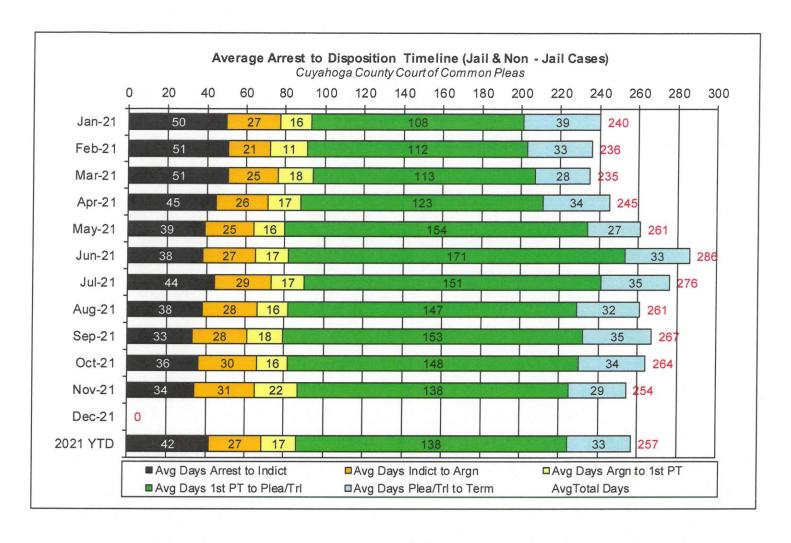
Average Arrest to Disposition Timeline (Jail Cases)



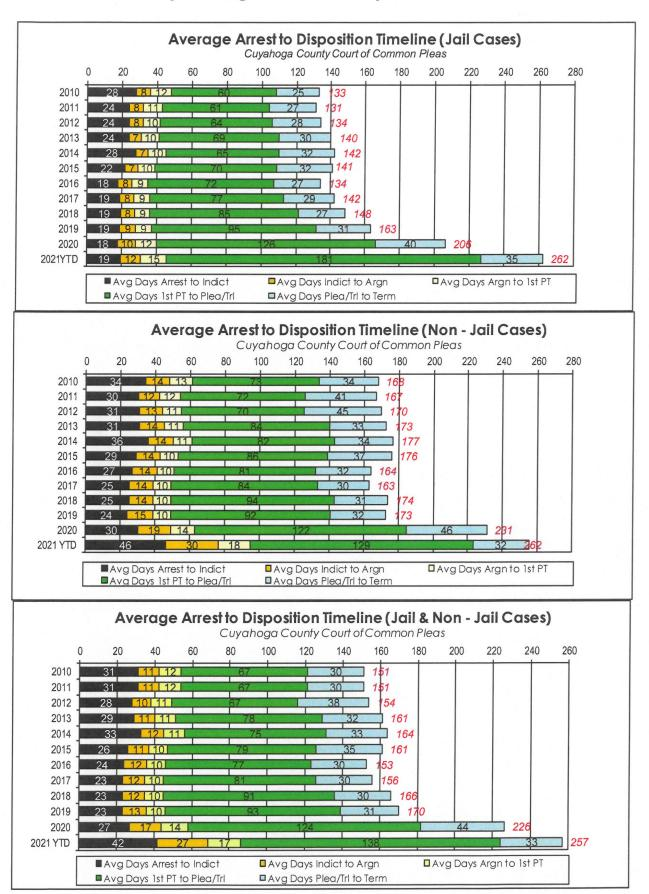
Average Arrest to Disposition Timeline (Non-Jail Cases)



Average Arrest to Disposition Timeline (Jail and Non-Jail Cases)

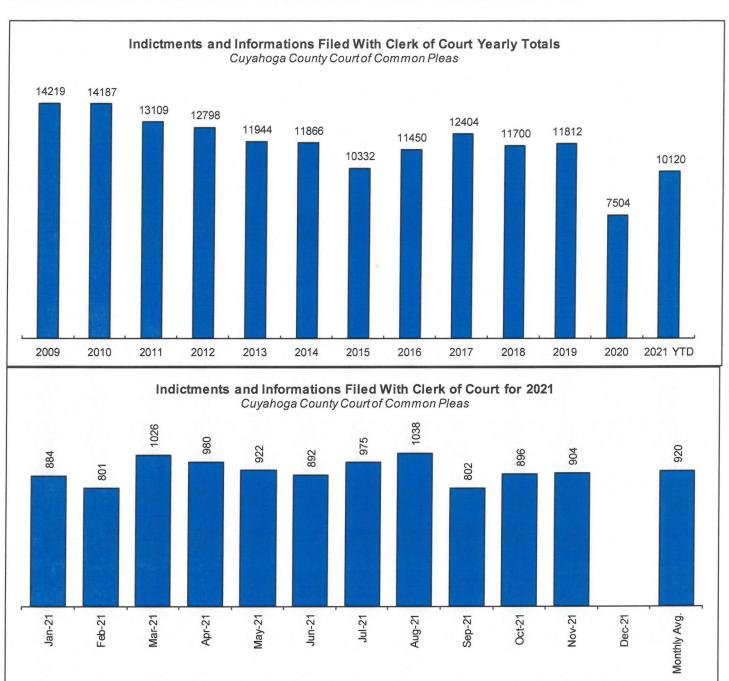


Yearly Average Arrest to Disposition Timeline



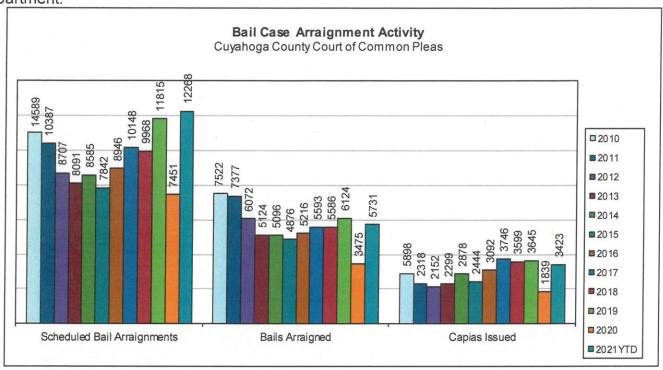
Indictments and Informations Filed With the Clerk of Courts

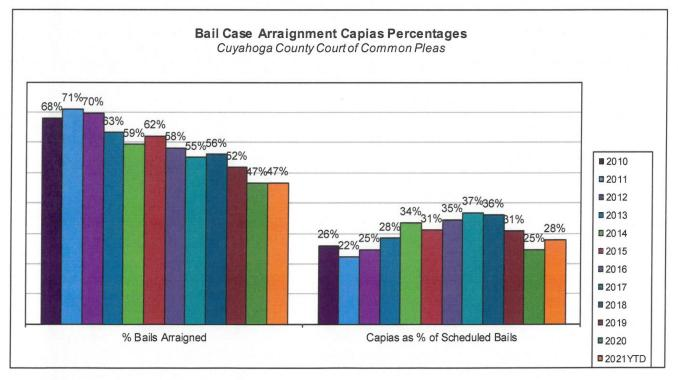
The following charts are reflective of Indictments and Informations filed with the Criminal Clerk of Courts from 2000. The source for this information was the Criminal Clerk's Office.



Bail Case Arraignment Activity

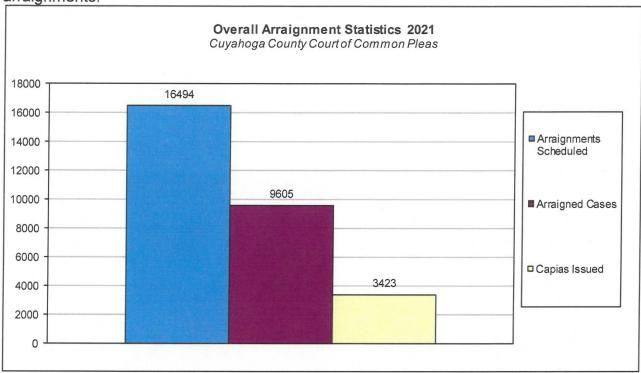
The following charts are reflective of arraignment activity where the defendant was not incarcerated at the time of arraignment. The source for this information was the Criminal Records Department.

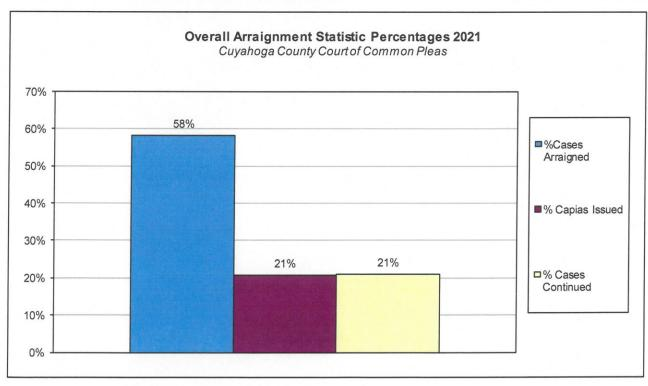




Overall Arraignment Statistics

The arraignment statistics were provided by the Criminal Records Department. They are provided to give a representation of arraignment activity in the Court in 2021. These statistics include jail and non – jail arraignments.



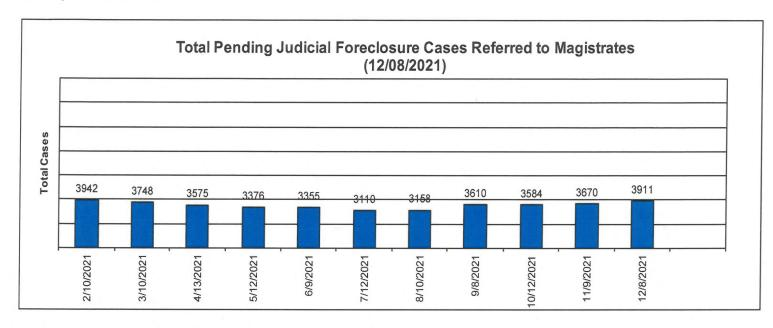


Judicial Foreclosure Statistics

¹ For clarification purposes, Foreclosure cases in this report are identified as Judicial Foreclosure filings (filing codes 1460 (Foreclosure Marsh. Of Lien), 1465(Tax Lien), 1466 (Tax Certificate), 1470 (Quiet Title), and 1480 (Partition)). These cases are different from Board of Revision Foreclosures, which are not reported here.

Total Pending Judicial Foreclosure Cases Referred to Magistrates

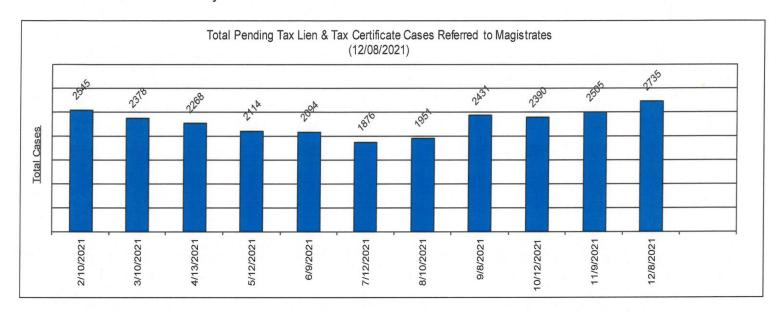
The following chart is a display of the total number of pending Judicial Foreclosure cases referred to the Magistrates on specific dates. The table below shows the number of these cases pending from each year since 2005.



	As of:	2/10/2021	3/10/2021	4/13/2021	5/12/2021	6/9/2021	7/12/2021	8/10/2021	9/8/2021	10/12/2021	11/9/2021	12/8/2021	
Year													
2011		0	0	0	0	0	0	0	0	0	0	0	
2012		1	1	1	1	1	1	1	1	1	1	1	
2013		2	2	2	1	1	1	1	1	1	1	1	
2014		3	4	4	4	4	4	4	4	4	3	3	
2015		6	6	7	7	6	6	6	6	5	5	5	
2016		10	9	8	8	9	8	8	7	7	7	6	
2017		16	15	15	13	12	11	12	11	11	12	12	
2018		60	58	50	47	44	41	43	36	30	26	27	
2019		721	631	577	514	483	425	385	350	312	278	263	
2020		2911	2660	2342	2021	1824	1496	1240	1073	865	713	651	
2021		212	362	569	760	971	1117	1458	2121	2348	2624	2942	
Total		3942	3748	3575	3376	3355	3110	3158	3610	3584	3670	3911	

Total Pending Tax Lien & Certificate Cases Referred to Magistrates

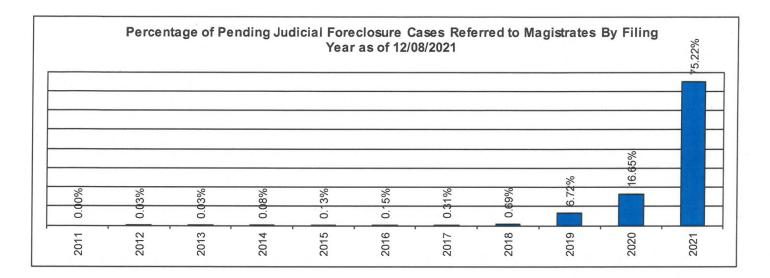
The following chart is a display of the number of pending tax Judicial Foreclosure cases referred to the Magistrates on specific dates. The table below shows the number of pending tax Judicial Foreclosure cases in each year since 2005.



	As of:	2/10/2021	3/10/2021	4/13/2021	5/12/2021	6/9/2021	7/12/2021	8/10/2021	9/8/2021	10/12/2021	11/9/2021	12/8/2021	
Year													
2010		1	1	1	1	1	1	1	1	1	1	1	
2011		0	0	0	0	0	0	0	0	0	0	0	
2012		1	1	1	1	1	1	1	1	1	1	1	
2013		2	2	2	1	1	1	1	1	1	1	1	
2014		0	1	1	1	1	1	1	1	1	1	1	
2015		5	5	6	6	5	5	7	7	5	5	5	
2016		3	3	3	3	4	2	2	2	2	2	2	
2017		2	2	2	1	1	1	1	0	0	1	1	
2018		16	13	9	9	8	6	7	7	6	4	4	
2019		249	183	157	131	122	94	76	70	55	52	52	
2020		2183	2007	1784	1533	1373	1083	872	748	585	483	440	
2021		83	160	302	427	577	681	982	1593	1733	1954	2227	
Total		2545	2378	2268	2114	2094	1876	1951	2431	2390	2505	2735	

Percentage of Pending Judicial Foreclosure Cases By Filing Year

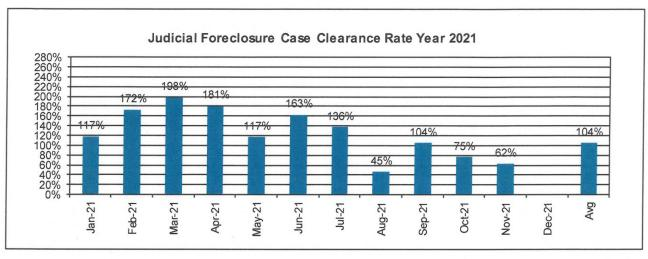
The following chart is a representation of the total number of pending Judicial Foreclosure cases by filing year expressed as a percentage on a specific date. The table below is the supporting data for this chart.

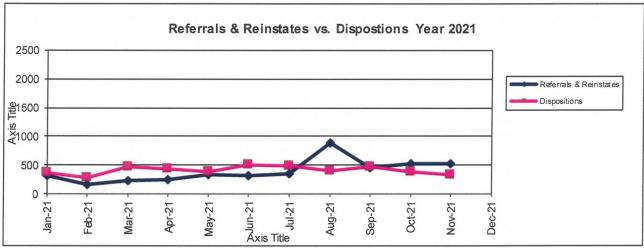


	As of:	12/8/2021	% of Total
Year			
2011		0	0.00%
2012		1	0.03%
2013		1	0.03%
2014		3	0.08%
2015		5	0.13%
2016		6	0.15%
2017		12	0.31%
2018		27	0.69%
2019		263	6.72%
2020		651	16.65%
2021		2942	75.22%
Total		3911	100.00%

Judicial Foreclosure Clearance Rate Year 2021

The Clearance Rate is the number of outgoing cases as a percentage of the number of incoming cases. Clearance rate measures whether the court is keeping up with its incoming caseload. If cases are not disposed in a timely manner, a backlog of cases awaiting disposition will grow. A Clearance Rate of 100% indicates that at least as many cases as have been filed, reopened, or reactivated in a period have been disposed.

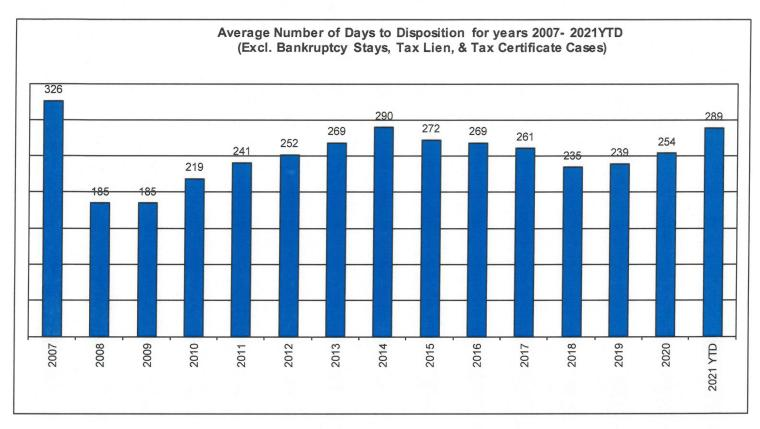


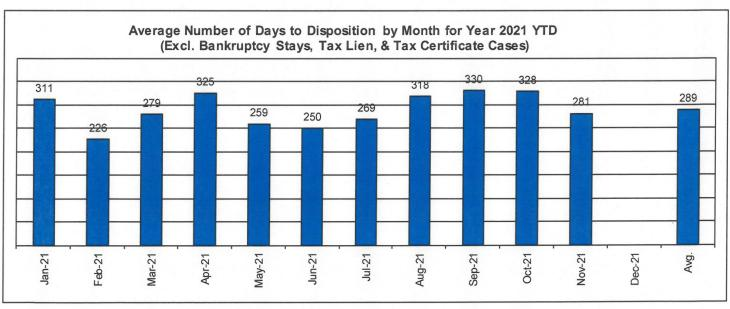


	Referrals &		Clearance
	Reinstates	Dispositions	Rate
Jan-21	316	371	117%
Feb-21	167	288	172%
Mar-21	234	463	198%
Apr-21	243	439	181%
May-21	326	380	117%
Jun-21	310	504	163%
Jul-21	359	490	136%
Aug-21	887	400	45%
Sep-21	456	474	104%
Oct-21	522	393	75%
Nov-21	531	328	62%
Dec-21			
Avg	396	412	104%
Total	4351	4530	

Avg. Number of Days to Disp. (Excl. Bank. Stays & Tax Lien & Tax Cert.)

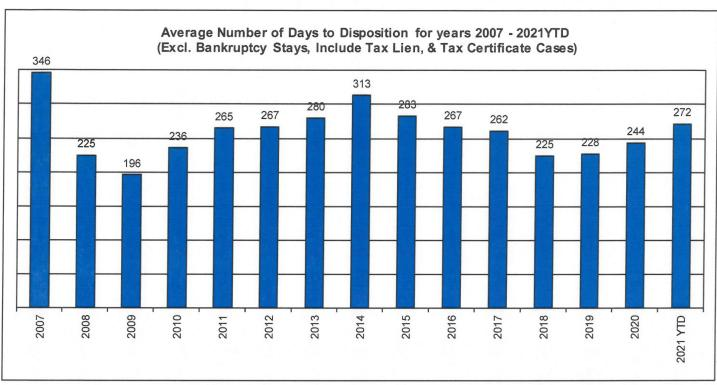
The average number of days to disposition is the number of days from filing to a final disposition entry being filed with the Clerk of Court. The data sample is based on all judicial foreclosure cases terminated by decree or dismissal (cases terminated by bankruptcy are not included) in a month. Each case is examined to determine the number of days between filing and termination with the periods that a case may have been in bankruptcy subtracted. Adding the total days of all of the cases minus bankruptcy periods and dividing by the total number of cases calculates the average. In the following chart, tax judicial foreclosure cases are excluded.

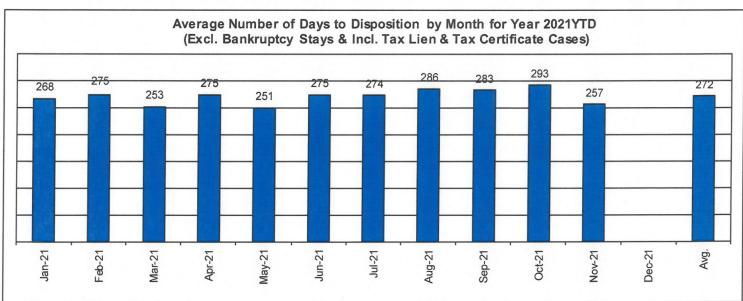




Avg. Number of Days to Disp. (Excl. Bank. Stays & Incl. Tax Lien & Tax Cert.)

The average number of days to disposition is the number of days from filing to a final disposition entry being filed with the Clerk of Court. The data sample is based on all Judicial Foreclosure cases terminated by decree or dismissal (cases terminated by bankruptcy are not included) in a month. Each case is examined to determine the number of days between filing and termination with the periods that a case may have been in bankruptcy subtracted. Adding the total days of all of the cases minus bankruptcy periods and dividing by the total number of cases calculates the average. In the following chart, all types of Judicial Foreclosure cases are included.

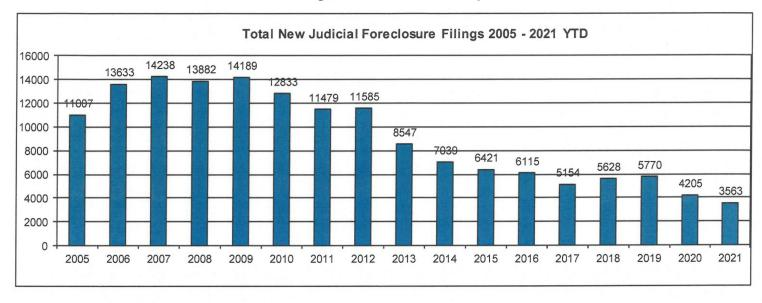




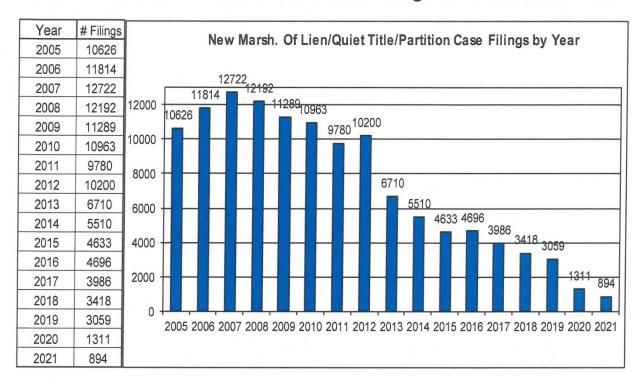
Total New Judicial Foreclosure Filings

The following charts are provided as a historical view of new judicial foreclosure filings.

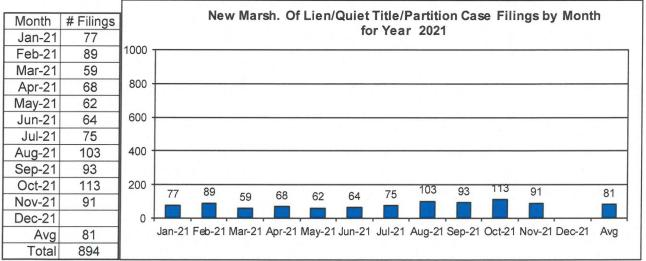
- 1. Total New Judicial Foreclosure Filings from 2000 2021 by year
- 2. Total New Marsh of Lien/Quiet Title/Partition Filings from 2005 2021 by month
- 3. Total New Tax Lien & Tax Certificate Filings for 2005 2021 by month
- 4. Total New Judicial Foreclosure Filings from 2005 2021 by month



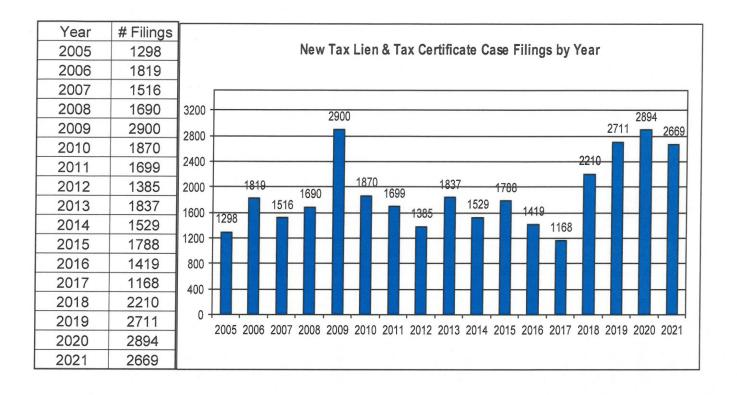
New Marsh of Lien/Quiet Title/Partition Case Filings for Years 2005 - 2021 YTD



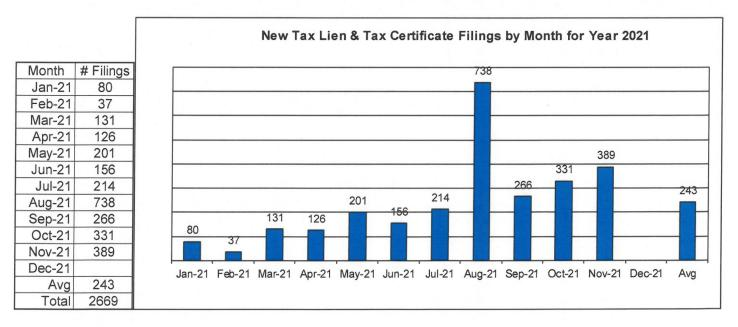
New Marsh of Lien/Quiet Title/Partition Case Filings by month for 2021 YTD



New Tax Lien & Certificate Filings for Years 2005 - 2021 YTD

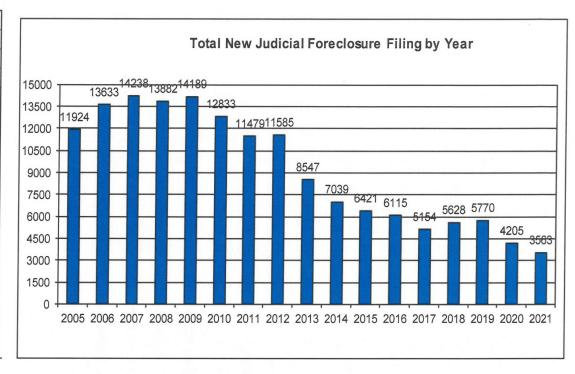


New Tax Lien & Certificate Filings by Month for Year 2021 YTD

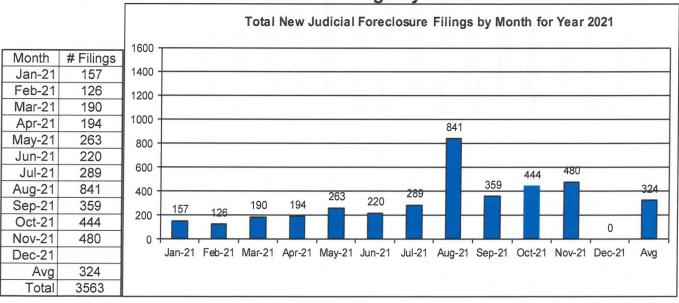


Total New Judicial Foreclosure Filings Years 2005 - 2021 YTD

Year	# Filings
2005	11924
2006	13633
2007	14238
2008	13882
2009	14189
2010	12833
2011	11479
2012	11585
2013	8547
2014	7039
2015	6421
2016	6115
2017	5154
2018	5628
2019	5770
2020	4205
2021YTD	3563



Total New Judicial Foreclosure Filings by Month for Year 2021 YTD



Magistrate's Monthly Reports

The Magistrates' Monthly Report consists of 5 reports. Below is a description of each.

Magistrate's Monthly Supplemental Journal Entry Report (R415)

Retrieves total number of supplemental entries and Decrees of Confirmation of Sheriff's sale created during a specific period. A supplemental entry is any journal created by a magistrate, which does not close out a case. For example, any magistrate's order (MG) setting a hearing, any journal entry (JE) ruling on a motion, journals confirming Sheriff's sales, etc.).

Magistrate's Full Disposition Count by Magistrate Report (R413)

Retrieves total number of cases disposed of during a specific period. The dispositions are grouped by Magistrate and then broken down by the type of disposition (i. e. Default, Dismissed with Prejudice, Dismissed without Prejudice, etc.) This report can be printed three different ways. Including tax cases (Full Dispositions), excluding tax cases (Non-Tax Dispositions), and Tax cases only (Tax Dispositions).

Magistrate's Monthly Cases Referred/Reinstated Report (R418)

Retrieves newly filed cases referred to the Magistrates Dept. and cases previously disposed by the Magistrates Dept. that are reinstated and re-referred to the magistrates. The cases are separated by Tax (filing code 1465; Tax Judicial Foreclosure & 1466; Tax Certificate Judicial Foreclosure) and Non-Tax (1460; Judicial Foreclosure Marsh. Of Lien, 1480; Partition, 1470; Quiet Title, misc. (i. e. 1391; Contract Other, etc.).

Magistrate's Monthly Hearing Totals Report (R3146)

Retrieves total number of hearings held during one month. The hearings are grouped by Magistrate and then broken down by what type hearing was held (i. e. Default, Pretrial, etc.).

Magistrate's Monthly Case Load Report (R3147)

Retrieves individual caseload totals for individual magistrates during a specific period. The cases are grouped by magistrate and then broken down by case type (i. e. tax judicial foreclosure, tax certificate judicial foreclosure and non-tax judicial foreclosure).

DATE: 12/08/2021 TIME: 8:40 AM OFFICE OF THE MAGISTRATES

MAGISTRATE'S MONTHLY SUPPLEMENTALS BY CASE *
REPORTING PERIOD: NOVEMBER 2021

PAGE: 1 CMSR415D

SUPPLEMENTALS		
AUGUSTYN		233
BAKER		0
BUCHA		243
DAY		259
DYKE		146
GONZALEZ		0
GOZELANCZYK		234
HEGYES		162
HIPPLEY		0
JACKSON		176
JACKSON		155
KLEIN		134
LUCAS		53
LUNSFORD		48
WEISS		0
UNACCOUNTED	FOR	0
	TOTAL	1843
CONFIRMATIONS		
	TOTAL	1

OFFICE OF THE MAGISTRATES

Full Disposition Count by Magistrate REPORTING PERIOD: FROM 11/01/2021 TO 11/30/2021

REPORTING PERIOD:

Decrees Defaults

Other

Dismissals

Bankruptcy Ref. Vacated

Grand Total

Court Trial

212 60

135

17

112 4

0

328

PAGE: 1 CMSR413

	Dispose Type	Tax Cert.		Total
KCA	D 1			
	Bank Def	0 2	0	
	Dism	0	4	
	Ref. Vacate	0	0	
	Court Trial	0	0	
MAG'S T	Other	0 2	13 17	1 2
MAGSI	OIAL	2	17	<u> 2</u>
SMB				
SIVID	Bank	0	0	
	Def	0	0	
	Dism	0	3	9
	Ref. Vacate Court Trial	0	0	(
	Other	0	10	13
MAG'S T		0	13	28
	•			
CD	Bank	0	0	. (
	Def	3	0	4
	Dism	2	6	16
	Ref. Vacate	0	0	(
	Court Trial Other	0	0 8	14
MAG'S T		5	14	3
JTD	Bank	0	0	1
	Def	3	Ö	8
	Dism	0	8	12
	Ref. Vacate	0	0	(
	Court Trial Other	0 1	0	16
MAG'S T		4	16	36
BSG	Bank	0	0	0
	Def	3	Ö	14
	Dism	2	2	11
	Ref. Vacate	0	0	0
	Court Trial Other	0	0 12	1 18
MAG'S To		5	14	44
DKH	Bank	0	1	2
	Def	2	0	9
	Dism	4	4	17
	Ref. Vacate	0	0	0
	Court Trial Other	0	0 16	2 18
MAG'S TO		7	21	48
ADZ.				
ARJ	Bank	0	1	1
	Def	Ö	0	4
	Dism	1	1	13
	Ref. Vacate	0	0	0
	Court Trial Other	2	11	18
MAG'S TO		3	13	<u>36</u>
		2		
TI T				
JLJ	Ronk	Λ	Ω	Λ
JLJ	Bank Def	0 4	0	0
JLJ	Bank Def Dism			

DATE: 12/08/2021

TIME: 8:43 AM

1		(_	()
	I	1	I	₹	()

U10.3

OFFICE OF THE MAGISTRATES

Full Disposition Count by Magistrate REPORTING PERIOD: FROM 11/01/2021 TO 11/30/2021

PAGE: 2 CMSR413

MagID	Dispose Type	Tax Cert.	Tax Treas.	Total
	Ref. Vacate	0	0	0
	Court Trial	0	0	0
	Other	0	11	15
MAG'S	TOTAL	5	12	<u>31</u>
	7			
MK	manage of the second			
	Bank	0	0	0
	Def	1	0	4
	Dism	0	1	7
	Ref. Vacate	0	0	0
	Court Trial	0	0	4
	Other	0	6	6
MAG'S	TOTAL	1	7	<u>21</u>
PL		-		
	Bank	0	0	0
	Def	0	0	0
	Dism	0	2	10
	Ref. Vacate	0	0	0
	Court Trial	0	0	2
	Other	0	0	0
MAG'S	TOTAL	0	2	12
GL	¥.			
	Bank	0	0	0
	Def	0	0	1
	Dism	0	1	3
	Ref. Vacate	0	0	0
	Court Trial	0	0	0
	Other	1	0	2
MAG'S	TOTAL	î	1	<u>6</u>
1111100	91	-		~

DATE: 12/08/2021

TIME: 8:43 AM

DATE: 12/08/2021 **TIME:** 09:04 AM

OFFICE OF THE MAGISTRATES MAGISTRATE'S MONTHLY REF/REIN CASES FROM 11/01/2021 TO 11/30/2021

CMSR418

MAGISTRATE			NEW REFE				REINSTA		m . 1	
		Tax Treas.	Tax Cert.	Non-Tax	Total	Tax Treas.	Tax Cert.	Non-Tax	Total	
AUGUSTYN/KEVIN/C		19	4	14	37	1	0	0	1	
BUCHA/STEPHEN/M		23	0	12	35	0	0	1	1	
DAY/CHRISTOPHER/		39	3	12	54	0	0	1	1	
DYKE/JOHN/T		35	0	14	49	0	1	0	1	
GOZELANCZYK/BRIAN/S		36	1	14	51	0	0	0	0	
HEGYES/DEAN/K		30	5	20	55	0	0	0	0	
JACKSON/AMY/R		34	2	14	50	0	0	2	2	
JACKSON/JIM/L		36	0	4	40	2	0	. 1	3	
KLEIN/MONICA/		42	0	8	50	0	0	0	0	
LUCAS/PAUL/		34	5	15	54	0	0	0	0	
LUNSFORD/GINA/		30	5	12	47	0	0	0	0	
TOTAL		358	25	139	522	3	1	5	9	
COMBINED TOTAL	531									

COMBINED TOTAL

DATE: 12/08/2021 TIME: 08:43 AM

OFFICE OF THE MAGISTRATES MAG MONTHLY HEARING TOTALS Reporting Period: November 2021

447

Monthly Hearing Total

PAGE: 1 CMSR3146

AUGUSTYN Default Hearings	0
Tax Hearings Pretrials	0 36
TOTAL:	36
BUCHA	
Default Hearings Tax Hearings	0
Pretrials	64
TOTAL:	64
DAY	
Default Hearings Tax Hearings	0
Pretrials	34
TOTAL:	34
DYKE	
Default Hearings Tax Hearings	0 2
Pretrials	29
TOTAL:	31
GOZELANCZYK	
Default Hearings Tax Hearings	0
Pretrials	38
TOTAL:	38
HEGYES	
Default Hearings Tax Hearings	0
Pretrials	41
TOTAL:	41
JACKSON	
Default Hearings Tax Hearings	0
Pretrials	68
TOTAL:	68
JACKSON	
Default Hearings	1
Tax Hearings Pretrials	0 62
TOTAL:	63
KLEIN	
Default Hearings	0
Tax Hearings Pretrials	0 43
TOTAL:	43
LUCAS	
Default Hearings	0
Tax Hearings Pretrials	25

OFFICE OF THE MAGISTRATES MAG MONTHLY HEARING TOTALS

DATE: 12/08/2021 **Reporting Period: November 2021** TIME: 08:43 AM

PAGE: 2 CMSR3146

TOTAL:	25
LUNSFORD Default Hearings	0
Tax Hearings	0
Pretrials	4
TOTAL:	4

DATE: 12/08/2021 TIME: 8:43 AM Office of the Magistrates Magistrate's Monthly Case Load MONTH: NOVEMBER 2021 PAGE: 1 CMSR3147

Magistrate Name	Non Tax Total	Tax C	ert.	Tax Treas.	Total Tax	Total Cases
AUGUSTYN	55	14		124	138	193
BUCHA	88	9		131	140	228
DAY	92	23		163	186	278
DYKE	63	20		174	194	257
GOZELANCZYK	139	19		248	267	406
HEGYES	133	18		249	267	400
JACKSON	123	27		244	271	394
JACKSON	128	21		245	266	394
KLEIN	81	19		212	231	312
LUCAS	196	36		417	453	649
LUNSFORD	116	28		206	234	350
WEISS	0	0		1	1	1
No	n Tax Total: 1214	Cert.Tax Total: 234	Tax Treas. To	otal: 2414]	Total Tax: 2648	Total Cases: 3862

Report CMSR1062 - Judicial Foreclosure Statistics by Judge

Report CMSR1062 provides a list of judicial foreclosure case activity for each Judge. The report identifies how many cases were pending at the beginning of the period. The new cases filed and cases that were transferred in or reactivated are added to the number pending at the beginning of the period. It then shows the type and number of terminations for the period. The total terminations are subtracted from the total pending which provides the pending at the end of the period.

DATE: 12/08/2021 TIME: 08:35 AM Foreclosure Statistics by Judge Reporting Period: November 2021

PAGE: 1 CMSR1062

Judge						
AMBROSE, DICK						T . 1
Pending at Beg of Period 80		New Cases Filed 16	Cases Tra	ansferred In / Reactiv	vated	Total 96
Terminations				-	0.1	m . 1
Bankruptcy 0	Default 0		Court Trial 0	Dismiss 3	Other 1	Total 4
				Total Pending at 1	End of Period	92
BELL, RICHARD A		=1		2		
Pending at Beg of Period 92		New Cases Filed	Cases Tra	insferred In / Reactiv	vated	Total 105
Terminations		12		1		103
Bankruptcy 0	Default 3	RefVacated 0	Court Trial 0	Dismiss 2	Other 4	Total 9
				End of Period	96	
CALABRESE, DEENA R Pending at Beg of Period		New Cases Filed	Casas Tra	nsferred In / Reactiv	rated	Total
Pending at Beg of Period		New Cases Filed 20	Cases Ira	0	aicu	134
Terminations Bankruptcy	Default	RefVacated	Court Trial	Dismiss	Other	Total
0	1	0	0	2	3	6
				Total Pending at I	End of Period	128
CLANCY, MAUREEN		N. C. C. Filed	C T			Total
Pending at Beg of Period 92		New Cases Filed 14	Cases Ira	nsferred In / Reactiv 0	ated	106
Terminations Bankruptcy 0	Default 0	RefVacated 0	Court Trial	Dismiss 0	Other	Total
	v			Total Pending at E	End of Period	105
COLLIER-WILLIAMS, CASSANDRA						1.9
Pending at Beg of Period 104		New Cases Filed 10	Cases Tran	nsferred In / Reactiv 1	ated	Total 115
Terminations Bankruptcy	Default	RefVacated	Court Trial	Dismiss	Other	Total
0	3	0	0	3	4	10
				Total Pending at E	End of Period	105
CORRIGAN, BRIAN J						
Pending at Beg of Period 103		New Cases Filed 19	Cases Trai	nsferred In / Reactive 0	ated	Total 122
Terminations		19		O		
Bankruptcy 0	Default 1	RefVacated 0	Court Trial 0	Dismiss 1	Other 2	Total 4
				Total Pending at E	and of Period	118
CORRIGAN, PETER J						2
Pending at Beg of Period 66		New Cases Filed 12	Cases Tran	nsferred In / Reactiva 1	ated	Total 79
Terminations			E CONTRACTOR CONTRACTOR			
Bankruptcy 0	Default 3	RefVacated 0	Court Trial 0	Dismiss 2	Other 1	Total 6
				Total Pending at E	nd of Period	73
×				Total I cliding at E	71G 01 1 CHOU	13

DATE: 12/08/2021 TIME: 08:35 AM Foreclosure Statistics by Judge Reporting Period: November 2021

PAGE: 2 CMSR1062

Judge							
	t Beg of Period 93		New Cases Filed 4	Cases Tra	nsferred In / Reactiv	vated	Total 98
Terminations	Bankruptcy 0	Default 2	RefVacated 0	Court Trial 0	Dismiss 2	Other 4	Total 8
					Total Pending at I	End of Period	90
	t Beg of Period		New Cases Filed	Cases Tra	nsferred In / Reactiv 0	rated	Total
Terminations	Bankruptcy 1	Default 1	RefVacated 0	Court Trial 0	Dismiss 4	Other 4	Total
					Total Pending at I	End of Period	116
GALLAGHER, HOLLIE I Pending a	L t Beg of Period 59		New Cases Filed	Cases Trai	nsferred In / Reactiv	ated	Total 73
Terminations	Bankruptcy 0	Default 0	RefVacated 0	Court Trial 0	Dismiss 4	Other 1	Total 5
					Total Pending at E	and of Period	68
GALLAGHER, KELLY A Pending at	- 1	New Cases Filed 20	Cases Trai	ated	Total 152		
Terminations	Bankruptcy 0	Default 2	RefVacated 0	Court Trial 0	Dismiss 1	Other 4	Total 7
					Total Pending at E	ind of Period	145
	N M Beg of Period 212		New Cases Filed 18	Cases Tran	nsferred In / Reactive 0	ated	Total 230
Terminations	Bankruptcy 0	Default 0	RefVacated 0	Court Trial 0	Dismiss 3	Other 0	Total 3
					Total Pending at E	nd of Period	227
	Beg of Period 127	. 1	New Cases Filed 16	Cases Tran	nsferred In / Reactive	ated	Total 143
Terminations	Bankruptcy 0	Default 2	RefVacated 0	Court Trial	Dismiss 2	Other 3	Total 7
				Total Pending at End of Period		nd of Period	136
1	Beg of Period 102	1	New Cases Filed 16	Cases Tran	sferred In / Reactive 0	ated	Total 118
Terminations	Bankruptcy 0	Default 2	RefVacated 0	Court Trial	Dismiss 2	Other 2	Total 6
					Total Pending at E	nd of Period	112

KILBANE, ASHLEY

DATE: 12/08/2021 TIME: 08:35 AM Foreclosure Statistics by Judge Reporting Period: November 2021

PAGE: 3 CMSR1062

Judge							
	at Beg of Period 102	9	New Cases Filed	Cases Tra	ansferred In / Reactiv	ated	Total 116
Terminations	Bankruptcy 0	Default 1	RefVacated 0	Court Trial 0	Dismiss 3	Other 4	Total 8
					Total Pending at I	End of Period	108
MATIA, DAVID T				+			
Pending	at Beg of Period 128		New Cases Filed 15	Cases Tra	nsferred In / Reactiv 0	ated	Total
Terminations		D C 1		G	D :	0.1	
	Bankruptcy 1	Default 5	RefVacated 0	Court Trial 0	Dismiss 5	Other 9	Total 20
	Total Pending at End of Perio				and of Period	123	
	HY at Beg of Period 84		New Cases Filed 20	Cases Tra	nsferred In / Reactive	ated	Total 104
Terminations	Bankruptcy 0	Default 4	RefVacated 0	Court Trial	Dismiss 2	Other 6	Total 12
					Total Pending at E	nd of Period	92
MCDONNELL, NANCY	R	12					*
Pending at Beg of Period 109			New Cases Filed 12	Cases Trai	nsferred In / Reactive 0	ated	Total 121
	Bankruptcy 0	Default 1	RefVacated 0	Court Trial 0	Dismiss 5	Other 5	Total 11
					Total Pending at E	nd of Period	110
	at Beg of Period		New Cases Filed	Cases Tran	nsferred In / Reactive	ated	Total
Terminations	Bankruptcy 0	Default 0	RefVacated 0	Court Trial	Dismiss 2	Other 2	Total 4
					Total Pending at E	nd of Period	96
MIDAY, SHERRIE							į.
	at Beg of Period 123	1	New Cases Filed 16	Cases Tran	nsferred In / Reactiva 2	ted	Total 141
Terrimations	Bankruptcy 0	Default 5	RefVacated 0	Court Trial 0	Dismiss 1	Other 3	Total 9
					Total Pending at En	nd of Period	132
	at Beg of Period 81	1	New Cases Filed 18	Cases Tran	sferred In / Reactiva 0	ted	Total 99
Terminations	Bankruptcy 0	Default 5	RefVacated 0	Court Trial 0	Dismiss 3	Other 6	Total 14
					Total Pending at Er		85

DATE: 12/08/2021 TIME: 08:35 AM Foreclosure Statistics by Judge

Reporting Period: November 2021

PAGE: 4 CMSR1062

Judge							
Pending at Beg	of Period 82		New Cases Filed 15	Cases Tra	nsferred In / Reactiv	vated	Total 98
Terminations B	ankruptcy 0	Default 1	RefVacated 0	Court Trial	Dismiss 1	Other 3	Total
					Total Pending at I	End of Period	93
RUSSO, JOSEPH D Pending at Beg	of Period 109	-	New Cases Filed	Cases Trai	nsferred In / Reactiv	vated	Total 126
Terminations Ba	ankruptcy 1	Default 1	RefVacated 0	Court Trial	Dismiss 2	Other 6	Total 10
N _a					Total Pending at I	End of Period	116
RUSSO, MICHAEL J Pending at Beg of Period 99 Terminations			New Cases Filed	Cases Tran	nsferred In / Reactiv 2	rated	Total 114
	nkruptcy 0	Default 2	RefVacated 0	Court Trial 0	Dismiss 4	Other 6	Total 12
					Total Pending at E	End of Period	102
RUSSO, NANCY MARGARET Pending at Beg of Period 69		5 A	New Cases Filed	Cases Tran	Cases Transferred In / Reactivated 0		
Terminations Ba	nkruptcy 0	Default 0	RefVacated 0	Court Trial	Dismiss 8	Other 2	Total
					Total Pending at E	and of Period	74
AFFOLD, SHIRLEY STRICKI Pending at Beg Terminations	LAND of Period 105		New Cases Filed	Cases Tran	sferred In / Reactiva	ated	Total 120
	nkruptcy 0	Default 2	RefVacated 0	Court Trial 0	Dismiss 2	Other 4	Total 8
				•	Total Pending at E	nd of Period	112
ANTOLI, ANDREW J. Pending at Beg (of Period 97		New Cases Filed	Cases Tran	sferred In / Reactive	ated	Total 105
Terminations Ba	nkruptcy 0	Default 0	RefVacated 0	Court Trial 0	Dismiss 4	Other 4	Total 8
					Total Pending at E	nd of Period	97
HAUGHNESSY, MICHAEL P Pending at Beg of	of Period 174		New Cases Filed	Cases Trans	sferred In / Reactiva	ated	Total 186
Terminations Bar	nkruptcy 0	Default 1	RefVacated 0	Court Trial	Dismiss 2	Other 4	Total 7
					Total Pending at En	nd of Period	179

U10.3

DATE: 12/08/2021 TIME: 08:35 AM Foreclosure Statistics by Judge Reporting Period: November 2021

PAGE: 5 CMSR1062

Judge	1	1 - 1					=
Pending at Beg of Terminations	Period 31		New Cases Filed 7	Cases Tra	nsferred In / Reactiv 0	rated	Total 38
	kruptcy 0	Default 1	RefVacated 0	Court Trial 0	Dismiss 0	Other 0	Total 1
					Total Pending at I	End of Period	37
SUTULA, JOHN D Pending at Beg of			New Cases Filed	Cases Tra	nsferred In / Reactiv	rated	Total
Terminations	121		. 11		0		132
Banl	cruptcy 0	Default 7	RefVacated 0	Court Trial 0	Dismiss 4	Other 7	Total 18
					Total Pending at I	End of Period	114
SUTULA, KATHLEEN ANN Pending at Beg of Terminations	NN Beg of Period New Cases Filed Cases Transferred In / Reactivated 83 14 1						Total 98
	cruptcy 0	Default 3	RefVacated 0	Court Trial	Dismiss 1	Other 5	Total 9
					Total Pending at E	and of Period	89
SYNENBERG, JOAN Pending at Beg of	Period 104		New Cases Filed	Cases Trai	nsferred In / Reactive	ated	Total 121
Terminations Bank	cruptcy 0	Default 0	RefVacated 0	Court Trial	Dismiss 3	Other 5	Total 8
					Total Pending at E	nd of Period	113
URNER, DEBORAH M Pending at Beg of	Period 118		New Cases Filed	Cases Tran	nsferred In / Reactive	ated	Total 134
Terminations Bank	ruptcy 0	Default 1	RefVacated 0	Court Trial	Dismiss 2	Other 6	Total 9
					Total Pending at E	nd of Period	125
VODREY, WILLIAM F. B. Pending at Beg of Period 163			New Cases Filed	Cases Tran	sferred In / Reactive	ated	Total 176
Terminations Bank	ruptcy 0	Default 0	RefVacated 0	Court Trial	Dismiss 0	Other 0	Total 0
					Total Pending at E	nd of Period	176

Monthly Summary

MONTHLY SUMMARY November 2021

TRIALS

Dick Ambrose PEND CV CR TOT CV CR TOT CV CR TOT CV CR TOT DKSP CV FR CR TOT CV TOT CV CR TOT DKSP CV FR CR TOT CV CV TOT CV CV TOT CV CV CV CV CV CV CV C			AS	SIGN	ED		JU		ALS C	OUR	r			PEND	ING		+
Richard A. Bell 504 42 27 89 0 0 1 1 1 1 0 0 1 84 264 99 129 479 +25 Deema R. Caliabrese 464 45 39 84 0 0 0 0 0 0 0 0 0 0 73 184 126 165 475 -11 Maureen Clancy 414 44 27 771 0 2 2 2 1 0 0 1 58 198 105 124 427 -13 Cassandra Collier-Willia 563 41 37 78 0 0 0 0 0 0 0 0 0 0 72 381 115 147 643 -6 Peter J. Corrigan 637 40 38 78 1 0 0 1 0 0 0 0 0 72 381 115 147 643 -6 Peter J. Corrigan 541 41 33 74 0 1 1 1 0 0 1 0 0 0 0 75 239 190 151 470 +1 1 3 Nancy A. Fuerst 471 40 34 74 0 1 1 1 0 0 0 0 0 0 75 239 190 151 470 +1 1 1 1 1 1 1 1 1 1 1 1 1 1 1 1 1 1 1	NAME	PEND	CV	CR	TOT	CV	CR	TOT	CV	CR	TOT	DISP	CV	FR	CR	TOT	
Denia R. Caliabrese	Dick Ambrose	555	44	23	67	0	0	0	0	0	0	86	254	90	192	536	+ 19
Maureen Cliancy 414 44 27 71 80 2 2 1 0 0 1 58 198 105 124 427 -13 Cassandra Collier-Willia 563 41 37 78 0 0 0 0 0 0 0 0 0 97 217 104 213 534 +19 Bifan J. Corrigan 637 40 38 78 1 0 0 1 1 0 0 0 0 0 72 381 115 147 643 -6 Peter J. Corrigan 541 41 33 74 0 1 1 1 0 0 1 0 0 0 72 381 115 147 643 -6 Peter J. Corrigan 541 41 33 74 0 1 1 1 0 0 0 0 0 0 72 381 115 147 643 -6 Peter J. Corrigan 541 41 33 74 0 1 1 1 0 0 0 0 0 0 75 22 90 0 151 147 141 141 141 141 141 141 141 141 14	Richard A. Bell	504	42	27	69	0	1	1	1	0	1	94	254	96	129	479	+ 25
Cassandria Collier-Willia 563	Deena R. Calabrese	464	45	39	84	0	0	0	0	0	0	73	184	126	165	475	- 11
Brian J. Corrigan	Maureen Clancy	414	44	27	71	0	2	2	1	0	1	58	198	105	124	427	- 13
Peter J. Corrigan 541 41 33 74 0 1 1 1 1 0 1 61 273 72 209 554 -13 Nancy A. Fuerst 471 40 34 74 0 1 1 1 0 0 0 0 75 229 90 151 470 +1 Steven E. Gall 572 46 34 80 0 0 0 0 0 0 0 0 98 207 116 231 554 +18 Hollie L. Gallagher 434 44 29 73 0 0 0 0 0 0 0 0 75 240 67 125 432 +2 Kelly A. Gallagher 502 44 25 68 0 1 1 0 0 1 1 0 0 1 73 205 145 148 488 +4 Shannon M. Gallagher 587 45 40 85 0 0 0 0 0 0 0 0 77 226 145 148 226 277 228 Emily Hagan 485 49 28 77 0 1 1 1 0 0 0 0 77 234 136 226 138 599 -12 David T. Matla 480 45 25 70 0 1 1 1 0 0 0 0 72 196 112 182 490 -57 Ashley Kilbane 577 41 33 74 0 0 0 0 0 0 0 0 79 234 136 202 572 +2 Emily Hagan 485 49 28 77 0 1 1 1 0 0 0 0 77 196 112 182 490 -57 Ashley Kilbane 577 41 33 74 0 0 0 0 0 0 0 77 196 112 182 490 -58 Ashley Kilbane 577 41 33 74 0 0 0 0 0 0 0 77 196 112 182 490 -58 Ashley Kilbane 485 49 28 77 0 0 1 1 1 0 0 0 0 74 226 123 127 476 +4 Timothy McCormick 452 44 23 67 0 0 0 0 0 1 0 77 280 196 112 182 490 -58 Nancy R. McDonnell 416 44 21 65 1 0 1 1 0 0 0 0 6 6 221 111 93 425 -9 William T. McGinty 524 46 30 76 1 1 2 0 0 0 0 78 286 29 11 143 94 40 143 Joseph D. Russo 379 46 37 83 0 0 0 0 0 0 0 78 286 199 92 106 397 -18 Joseph D. Russo 518 43 28 71 0 0 0 0 0 0 0 66 223 101 17 93 425 -9 Michael J. Russo 518 43 28 71 0 0 0 0 0 0 0 0 66 233 101 159 493 +22 John D. Russo 518 43 28 67 0 0 0 0 0 0 0 0 66 233 101 159 493 +22 John D. Russo 518 43 28 67 0 0 0 0 0 0 0 0 0 66 283 108 218 589 -14 Michael J. Russo 518 43 28 67 0 0 0 0 0 0 0 0 0 66 283 108 218 589 -14 Michael J. Russo 518 32 28 68 0 0 0 0 0 0 0 0 0 0 0 0 0 0 0 0 0 0	Cassandra Collier-Willia	553	41	37	78	0	0	0	0	0	0	97	217	104	213	534	+ 19
Nanoy A. Fuerst 471 40 34 74 0 0 1 1 1 0 0 0 0 75 229 90 151 470 +1 Steven E. Gall Steven E.	Brian J. Corrigan	637	40	38	78	1	0	1	0	0	0	72	381	115	147	643	- 6
Steven E. Gall	Peter J. Corrigan	541	41	33	74	0	1	1	1	0	1	61	273	72	209	554	- 13
Hollie L. Gallagher 434 44 29 73 0 0 0 0 0 0 0 0 0 75 240 67 125 432 +2 Kelly A. Gallagher 502 44 25 69 0 1 1 1 0 1 0 1 1 73 205 145 148 498 +4 Shannon M. Gallagher 587 45 40 85 0 0 0 0 0 0 0 0 0 73 235 226 138 599 -12 Daniel Gaul 574 44 33 77 0 0 0 0 0 0 0 0 79 234 138 202 572 +2 Emily Hagan 485 49 28 77 0 1 1 1 0 0 0 0 72 196 112 182 490 -5 Ashley Kilbane 577 41 33 74 0 0 0 0 0 0 1 1 1 68 243 107 233 583 -6 David T. Matla 480 45 25 70 0 0 2 2 2 0 0 0 0 0 74 226 123 127 476 +4 Timothy McCormick 452 44 23 67 0 0 0 0 1 0 1 0 1 76 260 92 91 443 +9 Nancy R. McDonnell 416 44 21 65 1 0 1 0 1 0 0 0 5 68 221 111 93 425 -9 William T. McGinty 524 46 30 76 1 1 1 2 0 0 0 0 0 6 68 221 111 93 455 +2 Michael J. Russo 379 46 37 83 0 0 0 0 0 0 1 1 1 1 100 207 84 144 55 +2 Michael J. Russo 518 43 28 71 0 0 0 0 0 0 0 0 0 79 261 116 242 619 +2 Michael J. Russo 518 43 28 71 0 0 0 0 0 0 0 0 0 0 65 223 101 159 493 +2 Michael J. Russo 518 43 28 71 0 0 0 0 0 0 0 0 0 0 0 0 0 0 0 0 0 0	Nancy A. Fuerst	471	40	34	74	0	1	1	0	0	0	75	229	90	151	470	+ 1
Kelly A. Gallagher 502 44 25 69 0 1 1 1 0 1 1 73 205 145 148 498 +4 Shannon M. Gallagher 567 45 40 85 0 0 0 0 0 0 0 0 75 235 226 138 599 -12 Daniel Gaul 574 44 33 77 0 0 0 0 0 0 0 0 79 234 136 202 572 +2 Emily Hagan 485 49 28 77 0 1 1 1 0 0 0 0 0 79 234 136 202 572 +2 Emily Hagan 485 49 28 77 0 1 1 1 0 0 0 0 72 196 112 182 490 -5 Ashley Kilbane 577 41 33 74 0 0 0 0 0 0 1 1 1 68 243 107 233 583 -6 David T. Matla 480 45 25 70 0 2 2 2 0 0 0 0 74 226 123 127 476 +4 Timothy McCornick 452 44 23 67 0 0 0 1 1 0 1 76 260 92 91 443 +9 Nancy R. McDonnell 416 44 21 65 1 0 1 0 1 0 0 0 5 5 221 111 33 425 -9 William T. McGinty 524 46 30 76 1 1 2 2 0 2 2 8 8 256 93 165 514 +10 Sherrie Miday 610 46 34 80 2 0 2 0 0 0 0 78 286 130 196 612 -2 John P. O'Donnell 483 41 31 72 0 0 0 0 0 0 1 1 1 1 100 20 78 286 130 196 612 -2 Michael P. Russo 379 46 37 83 0 0 0 0 0 0 0 0 65 199 92 106 397 -18 Michael J. Russo 518 43 28 71 0 0 0 0 0 0 0 0 0 0 65 223 101 159 493 +25 Nancy Margaret Russo 271 43 28 69 0 0 1 0 0 0 0 0 0 0 0 0 0 0 0 0 0 0 0	Steven E. Gall	572	46	34	80	0	0	0	0	0	0	98	207	116	231	554	+ 18
Shannon M. Gallagher 587 45 40 85 0 0 0 0 0 0 0 73 235 226 138 599 -12 Daniel Gaul 574 44 33 77 0 0 0 0 0 0 0 79 234 136 202 572 +2 Emily Hagan 485 49 28 77 0 1 1 1 0 0 0 72 196 112 182 490 -5 Ashley Kilbane 577 41 33 74 0 0 0 0 0 1 1 1 68 243 107 233 583 -6 David T. Matia 480 45 25 70 0 2 2 2 0 0 0 74 226 123 127 476 +4 Timothy McCornick 452 44 23 67 0 0 0 0 1 0 1 76 260 92 91 443 +9 Nancy R. McDonnell 416 44 21 65 1 0 1 0 1 0 0 0 56 221 111 93 425 -9 William T. McGinty 524 46 30 76 1 1 2 2 0 2 2 86 256 93 165 514 +10 Sherrie Miday 610 46 34 80 2 0 0 0 0 0 0 78 286 130 196 612 -2 John P. O'Donnell 483 41 31 72 0 0 0 0 0 0 78 286 130 196 612 -2 John J. Russo 379 46 37 83 0 0 0 0 0 0 0 0 0 0 0 0 0 0 0 0 0 0	Hollie L. Gallagher	434	44	29	73	0	0	0	0	0	0	75	240	67	125	432	+ 2
Daniel Gaul 574 44 33 77 0 0 0 0 0 0 0 79 234 136 202 572 +2 Emily Hagan 485 49 28 77 0 1 1 1 0 0 0 72 196 112 182 490 -5 Ashley Kilbane 577 41 33 74 0 0 0 0 0 1 1 1 68 243 107 233 583 -6 David T. Matia 480 45 25 70 0 2 2 2 0 0 0 74 226 123 127 476 +4 Timothy McCornick 452 44 23 67 0 0 2 2 2 0 0 0 74 226 123 127 476 +4 Timothy McCornick 452 44 23 67 0 0 0 1 0 1 0 1 76 260 92 91 443 +9 Nancy R. McDonnell 416 44 21 65 1 0 1 1 2 0 0 0 5 6 221 111 93 425 -9 William T. McGinty 524 46 30 76 1 1 1 2 0 0 2 2 2 86 266 93 165 514 +10 Sherie Miday 610 46 34 80 2 0 0 2 0 0 0 0 78 286 130 196 612 -2 John P. O'Donnell 483 41 31 72 0 0 0 0 0 0 78 286 130 196 612 -2 John P. C'Donnell 483 41 31 72 0 0 0 0 0 0 0 78 286 130 196 612 -2 Michael J. Russo 379 46 37 83 0 0 0 0 0 0 0 0 0 0 78 281 116 242 619 +2 Michael J. Russo 518 43 28 71 0 0 0 0 0 0 0 0 0 0 0 0 0 0 0 0 0 0	Kelly A. Gallagher	502	44	25	69	0	1	1	0	1	1	73	205	145	148	498	+ 4
Emily Hagan 485 49 28 77 0 1 1 1 0 0 0 0 72 196 112 182 490 -5 Ashley Kilbane 577 41 33 74 0 0 0 0 0 1 1 1 68 243 107 233 583 -6 David T. Matia 480 45 25 70 0 2 2 2 0 0 0 74 226 123 127 476 +4 Timothy McCormick 452 44 23 67 0 0 0 1 0 1 76 280 92 91 443 +9 Nancy R. McDonnell 416 44 21 65 1 0 1 0 0 0 56 221 111 93 425 -9 William T. McGinty 524 46 30 76 1 1 2 2 0 2 2 86 256 93 165 514 +10 Sherrie Miday 610 46 34 80 2 0 2 0 2 0 0 0 78 286 130 196 612 -2 John P. O'Donnell 463 41 31 72 0 0 0 0 0 1 1 1 100 207 84 114 435 +28 John J. Russo 379 46 37 83 0 0 0 0 0 0 0 0 65 199 92 106 397 -18 Joseph D. Russo 621 46 31 77 1 0 1 0 0 0 0 65 199 92 106 397 -18 Michael J. Russo 518 43 28 71 0 0 0 0 0 0 0 0 96 233 101 159 493 +25 Nancy Margaret Russo 518 43 26 69 0 1 1 0 0 0 0 77 267 97 124 488 +2 Michael P. Shaughnessy 516 44 31 75 0 0 0 0 0 0 0 0 0 0 65 263 108 218 599 -14 Michael P. Shaughnessy 516 44 31 77 0 0 0 0 0 0 0 0 0 0 0 68 243 113 177 73 524 -8 Brendan J. Sheehan 153 22 11 33 0 0 0 0 0 0 0 0 0 0 0 0 88 225 89 179 733 +24 Michael P. Shaughnessy 516 44 31 77 0 0 0 0 0 0 0 0 0 0 0 0 0 0 0 0 0 0	Shannon M. Gallagher	587	45	40	85	0	0	0	0	0	0	73	235	226	138	599	- 12
Ashley Kilbane 577 41 33 74 0 0 0 0 0 1 1 68 243 107 233 583 -6 David T. Matia 480 45 25 70 0 2 2 2 0 0 0 74 226 123 127 476 +4 Timothy McCormick 452 44 23 67 0 0 0 0 1 0 1 76 260 92 91 443 +9 Nancy R. McDonnell 416 44 21 65 1 0 1 0 0 0 56 221 111 93 425 -9 William T. McGinty 524 46 30 76 1 1 2 0 2 2 86 266 93 165 514 +10 Sherrie Miday 610 46 34 80 2 0 2 0 0 0 78 286 130 196 612 -2 John P. O'Donnell 463 41 31 72 0 0 0 0 1 1 1 100 207 84 144 435 +28 John J. Russo 379 46 37 83 0 0 0 0 0 0 0 65 199 92 106 397 -18 Joseph D. Russo 621 46 31 77 1 0 1 0 0 0 0 65 199 92 106 397 -18 Michael J. Russo 518 43 28 71 0 0 0 0 0 0 0 79 261 116 242 619 +2 Michael J. Russo 518 43 22 65 0 0 0 0 1 0 1 80 110 74 72 256 +15 Shirley Strickland Saffold 575 48 31 79 0 0 0 0 0 0 65 263 108 218 589 -14 Andrew J. Santoli 490 43 26 69 0 1 1 0 0 0 0 71 267 97 124 488 +2 Brendan J. Sheehan 153 22 11 33 0 0 0 0 0 0 0 68 225 89 179 493 +25 John D. Sutula 757 43 34 77 0 0 0 0 0 0 0 68 225 89 179 493 +24 Michael P. Shaughnessy 516 44 31 77 0 0 0 0 0 0 0 68 225 89 179 493 +24 John D. Sutula 757 43 34 77 0 0 0 0 0 0 0 68 225 89 179 493 +24 Michael P. Shaughnessy 516 44 31 75 0 0 0 0 0 0 0 68 225 89 179 493 +24 Michael P. Shaughnessy 516 44 31 75 0 0 0 0 0 0 0 0 68 225 89 179 493 +24 Michael P. Shaughnessy 516 44 31 75 0 0 0 0 0 0 0 0 68 225 89 179 493 -24 Michael P. Shaughnessy 516 44 31 75 0 0 0 0 0 0 0 0 0 68 225 89 179 493 -24 Michael P. Shaughnessy 516 80 0 0 0 0 0 0 0 68 225 89 179 493 -24 Michael P. Shaughnessy 516 80 0 0 0 0 0 0 0 0 68 225 89 179 493 -24 Michael P. Shaughnessy 516 80 0 0 0 0 0 0 0 0 0 0 68 243 113 116 472 0 Deborah M. Turner 607 46 36 82 0 0 0 0 0 0 0 5 55 244 174 208 626 -14	Daniel Gaul	574	44	33	77	0	0	0	0	0	0	79	234	136	202	572	+ 2
David T. Matia 480 45 25 70 0 2 2 2 0 0 0 74 226 123 127 476 +4 Timothy McCormick 452 44 23 67 0 0 0 1 0 1 76 260 92 91 443 +9 Nancy R. McDonnell 416 44 21 65 1 0 1 0 0 0 56 221 111 93 425 -9 William T. McGinty 524 46 30 76 1 1 2 0 2 2 86 256 93 165 514 +10 Sherrie Miday 610 46 34 80 2 0 2 0 2 0 0 0 78 286 130 196 612 -2 John P. O'Donnell 463 41 31 72 0 0 0 0 0 1 1 1 100 207 84 144 435 +28 John J. Russo 379 46 37 83 0 0 0 0 0 0 0 65 199 92 106 397 -18 Joseph D. Russo 621 46 31 77 1 0 1 0 1 0 0 0 79 261 116 242 619 +2 Michael J. Russo 518 43 28 71 0 0 0 0 0 0 0 79 261 116 242 619 +2 Michael J. Russo 518 43 22 65 0 0 0 0 1 0 0 0 65 263 108 218 589 -14 Andrew J. Santoli 490 43 26 69 0 1 1 1 0 0 0 71 267 97 124 488 +2 Michael J. Shirley Strickland Saffold 575 48 31 77 0 0 0 0 0 0 0 0 0 0 31 83 36 36 155 -2 John D. Sutula 757 43 34 77 0 0 0 0 0 0 0 0 68 225 89 179 493 0 Joan Synenberg 472 45 23 68 0 0 0 0 0 0 0 68 225 89 179 493 0 Deborah M. Turner 607 46 36 82 0 0 0 0 0 0 0 55 244 174 208 626 -14 **TOTALS** 17279 4 12 1002 800 10 0 0 0 0 55 244 174 208 626 -14 **TOTALS** 17279 4 12 1002 800 10 0 0 0 0 55 244 174 208 626 -14	Emily Hagan	485	49	28	77	0	1	1	0	0	0	72	196	112	182	490	- 5
Tmothy McCormick 452 44 23 67 0 0 0 0 1 0 1 76 260 92 91 443 +9 Nancy R. McDonnell 416 44 21 65 1 0 1 0 0 0 56 221 111 93 425 -9 William T. McGinty 524 46 30 76 1 1 2 0 2 2 86 256 93 165 514 +10 Sherrie Miday 610 46 34 80 2 0 2 0 0 0 0 78 286 130 196 612 -2 John P. O'Donnell 463 41 31 72 0 0 0 0 0 1 1 1 100 207 84 144 435 +28 John J. Russo 379 46 37 83 0 0 0 0 0 0 0 65 199 92 106 397 -18 Joseph D. Russo 621 46 31 77 1 0 1 0 1 0 0 0 79 261 116 242 619 +2 Michael J. Russo 518 43 28 71 0 0 0 0 0 0 0 96 233 101 159 493 +25 Nancy Margaret Russo 271 43 22 65 0 0 0 0 1 0 1 80 110 74 72 256 +15 Shirley Strickland Saffold 575 48 31 79 0 0 0 0 0 0 0 65 263 108 218 589 -14 Andrew J. Santoli 490 43 26 69 0 1 1 1 0 0 0 0 71 267 97 124 488 +2 Michael P. Shaughnessy 516 44 31 75 0 0 0 0 0 0 0 0 0 0 1 1 10 1 11 341 113 279 733 +24 Kathleen Ann Sutula 493 46 22 68 0 0 0 0 0 0 0 0 68 225 89 179 493 0 Joan Synenberg 472 45 23 68 0 0 0 0 0 0 0 68 243 113 116 472 0 Deborah M. Turner 607 46 36 82 0 0 0 0 0 0 0 55 244 174 208 626 -14 William F.B. Vodrey 612 43 26 69 0 0 0 0 0 0 5 55 244 174 208 626 -14	Ashley Kilbane	577	41	33	74	0	0	0	0	1	.1	68	243	107	233	583	- 6
Nancy R. McDonnell 416 44 21 65 1 0 1 0 1 0 0 0 56 221 111 93 425 -9 William T. McGinty 524 46 30 76 1 1 2 0 2 2 86 256 93 185 514 +10 Sherrie Miday 610 46 34 80 2 0 2 0 0 0 0 78 286 130 196 612 -2 John P. O'Donnell 463 41 31 72 0 0 0 0 1 1 1 100 207 84 144 435 +28 John J. Russo 379 46 37 83 0 0 0 0 0 0 0 65 199 92 106 397 -18 Joseph D. Russo 621 46 31 77 1 0 1 0 0 0 0 79 261 116 242 619 +2 Michael J. Russo 518 43 28 71 0 0 0 0 0 0 0 0 96 233 101 159 493 +25 Nancy Margaret Russo 271 43 22 65 0 0 0 0 1 0 1 80 110 74 72 256 +15 Shirley Strickland Saffold 575 48 31 79 0 0 0 0 0 0 0 65 263 108 218 589 -14 Andrew J. Santoli 490 43 26 69 0 1 1 0 0 0 0 71 267 97 124 488 +2 Michael P. Shaughnessy 516 44 31 75 0 0 0 0 0 0 0 0 71 267 97 124 488 +2 Michael P. Shaughnessy 516 44 31 75 0 0 0 0 0 0 0 0 0 31 83 36 36 155 -2 John D. Sutula 757 43 34 77 0 0 0 0 0 0 0 0 68 225 89 179 493 0 Joan Synenberg 472 45 23 68 0 0 0 0 1 0 1 80 267 124 218 609 -2 William F.B. Vodrey 612 43 26 69 0 0 0 0 0 0 0 55 244 174 208 626 -14	David T. Matia	480	45	25	70	0	2	2	0	0	0	74,	226	123	127	476	+ 4
William T. McGinty 524 46 30 76 1 1 2 0 2 2 86 256 93 165 514 + 10 Sherrie Miday 610 46 34 80 2 0 2 0 0 0 0 78 286 130 196 612 -2 John P. O'Donnell 463 41 31 72 0 0 0 0 0 1 1 1 100 207 84 144 435 + 28 John J. Russo 379 46 37 83 0 0 0 0 0 0 0 65 199 92 106 397 -18 Joseph D. Russo 621 46 31 77 1 0 1 0 1 0 0 0 79 261 116 242 619 +2 Michael J. Russo 518 43 28 71 0 0 0 0 0 0 0 0 96 233 101 159 493 +25 Nancy Margaret Russo 271 43 22 65 0 0 0 0 1 0 1 80 110 74 72 256 +15 Shirley Strickland Saffold 575 48 31 79 0 0 0 0 0 0 0 65 263 108 218 589 -14 Andrew J. Santoli 490 43 26 69 0 1 1 1 0 0 0 0 71 267 97 124 488 +2 Michael P. Shaughnessy 516 44 31 75 0 0 0 0 0 0 0 0 71 267 97 124 488 +2 Michael P. Shaughnessy 516 44 31 77 0 0 0 0 0 0 0 31 83 36 36 155 -2 John D. Sutula 757 43 34 77 0 0 0 0 1 0 1 101 341 113 279 733 +24 Kathleen Ann Sutula 493 46 22 68 0 0 0 0 1 0 1 0 1 80 267 124 218 609 -2 William F.B. Vodrey 612 43 26 69 0 0 0 0 0 0 0 55 244 174 208 628 -14 **TOTALS*** 17279 473 1002 807 6 44 17 5 5 2550 3754 17205	Timothy McCormick	452	44	23	67	0	0	0	1	0	1	76	260	92	91	443	+ 9
Sherrie Miday 610 46 34 80 2 0 2 0 0 78 286 130 196 612 -2 John P. O'Donnell 463 41 31 72 0 0 0 1 1 100 207 84 144 435 +28 John J. Russo 379 46 37 83 0 0 0 0 0 65 199 92 106 397 -18 Joseph D. Russo 621 46 31 77 1 0 1 0 0 79 261 116 242 619 +2 Michael J. Russo 518 43 28 71 0 0 0 0 96 233 101 159 493 +25 Nancy Margaret Russo 271 43 22 65 0 0 0 0 0 65 263 108 218 </td <td>Nancy R. McDonnell</td> <td>416</td> <td>44</td> <td>21</td> <td>65</td> <td>1</td> <td>0</td> <td>1</td> <td>0</td> <td>0</td> <td>0</td> <td>56</td> <td>221</td> <td>111</td> <td>93</td> <td>425</td> <td>- 9</td>	Nancy R. McDonnell	416	44	21	65	1	0	1	0	0	0	56	221	111	93	425	- 9
John P. O'Donnell 463 41 31 72 0 0 0 0 1 1 1 100 207 84 144 435 + 28 John J. Russo 379 46 37 83 0 0 0 0 0 0 0 65 199 92 106 397 - 18 Joseph D. Russo 621 46 31 77 1 0 1 0 0 0 79 261 116 242 619 + 2 Michael J. Russo 518 43 28 71 0 0 0 0 0 0 96 233 101 159 493 + 25 Nancy Margaret Russo 271 43 22 65 0 0 0 0 1 0 1 80 110 74 72 256 + 15 Shirley Strickland Saffold 575 48 31 79 0 0 0 0 0 0 65 263 108 218 589 - 14 Andrew J. Santoli 490 43 26 69 0 1 1 1 0 0 0 0 71 267 97 124 488 + 2 Michael P. Shaughnessy 516 44 31 75 0 0 0 0 2 0 2 67 208 177 139 524 - 8 Brendan J. Sheehan 153 22 11 33 0 0 0 0 0 0 0 31 83 36 36 155 - 2 John D. Sutula 757 43 34 77 0 0 0 0 1 0 1 101 341 113 279 733 + 24 Kathleen Ann Sutula 493 46 22 68 0 0 0 0 0 0 0 68 243 113 116 472 0 Deborah M. Turner 607 46 36 82 0 0 0 0 1 0 1 80 267 124 218 609 - 2 William F.B. Vodrey 612 43 26 69 0 0 0 0 0 0 55 244 174 208 626 - 14	William T. McGinty	524	46	30	76	1	1	2	0	2	2	86	256	93	165	514	+ 10
John J. Russo 379 46 37 83 0 0 0 0 0 0 0 65 199 92 106 397 -18 Joseph D. Russo 621 46 31 77 1 0 1 0 0 0 0 79 261 116 242 619 +2 Michael J. Russo 518 43 28 71 0 0 0 0 0 0 96 233 101 159 493 +25 Nancy Margaret Russo 271 43 22 65 0 0 0 1 0 1 80 110 74 72 256 +15 Shirley Strickland Saffold 575 48 31 79 0 0 0 0 0 0 0 65 263 108 218 589 -14 Andrew J. Santoli 490 43 26 69 0 1 1 0 0 0 0 71 267 97 124 488 +2 Michael P. Shaughnessy 516 44 31 75 0 0 0 0 2 0 2 67 208 177 139 524 -8 Brendan J. Sheehan 153 22 11 33 0 0 0 0 0 0 31 83 36 36 155 -2 John D. Sutula 757 43 34 77 0 0 0 0 1 0 1 101 341 113 279 733 +24 Kathleen Ann Sutula 493 46 22 68 0 0 0 0 1 0 1 101 341 113 279 733 +24 Kathleen Ann Sutula 493 46 36 82 0 0 0 0 0 0 68 225 89 179 493 0 Deborah M. Turner 607 46 36 82 0 0 0 0 1 0 1 80 267 124 218 609 -2 William F.B. Vodrey 612 43 26 69 0 0 0 0 0 0 55 244 174 208 626 -14	Sherrie Miday	610	46	34	80	2	0	2	0	0	0	78	286	130	196	612	- 2
Joseph D. Russo 621 46 31 77 1 0 1 0 0 0 79 261 116 242 619 + 2 Michael J. Russo 518 43 28 71 0 0 0 0 0 0 0 96 233 101 159 493 + 25 Nancy Margaret Russo 271 43 22 65 0 0 0 1 0 1 80 110 74 72 256 + 15 Shirley Strickland Saffold 575 48 31 79 0 0 0 0 0 0 65 263 108 218 589 - 14 Andrew J. Santoli 490 43 26 69 0 1 1 0 0 0 71 267 97 124 488 + 2 Michael P. Shaughnessy 516 44 31 75 0 0 0 0 2 0 2 67 208 177 139 524 - 8 Brendan J. Sheehan 153 22 11 33 0 0 0 0 0 0 0 31 83 36 36 155 - 2 John D. Sutula 757 43 34 77 0 0 0 0 1 0 1 0 1 101 341 113 279 733 + 24 Kathleen Ann Sutula 493 46 22 68 0 0 0 0 0 0 0 68 225 89 179 493 0 Joan Synenberg 472 45 23 68 0 0 0 0 0 0 68 243 113 116 472 0 Deborah M. Turner 607 46 36 82 0 0 0 0 0 0 0 55 244 174 208 626 - 14 **TOTALS** 17279 431 1002 8470 6 444 17 5 5 2550 3754 17205	John P. O'Donnell	463	41	31	72	0	0	0	0	1	1	100	207	84	144	435	+ 28
Michael J. Russo 518 43 28 71 0 0 0 0 0 0 0 96 233 101 159 493 + 25 Nancy Margaret Russo 271 43 22 65 0 0 0 1 0 1 80 110 74 72 256 + 15 Shirley Strickland Saffold 575 48 31 79 0 0 0 0 0 0 0 65 263 108 218 589 - 14 Andrew J. Santoli 490 43 26 69 0 1 1 0 0 0 71 267 97 124 488 + 2 Michael P. Shaughnessy 516 44 31 75 0 0 0 0 2 0 2 67 208 177 139 524 - 8 Brendan J. Sheehan 153 22 11 33 0 0 0 0 0 0 0 31 83 36 36 155 - 2 John D. Sutula 757 43 34 77 0 0 0 0 1 0 1 101 341 113 279 733 + 24 Kathleen Ann Sutula 493 46 22 68 0 0 0 0 0 0 0 68 225 89 179 493 0 Joan Synenberg 472 45 23 68 0 0 0 0 0 0 68 243 113 116 472 0 Deborah M. Turner 607 46 36 82 0 0 0 0 0 0 0 55 244 174 208 626 - 14 **TOTALIS*** 17279 441 1002 843 6 44 17 5 5 2550 3754 17205	John J. Russo	379	46	37	83	0	0	0	0	0	0	65	199	92	106	397	- 18
Nancy Margaret Russo 271 43 22 65 0 0 0 1 0 1 80 110 74 72 256 + 15 Shirley Strickland Saffold 575 48 31 79 0 0 0 0 0 0 0 65 263 108 218 589 - 14 Andrew J. Santoli 490 43 26 69 0 1 1 0 0 0 71 267 97 124 488 + 2 Michael P. Shaughnessy 516 44 31 75 0 0 0 0 2 0 2 67 208 177 139 524 - 8 Brendan J. Sheehan 153 22 11 33 0 0 0 0 0 0 31 83 36 36 155 - 2 John D. Sutula 757 43 34 77 0 0 0 1 0 1 101 341 113 279 733 + 24 Kathleen Ann Sutula 493 46 22 68 0 0 0 0 0 0 68 225 89 179 493 0 Joan Synenberg 472 45 23 68 0 0 0 0 0 0 68 243 113 116 472 0 Deborah M. Turner 607 46 36 82 0 0 0 0 0 0 0 55 244 174 208 626 - 14 **TOTALS*** 17279 443 17205	Joseph D. Russo	621	46	31	77	1	0	1	0	0	0	79	261	116	242	619	+ 2
Shirley Strickland Saffold 575 48 31 79 0 0 0 0 0 0 0 65 263 108 218 589 -14 Andrew J. Santoli 490 43 26 69 0 1 1 0 0 0 71 267 97 124 488 +2 Michael P. Shaughnessy 516 44 31 75 0 0 0 0 2 0 2 67 208 177 139 524 -8 Brendan J. Sheehan 153 22 11 33 0 0 0 0 0 0 31 83 36 36 155 -2 John D. Sutula 757 43 34 77 0 0 0 0 1 0 1 101 341 113 279 733 +24 Kathleen Ann Sutula 493 46 22 68 0 0 0 0 0 0 68 225 89 179 493 0 Deborah M. Turner 607 46 36 82 0 0 0 0 0 0 68 243 113 116 472 0 Deborah M. Turner 607 46 36 82 0 0 0 0 0 0 0 55 244 174 208 626 -14	Michael J. Russo	518	43	28	71	0	0	0	0	0	0	96	233	101	159	493	+ 25
Andrew J. Santoli 490 43 26 69 0 1 1 0 0 0 71 267 97 124 488 + 2 Michael P. Shaughnessy 516 44 31 75 0 0 0 0 2 0 2 67 208 177 139 524 - 8 Brendan J. Sheehan 153 22 11 33 0 0 0 0 0 0 31 83 36 36 155 - 2 John D. Sutula 757 43 34 77 0 0 0 1 0 1 101 341 113 279 733 + 24 Kathleen Ann Sutula 493 46 22 68 0 0 0 0 0 0 68 225 89 179 493 0 Joan Synenberg 472 45 23 68 0 0 0 0 0 0 68 243 113 116 472 0 Deborah M. Turner 607 46 36 82 0 0 0 0 1 0 1 80 267 124 218 609 - 2 William F.B. Vodrey 612 43 26 69 0 0 0 0 0 0 0 55 244 174 208 626 - 14	Nancy Margaret Russo	271	43	22	65	0	0	0	1	0	1	80	110	74	72	256	+ 15
Michael P. Shaughnessy 516 44 31 75 0 0 0 2 0 2 67 208 177 139 524 -8 Brendan J. Sheehan 153 22 11 33 0 0 0 0 0 0 31 83 36 36 155 -2 John D. Sutula 757 43 34 77 0 0 0 1 0 1 101 341 113 279 733 +24 Kathleen Ann Sutula 493 46 22 68 0 0 0 0 0 0 68 225 89 179 493 0 Joan Synenberg 472 45 23 68 0 0 0 0 0 0 68 243 113 116 472 0 Deborah M. Turner 607 46 36 82 0 0 0 1 0 1 80 267 124 218 609 -2 William F.B. Vodrey 612 43 26 69 0 0 0 0 0 0 55 244 174 208 626 -14	Shirley Strickland Saffold	575	48	31	79	0	0	0	0	0	0	65	263	108	218	589	- 14
Brendan J. Sheehan 153 22 11 33 0 0 0 0 0 0 31 83 36 36 155 -2 John D. Sutula 757 43 34 77 0 0 0 1 0 1 101 341 113 279 733 +24 Kathleen Ann Sutula 493 46 22 68 0 0 0 0 0 0 68 225 89 179 493 0 Joan Synenberg 472 45 23 68 0 0 0 0 0 0 68 243 113 116 472 0 Deborah M. Turner 607 46 36 82 0 0 0 1 0 1 80 267 124 218 609 -2 William F.B. Vodrey 612 43 26 69 0 0 0 0 0 0 55 244 174 208 626 -14	Andrew J. Santoli	490	43	26	69	0	1	1	0	0	0	71	267	97	124	488	+ 2
John D. Sutula 757 43 34 77 0 0 0 1 0 1 101 341 113 279 733 + 24 Kathleen Ann Sutula 493 46 22 68 0 0 0 0 0 68 225 89 179 493 0 Joan Synenberg 472 45 23 68 0 0 0 0 0 68 243 113 116 472 0 Deborah M. Turner 607 46 36 82 0 0 0 1 0 1 80 267 124 218 609 -2 William F.B. Vodrey 612 43 26 69 0 0 0 0 0 0 5 244 174 208 626 -14 TOTALS 17279 17279 1727 1002 0 0 0 0 0 0 0 0 0 0 0 0 0 0 0<	Michael P. Shaughnessy	516	44	31	75	0	0	0	2	0	2	67	208	177	139	524	- 8
Kathleen Ann Sutula 493 46 22 68 0 0 0 0 0 0 68 225 89 179 493 0 Joan Synenberg 472 45 23 68 0 0 0 0 0 68 243 113 116 472 0 Deborah M. Turner 607 46 36 82 0 0 0 1 0 1 80 267 124 218 609 -2 William F.B. Vodrey 612 43 26 69 0 0 0 0 0 5 244 174 208 626 -14 TO TALLS 17279 17279 1727 6 14 17 5 2550 3754 17205	Brendan J. Sheehan	153	22	11	33	0	0	0	0	0	0	31	83	36	36	155	- 2
Joan Synenberg 472 45 23 68 0 0 0 0 0 0 68 243 113 116 472 0 Deborah M. Turner 607 46 36 82 0 0 0 1 0 1 80 267 124 218 609 -2 William F.B. Vodrey 612 43 26 69 0 0 0 0 0 55 244 174 208 626 -14 TO TALIS 17279 17279 1727 1002 0 6 14 17 5 2550 3754 17205	John D. Sutula	757	43	34	77	0	0	0	1	0	1	101	341	113	279	733	+ 24
Deborah M. Turner 607 46 36 82 0 0 0 1 0 1 80 267 124 218 609 -2 William F.B. Vodrey 612 43 26 69 0 0 0 0 0 0 55 244 174 208 626 -14 TOTALS 17279 17279 1002 0170 6 14 17 5 2550 3754 17205	Kathleen Ann Sutula	493	46	22	68	0	0	0	0	0	0	68	225	89	179	493	0
William F.B. Vodrey 612 43 26 69 0 0 0 0 0 0 55 244 174 208 626 -14 TOTALS 17279 17279 6 14 17 5 2550 3754 17205	Joan Synenberg	472	45	23	68	0	0	0	0	0	0	68	243	113	116	472	0
TOTALS 17279 1727 1002 6 1 17 5 2550 3754 17205	Deborah M. Turner	607	46	36	82	0	0	0	1	0	1	80	267	124	218	609	- 2
	William F.B. Vodrey	612	43	26	69	0	0	0	0	0	0	55	244	174	208	626	- 14
	TOTALS	17279	1474	1002	2476	6	11	17	9	5	14	2550	7950	3754	5501	17205	+ 74

Year to Date Summary

SUMMARY FOR THE COURT January - November 2021

TID	W 4	7	~
IK			Ø.

		A	SSIGN	ED	JURY COURT					PENDING					+	
NAME	PEND	CV	CR	TOT	CV	CR	TOT	CV	CR	TOT	DISP	CV	FR	CR	TOT	
Dick Ambrose	484	460	356	816	0	3	3	0	2	2	764	254	90	192	536	- 52
Richard A. Bell	612	461	376	837	0	4	4	2	4	6	970	254	96	129	479	+ 133
Deena R. Calabrese	477	466	355	821	3	4	7	2	0	2	823	184	126	165	475	+ 2
Maureen Clancy	417	462	316	778	1	4	5	2	1	3	768	198	105	124	427	- 10
Cassandra Collier-Willia	483	456	391	847	0	0	0	0	2	2	796	217	104	213	534	- 51
Brian J. Corrigan	663	450	314	764	1	4	5	3	4	7	784	381	115	147	643	+ 20
Peter J. Corrigan	522	426	347	773	0	6	6	2	1	3	741	273	72	209	554	- 32
Nancy A. Fuerst	451	425	310	735	0	3	3	2	1	3	716	229	90	151	470	- 19
Steven E. Gall	574	461	397	858	1	2	3	2	2	4	878	207	116	231	554	+ 20
Hollie L. Gallagher	427	455	312	767	2	1	3	3	0	3	762	240	67	125	432	- 5
Kelly A. Gallagher	522	450	373	823	1	8	9	1	5	6	847	205	145	148	498	+ 24
Shannon M. Gallagher	548	455	362	817	1	1	2	4	1,	5	766	235	226	138	599	- 51
Daniel Gaul	493	451	382	833	0	5	5	0	2	2	754	234	136	202	572	- 79
Emily Hagan	491	463	318	781	0	4	4	0	3	3	782	196	112	182	490	+ 1
Ashley Kilbane	506	459	363	822	0	1	1	1	3	4	745	243	107	233	583	- 77
David T. Matia	535	447	337	784	0	10	10	1	1	2	843	226	123	127	476	+ 59
Timothy McCormick	485	456	305	761	1	1	2	3	4	7	803	260	92	91	443	+ 42
Nancy R. McDonnell	411	438	245	683	1	4	5	0	0	0	669	221	111	93	425	- 14
William T. McGinty	567	458	329	787	2	1	3	3	7	10	840	256	93	165	514	+ 53
Sherrie Miday	516	465	348	813	3	2	5	0	1	1	717	286	130	196	612	- 96
John P. O'Donnell	471	453	365	818	3	9	12	2	3	5	854	207	84	144	435	+ 36
John J. Russo	355	455	333	788	2	4	6	0	0	0	746	199	92	106	397	- 42
Joseph D. Russo	568	451	326	777	1	0	1	0	2	2	726	261	116	242	619	- 51
Michael J. Russo	467	439	314	753	1	2	3	2	2	4	727	233	101	159	493	- 26
Nancy Margaret Russo	258	478	309	787	0	0	0	6	1	7	789	110	74	72	256	+ 2
Shirley Strickland Saffold	535	468	336	804	0	0	0	0	0	0	750	263	108	218	589	- 54
Andrew J. Santoli	465	453	365	818	0	1	1	1	0	1	795	267	97	124	488	- 23
Michael P. Shaughnessy	540	451	381	832	3	1	4	4	0	4	848	208	177	139	524	+ 16
Brendan J. Sheehan	98	176	132	308	0	1	1	1	1	2	251	83	36	36	155	- 57
John D. Sutula	700	453	397	850	1	2	3	2	1	3	817	341	113	279	733	- 33
Kathleen Ann Sutula	494	469	318	787	0	4	4	1	1	2	788	225	89	179	493	+ 1
Joan Synenberg	482	457	330	787	0	1	1	0	1	1	797	243	113	116	472	+ 10
Deborah M. Turner	553	467	395	862	0	3	3	2	1	3	806	267	124	218	609	- 56
William F.B. Vodrey	582	449	304	753	0	2	2	1	1	2	709	244	174	208	626	- 44
TOTALS	16752	15183	11441	26624	28	98	126	53	58	111	26171	7950	3754	5501	17205	- 453

Corrections/Adjustments