

Statistics Report December 2021

Brendan J. Sheehan Administrative and Presiding Judge

TABLE OF CONTENTS

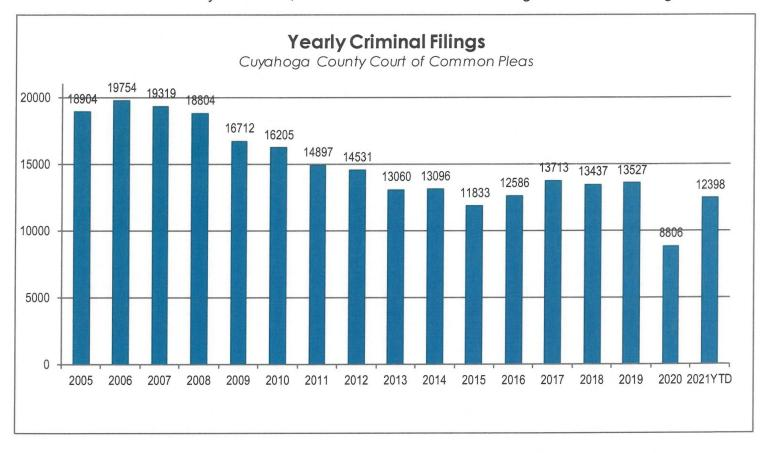
Criminal Statistics

Newly Filed, Re-Activated and Transferred in Cases	4
Yearly Criminal Terminations	
Pending Criminal Cases End of Period	
Clearance Rate	7
Arrest to Disposition Timeline	8
Average Arrest to Disposition Timeline (Jail Cases)	9
Average Arrest to Disposition Timeline (Non-Jail Cases)	10
Average Arrest to Disposition Timeline (Jail and Non-Jail Cases)	11
Yearly Average Arrest to Disposition Timeline	12
Indictments and Informations Filed With the Clerk of Courts	13
Bail Case Arraignment Activity	14
Overall Arraignment Statistics	15
Foreclosure Statistics	
Total Pending Judicial Foreclosure Cases Referred to Magistrates	17
Total Pending Tax Lien & Certificate Cases Referred to Magistrates	18
Percentage of Pending Judicial Foreclosure Cases By Filing Year	19
Judicial Foreclosure Clearance Rate Year 2021	20
Avg. Number of Days to Disp. (Excl. Bank. Stays & Tax Lien & Tax Cert.)	21
Avg. Number of Days to Disp. (Excl. Bank. Stays & Incl. Tax Lien & Tax Cert.)	22
Total New Judicial Foreclosure Filings	
New Marsh of Lien/Quiet Title/Partition Case Filings for Years 2005 – 2021 YTD	24
New Marsh of Lien/Quiet Title/Partition Case Filings by month for 2021 YTD	24
New Tax Lien & Certificate Filings for Years 2005 – 2021 YTD	25
New Tax Lien & Certificate Filings by Month for Year 2021 YTD	25
Total New Judicial Foreclosure Filings Years 2005 – 2021 YTD	26
Total New Judicial Foreclosure Filings by Month for Year 2021 YTD	26
Magistrate's Monthly Reports	27
Report CMSR1062 - Judicial Foreclosure Statistics by Judge	35
Monthly Summary	41
Year to Date Summary	43
Corrections/Adjustments	45

Criminal Case Statistics

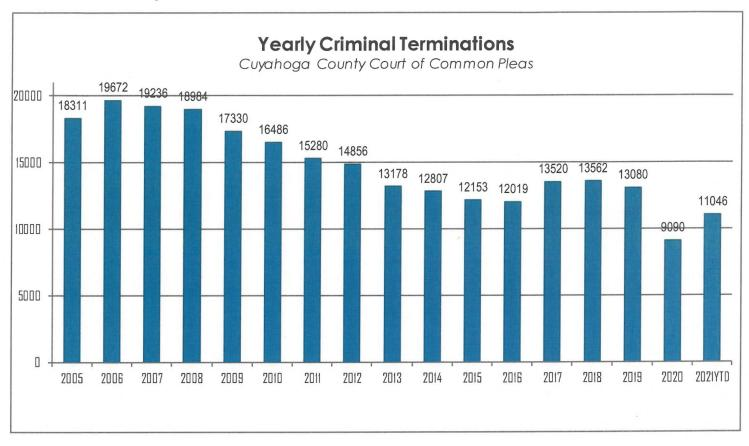
Newly Filed, Re-Activated and Transferred in Cases

The following chart is a representation of all filed cases in Cuyahoga County Court of Common Pleas from 2005 – December 2021. Newly filed cases are defined as having been arraigned and assigned to a Judge. Re-activated cases are defined as cases where a defendant was unavailable for trial and has now become ready to proceed. Transferred cases are defined as cases moved from one judge's docket to another. This could be due to re-assignment to a Mental Health Judge or after additional information indicates that by Court rule, the case should have been assigned to another Judge.



Yearly Criminal Terminations

The following chart represents cases that have been terminated by the court from 2005 – December 2021. These cases have been terminated either by trial; plea, dismissal or a defendant is unavailable for trial or sentencing.



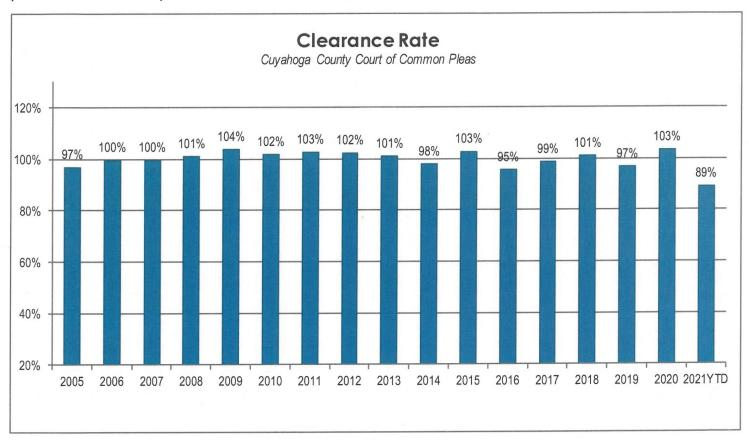
Pending Criminal Cases End of Period

The following chart represents the total number of cases pending at the end of the reporting period from 2005 – December 2021. Pending criminal cases at the end of the period is determined by adding the total number of pending cases at the beginning of the reporting period, and all newly filed, re-activated and transferred in cases. The total number of cases terminated in the period is subtracted from the sum total pending at the beginning of the period to give the value pending at the end of the period.



Clearance Rate

The Clearance Rate is the total number of outgoing cases as a percentage of the number of incoming cases. Clearance rate measures whether the court is keeping up with its incoming caseload. If cases are not disposed in a timely manner, a backlog of cases awaiting disposition will grow. A Clearance Rate of 100% indicates that at least as many cases have been filed, reopened, or reactivated in a period have been disposed.



Arrest to Disposition Timeline

Arrest to disposition timeline is a method to measure how felony cases flow through the Cuyahoga County Criminal Justice System. By capturing how long a case takes to move from stage to stage, we can examine where problems may exist and where potential improvements in case processing can be made.

The source data was extracted from the Cuyahoga County Court of Common Pleas Case Management System. The overall population of sample data was based on cases terminated in a given month excluding cases that have gone through diversion programs. A case is defined as a defendant and all charges involved in a single incident. The period for the extracted data is from December 2021

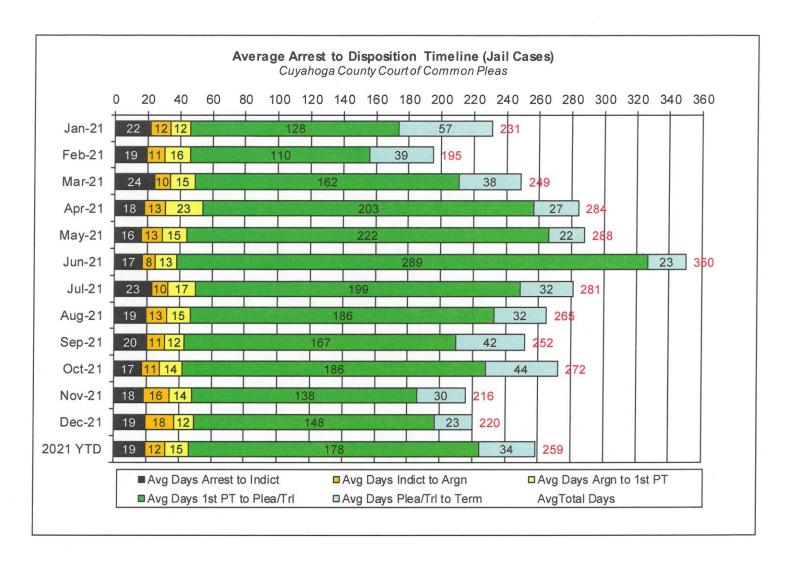
The stages examined were:

Arrest to Indictment
Indictment to Arraignment
Arraignment to 1st Pre-Trial
1st Pre-Trial to Plea/Trial
Plea/Trial to Termination

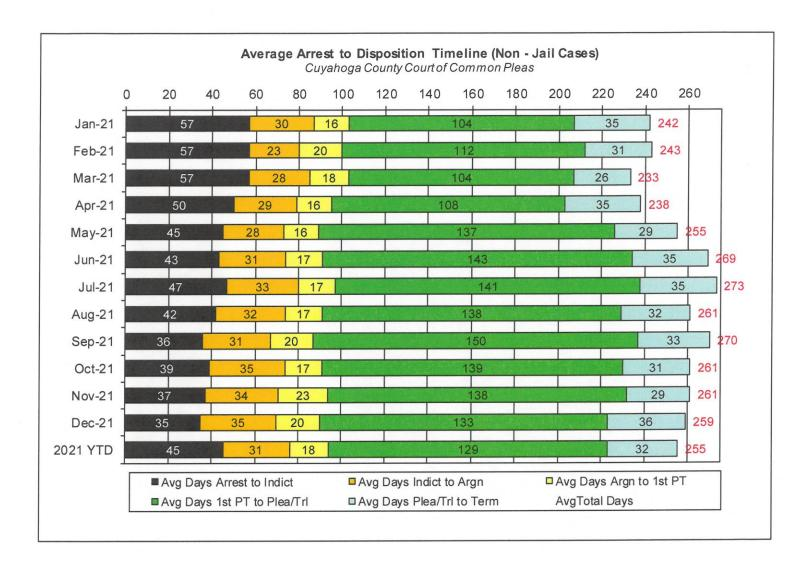
Due to the fact that each case may or may not have all of the stage date elements, a method to arrive at stage averages was applied. For a case to be included in the average for a stage there would need to be both dates for the given stage. A case would be included in the Arrest to Indictment stage if both arrest date and indictment date were available. This method was applied to each of the five stages. Next we calculated the total number of cases that met the date criteria for each of the ranges and also the total number of days between each date. To arrive at an average, the total number of days for each case in each range was calculated and divided by the total number of cases that met the date criteria. If a case had a time period or periods where the defendant was capiased or referred to the Psych Clinic, that amount of time was subtracted from the appropriate range. For re-indicted cases, the original arrest date is used.

The following three charts are for Jail, Non-Jail and combined Jail and Non-Jail cases. Jail and Non-Jail cases are defined by the posting of bond prior to plea or trial.

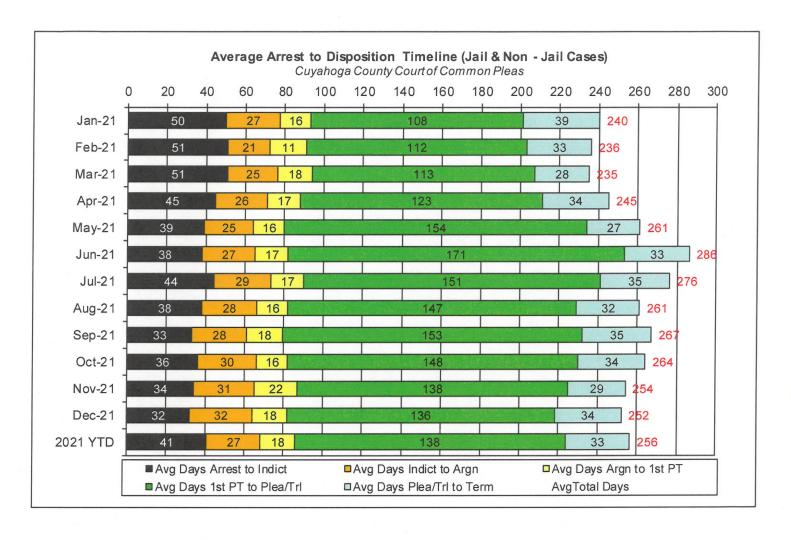
Average Arrest to Disposition Timeline (Jail Cases)



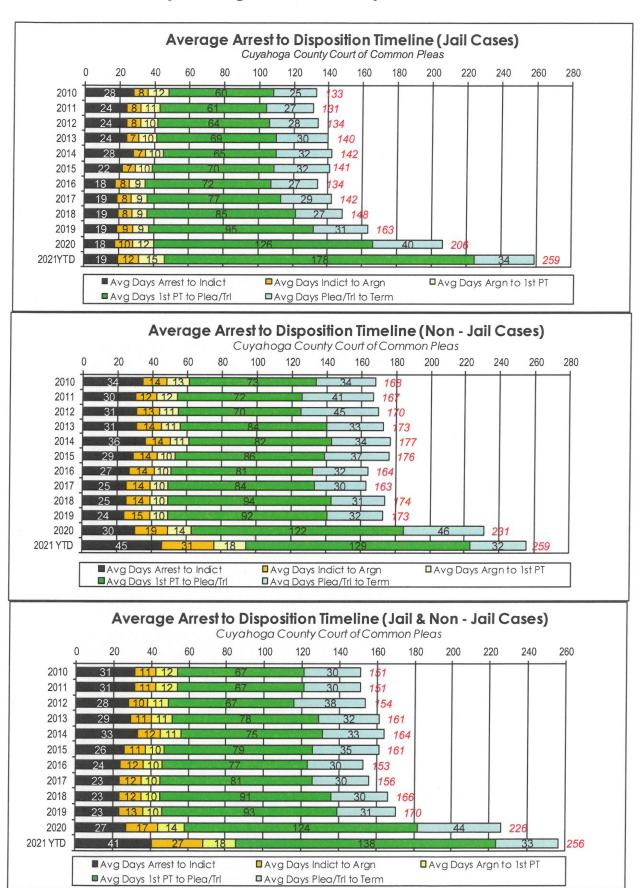
Average Arrest to Disposition Timeline (Non-Jail Cases)



Average Arrest to Disposition Timeline (Jail and Non-Jail Cases)

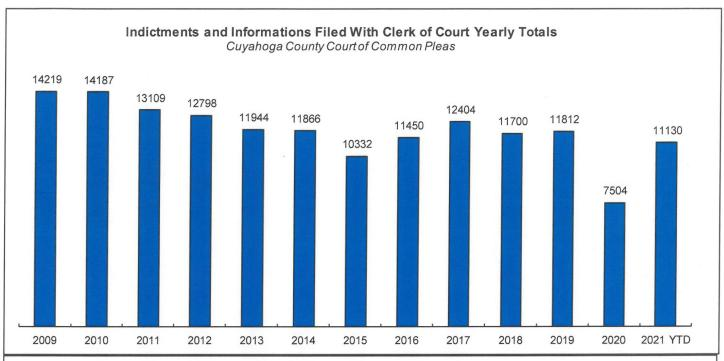


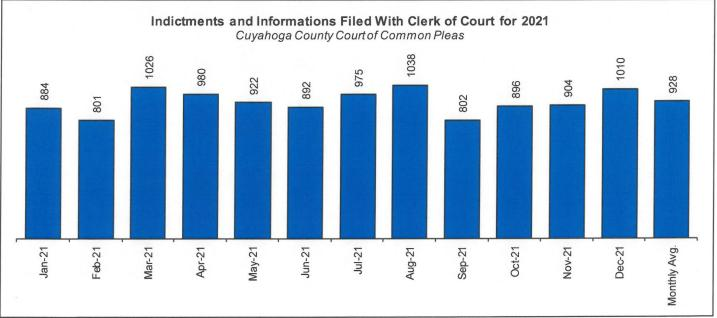
Yearly Average Arrest to Disposition Timeline



Indictments and Informations Filed With the Clerk of Courts

The following charts are reflective of Indictments and Informations filed with the Criminal Clerk of Courts from 2000. The source for this information was the Criminal Clerk's Office.

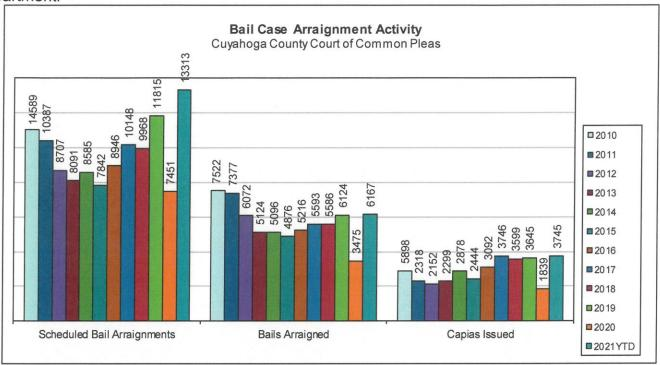


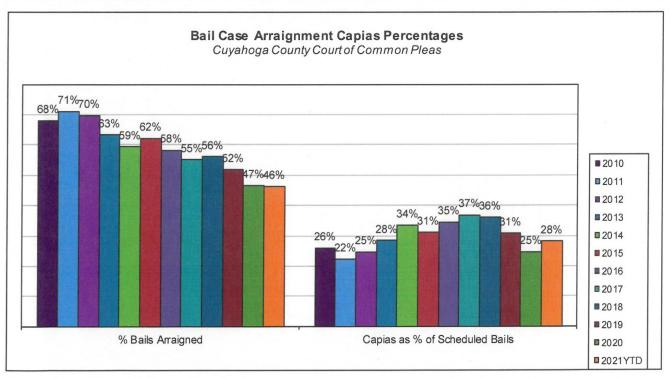


Bail Case Arraignment Activity

The following charts are reflective of arraignment activity where the defendant was not incarcerated at the time of arraignment. The source for this information was the Criminal Records

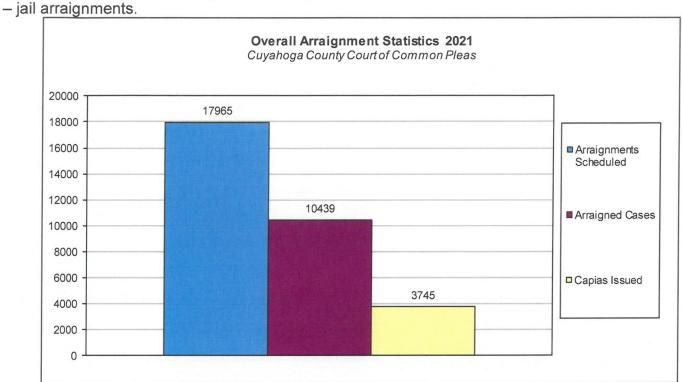
Department.

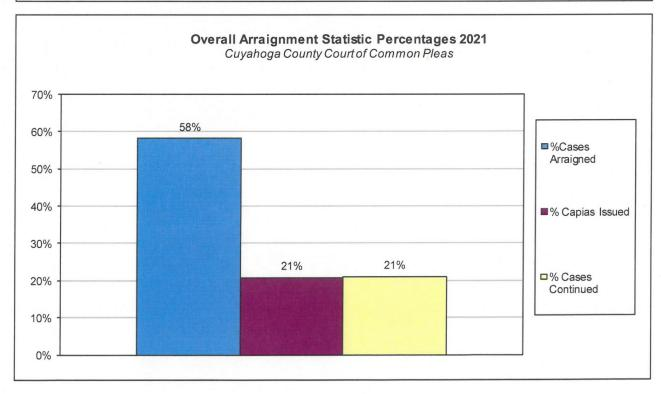




Overall Arraignment Statistics

The arraignment statistics were provided by the Criminal Records Department. They are provided to give a representation of arraignment activity in the Court in 2021. These statistics include jail and non



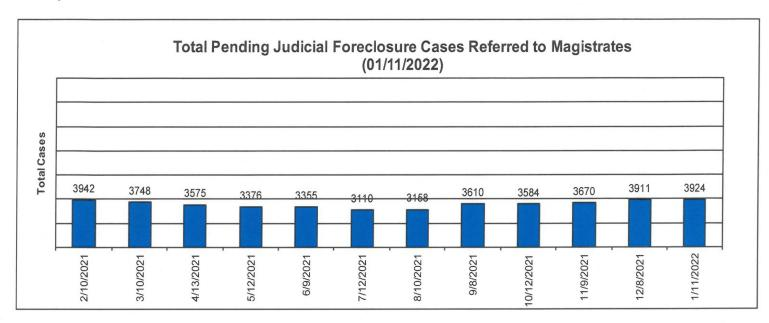


Judicial Foreclosure Statistics

¹ For clarification purposes, Foreclosure cases in this report are identified as Judicial Foreclosure filings (filing codes 1460 (Foreclosure Marsh. Of Lien), 1465(Tax Lien), 1466 (Tax Certificate), 1470 (Quiet Title), and 1480 (Partition)). These cases are different from Board of Revision Foreclosures, which are not reported here.

Total Pending Judicial Foreclosure Cases Referred to Magistrates

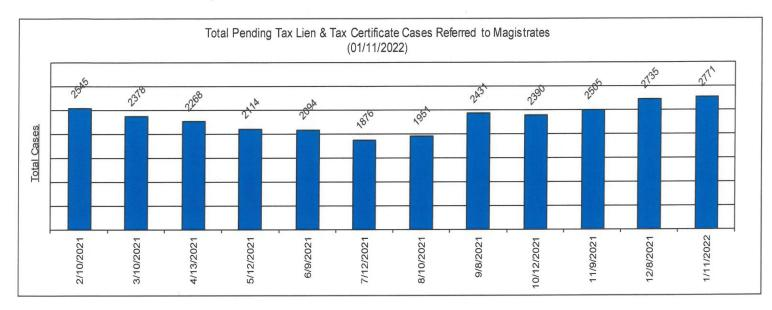
The following chart is a display of the total number of pending Judicial Foreclosure cases referred to the Magistrates on specific dates. The table below shows the number of these cases pending from each year since 2005.



	As of:	2/10/2021	3/10/2021	4/13/2021	5/12/2021	6/9/2021	7/12/2021	8/10/2021	9/8/2021	10/12/2021	11/9/2021	12/8/2021	1/11/2022
Year				*									
2012		1	1	1	1	1	1	1	1	1	1	1	1
2013		2	2	2	1	1	1	1	1	1	1	1	1
2014		3	4	4	4	4	4	4	4	4	3	3	3
2015		6	6	7	7	6	6	6	6	5	5	5	4
2016		10	9	8	8	9	8	8	7	7	7	6	6
2017		16	15	15	13	12	11	12	11	11	12	12	11
2018		60	58	50	47	44	41	43	36	30	26	27	27
2019		721	631	577	514	483	425	385	350	312	278	263	227
2020		2911	2660	2342	2021	1824	1496	1240	1073	865	713	651	490
2021		212	362	569	760	971	1117	1458	2121	2348	2624	2942	3102
2022		0	0	0	0	0	0	0	0	0	0	0	52
Total		3942	3748	3575	3376	3355	3110	3158	3610	3584	3670	3911	3924

Total Pending Tax Lien & Certificate Cases Referred to Magistrates

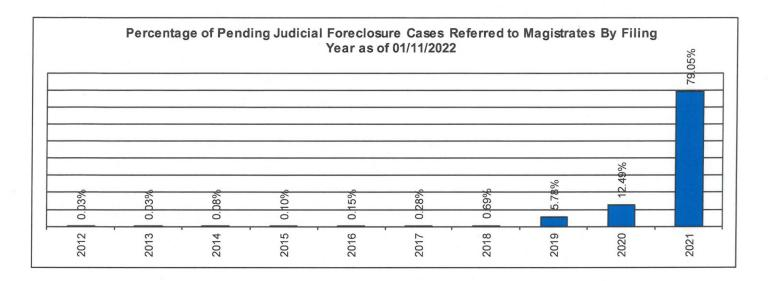
The following chart is a display of the number of pending tax Judicial Foreclosure cases referred to the Magistrates on specific dates. The table below shows the number of pending tax Judicial Foreclosure cases in each year since 2005.



	As of:	2/10/2021	3/10/2021	4/13/2021	5/12/2021	6/9/2021	7/12/2021	8/10/2021	9/8/2021	10/12/2021	11/9/2021	12/8/2021	1/11/2022
Year													
2010		1	1	1	1	1	1	1	1	1	1	1	1
2012		1	1	1	1	1	1	1	1	1	1	1	1
2013		2	2	2	1	1	1	1	1	1	1	1	1
2014		0	1	1	1	1	1	1	1	1	1	1	1
2015		5	5	6	6	5	5	7	7	5	5	5	4
2016		3	3	3	3	4	2	2	2	2	2	2	2
2017		2	2	2	1	1	1	1	0	0	1	1	1
2018		16	13	9	9	8	6	7	7	6	4	4	4
2019		249	183	157	131	122	94	76	70	55	52	52	45
2020		2183	2007	1784	1533	1373	1083	872	748	585	483	440	313
2021		83	160	302	427	577	681	982	1593	1733	1954	2227	2382
2022		0	0	0	0	0	0	0	0	0	0	0	16
Total		2545	2378	2268	2114	2094	1876	1951	2431	2390	2505	2735	2771

Percentage of Pending Judicial Foreclosure Cases By Filing Year

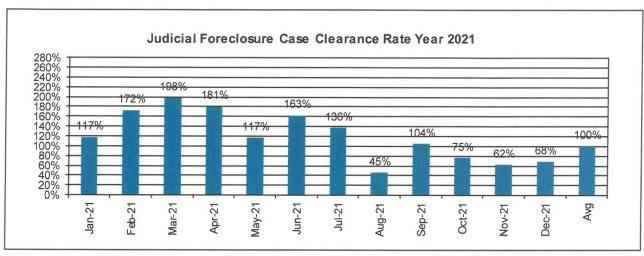
The following chart is a representation of the total number of pending Judicial Foreclosure cases by filing year expressed as a percentage on a specific date. The table below is the supporting data for this chart.

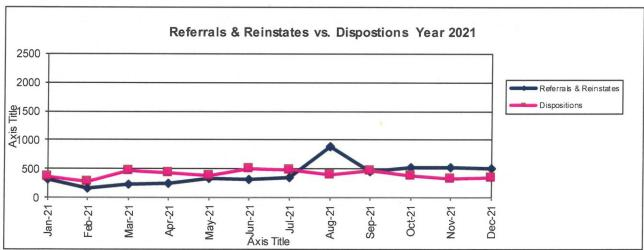


	As of:	1/11/2022	% of Total
Year			
2012		1	0.03%
2013		1	0.03%
2014		3	0.08%
2015		4	0.10%
2016		6	0.15%
2017		11	0.28%
2018		27	0.69%
2019		227	5.78%
2020		490	12.49%
2021		3102	79.05%
2022		52	1.33%
Total		3924	100.00%

Judicial Foreclosure Clearance Rate Year 2021

The Clearance Rate is the number of outgoing cases as a percentage of the number of incoming cases. Clearance rate measures whether the court is keeping up with its incoming caseload. If cases are not disposed in a timely manner, a backlog of cases awaiting disposition will grow. A Clearance Rate of 100% indicates that at least as many cases as have been filed, reopened, or reactivated in a period have been disposed.

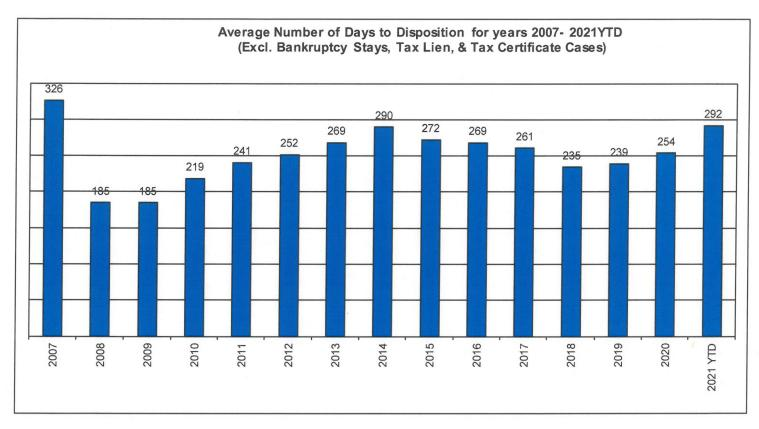


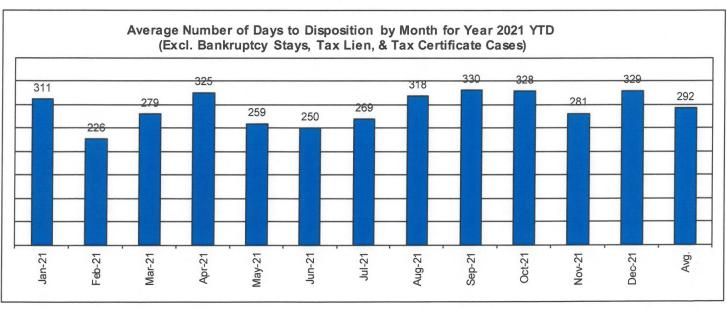


	Referrals &		Clearance
	Reinstates	Dispositions	Rate
Jan-21	316	371	117%
Feb-21	167	288	172%
Mar-21	234	463	198%
Apr-21	243	439	181%
May-21	326	380	117%
Jun-21	310	504	163%
Jul-21	359	490	136%
Aug-21	887	400	45%
Sep-21	456	474	104%
Oct-21	522	393	75%
Nov-21	531	328	62%
Dec-21	513	351	68%
Avg	405	407	100%
Total	4864	4881	

Avg. Number of Days to Disp. (Excl. Bank. Stays & Tax Lien & Tax Cert.)

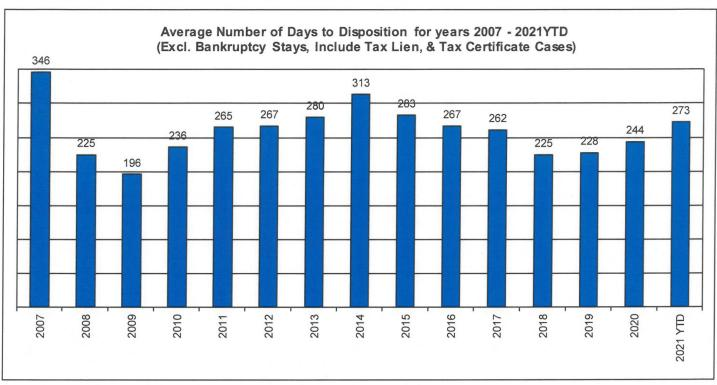
The average number of days to disposition is the number of days from filing to a final disposition entry being filed with the Clerk of Court. The data sample is based on all judicial foreclosure cases terminated by decree or dismissal (cases terminated by bankruptcy are not included) in a month. Each case is examined to determine the number of days between filing and termination with the periods that a case may have been in bankruptcy subtracted. Adding the total days of all of the cases minus bankruptcy periods and dividing by the total number of cases calculates the average. In the following chart, tax judicial foreclosure cases are excluded.

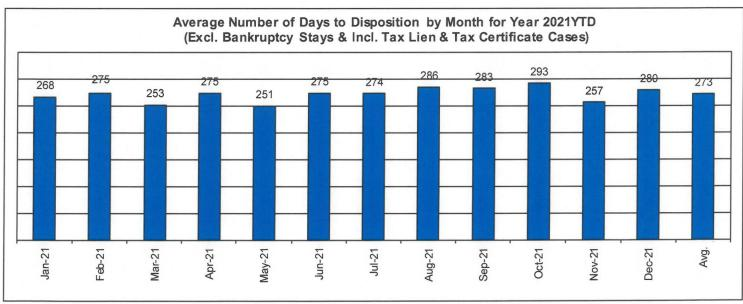




Avg. Number of Days to Disp. (Excl. Bank. Stays & Incl. Tax Lien & Tax Cert.)

The average number of days to disposition is the number of days from filing to a final disposition entry being filed with the Clerk of Court. The data sample is based on all Judicial Foreclosure cases terminated by decree or dismissal (cases terminated by bankruptcy are not included) in a month. Each case is examined to determine the number of days between filing and termination with the periods that a case may have been in bankruptcy subtracted. Adding the total days of all of the cases minus bankruptcy periods and dividing by the total number of cases calculates the average. In the following chart, all types of Judicial Foreclosure cases are included.

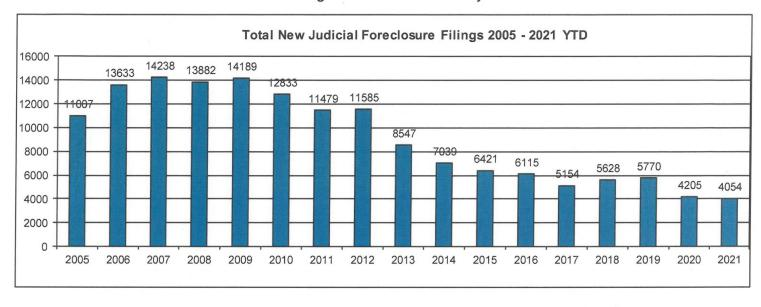




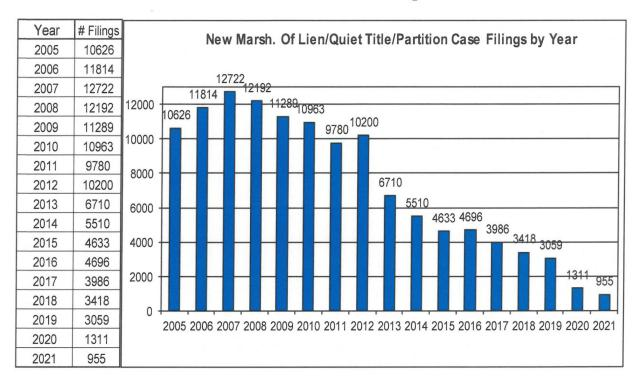
Total New Judicial Foreclosure Filings

The following charts are provided as a historical view of new judicial foreclosure filings.

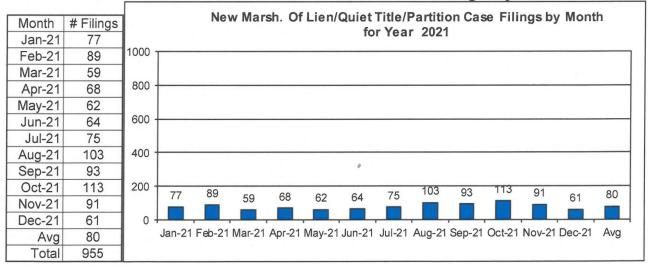
- 1. Total New Judicial Foreclosure Filings from 2000 2021 by year
- 2. Total New Marsh of Lien/Quiet Title/Partition Filings from 2005 2021 by month
- 3. Total New Tax Lien & Tax Certificate Filings for 2005 2021 by month
- 4. Total New Judicial Foreclosure Filings from 2005 2021 by month



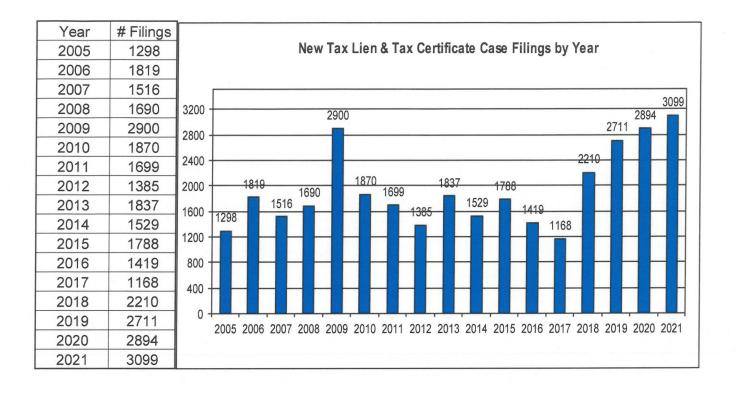
New Marsh of Lien/Quiet Title/Partition Case Filings for Years 2005 - 2021 YTD



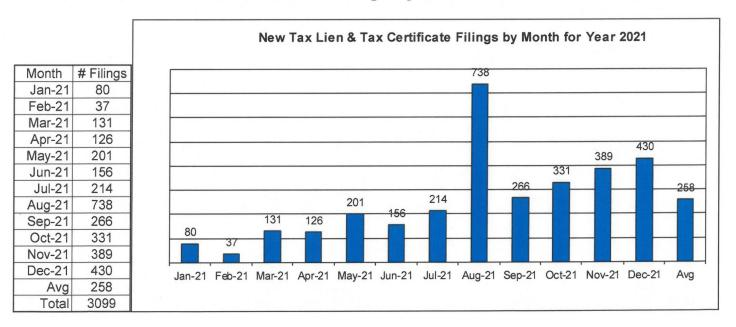
New Marsh of Lien/Quiet Title/Partition Case Filings by month for 2021 YTD



New Tax Lien & Certificate Filings for Years 2005 - 2021 YTD

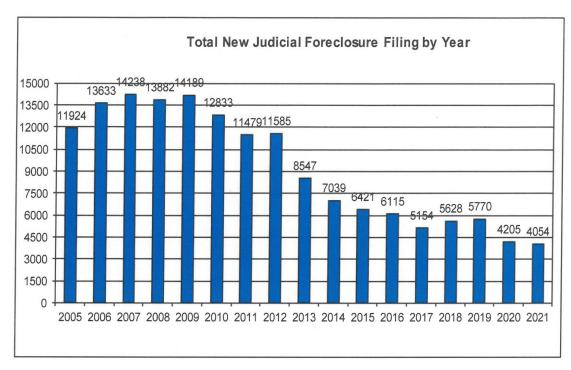


New Tax Lien & Certificate Filings by Month for Year 2021 YTD

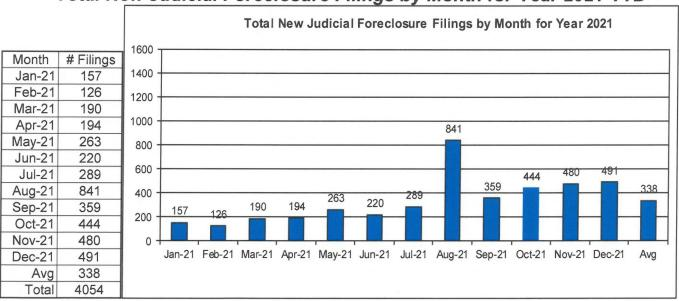


Total New Judicial Foreclosure Filings Years 2005 – 2021 YTD

Year	# Filings
2005	11924
2006	13633
2007	14238
2008	13882
2009	14189
2010	12833
2011	11479
2012	11585
2013	8547
2014	7039
2015	6421
2016	6115
2017	5154
2018	5628
2019	5770
2020	4205
2021YTD	4054



Total New Judicial Foreclosure Filings by Month for Year 2021 YTD



Magistrate's Monthly Reports

The Magistrates' Monthly Report consists of 5 reports. Below is a description of each.

Magistrate's Monthly Supplemental Journal Entry Report (R415)

Retrieves total number of supplemental entries and Decrees of Confirmation of Sheriff's sale created during a specific period. A supplemental entry is any journal created by a magistrate, which does not close out a case. For example, any magistrate's order (MG) setting a hearing, any journal entry (JE) ruling on a motion, journals confirming Sheriff's sales, etc.).

Magistrate's Full Disposition Count by Magistrate Report (R413)

Retrieves total number of cases disposed of during a specific period. The dispositions are grouped by Magistrate and then broken down by the type of disposition (i. e. Default, Dismissed with Prejudice, Dismissed without Prejudice, etc.) This report can be printed three different ways. Including tax cases (Full Dispositions), excluding tax cases (Non-Tax Dispositions), and Tax cases only (Tax Dispositions).

Magistrate's Monthly Cases Referred/Reinstated Report (R418)

Retrieves newly filed cases referred to the Magistrates Dept. and cases previously disposed by the Magistrates Dept. that are reinstated and re-referred to the magistrates. The cases are separated by Tax (filing code 1465; Tax Judicial Foreclosure & 1466; Tax Certificate Judicial Foreclosure) and Non-Tax (1460; Judicial Foreclosure Marsh. Of Lien, 1480; Partition, 1470; Quiet Title, misc. (i. e. 1391; Contract Other, etc.).

Magistrate's Monthly Hearing Totals Report (R3146)

Retrieves total number of hearings held during one month. The hearings are grouped by Magistrate and then broken down by what type hearing was held (i. e. Default, Pretrial, etc.).

Magistrate's Monthly Case Load Report (R3147)

Retrieves individual caseload totals for individual magistrates during a specific period. The cases are grouped by magistrate and then broken down by case type (i. e. tax judicial foreclosure, tax certificate judicial foreclosure and non-tax judicial foreclosure).

DATE: 01/11/2022 TIME: 9:32 AM OFFICE OF THE MAGISTRATES
MAGISTRATE'S MONTHLY SUPPLEMENTALS BY CASE
REPORTING PERIOD: DECEMBER 2021

PAGE: 1 CMSR415D

SUPPLEMENTALS		
AUGUSTYN		134
BAKER		0
BUCHA		227
DAY		293
DYKE		222
GONZALEZ		0
GOZELANCZYK		209
HEGYES		165
HIPPLEY		0
JACKSON		264
JACKSON		132
KLEIN		130
LUCAS		129
LUNSFORD		72
WEISS		0
UNACCOUNTED	FOR	0
	TOTAL	1977
CONFIRMATIONS		
	TOTAL	3

OFFICE OF THE MAGISTRATES

Full Disposition Count by Magistrate reporting period: from 12/01/2021 to 12/31/2021

Decrees

Dismissals

Bankruptcy

Ref. Vacated

Grand Total

Defaults Other Court Trial 200

131

140

11

0

351

60

PAGE: 1 CMSR413

MagID	Dispose Type	Tax Cert.	Tax Treas.	Total
KCA MAG'S T	Bank Def Dism Ref. Vacate Court Trial Other	0 0 0 0 0 0	0 0 7 0 0 10 17	0 1 11 0 2 12 26
SMB	Bank Def Dism Ref. Vacate Court Trial Other OTAL	0 1 0 0 0 0	0 0 1 0 0 12 13	2 5 6 0 4 15 32
CD MAG'S T	Bank Def Dism Ref. Vacate Court Trial Other	0 1 1 0 0 0 2	2 0 4 0 0 12 18	3 4 12 0 1 15 35
JTD MAG'S To	Bank Def Dism Ref. Vacate Court Trial Other	0 2 2 0 0 3 7	0 0 7 0 0 8 15	0 4 12 0 0 12 28
BSG MAG'S TO	Bank Def Dism Ref. Vacate Court Trial Other	0 3 2 0 0 0 5	0 0 7 0 0 11 18	0 16 12 0 0 13 41
DKH MAG'S TO	Bank Def Dism Ref. Vacate Court Trial Other	0 0 0 0 0 1 1	0 0 12 0 0 6 18	1 3 19 0 0 8 31
ARJ MAG'S TO	Bank Def Dism Ref. Vacate Court Trial Other	0 2 1 0 0 1 4	1 0 4 0 0 13 18	2 8 13 0 0 19 42
JLJ	Bank Def Dism	0 1 2	0 0 3	0 5 6

DATE: 01/11/2022

TIME: 9:35 AM

© PROWARE 1997 - 2022

	ľ	ŀ	(U
_		_	_	_

OFFICE OF THE MAGISTRATES

Full Disposition Count by Magistrate
REPORTING PERIOD: FROM 12/01/2021 TO 12/31/2021

PAGE: 2 CMSR413

MagID	Dispose Type	Tax Cert.	Tax Treas.	Total
	Ref. Vacate	0	0	0
	Court Trial	0	0	0
	Other	0	15	17
MAG'S T	OTAL	3	18	<u>28</u>
				
MK				
	Bank	0	1	1
	Def	2	0	11
	Dism	0	5	10
	Ref. Vacate	0	0	0
	Court Trial	0	0	0
	Other	0	20	20
MAG'S T	OTAL	2	26	<u>42</u>
PL				
	Bank	0	0	2 3
	Def	0	0	
	Dism	5	17	36
	Ref. Vacate	0	0	0
	Court Trial	0	0	2
	Other	0	0	0
MAG'S T	<u>OTAL</u>	5	17	<u>43</u>
GL				
	Bank	0	0	0
	Def	0	0	0
	Dism	0	1	3
	Ref. Vacate	0	0	0
	Court Trial	0	0	0
	Other	0	0	0
MAG'S TO	OTAL	0	1	<u>3</u>

DATE: 01/11/2022

TIME: 9:35 AM

DATE: 01/11/2022 **TIME:** 09:35 AM

OFFICE OF THE MAGISTRATES MAGISTRATE'S MONTHLY REF/REIN CASES FROM 12/01/2021 TO 12/31/2021

CMSR418

MAGISTRATE		NEW REFERRALS				REINSTATED			
	Tax Treas.	Tax Cert.	Non-Tax	Total	Tax Treas.	Tax Cert.	Non-Tax	Total	
AUGUSTYN/KEVIN/C	19	2	12	33	3	0	2	5	
BUCHA/STEPHEN/M	29	1	11	41	0	0	1	1	
DAY/CHRISTOPHER/	45	1	13	59	0	0	0	0	
DYKE/JOHN/T	47	3	16	66	0	0	0	0	
GOZELANCZYK/BRIAN/S	30	5	10	45	0	0	0	0	
HEGYES/DEAN/K	29	3	10	42	0	0	0	0	
JACKSON/AMY/R	27	1	11	39	0	0	0	0	
JACKSON/JIM/L	27	4	3	34	0	0	0	0	
KLEIN/MONICA/	32	3	10	45	0	0	0	0	
LUCAS/PAUL/	35	6	10	51	0	0	0	0	
LUNSFORD/GINA/	40	5	6	51	1	0	0	1	
TOTAL	360	34	112	506	4	0	3	7	
COMBINED TOTAL	513								

COMBINED TOTAL

513

OFFICE OF THE MAGISTRATES MAG MONTHLY HEARING TOTALS

Monthly Hearing Total

Reporting Period: December 2021

389

PAGE: 1 **CMSR3146**

AUGUSTYN	
Default Hearings	0
Tax Hearings	0
Pretrials	46
TOTAL:	46
BUCHA	
Default Hearings	0
Tax Hearings Pretrials	0 38
	38
TOTAL:	30
DAY	0
Default Hearings Tax Hearings	0
Pretrials	39
TOTAL:	39
DYKE	
Default Hearings	0
Tax Hearings	2
Pretrials	34
TOTAL:	36
GOZELANCZYK	
Default Hearings	0
Tax Hearings Pretrials	0 69
TOTAL:	69
HEGYES	0
Default Hearings Tax Hearings	0
Pretrials	29
TOTAL:	29
IACVCON	
JACKSON Default Hearings	0
Tax Hearings	0
Pretrials	44
TOTAL:	44
JACKSON	
Default Hearings	0
Tax Hearings Pretrials	0 52
TOTAL:	52
KLEIN Default Hearings	0
Tax Hearings	0
Pretrials	23
TOTAL:	23
LUCAS	
Default Hearings	0
Tax Hearings	0
Pretrials	8

DATE: 01/11/2022

TIME: 09:35 AM

OFFICE OF THE MAGISTRATES MAG MONTHLY HEARING TOTALS

TIME: 09:35 AM Reporting Period: December 2021

TOTAL: 8

DATE: 01/11/2022

PAGE: 2 CMSR3146

TOTAL:	8
LUNSFORD Default Hearings	0
Tax Hearings	0
Pretrials	5
TOTAL:	5

DATE: 01/11/2022 TIME: 9:36 AM Office of the Magistrates Magistrate's Monthly Case Load MONTH: DECEMBER 2021 PAGE: 1 CMSR3147

Magistrate Name	Non Tax Total	Tax Cert.	Tax Treas.	Total Tax	Total Cases
AUGUSTYN	62	16	129	145	207
BUCHA	82	9	147	156	238
DAY	90	22	190	212	302
DYKE	73	16	206	222	295
GOZELANCZYK	130	19	261	280	410
HEGYES	132	20	260	280	412
JACKSON	115	24	253	277	392
JACKSON	124	22	254	276	400
KLEIN	77	20	218	238	315
LUCAS	184	37	435	472	656
LUNSFORD	120	33	246	279	399
WEISS	0	0	1	1	1
	Non Tax Total: 1189	Cert.Tax Total: 238 Tax	Freas. Total: 2600 Total	1 Tax: 2838 Tot	al Cases: 4027

Report CMSR1062 - Judicial Foreclosure Statistics by Judge

Report CMSR1062 provides a list of judicial foreclosure case activity for each Judge. The report identifies how many cases were pending at the beginning of the period. The new cases filed and cases that were transferred in or reactivated are added to the number pending at the beginning of the period. It then shows the type and number of terminations for the period. The total terminations are subtracted from the total pending which provides the pending at the end of the period.

DATE: 01/11/2022 TIME: 09:29 AM Foreclosure Statistics by Judge Reporting Period: December 2021

PAGE: 1 CMSR1062

Judge						
AMBROSE, DICK Pending at Beg of Period 92		New Cases Filed	Cases Tra	vated	Total 111	
Terminations Bankruptcy 1	Default 2	RefVacated 0	Court Trial	Dismiss 4	Other 9	Total 16
				Total Pending at	End of Period	95
BELL, RICHARD A Pending at Beg of Period 96 Terminations		New Cases Filed 14	Cases Tra	Total 110		
Bankruptcy 0	Default 3	RefVacated 0	Court Trial 0	Dismiss 4	Other 3	Total 10
9				Total Pending at 1	End of Period	100
CALABRESE, DEENA R Pending at Beg of Period 128 Terminations		New Cases Filed 14	Cases Tra	nsferred In / Reactiv	vated	Total 143
Bankruptcy 1	Default 2	RefVacated 0	Court Trial 0	Dismiss 2	Other 9	Total 14
				Total Pending at I	End of Period	129
CALLAHAN, KENNETH R Pending at Beg of Period 0		New Cases Filed	Cases Tra	nsferred In / Reactiv 108	rated	Total 115
Terminations Bankruptcy 0	Default 0	RefVacated 0	Court Trial	Dismiss 0	Other 1	Total
				Total Pending at E	End of Period	114
CLANCY, MAUREEN Pending at Beg of Period 105 Terminations		New Cases Filed	Cases Trai	Total 118		
Bankruptcy 0	Default 0	RefVacated 0	Court Trial 0	Dismiss 0	Other 0	Total 0
				Total Pending at E	and of Period	118
COLLIER-WILLIAMS, CASSANDRA Pending at Beg of Period 105 Terminations		New Cases Filed 8	Cases Tran	nsferred In / Reactive	ated	Total 113
Bankruptcy 0	Default 4	RefVacated 0	Court Trial 0	Dismiss 3	Other 3	Total 10
				Total Pending at E	nd of Period	103
CORRIGAN, BRIAN J Pending at Beg of Period 118		New Cases Filed	Cases Tran	ated	Total 134	
Terminations Bankruptcy 0	Default 0	RefVacated 0	Court Trial 0	Dismiss 3	Other 1	Total 4
				Total Pending at E	nd of Period	130

DATE: 01/11/2022 TIME: 09:29 AM Foreclosure Statistics by Judge Reporting Period: December 2021

PAGE: 2 CMSR1062

Judge							
	g at Beg of Period 73		New Cases Filed 14	Cases Tra	nsferred In / Reactive 0	vated	Total 87
Terminations	Bankruptcy 0	Default 3	RefVacated 0	Court Trial 0	Dismiss 2	Other 6	Total 11
					Total Pending at	End of Period	76
	g at Beg of Period 90		New Cases Filed	Cases Tra	nsferred In / Reactiv	rated	Total 101
Terminations	Bankruptcy 0	Default 1	RefVacated 0	Court Trial 0	Dismiss 3	Other 1	Total 5
					Total Pending at I	End of Period	96
GALL, STEVEN E Pending Terminations	g at Beg of Period 116		New Cases Filed 15	Cases Tra	rated	Total 131	
Terrimations	Bankruptcy 0	Default 2	RefVacated 0	Court Trial 0	Dismiss 0	Other 9	Total 11
					Total Pending at I	End of Period	120
GALLAGHER, HOLLIE L Pending at Beg of Period 68 Terminations Bankruptcy 1]	New Cases Filed 16	Cases Trai	ated	Total 85	
		Default 1	RefVacated 0	Court Trial 0	Dismiss 1	Other 0	Total 3
					Total Pending at E	End of Period	82
224	ANN at Beg of Period 145]	New Cases Filed	Cases Tran	ated	Total 161	
Terminations	Bankruptcy 0	Default 7	RefVacated 0	Court Trial 0	Dismiss 4	Other 3	Total 14
					Total Pending at E	and of Period	147
	ON M at Beg of Period 227	1	New Cases Filed	Cases Tran	nsferred In / Reactive	ated	Total 240
Terminations	Bankruptcy 1	Default 0	RefVacated 0	Court Trial 0	Dismiss 16	Other 0	Total 17
					Total Pending at E	and of Period	223
-	at Beg of Period 136	1	New Cases Filed	Cases Tran	ated	Total 153	
Terminations	Bankruptcy 0	Default 1	RefVacated 0	Court Trial	Dismiss 1	Other 7	Total 9
					Total Pending at E	nd of Period	144

DATE: 01/11/2022 TIME: 09:29 AM Foreclosure Statistics by Judge Reporting Period: December 2021

PAGE: 3 CMSR1062

Judge										
Pending at Beg of P	eriod 112	New Cases Filed 16	Cases Tra	Cases Transferred In / Reactivated 0						
Bankrı	Defau 0	RefVacated 6 0	Court Trial 0	Dismiss 6	Other 7	Total 19				
				Total Pending at	End of Period	109				
JONES, WANDA C Pending at Beg of Po	eriod 0	New Cases Filed 8	Cases Tra	nsferred In / Reactiv	vated	Total 118				
Terminations Bankru		lt RefVacated 0	Court Trial 0	Dismiss 0	Other 0	Total 0				
				End of Period	118					
KILBANE, ASHLEY Pending at Beg of Pe	eriod 108	New Cases Filed 13	Cases Tra	vated	Total 121					
Bankru		lt RefVacated 1 0	Court Trial 0	Dismiss 2	Other 2	Total 5				
91				Total Pending at I	End of Period	116				
MATIA, DAVID T Pending at Beg of Pe	eriod 123	New Cases Filed	Cases Trai	nsferred In / Reactiv 0	rated	Total 136				
Terminations Bankru		t RefVacated			Other 3	Total 9				
				Total Pending at E	End of Period	127				
MCCORMICK, TIMOTHY Pending at Beg of Pe	riod 92	New Cases Filed Cases Transferred In / Reactivated 16 1								
Terminations Bankruj		t RefVacated	Court Trial 0	Dismiss 1	Other 6	Total 7				
				Total Pending at E	and of Period	102				
	riod 110	New Cases Filed	Cases Tran	nsferred In / Reactive	ated	Total 114				
Terminations Bankrup	otcy Defaul		Court Trial 0	Dismiss 1	Other 109	Total 110				
				Total Pending at E	and of Period	4				
MCGINTY, WILLIAM T Pending at Beg of Per	riod 96	New Cases Filed	Cases Tran	ated	Total 114					
Terminations Bankrup	otcy Default		Court Trial	Dismiss 0	Other 0	Total 0				
				Total Pending at E	nd of Period	114				

U10.3

MIDAY, SHERRIE

DATE: 01/11/2022 TIME: 09:29 AM Foreclosure Statistics by Judge Reporting Period: December 2021

PAGE: 4 CMSR1062

Judge							
_	at Beg of Period 132		New Cases Filed 10	Cases Tra	nsferred In / Reactiv 0	vated	Total 142
Terminations	Bankruptcy 0	Default 2	RefVacated 0	Court Trial 0	Dismiss 2	Other 8	Total 12
					Total Pending at 1	End of Period	130
O'DONNELL, JOHN P Pending a Terminations	at Beg of Period 85		New Cases Filed 16	Cases Tra	nsferred In / Reactiv	vated	Total 102
Terminations	Bankruptcy 1	Default 0	RefVacated 0	Court Trial 0	Dismiss 4	Other 1	Total 6
					End of Period	96	
RUSSO, JOHN J Pending a Terminations	t Beg of Period 93		New Cases Filed Cases Transferred In / Reactivated 18 1				Total 112
Terminations	Bankruptcy 0	Default 4	RefVacated 0	Court Trial 0	Dismiss 1	Other 4	Total 9
					Total Pending at I	End of Period	103
RUSSO, JOSEPH D Pending at Beg of Period 116 Terminations Bankruptcy			New Cases Filed 5	Cases Tran	nsferred In / Reactiv 0	ated	Total 121
		Default 1	RefVacated 0	Court Trial 0	Dismiss 4	Other 115	Total 121
					Total Pending at E	End of Period	0
	t Beg of Period 102		New Cases Filed 6	Cases Tran	ated	Total 109	
Terminations	Bankruptcy 0	Default 1	RefVacated 0	Court Trial 0	Dismiss 3	Other 4	Total 8
					Total Pending at E	and of Period	101
	ARET Beg of Period 74		New Cases Filed 21	Cases Tran	sferred In / Reactive	ated	Total 96
Terminations	Bankruptcy 0	Default 1	RefVacated 0	Court Trial 0	Dismiss 1	Other 3	Total 5
					Total Pending at E	nd of Period	91
	RICKLAND Beg of Period 112		New Cases Filed	Cases Tran	nted	Total 127	
Terminations	Bankruptcy 0	Default 0	RefVacated 0	Court Trial 0	Dismiss 12	Other 3	Total 15
					Total Pending at E	nd of Period	112

SANTOLI, ANDREW J.

DATE: 01/11/2022 TIME: 09:29 AM Foreclosure Statistics by Judge Reporting Period: December 2021

PAGE: 5 CMSR1062

Judge							
	g at Beg of Period 97		New Cases Filed 15	Cases Tra	insferred In / Reactive 3	vated	Total 115
Terminations	Bankruptcy 0	Default 0	RefVacated 0	Court Trial 0	Dismiss 8	Other 1	Total 9
					Total Pending at 1	End of Period	106
	HAEL P g at Beg of Period 179		New Cases Filed	Cases Tra	nsferred In / Reactiv	vated value	Total 189
Terminations	Bankruptcy 0	Default 2	RefVacated 0	Court Trial	Dismiss 9	Other 1	Total 12
if .					Total Pending at I	End of Period	177
SHEEHAN, BRENDAN Pending Terminations	N J g at Beg of Period 37		New Cases Filed	Cases Trai	nsferred In / Reactiv 0	rated	Total 48
Tommations	Bankruptcy 0	Default 2	RefVacated 0	Court Trial 0	Dismiss 0	Other 2	Total 4
					Total Pending at E	End of Period	44
	Pending at Beg of Period 114		New Cases Filed	Cases Tran	ated	Total 130	
Terminations	Bankruptcy 0	Default 3	RefVacated 0	Court Trial 0	Dismiss 4	Other 4	Total 11
					Total Pending at E	End of Period	119
	ANN at Beg of Period 89		New Cases Filed 21	Cases Tran	ated	Total 110	
Terminations	Bankruptcy 0	Default 0	RefVacated 0	Court Trial 0	Dismiss 4	Other 6	Total 10
					Total Pending at E	and of Period	100
	at Beg of Period		New Cases Filed 16	Cases Tran	sferred In / Reactive	ated	Total 129
Terminations	Bankruptcy 0	Default 1	RefVacated 0	Court Trial 0	Dismiss 2	Other 8	Total 11
					Total Pending at E	nd of Period	118
	A at Beg of Period 125		New Cases Filed 14	Cases Tran	ated	Total 139	
Terminations	Bankruptcy 1	Default 5	RefVacated 0	Court Trial	Dismiss 1	Other 5	Total 12
					Total Pending at E	nd of Period	127

DATE: 01/11/2022 TIME: 09:29 AM Foreclosure Statistics by Judge

Reporting Period: December 2021

PAGE: 6 CMSR1062

ıdge										
	Pending at Beg of Period 176	Ν	New Cases Filed	Cases Tran	ated	Total 195				
Terminations	Bankruptcy 1	Default 2	RefVacated 0	Court Trial 0	Dismiss 6	Other 1	Total 10			
				Total Pending at End of Period						

Monthly Summary

MONTHLY SUMMARY December 2021

TRIALS

		AS	SIGN	ED	JURY COURT							PENDING				
NAME	PEND	CV	CR	TOT	CV	CR	TOT	CV	CR	TOT	DISP	CV	FR	CR	TOT	+
Dick Ambrose	536	48	29	77	0	0	0	0	0	0	100	243	93	177	513	+ 23
Richard A. Bell	479	42	23	65	0	2	2	1	0	1	80	241	100	123	464	+ 15
Deena R. Calabrese	475	41	22	63	0	1	1	0	0	0	68	183	127	160	470	+ 5
Kenneth R. Callahan	425	37	22	59	0	0	0	0	0	0	75	209	114	86	409	+ 16
Maureen Clancy	427	47	21	68	0	0	0	1	0	1	51	210	118	116	444	- 17
Cassandra Collier-Willia	534	44	30	74	0	0	0	0	0	0	52	232	102	222	556	- 22
Brian J. Corrigan	643	44	33	77	0	0	0	0	0	0	44	395	127	154	676	- 33
Peter J. Corrigan	554	40	20	60	0	1	1	0	0	0	69	258	75	212	545	+ 9
Nancy A. Fuerst	470	40	38	78	0	0	0	0	0	0	59	235	96	158	489	- 19
Steven E. Gall	554	41	34	75	0	0	0	0	0	0	69	205	120	235	560	- 6
Hollie L. Gallagher	432	41	29	70	0	1	1	0	0	0	77	219	81	125	425	+ 7
Kelly A. Gallagher	498	42	23	65	0	0	0	1	0	1	37	220	147	159	526	- 28
Shannon M. Gallagher	599	44	29	73	0	1	1	0	0	0	66	243	222	141	606	- 7
Daniel Gaul	572	39	31	70	0	0	0	0	0	0	61	235	144	202	581	- 9
Emily Hagan	490	41	20	61	0	0	0	1	1	2	64	195	109	183	487	+ 3
Wanda C. Jones	619	41	24	65	0	0	0	0	0	0	67	262	118	237	617	+ 2
Ashley Kilbane	583	39	35	74	0	2	2	0	0	0	67	230	115	245	590	- 7
David T. Matia	476	40	24	64	0	0	0	0	0	0	64	224	127	125	476	0
Timothy McCormick	443	41	31	72	0	0	0	0	0	0	59	252	102	102	456	- 13
William T. McGinty	514	43	34	77	0	0	0	0	0	0	48	254	111	178	543	- 29
Sherrie Miday	612	44	18	62	0	0	0	0	2	2	80	284	128	182	594	+ 18
John P. O'Donnell	435	44	38	82	1	0	1	0	0	0	66	207	95	149	451	- 16
John J. Russo	397	42	29	71	1	0	1	0	0	0	67	193	102	106	401	- 4
Michael J. Russo	493	38	32	70	0	0	0	0	0	0	71	235	100	157	492	+ 1
Nancy Margaret Russo	256	45	29	74	0	0	0	0	0	0	51	109	91	79	279	- 23
Shirley Strickland Saffold	589	43	31	74	0	1	1	0	0	0	77	264	108	214	586	+ 3
Andrew J. Santoli	488	48	24	72	1	1	2	0	0	0	69	257	106	128	491	- 3
Michael P. Shaughnessy	524	41	26	67	0	0	0	0	0	0	74	209	175	133	517	+ 7
Brendan J. Sheehan	155	21	14	35	0	0	0	0	0	0	34	83	43	30	156	- 1
John D. Sutula	733	42	40	82	0	0	0	0	0	0	80	331	118	286	735	- 2
Kathleen Ann Sutula	493	44	25	69	0	0	0	0	0	0	64	224	100	174	498	- 5
Joan Synenberg	472	43	32	75	0	0	0	0	0	0	74	241	118	114	473	- 1
Deborah M. Turner	609	43	36	79	0	0	0	0	0	0	78	269	126	215	610	- 1
William F.B. Vodrey	626	41	31	72	1	0	1	0	0	0	70	240	183	205	628	- 2
TOTALS	17205	1414	957	2371	4	10	14	4	3	7	2232	7891	3941	5512	17344	- 139

Year to Date Summary

SUMMARY FOR THE COURT January - December 2021

TRIALS

NAME PEND O	<i>CV</i> 508	CR	TOT	CV	CR	m 0 m		1000				PEND			+
Dick Ambrose 484	508			Cr	CK	TOT	CV	CR	TOT	DISP	CV	FR	CR	TOT	-
		385	893	0	3	3	0	2	2	864	243	93	177	513	- 29
Richard A. Bell 612	503	399	902	0	6	6	3	4	7	1050	241	100	123	464	+ 148
Deena R. Calabrese 477	507	377	884	3	5	8	2	0	2	891	183	127	160	470	+ 7
Kenneth R. Callahan 411	475	267	742	1	4	5	0	0	0	744	209	114	86	409	+ 2
Maureen Clancy 417	509	337	846	1	4	5	3	1	4	819	210	118	116	444	- 27
Cassandra Collier-Willia 483	500	421	921	0	0	0	0	2	2	848	232	102	222	556	- 73
Brian J. Corrigan 663	494	347	841	1	4	5	3	4	7	828	395	127	154	676	- 13
Peter J. Corrigan 522	466	367	833	0	7	7	2	1	3	810	258	75	212	545	- 23
Nancy A. Fuerst 451	465	348	813	0	3	3	2	1	3	775	235	96	158	489	- 38
Steven E. Gall 574	502	431	933	1	2	3	2	2	4	947	205	120	235	560	+ 14
Hollie L. Gallagher 427	496	341	837	2	2	4	3	0	3	839	219	81	125	425	+ 2
Kelly A. Gallagher 522	492	396	888	1	8	9	2	5	7	884	220	147	159	526	- 4
Shannon M. Gallagher 548	499	391	890	1	2	3	4	1	5	832	243	222	141	606	- 58
Daniel Gaul 493	490	413	903	0	5	5	0	2	2	815	235	144	202	581	- 88
Emily Hagan 491	504	338	842	0	4	4	1	4	5	846	195	109	183	487	+ 4
Wanda C. Jones 568	492	350	842	1	0	1	0	2	2	793	262	118	237	617	- 49
Ashley Kilbane 506	498	398	896	0	3	3	1	3	4	812	230	115	245	590	- 84
David T. Matia 535	487	361	848	0	10	10	1	1	2	907	224	127	125	476	+ 59
Timothy McCormick 485	497	336	833	1	1	2	3	4	7	862	252	102	102	456	+ 29
William T. McGinty 567	501	363	864	2	1	3	3	7	10	888	254	111	178	543	+ 24
Sherrie Miday 516	509	366	875	3	2	5	0	3	3	797	284	128	182	594	- 78
John P. O'Donnell 471	497	403	900	4	9	13	2	3	5	920	207	95	149	451	+ 20
John J. Russo 355	497	362	859	3	4	7	0	0	0	813	193	102	106	401	- 46
Michael J. Russo 467	477	346	823	1	2	3	2	2	4	798	235	100	157	492	- 25
Nancy Margaret Russo 258	523	338	861	0	0	0	6	1	7	840	109	91	79	279	- 21
Shirley Strickland Saffold 535	511	367	878	0	1	1	0	0	0	827	264	108	214	586	- 51
Andrew J. Santoli 465 5	501	389	890	1	2	3	1	0	1	864	257	106	128	491	- 26
Michael P. Shaughnessy 540	492	407	899	3	1	4	4	0	4	922	209	175	133	517	+ 23
Brendan J. Sheehan 98 1	197	146	343	0	1	1	1	1	2	285	83	43	30	156	- 58
John D. Sutula 700 4	495	437	932	1	2	3	2	1	3	897	331	118	286	735	- 35
Kathleen Ann Sutula 494 5	513	343	856	0	4	4	1	1	2	852	224	100	174	498	- 4
Joan Synenberg 482 5	500 3	362	862	0	1	1	0	1	1	871	241	118	114	473	+ 9
Deborah M. Turner 553 5	510 4	431	941	0	3	3	2	1	3	884	269	126	215	610	- 57
William F.B. Vodrey 582 4	490 3	335	825	1	2	3	1	1	2	779	240	183	205	628	- 46
TOTALS 16752 165	597	2398	28995	32	108	140	57	61	118	28403	7891	3941	5512	17344	- 592

Corrections/Adjustments