

Statistics Report January 2022

Brendan J. Sheehan Administrative and Presiding Judge

TABLE OF CONTENTS

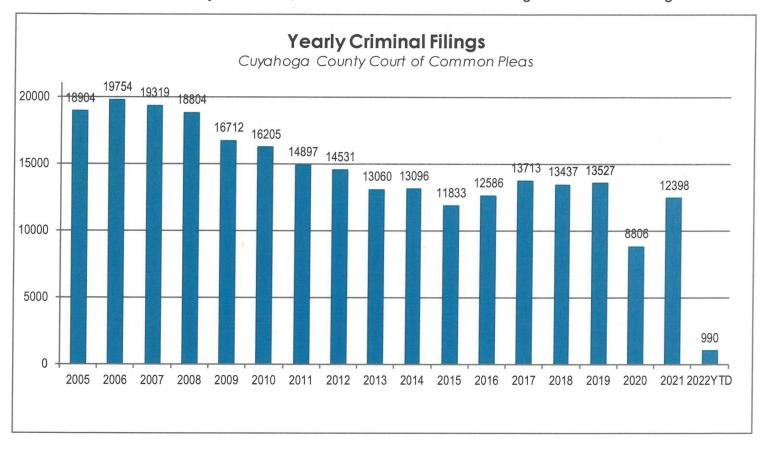
Criminal Statistics

Newly Filed, Re-Activated and Transferred in Cases	4
Yearly Criminal Terminations	
Pending Criminal Cases End of Period	6
Clearance Rate	7
Arrest to Disposition Timeline	8
Average Arrest to Disposition Timeline (Jail Cases)	9
Average Arrest to Disposition Timeline (Non-Jail Cases)	10
Average Arrest to Disposition Timeline (Jail and Non-Jail Cases)	11
Yearly Average Arrest to Disposition Timeline	12
Indictments and Informations Filed With the Clerk of Courts	13
Bail Case Arraignment Activity	14
Overall Arraignment Statistics	15
Foreclosure Statistics	
Total Pending Judicial Foreclosure Cases Referred to Magistrates	17
Total Pending Tax Lien & Certificate Cases Referred to Magistrates	18
Percentage of Pending Judicial Foreclosure Cases By Filing Year	19
Judicial Foreclosure Clearance Rate Year 2022	20
Avg. Number of Days to Disp. (Excl. Bank. Stays & Tax Lien & Tax Cert.)	21
Avg. Number of Days to Disp. (Excl. Bank. Stays & Incl. Tax Lien & Tax Cert.)	22
Total New Judicial Foreclosure Filings	23
New Marsh of Lien/Quiet Title/Partition Case Filings for Years 2011 – 2022 YTD	24
New Marsh of Lien/Quiet Title/Partition Case Filings by month for 2022 YTD	24
New Tax Lien & Certificate Filings for Years 2011 – 2022 YTD	25
New Tax Lien & Certificate Filings by Month for Year 2022 YTD	25
Total New Judicial Foreclosure Filings Years 2011 – 2022 YTD	26
Total New Judicial Foreclosure Filings by Month for Year 2022 YTD	26
Magistrate's Monthly Reports	27
Report CMSR1062 - Judicial Foreclosure Statistics by Judge	35
Monthly Summary	41
Year to Date Summary	43
Corrections/Adjustments	45

Criminal Case Statistics

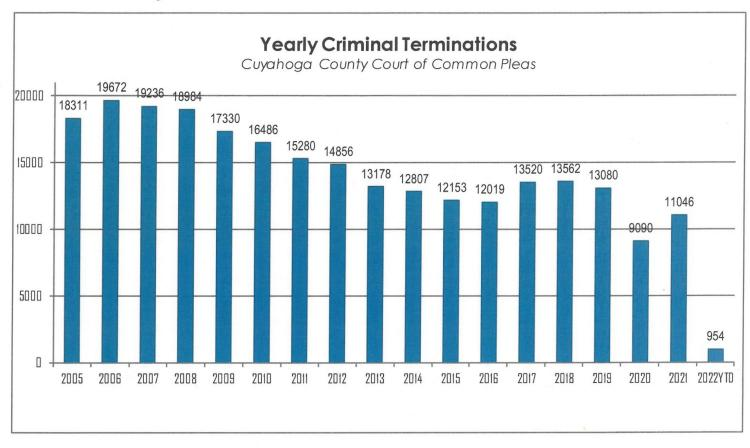
Newly Filed, Re-Activated and Transferred in Cases

The following chart is a representation of all filed cases in Cuyahoga County Court of Common Pleas from 2005 – January 2022. Newly filed cases are defined as having been arraigned and assigned to a Judge. Re-activated cases are defined as cases where a defendant was unavailable for trial and has now become ready to proceed. Transferred cases are defined as cases moved from one judge's docket to another. This could be due to re-assignment to a Mental Health Judge or after additional information indicates that by Court rule, the case should have been assigned to another Judge.



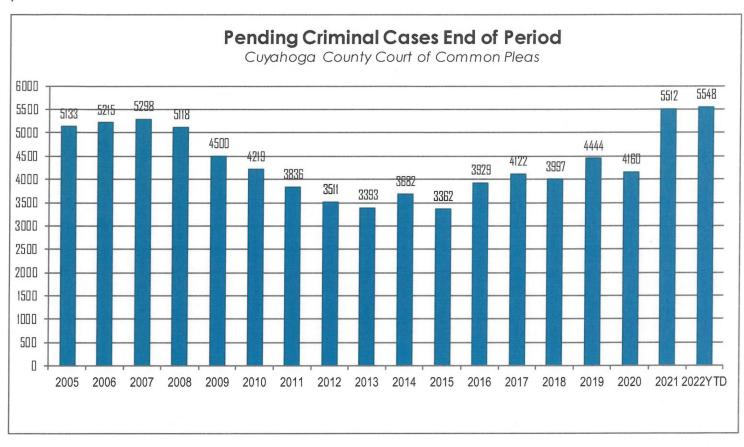
Yearly Criminal Terminations

The following chart represents cases that have been terminated by the court from 2005 – January 2022. These cases have been terminated either by trial; plea, dismissal or a defendant is unavailable for trial or sentencing.



Pending Criminal Cases End of Period

The following chart represents the total number of cases pending at the end of the reporting period from 2005 – January 2022. Pending criminal cases at the end of the period is determined by adding the total number of pending cases at the beginning of the reporting period, and all newly filed, reactivated and transferred in cases. The total number of cases terminated in the period is subtracted from the sum total pending at the beginning of the period to give the value pending at the end of the period.



Clearance Rate

The Clearance Rate is the total number of outgoing cases as a percentage of the number of incoming cases. Clearance rate measures whether the court is keeping up with its incoming caseload. If cases are not disposed in a timely manner, a backlog of cases awaiting disposition will grow. A Clearance Rate of 100% indicates that at least as many cases have been filed, reopened, or reactivated in a period have been disposed.



Arrest to Disposition Timeline

Arrest to disposition timeline is a method to measure how felony cases flow through the Cuyahoga County Criminal Justice System. By capturing how long a case takes to move from stage to stage, we can examine where problems may exist and where potential improvements in case processing can be made.

The source data was extracted from the Cuyahoga County Court of Common Pleas Case Management System. The overall population of sample data was based on cases terminated in a given month excluding cases that have gone through diversion programs. A case is defined as a defendant and all charges involved in a single incident. The period for the extracted data is from January 2022.

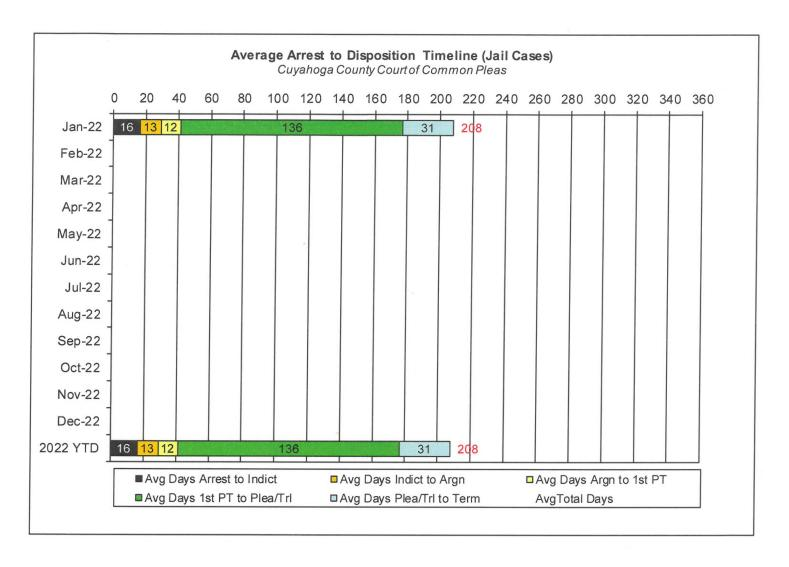
The stages examined were:

Arrest to Indictment
Indictment to Arraignment
Arraignment to 1st Pre-Trial
1st Pre-Trial to Plea/Trial
Plea/Trial to Termination

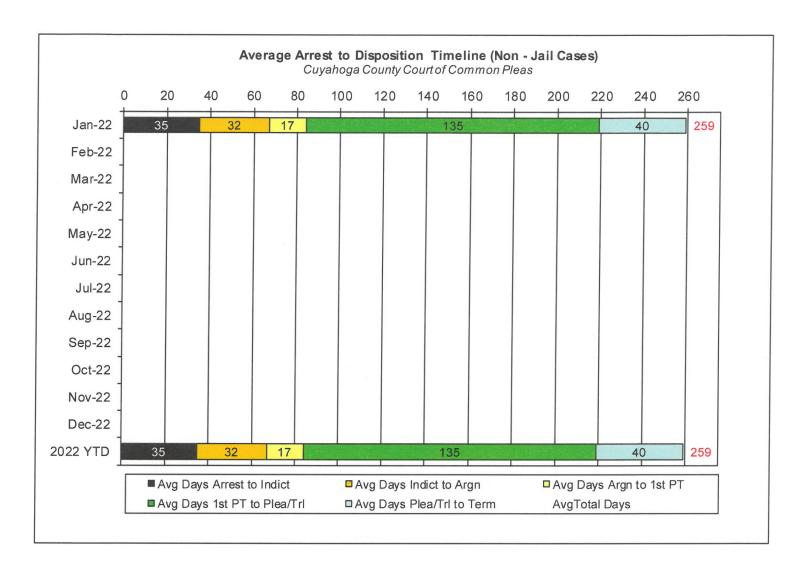
Due to the fact that each case may or may not have all of the stage date elements, a method to arrive at stage averages was applied. For a case to be included in the average for a stage there would need to be both dates for the given stage. A case would be included in the Arrest to Indictment stage if both arrest date and indictment date were available. This method was applied to each of the five stages. Next we calculated the total number of cases that met the date criteria for each of the ranges and also the total number of days between each date. To arrive at an average, the total number of days for each case in each range was calculated and divided by the total number of cases that met the date criteria. If a case had a time period or periods where the defendant was capiased or referred to the Psych Clinic, that amount of time was subtracted from the appropriate range. For re-indicted cases, the original arrest date is used.

The following three charts are for Jail, Non-Jail and combined Jail and Non-Jail cases. Jail and Non-Jail cases are defined by the posting of bond prior to plea or trial.

Average Arrest to Disposition Timeline (Jail Cases)



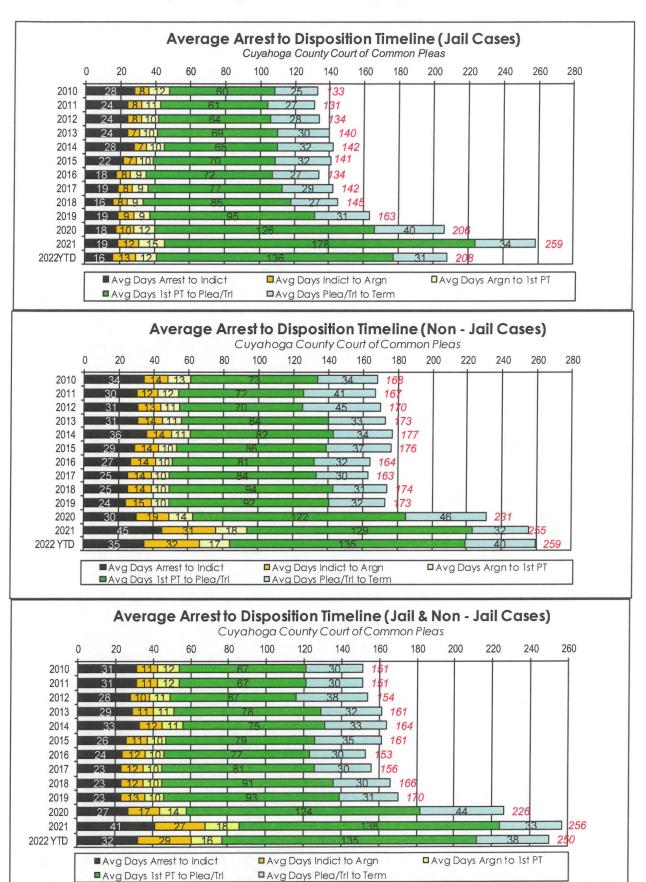
Average Arrest to Disposition Timeline (Non-Jail Cases)



Average Arrest to Disposition Timeline (Jail and Non-Jail Cases)

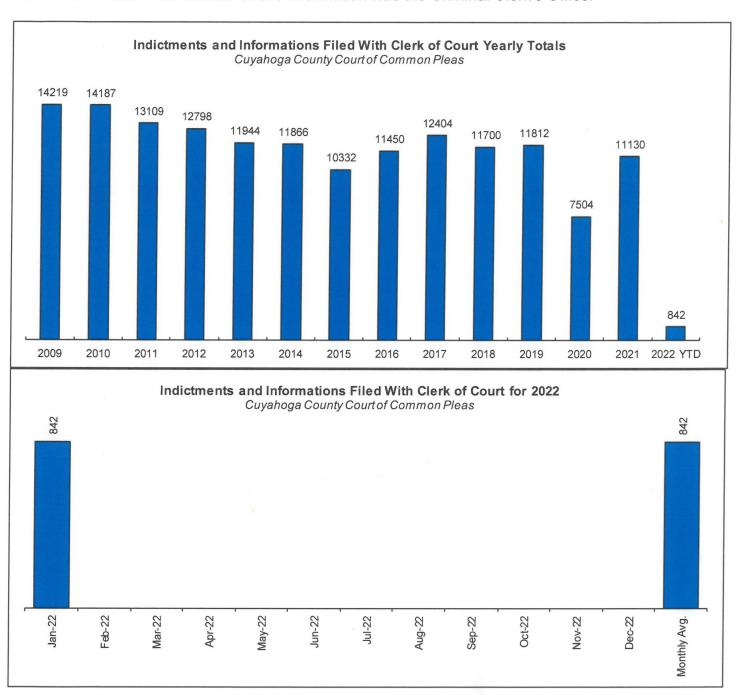


Yearly Average Arrest to Disposition Timeline



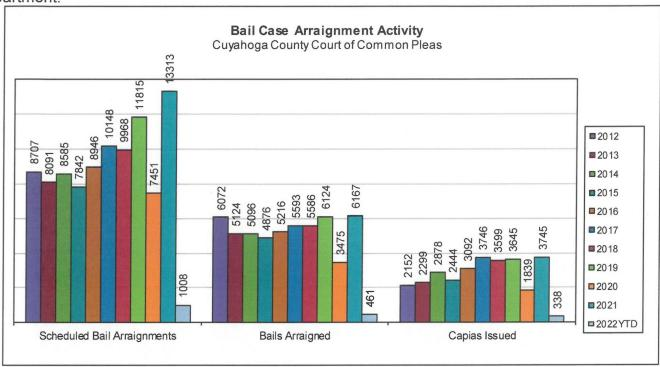
Indictments and Informations Filed With the Clerk of Courts

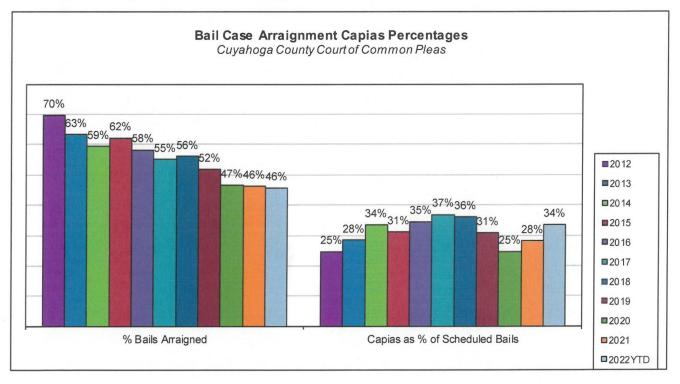
The following charts are reflective of Indictments and Informations filed with the Criminal Clerk of Courts from 2009. The source for this information was the Criminal Clerk's Office.



Bail Case Arraignment Activity

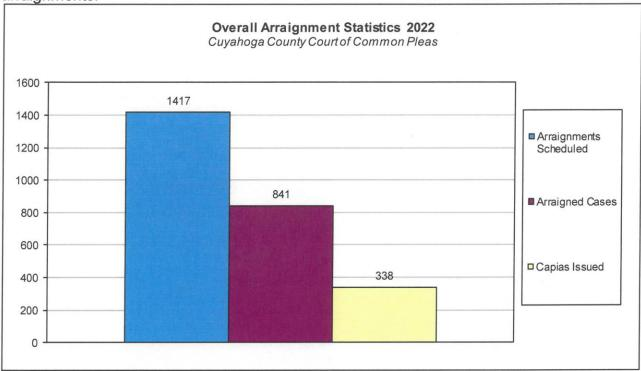
The following charts are reflective of arraignment activity where the defendant was not incarcerated at the time of arraignment. The source for this information was the Criminal Records Department.

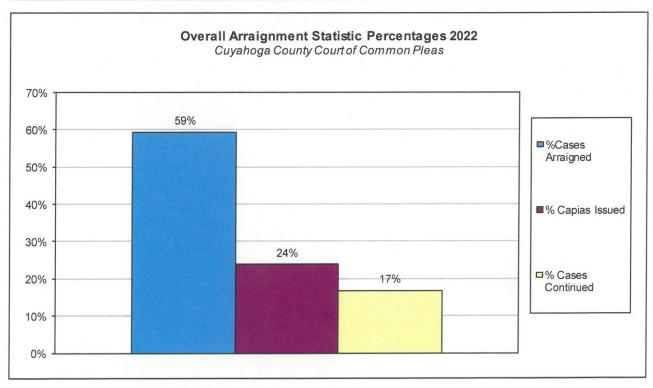




Overall Arraignment Statistics

The arraignment statistics were provided by the Criminal Records Department. They are provided to give a representation of arraignment activity in the Court in 2022. These statistics include jail and non – jail arraignments.






Judicial Foreclosure Statistics

¹ For clarification purposes, Foreclosure cases in this report are identified as Judicial Foreclosure filings (filing codes 1460 (Foreclosure Marsh. Of Lien), 1465(Tax Lien), 1466 (Tax Certificate), 1470 (Quiet Title), and 1480 (Partition)). These cases are different from Board of Revision Foreclosures, which are not reported here.

Total Pending Judicial Foreclosure Cases Referred to Magistrates


The following chart is a display of the total number of pending Judicial Foreclosure cases referred to the Magistrates on specific dates. The table below shows the number of these cases pending from each year since 2012.



	As of:	2/8/2022						
Year								
2012		1						
2013		1						
2014		4					-	
2015		4						
2016		5						
2017		11						
2018		27						
2019		214						
2020		453						
2021		2902						
2022		353						
Total		3975						

Total Pending Tax Lien & Certificate Cases Referred to Magistrates

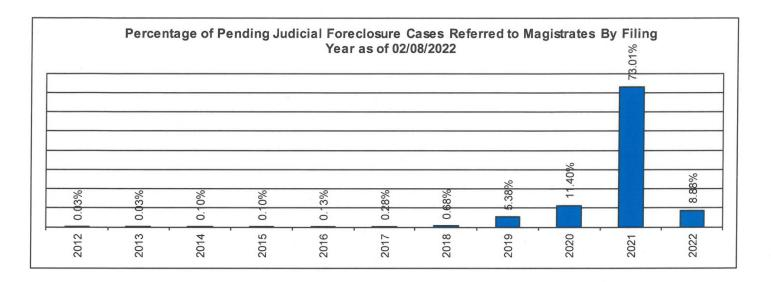
The following chart is a display of the number of pending tax Judicial Foreclosure cases referred to the Magistrates on specific dates. The table below shows the number of pending tax Judicial Foreclosure cases in each year since 2010.



	As of:	2/8/2022						8	
Year									
2010		1							
2012		1							
2013		1			1				
2014		2							
2015		4							
2016		2							
2017		.1							
2018		4							
2019		43							
2020		291							
2021		2240							
2022		181							
Total		2771							

Percentage of Pending Judicial Foreclosure Cases By Filing Year


The following chart is a representation of the total number of pending Judicial Foreclosure cases by filing year expressed as a percentage on a specific date. The table below is the supporting data for this chart.

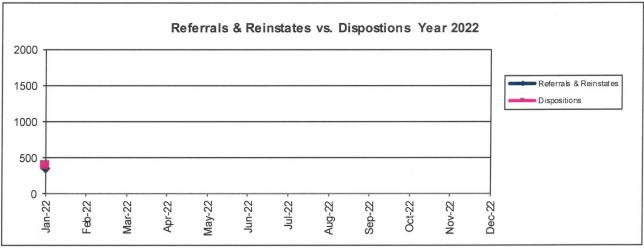


	As of:	2/8/2022	% of Total
Year			
2012		1	0.03%
2013		1	0.03%
2014		4	0.10%
2015		4	0.10%
2016		5	0.13%
2017		11	0.28%
2018		27	0.68%
2019		214	5.38%
2020		453	11.40%
2021		2902	73.01%
2022		353	8.88%
Total		3975	100.00%

Judicial Foreclosure Clearance Rate Year 2022

The Clearance Rate is the number of outgoing cases as a percentage of the number of incoming cases. Clearance rate measures whether the court is keeping up with its incoming caseload. If cases are not disposed in a timely manner, a backlog of cases awaiting disposition will grow. A Clearance Rate of 100% indicates that at least as many cases as have been filed, reopened, or reactivated in a period have been disposed.

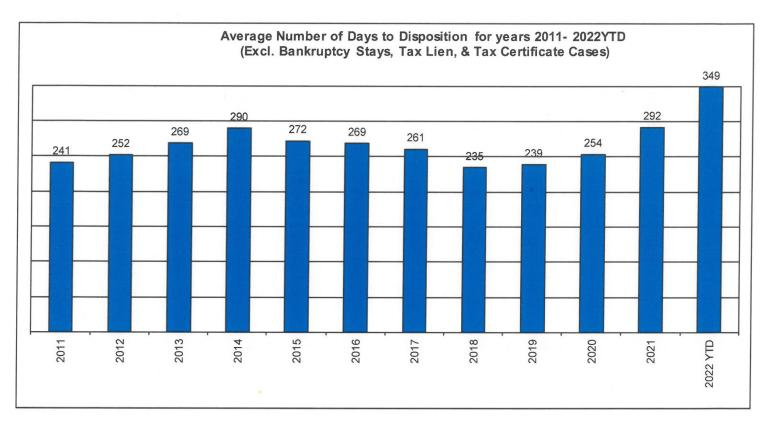


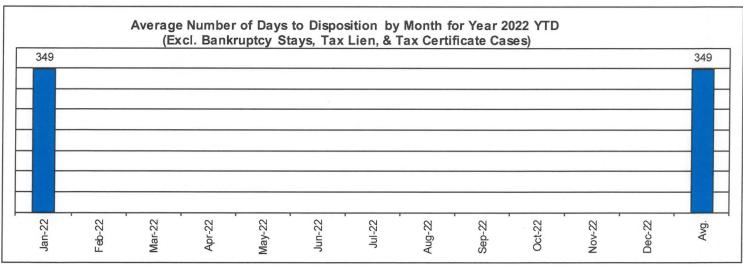


	Referrals &		Clearance
	Reinstates	Dispositions	Rate
Jan-22	343	395	115%
Feb-22			
Mar-22			
Apr-22			
May-22	Α		
Jun-22			
Jul-22			
Aug-22			
Sep-22			-
Oct-22			
Nov-22			
Dec-22			
Avg	343	395	115%
Total	343	395	

Avg. Number of Days to Disp. (Excl. Bank. Stays & Tax Lien & Tax Cert.)

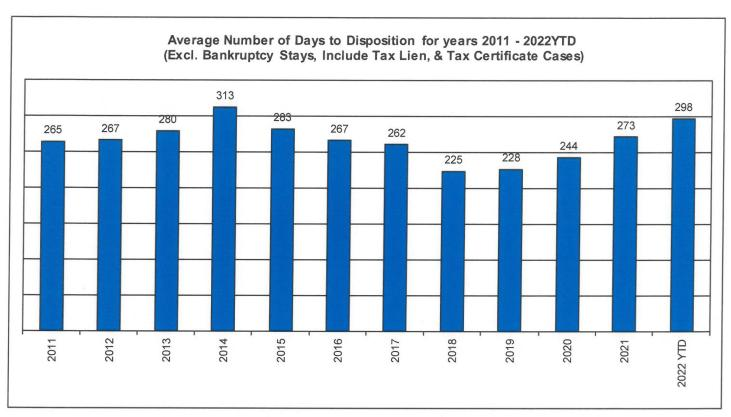
The average number of days to disposition is the number of days from filing to a final disposition entry being filed with the Clerk of Court. The data sample is based on all judicial foreclosure cases terminated by decree or dismissal (cases terminated by bankruptcy are not included) in a month. Each case is examined to determine the number of days between filing and termination with the periods that a case may have been in bankruptcy subtracted. Adding the total days of all of the cases minus bankruptcy periods and dividing by the total number of cases calculates the average. In the following chart, tax judicial foreclosure cases are excluded.

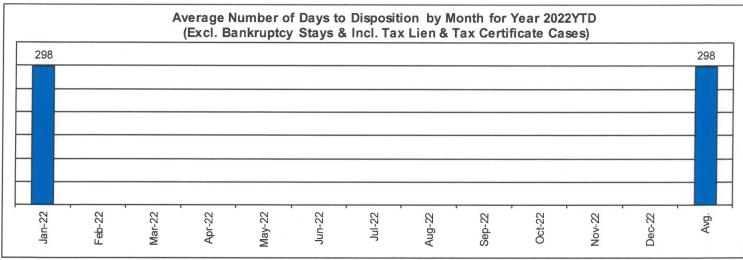




Avg. Number of Days to Disp. (Excl. Bank. Stays & Incl. Tax Lien & Tax Cert.)

The average number of days to disposition is the number of days from filing to a final disposition entry being filed with the Clerk of Court. The data sample is based on all Judicial Foreclosure cases terminated by decree or dismissal (cases terminated by bankruptcy are not included) in a month. Each case is examined to determine the number of days between filing and termination with the periods that a case may have been in bankruptcy subtracted. Adding the total days of all of the cases minus bankruptcy periods and dividing by the total number of cases calculates the average. In the following chart, all types of Judicial Foreclosure cases are included.

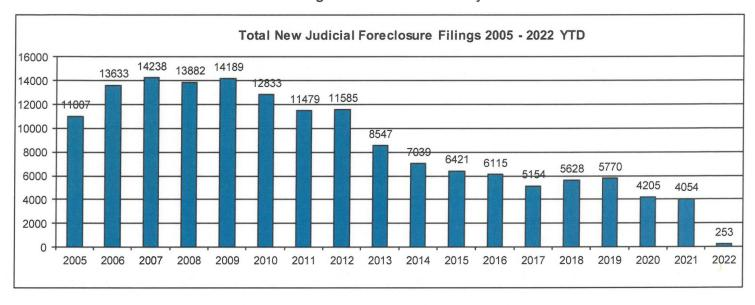




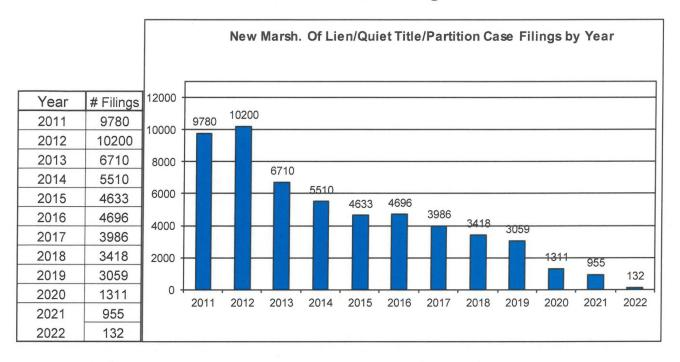
Total New Judicial Foreclosure Filings

The following charts are provided as a historical view of new judicial foreclosure filings.

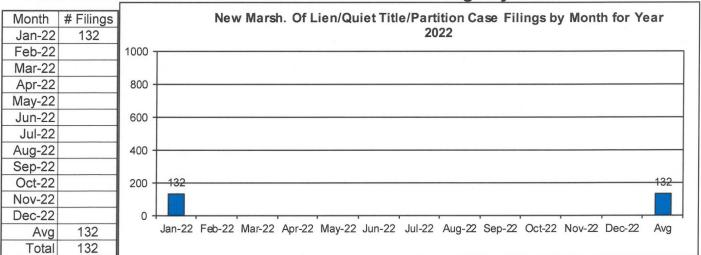
- 1. Total New Judicial Foreclosure Filings from 2005 2022 by year
- 2. Total New Marsh of Lien/Quiet Title/Partition Filings from 2011 2022 by month
- 3. Total New Tax Lien & Tax Certificate Filings for 2011 2022 by month
- 4. Total New Judicial Foreclosure Filings from 2011 2022 by month



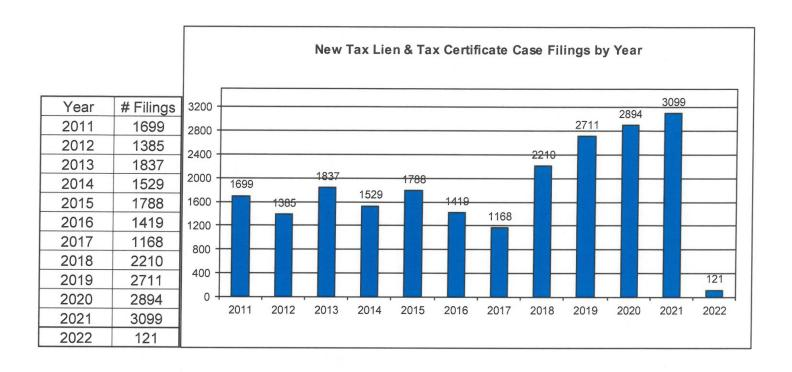
New Marsh of Lien/Quiet Title/Partition Case Filings for Years 2011 - 2022 YTD




New Marsh of Lien/Quiet Title/Partition Case Filings by month for 2022 YTD



New Tax Lien & Certificate Filings for Years 2011 – 2022 YTD

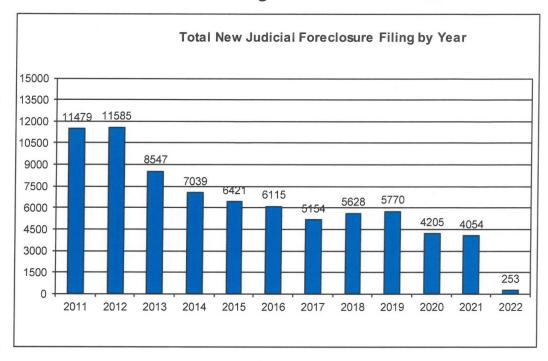


New Tax Lien & Certificate Filings by Month for Year 2022 YTD

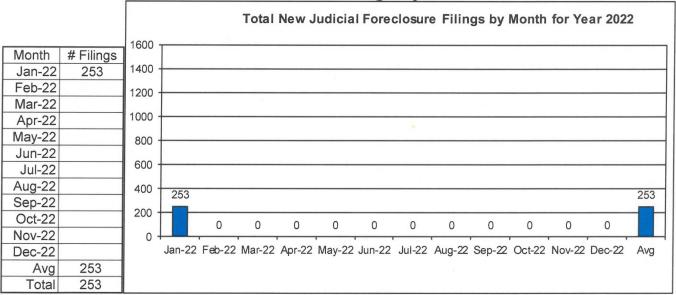


Total New Judicial Foreclosure Filings Years 2011 - 2022 YTD

Year	# Filings
2011	11479
2012	11585
2013	8547
2014	7039
2015	6421
2016	6115
2017	5154
2018	5628
2019	5770
2020	4205
2021	4054
2022YTD	253



Total New Judicial Foreclosure Filings by Month for Year 2022 YTD



Magistrate's Monthly Reports

The Magistrates' Monthly Report consists of 5 reports. Below is a description of each.

Magistrate's Monthly Supplemental Journal Entry Report (R415)

Retrieves total number of supplemental entries and Decrees of Confirmation of Sheriff's sale created during a specific period. A supplemental entry is any journal created by a magistrate, which does not close out a case. For example, any magistrate's order (MG) setting a hearing, any journal entry (JE) ruling on a motion, journals confirming Sheriff's sales, etc.).

Magistrate's Full Disposition Count by Magistrate Report (R413)

Retrieves total number of cases disposed of during a specific period. The dispositions are grouped by Magistrate and then broken down by the type of disposition (i. e. Default, Dismissed with Prejudice, Dismissed without Prejudice, etc.) This report can be printed three different ways. Including tax cases (Full Dispositions), excluding tax cases (Non-Tax Dispositions), and Tax cases only (Tax Dispositions).

Magistrate's Monthly Cases Referred/Reinstated Report (R418)

Retrieves newly filed cases referred to the Magistrates Dept. and cases previously disposed by the Magistrates Dept. that are reinstated and re-referred to the magistrates. The cases are separated by Tax (filing code 1465; Tax Judicial Foreclosure & 1466; Tax Certificate Judicial Foreclosure) and Non-Tax (1460; Judicial Foreclosure Marsh. Of Lien, 1480; Partition, 1470; Quiet Title, misc. (i. e. 1391; Contract Other, etc.).

Magistrate's Monthly Hearing Totals Report (R3146)

Retrieves total number of hearings held during one month. The hearings are grouped by Magistrate and then broken down by what type hearing was held (i. e. Default, Pretrial, etc.).

Magistrate's Monthly Case Load Report (R3147)

Retrieves individual caseload totals for individual magistrates during a specific period. The cases are grouped by magistrate and then broken down by case type (i. e. tax judicial foreclosure, tax certificate judicial foreclosure and non-tax judicial foreclosure).

DATE: 02/08/2022 TIME: 9:36 AM OFFICE OF THE MAGISTRATES
MAGISTRATE'S MONTHLY SUPPLEMENTALS BY CASE
REPORTING PERIOD: JANUARY 2022

PAGE: 1 CMSR415D

SUPPLEMENTALS		
AUGUSTYN		227
BAKER		0
BUCHA		250
DAY		320
DYKE		229
GONZALEZ		0
GOZELANCZYK		218
HEGYES		167
HIPPLEY		0
JACKSON		182
JACKSON		155
KLEIN		95
LUCAS		221
LUNSFORD		237
WEISS		0
UNACCOUNTED	FOR	0
	TOTAL	2301
CONFIRMATIONS		
	TOTAL	4

OFFICE OF THE MAGISTRATES

Full Disposition Count by Magistrate

REPORTING PERIOD: FROM 01/01/2022 TO 01/31/2022

Decrees Defaults Other

Dismissals

Bankruptcy

Ref. Vacated

Grand Total

Court Trial

273 70

189

14

5

0

395

117

PAGE: 1 CMSR413

MagID	Dispose Type	Tax Cert.	Tax Treas.	Total
KCA				
	Bank	0	0	0
	Def	2	0	5
	Dism Ref. Vacate	0	5 0	9
	Court Trial	0	0	0
	Other	Ö	13	13
MAG'S T	TOTAL	2	18	<u>27</u>
CMD				
SMB	Bank	0	1	1
	Def	1	0	5
	Dism	0	1	3
	Ref. Vacate	0	0	0
	Court Trial Other	0	0	2
MAG'S T		0 1	7 9	11 <u>22</u>
CD	Bank	0	0	1
	Def	4	0	12
	Dism	2	5	13
	Ref. Vacate	0	0	0
	Court Trial Other	0 2	0	5
MAG'S T		8	19 24	22 <u>53</u>
JTD	Bank	0	0	0
	Def	1	0	5
	Dism	0	9	15
	Ref. Vacate	0	0	0
	Court Trial	0	0	0
MACIET	Other	3	10	14
MAG'S To		4	19	34
BSG				
	Bank	0	0	0
	Def	1	0	2
	Dism	1	4	7
	Ref. Vacate Court Trial	0	0	0
	Other	0	9	9
MAG'S TO		2	13	18
DKH	Ronk	0	0	Λ
	Bank Def	0 2	0	0 4
	Dism	1	3	10
	Ref. Vacate	0	0	0
	Court Trial	0	0	0
35,000	Other	0	14	15
MAG'S TO	<u>OTAL</u>	3	17	<u>29</u>
ARJ			6	
ANJ	Bank	1	0	1
	Def	5	ő	9
	Dism	0	4	10
	Ref. Vacate	0	0	0
	Court Trial	0	0	1
MAG'S TO	Other	0 6	13 17	15
MAG'S IC	JIAL	0	17	<u>36</u>
JLJ		-		
0.20	Bank	0	0	0
	Def	5	0	14
	Dism	2	3	7

DATE: 02/08/2022

TIME: 9:39 AM

© PROWARE 1997 - 2022

1	F		,	()
	F	I	?	()

U10.3

OFFICE OF THE MAGISTRATES

Full Disposition Count by Magistrate
REPORTING PERIOD: FROM 01/01/2022 TO 01/31/2022

PAGE: 2 CMSR413

_					
	MagID	Dispose Type	Tax Cert.	Tax Treas.	Total
		Ref. Vacate	0	0	0
		Court Trial	0	0	0
		Other	1	14	18
	MAG'S T	OTAL	8	17	39
102					_
	MK				
		Bank	0	0	0
		Def	1	0	1
		Dism	2	3	9
		Ref. Vacate	0	0	0
		Court Trial	0	0	1
		Other	1	12	14
	MAG'S T	OTAL	4	15	<u>25</u>
-	PL				
		Bank	0	1	1
		Def	4	0	12
		Dism	1	6	10
		Ref. Vacate	0	0	0
		Court Trial	0	0	5
		Other	0	55	56
	MAG'S TO	OTAL	5	62	<u>84</u>
-	GL				
		Bank	1	0	1
		Def	0	0	î
		Dism	7	7	24
		Ref. Vacate	0	Ó	0
		Court Trial	0	0	0
		Other	0	ĭ	2
	MAG'S TO		8	8	28
		<u> </u>	•	•	=0

DATE: 02/08/2022

TIME: 9:39 AM

DATE: 02/08/2022 **TIME:** 09:39 AM

OFFICE OF THE MAGISTRATES
MAGISTRATE'S MONTHLY REF/REIN CASES
FROM 01/01/2022 TO 01/31/2022

CMSR418

MAGISTRATE			NEW REFE	RRALS			REINSTATED			
2		Tax Treas.	Tax Cert.	Non-Tax	Total	Tax Treas.	Tax Cert.	Non-Tax	Total	
AUGUSTYN/KEVIN/C		4	2	7	13	0	0	2	2	
BUCHA/STEPHEN/M		9	1	9	19	0	0	1	1	
DAY/CHRISTOPHER/		13	0	24	37	1	0	2	3	
DYKE/JOHN/T		12	0	9	21	0	0	0	0	
GOZELANCZYK/BRIAN/S		15	4	23	42	0	0	0	0	
HEGYES/DEAN/K		15	2	12	29	1	0	1	2	
JACKSON/AMY/R		21	2	14	37	0	0	3	3	
JACKSON/JIM/L		19	2	10	31	2	0	0	2	
KLEIN/MONICA/		10	2	22	34	0	0	0	0	
LUCAS/PAUL/		23	2	16	41	0	0	0	0	
LUNSFORD/GINA/		9	2	14	25	0	0	1	1	
TOTAL		150	19	160	329	4	0	10	14	
COMBINED TOTAL	3/13									

COMBINED TOTAL

343

OFFICE OF THE MAGISTRATES MAG MONTHLY HEARING TOTALS

DATE: 02/08/2022 MAG MONTHLY HEARING TOTAL TIME: 09:39 AM Reporting Period: January 2022

PAGE: 1 CMSR3146

		Monthly Hearing Total	488	
AUGUSTYN				
Default Hearings	0			
Tax Hearings	0			
Pretrials	37			
TOTAL:	37			
BUCHA				
Default Hearings	0			
Tax Hearings	0			
Pretrials	60			
TOTAL:	60			
DAY				
Default Hearings	0			
Tax Hearings	0			
Pretrials	59			
TOTAL:	59			
DYKE				
Default Hearings	2			
Tax Hearings	8			
Pretrials	36			
TOTAL:	46			
GOZELANCZYK				
Default Hearings	0			
Tax Hearings	0			
Pretrials	59			
TOTAL:	59			
HEGYES				
Default Hearings	0			
Tax Hearings	0			
Pretrials	48			
TOTAL:	48			
JACKSON				
Default Hearings	0			
Tax Hearings	0			
Pretrials	59			
TOTAL:	59			
JACKSON				
Default Hearings	0			
Tax Hearings	0			
Pretrials	44			
TOTAL:	44			
KLEIN				
Default Hearings	0			
Tax Hearings	0			
Pretrials	25			
TOTAL:	25			
LUCAS				
Default Hearings	0			
Tax Hearings	0			

31

Pretrials

OFFICE OF THE MAGISTRATES

DATE: 02/08/2022 TIME: 09:39 AM	MAG MONTHLY HEARING TOTALS Reporting Period: January 2022		PAGE: 2 CMSR3146
TOTAL:	31		
LUNSFORD		. 2	
Default Hearings	0		
Tax Hearings	0		
Pretrials	20		
-			
TOTAL:	20		

© PROWARE 1997 - 2022 U10.3

DATE: 02/08/2022 TIME: 9:39 AM Office of the Magistrates Magistrate's Monthly Case Load MONTH: JANUARY 2022

PAGE: 1 CMSR3147

Magistrate Name	Non Tax Total	Tax Cert.	Tax Treas.	Total Tax	Total Cases
AUGUSTYN	65	16	114	130	195
BUCHA	80	9	147	156	236
DAY	95	14	180	194	289
DYKE	71	12	199	211	282
GOZELANCZYK	150	21	263	284	434
HEGYES	136	19	259	278	414
JACKSON	118	20	257	277	395
JACKSON	120	16	258	274	394
KLEIN	94	18	213	231	325
LUCAS	182	34	396	430	612
LUNSFORD	123	27	247	274	397
WEISS	0	0	Ī	1	1
	Non Tax Total: 1234	Cert.Tax Total: 206 Tax To	reas. Total: 2534 Tota	To	tal Cases: 3974

Report CMSR1062 - Judicial Foreclosure Statistics by Judge

Report CMSR1062 provides a list of judicial foreclosure case activity for each Judge. The report identifies how many cases were pending at the beginning of the period. The new cases filed and cases that were transferred in or reactivated are added to the number pending at the beginning of the period. It then shows the type and number of terminations for the period. The total terminations are subtracted from the total pending which provides the pending at the end of the period.

DATE: 02/08/2022 TIME: 09:27 AM Foreclosure Statistics by Judge Reporting Period: January 2022

PAGE: 1 CMSR1062

Judge						
AMBROSE, DICK		N. C. Fil.I	G	0 17 /0		
Pending at Beg of Period 95		New Cases Filed 0	Cases Tra	ansferred In / Reactive 0	vated	Total 95
Terminations Bankruptcy	Default	RefVacated	Court Trial	Diamina	Other	Total
Bankruptcy 0	Default 0	Rei vacated	0	Dismiss 0	Other 94	Total 94
				Total Pending at	End of Period	1
BELL, RICHARD A						
Pending at Beg of Period 100		New Cases Filed 10	Cases Tra	insferred In / Reactiv	vated	Total 110
Terminations	Default	Dof Vocated	Count Trial	Diamina	Othor	Total
Bankruptcy 0	Default 2	RefVacated 0	Court Trial 0	Dismiss 4	Other 7	Total 13
				Total Pending at 1	End of Period	97
CALABRESE, DEENA R				0 11		12
Pending at Beg of Period 129		New Cases Filed 7	Cases Tra	nsferred In / Reactiv 0	rated	Total 136
Terminations	Defee 14	D-67/	Court Trial	Diamia	Other	
Bankruptcy 0	Default 0	RefVacated 0	Court Trial 0	Dismiss 2	Other 6	Total 8
				Total Pending at I	End of Period	128
CALLAHAN, KENNETH R						
Pending at Beg of Period 114		New Cases Filed 6	Cases Trai	nsferred In / Reactiv 0	ated	Total 120
Terminations Bankruptcy	Default	RefVacated	Court Trial	Dismiss	Other	Total
0	1	0	0	3	3	7
				Total Pending at E	End of Period	113
CLANCY, MAUREEN						_ 0.0
Pending at Beg of Period 118		New Cases Filed 5	Cases Tran	nsferred In / Reactive 0	ated	Total 123
Terminations	D.C. Iv		G	Discourse	0.1	
Bankruptcy 0	Default 1	RefVacated 0	Court Trial 0	Dismiss 8	Other 1	Total 10
				Total Pending at E	and of Period	113
COLLIER-WILLIAMS, CASSANDRA						
Pending at Beg of Period 103		New Cases Filed	Cases Tran	nsferred In / Reactiva 0	ated	Total 110
Terminations		7		Ü		110
Bankruptcy 0	Default 2	RefVacated 0	Court Trial 0	Dismiss 0	Other 5	Total 7
				Total Pending at E	nd of Period	103
ORRIGAN, BRIAN J			-			
Pending at Beg of Period 130		New Cases Filed 12	Cases Tran	sferred In / Reactive	ited	Total 143
Terminations		12		1		143
Bankruptcy 0	Default 0	RefVacated 0	Court Trial 0	Dismiss 9	Other 2	Total 11
•	,	4.	•	Total Pending at E		132
				Total I chullig at E	iiu oi i ciiou	132

DATE: 02/08/2022 TIME: 09:27 AM Foreclosure Statistics by Judge Reporting Period: January 2022

PAGE: 2 CMSR1062

Judge							
	g at Beg of Period 76		New Cases Filed 3	Cases Tra	nsferred In / Reactiv 0	vated	Total 79
Terminations	Bankruptcy 0	Default 3	RefVacated 0	Court Trial 0	Dismiss 2	Other 4	Total 9
					Total Pending at l	End of Period	70
	at Beg of Period 96		New Cases Filed 6	Cases Tra	nsferred In / Reactiv	rated	Total 102
Terminations	Bankruptcy 0	Default 3	RefVacated 0	Court Trial 0	Dismiss 1	Other 4	Total 8
					Total Pending at I	End of Period	94
GALL, STEVEN E Pending Terminations	at Beg of Period 120		New Cases Filed 7	Cases Trai	nsferred In / Reactiv 0	ated	Total 127
2022	Bankruptcy 0	Default 1	RefVacated 0	Court Trial 0	Dismiss 3	Other 3	Total 7
					Total Pending at E	End of Period	120
	E L at Beg of Period 82		New Cases Filed	Cases Tran	nsferred In / Reactive	ated	Total 90
Terminations	Bankruptcy 1	Default 4	RefVacated 0	Court Trial 0	Dismiss 5	Other 5	Total 15
а					Total Pending at E	nd of Period	75
	ANN at Beg of Period 147		New Cases Filed	Cases Tran	nsferred In / Reactiva 0	nted	Total 157
Terminations	Bankruptcy 0	Default 0	RefVacated 0	Court Trial 0	Dismiss 4	Other 1	Total 5
					Total Pending at E	nd of Period	152
-	ON M at Beg of Period 223	1	New Cases Filed	Cases Tran	sferred In / Reactive	ited	Total 230
Terminations	Bankruptcy 0	Default 7	RefVacated 0	Court Trial 0	Dismiss 2	Other 15	Total 24
					Total Pending at E	nd of Period	206
	at Beg of Period 144	1	New Cases Filed	Cases Tran	sferred In / Reactiva 2	ted	Total 155
Terminations	Bankruptcy 0	Default 5	RefVacated 0	Court Trial 0	Dismiss 2	Other 8	Total 15
					Total Pending at En	nd of Period	140

DATE: 02/08/2022 TIME: 09:27 AM Foreclosure Statistics by Judge Reporting Period: January 2022

PAGE: 3 CMSR1062

Judge						
Pending at Beg of Period 109		New Cases Filed 8	Cases Tra	nsferred In / Reactiv	vated	Total 118
Terminations Bankruptcy 0	Default 0	RefVacated 0	Court Trial 0	Dismiss 3	Other 5	Total 8
				Total Pending at I	End of Period	110
JONES, WANDA C Pending at Beg of Period 118	, =	New Cases Filed	Cases Trai	nsferred In / Reactiv	rated	Total 130
Terminations Bankruptcy 1	Default 2	RefVacated 0	Court Trial 0	Dismiss 1	Other 7	Total 11
				Total Pending at E	End of Period	119
KILBANE, ASHLEY Pending at Beg of Period 116 Terminations		New Cases Filed 12	Cases Tran	nsferred In / Reactiv 0	ated	Total 128
Bankruptcy 0	Default 0	RefVacated 0	Court Trial	Dismiss 2	Other 0	Total 2
				Total Pending at E	and of Period	126
MAJER, MARK R Pending at Beg of Period 0		New Cases Filed 8	Cases Tran	nsferred In / Reactive 95	ated	Total 103
Terminations Bankruptcy 0	Default 5	RefVacated 0	Court Trial 0	Dismiss 5	Other 8	Total 18
				Total Pending at E	nd of Period	85
MATIA, DAVID T Pending at Beg of Period 127		New Cases Filed 4	Cases Tran	sferred In / Reactive	nted	Total 131
Terminations Bankruptcy 0	Default 2	RefVacated 0	Court Trial 0	Dismiss 0	Other 6	Total 8
				Total Pending at E	nd of Period	123
MCCORMICK, TIMOTHY Pending at Beg of Period 102		New Cases Filed 5	Cases Tran	sferred In / Reactiva 2	ited	Total 109
Terminations Bankruptcy 0	Default 3	RefVacated 0	Court Trial 0	Dismiss 4	Other 5	Total 12
				Total Pending at En	nd of Period	97
MCDONNELL, NANCY R Pending at Beg of Period 4		New Cases Filed 0	Cases Trans	sferred In / Reactiva	ted	Total 4
Terminations Bankruptcy 0	Default 0	RefVacated 0	Court Trial	Dismiss 0	Other 0	Total 0
				Total Pending at Er	nd of Period	4

MCGINTY, WILLIAM T

DATE: 02/08/2022 TIME: 09:27 AM Foreclosure Statistics by Judge Reporting Period: January 2022

PAGE: 4 CMSR1062

Judge					-		
	at Beg of Period 114		New Cases Filed 5	Cases Tra	nsferred In / Reactiv	vated	Total 119
Terminations	Bankruptcy 1	Default 0	RefVacated 0	Court Trial 0	Dismiss 4	Other 0	Total 5
					Total Pending at	End of Period	114
	t Beg of Period 130		New Cases Filed 6	Cases Tra	nsferred In / Reactiv	vated	Total 137
Terminations	Bankruptcy 0	Default 5	RefVacated 0	Court Trial 0	Dismiss 4	Other 4	Total
					Total Pending at l	End of Period	124
O'DONNELL, JOHN P Pending a Terminations	t Beg of Period 96		New Cases Filed	Cases Trai	nsferred In / Reactiv	rated	Total 108
Terminations	Bankruptcy 0	Default 2	RefVacated 0	Court Trial 0	Dismiss 2	Other 8	Total 12
					Total Pending at I	End of Period	96
	t Beg of Period 103		New Cases Filed	Cases Tran	nsferred In / Reactiv	ated	Total 110
Terminations	Bankruptcy 1	Default 1	RefVacated 0	Court Trial 0	Dismiss 2	Other 6	Total 10
					Total Pending at E	End of Period	100
	t Beg of Period 101		New Cases Filed 9	Cases Tran	asferred In / Reactiv	ated	Total 113
Terminations	Bankruptcy 0	Default 4	RefVacated 0	Court Trial	Dismiss 4	Other 4	Total 12
					Total Pending at E	and of Period	101
	ARET Beg of Period 91		New Cases Filed	Cases Tran	sferred In / Reactive	ated	Total 100
Terminations	Bankruptcy 0	Default 2	RefVacated 0	Court Trial 0	Dismiss 7	Other 3	Total 12
					Total Pending at E	nd of Period	88
	RICKLAND Beg of Period 112		New Cases Filed	Cases Tran	sferred In / Reactive 3	ated	Total 121
Terminations	Bankruptcy 0	Default 1	RefVacated 0	Court Trial	Dismiss 3	Other 5	Total 9
					Total Pending at E	nd of Period	112

SANTOLI, ANDREW J.

DATE: 02/08/2022 TIME: 09:27 AM Foreclosure Statistics by Judge Reporting Period: January 2022

PAGE: 5 CMSR1062

Judge						
Pending at Beg of Period 106		New Cases Filed 12	Cases Tra	nsferred In / Reactiv	vated	Total 118
Terminations Bankruptcy 0	Default 0	RefVacated 0	Court Trial 0	Dismiss 5	Other 4	Total 9
				Total Pending at 1	End of Period	109
SHAUGHNESSY, MICHAEL P Pending at Beg of Period 177		New Cases Filed 6	Cases Tra	nsferred In / Reactiv 0	vated	Total 183
Terminations Bankruptcy 0	Default 2	RefVacated 0	Court Trial 0	Dismiss 3	Other 17	Total 22
				Total Pending at I	End of Period	161
SHEEHAN, BRENDAN J Pending at Beg of Period 44 Terminations		New Cases Filed 7	Cases Trai	nsferred In / Reactiv 0	rated	Total 51
Bankruptcy 0	Default 1	RefVacated 0	Court Trial 0	Dismiss 1	Other 1	Total 3
				Total Pending at E	End of Period	48
SUTULA, JOHN D Pending at Beg of Period 119		New Cases Filed 4	Cases Trai	nsferred In / Reactiv	ated	Total 124
Terminations Bankruptcy 0	Default 2	RefVacated 0	Court Trial 0	Dismiss 0	Other 8	Total 10
				Total Pending at E	and of Period	114
SUTULA, KATHLEEN ANN Pending at Beg of Period 100		New Cases Filed 6	Cases Tran	nsferred In / Reactive	ated	Total 107
Terminations Bankruptcy 0	Default 0	RefVacated 0	Court Trial 0	Dismiss 2	Other 6	Total 8
				Total Pending at E	and of Period	99
SYNENBERG, JOAN Pending at Beg of Period 118		New Cases Filed 8	Cases Tran	sferred In / Reactive	ated	Total 128
Terminations Bankruptcy 0	Default 2	RefVacated 0	Court Trial 0	Dismiss 1	Other 4	Total 7
				Total Pending at E	nd of Period	121
FURNER, DEBORAH M Pending at Beg of Period 127		New Cases Filed	Cases Tran	sferred In / Reactive	nted	Total 134
Terminations Bankruptcy 0	Default 3	RefVacated 0	Court Trial	Dismiss 3	Other 3	Total 9
				Total Pending at E		125

VODREY, WILLIAM F. B.

DATE: 02/08/2022 TIME: 09:27 AM Foreclosure Statistics by Judge

Reporting Period: January 2022

PAGE: 6 CMSR1062

ludge								
	ng at Beg of Period 185	N	lew Cases Filed 7	Cases Tran	nsferred In / Reactiv 0	ated	Dec	Total 192
Terminations	Bankruptcy 1	Default 4	RefVacated 0	Court Trial 0	Dismiss 2	Other 22		Total 29
					Total Pending at E	and of Period		163

Monthly Summary

MONTHLY SUMMARY January 2022

- 11	w	IA	ø.

		AS	SIGN	ED		JUI	RY	C	OURT	Γ			PEND	ING		+
NAME	PEND	CV	CR	TOT	CV	CR	TOT	CV	CR	TOT	DISP	CV	FR	CR	TOT	_
Richard A. Bell	464	38	30	68	0	0	0	0	0	0	98	226	96	112	434	+ 30
Deena R. Calabrese	470	35	31	66	0	0	0	0	0	0	67	179	126	164	469	+ 1
Kenneth R. Callahan	409	37	22	59	0	1	1	0	0	0	40	226	113	89	428	- 19
Maureen Clancy	444	36	38	74	0	0	0	0	0	0	77	205	113	123	441	+ 3
Cassandra Collier-Willia	556	33	34	67	0	0	0	0	0	0	71	220	102	230	552	+ 4
Brian J. Corrigan	676	36	30	66	0	0	0	2	0	2	50	400	129	163	692	- 16
Peter J. Corrigan	545	31	30	61	0	0	0	0	0	0	56	261	69	220	550	- 5
Nancy A. Fuerst	489	37	19	56	0	1	1	0	0	0	62	245	94	144	483	+ 6
Steven E. Gall	560	37	31	68	0	0	0	0	0	0	58	210	120	240	570	- 10
Hollie L. Gallagher	425	40	18	58	0	0	0	0	0	0	85	221	74	103	398	+ 27
Kelly A. Gallagher	526	34	36	70	0	0	0	0	0	0	74	217	152	153	522	+ 4
Shannon M. Gallagher	606	36	28	64	0	1	1	0	1	1	96	242	205	127	574	+ 32
Daniel Gaul	581	46	29	75	0	1	1	0	0	0	79	234	140	203	577	+ 4
Emily Hagan	487	33	33	66	0	1	1	1	1	2	75	198	110	170	478	+ 9
Wanda C. Jones	617	39	23	62	0	0	0	0	1	1	62	267	119	231	617	0
Ashley Kilbane	590	37	31	68	0	1	1	0	2	2	60	233	125	240	598	- 8
Mark R. Majer	513	41	27	68	0	0	0	0	0	0	77	237	84	183	504	+ 9
David T. Matia	476	35	33	68	0	0	0	0	0	0	56	223	123	142	488	- 12
Timothy McCormick	456	39	30	69	0	0	0	0	0	0	76	252	97	100	449	+ 7
William T. McGinty	543	35	28	63	0	0	0	0	0	0	49	251	111	195	557	- 14
Sherrie Miday	594	38	23	61	0	0	0	2	2	4	87	272	123	173	568	+ 26
John P. O'Donnell	451	43	28	71	0	0	0	1	0	1	59	211	95	157	463	- 12
John J. Russo	401	35	44	79	0	0	0	0	0	0	75	186	99	120	405	- 4
Michael J. Russo	492	39	35	74	0	0	0	0	0	0	77	221	100	168	489	+ 3
Nancy Margaret Russo	279	40	22	62	0	0	0	0	0	0	83	95	88	75	258	+ 21
Shirley Strickland Saffold	586	39	28	67	0	1	1	1	0	1	72	255	109	217	581	+ 5
Andrew J. Santoli	491	36	26	62	0	0	0	0	0	0	70	252	109	122	483	+ 8
Michael P. Shaughnessy	517	41	28	69	0	0	0	0	0	0	95	200	159	132	491	+ 26
Brendan J. Sheehan	156	18	5	23	0	0	0	0	0	0	19	88	47	25	160	- 4
John D. Sutula	735	35	51	86	0	0	0	0	0	0	98	311	113	299	723	+ 12
Kathleen Ann Sutula	498	41	25	66	0	0	0	0	0	0	49	242	99	174	515	- 17
Joan Synenberg	473	37	31	68	0	0	0	0	0	0	51	252	121	117	490	- 17
Deborah M. Turner	610	36	27	63	0	0	0	0	0	0	79	259	124	211	594	+ 16
William F.B. Vodrey	628	36	36	72	0	0	0	0	0	0	75	238	161	226	625	+ 3
TOTALS	17344	1249	990	2239	0	7	7	7	7	14	2357	7829	3849	5548	17226	+ 118

Year to Date Summary

SUMMARY FOR THE COURT January - January 2022

TI	TA	T	C
11 116	1 4		

ASSIGNED				ED	JURY COURT						PENDING				+	
NAME	PEND	CV	CR	TOT	CV	CR	TOT	CV	CR	TOT	DISP	CV	FR	CR	TOT	-
Richard A. Bell	464	38	30	68	0	0	0	0	0	0	98	226	96	112	434	+ 30
Deena R. Calabrese	470	35	31	66	0	0	0	0	0	0	67	179	126	164	469	+ 1
Kenneth R. Callahan	409	37	22	59	0	1	1	0	0	0	40	226	113	89	428	- 19
Maureen Clancy	444	36	38	74	0	0	0	0	0	0	77	205	113	123	441	+ 3
Cassandra Collier-Willia	556	33	34	67	0	0	0	0	0	0	71	220	102	230	552	+ 4
Brian J. Corrigan	676	36	30	66	0	0	0	2	0	2	50	400	129	163	692	- 16
Peter J. Corrigan	545	31	30	61	0	0	0	0	0	0	56	261	69	220	550	- 5
Nancy A. Fuerst	489	37	19	56	0	1	1	0	0	0	62	245	94	144	483	+ 6
Steven E. Gall	560	37	31	68	0	0	0	0	0	0	58	210	120	240	570	- 10
Hollie L. Gallagher	425	40	18	58	0	0	0	0	0	0	85	221	74	103	398	+ 27
Kelly A. Gallagher	526	34	36	70	0	0	0	0	0	0	74	217	152	153	522	+ 4
Shannon M. Gallagher	606	36	28	64	0	1	1	0	1	1	96	242	205	127	574	+ 32
Daniel Gaul	581	46	29	75	0	1	1	0	0	0	79	234	140	203	577	+ 4
Emily Hagan	487	33	33	66	0	1	1	1	1	2	75	198	110	170	478	+ 9
Wanda C. Jones	617	39	23	62	0	0	0	0	1	1	62	267	119	231	617	0
Ashley Kilbane	590	37	31	68	0	1	1	0	2	2	60	233	125	240	598	- 8
Mark R. Majer	513	41	27	68	0	0	0	0	0	0	77	237	84	183	504	+ 9
David T. Matia	476	35	33	68	0	0	0	0	0	0	56	223	123	142	488	- 12
Timothy McCormick	456	39	30	69	0	0	0	0	0	0	76	252	97	100	449	+ 7
William T. McGinty	543	35	28	63	0	0	0	0	0	0	49	251	111	195	557	- 14
Sherrie Miday	594	38	23	61	0	0	0	2	2	4	87	272	123	173	568	+ 26
John P. O'Donnell	451	43	28	71	0	0	0	1	0	1	59	211	95	157	463	- 12
John J. Russo	401	35	44	79	0	0	0	0	0	0	75	186	99	120	405	- 4
Michael J. Russo	492	39	35	74	0	0	0	0	0	0	77	221	100	168	489	+ 3
Nancy Margaret Russo	279	40	22	62	0	0	0	0	0	0	83	95	88	75	258	+ 21
Shirley Strickland Saffold	586	39	28	67	0	1	1	- 1	0	1	72	255	109	217	581	+ 5
Andrew J. Santoli	491	36	26	62	0	0	0	0	0	0	70	252	109	122	483	+ 8
Michael P. Shaughnessy	517	41	28	69	0	0	0	0	0	0	95	200	159	132	491	+ 26
Brendan J. Sheehan	156	18	5	23	0	0	0	0	0	0	19	88	47	25	160	- 4
John D. Sutula	735	35	51	86	0	0	0	0	0	0	98	311	113	299	723	+ 12
Kathleen Ann Sutula	498	41	25	66	0	0	0	0	0	0	49	242	99	174	515	- 17
Joan Synenberg	473	37	31	68	0	0	0	0	0	0	51	252	121	117	490	- 17
Deborah M. Turner	610	36	27	63	0	0	0	0	0	0	79	259	124	211	594	+ 16
William F.B. Vodrey	628	36	36	72	0	0	0	0	0	0	75	238	161	226	625	+ 3
TOTALS	17344	1249	990	2239	0	7	7	7	7	14	2357	7829	3849	5548	17226	+ 118

Corrections/Adjustments