

Statistics Report February 2022

Brendan J. Sheehan Administrative and Presiding Judge

TABLE OF CONTENTS

Criminal Statistics

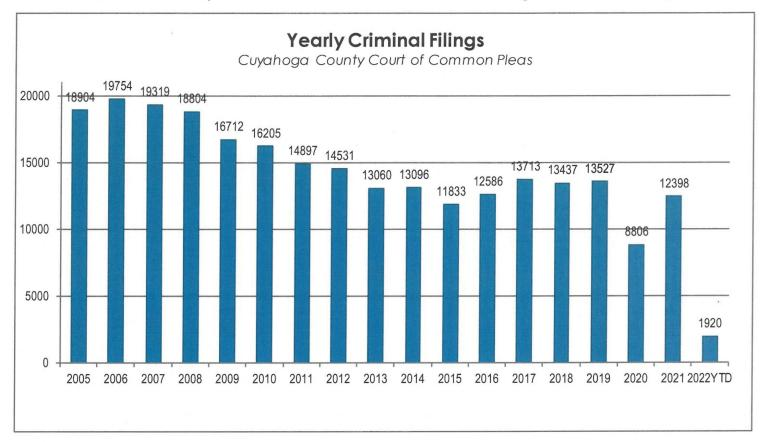
| Newly Filed, Re-Activated and Transferred in Cases | 4 |
|--|----|
| Yearly Criminal Terminations | 5 |
| Pending Criminal Cases End of Period | 6 |
| Clearance Rate | 7 |
| Arrest to Disposition Timeline | 8 |
| Average Arrest to Disposition Timeline (Jail Cases) | 9 |
| Average Arrest to Disposition Timeline (Non-Jail Cases) | 10 |
| Average Arrest to Disposition Timeline (Jail and Non-Jail Cases) | 11 |
| Yearly Average Arrest to Disposition Timeline | 12 |
| Indictments and Informations Filed With the Clerk of Courts | 13 |
| Bail Case Arraignment Activity | 14 |
| Overall Arraignment Statistics | 15 |
| Foreclosure Statistics | |
| Total Pending Judicial Foreclosure Cases Referred to Magistrates | 17 |
| Total Pending Tax Lien & Certificate Cases Referred to Magistrates | 18 |
| Percentage of Pending Judicial Foreclosure Cases By Filing Year | 19 |
| Judicial Foreclosure Clearance Rate Year 2022 | 20 |
| Avg. Number of Days to Disp. (Excl. Bank. Stays & Tax Lien & Tax Cert.) | 21 |
| Avg. Number of Days to Disp. (Excl. Bank. Stays & Incl. Tax Lien & Tax Cert.) | 22 |
| Total New Judicial Foreclosure Filings | 23 |
| New Marsh of Lien/Quiet Title/Partition Case Filings for Years 2011 – 2022 YTD | 24 |
| New Marsh of Lien/Quiet Title/Partition Case Filings by month for 2022 YTD | 24 |
| New Tax Lien & Certificate Filings for Years 2011 – 2022 YTD | 25 |
| New Tax Lien & Certificate Filings by Month for Year 2022 YTD | 25 |
| Total New Judicial Foreclosure Filings Years 2011 – 2022 YTD | 26 |
| Total New Judicial Foreclosure Filings by Month for Year 2022 YTD | 26 |
| Magistrate's Monthly Reports | 27 |
| Report CMSR1062 - Judicial Foreclosure Statistics by Judge | 35 |
| Monthly Summary | 41 |
| Year to Date Summary | |
| Corrections/Adjustments | 45 |



Criminal Case Statistics

Newly Filed, Re-Activated and Transferred in Cases

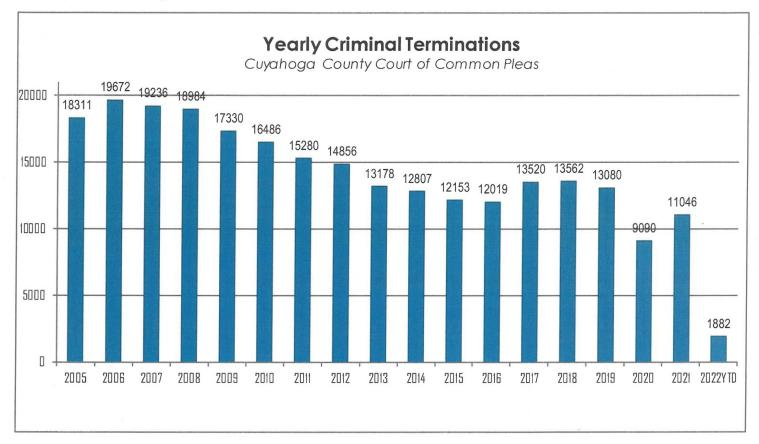
The following chart is a representation of all filed cases in Cuyahoga County Court of Common Pleas from 2005 – February 2022. Newly filed cases are defined as having been arraigned and assigned to a Judge. Re-activated cases are defined as cases where a defendant was unavailable for trial and has now become ready to proceed. Transferred cases are defined as cases moved from one judge's docket to another. This could be due to re-assignment to a Mental Health Judge or after additional information indicates that by Court rule, the case should have been assigned to another Judge.





Yearly Criminal Terminations

The following chart represents cases that have been terminated by the court from 2005 – February 2022. These cases have been terminated either by trial; plea, dismissal or a defendant is unavailable for trial or sentencing.

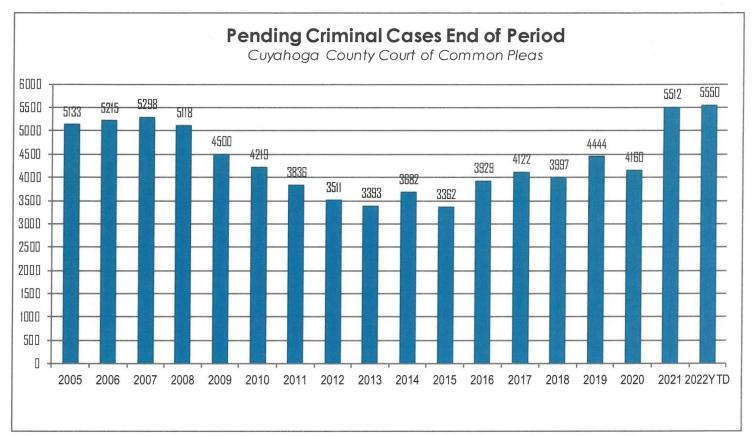


1



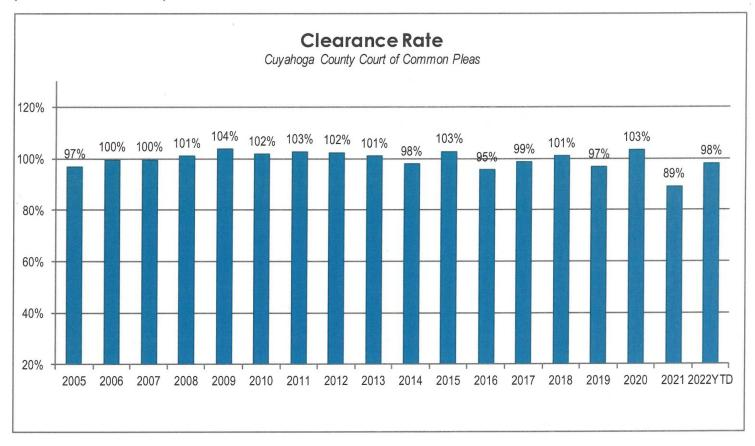
Pending Criminal Cases End of Period

The following chart represents the total number of cases pending at the end of the reporting period from 2005 – February 2022. Pending criminal cases at the end of the period is determined by adding the total number of pending cases at the beginning of the reporting period, and all newly filed, reactivated and transferred in cases. The total number of cases terminated in the period is subtracted from the sum total pending at the beginning of the period to give the value pending at the end of the period.



Clearance Rate

The Clearance Rate is the total number of outgoing cases as a percentage of the number of incoming cases. Clearance rate measures whether the court is keeping up with its incoming caseload. If cases are not disposed in a timely manner, a backlog of cases awaiting disposition will grow. A Clearance Rate of 100% indicates that at least as many cases have been filed, reopened, or reactivated in a period have been disposed.



Arrest to Disposition Timeline

Arrest to disposition timeline is a method to measure how felony cases flow through the Cuyahoga County Criminal Justice System. By capturing how long a case takes to move from stage to stage, we can examine where problems may exist and where potential improvements in case processing can be made.

The source data was extracted from the Cuyahoga County Court of Common Pleas Case Management System. The overall population of sample data was based on cases terminated in a given month excluding cases that have gone through diversion programs. A case is defined as a defendant and all charges involved in a single incident. The period for the extracted data is from February 2022.

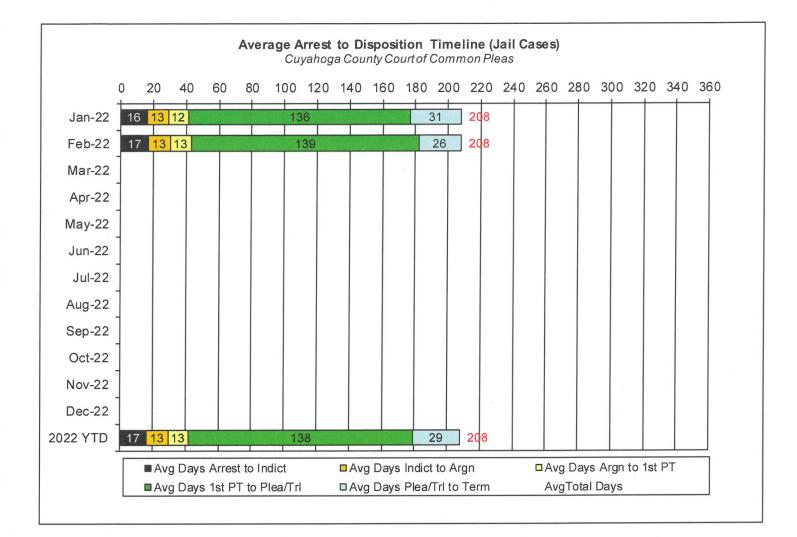
The stages examined were:

Arrest to Indictment Indictment to Arraignment Arraignment to 1st Pre-Trial 1st Pre-Trial to Plea/Trial Plea/Trial to Termination

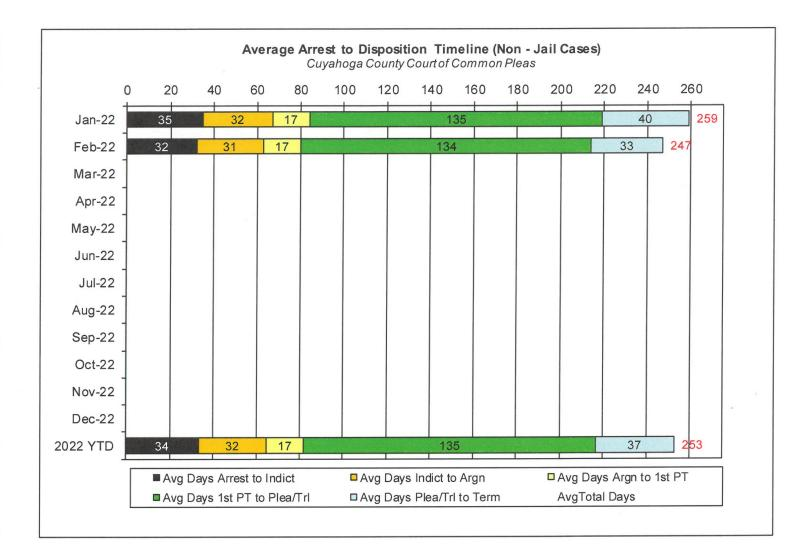
Due to the fact that each case may or may not have all of the stage date elements, a method to arrive at stage averages was applied. For a case to be included in the average for a stage there would need to be both dates for the given stage. A case would be included in the Arrest to Indictment stage if both arrest date and indictment date were available. This method was applied to each of the five stages. Next we calculated the total number of cases that met the date criteria for each of the ranges and also the total number of days between each date. To arrive at an average, the total number of days for each case in each range was calculated and divided by the total number of cases that met the date criteria. If a case had a time period or periods where the defendant was capiased or referred to the Psych Clinic, that amount of time was subtracted from the appropriate range. For re-indicted cases, the original arrest date is used.

The following three charts are for Jail, Non-Jail and combined Jail and Non-Jail cases. Jail and Non-Jail cases are defined by the posting of bond prior to plea or trial.

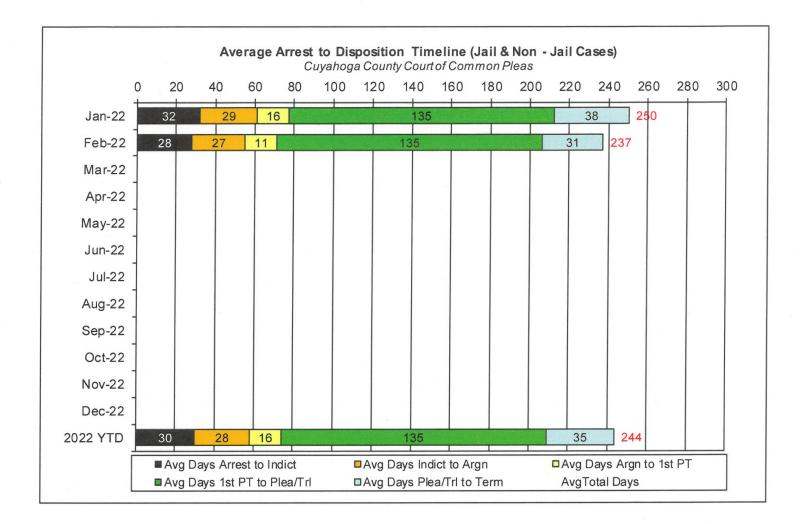


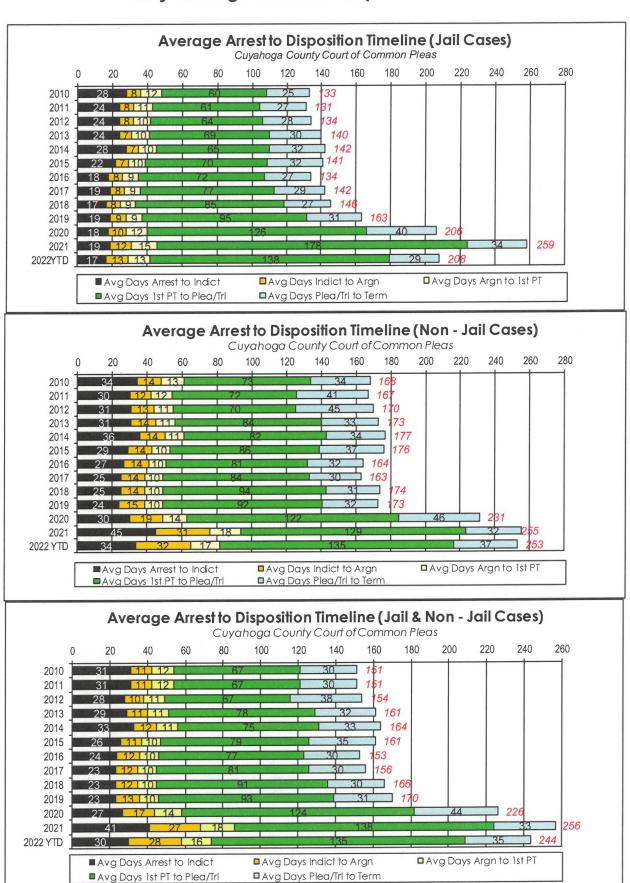


Average Arrest to Disposition Timeline (Non-Jail Cases)



Average Arrest to Disposition Timeline (Jail and Non-Jail Cases)

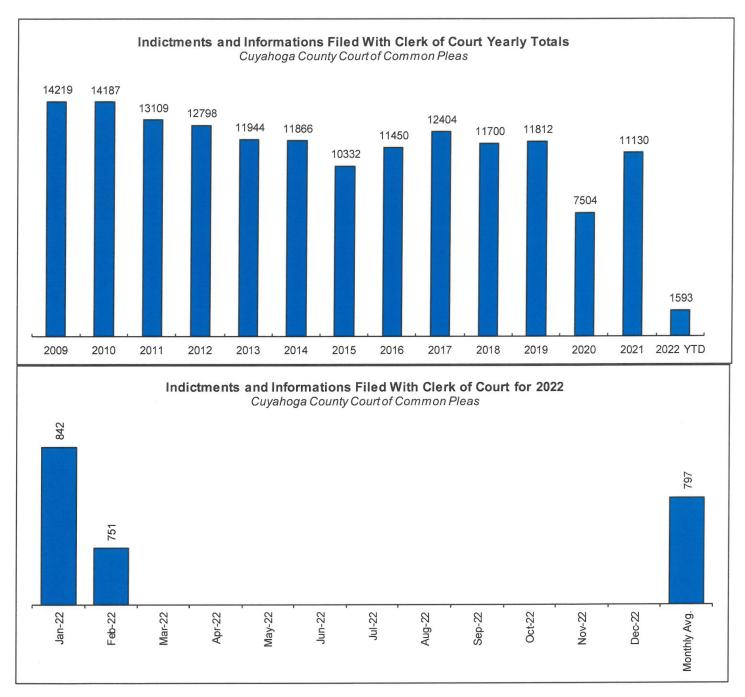




Yearly Average Arrest to Disposition Timeline

Indictments and Informations Filed With the Clerk of Courts

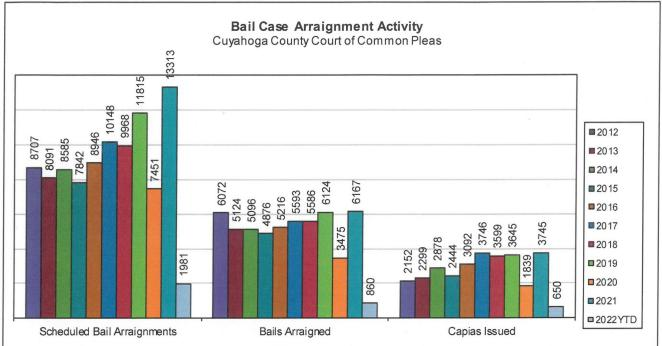
The following charts are reflective of Indictments and Informations filed with the Criminal Clerk of Courts from 2009. The source for this information was the Criminal Clerk's Office.

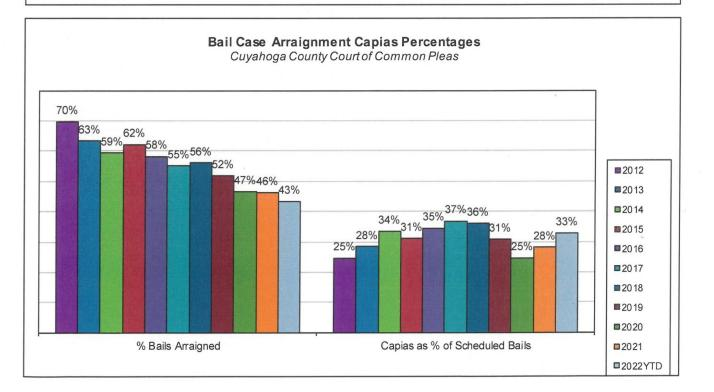




Bail Case Arraignment Activity

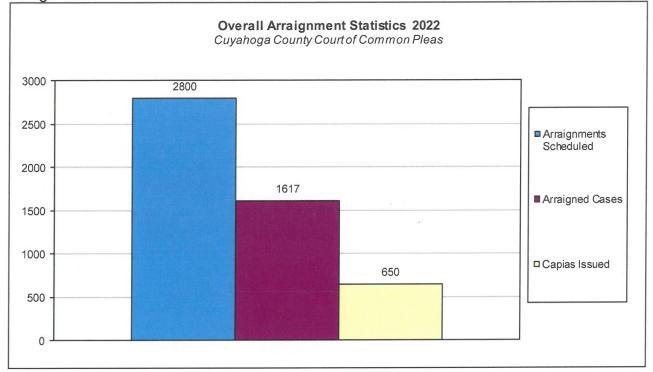
The following charts are reflective of arraignment activity where the defendant was not incarcerated at the time of arraignment. The source for this information was the Criminal Records Department.

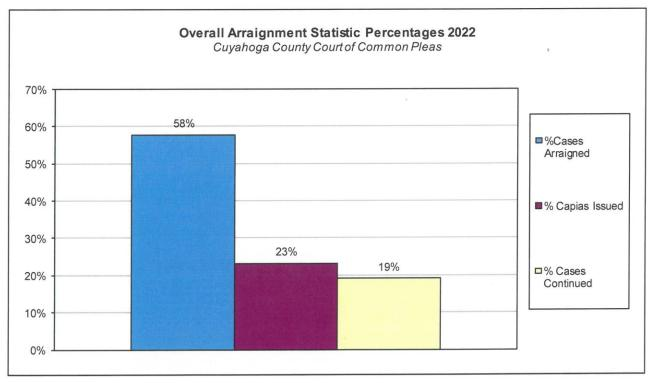




Overall Arraignment Statistics

The arraignment statistics were provided by the Criminal Records Department. They are provided to give a representation of arraignment activity in the Court in 2022. These statistics include jail and non – jail arraignments.








Judicial Foreclosure Statistics₁

¹ For clarification purposes, Foreclosure cases in this report are identified as Judicial Foreclosure filings (filing codes 1460 (Foreclosure Marsh. Of Lien), 1465(Tax Lien), 1466 (Tax Certificate), 1470 (Quiet Title), and 1480 (Partition)). These cases are different from Board of Revision Foreclosures, which are not reported here.

Total Pending Judicial Foreclosure Cases Referred to Magistrates

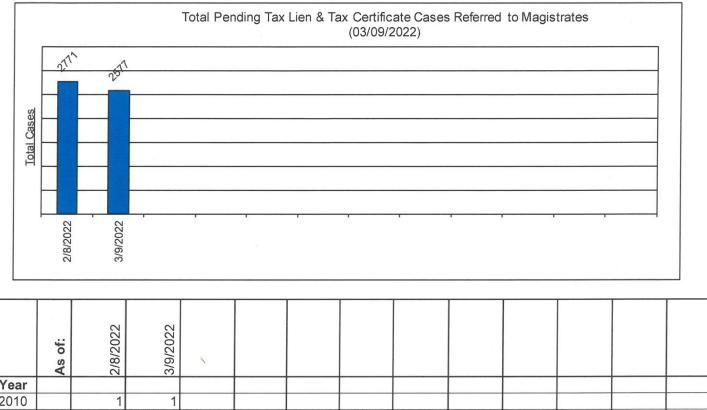
The following chart is a display of the total number of pending Judicial Foreclosure cases referred to the Magistrates on specific dates. The table below shows the number of these cases pending from each year since 2012.



| | As of: | 2/8/2022 | 3/9/2022 | | | | | | |
|-------|--------|----------|----------|--|--|--|--|---|---|
| Year | | | | | | | | |] |
| 2012 | | 1 | 1 | | | | | | 1 |
| 2013 | | 1 | 1 | | | | | | 1 |
| 2014 | | 4 | 4 | | | | | | 1 |
| 2015 | | 4 | 4 | | | | | | 1 |
| 2016 | | 5 | 8 | | | | | | 1 |
| 2017 | | 11 | 10 | | | | | | 1 |
| 2018 | | 27 | 27 | | | | | | 1 |
| 2019 | | 214 | 192 | | | | | * | |
| 2020 | | 453 | 363 | | | | | | |
| 2021 | | 2902 | 2593 | | | | | | 1 |
| 2022 | | 353 | 697 | | | | | | 1 |
| Total | | 3975 | 3900 | | | | | | |

Total Pending Tax Lien & Certificate Cases Referred to Magistrates

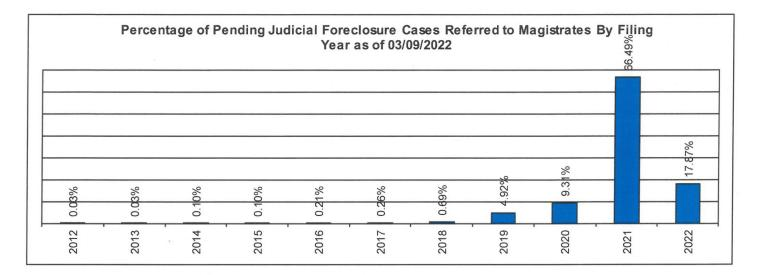
The following chart is a display of the number of pending tax Judicial Foreclosure cases referred to the Magistrates on specific dates. The table below shows the number of pending tax Judicial Foreclosure cases in each year since 2010.



| | As c | 2/8/2 | 3/9/2 | ~ | | | | | |
|-------|------|-------|-------|---|---|--|--|--|------|
| Year | | | | | | | | | |
| 2010 | | 1 | 1 | | | | | | |
| 2012 | | 1 | 1 | | | | | | |
| 2013 | | 1 | 1 | | | | | | |
| 2014 | | 2 | 2 | | | | | | |
| 2015 | | 4 | 4 | | | | | | |
| 2016 | | 2 | 3 | | | | | | |
| 2017 | | 1 | 1 | | | | | | |
| 2018 | | 4 | 5 | | | | | | |
| 2019 | | 43 | 39 | | 1 | | | | |
| 2020 | | 291 | 227 | | | | | | |
| 2021 | | 2240 | 2022 | | | | | | |
| 2022 | | 181 | 271 | | | | | | |
| Total | | 2771 | 2577 | | | | | | |

Percentage of Pending Judicial Foreclosure Cases By Filing Year

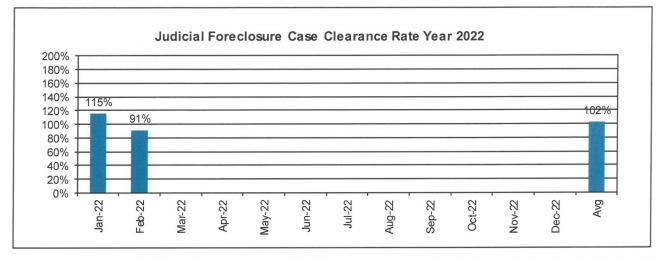
The following chart is a representation of the total number of pending Judicial Foreclosure cases by filing year expressed as a percentage on a specific date. The table below is the supporting data for this chart.




| | As of: | 3/9/2022 | % of Total |
|-------|--------|----------|------------|
| Year | | | |
| 2012 | | 1 | 0.03% |
| 2013 | | 1 | 0.03% |
| 2014 | | 4 | 0.10% |
| 2015 | | 4 | 0.10% |
| 2016 | | 8 | 0.21% |
| 2017 | | 10 | 0.26% |
| 2018 | | 27 | 0.69% |
| 2019 | | 192 | 4.92% |
| 2020 | | 363 | 9.31% |
| 2021 | | 2593 | 66.49% |
| 2022 | | 697 | 17.87% |
| Total | | 3900 | 100.00% |

Judicial Foreclosure Clearance Rate Year 2022

The Clearance Rate is the number of outgoing cases as a percentage of the number of incoming cases. Clearance rate measures whether the court is keeping up with its incoming caseload. If cases are not disposed in a timely manner, a backlog of cases awaiting disposition will grow. A Clearance Rate of 100% indicates that at least as many cases as have been filed, reopened, or reactivated in a period have been disposed.



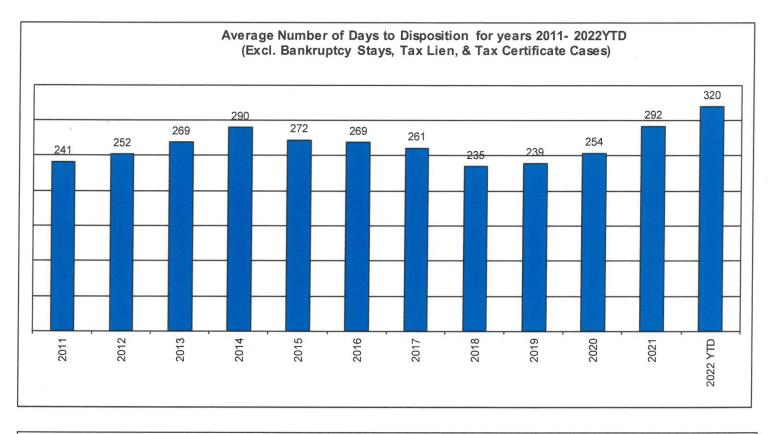


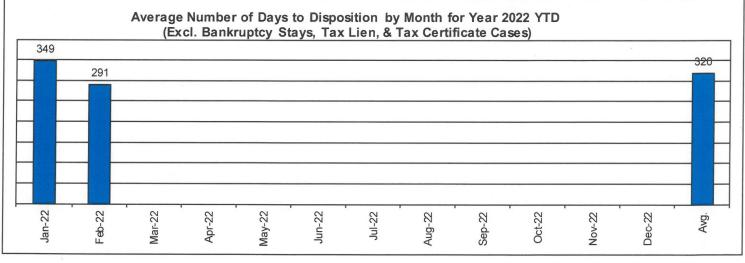
| | Referrals & | | Clearance |
|--------|-------------|--------------|-----------|
| | Reinstates | Dispositions | Rate |
| Jan-22 | 343 | 395 | 115% |
| Feb-22 | 408 | 373 | 91% |
| Mar-22 | | | |
| Apr-22 | | | |
| May-22 | | | |
| Jun-22 | | | |
| Jul-22 | | | |
| Aug-22 | | | |
| Sep-22 | | | |
| Oct-22 | | | |
| Nov-22 | | | |
| Dec-22 | | | |
| Avg | 376 | 384 | 102% |
| Total | 751 | 768 | |



Avg. Number of Days to Disp. (Excl. Bank. Stays & Tax Lien & Tax Cert.)

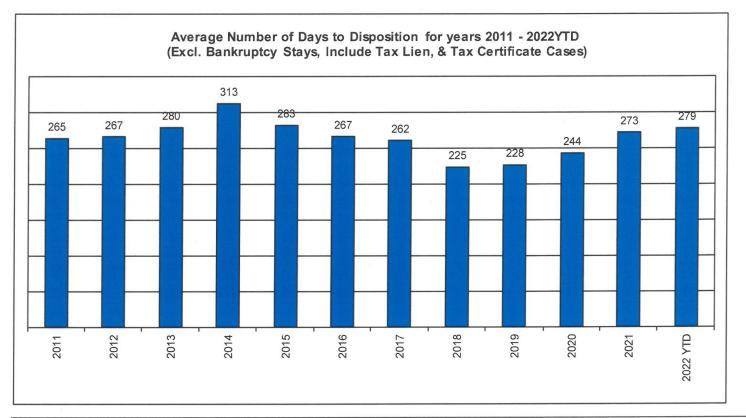
The average number of days to disposition is the number of days from filing to a final disposition entry being filed with the Clerk of Court. The data sample is based on all judicial foreclosure cases terminated by decree or dismissal (cases terminated by bankruptcy are not included) in a month. Each case is examined to determine the number of days between filing and termination with the periods that a case may have been in bankruptcy subtracted. Adding the total days of all of the cases minus bankruptcy periods and dividing by the total number of cases calculates the average. In the following chart, tax judicial foreclosure cases are excluded.

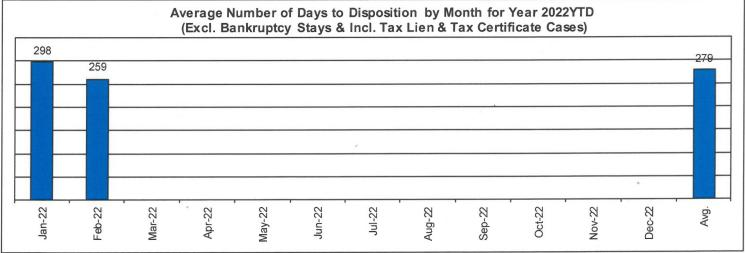




Avg. Number of Days to Disp. (Excl. Bank. Stays & Incl. Tax Lien & Tax Cert.)

The average number of days to disposition is the number of days from filing to a final disposition entry being filed with the Clerk of Court. The data sample is based on all Judicial Foreclosure cases terminated by decree or dismissal (cases terminated by bankruptcy are not included) in a month. Each case is examined to determine the number of days between filing and termination with the periods that a case may have been in bankruptcy subtracted. Adding the total days of all of the cases minus bankruptcy periods and dividing by the total number of cases calculates the average. In the following chart, all types of Judicial Foreclosure cases are included.

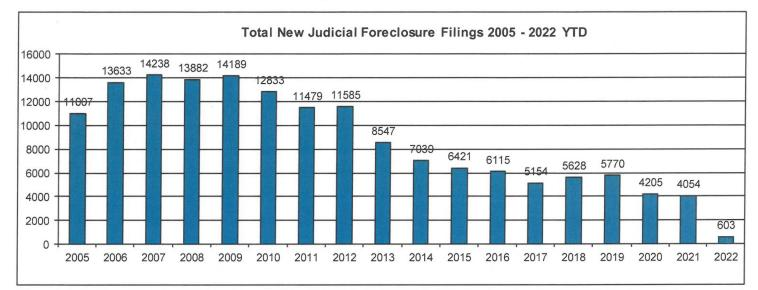




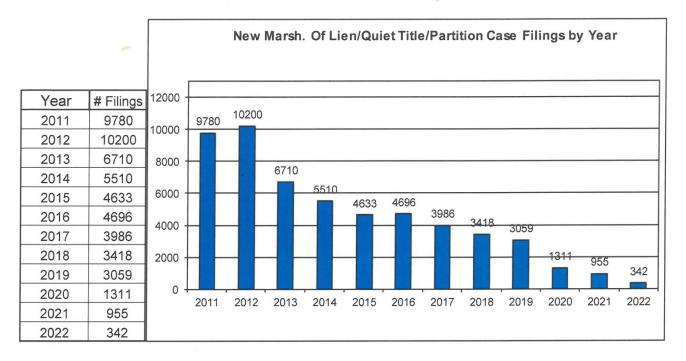
Total New Judicial Foreclosure Filings

The following charts are provided as a historical view of new judicial foreclosure filings.

- 1. Total New Judicial Foreclosure Filings from 2005 2022 by year
- 2. Total New Marsh of Lien/Quiet Title/Partition Filings from 2011 2022 by month
- 3. Total New Tax Lien & Tax Certificate Filings for 2011 2022 by month
- 4. Total New Judicial Foreclosure Filings from 2011 2022 by month



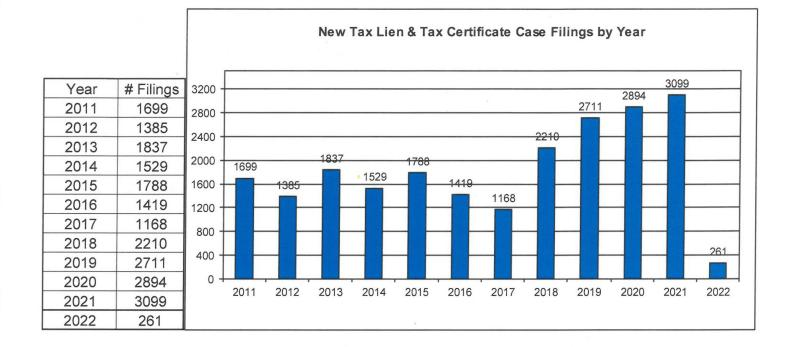
New Marsh of Lien/Quiet Title/Partition Case Filings for Years 2011 – 2022 YTD



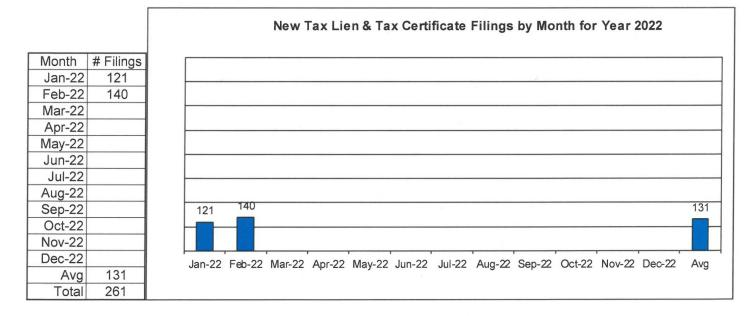
New Marsh of Lien/Quiet Title/Partition Case Filings by month for 2022 YTD

| Month | # Filings | | New Marsh. Of Lien/Quiet Title/Partition Case Filings by Month for Year |
|--------|-----------|--------|---|
| Jan-22 | 132 | | 2022 |
| Feb-22 | 210 | 1000 T | |
| Mar-22 | | | |
| Apr-22 | | 800 - | |
| May-22 | | | |
| Jun-22 | | 600 - | |
| Jul-22 | | | |
| Aug-22 | | 400 - | |
| Sep-22 | | | 210 171 |
| Oct-22 | | 200 - | 132 |
| Nov-22 | | | |
| Dec-22 | | 0 - | |
| Avg | 171 | | Jan-22 Feb-22 Mar-22 Apr-22 May-22 Jun-22 Jul-22 Aug-22 Sep-22 Oct-22 Nov-22 Dec-22 Avg |
| Total | 342 | | |

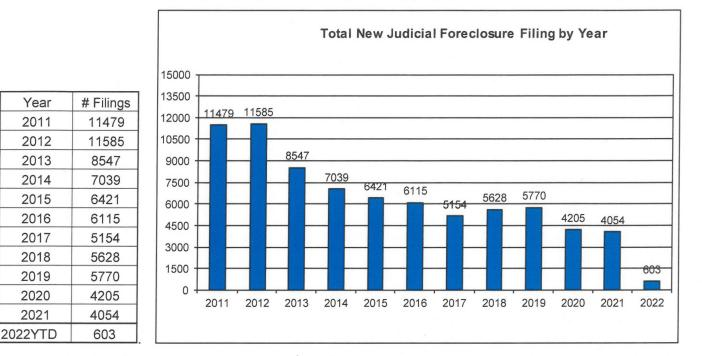
New Tax Lien & Certificate Filings for Years 2011 – 2022 YTD



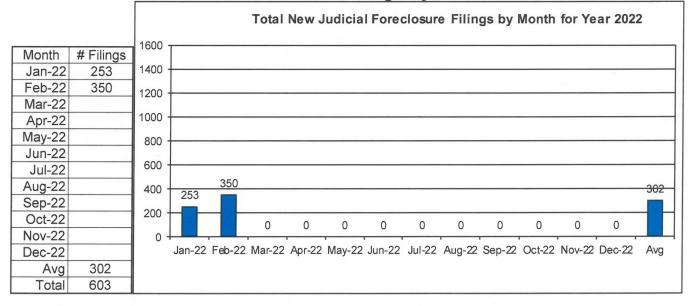
New Tax Lien & Certificate Filings by Month for Year 2022 YTD



Total New Judicial Foreclosure Filings Years 2011 – 2022 YTD



Total New Judicial Foreclosure Filings by Month for Year 2022 YTD



Magistrate's Monthly Reports

The Magistrates' Monthly Report consists of 5 reports. Below is a description of each.

Magistrate's Monthly Supplemental Journal Entry Report (R415)

Retrieves total number of supplemental entries and Decrees of Confirmation of Sheriff's sale created during a specific period. A supplemental entry is any journal created by a magistrate, which does not close out a case. For example, any magistrate's order (MG) setting a hearing, any journal entry (JE) ruling on a motion, journals confirming Sheriff's sales, etc.).

Magistrate's Full Disposition Count by Magistrate Report (R413)

Retrieves total number of cases disposed of during a specific period. The dispositions are grouped by Magistrate and then broken down by the type of disposition (i. e. Default, Dismissed with Prejudice, Dismissed without Prejudice, etc.) This report can be printed three different ways. Including tax cases (Full Dispositions), excluding tax cases (Non-Tax Dispositions), and Tax cases only (Tax Dispositions).

Magistrate's Monthly Cases Referred/Reinstated Report (R418)

Retrieves newly filed cases referred to the Magistrates Dept. and cases previously disposed by the Magistrates Dept. that are reinstated and re-referred to the magistrates. The cases are separated by Tax (filing code 1465; Tax Judicial Foreclosure & 1466; Tax Certificate Judicial Foreclosure) and Non-Tax (1460; Judicial Foreclosure Marsh. Of Lien, 1480; Partition, 1470; Quiet Title, misc. (i. e. 1391; Contract Other, etc.).

Magistrate's Monthly Hearing Totals Report (R3146)

Retrieves total number of hearings held during one month. The hearings are grouped by Magistrate and then broken down by what type hearing was held (i. e. Default, Pretrial, etc.).

Magistrate's Monthly Case Load Report (R3147)

Retrieves individual caseload totals for individual magistrates during a specific period. The cases are grouped by magistrate and then broken down by case type (i. e. tax judicial foreclosure, tax certificate judicial foreclosure and non-tax judicial foreclosure).

2022

OFFICE OF THE MAGISTRATES MAGISTRATE'S MONTHLY SUPPLEMENTALS BY CASE **REPORTING PERIOD:** FEBRUARY

PAGE: 1 CMSR415D

| | | |
|--|------|--|

| SUPPLEMENTALS | | |
|---------------|-------|------|
| AUGUSTYN | | 175 |
| BAKER | | 0 |
| BUCHA | | 245 |
| DAY | | 215 |
| DYKE | | 169 |
| GONZALEZ | | 0 |
| GOZELANCZYK | | 251 |
| HEGYES | | 159 |
| HIPPLEY | | 0 |
| JACKSON | | 223 |
| JACKSON | | 154 |
| KLEIN | | 142 |
| LUCAS | | 208 |
| LUNSFORD | | 293 |
| WEISS | | 0 |
| UNACCOUNTED F | FOR | 0 |
| | TOTAL | 2234 |
| CONFIRMATIONS | | |
| | TOTAL | 0 |

DATE: 03/09/2022 TIME: 7:35 AM

DATE: 03/09/2022

TIME: 7:37 AM

CUYAHOGA COUNTY COURT OF COMMON PLEAS OFFICE OF THE MAGISTRATES Full Disposition Count by Magistrate REPORTING PERIOD: FROM 02/01/2022 TO 02/28/2022

PAGE: 1 CMSR413

| 0 3 2 0 0 5 5 0 5 0 0 5 0 0 0 1 0 0 0 0 1 0 0 0 1 0 0 0 4 | 0 0 7 0 2 9 9 0 0 2 9 9 0 0 2 0 0 8 10 1 0 5 0 0 21 27 | 0 7 13 0 2 2 2 2 4 1 6 5 0 0 4 12 2 8 1 9 12 0 0 0 23 45 |
|--|---|---|
| 3 2 0 0 5 0 1 0 0 0 1 0 0 0 1 0 0 0 1 0 0 0 1 0 0 0 1 0 0 0 5 0 0 5 0 0 5 0 0 5 0 0 5 0 0 5 0 0 0 5 0 0 0 0 1 0 0 0 0 0 0 0 0 0 0 0 0 0 | 0 7 0 2 9 9 0 0 2 0 0 0 2 0 0 8 10 1 0 5 0 0 21 27 | 7 13 0 2 2 2 2 4 1 6 5 0 0 4 12 2 8 2 8 1 9 12 0 0 0 23 |
| 2 0 0 5 0 5 0 1 0 0 0 1 0 0 0 1 0 0 4 | 7 0 2 9 0 0 2 0 0 8 10 1 2 0 0 8 10 2 1 27 | 13 0 2 2 2 4 1 6 5 5 0 0 4 12 2 8 9 12 2 0 0 0 23 |
| 0 0 5 0 1 0 0 0 0 1 0 0 0 4 0 0 0 4 | 0 2 9 0 0 2 0 0 8 10 1 1 0 5 0 0 21 27 | 2 2 24 1 6 5 5 0 0 4 12 28 1 9 9 12 0 0 0 23 |
| 0 5 0 1 0 0 0 0 1 0 0 3 1 0 0 0 4 | 2 9 0 0 2 0 0 8 10 1 0 5 0 0 21 27 | 2 24 1 6 5 0 0 4 12 28 1 9 12 0 0 0 23 |
| 5 0 1 0 0 0 0 1 0 0 3 1 0 0 0 4 0 0 | 9 0 0 2 0 0 8 10 1 0 5 0 0 21 27 | 24 1 6 5 0 4 4 1 2 8 1 9 12 0 0 0 23 |
| 1 0 0 0 1 0 3 1 0 0 0 4 | 0 2 0 8 10 | 1 6 5 0 4 12 28 1 9 12 0 0 0 23 |
| 1 0 0 0 1 0 3 1 0 0 0 4 | 0 2 0 8 10 | 6 5 0 4 12 28 1 9 12 0 0 0 23 |
| 1 0 0 0 1 0 3 1 0 0 0 4 | 0 2 0 8 10 | 6 5 0 4 12 28 1 9 12 0 0 0 23 |
| 0 0 0 1 0 3 1 0 0 4 | 2 0 8 10 1 0 5 0 0 21 27 | 5 0 4 12 28 1 9 12 0 0 0 23 |
| 0 0 1 0 3 1 0 0 0 4 0 | 0 8 10 | 4 12 28 1 9 12 0 0 23 |
| 0 1 0 3 1 0 0 0 4 | 8 10 1 0 5 0 0 21 27 | 12 28 1 9 12 0 0 23 |
| 1 0 3 1 0 0 0 4 | 10 1 0 5 0 0 21 27 | 28 1 9 12 0 0 23 |
| 3 1 0 0 4 | 0 5 0 21 27 | 9 12 0 0 23 |
| 3 1 0 0 4 | 0 5 0 21 27 | 9 12 0 0 23 |
| 1 0 0 4 | 5 0 21 27 | 12 0 0 23 |
| 0 0 4 0 | 0 0 21 27 | 0 0 23 |
| 0 0 4 0 | 0 21 27 | 0 23 |
| 0 4 0 | 21 27 | 23 |
| 0 | | 45 |
| | _ | |
| | - | |
| | 0 | 1 |
| 0 4 | 0 7 | 3 16 |
| 0 | Ó | 0 |
| 0 | 0 | 0 |
| 3 7 | 24 31 | 33 <u>53</u> |
| | | <u></u> |
| 0 | 0 | 0 |
| 0 1 | 0 | 0 9 |
| 1 | 6 | 16 |
| 0 | 0 | 0 |
| 0 0 | 0 32 | 0 34 |
| 2 | 38 | <u>59</u> |
| | | |
| 0 | 0 | 0 |
| 1 | 0 | 8 |
| | | 13 0 |
| 0 | 0 | 1 |
| 0 | 13 | 14 |
| 1 | 23 | <u>36</u> |
| <u>_</u> | | 4 |
| | | 1 7 |
| 1 | 6 | 12 |
| 0 | 0 | 0 |
| 0 | 0 | 0 |
| 1 | 10 17 | 13 <u>33</u> |
| 1 3 | | |
| | | |
| 3 | | |
| | 0 0 | 1 4 |
| | 1 0 0 0 1 1 0 0 0 1 | $ \begin{array}{cccccccccccccccccccccccccccccccccccc$ |

| Decrees | 246 |
|--------------|-----|
| Defaults | 65 |
| Other | 171 |
| Court Trial | 10 |
| Dismissals | 121 |
| Bankruptcy | 6 |
| Ref. Vacated | 0 |
| Grand Total | 373 |

DATE: 03/09/2022

TIME: 7:37 AM

CUYAHOGA COUNTY COURT OF COMMON PLEAS OFFICE OF THE MAGISTRATES Full Disposition Count by Magistrate REPORTING PERIOD: FROM 02/01/2022 TO 02/28/2022

PAGE: 2 CMSR413

| MagID | Dispose Type | Tax Cert. | Tax Treas. | Tota |
|---------|--------------------|-----------|------------|------|
| | Ref. Vacate | 0 | 0 | |
| | Court Trial | 0 | 0 | |
| | Other | 0 | 11 | 1 |
| MAG'S 1 | <u>FOTAL</u> | 3 | 15 | 2 |
| MK | | | | |
| | Bank | 0 | 0 | |
| | Def | 0 | 0 | |
| | Dism | 0 | 2 | |
| | Ref. Vacate | 0 | 0 | |
| | Court Trial | 0 | 0 | |
| | Other | 0 | 3 | |
| MAG'S 1 | TOTAL | 0 | 5 | 1 |
| PL | | | | |
| | Bank | 0 | 1 | |
| | Def | 2 | 0 | |
| | Dism | 1 | 3 | 1 |
| | Ref. Vacate | 0 | 0 | |
| | Court Trial | 0 | 0 | |
| | Other | 1 | 8 | 1 |
| MAG'S T | OTAL | 4 | 12 | 2 |
| GL | | | | |
| | Bank | 0 | 0 | |
| | Def | 1 | 0 | |
| | Dism | 0 | 3 | |
| | Ref. Vacate | 0 | 0 | |
| | Court Trial | 0 | 0 | |
| | Other | 1 | 9 | 1 |
| MAG'S T | OTAL | 2 | 12 | 2 |

DATE: 03/09/2022 **TIME:** 07:37 AM

OFFICE OF THE MAGISTRATES MAGISTRATE'S MONTHLY REF/REIN CASES FROM 02/01/2022 TO 02/28/2022

CMSR418

| MAGISTRATE | | NEW REFE | RRALS | | | TED | ED | |
|---------------------|------------|-----------------|---------|-------|------------|-----------|---------|-------|
| | Tax Treas. | Tax Cert. | Non-Tax | Total | Tax Treas. | Tax Cert. | Non-Tax | Total |
| AUGUSTYN/KEVIN/C | 13 | 0 | 18 | 31 | 0 | 0 | 1 | 1 |
| BUCHA/STEPHEN/M | 14 | 2 | 12 | 28 | 0 | 0 | 0 | 0 |
| DAY/CHRISTOPHER/ | 9 | 3 | 20 | 32 | 0 | 0 | 0 | 0 |
| DYKE/JOHN/T | 12 | 1 | 22 | 35 | 0 | 0 | 0 | 0 |
| GOZELANCZYK/BRIAN/S | 6 | 3 | 31 | 40 | 0 | 0 | 0 | 0 |
| HEGYES/DEAN/K | 6 | 1 | 29 | 36 | 1 | 0 | 1 | 2 |
| JACKSON/AMY/R | 18 | 2 | 16 | 36 | 1 | 1 | 0 | 2 |
| JACKSON/JIM/L | 17 | 3 | 25 | 45 | 0 | 0 | 2 | 2 |
| KLEIN/MONICA/ | 8 | 4 | 28 | 40 | 0 | 0 | 0 | 0 |
| LUCAS/PAUL/ | 9 | 3 | 26 | 38 | 1 | 0 | 2 | 3 |
| LUNSFORD/GINA/ | 12 | 5 | 20 | 37 | 0 | 0 | 0 | 0 |
| TOTAL | 124 | 27 | 247 | 398 | 3 | 1 | 6 | 10 |
| COMBINED TOTAL | 408 | | | | - | 0 | | |

DATE: 03/09/2022 TIME: 07:38 AM

OFFICE OF THE MAGISTRATES MAG MONTHLY HEARING TOTALS

PAGE: 1 **CMSR3146**

Reporting Period: February 2022

507

Monthly Hearing Total

| AUGUSTYN Default Hearings Tax Hearings Pretrials | 0 0 40 |
|--|---------------|
| TOTAL: | 40 |
| BUCHA Default Hearings Tax Hearings Pretrials | 0 0 47 |
| TOTAL: | 47 |
| DAY Default Hearings Tax Hearings Pretrials | 0 0 53 |
| TOTAL: | 53 |
| DYKE Default Hearings Tax Hearings Pretrials | 2 12 24 |
| TOTAL: | 38 |
| GOZELANCZYK Default Hearings Tax Hearings Pretrials | 0 0 57 |
| TOTAL: | 57 |
| HEGYES Default Hearings Tax Hearings Pretrials | 0 0 27 |
| TOTAL: | 27 |
| JACKSON Default Hearings Tax Hearings Pretrials | 0 0 50 |
| TOTAL: | 50 |
| JACKSON Default Hearings Tax Hearings Pretrials | 0 0 70 |
| TOTAL: | 70 |
| KLEIN Default Hearings Tax Hearings Pretrials | 0 0 38 |
| TOTAL: | 38 |
| LUCAS Default Hearings Tax Hearings | 0 0 |
| Pretrials | 46 |

DATE: 03/09/2022 TIME: 07:38 AM

OFFICE OF THE MAGISTRATES MAG MONTHLY HEARING TOTALS Reporting Period: February 2022

PAGE: 2 CMSR3146

| TOTAL: | 46 |
|------------------|----|
| LUNSFORD | |
| Default Hearings | 0 |
| Tax Hearings | 0 |
| Pretrials | 41 |
| TOTAL: | 41 |

DATE: 03/09/2022 TIME: 7:38 AM

Office of the Magistrates Magistrate's Monthly Case Load MONTH: FEBRUARY 2022

PAGE: 1 CMSR3147

| Magistrate Name | Non Tax Total | Tax Cert. | Tax Treas. | Total Tax | Total Cases |
|-----------------|------------------------|----------------------|------------------------|--------------------|-----------------|
| AUGUSTYN | 74 | 11 | 118 | 129 | 203 |
| BUCHA | 75 | 10 | 151 | 161 | 236 |
| DAY | 101 | 13 | 162 | 175 | 276 |
| DYKE | 78 | 6 | 180 | 186 | 264 |
| GOZELANCZYK | 162 | 22 | 232 | 254 | 416 |
| HEGYES | 155 | 19 | 243 | 262 | 417 |
| JACKSON | 120 | 20 | 259 | 279 | 399 |
| JACKSON | 139 | 16 | 260 | 276 | 415 |
| KLEIN | 114 | 22 | 216 | 238 | 352 |
| LUCAS | 198 | 33 | 394 | 427 | 625 |
| LUNSFORD | 128 | 30 | 247 | 277 | 405 |
| WEISS | 0 | 0 | 1 | 1 | 1 |
| Non | Tax Total: 1344 | Cert.Tax Total: 202 | Tax Treas. Total: 2463 | Fotal Tax: 2665 To | tal Cases: 4009 |
| INOI | 1ax 10tal. 1344 | Cert. Iax Iotai: 202 | 1ax 11cas. 10tal: 2403 | IUIAI 14X. 2003 10 | ai Cases. 4009 |

Report CMSR1062 - Judicial Foreclosure Statistics by Judge

Report CMSR1062 provides a list of judicial foreclosure case activity for each Judge. The report identifies how many cases were pending at the beginning of the period. The new cases filed and cases that were transferred in or reactivated are added to the number pending at the beginning of the period. It then shows the type and number of terminations for the period. The total terminations are subtracted from the total pending which provides the pending at the end of the period.

DATE: 03/09/2022 TIME: 07:33 AM Foreclosure Statistics by Judge

Reporting Period: February 2022

PAGE: 1 CMSR1062

| Judge | | | | | | |
|---|--------------|-----------------------|------------------|-----------------------------|---------------|--------------|
| AMBROSE, DICK Pending at Beg of Period 1 | 8 | New Cases Filed | Cases Tra | nsferred In / Reactiv | vated | Total 1 |
| Terminations Bankruptcy 0 | Default 0 | RefVacated 0 | Court Trial 0 | Dismiss 0 | Other 0 | Total 0 |
| | | | | Total Pending at | End of Period | 1 |
| BELL, RICHARD A Pending at Beg of Period 97 | | New Cases Filed 11 | Cases Tra | nsferred In / Reactiv 4 | vated | Total 112 |
| Terminations Bankruptcy 0 | Default 3 | RefVacated 0 | Court Trial 0 | Dismiss 5 | Other 7 | Total 15 |
| | | | | Total Pending at I | End of Period | 97 |
| CALABRESE, DEENA R Pending at Beg of Period 128 Terminations | | New Cases Filed 11 | Cases Tran | nsferred In / Reactiv 0 | vated | Total 139 |
| Bankruptcy 0 | Default 2 | RefVacated 0 | Court Trial 0 | Dismiss 2 | Other 2 | Total 6 |
| | | | | Total Pending at I | End of Period | 133 |
| CALLAHAN, KENNETH R Pending at Beg of Period 113 | | New Cases Filed 10 | Cases Trar | nsferred In / Reactiv 1 | rated | Total 124 |
| Terminations Bankruptcy 0 | Default 4 | RefVacated 0 | Court Trial 0 | Dismiss 5 | Other 3 | Total 12 |
| | | | | Total Pending at H | End of Period | 112 |
| CLANCY, MAUREEN Pending at Beg of Period 113 | | New Cases Filed 7 | | | | |
| Terminations Bankruptcy 0 | Default 7 | RefVacated 0 | Court Trial 0 | Dismiss 1 | Other 12 | Total 20 |
| | | | | Total Pending at E | and of Period | 100 |
| COLLIER-WILLIAMS, CASSANDRA Pending at Beg of Period 103 | | New Cases Filed 7 | Cases Tran | nsferred In / Reactive 1 | ated | Total 111 |
| Terminations Bankruptcy 0 | Default 1 | RefVacated 0 | Court Trial 0 | Dismiss 2 | Other 2 | Total 5 |
| | | | | Total Pending at E | nd of Period | 106 |
| CORRIGAN, BRIAN J Pending at Beg of Period 132 | | New Cases Filed 9 | Cases Tran | sferred In / Reactiva 0 | ated | Total 141 |
| Terminations Bankruptcy 0 | Default 0 | RefVacated 0 | Court Trial 0 | Dismiss 4 | Other 0 | Total 4 |
| | | | | Total Pending at E | nd of Period | 137 |

CORRIGAN, PETER J

Foreclosure Statistics by Judge

DATE: 03/09/2022 TIME: 07:33 AM

Reporting Period: February 2022

PAGE: 2 CMSR1062

| Judge | | | | | | |
|---|--------------|-----------------------|------------------|-----------------------------|---------------|--------------|
| Pending at Beg of Period 70 | | New Cases Filed 6 | Cases Tra | insferred In / Reactiv 0 | vated | Total 76 |
| Terminations Bankruptcy 0 | Default 0 | RefVacated 0 | Court Trial 0 | Dismiss 3 | Other 5 | Total 8 |
| | | | | Total Pending at | End of Period | 68 |
| FUERST, NANCY A Pending at Beg of Period 94 | | New Cases Filed 7 | Cases Tra | nsferred In / Reactiv | vated | Total 102 |
| Terminations Bankruptcy 1 | Default 1 | RefVacated 0 | Court Trial 0 | Dismiss 2 | Other 4 | Total 8 |
| | | | | Total Pending at 1 | End of Period | 94 |
| GALL, STEVEN E Pending at Beg of Period 120 | | New Cases Filed 10 | Cases Tra | nsferred In / Reactiv 0 | vated | Total 130 |
| Terminations Bankruptcy 0 | Default 1 | RefVacated 0 | Court Trial 0 | Dismiss 4 | Other 6 | Total 11 |
| | | | | Total Pending at I | End of Period | 119 |
| GALLAGHER, HOLLIE L Pending at Beg of Period 75 | | New Cases Filed 5 | Cases Tra | nsferred In / Reactiv 1 | rated | Total 81 |
| Terminations Bankruptcy 1 | Default 3 | RefVacated 0 | Court Trial 0 | Dismiss 3 | Other 5 | Total 12 |
| | | | | Total Pending at H | End of Period | 69 |
| GALLAGHER, KELLY ANN Pending at Beg of Period 152 | | New Cases Filed 15 | Cases Tran | nsferred In / Reactiv 1 | ated | Total 168 |
| Terminations Bankruptcy 0 | Default 2 | RefVacated 0 | Court Trial 0 | Dismiss 2 | Other 19 | Total 23 |
| | | | | Total Pending at E | End of Period | 145 |
| GALLAGHER, SHANNON M Pending at Beg of Period 206 | | New Cases Filed 9 | Cases Trar | nsferred In / Reactiv 0 | ated | Total 215 |
| Terminations Bankruptcy 0 | Default 1 | RefVacated 0 | Court Trial 0 | Dismiss 1 | Other 1 | Total 3 |
| | | | | Total Pending at E | End of Period | 212 |
| GAUL, DANIEL Pending at Beg of Period 140 | | New Cases Filed 19 | Cases Tran | nsferred In / Reactive 0 | ated | Total 159 |
| Terminations Bankruptcy 0 | Default 2 | RefVacated 0 | Court Trial 0 | Dismiss 1 | Other 3 | Total 6 |
| | | | | Total Pending at E | ind of Period | 153 |

HAGAN, EMILY

Foreclosure Statistics by Judge

DATE: 03/09/2022 TIME: 07:33 AM

Reporting Period: February 2022

PAGE: 3 CMSR1062

| Judge | | | X | | | | | | |
|---|---------------------|-----------------------|------------------|--------------------------------------|---------------|--------------|--|--|--|
| Pending at Beg of Pe | eriod 110 | New Cases Filed 13 | Cases Tra | Cases Transferred In / Reactivated 3 | | | | | |
| Terminations Bankru | | t RefVacated | Court Trial 0 | Dismiss 2 | Other 0 | Total 2 | | | |
| | | | | Total Pending at | End of Period | 124 | | | |
| JONES, WANDA C Pending at Beg of Pe Terminations | eriod 119 | New Cases Filed 12 | Cases Tra | nnsferred In / Reactiv 0 | vated | Total 131 | | | |
| Bankru | ptcy Defaul | | Court Trial 0 | Dismiss 4 | Other 3 | Total 9 | | | |
| | | | | Total Pending at | End of Period | 122 | | | |
| KILBANE, ASHLEY Pending at Beg of Pe Terminations | riod 126 | New Cases Filed 12 | Cases Tra | nsferred In / Reactiv 0 | vated | Total 138 | | | |
| Bankru | ptcy Default 0 5 | | Court Trial 0 | Dismiss 5 | Other 12 | Total 22 | | | |
| | | | | Total Pending at 1 | End of Period | 116 | | | |
| MAJER, MARK R Pending at Beg of Pe | riod 85 | New Cases Filed 7 | Cases Tra | vated | Total 93 | | | | |
| Terminations Bankruptcy 0 | | | Court Trial 0 | | | Total 10 | | | |
| | | | | Total Pending at I | End of Period | 83 | | | |
| | riod 123 | New Cases Filed 10 | Cases Tra | Cases Transferred In / Reactivated | | | | | |
| Terminations Bankrug | otcy Default 0 1 | RefVacated 0 | Court Trial 0 | Dismiss 3 | Other 5 | Total 9 | | | |
| | | | | Total Pending at H | End of Period | 125 | | | |
| MCCORMICK, TIMOTHY Pending at Beg of Per | riod 97 | New Cases Filed 10 | Cases Trar | nsferred In / Reactiv 3 | ated | Total 110 | | | |
| Terminations Bankrur | 0 Default | | Court Trial 0 | Dismiss 5 | Other 0 | Total 8 | | | |
| | | | | Total Pending at E | End of Period | 102 | | | |
| MCDONNELL, NANCY R Pending at Beg of Per | iod 4 | New Cases Filed 0 | Cases Tran | nsferred In / Reactive 0 | ated | Total 4 | | | |
| Terminations Bankrup | otcy Default 0 0 | RefVacated 0 | Court Trial 0 | Dismiss 0 | Other 0 | Total 0 | | | |
| | | | | Total Pending at E | nd of Period | 4 | | | |

MCGINTY, WILLIAM T

Foreclosure Statistics by Judge

DATE: 03/09/2022 TIME: 07:33 AM

Reporting Period: February 2022

PAGE: 4 CMSR1062

| Judge | | | | | | | | | | |
|---|---|--------------|-----------------------|------------------|--------------------------------------|---------------|--------------|--|--|--|
| Pendin | ng at Beg of Period 114 | | New Cases Filed 10 | Cases Tra | Cases Transferred In / Reactivated 0 | | | | | |
| Terminations | Bankruptcy 0 | Default 0 | RefVacated 0 | Court Trial 0 | Dismiss 0 | Other 0 | Total 0 | | | |
| | | | | | Total Pending at | End of Period | 124 | | | |
| | g at Beg of Period 124 | | New Cases Filed 13 | Cases Tra | nsferred In / Reactiv 2 | vated | Total 139 | | | |
| Terminations | Bankruptcy 0 | Default 0 | RefVacated 0 | Court Trial 0 | Dismiss 5 | Other 3 | Total 8 | | | |
| | | | | | Total Pending at l | End of Period | 131 | | | |
| O'DONNELL, JOHN P Pending at Beg of Period 96 Terminations | | | New Cases Filed 11 | Cases Tran | nsferred In / Reactiv 0 | rated | Total 107 | | | |
| Terminations | Bankruptcy 0 | Default 5 | RefVacated 0 | Court Trial 0 | Dismiss 4 | Other 8 | Total 17 | | | |
| | | | | | Total Pending at I | End of Period | 90 | | | |
| RUSSO, JOHN J Pending at Beg of Period 100 | | | New Cases Filed 10 | Cases Tra | ated | Total 110 | | | | |
| Terminations | Bankruptcy | Default 2 | RefVacated 0 | Court Trial 0 | Dismiss 1 | Other 4 | Total 8 | | | |
| | | | | | Total Pending at E | End of Period | 102 | | | |
| | g at Beg of Period 101 |] | New Cases Filed 8 | Cases Trar | ated | Total 110 | | | | |
| Terminations | Bankruptcy 0 | Default 1 | RefVacated 0 | Court Trial 0 | Dismiss 4 | Other 1 | Total 6 | | | |
| | | | | | Total Pending at E | and of Period | 104 | | | |
| | GARET g at Beg of Period 88 | 1 | New Cases Filed | Cases Tran | sferred In / Reactive 0 | ated | Total 100 | | | |
| Terminations | Bankruptcy 0 | Default 0 | RefVacated 0 | Court Trial 0 | Dismiss 8 | Other 14 | Total 22 | | | |
| | | | | | Total Pending at E | nd of Period | 78 | | | |
| | STRICKLAND g at Beg of Period 112 | 1 | New Cases Filed 10 | Cases Tran | sferred In / Reactive 1 | ated | Total 123 | | | |
| Terminations | Bankruptcy 0 | Default 2 | RefVacated 0 | Court Trial 0 | Dismiss 2 | Other 6 | Total 10 | | | |
| | | | | | Total Pending at E | nd of Period | 113 | | | |

SANTOLI, ANDREW J.

Foreclosure Statistics by Judge

DATE: 03/09/2022 TIME: 07:33 AM

Reporting Period: February 2022

| Judge | | | | 40 | | | | | |
|--|--------------|-----------------------|------------------|--------------------------------------|---------------|--------------|--|--|--|
| Pending at Beg of Period 109 | | New Cases Filed 10 | Cases Tra | Cases Transferred In / Reactivated 0 | | | | | |
| Terminations Bankruptcy 0 | Default 3 | RefVacated 0 | Court Trial 0 | Dismiss 0 | Other 3 | Total 6 | | | |
| | | | | Total Pending at I | End of Period | 113 | | | |
| SHAUGHNESSY, MICHAEL P Pending at Beg of Period 161 | | New Cases Filed 11 | Cases Tra | nsferred In / Reactiv 0 | ated | Total 172 | | | |
| Terminations Bankruptcy 0 | Default 3 | RefVacated 0 | Court Trial 0 | Dismiss 9 | Other 1 | Total 13 | | | |
| | | | | Total Pending at H | End of Period | 159 | | | |
| SHEEHAN, BRENDAN J Pending at Beg of Period 48 Terminations | | New Cases Filed 8 | Cases Tran | nsferred In / Reactiv 0 | ated | Total 56 | | | |
| Bankruptcy 0 | Default 0 | RefVacated 0 | Court Trial 0 | Dismiss 0 | Other 2 | Total 2 | | | |
| | | | | Total Pending at E | nd of Period | 54 | | | |
| SUTULA, JOHN D Pending at Beg of Period 114 | | New Cases Filed 10 | Cases Trar | nsferred In / Reactive 0 | ated | Total 124 | | | |
| Terminations Bankruptcy 0 | Default 2 | RefVacated 0 | Court Trial 0 | Dismiss 3 | Other 5 | Total 10 | | | |
| | | | | Total Pending at E | nd of Period | 114 | | | |
| SUTULA, KATHLEEN ANN Pending at Beg of Period 99 Terminations | | New Cases Filed 12 | Cases Tran | nsferred In / Reactive 0 | nted | Total 111 | | | |
| Bankruptcy | Default 2 | RefVacated 0 | Court Trial 0 | Dismiss 4 | Other 12 | Total 19 | | | |
| | | | | Total Pending at E | nd of Period | 92 | | | |
| YNENBERG, JOAN Pending at Beg of Period 121 | | New Cases Filed 12 | Cases Tran | sferred In / Reactiva 0 | ited | Total 133 | | | |
| Terminations Bankruptcy 0 | Default 3 | RefVacated 0 | Court Trial 0 | Dismiss 2 | Other 4 | Total 9 | | | |
| | | | | Total Pending at E | nd of Period | 124 | | | |
| URNER, DEBORAH M Pending at Beg of Period 125 | | New Cases Filed 12 | Cases Tran | ted | Total 138 | | | | |
| Terminations Bankruptcy 0 | Default 4 | RefVacated 0 | Court Trial 0 | Dismiss 3 | Other 7 | Total 14 | | | |
| | | | | Total Pending at En | nd of Period | 124 | | | |

VODREY, WILLIAM F. B.

Foreclosure Statistics by Judge

Reporting Period: February 2022

PAGE: 6 CMSR1062

| DATE: | 03/09/2 | 022 | |
|-------|---------|-----|--|
| TIME: | 07:33 | AM | |

| ıdge | | | | | | | | | | |
|--------------|---------------------------------|--|-----------------|------------------|--------------------------------|--------------|------------|--|--|--|
| Pendin | Pending at Beg of Period 163 | | New Cases Filed | Cases Trar | ated | Total 175 | | | | |
| Terminations | | | RefVacated 0 | Court Trial 0 | Dismiss 2 | Other 6 | Total 9 | | | |
| | | | | | Total Pending at End of Period | | | | | |

Monthly Summary

MONTHLY SUMMARY February 2022

| | J TRIALS | | | | | | | | | | | | | | | |
|----------------------------|---------------------|-------|-----|------|----|----|-----|----|----|-----|------|------|------|------|-------|------|
| | ASSIGNED JURY COURT | | | | | | | | | | | 1 | PEND | INC | | |
| NAME | PEND | CV AS | CR | TOT | CV | CR | ΤΟΤ | CV | | ΤΟΤ | DISP | CV | FR | CR | тот | + - |
| Richard A. Bell | 434 | 43 | 29 | 72 | 0 | 0 | 0 | 1 | 0 | 1 | 93 | 217 | 96 | 100 | 413 | + 21 |
| Deena R. Calabrese | 469 | 39 | 29 | 68 | 0 | 0 | 0 | 0 | 3 | 3 | 73 | 184 | 131 | 149 | 464 | + 5 |
| Kenneth R. Callahan | 428 | 37 | 22 | 59 | 0 | 0 | 0 | 0 | 0 | 0 | 59 | 214 | 112 | 102 | 428 | 0 |
| Maureen Clancy | 441 | 32 | 29 | 61 | 0 | 1 | 1 | 1 | 0 | 1 | 90 | 186 | 100 | 126 | 412 | + 29 |
| Cassandra Collier-Willia | 552 | 40 | 30 | 70 | 0 | 0 | 0 | 0 | 0 | 0 | 58 | 226 | 105 | 233 | 564 | - 12 |
| Brian J. Corrigan | 692 | 38 | 30 | 68 | 0 | 0 | 0 | 0 | 0 | 0 | 33 | 420 | 134 | 173 | 727 | - 35 |
| Peter J. Corrigan | 550 | 37 | 27 | 64 | 0 | 0 | 0 | 0 | 0 | 0 | 60 | 269 | 67 | 218 | 554 | - 4 |
| Nancy A. Fuerst | 483 | 31 | 27 | 58 | 0 | 0 | 0 | 0 | 0 | 0 | 53 | 243 | 94 | 151 | 488 | - 5 |
| Steven E. Gall | 570 | 35 | 30 | 65 | 0 | 0 | 0 | 0 | 0 | 0 | 68 | 212 | 119 | 236 | 567 | + 3 |
| Hollie L. Gallagher | 398 | 36 | 27 | 63 | 0 | 0 | 0 | 0 | 0 | 0 | 73 | 215 | 68 | 105 | 388 | + 10 |
| Kelly A. Gallagher | 522 | 36 | 33 | 69 | 0 | 0 | 0 | 1 | 0 | 1 | 63 | 216 | 145 | 167 | 528 | - 6 |
| Shannon M. Gallagher | 574 | 36 | 17 | 53 | 0 | 0 | 0 | 1 | 0 | 1 | 72 | 234 | 211 | 110 | 555 | + 19 |
| Daniel Gaul | 577 | 36 | 32 | 68 | 0 | 0 | 0 | 0 | 0 | 0 | 65 | 222 | 153 | 205 | 580 | - 3 |
| Emily Hagan | 478 | 40 | 41 | 81 | 0 | 1 | 1 | 0 | 0 | 0 | 65 | 196 | 124 | 174 | 494 | - 16 |
| Wanda C. Jones | 617 | 35 | 22 | 57 | 0 | 0 | 0 | 1 | 2 | 3 | 65 | 261 | 122 | 226 | 609 | + 8 |
| Ashley Kilbane | 598 | 37 | 23 | 60 | 0 | 0 | 0 | 0 | 1 | 1 | 68 | 229 | 115 | 246 | 590 | + 8 |
| Mark R. Majer | 504 | 35 | 34 | 69 | 0 | 0 | 0 | 0 | 0 | 0 | 46 | 237 | 82 | 208 | 527 | - 23 |
| David T. Matia | 488 | 38 | 17 | 55 | 0 | 1 | 1 | 0 | 0 | 0 | 57 | 219 | 125 | 142 | 486 | + 2 |
| Timothy McCormick | 449 | 39 | 23 | 62 | 0 | 0 | 0 | 0 | 1 | 1 | 62 | 246 | 102 | 101 | 449 | 0 |
| William T. McGinty | 557 | 35 | 28 | 63 | 0 | 0 | 0 | 0 | 1 | 1 | 66 | 249 | 121 | 184 | 554 | + 3 |
| Sherrie Miday | 568 | 38 | 25 | 63 | 0 | 0 | 0 | 0 | 1 | 1 | 74 | 259 | 130 | 168 | 557 | + 11 |
| John P. O'Donnell | 463 | 35 | 31 | 66 | 1 | 0 | 1 | 0 | 0 | 0 | 94 | 199 | 89 | 147 | 435 | + 28 |
| John J. Russo | 405 | 37 | 23 | 60 | 0 | 0 | 0 | 0 | 1 | 1 | 71 | 185 | 101 | 108 | 394 | + 11 |
| Michael J. Russo | 489 | 41 | 29 | 70 | 0 | 1 | 1 | 0 | 0 | 0 | 48 | 230 | 103 | 178 | 511 | - 22 |
| Nancy Margaret Russo | 258 | 37 | 25 | 62 | 0 | 0 | 0 | 0 | 0 | 0 | 73 | 101 | 78 | 68 | 247 | + 11 |
| Shirley Strickland Saffold | 581 | 36 | 23 | 59 | 0 | 0 | 0 | 0 | 0 | 0 | 59 | 255 | 110 | 216 | 581 | 0 |
| Andrew J. Santoli | 483 | 37 | 26 | 63 | 0 | 0 | 0 | 0 | 0 | 0 | 50 | 253 | 113 | 130 | 496 | - 13 |
| Michael P. Shaughnessy | 491 | 34 | 28 | 62 | 0 | 0 | 0 | 0 | 0 | 0 | 71 | 195 | 157 | 130 | 482 | + 9 |
| Brendan J. Sheehan | 160 | 19 | 20 | 39 | 0 | 0 | 0 | 0 | 0 | 0 | 25 | 90 | 53 | 31 | 174 | - 14 |
| John D. Sutula | 723 | 37 | 39 | 76 | 0 | 0 | 0 | 0 | 1 | 1 | 79 | 309 | 113 | 298 | 720 | + 3 |
| Kathleen Ann Sutula | 515 | 37 | 22 | 59 | 0 | 0 | 0 | 0 | 0 | 0 | 74 | 232 | 92 | 176 | 500 | + 15 |
| Joan Synenberg | 490 | 37 | 23 | 60 | 0 | 0 | 0 | 0 | 0 | 0 | 63 | 253 | 124 | 110 | 487 | + 3 |
| Deborah M. Turner | 594 | 35 | 40 | 75 | 0 | 0 | 0 | 0 | 0 | 0 | 82 | 246 | 123 | 218 | 587 | + 7 |
| William F.B. Vodrey | 625 | 36 | 26 | 62 | 0 | 0 | 0 | 0 | 0 | 0 | 68 | 239 | 164 | 216 | 619 | + 6 |
| TOTALS | 17226 | 1231 | 930 | 2161 | 1 | 4 | 5 | 5 | 11 | 16 | 2220 | 7741 | 3876 | 5550 | 17167 | + 59 |

Year to Date Summary

SUMMARY FOR THE COURT January - February 2022

| | TRIALS | | | | | | | | | | | | | | t. | |
|----------------------------|--------|-------|------|------|----|----|-----|----|------|-----|------|------|------|------|-------|-------|
| | | | SIGN | | | JU | | | OURI | | | | PEND | | | + |
| NAME | PEND | CV | CR | ΤΟΤ | CV | CR | ΤΟΤ | CV | CR | ΤΟΤ | DISP | CV | FR | CR | ΤΟΤ | - |
| Richard A. Bell | 464 | 81 | 59 | 140 | 0 | 0 | 0 | 1 | 0 | 1 | 191 | 217 | 96 | 100 | 413 | + 51 |
| Deena R. Calabrese | 470 | 74 | 60 | 134 | 0 | 0 | 0 | 0 | 3 | 3 | 140 | 184 | 131 | 149 | 464 | + 6 |
| Kenneth R. Callahan | 409 | 74 | 44 | 118 | 0 | 1 | 1 | 0 | 0 | 0 | 99 | 214 | 112 | 102 | 428 | - 19 |
| Maureen Clancy | 444 | 68 | 67 | 135 | 0 | 1 | 1 | 1 | 0 | 1 | 167 | 186 | 100 | 126 | 412 | + 32 |
| Cassandra Collier-Willia | 556 | 73 | 64 | 137 | 0 | 0 | 0 | 0 | 0 | 0 | 129 | 226 | 105 | 233 | 564 | - 8 |
| Brian J. Corrigan | 676 | 74 | 60 | 134 | 0 | 0 | 0 | 2 | 0 | 2 | 83 | 420 | 134 | 173 | 727 | - 51 |
| Peter J. Corrigan | 545 | 68 | 57 | 125 | 0 | 0 | 0 | 0 | 0 | 0 | 116 | 269 | 67 | 218 | 554 | - 9 |
| Nancy A. Fuerst | 489 | 68 | 46 | 114 | 0 | 1 | 1 | 0 | 0 | 0 | 115 | 243 | 94 | 151 | 488 | + 1 |
| Steven E. Gall | 560 | 72 | 61 | 133 | 0 | 0 | 0 | 0 | 0 | 0 | 126 | 212 | 119 | 236 | 567 | - 7 |
| Hollie L. Gallagher | 425 | 76 | 45 | 121 | 0 | 0 | 0 | 0 | 0 | 0 | 158 | 215 | 68 | 105 | 388 | + 37 |
| Kelly A. Gallagher | 526 | 70 | 69 | 139 | 0 | 0 | 0 | 1 | 0 | 1 | 137 | 216 | 145 | 167 | 528 | - 2 |
| Shannon M. Gallagher | 606 | 72 | 45 | 117 | 0 | 1 | 1 | 1 | 1 | 2 | 168 | 234 | 211 | 110 | 555 | + 51 |
| Daniel Gaul | 581 | 82 | 61 | 143 | 0 | 1 | 1 | 0 | 0 | 0 | 144 | 222 | 153 | 205 | 580 | + 1 |
| Emily Hagan | 487 | 73 | 74 | 147 | 0 | 2 | 2 | 1 | 1 | 2 | 140 | 196 | 124 | 174 | 494 | - 7 |
| Wanda C. Jones | 617 | 74 | 45 | 119 | 0 | 0 | 0 | 1 | 3 | 4 | 127 | 261 | 122 | 226 | 609 | + 8 |
| Ashley Kilbane | 590 | 74 | 54 | 128 | 0 | 1 | 1 | 0 | 3 | 3 | 128 | 229 | 115 | 246 | 590 | 0 |
| Mark R. Majer | 513 | 76 | 61 | 137 | 0 | 0 | 0 | 0 | 0 | 0 | 123 | 237 | 82 | 208 | 527 | - 14 |
| David T. Matia | 476 | 73 | 50 | 123 | 0 | 1 | 1 | 0 | 0 | 0 | 113 | 219 | 125 | 142 | 486 | - 10 |
| Timothy McCormick | 456 | 78 | 53 | 131 | 0 | 0 | 0 | 0 | 1 | 1 | 138 | 246 | 102 | 101 | 449 | + 7 |
| William T. McGinty | 543 | 70 | 56 | 126 | 0 | 0 | 0 | 0 | 1 | 1 | 115 | 249 | 121 | 184 | 554 | - 11 |
| Sherrie Miday | 594 | 76 | 48 | 124 | 0 | 0 | 0 | 2 | 3 | 5 | 161 | 259 | 130 | 168 | 557 | + 37 |
| John P. O'Donnell | 451 | 78 | 59 | 137 | 1 | 0 | 1 | 1 | 0 | 1 | 153 | 199 | 89 | 147 | 435 | + 16 |
| John J. Russo | 401 | 72 | 67 | 139 | 0 | 0 | 0 | 0 | 1 | 1 | 146 | 185 | 101 | 108 | 394 | + 7 |
| Michael J. Russo | 492 | 80 | 64 | 144 | 0 | 1 | 1 | 0 | 0 | 0 | 125 | 230 | 103 | 178 | 511 | - 19 |
| Nancy Margaret Russo | 279 | 77 | 47 | 124 | 0 | 0 | 0 | 0 | 0 | 0 | 156 | 101 | 78 | 68 | 247 | + 32 |
| Shirley Strickland Saffold | 586 | 75 | 51 | 126 | 0 | 1 | 1 | 1 | 0 | 1 | 131 | 255 | 110 | 216 | 581 | + 5 |
| Andrew J. Santoli | 491 | 73 | 52 | 125 | 0 | 0 | 0 | 0 | 0 | 0 | 120 | 253 | 113 | 130 | 496 | - 5 |
| Michael P. Shaughnessy | 517 | 75 | 56 | 131 | 0 | 0 | 0 | 0 | 0 | 0 | 166 | 195 | 157 | 130 | 482 | + 35 |
| Brendan J. Sheehan | 156 | 37 | 25 | 62 | 0 | 0 | 0 | 0 | 0 | 0 | 44 | 90 | 53 | 31 | 174 | - 18 |
| John D. Sutula | 735 | 72 | 90 | 162 | 0 | 0 | 0 | 0 | 1 | 1 | 177 | 309 | 113 | 298 | 720 | + 15 |
| Kathleen Ann Sutula | 498 | 78 | 47 | 125 | 0 | 0 | 0 | 0 | 0 | 0 | 123 | 232 | 92 | 176 | 500 | - 2 |
| Joan Synenberg | 473 | 74 | 54 | 128 | 0 | 0 | 0 | 0 | 0 | 0 | 114 | 253 | 124 | 110 | 487 | - 14 |
| Deborah M. Turner | 610 | 71 | 67 | 138 | 0 | 0 | 0 | 0 | 0 | 0 | 161 | 246 | 123 | 218 | 587 | + 23 |
| William F.B. Vodrey | 628 | 72 | 62 | 134 | 0 | 0 | 0 | 0 | 0 | 0 | 143 | 239 | 164 | 216 | 619 | + 9 |
| TOTALS | 17344 | 2480 | 1920 | 4400 | 1 | 11 | 12 | 10 | 18 | | 4577 | 7744 | 3876 | 6650 | 17167 | + 177 |
| | | 2-100 | | | | | | 12 | | 30 | | 7741 | | 5550 | | + 177 |

Corrections/Adjustments