

Statistics Report March 2022

Brendan J. Sheehan Administrative and Presiding Judge

TABLE OF CONTENTS

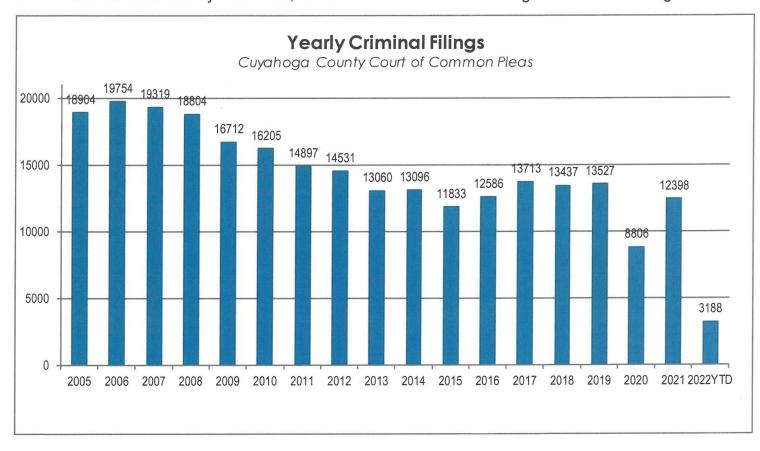
Criminal Statistics

Newly Filed, Re-Activated and Transferred in Cases	4
Yearly Criminal Terminations	
Pending Criminal Cases End of Period	
Clearance Rate	7
Arrest to Disposition Timeline	8
Average Arrest to Disposition Timeline (Jail Cases)	9
Average Arrest to Disposition Timeline (Non-Jail Cases)	
Average Arrest to Disposition Timeline (Jail and Non-Jail Cases)	11
Yearly Average Arrest to Disposition Timeline	12
Indictments and Informations Filed With the Clerk of Courts	13
Bail Case Arraignment Activity	14
Overall Arraignment Statistics	15
Foreclosure Statistics	
Total Pending Judicial Foreclosure Cases Referred to Magistrates	17
Total Pending Tax Lien & Certificate Cases Referred to Magistrates	18
Percentage of Pending Judicial Foreclosure Cases By Filing Year	19
Judicial Foreclosure Clearance Rate Year 2022	20
Avg. Number of Days to Disp. (Excl. Bank. Stays & Tax Lien & Tax Cert.)	21
Avg. Number of Days to Disp. (Excl. Bank. Stays & Incl. Tax Lien & Tax Cert.)	22
Total New Judicial Foreclosure Filings	23
New Marsh of Lien/Quiet Title/Partition Case Filings for Years 2011 – 2022 YTD	24
New Marsh of Lien/Quiet Title/Partition Case Filings by month for 2022 YTD	24
New Tax Lien & Certificate Filings for Years 2011 – 2022 YTD	25
New Tax Lien & Certificate Filings by Month for Year 2022 YTD	25
Total New Judicial Foreclosure Filings Years 2011 – 2022 YTD	26
Total New Judicial Foreclosure Filings by Month for Year 2022 YTD	26
Magistrate's Monthly Reports	27
Report CMSR1062 - Judicial Foreclosure Statistics by Judge	35
Monthly Summary	41
Year to Date Summary	43
Corrections/Adjustments	45

Criminal Case Statistics

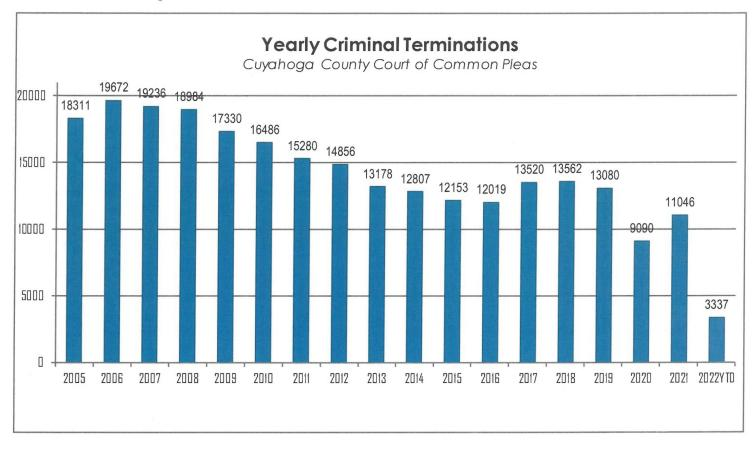
Newly Filed, Re-Activated and Transferred in Cases

The following chart is a representation of all filed cases in Cuyahoga County Court of Common Pleas from 2005 – March 2022. Newly filed cases are defined as having been arraigned and assigned to a Judge. Re-activated cases are defined as cases where a defendant was unavailable for trial and has now become ready to proceed. Transferred cases are defined as cases moved from one judge's docket to another. This could be due to re-assignment to a Mental Health Judge or after additional information indicates that by Court rule, the case should have been assigned to another Judge.



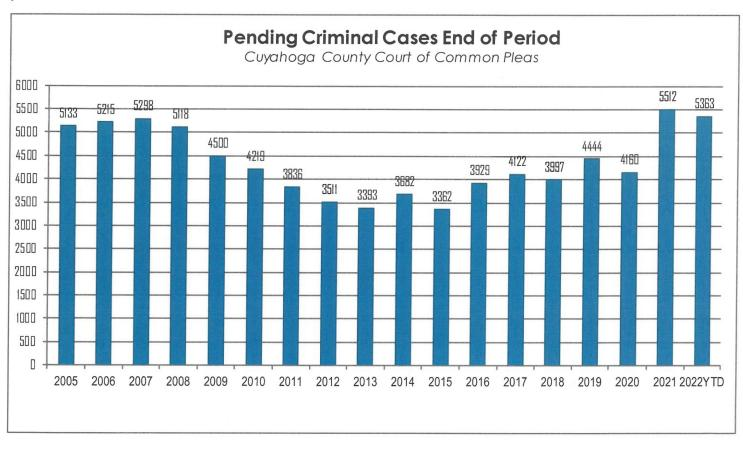
Yearly Criminal Terminations

The following chart represents cases that have been terminated by the court from 2005 – March 2022. These cases have been terminated either by trial; plea, dismissal or a defendant is unavailable for trial or sentencing.



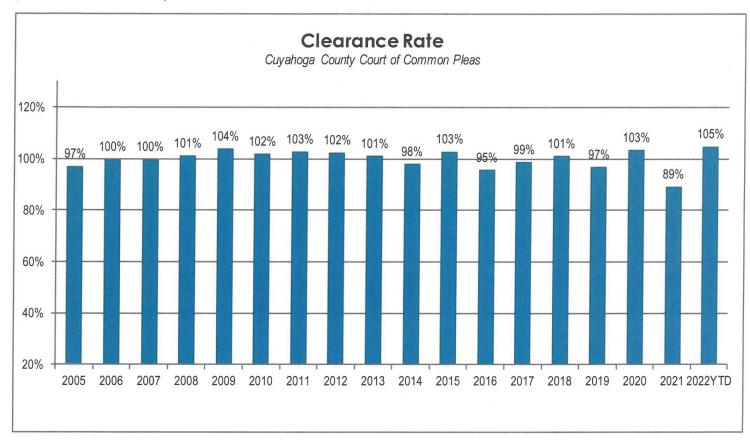
Pending Criminal Cases End of Period

The following chart represents the total number of cases pending at the end of the reporting period from 2005 – March 2022. Pending criminal cases at the end of the period is determined by adding the total number of pending cases at the beginning of the reporting period, and all newly filed, reactivated and transferred in cases. The total number of cases terminated in the period is subtracted from the sum total pending at the beginning of the period to give the value pending at the end of the period.



Clearance Rate

The Clearance Rate is the total number of outgoing cases as a percentage of the number of incoming cases. Clearance rate measures whether the court is keeping up with its incoming caseload. If cases are not disposed in a timely manner, a backlog of cases awaiting disposition will grow. A Clearance Rate of 100% indicates that at least as many cases have been filed, reopened, or reactivated in a period have been disposed.



Arrest to Disposition Timeline

Arrest to disposition timeline is a method to measure how felony cases flow through the Cuyahoga County Criminal Justice System. By capturing how long a case takes to move from stage to stage, we can examine where problems may exist and where potential improvements in case processing can be made.

The source data was extracted from the Cuyahoga County Court of Common Pleas Case Management System. The overall population of sample data was based on cases terminated in a given month excluding cases that have gone through diversion programs. A case is defined as a defendant and all charges involved in a single incident. The period for the extracted data is from March 2022.

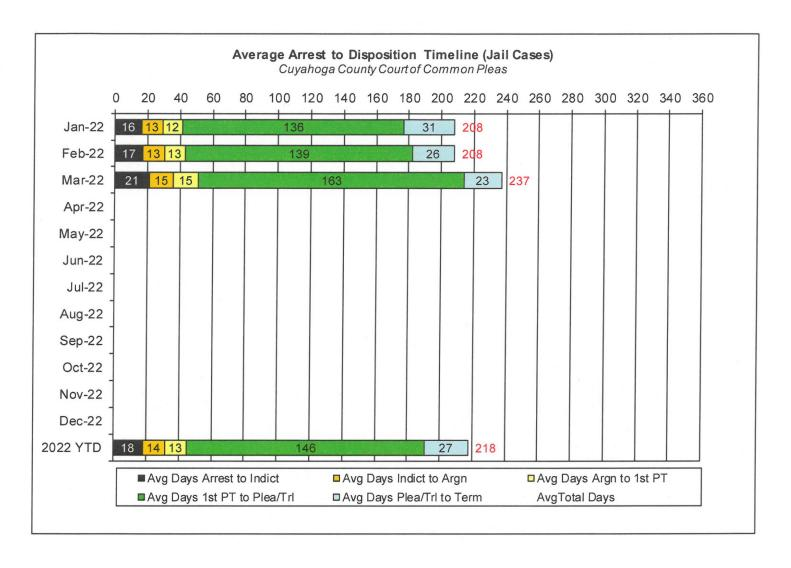
The stages examined were:

Arrest to Indictment
Indictment to Arraignment
Arraignment to 1st Pre-Trial
1st Pre-Trial to Plea/Trial
Plea/Trial to Termination

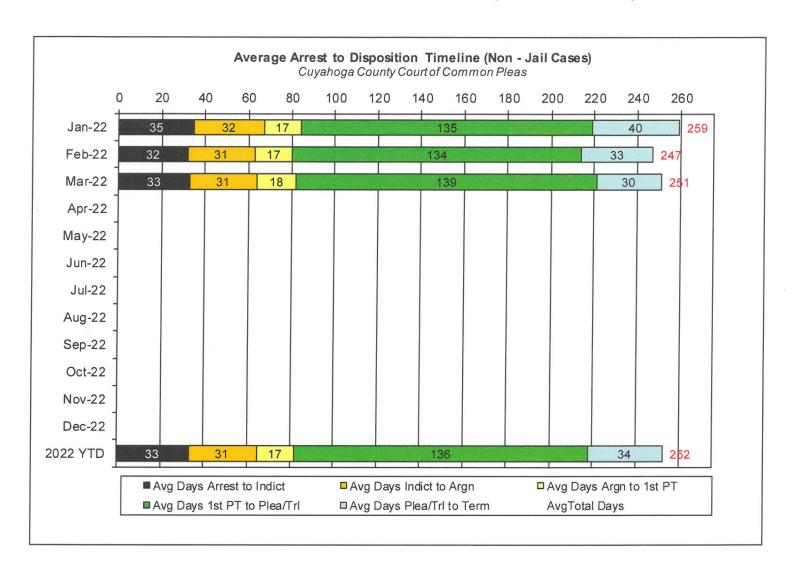
Due to the fact that each case may or may not have all of the stage date elements, a method to arrive at stage averages was applied. For a case to be included in the average for a stage there would need to be both dates for the given stage. A case would be included in the Arrest to Indictment stage if both arrest date and indictment date were available. This method was applied to each of the five stages. Next we calculated the total number of cases that met the date criteria for each of the ranges and also the total number of days between each date. To arrive at an average, the total number of days for each case in each range was calculated and divided by the total number of cases that met the date criteria. If a case had a time period or periods where the defendant was capiased or referred to the Psych Clinic, that amount of time was subtracted from the appropriate range. For re-indicted cases, the original arrest date is used.

The following three charts are for Jail, Non-Jail and combined Jail and Non-Jail cases. Jail and Non-Jail cases are defined by the posting of bond prior to plea or trial.

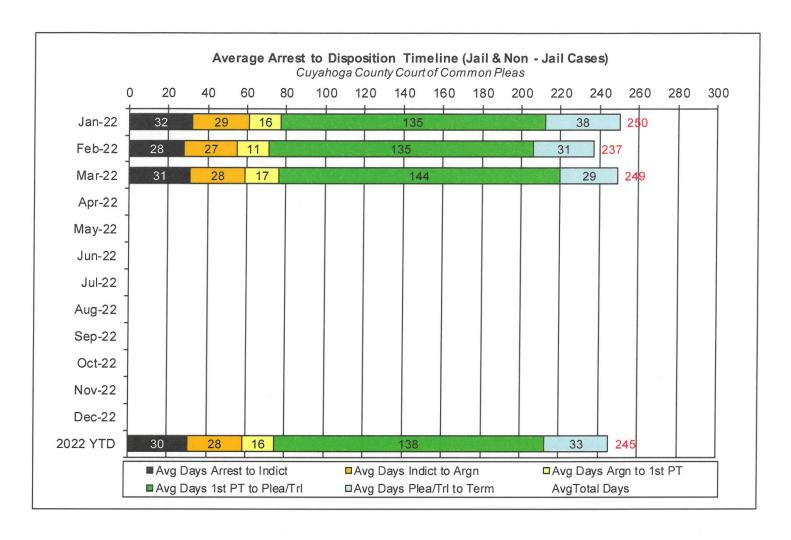
Average Arrest to Disposition Timeline (Jail Cases)



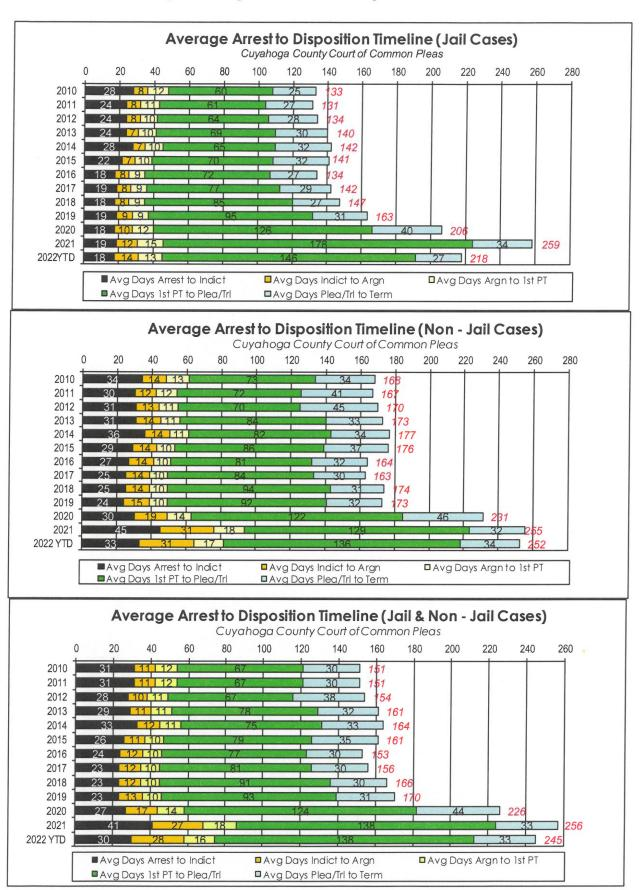
Average Arrest to Disposition Timeline (Non-Jail Cases)



Average Arrest to Disposition Timeline (Jail and Non-Jail Cases)

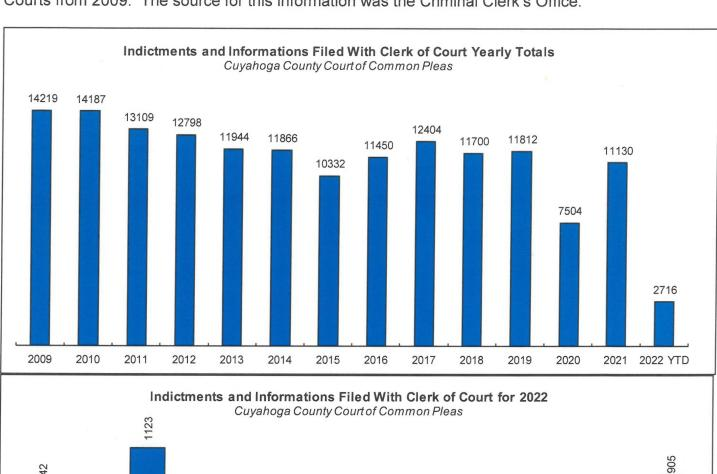


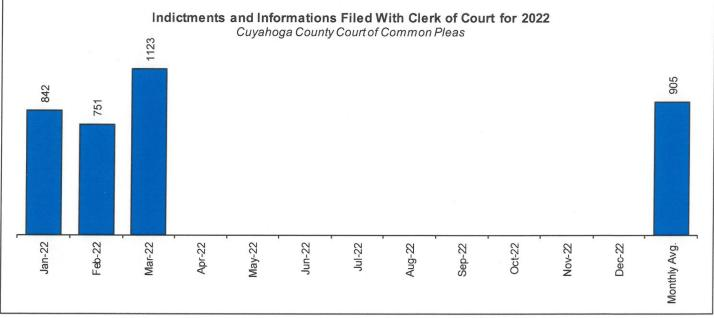
Yearly Average Arrest to Disposition Timeline



Indictments and Informations Filed With the Clerk of Courts

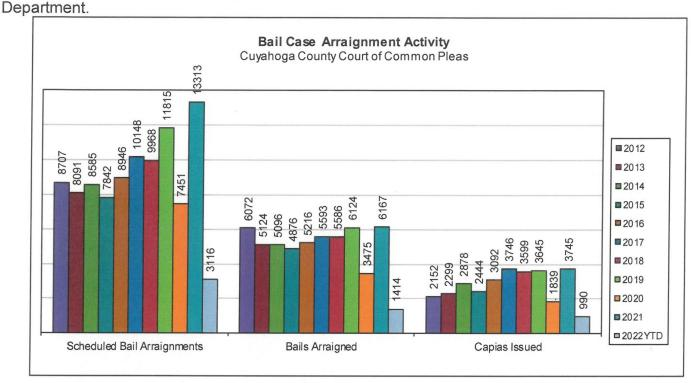
The following charts are reflective of Indictments and Informations filed with the Criminal Clerk of Courts from 2009. The source for this information was the Criminal Clerk's Office.

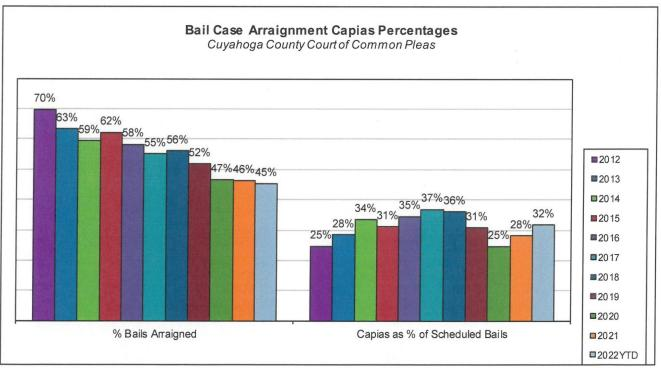




Bail Case Arraignment Activity

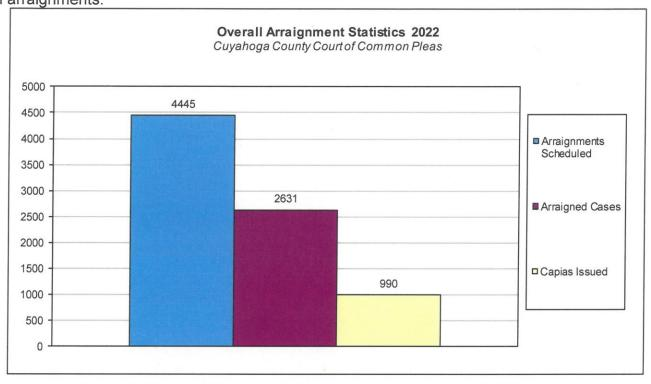
The following charts are reflective of arraignment activity where the defendant was not incarcerated at the time of arraignment. The source for this information was the Criminal Records

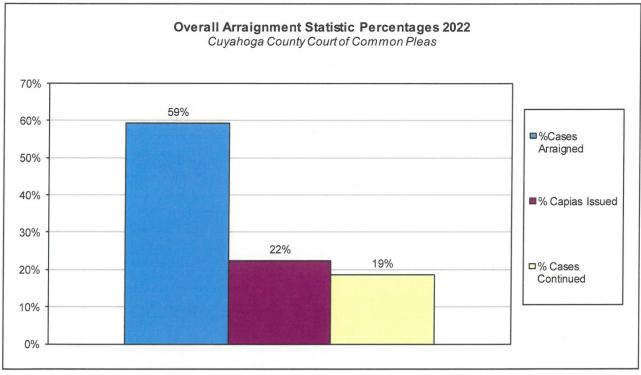




Overall Arraignment Statistics

The arraignment statistics were provided by the Criminal Records Department. They are provided to give a representation of arraignment activity in the Court in 2022. These statistics include jail and non – jail arraignments.






Judicial Foreclosure Statistics

¹ For clarification purposes, Foreclosure cases in this report are identified as Judicial Foreclosure filings (filing codes 1460 (Foreclosure Marsh. Of Lien), 1465(Tax Lien), 1466 (Tax Certificate), 1470 (Quiet Title), and 1480 (Partition)). These cases are different from Board of Revision Foreclosures, which are not reported here.

Total Pending Judicial Foreclosure Cases Referred to Magistrates


The following chart is a display of the total number of pending Judicial Foreclosure cases referred to the Magistrates on specific dates. The table below shows the number of these cases pending from each year since 2012.



	As of:	2/8/2022	3/9/2022	4/12/2022					
Year									
2012		1	1	2					
2013		1	1	1					
2014		4	4	4					
2015		4	4	4					
2016		5	8	7					
2017		11	10	10					
2018		27	27	23		J.	-		
2019		214	192	177					
2020		453	363	315					
2021		2902	2593	2272			F-		
2022		353	697	1090					
Total		3975	3900	3905					

Total Pending Tax Lien & Certificate Cases Referred to Magistrates

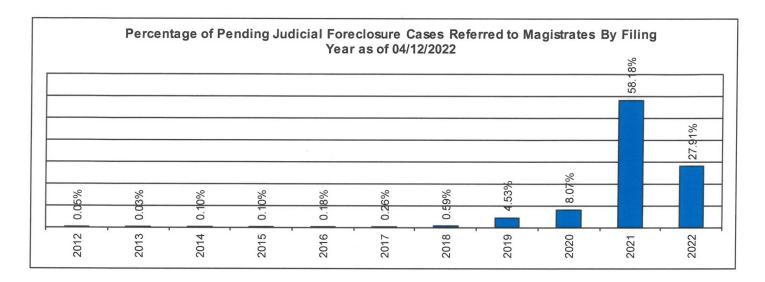
The following chart is a display of the number of pending tax Judicial Foreclosure cases referred to the Magistrates on specific dates. The table below shows the number of pending tax Judicial Foreclosure cases in each year since 2010.



	As of:	2/8/2022	3/9/2022	4/12/2022					
Year									
2010		1	1	1				•	
2012		1	1	2					
2013		1	1	1					
2014		2	2	2					
2015		4	4	4					
2016		2	3	3					
2017		1	1	1					
2018		4	5	4					
2019		43	39	37					
2020		291	227	192					
2021		2240	2022	1793					
2022		181	271	372					
Total		2771	2577	2412					

Percentage of Pending Judicial Foreclosure Cases By Filing Year


The following chart is a representation of the total number of pending Judicial Foreclosure cases by filing year expressed as a percentage on a specific date. The table below is the supporting data for this chart.




	As of:	4/12/2022	% of Total
Year			
2012		2	0.05%
2013		1	0.03%
2014		4	0.10%
2015		4	0.10%
2016		7	0.18%
2017		10	0.26%
2018		23	0.59%
2019		177	4.53%
2020		315	8.07%
2021		2272	58.18%
2022		1090	27.91%
Total		3905	100.00%

Judicial Foreclosure Clearance Rate Year 2022

The Clearance Rate is the number of outgoing cases as a percentage of the number of incoming cases. Clearance rate measures whether the court is keeping up with its incoming caseload. If cases are not disposed in a timely manner, a backlog of cases awaiting disposition will grow. A Clearance Rate of 100% indicates that at least as many cases as have been filed, reopened, or reactivated in a period have been disposed.

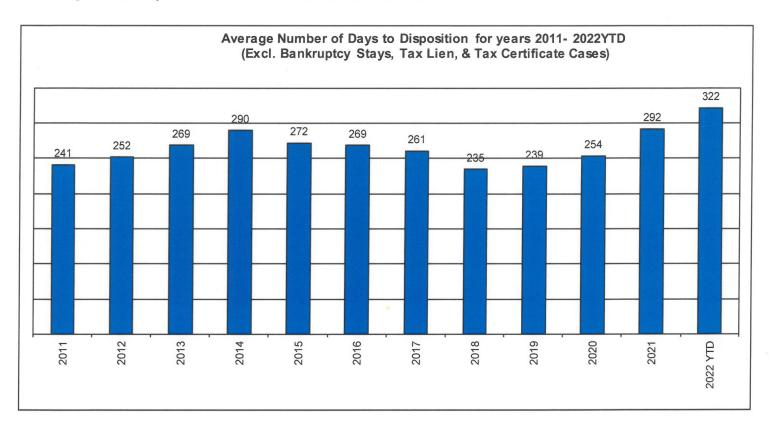


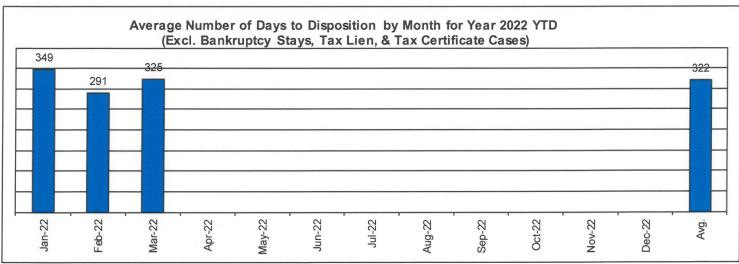


	Referrals &		Clearance
	Reinstates	Dispositions	Rate
Jan-22	343	395	115%
Feb-22	408	373	91%
Mar-22	487	539	111%
Apr-22			
May-22			
Jun-22			
Jul-22			
Aug-22		,	
Sep-22			
Oct-22			
Nov-22			
Dec-22			
Avg	413	436	106%
Total	1238	1307	

Avg. Number of Days to Disp. (Excl. Bank. Stays & Tax Lien & Tax Cert.)

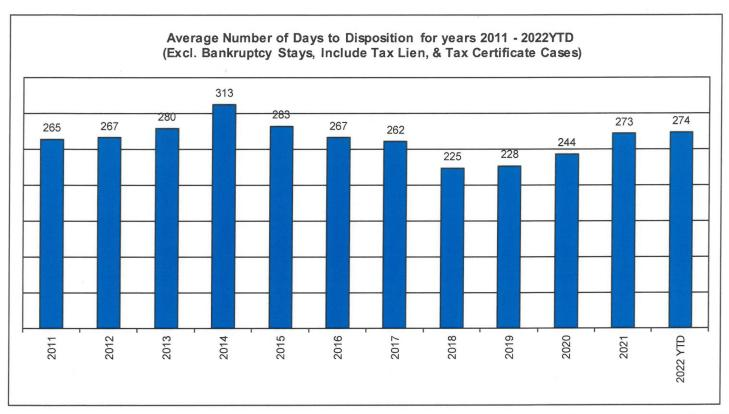
The average number of days to disposition is the number of days from filing to a final disposition entry being filed with the Clerk of Court. The data sample is based on all judicial foreclosure cases terminated by decree or dismissal (cases terminated by bankruptcy are not included) in a month. Each case is examined to determine the number of days between filing and termination with the periods that a case may have been in bankruptcy subtracted. Adding the total days of all of the cases minus bankruptcy periods and dividing by the total number of cases calculates the average. In the following chart, tax judicial foreclosure cases are excluded.

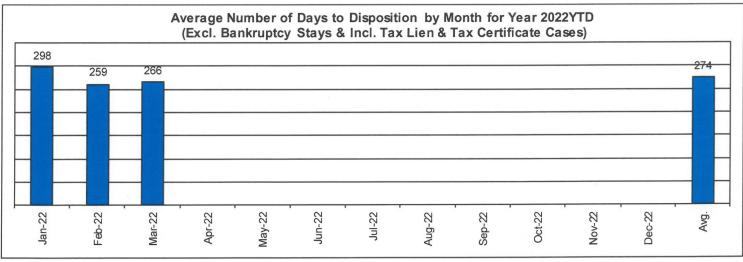




Avg. Number of Days to Disp. (Excl. Bank. Stays & Incl. Tax Lien & Tax Cert.)

The average number of days to disposition is the number of days from filing to a final disposition entry being filed with the Clerk of Court. The data sample is based on all Judicial Foreclosure cases terminated by decree or dismissal (cases terminated by bankruptcy are not included) in a month. Each case is examined to determine the number of days between filing and termination with the periods that a case may have been in bankruptcy subtracted. Adding the total days of all of the cases minus bankruptcy periods and dividing by the total number of cases calculates the average. In the following chart, all types of Judicial Foreclosure cases are included.

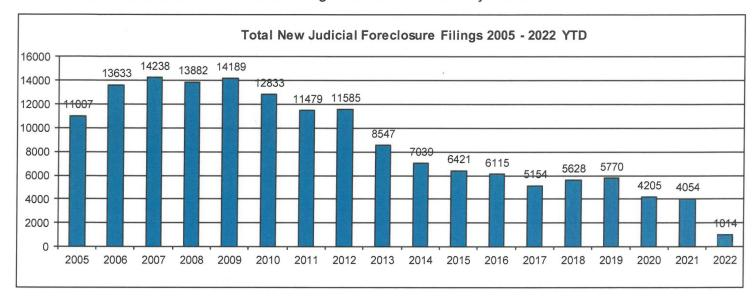




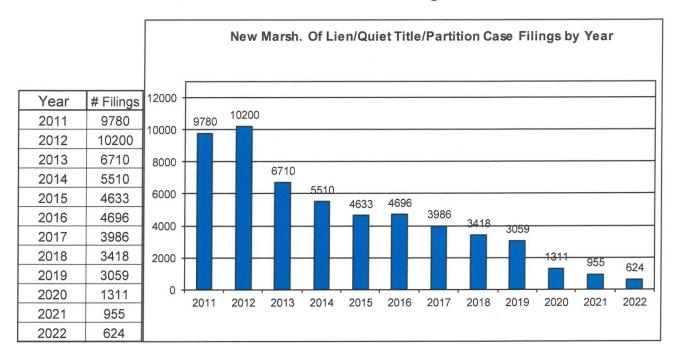
Total New Judicial Foreclosure Filings

The following charts are provided as a historical view of new judicial foreclosure filings.

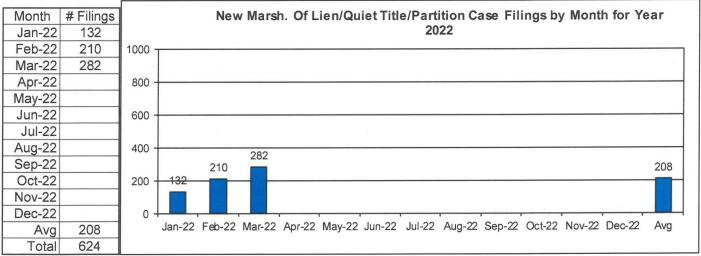
- 1. Total New Judicial Foreclosure Filings from 2005 2022 by year
- 2. Total New Marsh of Lien/Quiet Title/Partition Filings from 2011 2022 by month
- 3. Total New Tax Lien & Tax Certificate Filings for 2011 2022 by month
- 4. Total New Judicial Foreclosure Filings from 2011 2022 by month



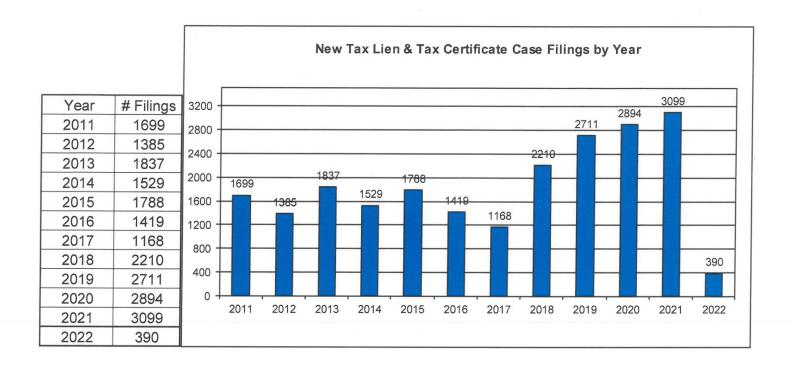
New Marsh of Lien/Quiet Title/Partition Case Filings for Years 2011 - 2022 YTD



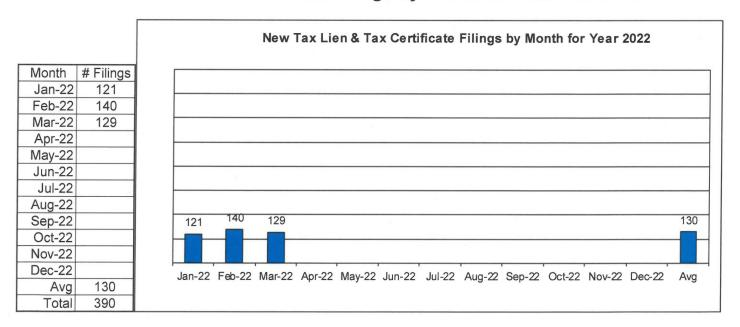
New Marsh of Lien/Quiet Title/Partition Case Filings by month for 2022 YTD



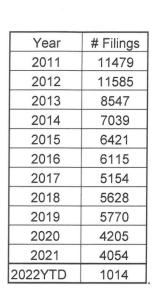
New Tax Lien & Certificate Filings for Years 2011 - 2022 YTD

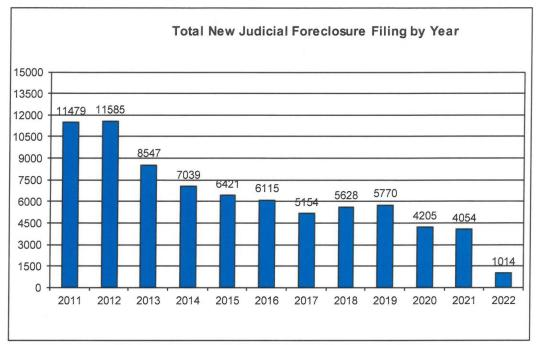


New Tax Lien & Certificate Filings by Month for Year 2022 YTD

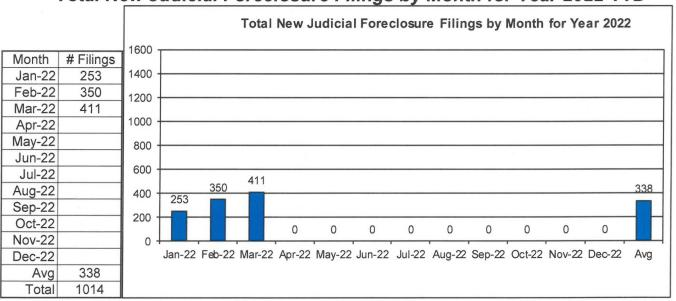


Total New Judicial Foreclosure Filings Years 2011 – 2022 YTD





Total New Judicial Foreclosure Filings by Month for Year 2022 YTD



Magistrate's Monthly Reports

The Magistrates' Monthly Report consists of 5 reports. Below is a description of each.

Magistrate's Monthly Supplemental Journal Entry Report (R415)

Retrieves total number of supplemental entries and Decrees of Confirmation of Sheriff's sale created during a specific period. A supplemental entry is any journal created by a magistrate, which does not close out a case. For example, any magistrate's order (MG) setting a hearing, any journal entry (JE) ruling on a motion, journals confirming Sheriff's sales, etc.).

Magistrate's Full Disposition Count by Magistrate Report (R413)

Retrieves total number of cases disposed of during a specific period. The dispositions are grouped by Magistrate and then broken down by the type of disposition (i. e. Default, Dismissed with Prejudice, Dismissed without Prejudice, etc.) This report can be printed three different ways. Including tax cases (Full Dispositions), excluding tax cases (Non-Tax Dispositions), and Tax cases only (Tax Dispositions).

Magistrate's Monthly Cases Referred/Reinstated Report (R418)

Retrieves newly filed cases referred to the Magistrates Dept. and cases previously disposed by the Magistrates Dept. that are reinstated and re-referred to the magistrates. The cases are separated by Tax (filing code 1465; Tax Judicial Foreclosure & 1466; Tax Certificate Judicial Foreclosure) and Non-Tax (1460; Judicial Foreclosure Marsh. Of Lien, 1480; Partition, 1470; Quiet Title, misc. (i. e. 1391; Contract Other, etc.).

Magistrate's Monthly Hearing Totals Report (R3146)

Retrieves total number of hearings held during one month. The hearings are grouped by Magistrate and then broken down by what type hearing was held (i. e. Default, Pretrial, etc.).

Magistrate's Monthly Case Load Report (R3147)

Retrieves individual caseload totals for individual magistrates during a specific period. The cases are grouped by magistrate and then broken down by case type (i. e. tax judicial foreclosure, tax certificate judicial foreclosure and non-tax judicial foreclosure).

DATE: 04/12/2022 TIME: 8:45 AM OFFICE OF THE MAGISTRATES
MAGISTRATE'S MONTHLY SUPPLEMENTALS BY CASE
REPORTING PERIOD: MARCH 2022

PAGE: 1 CMSR415D

SUPPLEMENTALS		
AUGUSTYN		218
BUCHA		255
DAY		338
DYKE		252
GOZELANCZYK		270
HEGYES		198
JACKSON		252
JACKSON		174
KLEIN		136
LUCAS		185
LUNSFORD		362
UNACCOUNTED	FOR	0
	TOTAL	2640
CONFIRMATIONS		
	TOTAL	1

OFFICE OF THE MAGISTRATES

Full Disposition Cour REPORTING PERIOD: FROM

2022

PAGE: 1 CMSR413

Dispose Type	Tax Cert.	Tax Treas.	Total
Bank Def Dism Ref. Vacate	0 1 0	0 0 3	0 1 7 0
Court Trial Other	0 2 3	0 18 21	2 21 <u>31</u>
Def Dism Ref. Vacate Court Trial Other	0 3 0 0 0 0 3	1 0 7 0 0 14 22	1 5 18 0 2 15 <u>41</u>
			o o
Bank Def Dism Ref. Vacate Court Trial Other	0 4 1 0 0 0	0 0 4 0 0 34	0 7 14 0 2 36 59
<u> </u>	3	36	<u>39</u>
Bank Def Dism Ref. Vacate Court Trial	0 0 0 0	1 0 13 0	2 3 21 0 0
	0	2 7	17 43
Bank Def Dism Ref. Vacate Court Trial Other	0 4 3 0 0	0 0 8 0 0	0 12 18 0 0
	7	29	<u>54</u>
Bank Def Dism Ref. Vacate Court Trial	0 2 1 0	0 0 5 0	1 9 12 0 3
	3	25 30	27 <u>52</u>
Bank	0	1	2
Ref. Vacate Court Trial Other	2 1 0 0 1 4	0 8 0 0 41 50	8 16 0 0 49 <u>75</u>
Bank Def	0	0	4 8
	Bank Def Dism Ref. Vacate Court Trial Other OTAL Bank Def Dism Ref. Vacate Court Trial Other OTAL Bank Def Dism Ref. Vacate Court Trial Other OTAL Bank Def Dism Ref. Vacate Court Trial Other OTAL Bank Def Dism Ref. Vacate Court Trial Other OTAL Bank Def Dism Ref. Vacate Court Trial Other OTAL Bank Def Dism Ref. Vacate Court Trial Other OTAL Bank Def Dism Ref. Vacate Court Trial Other OTAL Bank Def Dism Ref. Vacate Court Trial Other OTAL Bank Def Dism Ref. Vacate Court Trial Other OTAL Bank Def Dism Ref. Vacate Court Trial Other OTAL	Bank	Bank

DATE: 04/12/2022

TIME: 8:48 AM

os/01/2022 TO 03/	31/2022
Decrees Defaults Other Court Trial Dismissals	351 77 265 9 175
Bankruptcy	13
Ref. Vacated	0
Grand Total	539
Granu Iotai	339
r	

OFFICE OF THE MAGISTRATES Full Disposition Count by Magistrate REPORTING PERIOD: FROM 03/01/2022 TO 03/31/2022

PAGE: 2 CMSR413

MagID	Dispose Type	Tax Cert.	Tax Treas.	Total
	Ref. Vacate	0	0	0
	Court Trial	0	0	0
	Other	1	21	28
MAG'S	<u>rotal</u>	6	34	<u>61</u>
MK				
IVIIX	Bank	0	0	0
	Def	1	0	3
	Dism	0	7	12
	Ref. Vacate	0	Ó	0
	Court Trial	0	0	0
	Other	2	17	21
MAG'S T		3	24	<u>36</u>
PL				
	Bank	0	0	0
	Def	1	0	8
	Dism	1	3	10
	Ref. Vacate	0	0	0
	Court Trial	0	0	0
	Other	0	12	13
MAG'S T	TOTAL	2	15	<u>31</u>
GL				
G.L	Bank	1	0	3
	Def	4	0	13
	Dism	1	12	26
	Ref. Vacate	0	0	0
	Court Trial	0	0	0
	Other	0	13	14
MAG'S T	OTAL	6	25	<u>56</u>

DATE: 04/12/2022

TIME: 8:48 AM

U10.3

DATE: 04/12/2022 **TIME:** 08:49 AM

OFFICE OF THE MAGISTRATES MAGISTRATE'S MONTHLY REF/REIN CASES FROM 03/01/2022

TO 03/31/2022

CMSR418

MAGISTRATE	Tax Treas.	NEW REFE Tax Cert.	CRRALS Non-Tax	Total	Tax Treas.	REINSTA Tax Cert.	ATED Non-Tax	Total
AUGUSTYN/KEVIN/C	5	0	26	31	1	0	0	1
BUCHA/STEPHEN/M	7	2	19	28	0	0	0	0
DAY/CHRISTOPHER/	10	5	29	44	0	0	0	0
DYKE/JOHN/T	9	6	34	49	0	0	0	0
GOZELANCZYK/BRIAN/S	10	4	35	49	0	0	0	0
HEGYES/DEAN/K	13	3	41	57	0	0	2	2
JACKSON/AMY/R	10	2	40	52	1	0	0	1
JACKSON/JIM/L	8	2	21	31	0	0	1	1
KLEIN/MONICA/	7	6	32	45	0	0	1	1
LUCAS/PAUL/	7	2	38	47	0	0	2	2
LUNSFORD/GINA/	9	7	28	44	0	1	1	2
TOTAL	95	39	343	477	2	1	7	10
COMPINED TOTAL	407							

COMBINED TOTAL

487

OFFICE OF THE MAGISTRATES MAG MONTHLY HEARING TOTALS

DATE: 04/12/2022 MAG MONTHLY HEARING TOTA
TIME: 08:49 AM Reporting Period: March 2022

PAGE: 1 CMSR3146

		Monthly Hearing Total	661	
AUGUSTYN				
Default Hearings	0			
Tax Hearings	0			
Pretrials	49			
TOTAL:	49			
BUCHA				
Default Hearings	0			
Tax Hearings	0			
Pretrials	58			
TOTAL:	58			
DAY				
Default Hearings	0			
Tax Hearings	0			
Pretrials	62			
TOTAL:	62			
DYKE				
Default Hearings	2			
Tax Hearings	16			
Pretrials	33			
TOTAL:	51			
GOZELANCZYK				
Default Hearings	0			
Tax Hearings	0			
Pretrials	78			
TOTAL:	78			
HEGYES				
Default Hearings	0			
Tax Hearings	0			
Pretrials	48			
TOTAL:	48			
JACKSON				
Default Hearings	0			
Tax Hearings	0			
Pretrials	66			
TOTAL:	66			
JACKSON				
Default Hearings	0			
Tax Hearings	0			
Pretrials	64			
TOTAL:	64			
KLEIN				
Default Hearings	0			
Tax Hearings	0			
Pretrials	41			
TOTAL:	41			
LUCAS				
Default Hearings	1			
Tax Hearings	0			

91

Pretrials

OFFICE OF THE MAGISTRATES MAG MONTHLY HEARING TOTALS

DATE: 04/12/2022 MAG MONTHLY HEARING TOTALS TIME: 08:49 AM Reporting Period: March 2022

PAGE: 2 CMSR3146

TOTAL:	92
LUNSFORD	
Default Hearings	0
Tax Hearings	0
Pretrials	52
TOTAL:	52

DATE: 04/12/2022 TIME: 8:50 AM Office of the Magistrates Magistrate's Monthly Case Load MONTH: MARCH 2022

PAGE: 1 CMSR3147

Magistrate Name	Non Tax Total	Tax Cert.	Tax Treas.	Total Tax	Total Cases
AUGUSTYN	93	8	103	111	204
BUCHA	78	9	136	145	223
DAY	114	13	134	147	261
DYKE	96	12	162	174	270
GOZELANCZYK	180	19	214	233	413
HEGYES	179	19	226	245	424
JACKSON	138	18	220	238	376
JACKSON	140	12	234	246	386
KLEIN	138	25	199	224	362
LUCAS	224	33	386	419	643
LUNSFORD	131	33	231	264	395
WEISS	0	0	1	1	1
	Non Tax Total: 1511 Cert.	Tax Total: 201 Tax	Treas. Total: 2246 Tota	 l Tax: 2447 Tot	tal Cases: 3958

Report CMSR1062 - Judicial Foreclosure Statistics by Judge

Report CMSR1062 provides a list of judicial foreclosure case activity for each Judge. The report identifies how many cases were pending at the beginning of the period. The new cases filed and cases that were transferred in or reactivated are added to the number pending at the beginning of the period. It then shows the type and number of terminations for the period. The total terminations are subtracted from the total pending which provides the pending at the end of the period.

DATE: 04/12/2022 TIME: 08:41 AM Foreclosure Statistics by Judge Reporting Period: March 2022

PAGE: 1 CMSR1062

Judge							
AMBROSE, DICK							
Pending a	at Beg of Period		New Cases Filed	Cases Tra	insferred In / Reactiv	vated	Tota
Terminations	1		U		U		
	Bankruptcy	Default	RefVacated	Court Trial	Dismiss	Other	Tota
	0	0	0	0	0	0	(
*					Total Pending at 1	End of Period	1
BELL, RICHARD A							
Pending a	at Beg of Period 97		New Cases Filed 17	Cases Tra	nsferred In / Reactiv 0	ated	Total
Terminations	91		17		V		11-
	Bankruptcy 0	Default 0	RefVacated 0	Court Trial 0	Dismiss 3	Other 5	Total 8
					Total Pending at I	End of Period	106
CALABRESE, DEENA R							
Pending a	t Beg of Period		New Cases Filed	Cases Tran	nsferred In / Reactiv	rated	Total 152
Terminations	133		17		2		132
	Bankruptcy	Default	RefVacated	Court Trial	Dismiss	Other	Total
	0	1	0	0	1	6	8
					Total Pending at I	End of Period	144
CALLAHAN, KENNETH	I R						
Pending a	t Beg of Period	1	New Cases Filed	Cases Trai	nsferred In / Reactiv	ated	Total
Terminations	112		10		0		122
Terminations	Bankruptcy	Default	RefVacated	Court Trial	Dismiss	Other	Total
	0	3	0	0	3	6	12
					Total Pending at E	End of Period	110
CLANCY, MAUREEN	2						
	t Beg of Period	1	New Cases Filed	Cases Transferred In / Reactivated			Total
	100		10		2		112
Terminations	Donlementor	Default	RefVacated	Court Trial	Dismiss	Other	Total
	Bankruptcy 1	Default 5	Rei vacated	0	7	3	16
			8				
					Total Pending at E	and of Period	96
COLLIER-WILLIAMS, C	ASSANDRA						
	t Beg of Period	1	New Cases Filed	Cases Tran	nsferred In / Reactive	ated	Total
Tii	106)	10		0		116
Terminations	Bankruptcy	Default	RefVacated	Court Trial	Dismiss	Other	Total
	0	5	0	0	7	12	24
					Total Pending at E	nd of Period	92
CORRIGAN, BRIAN J							
	t Beg of Period	1	New Cases Filed	Cases Tran	sferred In / Reactiva	ated	Total
Terminations	137		14		1		152
1 CHIMITALIONS	Bankruptcy	Default	RefVacated	Court Trial	Dismiss	Other	Total
	0	5	0	0	9	8	22

DATE: 04/12/2022 TIME: 08:41 AM Foreclosure Statistics by Judge Reporting Period: March 2022

PAGE: 2 CMSR1062

Judge						
Pending at Beg of Period 68		New Cases Filed	Cases Tra	nnsferred In / Reactive	vated	Tota 85
Terminations Bankruptcy 1	Default 0	RefVacated 0	Court Trial 0	Dismiss 6	Other 5	Total
				Total Pending at	End of Period	73
FUERST, NANCY A Pending at Beg of Period 94		New Cases Filed	Cases Tra	nsferred In / Reactiv	vated	Total 106
Terminations Bankruptcy 0	Default 2	RefVacated 0	Court Trial	Dismiss 5	Other 5	Total
				End of Period	94	
GALL, STEVEN E Pending at Beg of Period 119 Terminations	*	New Cases Filed 16	Cases Tra	nsferred In / Reactiv 0	vated	Total 135
Bankruptcy 1	Default 2	RefVacated 0	Court Trial 0	Dismiss 8	Other 7	Total 18
				Total Pending at I	End of Period	117
GALLAGHER, HOLLIE L Pending at Beg of Period 69		New Cases Filed	Cases Trai	nsferred In / Reactiv	rated	Total 80
Terminations Bankruptcy 0	Default 2	RefVacated 0	Court Trial	Dismiss 4	Other 13	Total 19
				Total Pending at E	End of Period	61
GALLAGHER, KELLY ANN Pending at Beg of Period 145		New Cases Filed 14	Cases Tran	nsferred In / Reactive	ated	Total 159
Terminations Bankruptcy 0	Default 1	RefVacated 0	Court Trial 0	Dismiss 4	Other 9	Total 14
				Total Pending at E	and of Period	145
GALLAGHER, SHANNON M Pending at Beg of Period 212		New Cases Filed 18	Cases Tran	asferred In / Reactive	ated	Total 231
Terminations Bankruptcy 0	Default 3	RefVacated 0	Court Trial	Dismiss 1	Other 6	Total 10
				Total Pending at E	nd of Period	221
GAUL, DANIEL Pending at Beg of Period 153	1	New Cases Filed	Cases Tran	sferred In / Reactive	nted	Total 161
Terminations Bankruptcy 1	Default 5	RefVacated 0	Court Trial	Dismiss 6	Other 12	Total 24
				Total Pending at En	nd of David	137

DATE: 04/12/2022 TIME: 08:41 AM Foreclosure Statistics by Judge Reporting Period: March 2022

PAGE: 3 CMSR1062

Judge								
Pending at Beg of Period 124		New Cases Filed	Cases Tra	nsferred In / Reactiv	rated	Total 138		
Terminations Bankruptcy 0	Default 0	RefVacated 0	Court Trial 0	Dismiss 3	Other 10	Total 13		
				Total Pending at I	End of Period	125		
JONES, WANDA C Pending at Beg of Period 122		New Cases Filed	Cases Trai	nsferred In / Reactiv	ated	Total 136		
Terminations Bankruptcy 0	Default 4	RefVacated 0	Court Trial 0	Dismiss 3	Other 18	Total 25		
				End of Period	111			
KILBANE, ASHLEY Pending at Beg of Period 116 Terminations		New Cases Filed 12	Cases Trai	nsferred In / Reactiv 0	ated	Total 128		
Bankruptcy 0	Default 4	RefVacated 0	Court Trial	Dismiss 6	Other 7	Total 17		
				Total Pending at E	and of Period	111		
MAJER, MARK R Pending at Beg of Period 83		New Cases Filed	Cases Tran	Cases Transferred In / Reactivated				
Terminations Bankruptcy 0	Default 3	RefVacated 0	Court Trial 0	Dismiss 2	Other 10	Total 15		
				Total Pending at E	nd of Period	79		
MATIA, DAVID T Pending at Beg of Period 125		New Cases Filed Cases Transferred In / Reactivated 19 2				Total 146		
Terminations Bankruptcy 1	Default 4	RefVacated 0	Court Trial 0	Dismiss 2	Other 10	Total 17		
				Total Pending at E	nd of Period	129		
MCCORMICK, TIMOTHY Pending at Beg of Period 102		New Cases Filed 19	Cases Tran	sferred In / Reactive	ited	Total 123		
Terminations Bankruptcy 0	Default 0	RefVacated 0	Court Trial 0	Dismiss 1	Other 8	Total 9		
				Total Pending at E	nd of Period	114		
ACDONNELL, NANCY R Pending at Beg of Period 4		New Cases Filed 0	Cases Tran	ted	Total 4			
Terminations Bankruptcy 0	Default 0	RefVacated 0	Court Trial	Dismiss 0	Other 0	Total 0		
				Total Pending at E	1 (D : 1	4		

DATE: 04/12/2022 TIME: 08:41 AM Foreclosure Statistics by Judge Reporting Period: March 2022

PAGE: 4 CMSR1062

Judge						
Pending at Beg of Period		New Cases Filed	Cases Tra	nnsferred In / Reactiv	vated	Tota
Terminations Bankruptcy 2	Default 2	RefVacated 0	Court Trial	Dismiss 3	Other 4	Tota
				Total Pending at 1	End of Period	123
MIDAY, SHERRIE Pending at Beg of Period 131 Terminations		New Cases Filed	Cases Tra	nsferred In / Reactiv 0	vated	Tota
Bankruptcy 0	Default 1	RefVacated 0	Court Trial 0	Dismiss 8	Other 9	Tota
				Total Pending at I	End of Period	123
D'DONNELL, JOHN P Pending at Beg of Period 90 Terminations		New Cases Filed 12	ated	Total		
Bankruptcy 0	Default 0	RefVacated 0	Court Trial 0	Dismiss 2	Other 10	Tota 12
				Total Pending at I	End of Period	90
RUSSO, JOHN J Pending at Beg of Period 102		New Cases Filed 9	nsferred In / Reactiv 0	activated Tot		
Terminations Bankruptcy 0	Default 1	RefVacated 0	Court Trial 0	Dismiss 7	Other 8	Total
				Total Pending at E	and of Period	95
Pending at Beg of Period 104		New Cases Filed 10	Cases Tran	nsferred In / Reactive	ated	Total
Terminations Bankruptcy 0	Default 3	RefVacated 0	Court Trial 0	Dismiss 5	Other 10	Total
				Total Pending at E	nd of Period	97
RUSSO, NANCY MARGARET Pending at Beg of Period 78		New Cases Filed 16	Cases Tran	nted	Total 96	
Terminations Bankruptcy 0	Default 2	RefVacated 0	Court Trial 0	Dismiss 11	Other 10	Total 23
				Total Pending at E	nd of Period	73
AFFOLD, SHIRLEY STRICKLAND Pending at Beg of Period 113		New Cases Filed	Cases Tran	asferred In / Reactive	uted	Total 126
Terminations Bankruptcy 0	Default 2	RefVacated 0	Court Trial	Dismiss 3	Other 7	Total 12
				Total Pending at E	nd of Period	114

SANTOLI, ANDREW J.

DATE: 04/12/2022 TIME: 08:41 AM Foreclosure Statistics by Judge Reporting Period: March 2022

PAGE: 5 CMSR1062

Judge								
Pending at Beg of Period 113		New Cases Filed 7	Cases Tra	insferred In / Reactiv	vated	Tota 121		
Terminations Bankruptcy 0	Default 0	RefVacated 0	Court Trial 0	Dismiss 3	Other 5	Tota 8		
				Total Pending at I	End of Period	113		
SHAUGHNESSY, MICHAEL P Pending at Beg of Period 159		New Cases Filed 5	Cases Tra	nsferred In / Reactiv 0	rated	Total 164		
Terminations Bankruptcy 0	Default 3	RefVacated 0	Court Trial 0	Dismiss 5	Other 13	Total 21		
				End of Period	143			
SHEEHAN, BRENDAN J Pending at Beg of Period 54 Terminations		New Cases Filed Cases Transferred In / Reactivated 7 0						
Bankruptcy 0	Default 1	RefVacated 0	Court Trial 0	Dismiss 4	Other 2	Total 7		
				Total Pending at E	End of Period	54		
SUTULA, JOHN D Pending at Beg of Period 114		New Cases Filed	Cases Trai	nsferred In / Reactive	ated	Total 127		
Terminations Bankruptcy 0	Default 4	RefVacated 0	Court Trial 0	Dismiss 3	Other 6	Total 13		
				Total Pending at E	and of Period	114		
SUTULA, KATHLEEN ANN Pending at Beg of Period 92		New Cases Filed	Cases Tran	Cases Transferred In / Reactivated 2				
Terminations Bankruptcy	Default 1	RefVacated 0	Court Trial 0	Dismiss 2	Other 6	Total 10		
				Total Pending at E	nd of Period	96		
SYNENBERG, JOAN Pending at Beg of Period 124 Terminations		New Cases Filed	Cases Tran	asferred In / Reactive	ated	Total 136		
Bankruptcy 1	Default 4	RefVacated 0	Court Trial 0	Dismiss 4	Other 7	Total 16		
				Total Pending at E	nd of Period	120		
URNER, DEBORAH M Pending at Beg of Period 124		New Cases Filed	Cases Tran	sferred In / Reactiva 2	ted	Total 137		
Terminations Bankruptcy 1	Default	RefVacated 0	Court Trial 0	Dismiss 3	Other 14	Total 19		
				Total Pending at E	nd of Period	118		

VODREY, WILLIAM F. B.

DATE: 04/12/2022 TIME: 08:41 AM Foreclosure Statistics by Judge

Reporting Period: March 2022

PAGE: 6 CMSR1062

dge							
	g at Beg of Period 166	1	New Cases Filed	Cases Tran	ated	Total 179	
Terminations	Bankruptcy 0	Default 3	RefVacated 0	Court Trial	Dismiss 2	Other 4	Tota
		Total Pending at End of Period					170

© PROWARE 1997 - 2022

U10.3

Monthly Summary

MONTHLY SUMMARY March 2022

TRIALS

		AS	SSIGN	ED		JU		ALS C	OUR	T			PEND	ING		+
NAME	PEND	CV	CR	TOT	CV	CR	TOT	CV	CR	TOT	DISP	CV	FR	CR	TOT	_
Richard A. Bell	413	43	39	82	0	2	2	1	0	1	89	197	105	104	406	+ 7
Deena R. Calabrese	464	44	27	71	1	0	1	0	1	1	92	177	141	125	443	+ 21
Kenneth R. Callahan	428	43	34	77	0	0	0	0	0	0	63	210	110	122	442	- 14
Maureen Clancy	412	48	31	79	0	2	2	0	0	0	97	183	96	115	394	+ 18
Cassandra Collier-Willia	564	46	44	90	0	0	0	0	0	0	125	221	91	217	529	+ 35
Brian J. Corrigan	727	44	35	79	0	0	0	0	0	0	115	404	127	160	691	+ 36
Peter J. Corrigan	554	41	42	83	0	0	0	0	0	0	88	260	72	217	549	+ 5
Nancy A. Fuerst	488	43	39	82	0	0	0	0	1	1	99	233	94	144	471	+ 17
Steven E. Gall	567	42	49	91	0	0	0	0	0	0	117	205	117	219	541	+ 26
Hollie L. Gallagher	388	43	15	58	0	1	1	0	0	0	80	211	60	95	366	+ 22
Kelly A. Gallagher	528	45	39	84	0	2	2	0	0	0	106	217	145	144	506	+ 22
Shannon M. Gallagher	555	45	31	76	0	1	1	0	0	0	92	216	220	103	539	+ 16
Daniel Gaul	580	41	40	81	0	2	2	0	1	1	111	219	137	194	550	+ 30
Emily Hagan	494	44	40	84	0	1	1	1	0	1	80	201	125	172	498	- 4
Wanda C. Jones	609	47	42	89	0	0	0	0	0	0	92	258	111	237	606	+ 3
Ashley Kilbane	590	39	42	81	0	0	0	2	0	2	120	218	110	223	551	+ 39
Mark R. Majer	527	45	50	95	0	1	1	0	0	0	91	226	78	227	531	- 4
David T. Matia	486	50	39	89	0	0	0	0	0	0	106	210	129	130	469	+ 17
Timothy McCormick	449	46	37	83	0	0	0	0	2	2	85	234	114	99	447	+ 2
William T. McGinty	554	43	41	84	0	0	0	0	0	0	87	249	120	182	551	+ 3
Sherrie Miday	557	45	30	75	0	0	0	0	1	1	94	263	122	153	538	+ 19
John P. O'Donnell	435	43	48	91	1	1	2	1	0	1	81	192	89	164	445	- 10
John J. Russo	394	42	42	84	0	0	0	0	1	1	104	184	94	96	374	+ 20
Michael J. Russo	511	40	34	74	0	0	0	0	0	0	100	225	96	164	485	+ 26
Nancy Margaret Russo	247	51	26	77	0	0	0	0	1	1	85	98	73	68	239	+ 8
Shirley Strickland Saffold	581	45	35	80	0	1	1	0	0	0	126	234	111	190	535	+ 46
Andrew J. Santoli	496	44	38	82	0	0	0	0	0	0	91	251	113	123	487	+ 9
Michael P. Shaughnessy	482	43	27	70	0	0	0	0	1	1	95	195	141	121	457	+ 25
Brendan J. Sheehan	174	23	10	33	0	0	0	0	0	0	32	88	53	34	175	- 1
John D. Sutula	720	47	58	105	0	0	0	0	0	0	92	313	113	307	733	- 13
Kathleen Ann Sutula	500	49	37	86	0	0	0	0	0	0	80	227	96	183	506	- 6
Joan Synenberg	487	43	36	79	0	1	1	0	0	0	103	247	120	96	463	+ 24
Deborah M. Turner	587	45	53	98	0	1	1	0	0	0	104	246	117	218	581	+ 6
William F.B. Vodrey	619	46	38	84	0	0	0	1	0	1	75	243	168	217	628	- 9
TOTALS	17167	1488	1268	2756	2	16	18	6	9	15	3197	7555	3808	5363	16726	+ 441

Year to Date Summary

SUMMARY FOR THE COURT January - March 2022

PET TO T	ATO
TUDI	1 / 5
	1/47

		AS	SIGN	ED		JU	RY	C	OUR	Γ			PEND	ING		+
NAME	PEND	CV	CR	TOT	CV	CR	TOT	CV	CR	TOT	DISP	CV	FR	CR	TOT	-
Richard A. Bell	464	124	98	222	0	2	2	2	0	2	280	197	105	104	406	+ 58
Deena R. Calabrese	470	118	87	205	1	0	1	0	4	4	232	177	141	125	443	+ 27
Kenneth R. Callahan	409	117	78	195	0	1	1	0	0	0	162	210	110	122	442	- 33
Maureen Clancy	444	116	98	214	0	3	3	1	0	1	264	183	96	115	394	+ 50
Cassandra Collier-Willia	556	119	108	227	0	0	0	0	0	0	254	221	91	217	529	+ 27
Brian J. Corrigan	676	118	95	213	0	0	0	2	0	2	198	404	127	160	691	- 15
Peter J. Corrigan	545	109	99	208	0	0	0	0	0	0	204	260	72	217	549	- 4
Nancy A. Fuerst	489	111	85	196	0	1	1	0	1	1	214	233	94	144	471	+ 18
Steven E. Gall	560	114	110	224	0	0	0	0	0	0	243	205	117	219	541	+ 19
Hollie L. Gallagher	425	119	60	179	0	1	1	0	0	0	238	211	60	95	366	+ 59
Kelly A. Gallagher	526	115	108	223	0	2	2	1	0	1	243	217	145	144	506	+ 20
Shannon M. Gallagher	606	117	76	193	0	2	2	1	1	2	260	216	220	103	539	+ 67
Daniel Gaul	581	123	101	224	0	3	3	0	1	1	255	219	137	194	550	+ 31
Emily Hagan	487	117	114	231	0	3	3	2	1	3	220	201	125	172	498	- 11
Wanda C. Jones	617	121	87	208	0	0	0	1	3	4	219	258	111	237	606	+ 11
Ashley Kilbane	590	113	96	209	0	1	1	2	3	5	248	218	110	223	551	+ 39
Mark R. Majer	513	121	111	232	0	1	1	0	0	0	214	226	78	227	531	- 18
David T. Matia	476	123	89	212	0	1	1	0	0	0	219	210	129	130	469	+ 7
Timothy McCormick	456	124	90	214	0	0	0	0	3	3	223	234	114	99	447	+ 9
William T. McGinty	543	113	97	210	0	0	0	0	1	1	202	249	120	182	551	- 8
Sherrie Miday	594	121	78	199	0	0	0	2	4	6	255	263	122	153	538	+ 56
John P. O'Donnell	451	121	107	228	2	1	3	2	0	2	234	192	89	164	445	+ 6
John J. Russo	401	114	109	223	0	0	0	0	2	2	250	184	94	96	374	+ 27
Michael J. Russo	492	120	98	218	0	1	1	0	0	0	225	225	96	164	485	+ 7
Nancy Margaret Russo	279	128	73	201	0	0	0	0	1	1	241	98	73	68	239	+ 40
Shirley Strickland Saffold	586	120	86	206	0	2	2	1	0	1	257	234	111	190	535	+ 51
Andrew J. Santoli	491	117	90	207	0	0	0	0	0	0	211	251	113	123	487	+ 4
Michael P. Shaughnessy	517	118	83	201	0	0	0	0	1	1	261	195	141	121	457	+ 60
Brendan J. Sheehan	156	60	35	95	0	0	0	0	0	0	. 76	88	53	34	175	- 19
John D. Sutula	735	119	148	267	0	0	0	0	1	1	269	313	113	307	733	+ 2
Kathleen Ann Sutula	498	127	84	211	0	0	0	0	0	0	203	227	96	183	506	- 8
Joan Synenberg	473	117	90	207	0	1	1	0	0	0	217	247	120	96	463	+ 10
Deborah M. Turner	610	116	120	236	0	1	1	0	0	0	265	246	117	218	581	+ 29
William F.B. Vodrey	628	118	100	218	0	0	0	1	0	1	218	243	168	217	628	0
TOTALS	17344	3968	3188	7156	3	27	30	18	27	45	7774	7555	3808	5363	16726	+ 618

Corrections/Adjustments