

Statistics Report May 2022

Brendan J. Sheehan Administrative and Presiding Judge

TABLE OF CONTENTS

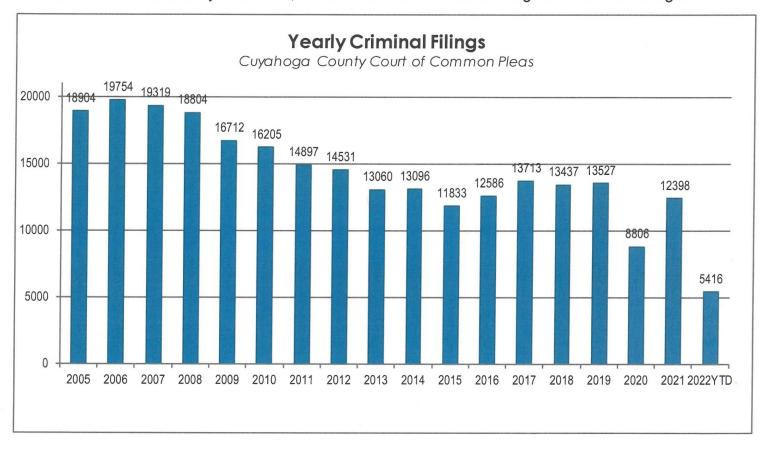
Criminal Statistics

Newly Filed, Re-Activated and Transferred in Cases	4
Yearly Criminal Terminations	5
Pending Criminal Cases End of Period	6
Clearance Rate	7
Arrest to Disposition Timeline	8
Average Arrest to Disposition Timeline (Jail Cases)	9
Average Arrest to Disposition Timeline (Non-Jail Cases)	10
Average Arrest to Disposition Timeline (Jail and Non-Jail Cases)	11
Yearly Average Arrest to Disposition Timeline	12
Indictments and Informations Filed With the Clerk of Courts	
Bail Case Arraignment Activity	14
Overall Arraignment Statistics	
Foreclosure Statistics	
Total Pending Judicial Foreclosure Cases Referred to Magistrates	17
Total Pending Tax Lien & Certificate Cases Referred to Magistrates	
Percentage of Pending Judicial Foreclosure Cases By Filing Year	19
Judicial Foreclosure Clearance Rate Year 2022	20
Avg. Number of Days to Disp. (Excl. Bank. Stays & Tax Lien & Tax Cert.)	21
Avg. Number of Days to Disp. (Excl. Bank. Stays & Incl. Tax Lien & Tax Cert.)	22
Total New Judicial Foreclosure Filings	23
New Marsh of Lien/Quiet Title/Partition Case Filings for Years 2011 – 2022 YTD	24
New Marsh of Lien/Quiet Title/Partition Case Filings by month for 2022 YTD	24
New Tax Lien & Certificate Filings for Years 2011 – 2022 YTD	25
New Tax Lien & Certificate Filings by Month for Year 2022 YTD	25
Total New Judicial Foreclosure Filings Years 2011 – 2022 YTD	26
Total New Judicial Foreclosure Filings by Month for Year 2022 YTD	26
Magistrate's Monthly Reports	27
Report CMSR1062 - Judicial Foreclosure Statistics by Judge	35
Monthly Summary	41
Year to Date Summary	
Corrections/Adjustments	45

Criminal Case Statistics

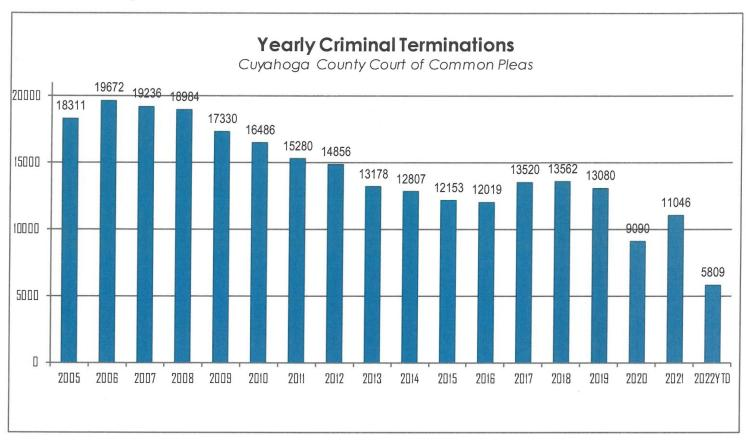
Newly Filed, Re-Activated and Transferred in Cases

The following chart is a representation of all filed cases in Cuyahoga County Court of Common Pleas from 2005 – May 2022. Newly filed cases are defined as having been arraigned and assigned to a Judge. Re-activated cases are defined as cases where a defendant was unavailable for trial and has now become ready to proceed. Transferred cases are defined as cases moved from one judge's docket to another. This could be due to re-assignment to a Mental Health Judge or after additional information indicates that by Court rule, the case should have been assigned to another Judge.



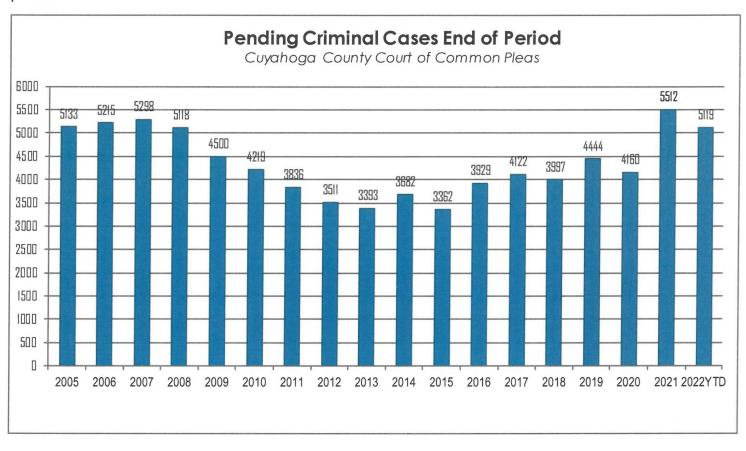
Yearly Criminal Terminations

The following chart represents cases that have been terminated by the court from 2005 – May 2022. These cases have been terminated either by trial; plea, dismissal or a defendant is unavailable for trial or sentencing.



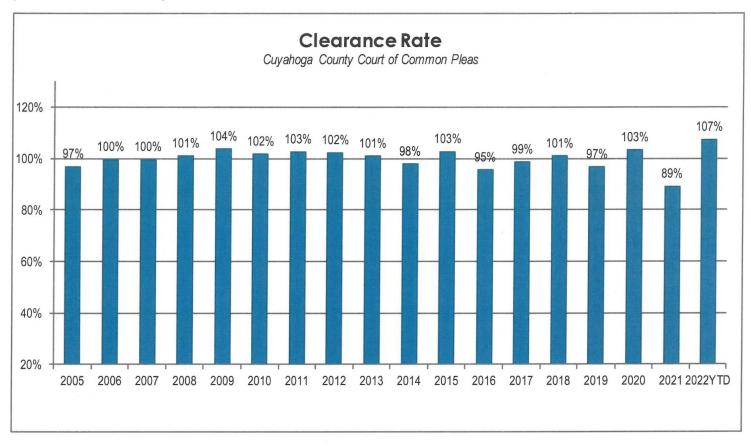
Pending Criminal Cases End of Period

The following chart represents the total number of cases pending at the end of the reporting period from 2005 – May 2022. Pending criminal cases at the end of the period is determined by adding the total number of pending cases at the beginning of the reporting period, and all newly filed, reactivated and transferred in cases. The total number of cases terminated in the period is subtracted from the sum total pending at the beginning of the period to give the value pending at the end of the period.



Clearance Rate

The Clearance Rate is the total number of outgoing cases as a percentage of the number of incoming cases. Clearance rate measures whether the court is keeping up with its incoming caseload. If cases are not disposed in a timely manner, a backlog of cases awaiting disposition will grow. A Clearance Rate of 100% indicates that at least as many cases have been filed, reopened, or reactivated in a period have been disposed.



Arrest to Disposition Timeline

Arrest to disposition timeline is a method to measure how felony cases flow through the Cuyahoga County Criminal Justice System. By capturing how long a case takes to move from stage to stage, we can examine where problems may exist and where potential improvements in case processing can be made.

The source data was extracted from the Cuyahoga County Court of Common Pleas Case Management System. The overall population of sample data was based on cases terminated in a given month excluding cases that have gone through diversion programs. A case is defined as a defendant and all charges involved in a single incident. The period for the extracted data is from May 2022.

The stages examined were:

Arrest to Indictment
Indictment to Arraignment
Arraignment to 1st Pre-Trial
1st Pre-Trial to Plea/Trial
Plea/Trial to Termination

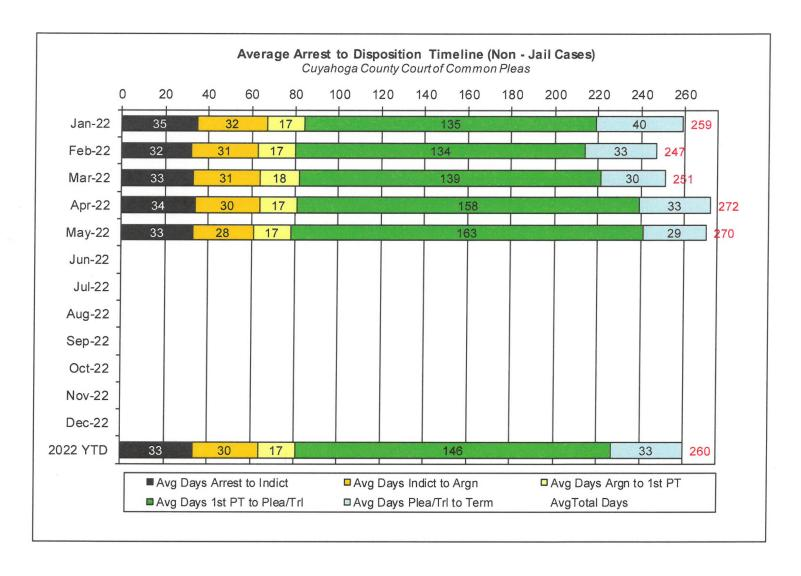
Due to the fact that each case may or may not have all of the stage date elements, a method to arrive at stage averages was applied. For a case to be included in the average for a stage there would need to be both dates for the given stage. A case would be included in the Arrest to Indictment stage if both arrest date and indictment date were available. This method was applied to each of the five stages. Next we calculated the total number of cases that met the date criteria for each of the ranges and also the total number of days between each date. To arrive at an average, the total number of days for each case in each range was calculated and divided by the total number of cases that met the date criteria. If a case had a time period or periods where the defendant was capiased or referred to the Psych Clinic, that amount of time was subtracted from the appropriate range. For re-indicted cases, the original arrest date is used.

The following three charts are for Jail, Non-Jail and combined Jail and Non-Jail cases. Jail and Non-Jail cases are defined by the posting of bond prior to plea or trial.

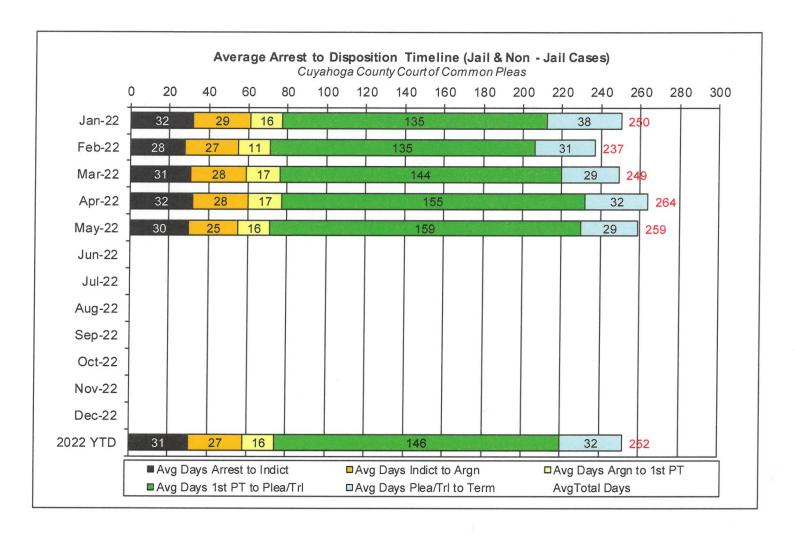
Average Arrest to Disposition Timeline (Jail Cases)



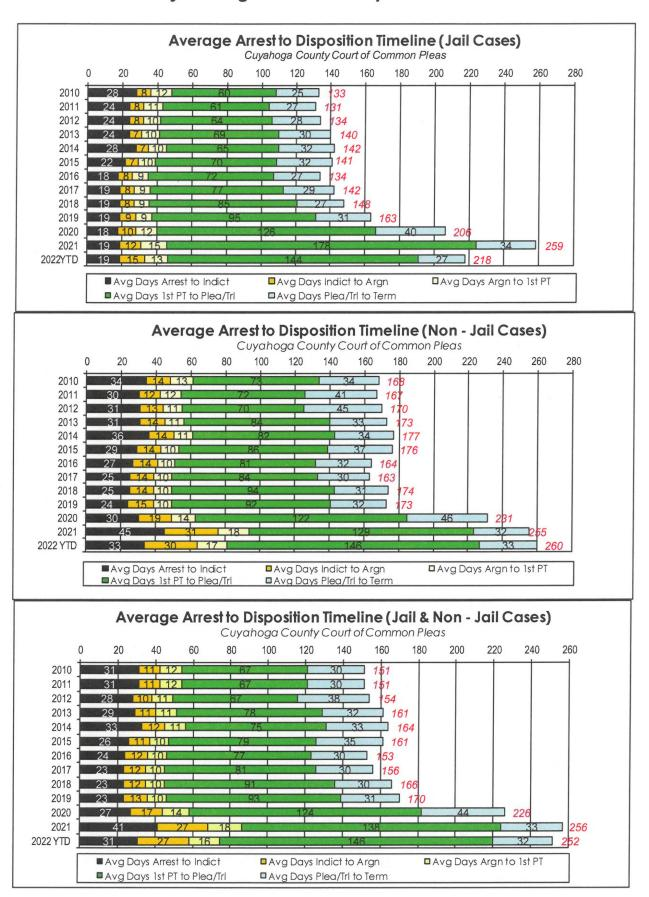
Average Arrest to Disposition Timeline (Non-Jail Cases)



Average Arrest to Disposition Timeline (Jail and Non-Jail Cases)

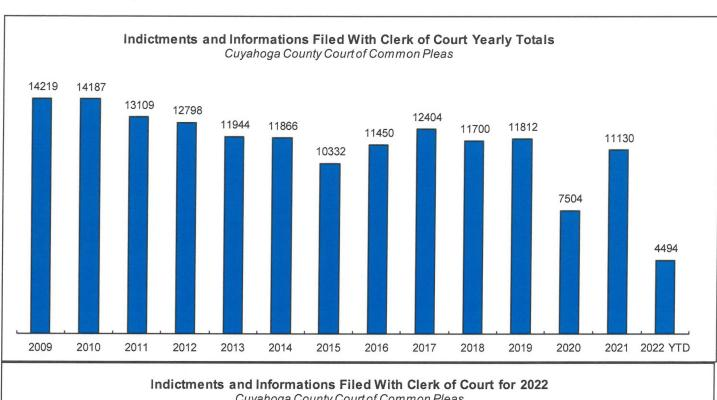


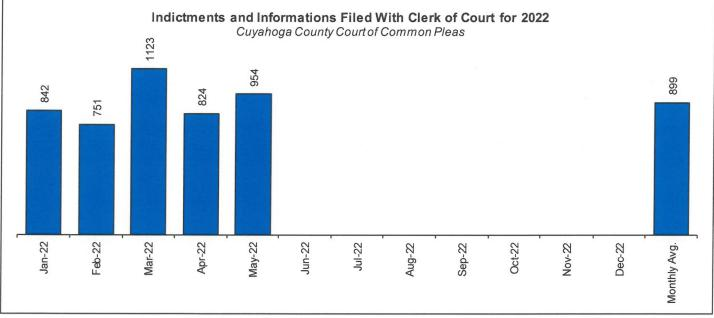
Yearly Average Arrest to Disposition Timeline



Indictments and Informations Filed With the Clerk of Courts

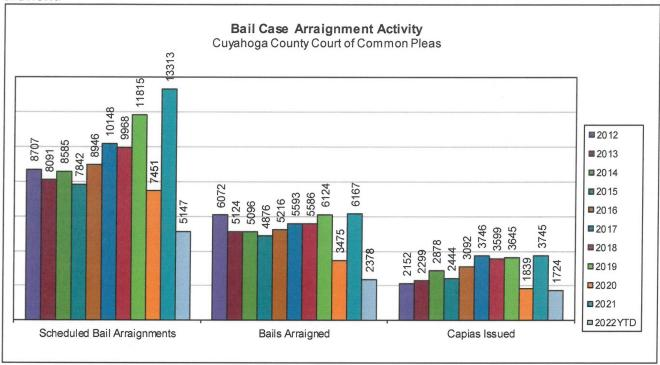
The following charts are reflective of Indictments and Informations filed with the Criminal Clerk of Courts from 2009. The source for this information was the Criminal Clerk's Office.

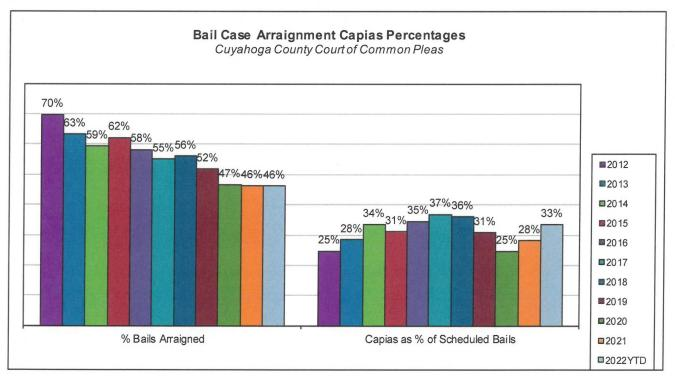




Bail Case Arraignment Activity

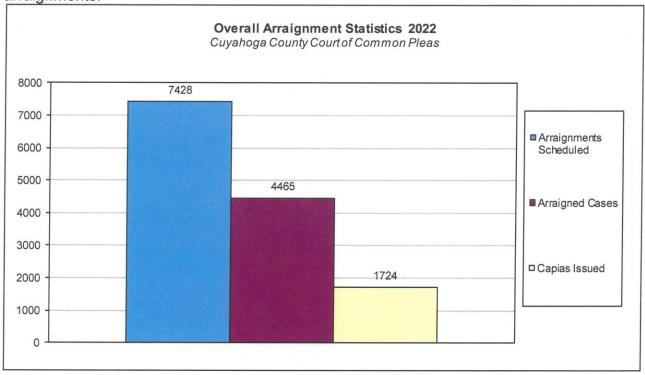
The following charts are reflective of arraignment activity where the defendant was not incarcerated at the time of arraignment. The source for this information was the Criminal Records Department.

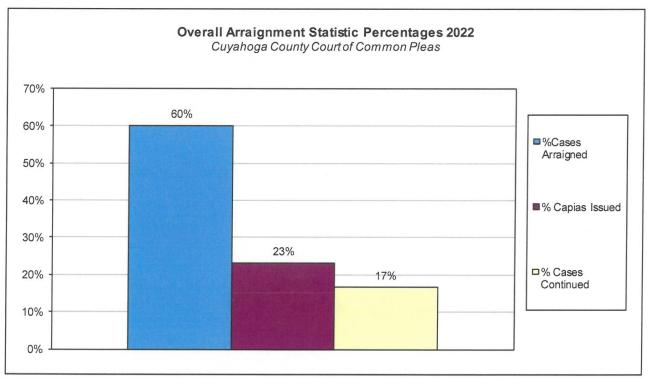




Overall Arraignment Statistics

The arraignment statistics were provided by the Criminal Records Department. They are provided to give a representation of arraignment activity in the Court in 2022. These statistics include jail and non – jail arraignments.



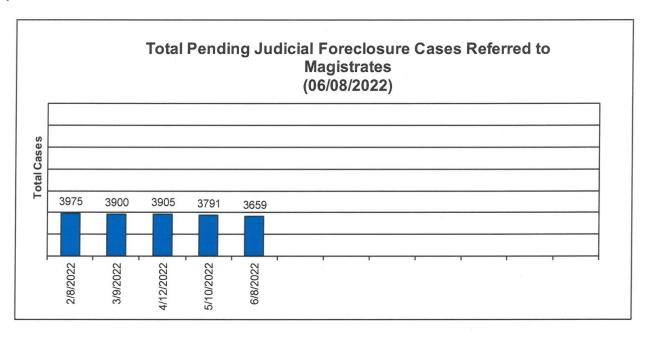


Judicial Foreclosure Statistics

¹ For clarification purposes, Foreclosure cases in this report are identified as Judicial Foreclosure filings (filing codes 1460 (Foreclosure Marsh. Of Lien), 1465(Tax Lien), 1466 (Tax Certificate), 1470 (Quiet Title), and 1480 (Partition)). These cases are different from Board of Revision Foreclosures, which are not reported here.

Total Pending Judicial Foreclosure Cases Referred to Magistrates

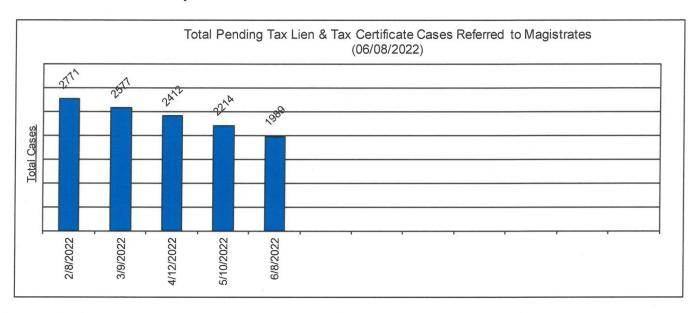
The following chart is a display of the total number of pending Judicial Foreclosure cases referred to the Magistrates on specific dates. The table below shows the number of these cases pending from each year since 2012.



	As of:	2/8/2022	3/9/2022	4/12/2022	5/10/2022	6/8/2022				
Year										
2008						1				
2012		1	1	2	1	1				
2013		1	1	1	1	1				
2014		4	4	4	4	3				
2015		4	4	4	4	4				
2016		5	8	7	7	8				
2017		11	10	10	11	8				
2018		27	27	23	19	18				
2019		214	192	177	143	126				
2020		453	363	315	231	192				
2021		2902	2593	2272	1935	1649				
2022		353	697	1090	1435	1649				
Total		3975	3900	3905	3791	3659				

Total Pending Tax Lien & Certificate Cases Referred to Magistrates

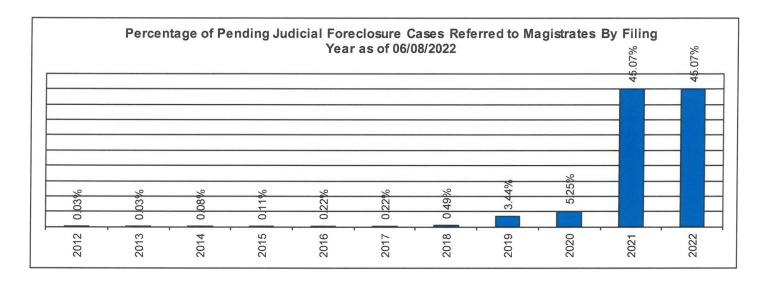
The following chart is a display of the number of pending tax Judicial Foreclosure cases referred to the Magistrates on specific dates. The table below shows the number of pending tax Judicial Foreclosure cases in each year since 2010.



	As of:	2/8/2022	3/9/2022	4/12/2022	5/10/2022	6/8/2022				
Year										
2008						1				
2010		1	1	1	1	1				
2012		1	1	2	1	1				
2013		1	1	1	1	1				
2014		2	2	2	2	1				
2015		4	4	4	4	4				
2016		2	3	3	3	4				
2017		1	1	1	2	2				
2018		4	5	4	4	4				
2019		43	39	37	27	20				
2020		291	227	192	135	104				
2021		2240	2022	1793	1534	1317				
2022		181	271	372	500	530				
Total		2771	2577	2412	2214	1989				

Percentage of Pending Judicial Foreclosure Cases By Filing Year

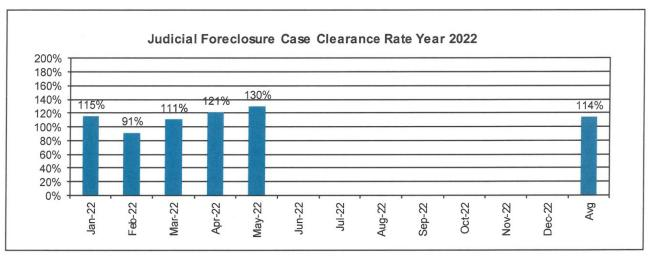
The following chart is a representation of the total number of pending Judicial Foreclosure cases by filing year expressed as a percentage on a specific date. The table below is the supporting data for this chart.

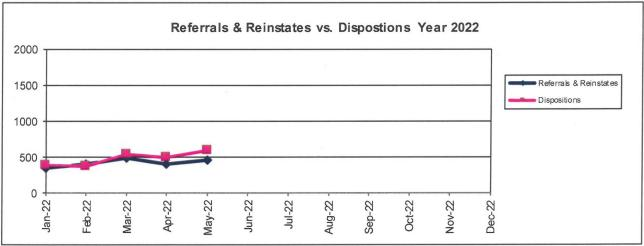


	As of:	6/8/2022	% of Total
Year			
2012		1	0.03%
2013		1	0.03%
2014		3	0.08%
2015		4	0.11%
2016		8	0.22%
2017		8	0.22%
2018		18	0.49%
2019		126	3.44%
2020		192	5.25%
2021		1649	45.07%
2022		1649	45.07%
Total		3659	100.00%

Judicial Foreclosure Clearance Rate Year 2022

The Clearance Rate is the number of outgoing cases as a percentage of the number of incoming cases. Clearance rate measures whether the court is keeping up with its incoming caseload. If cases are not disposed in a timely manner, a backlog of cases awaiting disposition will grow. A Clearance Rate of 100% indicates that at least as many cases as have been filed, reopened, or reactivated in a period have been disposed.

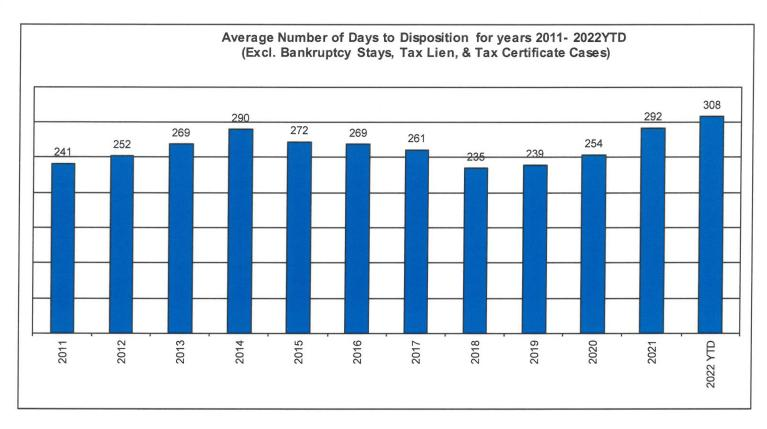


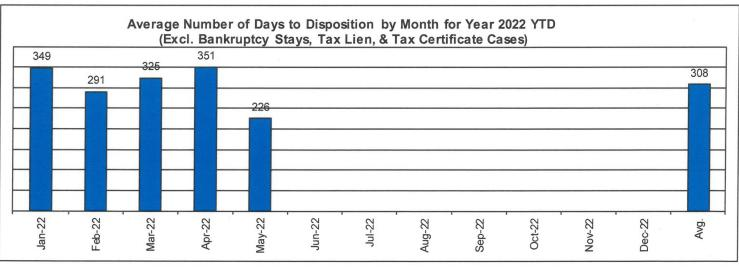


	Referrals &		Clearance
	Reinstates	Dispositions	Rate
Jan-22	343	395	115%
Feb-22	408	373	91%
Mar-22	487	539	111%
Apr-22	410	496	121%
May-22	461	598	130%
Jun-22			
Jul-22			
Aug-22			
Sep-22			
Oct-22			
Nov-22			
Dec-22			
Avg	422	480	114%
Total	2109	2401	

Avg. Number of Days to Disp. (Excl. Bank. Stays & Tax Lien & Tax Cert.)

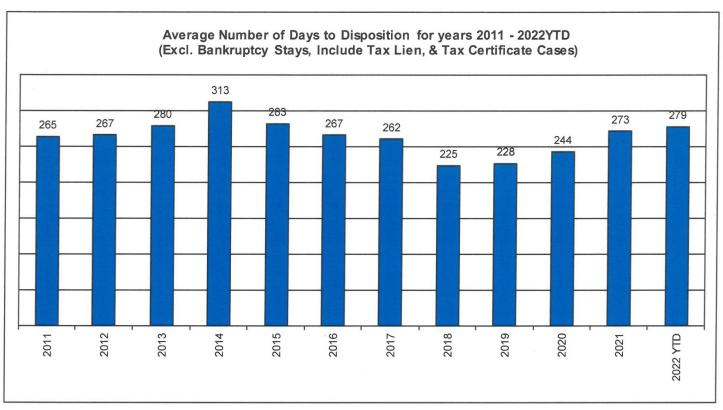
The average number of days to disposition is the number of days from filing to a final disposition entry being filed with the Clerk of Court. The data sample is based on all judicial foreclosure cases terminated by decree or dismissal (cases terminated by bankruptcy are not included) in a month. Each case is examined to determine the number of days between filing and termination with the periods that a case may have been in bankruptcy subtracted. Adding the total days of all of the cases minus bankruptcy periods and dividing by the total number of cases calculates the average. In the following chart, tax judicial foreclosure cases are excluded.

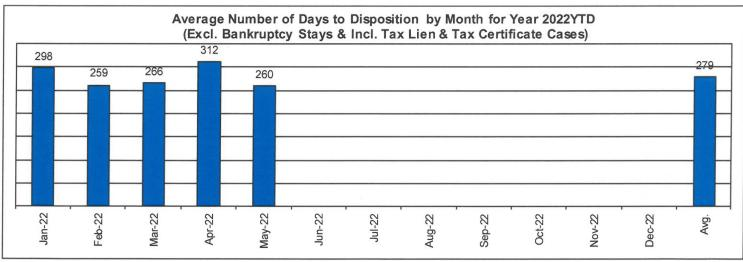




Avg. Number of Days to Disp. (Excl. Bank. Stays & Incl. Tax Lien & Tax Cert.)

The average number of days to disposition is the number of days from filing to a final disposition entry being filed with the Clerk of Court. The data sample is based on all Judicial Foreclosure cases terminated by decree or dismissal (cases terminated by bankruptcy are not included) in a month. Each case is examined to determine the number of days between filing and termination with the periods that a case may have been in bankruptcy subtracted. Adding the total days of all of the cases minus bankruptcy periods and dividing by the total number of cases calculates the average. In the following chart, all types of Judicial Foreclosure cases are included.

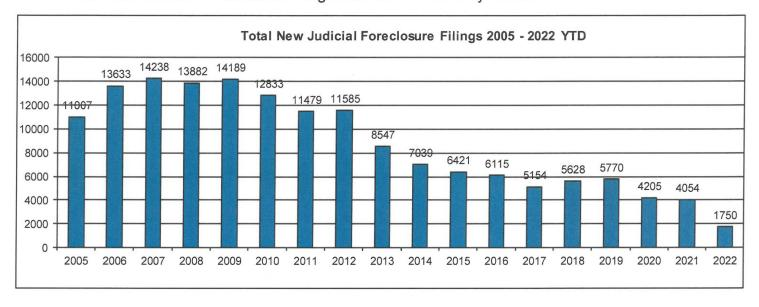




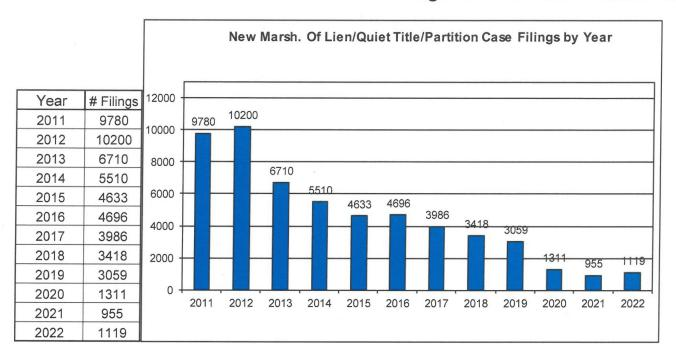
Total New Judicial Foreclosure Filings

The following charts are provided as a historical view of new judicial foreclosure filings.

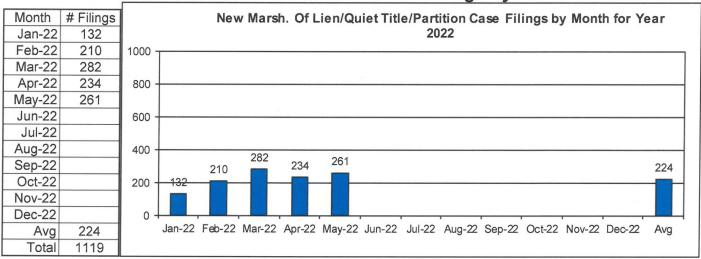
- 1. Total New Judicial Foreclosure Filings from 2005 2022 by year
- 2. Total New Marsh of Lien/Quiet Title/Partition Filings from 2011 2022 by month
- 3. Total New Tax Lien & Tax Certificate Filings for 2011 2022 by month
- 4. Total New Judicial Foreclosure Filings from 2011 2022 by month



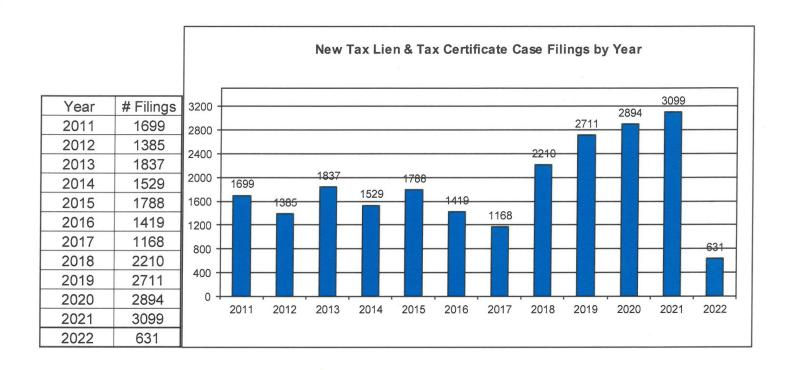
New Marsh of Lien/Quiet Title/Partition Case Filings for Years 2011 - 2022 YTD



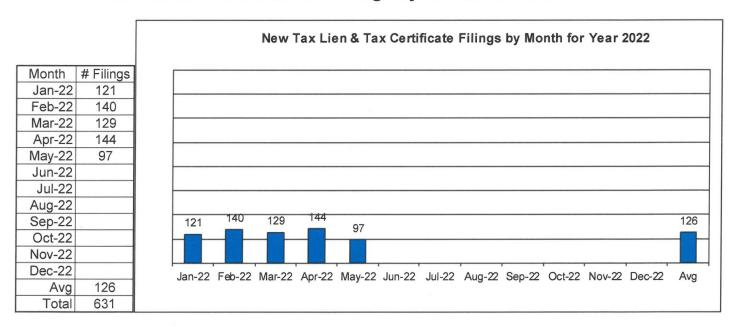
New Marsh of Lien/Quiet Title/Partition Case Filings by month for 2022 YTD



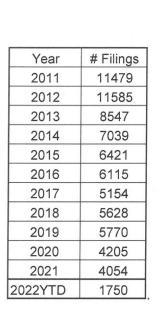
New Tax Lien & Certificate Filings for Years 2011 – 2022 YTD

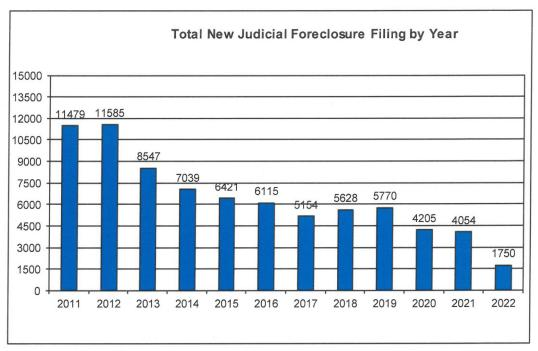


New Tax Lien & Certificate Filings by Month for Year 2022 YTD

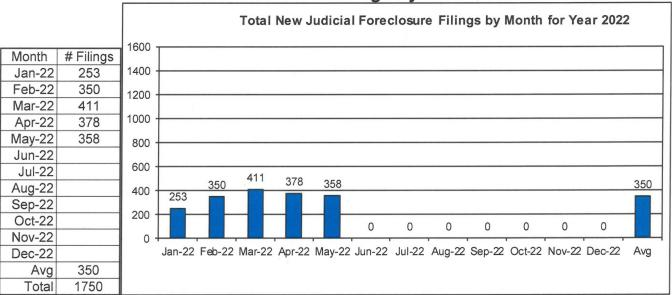


Total New Judicial Foreclosure Filings Years 2011 - 2022 YTD





Total New Judicial Foreclosure Filings by Month for Year 2022 YTD



Magistrate's Monthly Reports

The Magistrates' Monthly Report consists of 5 reports. Below is a description of each.

Magistrate's Monthly Supplemental Journal Entry Report (R415)

Retrieves total number of supplemental entries and Decrees of Confirmation of Sheriff's sale created during a specific period. A supplemental entry is any journal created by a magistrate, which does not close out a case. For example, any magistrate's order (MG) setting a hearing, any journal entry (JE) ruling on a motion, journals confirming Sheriff's sales, etc.).

Magistrate's Full Disposition Count by Magistrate Report (R413)

Retrieves total number of cases disposed of during a specific period. The dispositions are grouped by Magistrate and then broken down by the type of disposition (i. e. Default, Dismissed with Prejudice, Dismissed without Prejudice, etc.) This report can be printed three different ways. Including tax cases (Full Dispositions), excluding tax cases (Non-Tax Dispositions), and Tax cases only (Tax Dispositions).

Magistrate's Monthly Cases Referred/Reinstated Report (R418)

Retrieves newly filed cases referred to the Magistrates Dept. and cases previously disposed by the Magistrates Dept. that are reinstated and re-referred to the magistrates. The cases are separated by Tax (filing code 1465; Tax Judicial Foreclosure & 1466; Tax Certificate Judicial Foreclosure) and Non-Tax (1460; Judicial Foreclosure Marsh. Of Lien, 1480; Partition, 1470; Quiet Title, misc. (i. e. 1391; Contract Other, etc.).

Magistrate's Monthly Hearing Totals Report (R3146)

Retrieves total number of hearings held during one month. The hearings are grouped by Magistrate and then broken down by what type hearing was held (i. e. Default, Pretrial, etc.).

Magistrate's Monthly Case Load Report (R3147)

Retrieves individual caseload totals for individual magistrates during a specific period. The cases are grouped by magistrate and then broken down by case type (i. e. tax judicial foreclosure, tax certificate judicial foreclosure and non-tax judicial foreclosure).

DATE: 06/08/2022 TIME: 8:38 AM OFFICE OF THE MAGISTRATES
MAGISTRATE'S MONTHLY SUPPLEMENTALS BY CASE
REPORTING PERIOD: MAY 2022

PAGE: 1 CMSR415D

SUPPLEMENTALS		
AUGUSTYN		208
BUCHA		338
DAY		343
DYKE		163
GOZELANCZYK		240
HEGYES		247
JACKSON		171
JACKSON		176
KLEIN		195
LUCAS		336
LUNSFORD		299
UNACCOUNTED	FOR	0
	TOTAL	2716
CONFIRMATIONS		
	TOTAL	0

OFFICE OF THE MAGISTRATES

Full Disposition Count by Magistrate REPORTING PERIOD: FROM 05/01/2022 TO 05/31/2022

Decrees Defaults Other Court Trial Dismissals Bankruptcy

Ref. Vacated

Grand Total

7

0

598

PAGE: 1 CMSR413

MagID	Dispose Type	Tax Cert.	Tax Treas.	Total
KCA MAG'S T	Bank Def Dism Ref. Vacate Court Trial Other	0 3 0 0 0 0 0 3	0 1 1 0 0 11 13	0 13 13 0 2 14 42
SMB	Bank Def Dism Ref. Vacate Court Trial Other	0 3 2 0 0 0 0 5	0 0 3 0 0 38 41	0 6 12 0 3 39 60
CD MAG'S T	Bank Def Dism Ref. Vacate Court Trial Other	0 0 2 0 0 0 0	0 0 7 0 0 29 36	1 8 20 0 1 36 <u>66</u>
JTD MAG'S TO	Bank Def Dism Ref. Vacate Court Trial Other	0 0 2 0 0 2 4	0 0 8 0 0 21 29	0 4 17 0 0 25 <u>46</u>
BSG MAG'S TO	Bank Def Dism Ref. Vacate Court Trial Other	0 5 1 0 0 0 0	0 0 5 0 0 17 22	0 8 19 0 1 19 47
DKH	Bank Def Dism Ref. Vacate Court Trial Other	0 0 3 0 0 0 0 3	0 0 5 0 0 15 20	1 6 27 0 0 16 50
ARJ MAG'S TO	Bank Def Dism Ref. Vacate Court Trial Other	0 1 2 0 0 0 0 3	0 0 2 0 0 16 18	0 6 13 0 2 20 41
JLJ	Bank Def Dism	0 1 0	1 0 2	2 10 17

DATE: 06/08/2022

TIME: 8:42 AM

© PROWARE 1997 - 2022

:	F	ľ	5	c
_		•	•	•

OFFICE OF THE MAGISTRATES

Full Disposition Count by Magistrate REPORTING PERIOD: FROM 05/01/2022 TO 05/31/2022

PAGE: 2 CMSR413

DATE: 06/08/2022 TIME: 8:42 AM

MagID	Dispose Type	Tax Cert.	Tax Treas.	Total
	Ref. Vacate	0	0	0
	Court Trial	0	0	0
	Other	0	15	15
MAG'S T	OTAL	1	18	<u>44</u>
MK				
	Bank	0	0	0
	Def	4	0	9
	Dism	2	3	17
	Ref. Vacate	0	0	0
	Court Trial	0	0	4
	Other	0	22	25
MAG'S T	OTAL	6	25	<u>55</u>
PL				
	Bank	0	2	2
	Def	3	0	7
	Dism	2	9	21
	Ref. Vacate	0	0	0
	Court Trial	0	0	7
	Other	0	32	36
MAG'S T	OTAL	5	43	<u>73</u>
GL				
	Bank	0	0	1
	Def	8	0	18
	Dism	3	7	23
	Ref. Vacate	0	0	0
	Court Trial	0	0	2
	Other	1	28	30
MAG'S T		12	35	74

DATE: 06/08/2022 **TIME:** 08:42 AM

OFFICE OF THE MAGISTRATES
MAGISTRATE'S MONTHLY REF/REIN CASES
FROM 05/01/2022 TO 05/31/2022

CMSR418

MAGISTRATE		NEW REFERRALS				REINSTATED			
	Tax Treas.	Tax Cert.	Non-Tax	Total	Tax Treas.	Tax Cert.	Non-Tax	Total	
AUGUSTYN/KEVIN/C	5	5	22	32	0	0	0	0	
BUCHA/STEPHEN/M	6	4	38	48	0	0	1	1	
DAY/CHRISTOPHER/	8	4	31	43	0	0	0	0	
DYKE/JOHN/T	7	4	30	41	0	0	0	0	
GOZELANCZYK/BRIAN/S	12	8	23	43	0	0	0	0	
HEGYES/DEAN/K	6	5	38	49	1	0	2	3	
JACKSON/AMY/R	6	3	30	39	1	0	1	2	
JACKSON/JIM/L	7	3	23	33	0	0	0	0	
KLEIN/MONICA/	5	4	29	38	0	0	0	0	
LUCAS/PAUL/	3	4	31	38	2	0	0	2	
LUNSFORD/GINA/	6	3	40	49	0	0	0	0	
TOTAL	71	47	335	453	4	0	4	8	

COMBINED TOTAL

461

DATE: 06/08/2022 TIME: 08:42 AM

OFFICE OF THE MAGISTRATES MAG MONTHLY HEARING TOTALS Reporting Period: May 2022

Monthly Hearing Total

586

PAGE: 1 CMSR3146

AUGUSTYN **Default Hearings** 0 Tax Hearings 0 30 Pretrials TOTAL: 30 **BUCHA** 0 Default Hearings Tax Hearings 3 79 Pretrials TOTAL: 82 DAY Default Hearings 0 Tax Hearings 0 42 Pretrials 42 TOTAL: DYKE Default Hearings 1 Tax Hearings 4 24 Pretrials TOTAL: 29 **GOZELANCZYK** Default Hearings 0 Tax Hearings 0 Pretrials 61 TOTAL: 61 **HEGYES** 0 Default Hearings 0 Tax Hearings Pretrials 40 TOTAL: 40 **JACKSON** Default Hearings 0 Tax Hearings 0 Pretrials 68 TOTAL: 68 **JACKSON** 0 **Default Hearings** Tax Hearings 0 **Pretrials** 74 74 TOTAL: **KLEIN** 0 Default Hearings Tax Hearings 0 Pretrials 54 TOTAL: 54 **LUCAS** Default Hearings 3 Tax Hearings 4

13	10)
U	10	٠

28

Pretrials

OFFICE OF THE MAGISTRATES

DATE: 06/08/2022 MAG MONTHLY HEARING TOTALS TIME: 08:42 AM Reporting Period: May 2022

PAGE: 2 CMSR3146

TOTAL:	35
LUNSFORD	
Default Hearings	0
Tax Hearings	0
Pretrials	71
TOTAL:	71

© PROWARE 1997 - 2022

DATE: 06/08/2022 TIME: 8:43 AM Office of the Magistrates Magistrate's Monthly Case Load MONTH: MAY 2022 PAGE: 1 CMSR3147

Magistrate Name	Non Tax Total	Tax Cert.	Tax Treas.	Total Tax	Total Cases
AUGUSTYN	90	12	85	97	187
BUCHA	172	20	206	226	398
DAY	134	16	87	103	237
DYKE	117	11	105	116	233
GOZELANCZYK	194	23	191	214	408
HEGYES	216	22	199	221	437
JACKSON	150	19	205	224	374
JACKSON	156	13	205	218	374
KLEIN	158	29	166	195	353
LUCAS	159	20	186	206	365
LUNSFORD	153	25	195	220	373
WEISS	0	0	1	1	1
N	Non Tax Total: 1699	Cert.Tax Total: 210 Ta	x Treas. Total: 1831 Tot:	al Tax: 2041 Tot	tal Cases: 3740

Report CMSR1062 - Judicial Foreclosure Statistics by Judge

Report CMSR1062 provides a list of judicial foreclosure case activity for each Judge. The report identifies how many cases were pending at the beginning of the period. The new cases filed and cases that were transferred in or reactivated are added to the number pending at the beginning of the period. It then shows the type and number of terminations for the period. The total terminations are subtracted from the total pending which provides the pending at the end of the period.

DATE: 06/08/2022 TIME: 08:35 AM Foreclosure Statistics by Judge Reporting Period: May 2022

PAGE: 1 CMSR1062

Judge									
AMBROSE, DICK Pending at Beg of Period		New Cases Filed	Cases Tra	nsferred In / Reactiv	ated	Total			
Terminations 1		0		0		1			
Bankruptcy 0	Default 0	RefVacated 0	Court Trial 0	Dismiss 0	Other 0	Total 0			
				Total Pending at E	End of Period	1			
BELL, RICHARD A Pending at Beg of Period 107		New Cases Filed	Cases Tra	Total 118					
Terminations Bankruptcy 1	Default 1	RefVacated 0	Court Trial 0	Dismiss 5	Other 6	Total 13			
				Total Pending at End of Period					
CALABRESE, DEENA R Pending at Beg of Period 148 Terminations		New Cases Filed	Cases Trai	Cases Transferred In / Reactivated					
Bankruptcy 0	Default 2	RefVacated 0	Court Trial 0	Dismiss 8	Other 11	Total 21			
				Total Pending at E	nd of Period	139			
CALLAHAN, KENNETH R Pending at Beg of Period 107		New Cases Filed	Cases Trai	Cases Transferred In / Reactivated 0					
Terminations Bankruptcy 0	Default 1	RefVacated 0	Court Trial Dismiss Other 0 9 5			Total 15			
				Total Pending at E	nd of Period	101			
CLANCY, MAUREEN Pending at Beg of Period 103		New Cases Filed	Cases Tran	nsferred In / Reactive	erred In / Reactivated To 0 1				
Terminations Bankruptcy 0	Default 3	RefVacated 0	Court Trial	Dismiss 4	Other 6	Total 13			
				Total Pending at E	nd of Period	105			
COLLIER-WILLIAMS, CASSANDRA Pending at Beg of Period 89		New Cases Filed	Cases Tran	nsferred In / Reactive 0	ited	Total 98			
Terminations Bankruptcy 0	Default 2	RefVacated 0	Court Trial	Dismiss 1	Other 8	Total 11			
				Total Pending at E	nd of Period	87			
CORRIGAN, BRIAN J Pending at Beg of Period 124		New Cases Filed	Cases Tran	Transferred In / Reactivated					
Terminations Bankruptcy 1	Default 6	RefVacated 0	Court Trial	Dismiss 8	Other 8	Total 23			
				Total Pending at En	. 4 - C D 4	113			

CORRIGAN, PETER J

DATE: 06/08/2022 TIME: 08:35 AM Foreclosure Statistics by Judge Reporting Period: May 2022

PAGE: 2 CMSR1062

Judge 							
	g at Beg of Period 67		New Cases Filed 6	Cases Tra	nsferred In / Reactiv 0	vated	Total 73
Terminations	Bankruptcy 0	Default 1	RefVacated 0	Court Trial 0	Dismiss 4	Other 7	Total 12
					Total Pending at 1	End of Period	61
	g at Beg of Period 89		New Cases Filed 6	Cases Tra	nsferred In / Reactiv 0	vated	Total 95
Terminations	Bankruptcy 1	Default 3	RefVacated 0	Court Trial	Dismiss 4	Other 7	Total 15
					Total Pending at I	End of Period	80
GALL, STEVEN E Pending at Beg of Period 117 Terminations			New Cases Filed 9	Cases Tra	rated	Total 126	
Terminations	Bankruptcy 0	Default 3	RefVacated 0	Court Trial 0	Dismiss 6	Other 7	Total 16
			7		Total Pending at I	End of Period	110
GALLAGHER, HOLLIE L Pending at Beg of Period 68			New Cases Filed	Cases Trai	rated	Total 77	
Terminations Bankru	Bankruptcy 0	Default 2	RefVacated 0	Court Trial 0	Dismiss 5	Other 7	Total 14
					Total Pending at E	End of Period	63
	ANN at Beg of Period 147	1	New Cases Filed	Cases Tran	Total 158		
Terminations	Bankruptcy 0	Default 4	RefVacated 0	Court Trial 0	Dismiss 4	Other 4	Total 12
					Total Pending at E	End of Period	146
	ON M at Beg of Period 189		New Cases Filed	Cases Tran	nsferred In / Reactive 3	ated	Total 203
Terminations	Bankruptcy 0	Default 4	RefVacated 0	Court Trial	Dismiss 7	Other 25	Total 36
					Total Pending at E	and of Period	167
	at Beg of Period 135		New Cases Filed	Cases Tran	Total 147		
Terminations	Bankruptcy 1	Default 4	RefVacated 0	Court Trial	Dismiss 4	Other 3	Total 12
					Total Pending at E	and of Period	135

DATE: 06/08/2022 TIME: 08:35 AM Foreclosure Statistics by Judge Reporting Period: May 2022

PAGE: 3 CMSR1062

Judge								
	g at Beg of Period 125		New Cases Filed 13	Cases Tra	nsferred In / Reactiv 0	vated	Total 138	
Terminations	Bankruptcy 0	Default 2	RefVacated 0	Court Trial 0	Dismiss 6	Other 12	Total 20	
					Total Pending at 1	End of Period	118	
	g at Beg of Period 112		New Cases Filed	Cases Trai	nsferred In / Reactiv	rated	Total 122	
Terminations	Bankruptcy 0	Default 1	RefVacated 0	Court Trial 0	Dismiss 3	Other 7	Total 11	
12					End of Period	111		
KILBANE, ASHLEY Pendinş Terminations	g at Beg of Period 104		New Cases Filed 14					
Terminations	Bankruptcy 0	Default 2	RefVacated 0	Court Trial 0	Dismiss 7	Other 4	Total 13	
					Total Pending at E	End of Period	106	
MAJER, MARK R Pending at Beg of Period 81			New Cases Filed 8	Cases Trar	ated	Total 89		
Terminations	Bankruptcy 1	Default 2	RefVacated 0	Court Trial 0	Dismiss 8	Other 11	Total 22	
					Total Pending at E	and of Period	67	
	g at Beg of Period 132		New Cases Filed	Cases Tran	Cases Transferred In / Reactivated 2			
Terminations	Bankruptcy 0	Default 1	RefVacated 0	Court Trial	Dismiss 5	Other 7	Total 13	
					Total Pending at E	and of Period	136	
	THY g at Beg of Period 111		New Cases Filed	Cases Tran	sferred In / Reactive	ated	Total 122	
Terminations	Bankruptcy 0	Default 9	RefVacated 0	Court Trial 0	Dismiss 8	Other 6	Total 23	
					Total Pending at E	nd of Period	99	
MCDONNELL, NANCY R Pending at Beg of Period 4]	New Cases Filed	Cases Tran	sferred In / Reactive	nted	Total 4	
Terminations	Bankruptcy 0	Default 0	RefVacated 0	Court Trial	Dismiss 0	Other 0	Total 0	
					Total Pending at E	nd of Period	4	

MCGINTY, WILLIAM T

DATE: 06/08/2022 TIME: 08:35 AM Foreclosure Statistics by Judge Reporting Period: May 2022

PAGE: 4 CMSR1062

Judge							
Pending at Beg of Period 127		New Cases Filed 5	Cases Tra	nsferred In / Reactiv	rated	Total 132	
Terminations Bankruptcy 0	Default 7	RefVacated 0	Court Trial 0	Dismiss 5	Other 13	Total 25	
				Total Pending at I	End of Period	107	
MIDAY, SHERRIE Pending at Beg of Period 128		New Cases Filed 8	Cases Tra	nsferred In / Reactiv	rated	Total 137	
Terminations Bankruptcy 0	Default 3	RefVacated 0	Court Trial 0	Dismiss 6	Other 6	Total 15	
				Total Pending at I	End of Period	122	
O'DONNELL, JOHN P Pending at Beg of Period 81 Terminations		New Cases Filed	Cases Trai	ated	Total 94		
Bankruptcy 0	Default 3	RefVacated 0	Court Trial 0	Dismiss 5	Other 12	Total 20	
				Total Pending at E	End of Period	74	
RUSSO, JOHN J Pending at Beg of Period 96		New Cases Filed	Cases Trai	nsferred In / Reactiv	ated	Total 108	
Terminations Bankruptcy 0	Default 1	RefVacated 0	Court Trial 0	Dismiss 3	Other 7	Total	
				Total Pending at E	and of Period	97	
RUSSO, MICHAEL J Pending at Beg of Period 100		New Cases Filed	Cases Trai	Cases Transferred In / Reactivated			
Terminations Bankruptcy 0	Default 5	RefVacated 0	Court Trial	Dismiss 5	Other 3	Total 14	
				Total Pending at E	and of Period	94	
RUSSO, NANCY MARGARET Pending at Beg of Period 57		New Cases Filed 20	Cases Tran	nsferred In / Reactive	ated	Total 77	
Terminations Bankruptcy 0	Default 1	RefVacated 0	Court Trial 0	Dismiss 7	Other 7	Total 15	
				Total Pending at E	and of Period	62	
SAFFOLD, SHIRLEY STRICKLAND Pending at Beg of Period 125		New Cases Filed	Cases Trar	ated	Total 139		
Terminations Bankruptcy 1	Default 4	RefVacated 0	Court Trial	Dismiss 6	Other 5	Total 16	
				Total Pending at E	nd of Period	123	

SANTOLI, ANDREW J.

DATE: 06/08/2022 TIME: 08:35 AM Foreclosure Statistics by Judge

Reporting Period: May 2022

PAGE: 5 CMSR1062

Judge						-		
Pending at Beg of	Period 118		New Cases Filed	Cases Tra	nsferred In / Reactiv 0	rated	Tota 129	
Terminations Bank	ruptcy 0	Default 1	RefVacated 0	Court Trial 0	Dismiss Other 8		Tota	
					Total Pending at I	End of Period	112	
SHAUGHNESSY, MICHAEL P Pending at Beg of l	Period 131		New Cases Filed	Cases Tra	nsferred In / Reactiv	ated	Total 142	
Terminations Bankı	ruptcy 0	Default 5	RefVacated 0	Court Trial 0	Dismiss 3	Other 15	Total	
					End of Period	119		
SHEEHAN, BRENDAN J Pending at Beg of I Terminations	Period 60		New Cases Filed 3	Cases Trai	Cases Transferred In / Reactivated 0			
	ruptcy 0	Default 4	RefVacated 0	Court Trial 0	Dismiss 3	Other 1	Total 8	
					Total Pending at E	and of Period	55	
UTULA, JOHN D Pending at Beg of I Terminations	Period 111		New Cases Filed	Cases Transferred In / Reactivated 0		ated	Total 124	
Terminations Bankr	uptcy 0	Default 1	RefVacated 0	Court Trial 0	Dismiss 4	Other 7	Total 12	
					Total Pending at E	nd of Period	112	
SUTULA, KATHLEEN ANN Pending at Beg of F	Period 89		New Cases Filed	Cases Tran	Cases Transferred In / Reactivated			
Terminations Bankr	uptcy 0	Default 2	RefVacated 0	Court Trial	Dismiss 4	Other 8	Total 14	
					Total Pending at E	nd of Period	86	
SYNENBERG, JOAN Pending at Beg of F	Period 120		New Cases Filed 12	Cases Tran	nsferred In / Reactiva 0	ated	Total 132	
Terminations Bankr	uptcy 0	Default 0	RefVacated 0	Court Trial 0	Dismiss 2	Other 8	Total 10	
					Total Pending at E	nd of Period	122	
TURNER, DEBORAH M Pending at Beg of F	Period 115		New Cases Filed	Cases Tran	uted	Total 128		
Terminations Bankr	uptcy 0	Default 0	RefVacated 0	Court Trial	Dismiss 3	Other 7	Total 10	
					Total Pending at E	nd of Period	118	

VODREY, WILLIAM F. B.

DATE: 06/08/2022 TIME: 08:35 AM Foreclosure Statistics by Judge

Reporting Period: May 2022

PAGE: 6 CMSR1062

Judge	-						
	ng at Beg of Period 153	Λ	New Cases Filed	Cases Trar	Total 164		
Terminations	Bankruptcy 1	Default 4	RefVacated 0	Court Trial 0	Dismiss 11	Other 11	Total 27
					Total Pending at E	nd of Period	137

Monthly Summary

MONTHLY SUMMARY May 2022

TRIALS

		AS	ASSIGNED JURY COURT						PENDING							
NAME	PEND	CV	CR	TOT	CV	CR	TOT	CV	CR	TOT	DISP	CV	FR	CR	TOT	-
Richard A. Bell	424	44	30	74	0	1	1	0	0	0	74	208	103	113	424	0
Deena R. Calabrese	453	42	34	76	0	1	1	0	0	0	82	174	139	134	447	+ 6
Kenneth R. Callahan	448	43	30	73	0	2	2	0	0	0	68	215	101	137	453	- 5
Maureen Clancy	390	43	31	74	0	1	1	0	0	0	72	181	105	106	392	- 2
Cassandra Collier-Willia	528	38	36	74	0	0	0	0	0	0	77	230	85	210	525	+ 3
Brian J. Corrigan	692	41	36	77	0	1	1	0	1	1	137	369	110	153	632	+ 60
Peter J. Corrigan	556	39	35	74	0	1	1	0	1	1	109	271	60	190	521	+ 35
Nancy A. Fuerst	463	43	35	78	0	1	1	0	1	1	78	238	80	145	463	0
Steven E. Gall	520	42	39	81	0	0	0	0	0	0	109	211	110	171	492	+ 28
Hollie L. Gallagher	365	44	30	74	0	0	0	0	1	1	78	213	62	86	361	+ 4
Kelly A. Gallagher	481	41	32	73	0	0	0	0	0	0	85	220	146	103	469	+ 12
Shannon M. Gallagher	527	44	23	67	0	1	1	0	0	0	116	214	166	98	478	+ 49
Daniel Gaul	566	42	37	79	0	0	0	0	0	0	77	216	135	217	568	- 2
Emily Hagan	491	41	31	72	0	1	1	0	1	1	80	196	118	169	483	+ 8
Wanda C. Jones	603	43	30	73	1	0	1	2	0	2	91	246	111	228	585	+ 18
Ashley Kilbane	546	41	40	81	0	0	0	1	0	1	90	219	105	213	537	+ 9
Mark R. Majer	508	42	40	82	1	0	1	0	0	0	75	229	66	220	515	- 7
David T. Matia	474	43	30	73	0	0	0	0	1	1	102	195	136	114	445	+ 29
Timothy McCormick	439	42	33	75	0	2	2	0	0	0	83	235	99	97	431	+ 8
William T. McGinty	567	42	34	76	2	0	2	0	2	2	115	254	106	168	528	+ 39
Sherrie Miday	520	41	34	75	0	0	0	0	1	1	64	258	121	152	531	- 11
John P. O'Donnell	423	42	33	75	1	1	2	0	2	2	107	195	73	123	391	+ 32
John J. Russo	389	41	31	72	0	0	0	0	0	0	69	185	96	111	392	- 3
Michael J. Russo	486	39	40	79	0	3	3	0	0	0	102	227	93	143	463	+ 23
Nancy Margaret Russo	227	47	36	83	0	1	1	0	1	1	65	111	62	72	245	- 18
Shirley Strickland Saffold	537	44	37	81	0	0	0	0	0	0	64	237	119	198	554	- 17
Andrew J. Santoli	487	41	29	70	0	0	0	0	1	1	97	240	112	108	460	+ 27
Michael P. Shaughnessy	449	47	46	93	0	0	0	1	0	1	103	196	117	126	439	+ 10
Brendan J. Sheehan	172	23	13	36	0	0	0	0	0	0	32	90	54	32	176	- 4
John D. Sutula	724	42	43	85	0	2	2	0	0	0	95	319	111	284	714	+ 10
Kathleen Ann Sutula	500	41	34	75	0	0	0	1	0	1	67	234	86	188	508	- 8
Joan Synenberg	450	41	30	71	0	1	1	0	0	0	84	233	122	82	437	+ 13
Deborah M. Turner	579	47	38	85	0	0	0	0	1	1	84	259	116	205	580	- 1
William F.B. Vodrey	605	43	39	82	0	1	1	0	0	0	89	239	136	223	598	+ 7
TOTALS	16589	1419	1149	2568	5	21	26	5	14	19	2920	7557	3561	5119	16237	+ 352

Year to Date Summary

SUMMARY FOR THE COURT January - May 2022

TRIALS

		AS	SSIGN	ED	JURY COURT						PENDING					
NAME	PEND	CV	CR	TOT	CV	CR	TOT	CV	CR	TOT	DISP	CV	FR	CR	TOT	+
Richard A. Bell	464	212	162	374	0	4	4	2	0	2	414	208	103	113	424	+ 40
Deena R. Calabrese	470	206	149	355	1	2	3	0	5	5	378	174	139	134	447	+ 23
Kenneth R. Callahan	409	205	142	347	0	5	5	0	0	0	303	215	101	137	453	- 44
Maureen Clancy	444	205	157	362	0	4	4	1	0	1	414	181	105	106	392	+ 52
Cassandra Collier-Willia	556	201	175	376	0	0	0	0	0	0	407	230	85	210	525	+ 31
Brian J. Corrigan	676	201	165	366	0	2	2	3	2	5	410	369	110	153	632	+ 44
Peter J. Corrigan	545	191	172	363	0	1	1	0	1	1	387	271	60	190	521	+ 24
Nancy A. Fuerst	489	197	152	349	0	2	2	0	2	2	375	238	80	145	463	+ 26
Steven E. Gall	560	201	179	380	0	0	0	0	0	0	448	211	110	171	492	+ 68
Hollie L. Gallagher	425	210	118	328	0	1	1	0	1	1	392	213	62	86	361	+ 64
Kelly A. Gallagher	526	198	169	367	0	2	2	1	0	1	424	220	146	103	469	+ 57
Shannon M. Gallagher	606	209	140	349	0	3	3	1	1	2	477	214	166	98	478	+ 128
Daniel Gaul	581	210	184	394	0	4	4	0	1	1	407	216	135	217	568	+ 13
Emily Hagan	487	204	178	382	0	5	5	2	2	4	386	196	118	169	483	+ 4
Wanda C. Jones	617	207	141	348	1	1	2	3	3	6	380	246	111	228	585	+ 32
Ashley Kilbane	590	198	164	362	0	1	1	3	3	6	415	219	105	213	537	+ 53
Mark R. Majer	513	211	178	389	1	2	3	0	0	0	387	229	66	220	515	- 2
David T. Matia	476	206	145	351	0	1	1	1	1	2	382	195	136	114	445	+ 31
Timothy McCormick	456	211	156	367	1	2	3	1	3	4	392	235	99	97	431	+ 25
William T. McGinty	543	198	159	357	2	0	2	0	5	5	372	254	106	168	528	+ 15
Sherrie Miday	594	206	139	345	0	0	0	2	5	7	408	258	121	152	531	+ 63
John P. O'Donnell	451	208	175	383	3	4	7	2	2	4	443	195	73	123	391	+ 60
John J. Russo	401	196	178	374	0	1	1	0	3	3	383	185	96	111	392	+ 9
Michael J. Russo	492	202	168	370	2	4	6	0	0	0	399	227	93	143	463	+ 29
Nancy Margaret Russo	279	218	136	354	0	1	1	0	2	2	388	111	62	72	245	+ 34
Shirley Strickland Saffold	586	208	159	367	0	2	2	2	0	2	399	237	119	198	554	+ 32
Andrew J. Santoli	491	200	147	347	0	0	0	0	1	1	378	240	112	108	460	+ 31
Michael P. Shaughnessy	517	208	158	366	0	0	0	1	2	3	444	196	117	126	439	+ 78
Brendan J. Sheehan	156	103	57	160	1	0	1	0	1	1	140	90	54	32	176	- 20
John D. Sutula	735	205	238	443	0	2	2	1	1	2	464	319	111	284	714	+ 21
Kathleen Ann Sutula	498	211	159	370	0	1	1	1	1	2	360	234	86	188	508	- 10
Joan Synenberg	473	202	145	347	0	2	2	1	0	1	383	233	122	82	437	+ 36
Deborah M. Turner	610	205	200	405	1	1	2	0	1	1	435	259	116	205	580	+ 30
William F.B. Vodrey	628	201	172	373	0	1	1	2	0	2	403	239	136	223	598	+ 30
TOTALS	17344	6854	5416	12270	13	61	74	30	49	79	13377	7557	3561	5119	16237	- 1107

Corrections/Adjustments