

Statistics Report June 2022

Brendan J. Sheehan Administrative and Presiding Judge

TABLE OF CONTENTS

Criminal Statistics

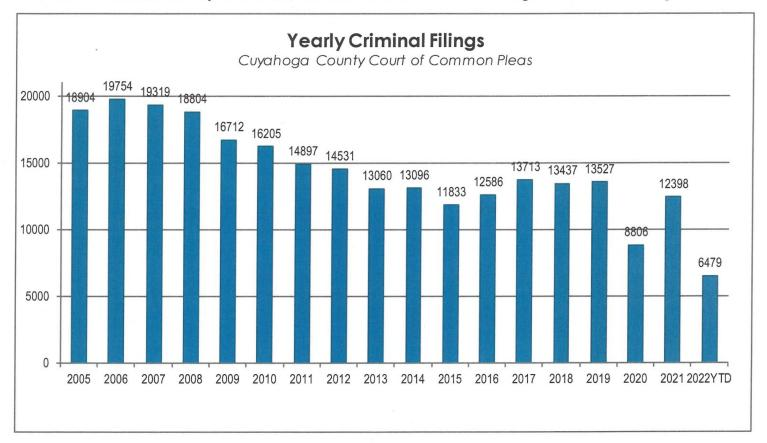
Newly Filed, Re-Activated and Transferred in Cases	4
Yearly Criminal Terminations	5
Pending Criminal Cases End of Period	6
Clearance Rate	7
Arrest to Disposition Timeline	8
Average Arrest to Disposition Timeline (Jail Cases)	9
Average Arrest to Disposition Timeline (Non-Jail Cases)	10
Average Arrest to Disposition Timeline (Jail and Non-Jail Cases)	11
Yearly Average Arrest to Disposition Timeline	12
Indictments and Informations Filed With the Clerk of Courts	13
Bail Case Arraignment Activity	14
Overall Arraignment Statistics	15
Foreclosure Statistics	
Total Pending Judicial Foreclosure Cases Referred to Magistrates	17
Total Pending Tax Lien & Certificate Cases Referred to Magistrates	
Percentage of Pending Judicial Foreclosure Cases By Filing Year	19
Judicial Foreclosure Clearance Rate Year 2022	20
Avg. Number of Days to Disp. (Excl. Bank. Stays & Tax Lien & Tax Cert.)	21
Avg. Number of Days to Disp. (Excl. Bank. Stays & Incl. Tax Lien & Tax Cert.)	22
Total New Judicial Foreclosure Filings	23
New Marsh of Lien/Quiet Title/Partition Case Filings for Years 2011 – 2022 YTD	24
New Marsh of Lien/Quiet Title/Partition Case Filings by month for 2022 YTD	24
New Tax Lien & Certificate Filings for Years 2011 – 2022 YTD	25
New Tax Lien & Certificate Filings by Month for Year 2022 YTD	25
Total New Judicial Foreclosure Filings Years 2011 – 2022 YTD	26
Total New Judicial Foreclosure Filings by Month for Year 2022 YTD	26
Magistrate's Monthly Reports	27
Report CMSR1062 - Judicial Foreclosure Statistics by Judge	35
Monthly Summary	41
Year to Date Summary	43
Corrections/Adjustments	45



Criminal Case Statistics

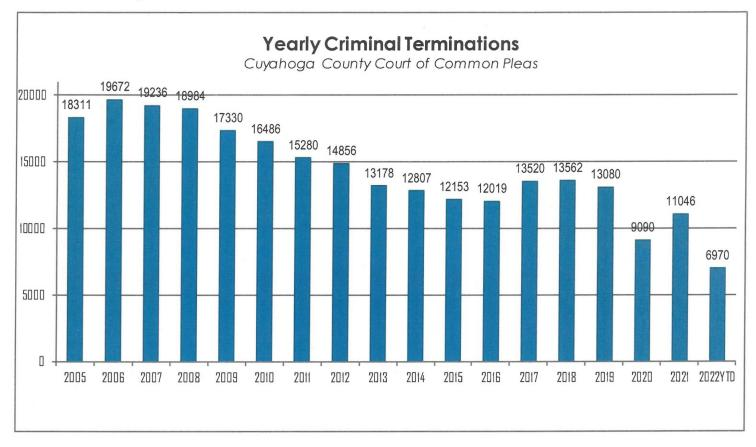
Newly Filed, Re-Activated and Transferred in Cases

The following chart is a representation of all filed cases in Cuyahoga County Court of Common Pleas from 2005 – June 2022. Newly filed cases are defined as having been arraigned and assigned to a Judge. Re-activated cases are defined as cases where a defendant was unavailable for trial and has now become ready to proceed. Transferred cases are defined as cases moved from one judge's docket to another. This could be due to re-assignment to a Mental Health Judge or after additional information indicates that by Court rule, the case should have been assigned to another Judge.



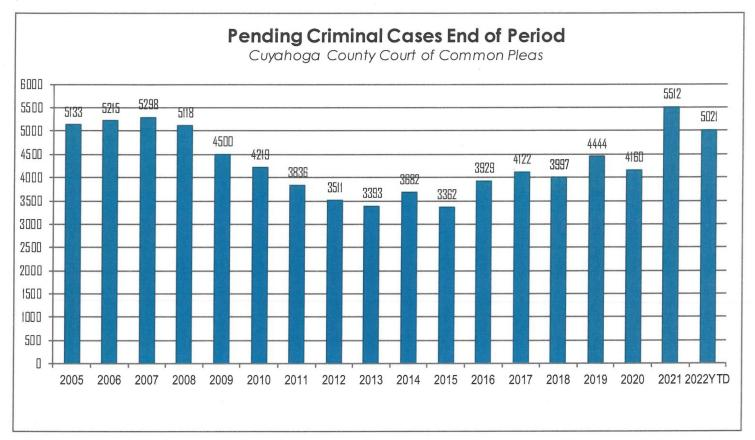
Yearly Criminal Terminations

The following chart represents cases that have been terminated by the court from 2005 – June 2022. These cases have been terminated either by trial; plea, dismissal or a defendant is unavailable for trial or sentencing.



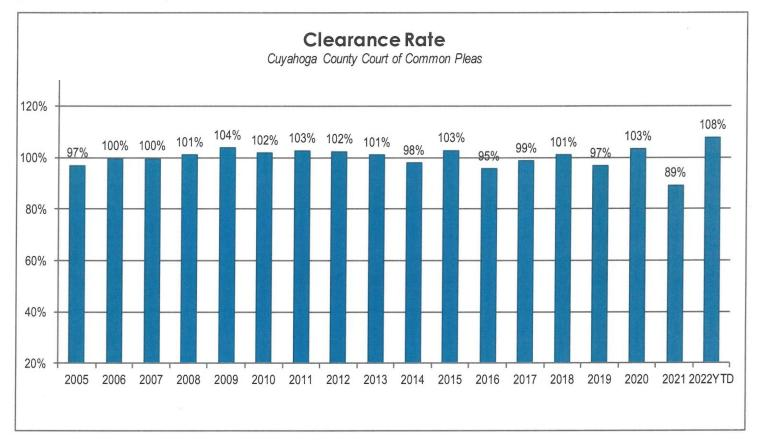
Pending Criminal Cases End of Period

The following chart represents the total number of cases pending at the end of the reporting period from 2005 – June 2022. Pending criminal cases at the end of the period is determined by adding the total number of pending cases at the beginning of the reporting period, and all newly filed, reactivated and transferred in cases. The total number of cases terminated in the period is subtracted from the sum total pending at the beginning of the period to give the value pending at the end of the period.



Clearance Rate

The Clearance Rate is the total number of outgoing cases as a percentage of the number of incoming cases. Clearance rate measures whether the court is keeping up with its incoming caseload. If cases are not disposed in a timely manner, a backlog of cases awaiting disposition will grow. A Clearance Rate of 100% indicates that at least as many cases have been filed, reopened, or reactivated in a period have been disposed.



Arrest to Disposition Timeline

Arrest to disposition timeline is a method to measure how felony cases flow through the Cuyahoga County Criminal Justice System. By capturing how long a case takes to move from stage to stage, we can examine where problems may exist and where potential improvements in case processing can be made.

The source data was extracted from the Cuyahoga County Court of Common Pleas Case Management System. The overall population of sample data was based on cases terminated in a given month excluding cases that have gone through diversion programs. A case is defined as a defendant and all charges involved in a single incident. The period for the extracted data is from June 2022.

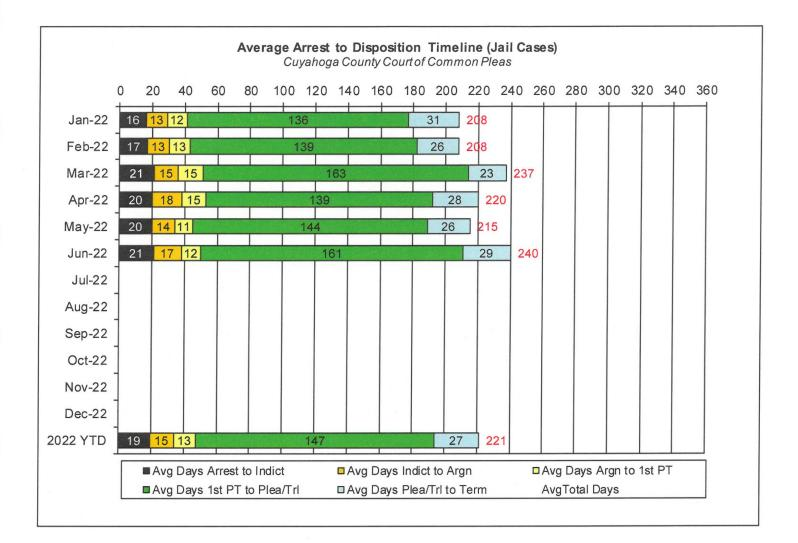
The stages examined were:

Arrest to Indictment Indictment to Arraignment Arraignment to 1st Pre-Trial 1st Pre-Trial to Plea/Trial Plea/Trial to Termination

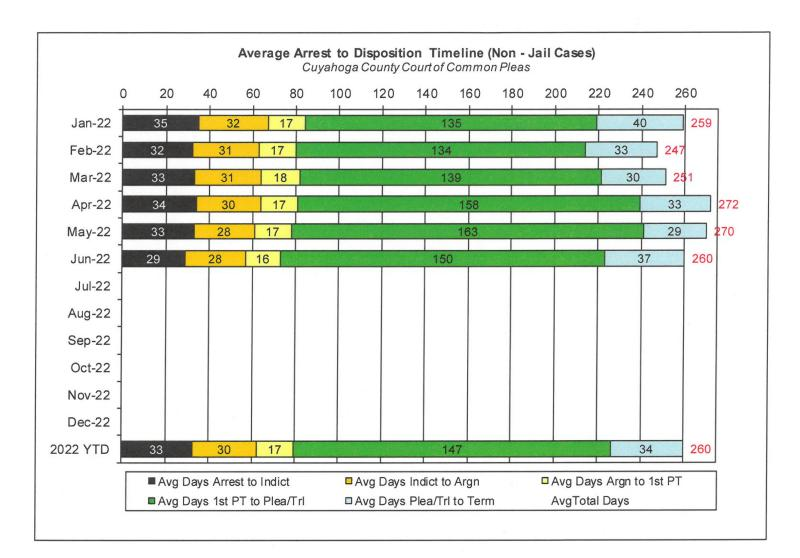
Due to the fact that each case may or may not have all of the stage date elements, a method to arrive at stage averages was applied. For a case to be included in the average for a stage there would need to be both dates for the given stage. A case would be included in the Arrest to Indictment stage if both arrest date and indictment date were available. This method was applied to each of the five stages. Next we calculated the total number of cases that met the date criteria for each of the ranges and also the total number of days between each date. To arrive at an average, the total number of days for each case in each range was calculated and divided by the total number of cases that met the date criteria. If a case had a time period or periods where the defendant was capiased or referred to the Psych Clinic, that amount of time was subtracted from the appropriate range. For re-indicted cases, the original arrest date is used.

The following three charts are for Jail, Non-Jail and combined Jail and Non-Jail cases. Jail and Non-Jail cases are defined by the posting of bond prior to plea or trial.

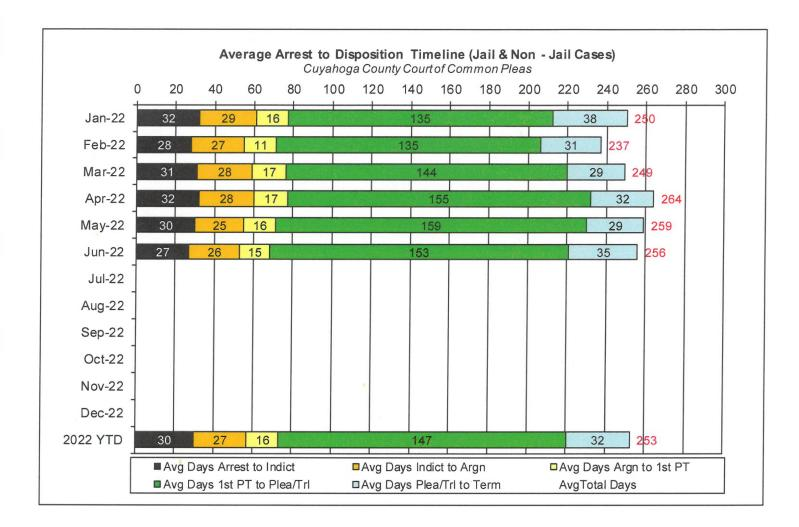
Average Arrest to Disposition Timeline (Jail Cases)

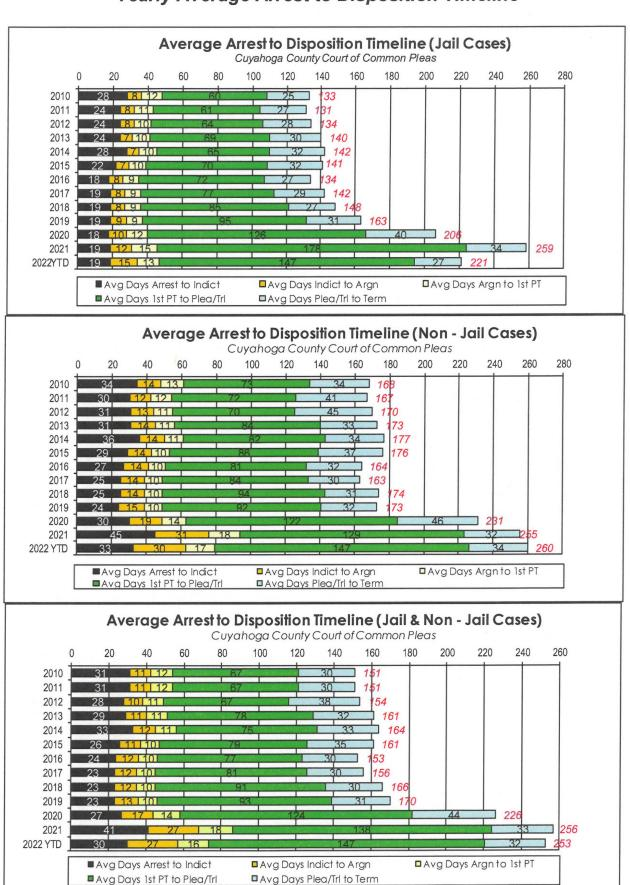


Average Arrest to Disposition Timeline (Non-Jail Cases)



Average Arrest to Disposition Timeline (Jail and Non-Jail Cases)

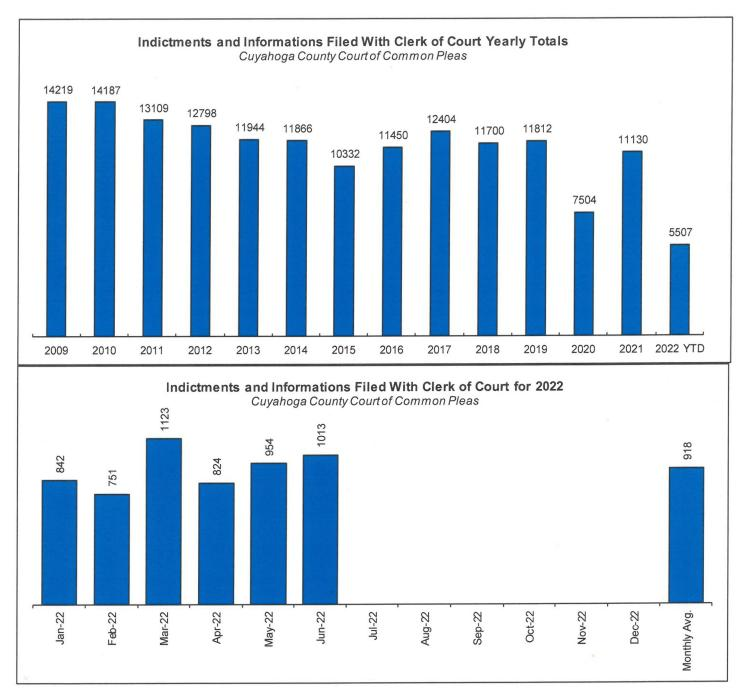




Yearly Average Arrest to Disposition Timeline

Indictments and Informations Filed With the Clerk of Courts

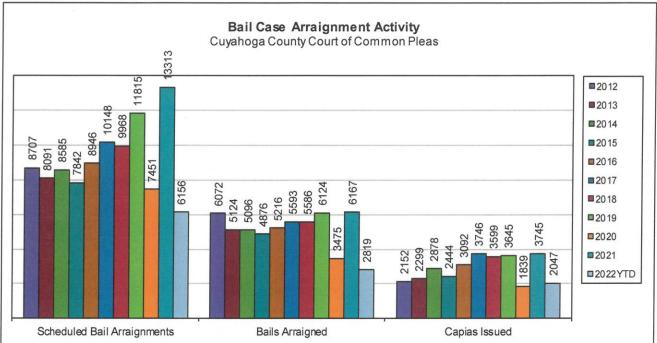
The following charts are reflective of Indictments and Informations filed with the Criminal Clerk of Courts from 2009. The source for this information was the Criminal Clerk's Office.

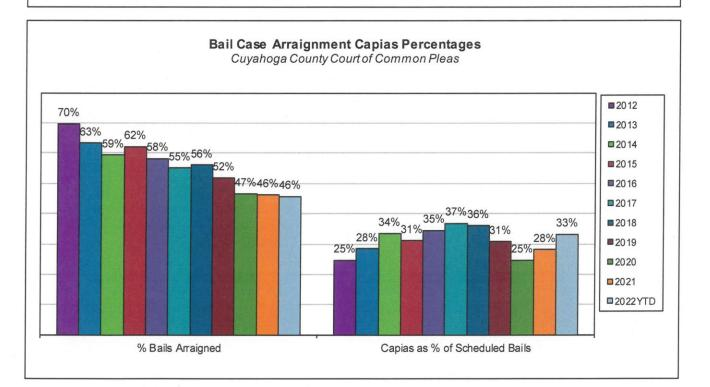




Bail Case Arraignment Activity

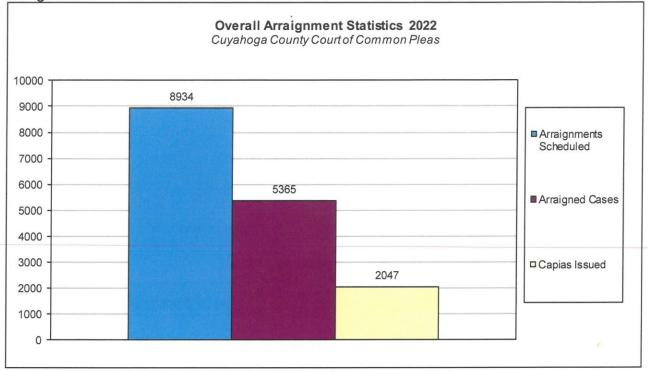
The following charts are reflective of arraignment activity where the defendant was not incarcerated at the time of arraignment. The source for this information was the Criminal Records Department.

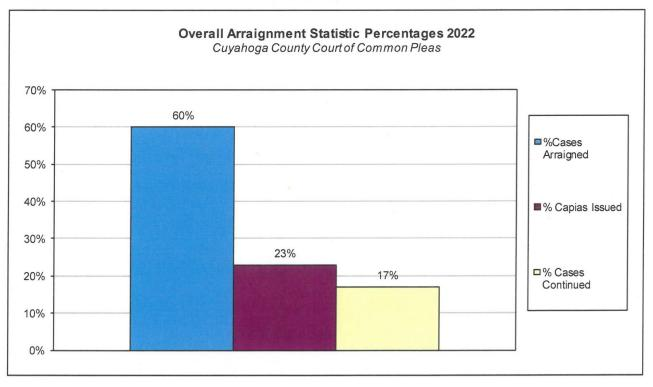




Overall Arraignment Statistics

The arraignment statistics were provided by the Criminal Records Department. They are provided to give a representation of arraignment activity in the Court in 2022. These statistics include jail and non – jail arraignments.





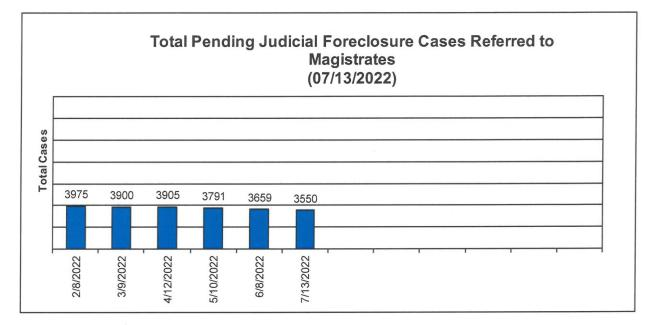


Judicial Foreclosure Statistics

¹ For clarification purposes, Foreclosure cases in this report are identified as Judicial Foreclosure filings (filing codes 1460 (Foreclosure Marsh. Of Lien), 1465(Tax Lien), 1466 (Tax Certificate), 1470 (Quiet Title), and 1480 (Partition)). These cases are different from Board of Revision Foreclosures, which are not reported here.

Total Pending Judicial Foreclosure Cases Referred to Magistrates

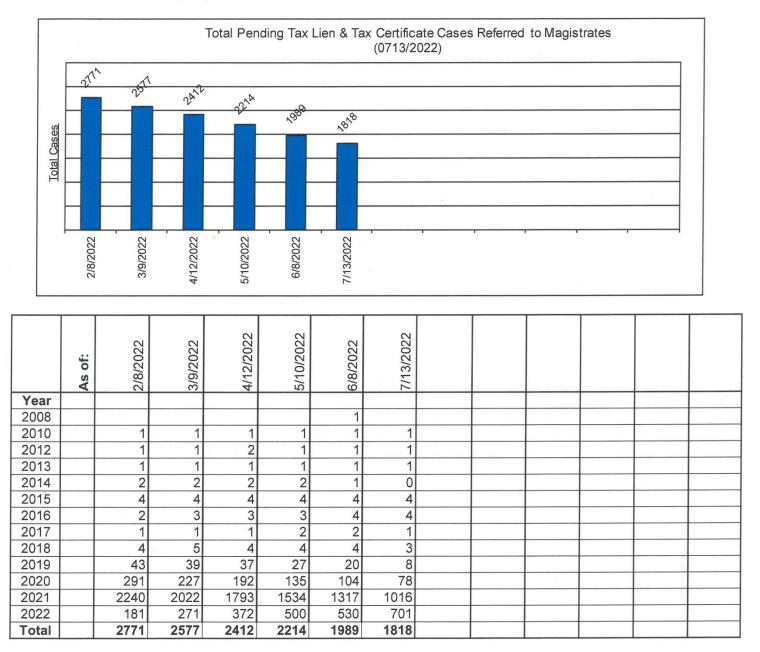
The following chart is a display of the total number of pending Judicial Foreclosure cases referred to the Magistrates on specific dates. The table below shows the number of these cases pending from each year since 2012.



	As of:	2/8/2022	3/9/2022	4/12/2022	5/10/2022	6/8/2022	7/13/2022			
Year										
2008						1				
2012		1	1	2	1	1	1			
2013		1	1	1	1	1	1			
2014		4	4	4	4	3	2			
2015		4	4	4	4	4	4			
2016		5	8	7	7	8	7			
2017		11	10	10	11	8	7			
2018		27	27	23	19	18	18			
2019		214	192	177	143	126	99			
2020		453	363	315	231	192	149			
2021		2902	2593	2272	1935	1649	1289			
2022		353	697	1090	1435	1649	1973			
Total		3975	3900	3905	3791	3659	3550			

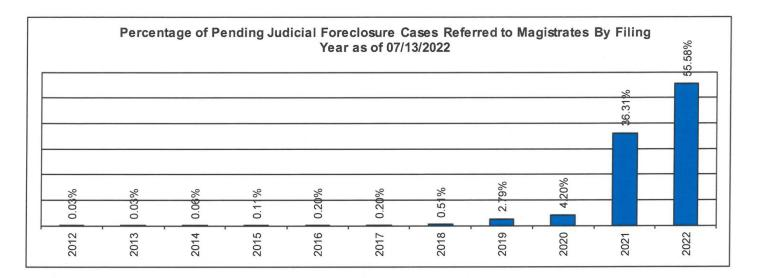
Total Pending Tax Lien & Certificate Cases Referred to Magistrates

The following chart is a display of the number of pending tax Judicial Foreclosure cases referred to the Magistrates on specific dates. The table below shows the number of pending tax Judicial Foreclosure cases in each year since 2010.



Percentage of Pending Judicial Foreclosure Cases By Filing Year

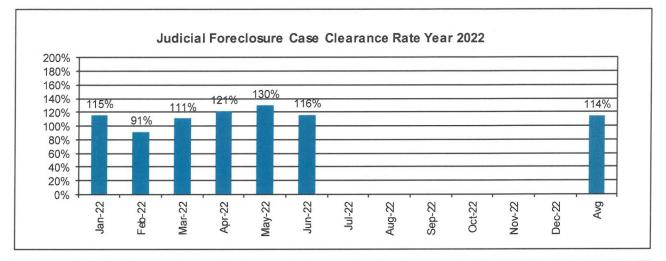
The following chart is a representation of the total number of pending Judicial Foreclosure cases by filing year expressed as a percentage on a specific date. The table below is the supporting data for this chart.

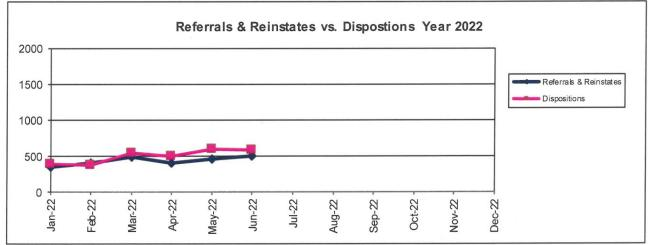


	As of:	7/13/2022	% of Total
Year			
2012		1	0.03%
2013		1	0.03%
2014		2	0.06%
2015		4	0.11%
2016		7	0.20%
2017		7	0.20%
2018		18	0.51%
2019		99	2.79%
2020		149	4.20%
2021		1289	36.31%
2022		1973	55.58%
Total		3550	100.00%

Judicial Foreclosure Clearance Rate Year 2022

The Clearance Rate is the number of outgoing cases as a percentage of the number of incoming cases. Clearance rate measures whether the court is keeping up with its incoming caseload. If cases are not disposed in a timely manner, a backlog of cases awaiting disposition will grow. A Clearance Rate of 100% indicates that at least as many cases as have been filed, reopened, or reactivated in a period have been disposed.

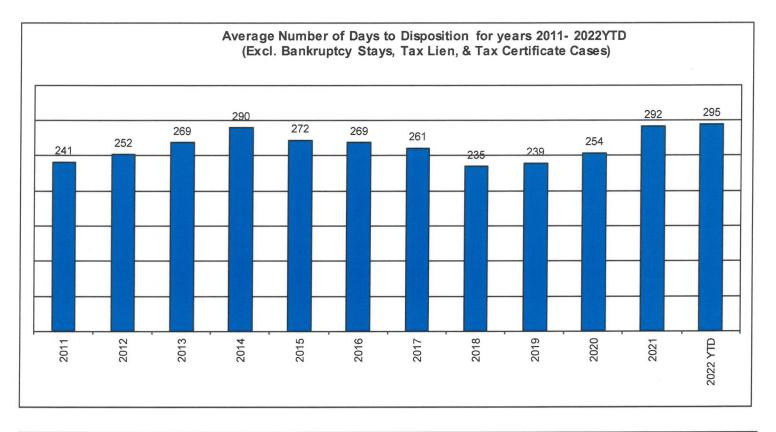


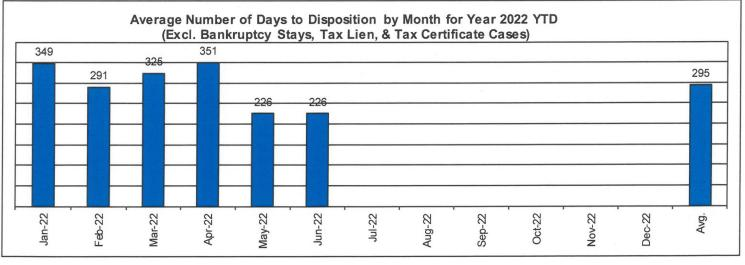


	Referrals &		Clearance
	Reinstates	Dispositions	Rate
Jan-22	343	395	115%
Feb-22	408	373	91%
Mar-22	487	539	111%
Apr-22	410	496	121%
May-22	461	598	130%
Jun-22	505	585	116%
Jul-22			N
Aug-22			
Sep-22			
Oct-22			
Nov-22		· · · · · · · · · · · · · · · · · · ·	
Dec-22			
Avg	436	498	114%
Total	2614	2986	

Avg. Number of Days to Disp. (Excl. Bank. Stays & Tax Lien & Tax Cert.)

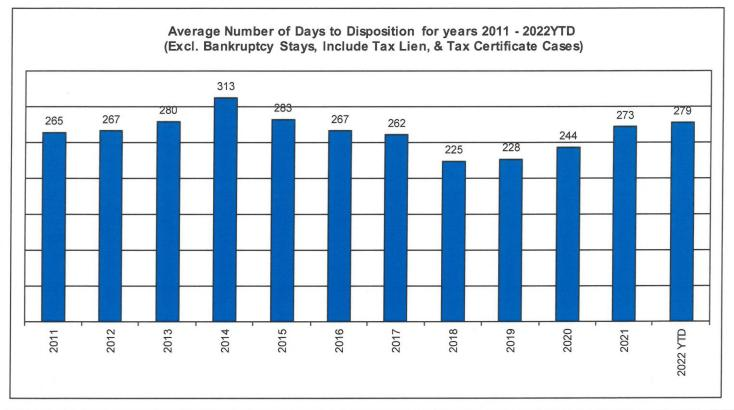
The average number of days to disposition is the number of days from filing to a final disposition entry being filed with the Clerk of Court. The data sample is based on all judicial foreclosure cases terminated by decree or dismissal (cases terminated by bankruptcy are not included) in a month. Each case is examined to determine the number of days between filing and termination with the periods that a case may have been in bankruptcy subtracted. Adding the total days of all of the cases minus bankruptcy periods and dividing by the total number of cases calculates the average. In the following chart, tax judicial foreclosure cases are excluded.

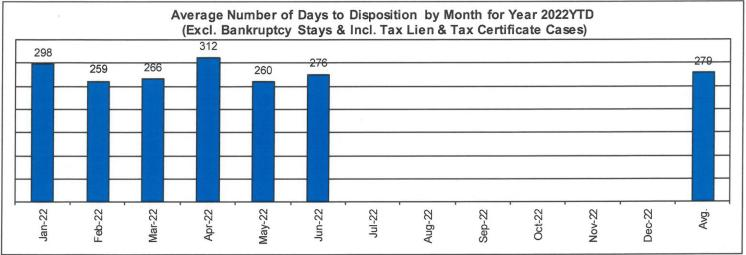




Avg. Number of Days to Disp. (Excl. Bank. Stays & Incl. Tax Lien & Tax Cert.)

The average number of days to disposition is the number of days from filing to a final disposition entry being filed with the Clerk of Court. The data sample is based on all Judicial Foreclosure cases terminated by decree or dismissal (cases terminated by bankruptcy are not included) in a month. Each case is examined to determine the number of days between filing and termination with the periods that a case may have been in bankruptcy subtracted. Adding the total days of all of the cases minus bankruptcy periods and dividing by the total number of cases calculates the average. In the following chart, all types of Judicial Foreclosure cases are included.

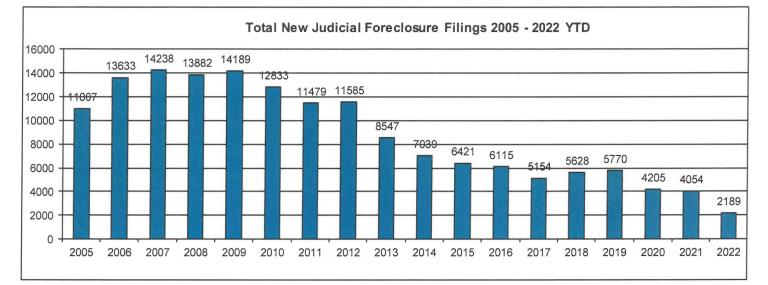




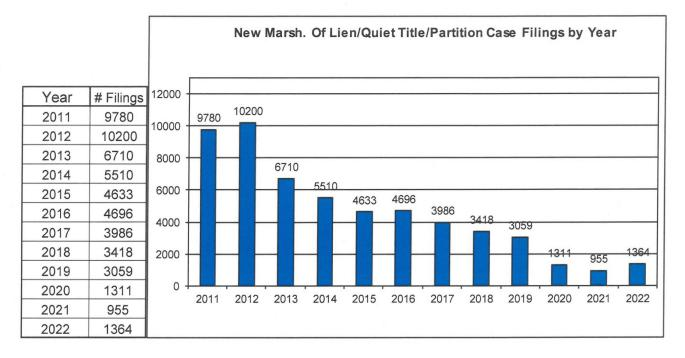
Total New Judicial Foreclosure Filings

The following charts are provided as a historical view of new judicial foreclosure filings.

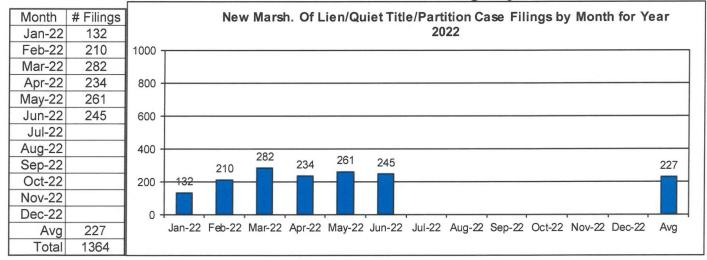
- 1. Total New Judicial Foreclosure Filings from 2005 2022 by year
- 2. Total New Marsh of Lien/Quiet Title/Partition Filings from 2011 2022 by month
- 3. Total New Tax Lien & Tax Certificate Filings for 2011 2022 by month
- 4. Total New Judicial Foreclosure Filings from 2011 2022 by month



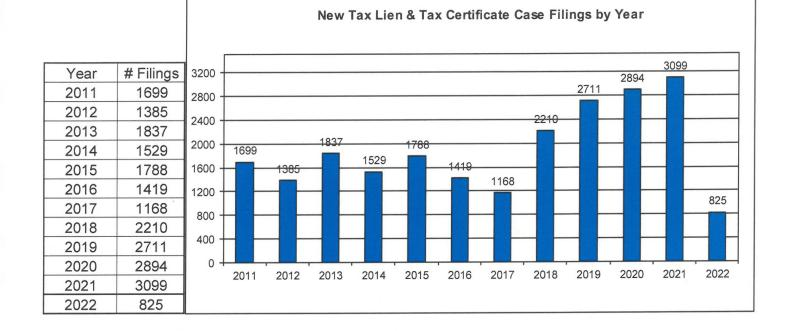
New Marsh of Lien/Quiet Title/Partition Case Filings for Years 2011 – 2022 YTD



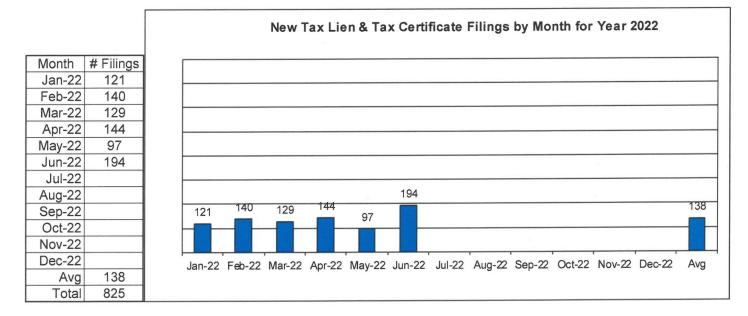
New Marsh of Lien/Quiet Title/Partition Case Filings by month for 2022 YTD



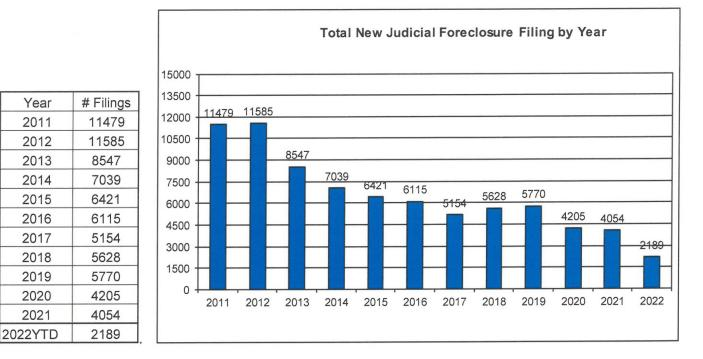
New Tax Lien & Certificate Filings for Years 2011 – 2022 YTD



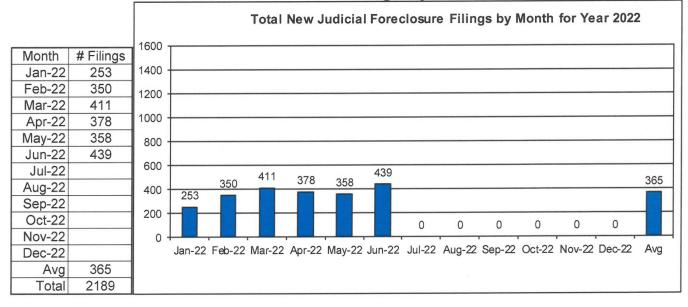
New Tax Lien & Certificate Filings by Month for Year 2022 YTD



Total New Judicial Foreclosure Filings Years 2011 – 2022 YTD



Total New Judicial Foreclosure Filings by Month for Year 2022 YTD



Magistrate's Monthly Reports

The Magistrates' Monthly Report consists of 5 reports. Below is a description of each.

Magistrate's Monthly Supplemental Journal Entry Report (R415)

Retrieves total number of supplemental entries and Decrees of Confirmation of Sheriff's sale created during a specific period. A supplemental entry is any journal created by a magistrate, which does not close out a case. For example, any magistrate's order (MG) setting a hearing, any journal entry (JE) ruling on a motion, journals confirming Sheriff's sales, etc.).

Magistrate's Full Disposition Count by Magistrate Report (R413)

Retrieves total number of cases disposed of during a specific period. The dispositions are grouped by Magistrate and then broken down by the type of disposition (i. e. Default, Dismissed with Prejudice, Dismissed without Prejudice, etc.) This report can be printed three different ways. Including tax cases (Full Dispositions), excluding tax cases (Non-Tax Dispositions), and Tax cases only (Tax Dispositions).

Magistrate's Monthly Cases Referred/Reinstated Report (R418)

Retrieves newly filed cases referred to the Magistrates Dept. and cases previously disposed by the Magistrates Dept. that are reinstated and re-referred to the magistrates. The cases are separated by Tax (filing code 1465; Tax Judicial Foreclosure & 1466; Tax Certificate Judicial Foreclosure) and Non-Tax (1460; Judicial Foreclosure Marsh. Of Lien, 1480; Partition, 1470; Quiet Title, misc. (i. e. 1391; Contract Other, etc.).

Magistrate's Monthly Hearing Totals Report (R3146)

Retrieves total number of hearings held during one month. The hearings are grouped by Magistrate and then broken down by what type hearing was held (i. e. Default, Pretrial, etc.).

Magistrate's Monthly Case Load Report (R3147)

Retrieves individual caseload totals for individual magistrates during a specific period. The cases are grouped by magistrate and then broken down by case type (i. e. tax judicial foreclosure, tax certificate judicial foreclosure and non-tax judicial foreclosure).

DATE: 07/13/2022 TIME: 8:26 AM

CUYAHOGA COUNTY COURT OF COMMON PLEAS

OFFICE OF THE MAGISTRATES MAGISTRATE'S MONTHLY SUPPLEMENTALS BY CASE REPORTING PERIOD: JUNE 2022

PAGE: 1 CMSR415D

SUPPLEMENTALS	
AUGUSTYN	
BUCHA	

nooobiin		170
BUCHA		368
DAY		219
DYKE		254
GOZELANCZYK		271
HEGYES		234
JACKSON		222
JACKSON		202
KLEIN		176
LUCAS		215
LUNSFORD		247
UNACCOUNTED	FOR	0
	TOTAL	2584
CONFIRMATIONS		

TOTAL

4

176

DATE: 07/13/2022

TIME: 8:27 AM

CUYAHOGA COUNTY COURT OF COMMON PLEAS OFFICE OF THE MAGISTRATES Full Disposition Count by Magistrate REPORTING PERIOD: FROM 06/01/2022 TO 06/30/2022

PAGE: 1 CMSR413

MagID	Dispose Type	Tax Cert.	Tax Treas.	Tota
KCA	D 1	0	0	
	Bank Def	0 1	0	
	Dism	0	6	
	Ref. Vacate	0	0	
	Court Trial Other	0	0 7	
MAG'S 1		1	13	4
SMB	Bank	0	0	
	Def	0	0	
	Dism Ref. Vacate	1 0	9 0	1
	Court Trial	0	Ő	
MAGIN	Other	0	29	3
MAG'S 1	<u>'OTAL</u>	1	38	<u>(</u>
CD				
	Bank	0	0	
	Def Dism	1 3	03	1
	Ref. Vacate	0	0	
	Court Trial	0	0	
MAG'S T	Other OTAL	0 4	22 25	2
JTD	Bank	0	0	
	Def	0	Ő	
	Dism	1	10	2
	Ref. Vacate Court Trial	0 0	0 0	
	Other	0	15	1
MAG'S T	OTAL	1	25	5
BSG				
	Bank	0	0	
	Def Dism	2 4	0 3	2
	Ref. Vacate	0	0	
	Court Trial	0	0	1
MAG'S T	Other <u>OTAL</u>	0 6	28 31	2 <u>5</u>
DKH	Bank	0	1	
	Def	1	0	1
	Dism Ref. Vacate	2 0	6 0	1
	Court Trial	0	0	
MACIO	Other	1 4	17	2
MAG'S T	UIAL	4	24	4
ARJ				
	Bank Def	0 1	0	
	Def Dism	1 3	3	1
	Ref. Vacate	0	0	
	Court Trial	0	0	2
MAG'S T	Other OTAL	1 5	34 37	3 5
JLJ	Rank	0	1	
	Bank Def	0	0	
	Dism	3	3	1
997 - 2022				

Decrees	373
Defaults	64
Other	280
Court Trial	29
Dismissals	201
Bankruptcy	11
D (1/)	0
Ref. Vacated	0
Grand Total	585
Grand Iotal	505

DATE: 07/13/2022

TIME: 8:27 AM

CUYAHOGA COUNTY COURT OF COMMON PLEAS OFFICE OF THE MAGISTRATES Full Disposition Count by Magistrate REPORTING PERIOD: FROM 06/01/2022 TO 06/30/2022

MagID	Dispose Type	Tax Cert.	Tax Treas.	Total
	Ref. Vacate	0	0	0
	Court Trial	0	0	0
	Other	1	33	37
MAG'S 1	TOTAL	4	37	<u>55</u>
MK				
IVIII N	Bank	0	0	1
	Def	0	0	5
	Dism	3	4	15
	Ref. Vacate	0	0	0
	Court Trial	0	0	7
	Other	0	11	13
MAG'S T	OTAL	3	15	<u>41</u>
PL				
	Bank	0	0	2
	Def	5	0	10
	Dism	0	6	19
	Ref. Vacate	0	0	0
	Court Trial	0	0	5
MACIO	Other	0	30	33
MAG'S T	UIAL	5	36	<u>69</u>
GL				
GE	Bank	0	1	1
	Def		Ô	8
	Dism	32	6	-17
	Ref. Vacate	0	0	0
	Court Trial	0	0	1
	Other	2	23	26
MAG'S T	OTAL	7	30	53

DATE: 07/13/2022 **TIME:** 08:27 AM

OFFICE OF THE MAGISTRATES MAGISTRATE'S MONTHLY REF/REIN CASES FROM 06/01/2022 TO 06/30/2022

CMSR418

MAGISTRATE			NEW REFE	RRALS			REINSTA	TED	
		Tax Treas.	Tax Cert.	Non-Tax	Total	Tax Treas.	Tax Cert.	Non-Tax	Total
AUGUSTYN/KEVIN/C		10	3	26	39	0	0	1	1
BUCHA/STEPHEN/M		16	3	25	44	0	0	1	1
DAY/CHRISTOPHER/		16	4	24	44	0	0	2	2
DYKE/JOHN/T		11	4	33	48	1	0	1	2
GOZELANCZYK/BRIAN/S		6	4	31	41	0	0	0	0
HEGYES/DEAN/K		13	7	34	54	1	0	4	5
JACKSON/AMY/R		17	4	23	44	1	0	0	1
JACKSON/JIM/L		17	6	27	50	0	0	1	1
KLEIN/MONICA/		14	2	31	47	0	0	0	0
LUCAS/PAUL/		5	1	24	30	0	0	0	0
LUNSFORD/GINA/		14	6	31	51	0	0	0	0
TOTAL		139	44	309	492	3	0	10	13
COMBINED TOTAL	505								

DATE: 07/13/2022 TIME: 08:27 AM

OFFICE OF THE MAGISTRATES MAG MONTHLY HEARING TOTALS

Reporting Period: June 2022

679

Monthly Hearing Total

PAGE: 1 **CMSR3146**

AUGUSTYN Default Hearings	0
Tax Hearings Pretrials	0 69
TOTAL:	69
BUCHA	
Default Hearings	0
Tax Hearings Pretrials	0 80
TOTAL:	80
DAY Default Hearing	0
Default Hearings Tax Hearings	0
Pretrials	53
TOTAL:	53
DYKE	
Default Hearings	5
Tax Hearings Pretrials	6 36
TOTAL:	47
GOZELANCZYK Default Hearings	1
Tax Hearings	0
Pretrials	79
TOTAL:	80
HEGYES	
Default Hearings	0
Tax Hearings Pretrials	0 63
TOTAL:	63
JACKSON	
Default Hearings Tax Hearings	0
Pretrials	60
TOTAL:	60
JACKSON	
Default Hearings	0
Tax Hearings	0
Pretrials	58
TOTAL:	58
KLEIN Default Hearings	0
Default Hearings Tax Hearings	0
Pretrials	49
TOTAL:	49
LUCAS	
Default Hearings	0
Tax Hearings Pretrials	0 61
1 1901010	01

DATE: 07/13/2022 TIME: 08:27 AM

OFFICE OF THE MAGISTRATES MAG MONTHLY HEARING TOTALS Reporting Period: June 2022

PAGE: 2 CMSR3146

TOTAL:	61
LUNSFORD	
Default Hearings	0
Tax Hearings	0
Pretrials	59
TOTAL:	59

DATE: 07/13/2022 TIME: 8:28 AM

Office of the Magistrates Magistrate's Monthly Case Load MONTH: JUNE 2022

PAGE: 1 CMSR3147

Magistrate Name	N	on Tax Total		Tax Cert.	1	Tax Treas.		Total Tax		Total Case	es
UGUSTYN		92		14		82		96		188	
BUCHA		177		22		184		206		383	
DAY		134		16		78		94		228	
YKE		126		14		92		106		232	
GOZELANCZYK		204		21		167		188		392	
EGYES		235		25		189		214		449	
ACKSON		158		18		186		204		362	
ACKSON		170		15		185		200		370	
LEIN		166		28		165		193		359	
UCAS		155		16		155		171		326	
UNSFORD		168		24		179		203		371	
EISS		0		0		1		1		1	
N		1705		212		1662	-	197(-	2661	-
No	on Tax Total:	1785	Cert.Tax Total:	213	Tax Treas. Total:	1663	Total Tax:	1876	Total Cases:	3661	

Report CMSR1062 - Judicial Foreclosure Statistics by Judge

Report CMSR1062 provides a list of judicial foreclosure case activity for each Judge. The report identifies how many cases were pending at the beginning of the period. The new cases filed and cases that were transferred in or reactivated are added to the number pending at the beginning of the period. It then shows the type and number of terminations for the period. The total terminations are subtracted from the total pending which provides the pending at the end of the period.

Foreclosure Statistics by Judge

Reporting Period: June 2022

PAGE: 1 CMSR1062

DATE: 07/13/2022 TIME: 08:20 AM

J	ud	ge
~		

AMBROSE, DICK						
Pending at Beg of Period 1		New Cases Filed 0	Cases Tra	nsferred In / Reactiv 0	vated	Total 1
Terminations Bankruptcy 0	Default 0	RefVacated 0	Court Trial 0	Dismiss 0	Other 0	Total 0
				Total Pending at	End of Period	1
BELL, RICHARD A			с. т.		. 1	T . (.)
Pending at Beg of Period 105		New Cases Filed 17	Cases Irai	nsferred In / Reactiv 0	/ated	Total 122
Terminations Bankruptcy 0	Default 2	RefVacated 0	Court Trial 0	Dismiss 1	Other 6	Total 9
				Total Pending at 1	End of Period	113
CALABRESE, DEENA R Pending at Beg of Period 139		New Cases Filed 19	Cases Trar	nsferred In / Reactiv 0	vated	Total 158
Terminations Bankruptcy 1	Default 5	RefVacated 0	Court Trial 0	Dismiss 2	Other 8	Total 16
				Total Pending at I	End of Period	142
CALLAHAN, KENNETH R Pending at Beg of Period 101		New Cases Filed 14	Cases Tran	rated	Total 118	
Terminations Bankruptcy 0	Default 0	RefVacated 0	Court Trial Dismiss 0 3		Other 3	Total 6
				Total Pending at I	End of Period	112
CLANCY, MAUREEN Pending at Beg of Period 105		New Cases Filed 14	Cases Tran	nsferred In / Reactiv 1	ated	Total 120
Terminations Bankruptcy 0	Default 3	RefVacated 0	Court Trial 0	Dismiss 5	Other 13	Total 21
				Total Pending at E	End of Period	99
COLLIER-WILLIAMS, CASSANDRA Pending at Beg of Period 87		New Cases Filed 9	Cases Tran	nsferred In / Reactiv 2	ated	Total 98
Terminations Bankruptcy 1	Default 0	RefVacated 0	Court Trial 0	Dismiss 3	Other 6	Total 10
				Total Pending at E	End of Period	88
CORRIGAN, BRIAN J Pending at Beg of Period 113		New Cases Filed 16	Cases Tran	sferred In / Reactiv 1	ated	Total 130
Terminations Bankruptcy 0	Default 2	RefVacated 0	Court Trial 0	Dismiss 5	Other 7	Total 14
				Total Pending at E	nd of Period	116

CORRIGAN, PETER J

Foreclosure Statistics by Judge

DATE: 07/13/2022 TIME: 08:20 AM

Reporting Period: June 2022

Judge						
Pending at Beg of Period 61		New Cases Filed 11	Cases Tra	rated	Total 73	
Terminations Bankruptcy 0	Default 2	RefVacated 0	Court Trial 0	Dismiss 5	Other 5	Total 12
				Total Pending at l	End of Period	61
FUERST, NANCY A Pending at Beg of Period 80		New Cases Filed	Cases Tra	nsferred In / Reactiv 0	rated	Total 92
Terminations Bankruptcy 0	Default 1	RefVacated 0	Court Trial 0	Dismiss 0	Other 15	Total 16
				Total Pending at I	End of Period	76
GALL, STEVEN E Pending at Beg of Period 110		New Cases Filed 12	Cases Tra	nsferred In / Reactiv 0	ated	Total 122
Terminations Bankruptcy 0	Default 1	RefVacated 0	Court Trial 0	Dismiss 5	Other 6	Total 12
				Total Pending at H	End of Period	110
GALLAGHER, HOLLIE L Pending at Beg of Period 63		New Cases Filed 14	Cases Tra	ated	Total 78	
Terminations Bankruptcy 0	Default 1	RefVacated 0	Court Trial 2	Dismiss 4	Other 1	Total 8
				Total Pending at E	and of Period	70
GALLAGHER, KELLY ANN Pending at Beg of Period 146		New Cases Filed 9	Cases Tra	nsferred In / Reactiv 2	ated	Total 157
Terminations Bankruptcy 1	Default 1	RefVacated 0	Court Trial 0	Dismiss 5	Other 7	Total 14
				Total Pending at E	nd of Period	143
GALLAGHER, SHANNON M Pending at Beg of Period 167		New Cases Filed 14	Cases Trar	nsferred In / Reactive 1	ated	Total 182
Terminations Bankruptcy 1	Default 0	RefVacated 0	Court Trial 0	Dismiss 7	Other 14	Total 22
				Total Pending at E	nd of Period	160
GAUL, DANIEL Pending at Beg of Period 135		New Cases Filed 17	Cases Trar	nsferred In / Reactiva 1	ated	Total 153
Terminations Bankruptcy 0	Default 1	RefVacated 0	Court Trial 0	Dismiss 6	Other 12	Total 19
				Total Pending at E	nd of Period	134

HAGAN, EMILY

Foreclosure Statistics by Judge

Reporting Period: June 2022

PAGE: 3 **CMSR1062**

DATE: 07/13/2022 TIME: 08:20 AM

Judge

					Total Pending at E	nd of Period	4
	Bankruptcy 0	Default 0	RefVacated 0	Court Trial 0	Dismiss 0	Other 0	Total 0
	MCDONNELL, NANCY R Pending at Beg of Period 4		New Cases Filed 0	Cases Tran	sferred In / Reactiva 0	ated	Total 4
					Total Pending at E	nd of Period	95
reminations	Bankruptcy 0	Default 3	RefVacated 0	Court Trial 0	Dismiss 8	Other 5	Total 16
MCCORMICK, TIMOTH Pending a Terminations	IY at Beg of Period 99		New Cases Filed 12	Cases Trar	nsferred In / Reactive 0	ated	Total 111
					Total Pending at E	End of Period	129
Terminations	Bankruptcy 0	Default 3	RefVacated 0	Court Trial 0	Dismiss 8	Other 8	Total 19
	at Beg of Period 136		New Cases Filed 9	Cases Tra	nsferred In / Reactive 3	ated	Total 148
					Total Pending at E	End of Period	63
Terminations	Bankruptcy 1	Default 2	RefVacated 0	Court Trial 0	Dismiss 1	Other 13	Total 17
MAJER, MARK R Pending at Beg of Period 67 Terminations			New Cases Filed 12	Cases Tran	ated	Total 80	
					Total Pending at E	End of Period	95
Terminations	Bankruptcy 0	Default 3	RefVacated 0	Court Trial 0	Dismiss 6	Other 10	Total 19
	at Beg of Period 106		New Cases Filed 8	Cases Tra	nsferred In / Reactiv 0	rated	Total 114
					Total Pending at I	End of Period	106
Terminations	Bankruptcy 0	Default 2	RefVacated 0	Court Trial 0	Dismiss 2	Other 15	Total 19
-	at Beg of Period 111		New Cases Filed 12	Cases Tra	nsferred In / Reactiv 2	vated	Total 125
					Total Pending at I	End of Period	121
Terminations	Bankruptcy 0	Default 0	RefVacated 0	Court Trial 0	Dismiss 6	Other 2	Total 8
	at Beg of Period 118		New Cases Filed 11	Cases Tra	nsferred In / Reactiv 0	vated	Total 129

MCGINTY, WILLIAM T

Foreclosure Statistics by Judge

DATE: 07/13/2022 TIME: 08:20 AM

Reporting Period: June 2022

PAGE: 4 CMSR1062

Judge									
	t Beg of Period 107		New Cases Filed 15	Cases Tra	vated	Total 122			
Terminations	Bankruptcy 1	Default 3	RefVacated 0	Court Trial 0	Dismiss 5	Other 7	Total 16		
					Total Pending at I	End of Period	106		
MIDAY, SHERRIE Pending a	t Beg of Period 122		New Cases Filed 16	Cases Tra	Cases Transferred In / Reactivated				
Terminations	Bankruptcy 1	Default 0	RefVacated 0	Court Trial 0	Dismiss 6	Other 9	Total 16		
					Total Pending at I	End of Period	122		
O'DONNELL, JOHN P Pending a Terminations	t Beg of Period 74		New Cases Filed 17	Cases Trai	nsferred In / Reactiv 0	ated	Total 91		
Terminations	Bankruptcy 0	Default 3	RefVacated 0	Court Trial 0	Dismiss 7	Other 10	Total 20		
					Total Pending at E	End of Period	71		
RUSSO, JOHN J Pending at Beg of Period 97			New Cases Filed 15	Cases Tran	nsferred In / Reactiv 0	ated	Total 112		
Terminations	Bankruptcy 0	Default 1	RefVacated 0	Court Trial 0	Dismiss 3	Other 7	Total 11		
					Total Pending at E	End of Period	101		
	t Beg of Period 94		New Cases Filed 9	Cases Trar	nsferred In / Reactive	ated	Total 104		
Terminations	Bankruptcy 0	Default 2	RefVacated 0	Court Trial 0	Dismiss 3	Other 13	Total 18		
					Total Pending at E	and of Period	86		
	ARET Beg of Period 62		New Cases Filed 14	Cases Tran	nsferred In / Reactive 3	ated	Total 79		
Terminations	Bankruptcy 0	Default 3	RefVacated 0	Court Trial 0	Dismiss 13	Other 7	Total 23		
					Total Pending at E	nd of Period	56		
	RICKLAND Beg of Period 123		New Cases Filed 15	Cases Tran	sferred In / Reactive 0	ated	Total 138		
Terminations	Bankruptcy 1	Default 2	RefVacated 0	Court Trial 0	Dismiss 9	Other 8	Total 20		
					Total Pending at E	nd of Period	118		

Foreclosure Statistics by Judge

DATE: 07/13/2022 TIME: 08:20 AM

Reporting Period: June 2022

Judge									
Pending at Beg of Period 112		New Cases Filed 13	Cases Tra	Cases Transferred In / Reactivated 0					
Terminations Bankruptcy 2	Default 6	RefVacated 0	Court Trial 0	Dismiss 3	Other 6	Total 17			
				Total Pending at I	End of Period	108			
SHAUGHNESSY, MICHAEL P Pending at Beg of Period 119		New Cases Filed 15	Cases Tra	ated	Total 135				
Terminations Bankruptcy 1	Default 3	RefVacated 0	Court Trial 0	Dismiss 5	Other 24	Tota 33			
				Total Pending at H	End of Period	102			
SHEEHAN, BRENDAN J Pending at Beg of Period 55		New Cases Filed 4	Cases Tran	nsferred In / Reactiv 1	ated	Total 60			
Terminations Bankruptcy 0	Default 0	RefVacated 0	Court Trial 0	Dismiss 4	Other 1	Total 5			
				Total Pending at E	End of Period	55			
UTULA, JOHN D Pending at Beg of Period 112		New Cases Filed 11	Cases Tra	ated	Total 124				
Terminations Bankruptcy 0	Default 2	RefVacated 0	Court Trial 0	Dismiss 7	Other 10	Total 19			
				Total Pending at E	and of Period	105			
UTULA, KATHLEEN ANN Pending at Beg of Period 86		New Cases Filed 14	Cases Tran	nsferred In / Reactive 2	ated	Total 102			
Terminations Bankruptcy 0	Default 2	RefVacated 0	Court Trial 0	Dismiss 8	Other 7	Total 17			
				Total Pending at E	nd of Period	85			
YNENBERG, JOAN Pending at Beg of Period 122		New Cases Filed 12	Cases Trar	nsferred In / Reactive 0	ated	Total 134			
Terminations Bankruptcy 0	Default 2	RefVacated 0	Court Trial 0	Dismiss 7	Other 10	Total 19			
				Total Pending at E	nd of Period	115			
URNER, DEBORAH M Pending at Beg of Period 118 Terminations		New Cases Filed 16	Cases Tran	nsferred In / Reactiva 0	ated	Total 134			
Bankruptcy 0	Default 0	RefVacated 0	Court Trial 0			Total 14			
				Total Pending at E	nd of Period	120			

VODREY, WILLIAM F. B.

Foreclosure Statistics by Judge

Reporting Period: June 2022

PAGE: 6 CMSR1062

DATE: 07/13/2022 TIME: 08:20 AM

dge											
Pendin	g at Beg of Period	1	New Cases Filed	Cases Trar	Cases Transferred In / Reactivated						
Terminations	137		11		0		148				
	Bankruptcy	Default	RefVacated	Court Trial	Dismiss	Other	Total				
	0	3	0	0	3	5	11				
					Total Pending at E	137					



Monthly Summary

MONTHLY SUMMARY June 2022

		TRIALS JURY COURT									1						
NAME	PEND	AS CV	SSIGN. CR	ED TOT	CV	CR	TOT	CV			DISP	CV	PEND FR	ING CR	тот	+	
							and the second s										
Richard A. Bell	424	50	35	85	1	0	1	0	0	0	84	208	111	106	425	- 1	
Deena R. Calabrese	447	48	32	80	0	0	0	0	0	0	83	172	142	130	444	+ 3	
Kenneth R. Callahan	453	53	32	85	0	0	0	0	0	0	56	217	111	154	482	- 29	
Maureen Clancy	392	50	32	82	0	0	0	2	0	2	78	191	99	106	396	- 4	
Cassandra Collier-Willia	525	55	38	93	0	0	0	0	0	0	101	230	86	201	517	+ 8	
Brian J. Corrigan	632	48	23	71	0	0	0	0	2	2	93	344	113	153	610	+ 22	
Peter J. Corrigan	521	45	38	83	0	0	0	0	0	0	67	285	60	192	537	- 16	
Nancy A. Fuerst	463	44	25	69	1	3	4	0	0	0	110	233	76	113	422	+ 41	
Steven E. Gall	492	44	33	77	0	0	0	0	0	0	83	221	110	155	486	+ 6	
Hollie L. Gallagher	361	49	25	74	0	0	0	0	1	1	64	214	69	88	371	- 10	
Kelly A. Gallagher	469	48	38	86	0	0	0	0	0	0	85	219	143	108	470	- 1	
Shannon M. Gallagher	478	51	31	82	1	0	1	0	0	0	84	213	159	104	476	+ 2	
Daniel Gaul	568	48	38	86	0	1	1	0	0	0	77	220	134	223	577	- 9	
Emily Hagan	483	49	33	82	0	1	1	0	0	0	78	204	121	162	487	- 4	
Wanda C. Jones	585	48	39	87	1	0	1	1	0	1	103	235	106	228	569	+ 16	
Ashley Kilbane	537	52	28	80	0	1	1	0	0	0	100	232	94	191	517	+ 20	
Mark R. Majer	515	49	31	80	0	0	0	0	0	0	70	239	62	224	525	- 10	
David T. Matia	445	50	33	83	0	1	1	0	0	0	92	195	129	112	436	+ 9	
Timothy McCormick	431	47	30	77	0	0	0	1	0	1	96	226	95	91	412	+ 19	
William T. McGinty	528	48	25	73	0	1	1	0	3	3	88	261	106	146	513	+ 15	
Sherrie Miday	531	48	37	85	0	0	0	0	4	4	85	262	121	148	531	0	
John P. O'Donnell	391	50	37	87	0	0	0	0	0	0	76	207	70	125	402	- 11	
John J. Russo	392	46	24	70	0	0	0	0	0	0	88	176	100	98	374	+ 18	
Michael J. Russo	463	47	33	80	0	0	0	0	0	0	61	239	85	158	482	- 19	
Nancy Margaret Russo	245	58	30	88	0	0	0	1	0	1	96	113	56	68	237	+ 8	
Shirley Strickland Saffold	554	47	23	70	0	5	5	0	0	0	107	209	117	191	517	+ 37	
Andrew J. Santoli	460	47	32	79	0	1	1	0	0	0	74	249	108	108	465	- 5	
Michael P. Shaughnessy	439	47	26	73	0	1	1	0	0	0	117	183	100	112	395	+ 44	
Brendan J. Sheehan	176	27	9	36	0	0	0	0	0	0	27	93	54	38	185	- 9	
John D. Sutula	714	49	40	89	0	2	2	1	0	1	101	321	104	277	702	+ 12	
Kathleen Ann Sutula	508	58	35	93	0	0	0	0	0	0	75	244	85	197	526	- 18	
Joan Synenberg	437	47	25	72	0	0	0	0	0	0	64	249	115	81	445	- 8	
Deborah M. Turner	580	49	36	85	1	0	1	0	0	0	80	265	118	202	585	- 5	
William F.B. Vodrey	598	46	37	83	0	1	1	0	0	0	77	237	136	231	604	- 6	
TOTALS	16237	1642	1063	2705	5	18	23	6	10	16	2820	7606	3495	5021	16122	+ 115	



Year to Date Summary

SUMMARY FOR THE COURT January - June 2022

		TRIALS								14						
			SSIGN			JU			OURI			PENDING				+
NAME	PEND	CV	CR	ΤΟΤ	CV	CR	ΤΟΤ	CV	CR	ΤΟΤ	DISP	CV	FR	CR	ΤΟΤ	-
Richard A. Bell	464	262	197	459	1	4	5	2	0	2	498	208	111	106	425	+ 39
Deena R. Calabrese	470	254	181	435	1	2	3	0	5	5	461	172	142	130	444	+ 26
Kenneth R. Callahan	409	258	174	432	0	5	5	0	0	0	359	217	111	154	482	- 73
Maureen Clancy	444	255	189	444	0	4	4	3	0	3	492	191	99	106	396	+ 48
Cassandra Collier-Willia	556	256	213	469	0	0	0	0	0	0	508	230	86	201	517	+ 39
Brian J. Corrigan	676	249	188	437	0	2	2	3	4	7	503	344	113	153	610	+ 66
Peter J. Corrigan	545	236	210	446	0	1	1	0	1	1	454	285	60	192	537	+ 8
Nancy A. Fuerst	489	241	177	418	1	5	6	0	2	2	485	233	76	113	422	+ 67
Steven E. Gall	560	245	212	457	0	0	0	0	0	0	531	221	110	155	486	+ 74
Hollie L. Gallagher	425	259	143	402	0	1	1	0	2	2	456	214	69	88	371	+ 54
Kelly A. Gallagher	526	246	207	453	0	2	2	1	0	1	509	219	143	108	470	+ 56
Shannon M. Gallagher	606	260	171	431	1	3	4	1	1	2	561	213	159	104	476	+ 130
Daniel Gaul	581	258	222	480	0	5	5	0	1	1	484	220	134	223	577	+ 4
Emily Hagan	487	253	211	464	0	6	6	2	2	4	464	204	121	162	487	0
Wanda C. Jones	617	255	180	435	2	1	3	4	3	7	483	235	106	228	569	+ 48
Ashley Kilbane	590	250	192	442	0	2	2	3	3	6	515	232	94	191	517	+ 73
Mark R. Majer	513	260	209	469	1	2	3	0	0	0	457	239	62	224	525	- 12
David T. Matia	476	256	178	434	0	2	2	1	1	2	474	195	129	112	436	+ 40
Timothy McCormick	456	258	186	444	1	2	3	2	3	5	488	226	95	91	412	+ 44
William T. McGinty	543	246	184	430	2	1	3	0	8	8	460	261	106	146	513	+ 30
Sherrie Miday	594	254	176	430	0	0	0	2	9	11	493	262	121	148	531	+ 63
John P. O'Donnell	451	258	212	470	3	4	7	2	2	4	519	207	70	125	402	+ 49
John J. Russo	401	242	202	444	0	1	1	0	3	3	471	176	100	98	374	+ 27
Michael J. Russo	492	249	201	450	2	4	6	0	0	0	460	239	85	158	482	+ 10
Nancy Margaret Russo	279	276	166	442	0	1	1	1	2	3	484	113	56	68	237	+ 42
Shirley Strickland Saffold	586	255	182	437	0	7	7	2	0	2	506	209	117	191	517	+ 69
Andrew J. Santoli	491	247	179	426	0	1	1	0	1	1	452	249	108	108	465	+ 26
Michael P. Shaughnessy	517	255	184	439	0	1	1	1	2	3	561	183	100	112	395	+ 122
Brendan J. Sheehan	156	130	66	196	1	0	1	0	1	1	167	93	54	38	185	- 29
John D. Sutula	735	254	278	532	0	4	4	2	1	3	565	321	104	277	702	+ 33
Kathleen Ann Sutula	498	269	194	463	0	1	1	1	1	2	435	244	85	197	526	- 28
Joan Synenberg	473	249	170	419	0	2	2	1	0	1	447	249	115	81	445	+ 28
Deborah M. Turner	610	254	236	490	2	1	3	0	1	1	515	265	118	202	585	+ 25
William F.B. Vodrey	628	247	209	456	0	2	2	2	0	2	480	237	136	231	604	+ 24
TOTALS	17344	8496	6479	14975	18	79	97	36	59	95	16197	7606	3495	5021	16122	+ 1222



Corrections/Adjustments