

Statistics Report August 2022

Brendan J. Sheehan Administrative and Presiding Judge

## TABLE OF CONTENTS

#### **Criminal Statistics**

Newly Filed, Re-Activated and Transferred in Cases	4
Yearly Criminal Terminations	5
Pending Criminal Cases End of Period	6
Clearance Rate	7
Arrest to Disposition Timeline	8
Average Arrest to Disposition Timeline (Jail Cases)	9
Average Arrest to Disposition Timeline (Non-Jail Cases)	10
Average Arrest to Disposition Timeline (Jail and Non-Jail Cases)	11
Yearly Average Arrest to Disposition Timeline	12
Indictments and Informations Filed With the Clerk of Courts	13
Bail Case Arraignment Activity	14
Overall Arraignment Statistics	15
Foreclosure Statistics	
Total Pending Judicial Foreclosure Cases Referred to Magistrates	17
Total Pending Tax Lien & Certificate Cases Referred to Magistrates	18
Percentage of Pending Judicial Foreclosure Cases By Filing Year	19
Judicial Foreclosure Clearance Rate Year 2022	20
Avg. Number of Days to Disp. (Excl. Bank. Stays & Tax Lien & Tax Cert.)	21
Avg. Number of Days to Disp. (Excl. Bank. Stays & Incl. Tax Lien & Tax Cert.)	22
Total New Judicial Foreclosure Filings	23
New Marsh of Lien/Quiet Title/Partition Case Filings for Years 2011 – 2022 YTD	24
New Marsh of Lien/Quiet Title/Partition Case Filings by month for 2022 YTD	24
New Tax Lien & Certificate Filings for Years 2011 – 2022 YTD	25
New Tax Lien & Certificate Filings by Month for Year 2022 YTD	25
Total New Judicial Foreclosure Filings Years 2011 – 2022 YTD	26
Total New Judicial Foreclosure Filings by Month for Year 2022 YTD	26
Magistrate's Monthly Reports	27
Report CMSR1062 - Judicial Foreclosure Statistics by Judge	35
Monthly Summary	41
Year to Date Summary	43
Corrections/Adjustments	45

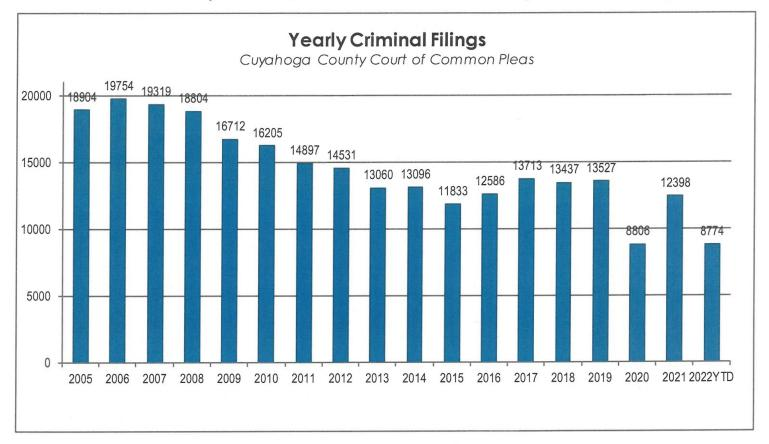


# **Criminal Case Statistics**



#### Newly Filed, Re-Activated and Transferred in Cases

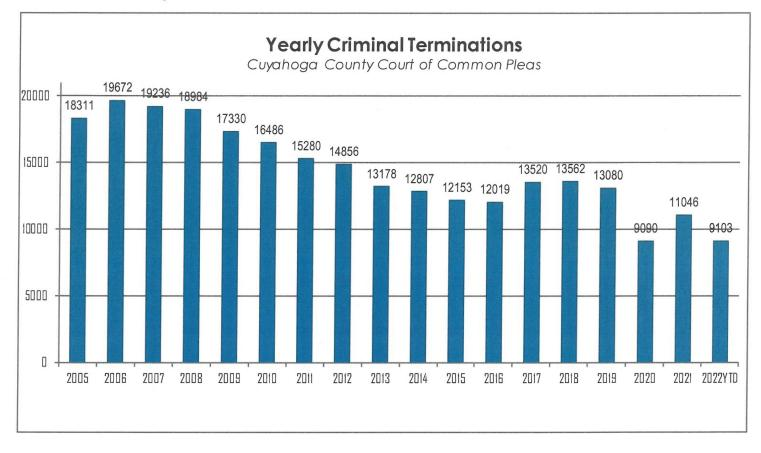
The following chart is a representation of all filed cases in Cuyahoga County Court of Common Pleas from 2005 – August 2022. Newly filed cases are defined as having been arraigned and assigned to a Judge. Re-activated cases are defined as cases where a defendant was unavailable for trial and has now become ready to proceed. Transferred cases are defined as cases moved from one judge's docket to another. This could be due to re-assignment to a Mental Health Judge or after additional information indicates that by Court rule, the case should have been assigned to another Judge.





### Yearly Criminal Terminations

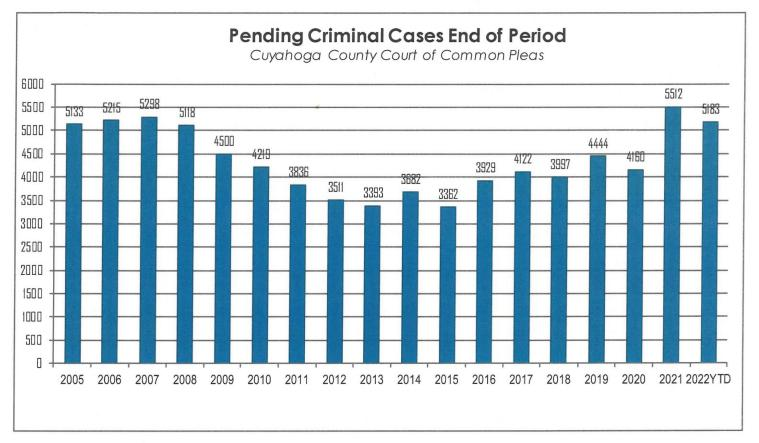
The following chart represents cases that have been terminated by the court from 2005 – August 2022. These cases have been terminated either by trial; plea, dismissal or a defendant is unavailable for trial or sentencing.





#### Pending Criminal Cases End of Period

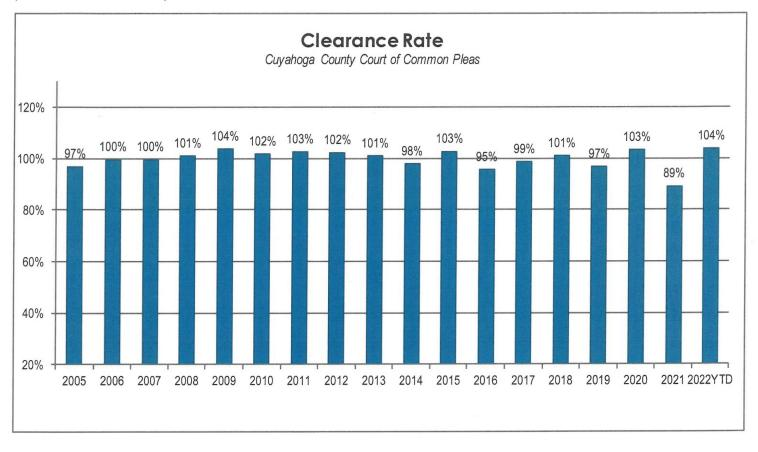
The following chart represents the total number of cases pending at the end of the reporting period from 2005 – August 2022. Pending criminal cases at the end of the period is determined by adding the total number of pending cases at the beginning of the reporting period, and all newly filed, reactivated and transferred in cases. The total number of cases terminated in the period is subtracted from the sum total pending at the beginning of the period to give the value pending at the end of the period.





#### **Clearance Rate**

The Clearance Rate is the total number of outgoing cases as a percentage of the number of incoming cases. Clearance rate measures whether the court is keeping up with its incoming caseload. If cases are not disposed in a timely manner, a backlog of cases awaiting disposition will grow. A Clearance Rate of 100% indicates that at least as many cases have been filed, reopened, or reactivated in a period have been disposed.





#### Arrest to Disposition Timeline

Arrest to disposition timeline is a method to measure how felony cases flow through the Cuyahoga County Criminal Justice System. By capturing how long a case takes to move from stage to stage, we can examine where problems may exist and where potential improvements in case processing can be made.

The source data was extracted from the Cuyahoga County Court of Common Pleas Case Management System. The overall population of sample data was based on cases terminated in a given month excluding cases that have gone through diversion programs. A case is defined as a defendant and all charges involved in a single incident. The period for the extracted data is from August 2022.

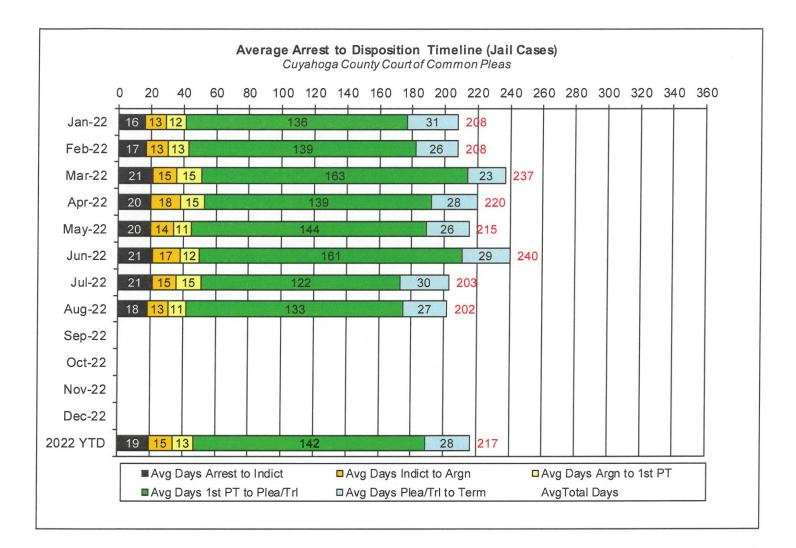
The stages examined were:

Arrest to Indictment Indictment to Arraignment Arraignment to 1<sup>st</sup> Pre-Trial 1<sup>st</sup> Pre-Trial to Plea/Trial Plea/Trial to Termination

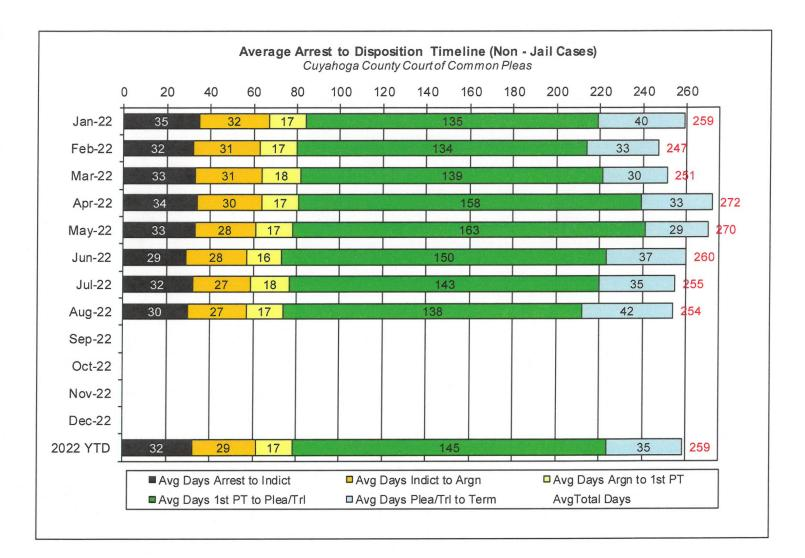
Due to the fact that each case may or may not have all of the stage date elements, a method to arrive at stage averages was applied. For a case to be included in the average for a stage there would need to be both dates for the given stage. A case would be included in the Arrest to Indictment stage if both arrest date and indictment date were available. This method was applied to each of the five stages. Next we calculated the total number of cases that met the date criteria for each of the ranges and also the total number of days between each date. To arrive at an average, the total number of days for each case in each range was calculated and divided by the total number of cases that met the date criteria. If a case had a time period or periods where the defendant was capiased or referred to the Psych Clinic, that amount of time was subtracted from the appropriate range. For re-indicted cases, the original arrest date is used.

The following three charts are for Jail, Non-Jail and combined Jail and Non-Jail cases. Jail and Non-Jail cases are defined by the posting of bond prior to plea or trial.

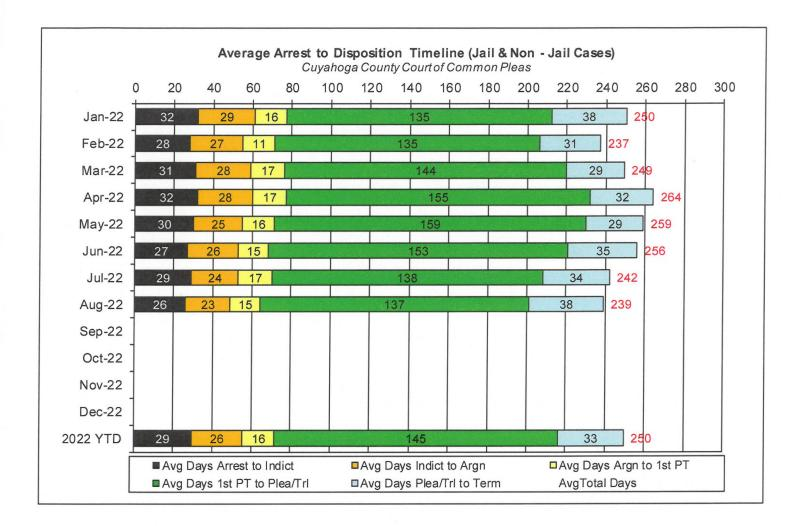
### Average Arrest to Disposition Timeline (Jail Cases)



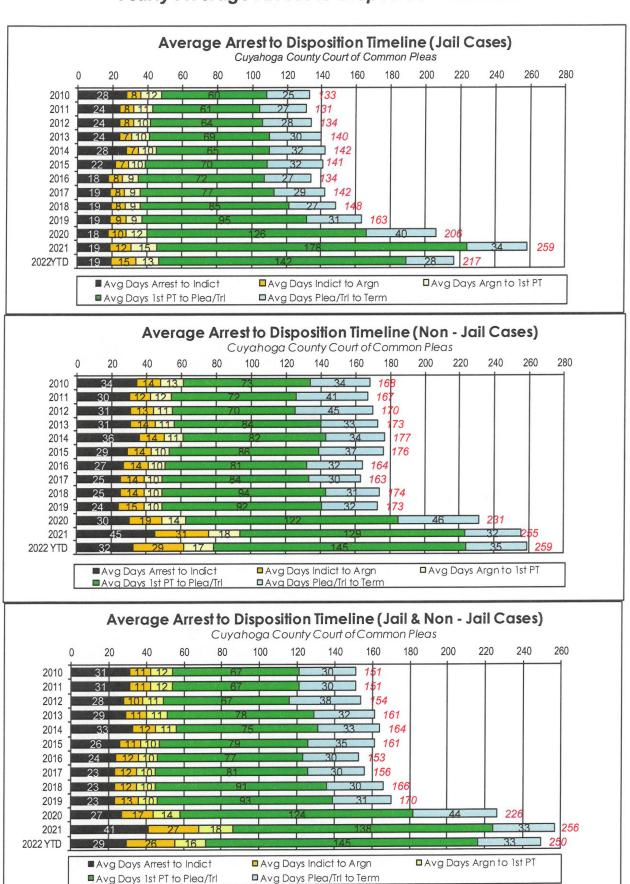
## Average Arrest to Disposition Timeline (Non-Jail Cases)



Average Arrest to Disposition Timeline (Jail and Non-Jail Cases)



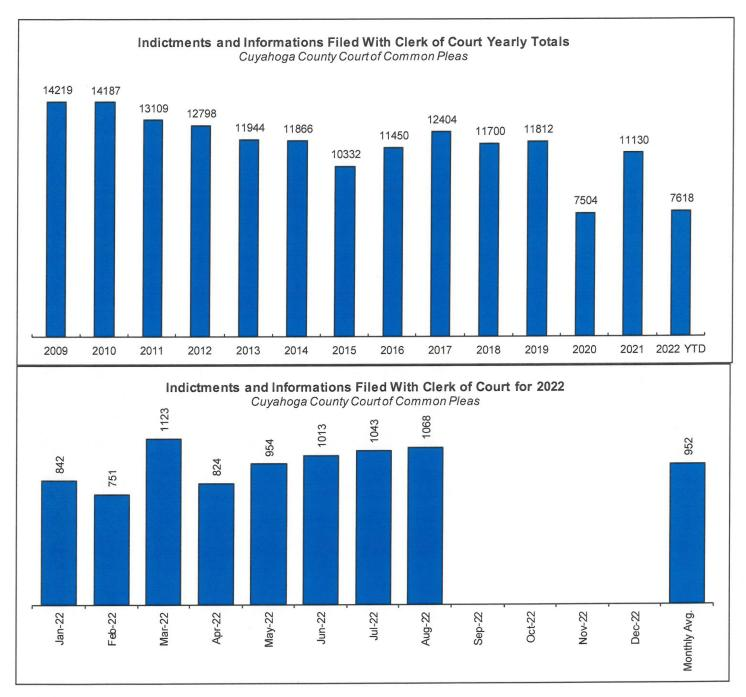




#### Yearly Average Arrest to Disposition Timeline

### Indictments and Informations Filed With the Clerk of Courts

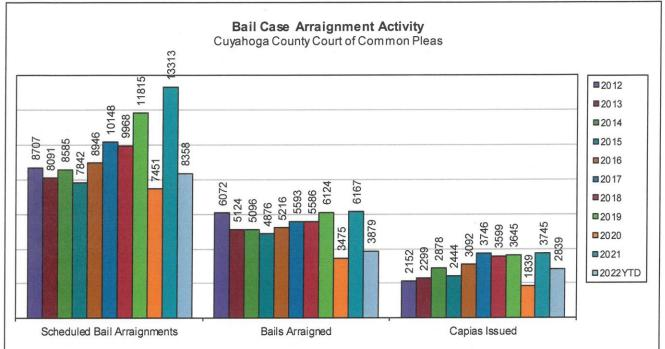
The following charts are reflective of Indictments and Informations filed with the Criminal Clerk of Courts from 2009. The source for this information was the Criminal Clerk's Office.

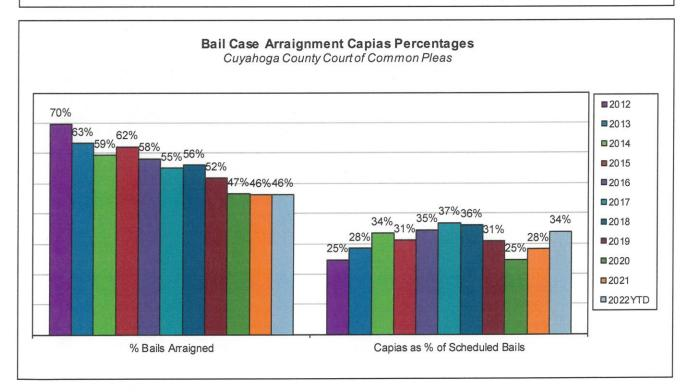




#### **Bail Case Arraignment Activity**

The following charts are reflective of arraignment activity where the defendant was not incarcerated at the time of arraignment. The source for this information was the Criminal Records Department.

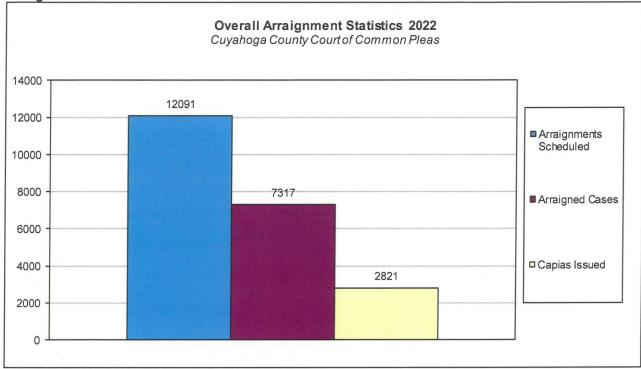


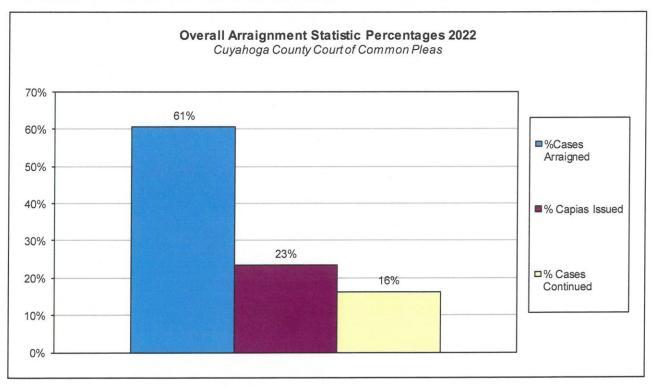




## **Overall Arraignment Statistics**

The arraignment statistics were provided by the Criminal Records Department. They are provided to give a representation of arraignment activity in the Court in 2022. These statistics include jail and non – jail arraignments.





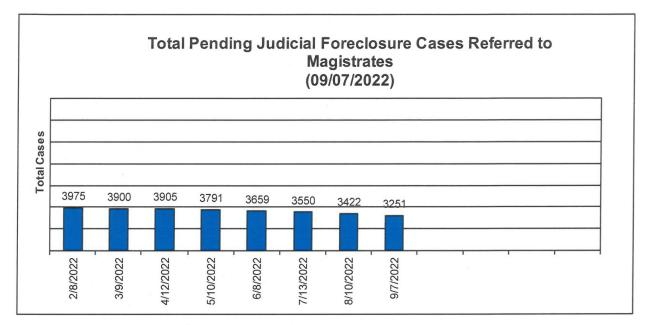


# Judicial Foreclosure Statistics

<sup>1</sup> For clarification purposes, Foreclosure cases in this report are identified as Judicial Foreclosure filings (filing codes 1460 (Foreclosure Marsh. Of Lien), 1465(Tax Lien), 1466 (Tax Certificate), 1470 (Quiet Title), and 1480 (Partition)). These cases are different from Board of Revision Foreclosures, which are not reported here.

#### **Total Pending Judicial Foreclosure Cases Referred to Magistrates**

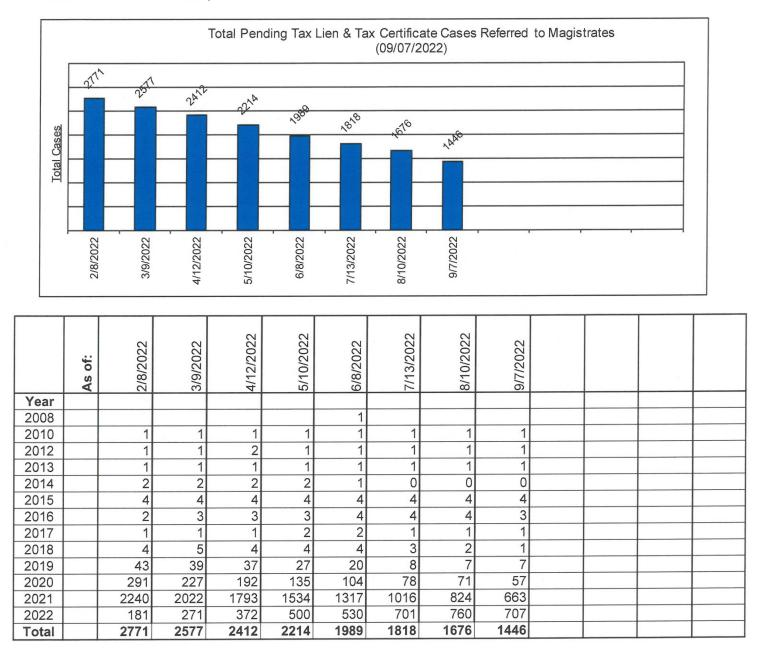
The following chart is a display of the total number of pending Judicial Foreclosure cases referred to the Magistrates on specific dates. The table below shows the number of these cases pending from each year since 2012.



	As of:	2/8/2022	3/9/2022	4/12/2022	5/10/2022	6/8/2022	7/13/2022	8/10/2022	9/7/2022		
Year											
2008						1					
2012		1	1	2	1	1	1	1	1		
2013		1	1	1	1	1	1	1	1		
2014		4	4	4	4	3	2	2	2		
2015		4	4	4	4	4	4	4	4		
2016		5	8	7	7	8	7	7	6		
2017		11	10	10	11	8	7	8	8		
2018		27	27	23	19	18	18	16	14		
2019		214	192	177	143	126	99	78	69		
2020		453	363	315	231	192	149	132	113		
2021		2902	2593	2272	1935	1649	1289	1046	857		
2022		353	697	1090	1435	1649	1973	2127	2176		
Total		3975	3900	3905	3791	3659	3550	3422	3251		

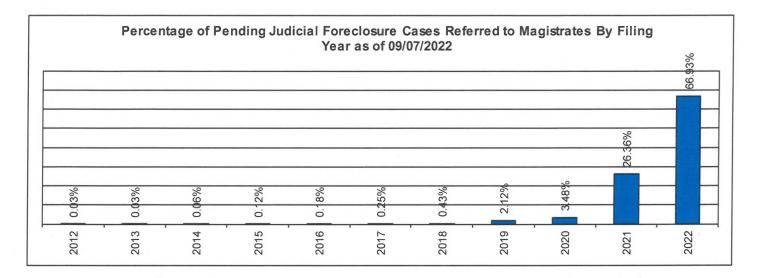
## Total Pending Tax Lien & Certificate Cases Referred to Magistrates

The following chart is a display of the number of pending tax Judicial Foreclosure cases referred to the Magistrates on specific dates. The table below shows the number of pending tax Judicial Foreclosure cases in each year since 2010.



#### Percentage of Pending Judicial Foreclosure Cases By Filing Year

The following chart is a representation of the total number of pending Judicial Foreclosure cases by filing year expressed as a percentage on a specific date. The table below is the supporting data for this chart.

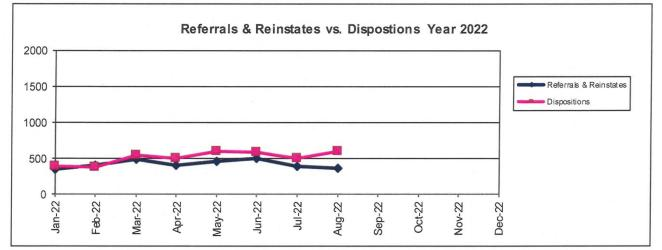


	As of:	9/7/2022	of Total
	Å	/6	%
Year			
2012		1	0.03%
2013		1	0.03%
2014		2	0.06%
2015		4	0.12%
2016		6	0.18%
2017		8	0.25%
2018		14	0.43%
2019		69	2.12%
2020		113	3.48%
2021		857	26.36%
2022		2176	66.93%
Total		3251	100.00%

#### Judicial Foreclosure Clearance Rate Year 2022

The Clearance Rate is the number of outgoing cases as a percentage of the number of incoming cases. Clearance rate measures whether the court is keeping up with its incoming caseload. If cases are not disposed in a timely manner, a backlog of cases awaiting disposition will grow. A Clearance Rate of 100% indicates that at least as many cases as have been filed, reopened, or reactivated in a period have been disposed.



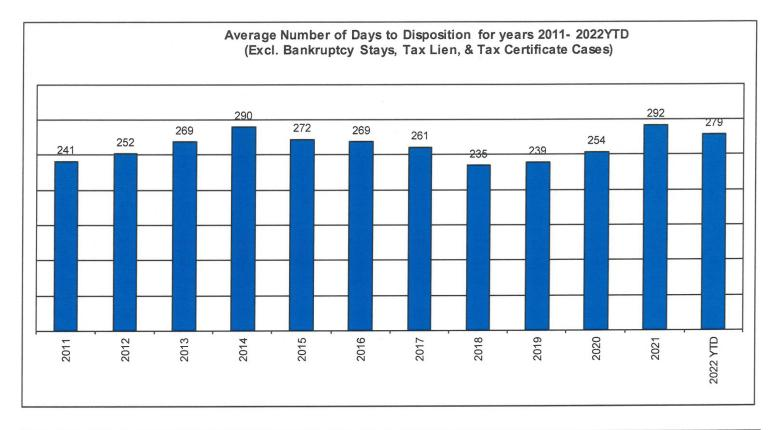


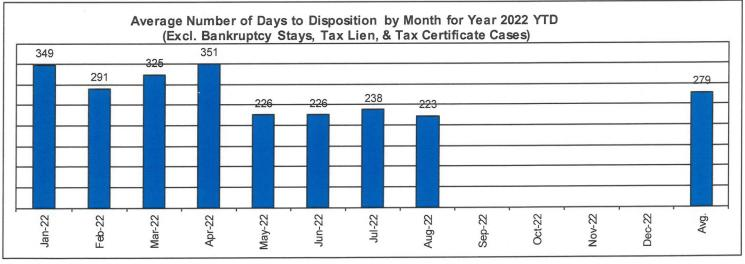
	Referrals &		Clearance
	Reinstates	Dispositions	Rate
Jan-22	343	395	115%
Feb-22	408	373	91%
Mar-22	487	539	111%
Apr-22	410	496	121%
May-22	461	598	130%
Jun-22	505	585	116%
Jul-22	391	504	129%
Aug-22	362	592	164%
Sep-22			
Oct-22			
Nov-22			
Dec-22			
Avg	421	510	121%
Total	3367	4082	



#### Avg. Number of Days to Disp. (Excl. Bank. Stays & Tax Lien & Tax Cert.)

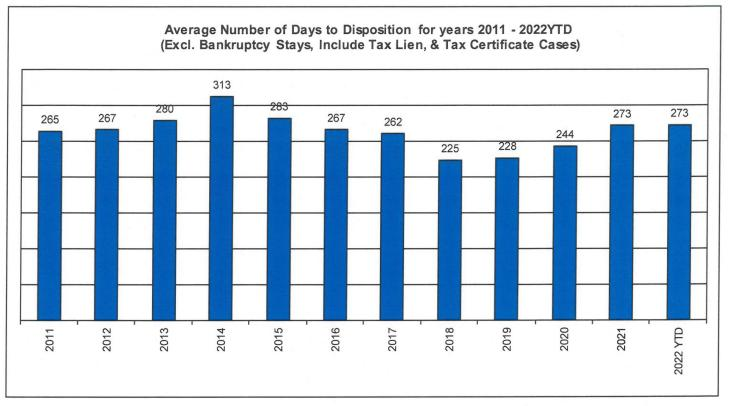
The average number of days to disposition is the number of days from filing to a final disposition entry being filed with the Clerk of Court. The data sample is based on all judicial foreclosure cases terminated by decree or dismissal (cases terminated by bankruptcy are not included) in a month. Each case is examined to determine the number of days between filing and termination with the periods that a case may have been in bankruptcy subtracted. Adding the total days of all of the cases minus bankruptcy periods and dividing by the total number of cases calculates the average. In the following chart, tax judicial foreclosure cases are excluded.

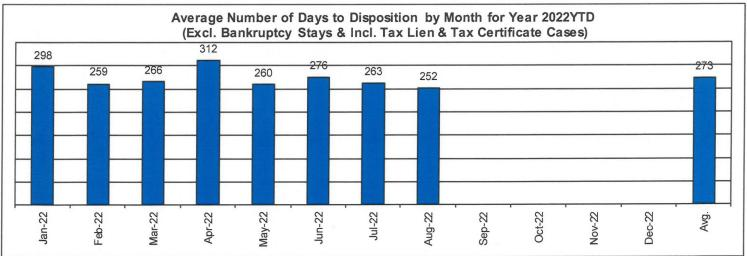




#### Avg. Number of Days to Disp. (Excl. Bank. Stays & Incl. Tax Lien & Tax Cert.)

The average number of days to disposition is the number of days from filing to a final disposition entry being filed with the Clerk of Court. The data sample is based on all Judicial Foreclosure cases terminated by decree or dismissal (cases terminated by bankruptcy are not included) in a month. Each case is examined to determine the number of days between filing and termination with the periods that a case may have been in bankruptcy subtracted. Adding the total days of all of the cases minus bankruptcy periods and dividing by the total number of cases calculates the average. In the following chart, all types of Judicial Foreclosure cases are included.



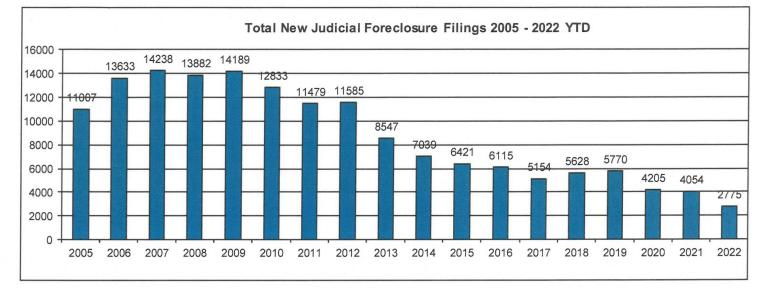




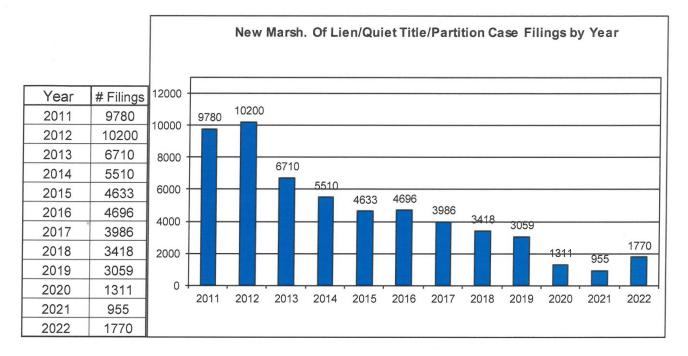
### Total New Judicial Foreclosure Filings

The following charts are provided as a historical view of new judicial foreclosure filings.

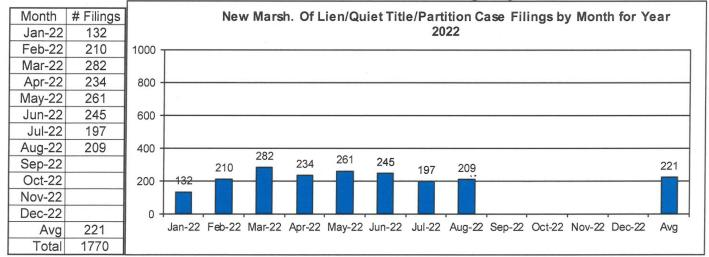
- 1. Total New Judicial Foreclosure Filings from 2005 2022 by year
- 2. Total New Marsh of Lien/Quiet Title/Partition Filings from 2011 2022 by month
- 3. Total New Tax Lien & Tax Certificate Filings for 2011 2022 by month
- 4. Total New Judicial Foreclosure Filings from 2011 2022 by month



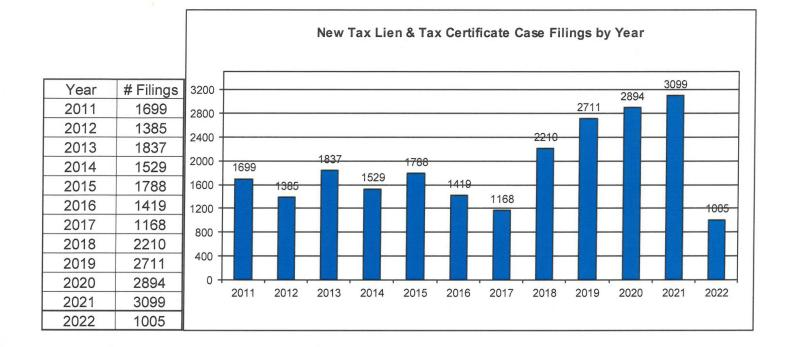
New Marsh of Lien/Quiet Title/Partition Case Filings for Years 2011 – 2022 YTD



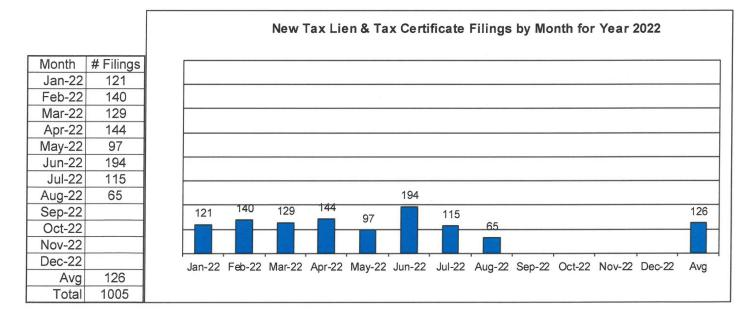
#### New Marsh of Lien/Quiet Title/Partition Case Filings by month for 2022 YTD



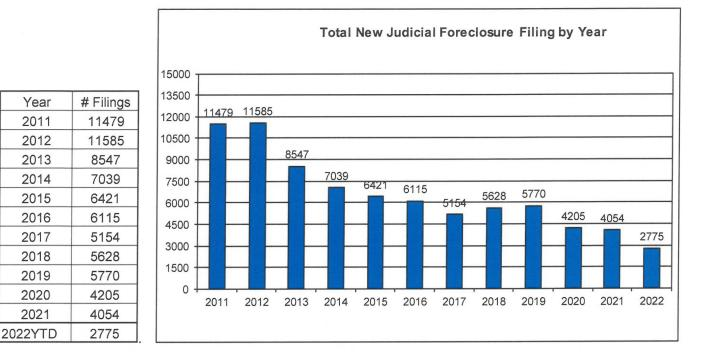
New Tax Lien & Certificate Filings for Years 2011 – 2022 YTD



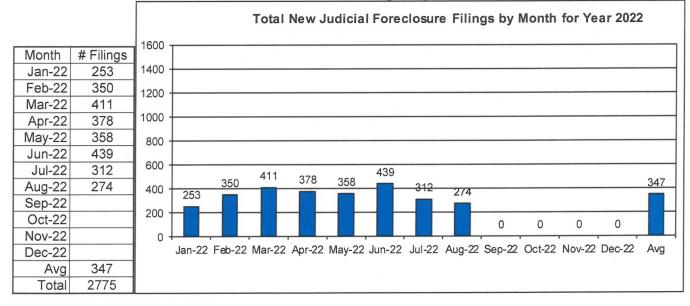
New Tax Lien & Certificate Filings by Month for Year 2022 YTD



#### Total New Judicial Foreclosure Filings Years 2011 – 2022 YTD



#### Total New Judicial Foreclosure Filings by Month for Year 2022 YTD



### Magistrate's Monthly Reports

The Magistrates' Monthly Report consists of 5 reports. Below is a description of each.

#### Magistrate's Monthly Supplemental Journal Entry Report (R415)

Retrieves total number of supplemental entries and Decrees of Confirmation of Sheriff's sale created during a specific period. A supplemental entry is any journal created by a magistrate, which does not close out a case. For example, any magistrate's order (MG) setting a hearing, any journal entry (JE) ruling on a motion, journals confirming Sheriff's sales, etc.).

#### Magistrate's Full Disposition Count by Magistrate Report (R413)

Retrieves total number of cases disposed of during a specific period. The dispositions are grouped by Magistrate and then broken down by the type of disposition (i. e. Default, Dismissed with Prejudice, Dismissed without Prejudice, etc.) This report can be printed three different ways. Including tax cases (Full Dispositions), excluding tax cases (Non-Tax Dispositions), and Tax cases only (Tax Dispositions).

#### Magistrate's Monthly Cases Referred/Reinstated Report (R418)

Retrieves newly filed cases referred to the Magistrates Dept. and cases previously disposed by the Magistrates Dept. that are reinstated and re-referred to the magistrates. The cases are separated by Tax (filing code 1465; Tax Judicial Foreclosure & 1466; Tax Certificate Judicial Foreclosure) and Non-Tax (1460; Judicial Foreclosure Marsh. Of Lien, 1480; Partition, 1470; Quiet Title, misc. (i. e. 1391; Contract Other, etc.).

#### Magistrate's Monthly Hearing Totals Report (R3146)

Retrieves total number of hearings held during one month. The hearings are grouped by Magistrate and then broken down by what type hearing was held (i. e. Default, Pretrial, etc.).

#### Magistrate's Monthly Case Load Report (R3147)

Retrieves individual caseload totals for individual magistrates during a specific period. The cases are grouped by magistrate and then broken down by case type (i. e. tax judicial foreclosure, tax certificate judicial foreclosure and non-tax judicial foreclosure).

DATE: 09/07/2022 TIME: 8:31 AM

#### OFFICE OF THE MAGISTRATES MAGISTRATE'S MONTHLY SUPPLEMENTALS BY CASE REPORTING PERIOD: AUGUST 2022

PAGE: 1 CMSR415D

#### SUPPLEMENTALS

	179
	407
	298
	271
	286
	227
	298
	241
	215
	241
	234
FOR	0
TOTAL	2897
	FOR

TOTAL

#### **CONFIRMATIONS**

2

#### DATE: 09/07/2022

TIME: 8:34 AM

#### CUYAHOGA COUNTY COURT OF COMMON PLEAS OFFICE OF THE MAGISTRATES Full Disposition Count by Magistrate REPORTING PERIOD: FROM 08/01/2022 TO 08/31/2022

Decrees Defaults Other

Dismissals Bankruptcy

Ref. Vacated

**Grand Total** 

Court Trial

369

87 254

28 214

9

0

592

PAGE: 1 CMSR413

	Dispose Type	Tax Cert.	Tax Treas.	Total
KCA	D 1	2	~	
	Bank Def	0 0	0 0	4
	Dism	1	0	i
	Ref. Vacate	0	0	(
	Court Trial Other	0	0 8	2 14
MAG'S T		1	8	28
SMB				
	Bank	0	0	(
	Def Dism	2 1	0 9	12 29
	Ref. Vacate	Ô	0	(
	<b>Court Trial</b>	0	0	7
MAG'S T	Other OTAL	0 3	30 <b>39</b>	31 <u>79</u>
mile 5 i				<u>1</u>
CD				
	Bank	0	0	C
	Def Dism	0 2	03	5 13
	Dism Ref. Vacate	2	3	13
	Court Trial	0	0	11
	Other	0	10	12
MAG'S TO	<u>OTAL</u>	2	13	<u>41</u>
JTD				
31D	Bank	0	0	1
	Def	0	0	3
	Dism	4	3	17
	Ref. Vacate Court Trial	0 0	0	0
	Other	2	24	29
MAG'S TO	DTAL	6	27	<u>50</u>
BEC				
BSG	Bank	0	0	2
	Def	Ő	Ő	1
	Dism	0	2	13
	Ref. Vacate	0	0	0
	Court Trial Other	0 0	0 19	0 24
MAG'S TO	DTAL	0	21	<u>40</u>
DKH	Bank	0	0	0
	Def	3	0	12
	Dism Def Vecato	4	9 0	33 0
	Ref. Vacate Court Trial	0	0	1
	Other	0	28	29
MAG'S TO	DTAL	7	37	<u>75</u>
ARJ	Bank	0	0	
	Def	1	0	06
	Def Dism	1 1	0 4	6 14
	Def Dism Ref. Vacate	1	0	6
ARJ	Def Dism Ref. Vacate Court Trial Other	1 1 0	0 4 0	6 14 0
	Def Dism Ref. Vacate Court Trial Other	1 1 0 0	0 4 0 0	6 14 0 1
ARJ <u>MAG'S TO</u>	Def Dism Ref. Vacate Court Trial Other	1 1 0 0 0	0 4 0 0 17	6 14 0 1 21
ARJ	Def Dism Ref. Vacate Court Trial Other <u>DTAL</u>	1 1 0 0 0 2	0 4 0 17 21	6 14 0 1 21 <b>42</b>
ARJ <u>MAG'S TO</u>	Def Dism Ref. Vacate Court Trial Other	1 1 0 0 0	0 4 0 0 17	6 14 0 1 21

ģ	U	10	3	

DATE: 09/07/2022

T

\_

# CUYAHOGA COUNTY COURT OF COMMON PLEAS OFFICE OF THE MAGISTRATES Full Disposition Count by Magistrate REPORTING PERIOD: FROM 08/01/2022 TO 08/31/2022

ГІМЕ	: 8:34 A	Μ		Full	Disposit	OD: FR
	MagID	Dispose Type	Tax Cert.	Tax Treas.	Total	
		Ref. Vacate	0	0	0	
		<b>Court Trial</b>	0	0	1	
		Other	1	13	16	
	MAG'S 1	TOTAL	2	21	<u>42</u>	
	MK					
		Bank	0	0	2	
		Def	1	Ő	14	
		Dism	3	4	22	
		Ref. Vacate	0	0	0	
		<b>Court Trial</b>	0	0	3	
		Other	1	14	18	
	MAG'S 1	OTAL	5	18	<u>59</u>	
2	PL					
	112	Bank	0	0	0	
		Def	2	0	6	
		Dism	2	5	33	
		Ref. Vacate	0	0	0	
		<b>Court Trial</b>	0	0	1	
		Other	0	13	13	
	MAG'S T	OTAL	4	18	<u>53</u>	
	GL					
	343	Bank	0	1	1	
		Def	5	0	15	
		Dism	1	5	19	
		Ref. Vacate	0	0	0	
		<b>Court Trial</b>	0	0	1	
		Other	0	46	47	
	MAG'S T	OTAL	6	52	<u>83</u>	

**DATE:** 09/07/2022 **TIME:** 08:35 AM

#### OFFICE OF THE MAGISTRATES MAGISTRATE'S MONTHLY REF/REIN CASES FROM 08/01/2022 TO 08/31/2022

**CMSR418** 

MAGISTRATE			NEW REFE				REINSTA		
		Tax Treas.	Tax Cert.	Non-Tax	Total	Tax Treas.	Tax Cert.	Non-Tax	Total
AUGUSTYN/KEVIN/C		4	0	26	30	0	0	0	0
BUCHA/STEPHEN/M		6	0	23	29	0	0	0	0
DAY/CHRISTOPHER/		8	0	28	36	0	0	1	1
DYKE/JOHN/T		7	2	24	33	0	0	2	2
GOZELANCZYK/BRIAN/S		6	0	26	32	0	0	0	0
HEGYES/DEAN/K		6	4	31	41	1	0	1	2
JACKSON/AMY/R		7	0	27	34	0	0	0	0
JACKSON/JIM/L		2	0	22	24	0	0	0	0
KLEIN/MONICA/		6	0	28	34	0	0	0	0
LUCAS/PAUL/		3	1	27	31	0	0	0	0
LUNSFORD/GINA/		8	0	24	32	0	0	1	1
TOTAL		63	7	286	356	1	0	5	6
COMBINED TOTAL	362								

DATE: 09/07/2022 TIME: 08:36 AM

#### **OFFICE OF THE MAGISTRATES** MAG MONTHLY HEARING TOTALS Reporting Period: August 2022

735

Monthly Hearing Total

PAGE: 1 CMSR3146

AUGUSTYN	
Default Hearings	0
Tax Hearings Pretrials	0 54
TOTAL:	54
BUCHA	0
Default Hearings Tax Hearings	0
Pretrials	108
TOTAL:	108
DAY	0
Default Hearings Tax Hearings	0
Pretrials	55
TOTAL:	55
DYKE	
Default Hearings	3
Tax Hearings Pretrials	3 35
TOTAL:	41
GOZELANCZYK	
Default Hearings	0
Tax Hearings	0
Pretrials	71
TOTAL:	71
HEGYES	
Default Hearings	0
Tax Hearings Pretrials	0
	66
TOTAL:	66
JACKSON	
Default Hearings	0
Tax Hearings	0
Pretrials	64
TOTAL:	64
JACKSON	2 11
Default Hearings	0 (
Tax Hearings Pretrials	0 72
TOTAL:	72
KLEIN	0
Default Hearings Tax Hearings	0
Pretrials	69
TOTAL:	69
LUCAS	
Default Hearings	2
Tax Hearings	2 2
Pretrials	57

DATE: 09/07/2022 TIME: 08:36 AM

#### OFFICE OF THE MAGISTRATES MAG MONTHLY HEARING TOTALS Reporting Period: August 2022

TOTAL:	61
LUNSFORD	
Default Hearings	0
Tax Hearings	0
Pretrials	74
TOTAL:	74

PAGE: 2 CMSR3146 DATE: 09/07/2022 TIME: 8:38 AM

#### Office of the Magistrates Magistrate's Monthly Case Load MONTH AUGUST 2022

PAGE: 1 CMSR3147

		MONTH: AUG			
Magistrate Name	Non Tax Total	Tax Cert.	Tax Treas.	Total Tax	Total Cases
AUGUSTYN	97	15	67	82	179
BUCHA	166	14	141	155	321
DAY	145	16	66	82	227
DYKE	133	10	58	68	201
GOZELANCZYK	213	19	137	156	369
HEGYES	235	22	145	167	402
JACKSON	167	18	163	181	348
JACKSON	191	13	152	165	356
KLEIN	165	21	139	160	325
LUCAS	152	13	139	152	304
LUNSFORD	161	17	110	127	288
WEISS	0	0	1	1	1
Non T	ax Total: 1825 Cert.	Tax Total: 178 Tax Tr	eas. Total: 1318 Tot	tal Tax: 1496 Tota	l Cases: 3321



#### Report CMSR1062 - Judicial Foreclosure Statistics by Judge

Report CMSR1062 provides a list of judicial foreclosure case activity for each Judge. The report identifies how many cases were pending at the beginning of the period. The new cases filed and cases that were transferred in or reactivated are added to the number pending at the beginning of the period. It then shows the type and number of terminations for the period. The total terminations are subtracted from the total pending which provides the pending at the end of the period.

DATE: 09/07/2022 TIME: 08:24 AM Foreclosure Statistics by Judge Reporting Period: August 2022

PAGE: 1 CMSR1062

Judge									
AMBROSE, DICK Pending at Beg of Period		New Cases Filed	Cases Tra	Cases Transferred In / Reactivated					
Terminations Bankruptcy 0	Default 0	RefVacated 0	Court Trial 0	Dismiss 0	Other 0	1 Total 0			
				Total Pending at	End of Period	1			
BELL, RICHARD A					5				
Pending at Beg of Period 110		New Cases Filed 8	Cases Tra	nsferred In / Reactiv 1	vated	Total 119			
Terminations Bankruptcy	Default	RefVacated	Court Trial	Dismiss	Other	Total			
0	1	0	0	12	9	22			
				Total Pending at 1	End of Period	97			
CALABRESE, DEENA R Pending at Beg of Period 136		New Cases Filed 9	Cases Tran	Cases Transferred In / Reactivated 0					
Terminations Bankruptcy 0	Default 7	RefVacated 0	Court Trial 0	Dismiss 4	Other 8	Total 19			
				Total Pending at I	End of Period	126			
CALLAHAN, KENNETH R									
Pending at Beg of Period 104 Terminations		New Cases Filed 12	Cases Tran	nsferred In / Reactiv 1	ated	Total 117			
Bankruptcy 0	Default 5	RefVacated 0	Court Trial 0	Dismiss 4	Other 6	Total 15			
				Total Pending at H	End of Period	102			
CLANCY, MAUREEN Pending at Beg of Period 87		New Cases Filed 9	Cases Tran	Cases Transferred In / Reactivated					
Terminations Bankruptcy	Default	RefVacated	Court Trial	Dismiss	Other	Total			
1	3	0	0	6	6	16			
				Total Pending at E	ind of Period	80			
COLLIER-WILLIAMS, CASSANDRA Pending at Beg of Period 89		New Cases Filed 9	Cases Tran	sferred In / Reactive	ated	Total 99			
Terminations Bankruptcy 0	Default 1	RefVacated 0	Court Trial 0	Dismiss 3	Other 2	Total 6			
				Total Pending at E	nd of Period	93			
ORRIGAN, BRIAN J Pending at Beg of Period 116		New Cases Filed 9	Cases Tran	sferred In / Reactiva 0	nted	Total 125			
Terminations Bankruptcy	Default	RefVacated	Court Trial	Dismiss	Other	Total			
Ванкгиртсу 0	Default 9	0	0	Distiliss 6	24	10ta1 39			
				Total Pending at E	nd of Period	86			

CORRIGAN, PETER J

Foreclosure Statistics by Judge

DATE: 09/07/2022 TIME: 08:24 AM

Reporting Period: August 2022

Judge						
Pending at Beg of Period 59	1	New Cases Filed 5	Cases Tran	nsferred In / Reactiv 1	Tota 65	
Terminations Bankruptcy 0	Default 1	RefVacated 0	Court Trial 0	Dismiss 4	Other 8	Tota 13
				Total Pending at l	End of Period	52
FUERST, NANCY A Pending at Beg of Period 82	]	New Cases Filed 5	Cases Tran	nsferred In / Reactiv 0	rated	Total 87
Terminations Bankruptcy 0	Default 3	RefVacated 0	Court Trial 0	Dismiss 3	Other 4	Total 10
				Total Pending at I	End of Period	77
GALL, STEVEN E Pending at Beg of Period 100	1	New Cases Filed 8	Cases Trar	nsferred In / Reactiv 0	ated	Total 108
Terminations Bankruptcy 0	Default 2	RefVacated 0	Court Trial 0	Dismiss 3	Other 4	Total 9
				Total Pending at E	End of Period	99
GALLAGHER, HOLLIE L Pending at Beg of Period 66	ľ	New Cases Filed 8	Cases Tran	nsferred In / Reactiv 1	ated	Total 75
Terminations Bankruptcy 0	Default 4	RefVacated 0	Court Trial 0	Dismiss 5	Other 5	Total 14
				Total Pending at E	ind of Period	61
GALLAGHER, KELLY ANN Pending at Beg of Period 132	Ν	New Cases Filed 7	Cases Transferred In / Reactivated 0			Total 139
Terminations Bankruptcy 1	Default 0	RefVacated 0	Court Trial 0	Dismiss 5	Other 11	Total 17
				Total Pending at E	nd of Period	122
GALLAGHER, SHANNON M Pending at Beg of Period 144 Terminations	Ν	lew Cases Filed 2	Cases Tran	sferred In / Reactiva 0	ated	Total 146
Bankruptcy 0	Default 7	RefVacated 0	Court Trial 0	Dismiss 7	Other 13	Total 27
				Total Pending at E	nd of Period	119
AUL, DANIEL Pending at Beg of Period 129	N	ew Cases Filed	Cases Trans	sferred In / Reactiva 0	ted	Total 140
Terminations Bankruptcy 1	Default 4	RefVacated 0	Court Trial 0.	Dismiss 4	Other 6	Total 15
				Total Pending at En	nd of Period	125

Foreclosure Statistics by Judge

DATE: 09/07/2022 TIME: 08:24 AM

Reporting Period: August 2022

PAGE: 3 CMSR1062

Judge	3					
Pending at Beg of Period 119	1	New Cases Filed 9	Cases Tra	nsferred In / Reactiv 0	Total 128	
Terminations Bankruptcy 1	Default 5	RefVacated 0	Court Trial 0	Dismiss 5	Other 9	Total 20
				Total Pending at 1	End of Period	108
JONES, WANDA C Pending at Beg of Period 106	1	New Cases Filed 8	Cases Tra	nsferred In / Reactiv 0	vated	Total 114
Terminations Bankruptcy 0	Default 0	RefVacated 0	Court Trial 0	Dismiss 3	Other 5	Total 8
				Total Pending at I	End of Period	106
KILBANE, ASHLEY Pending at Beg of Period 87	٦	New Cases Filed 9				
Terminations Bankruptcy 1	Default 0	RefVacated 0	Court Trial 0	Dismiss 2	Other 7	Total 10
				Total Pending at H	End of Period	87
MAJER, MARK R Pending at Beg of Period 62	Ν	lew Cases Filed 6	Cases Trar	ated	Total 69	
Terminations Bankruptcy 0	Default 1	RefVacated 0	Court Trial 0	Dismiss 2	Other 3	Total 6
				Total Pending at E	end of Period	63
MATIA, DAVID T Pending at Beg of Period 132 Terminations	N	lew Cases Filed 10	Cases Transferred In / Reactivated			Total 143
Bankruptcy 0	Default 3	RefVacated 0	Court Trial 0	Dismiss 12	Other 10	Total 25
				Total Pending at E	nd of Period	118
MCCORMICK, TIMOTHY Pending at Beg of Period 91	N	ew Cases Filed 10	Cases Tran	sferred In / Reactive 0	ated	Total 101
Terminations Bankruptcy 1	Default 1	RefVacated 0	Court Trial 0	Dismiss 2	Other 7	Total 11
				Total Pending at E	nd of Period	90
ACDONNELL, NANCY R Pending at Beg of Period 4	N	ew Cases Filed 0	Cases Tran	sferred In / Reactiva 0	ited	Total 4
Terminations Bankruptcy 0	Default 0	RefVacated 0	Court Trial 0	Dismiss 0	Other 0	Total 0
				Total Pending at E	nd of Period	4

MCGINTY, WILLIAM T

Foreclosure Statistics by Judge

DATE: 09/07/2022 TIME: 08:24 AM

Reporting Period: August 2022

Judge						
Pending at Beg of Period 95	]	New Cases Filed	Cases Tra	Total 103		
Terminations	1			1	0.1	
Bankruptcy 0	Default 2	RefVacated 0	Court Trial 0	Dismiss 4	Other 15	Total 21
				Total Pending at 1	End of Period	82
MIDAY, SHERRIE Pending at Beg of Period	ז	New Cases Filed	Cases Tra	nsferred In / Reactiv	vated	Total
122	-	5		0		127
Terminations Bankruptcy	Default	RefVacated	Court Trial	Dismiss	Other	Total
1	0	0	0	9	6	16
				Total Pending at I	End of Period	111
				Total I chung at I		111
D'DONNELL, JOHN P Pending at Beg of Period	۲.	New Cases Filed	Cases Tro	nsferred In / Reactiv	rated	Total
70	1	12	Cases IIa	2	ated	84
Terminations		D (17 / 1		D' '	01	T. ( . 1
Bankruptcy 0	Default 0	RefVacated 0	Court Trial 0	Dismiss 1	Other 4	Total 5
				Total Pending at E	and of Doried	79
		19				
RUSSO, JOHN J Pending at Beg of Period	N	lew Cases Filed	Cases Trat	nsferred In / Reactiv	ated	Total
102	1.	sew Cases Filed	Cases IIai		ateu	107
Terminations				Distant	Other	T-+-1
Bankruptcy 0	Default 2	RefVacated 0	Court Trial 0	Dismiss 8	Other 9	Total 19
				Total Pending at E	and of Period	88
						00
RUSSO, MICHAEL J Pending at Beg of Period	N	lew Cases Filed	Cases Trar	nsferred In / Reactive	ated	Total
80	1	9	Cases IIa	0		89
Terminations	Defeelt	Dellastal	Count Trial	Diamian	Other	Tatal
Bankruptcy 0	Default 1	RefVacated 0	Court Trial 0	Dismiss 4	Other 4	Total 9
					1 (D 1 1	0.0
				Total Pending at E	nd of Period	80
RUSSO, NANCY MARGARET						<b>T</b> + 1
Pending at Beg of Period 55	N	lew Cases Filed	Cases Tran	nsferred In / Reactiva 1	ated	Total 67
Terminations				1		07
Bankruptcy	Default 1	RefVacated 0	Court Trial 0	Dismiss 9	Other 4	Total 15
1	1	0	0	9	4	
C.				Total Pending at E	nd of Period	52
AFFOLD, SHIRLEY STRICKLAND						
Pending at Beg of Period	N	ew Cases Filed	Cases Tran	sferred In / Reactive	ited	Total
Terminations 115		11		1		- 127
Bankruptcy	Default	RefVacated	Court Trial	Dismiss	Other	Total
0	3	0	0	4	11	18
				Total Pending at En	1.00 1	109

SANTOLI, ANDREW J.

#### Foreclosure Statistics by Judge

DATE: 09/07/2022 TIME: 08:24 AM

Reporting Period: August 2022

Judge									
Pending at Beg of Period 118		New Cases Filed 7	Cases Tra	Total 125					
Terminations Bankruptcy 0	Default 1	RefVacated 0	Court Trial 0						
				Total Pending at I	End of Period	101			
SHAUGHNESSY, MICHAEL P Pending at Beg of Period 97		New Cases Filed 6	Cases Tra	nsferred In / Reactiv 0	rated	Total 103			
Terminations Bankruptcy 0	Default 5	RefVacated 0	Court Trial 0	Dismiss 3	Other 7	Total 15			
				Total Pending at I	End of Period	88			
SHEEHAN, BRENDAN J Pending at Beg of Period 49		New Cases Filed 2	Cases Tran	nsferred In / Reactiv 1	ated	Total 52			
Terminations Bankruptcy 1	Default 1	RefVacated 0	Court Trial 0	Dismiss 6	Other 1	Total 9			
				Total Pending at E	End of Period	43			
SUTULA, JOHN D Pending at Beg of Period 109		New Cases Filed 6	Cases Trar	Cases Transferred In / Reactivated					
Terminations Bankruptcy 0	Default 1	RefVacated 0	Court Trial Dismiss Other 0 4 4			Total 9			
				Total Pending at E	ind of Period	107			
SUTULA, KATHLEEN ANN Pending at Beg of Period 76		New Cases Filed 12	Cases Tran	ated	Total 89				
Terminations Bankruptcy 0	Default 1	RefVacated 0	Court Trial 0	Dismiss 2	Other 12	Total 15			
				Total Pending at E	nd of Period	74			
SYNENBERG, JOAN Pending at Beg of Period 116		New Cases Filed	Cases Tran	sferred In / Reactiva 0	ated	Total 128			
Terminations Bankruptcy 0	Default 3	RefVacated 0	Court Trial 0	Dismiss 9	Other 9	Total 21			
				Total Pending at E	nd of Period	107			
URNER, DEBORAH M Pending at Beg of Period 118	1	New Cases Filed 5	Cases Tran	sferred In / Reactiva 1	ited	Total 124			
Terminations Bankruptcy 0	Default 4	RefVacated 0	Court Trial 0	Dismiss 3	Other 9	Total 16			
				Total Pending at E	nd of Period	108			

VODREY, WILLIAM F. B.

Foreclosure Statistics by Judge

Reporting Period: August 2022

PAGE: 6 CMSR1062

DATE:	09/07/2022	Foreclosure Statist
TIME:		Reporting Period: Au
Judge		

Pendin	ng at Beg of Period 134	Ν	lew Cases Filed 10	Cases Tran	Cases Transferred In / Reactivated						
Terminations											
	Bankruptcy	Default	RefVacated	Court Trial	Dismiss	Other	Tota				
	0	4	0	0	9	0	13				
					Total Pending at E	End of Period	13				



# Monthly Summary

# MONTHLY SUMMARY August 2022

TRIALS																
		ASSIGNED JURY COURT							Г	PENDING						
NAME	PEND	CV	CR	TOT	CV	CR	TOT	CV	CR	тот	DISP	CV	FR	CR	TOT	-
Richard A. Bell	429	45	35	80	0	0	0	1	0	1	104	182	95	128	405	+ 24
Deena R. Calabrese	454	45	41	86	0	0	0	0	0	0	85	181	126	148	455	- 1
Kenneth R. Callahan	475	49	30	79	0	0	0	1	0	1	77	224	101	152	477	- 2
Maureen Clancy	373	41	31	72	0	2	2	0	1	1	80	181	80	104	365	+ 8
Cassandra Collier-Willia	521	45	38	83	0	0	0	0	0	0	73	213	91	227	531	- 10
Brian J. Corrigan	583	42	31	73	0	2	2	0	0	0	85	334	82	155	571	+ 12
Peter J. Corrigan	526	42	33	75	0	0	0	0	0	0	83	285	50	183	518	+ 8
Nancy A. Fuerst	408	44	32	76	0	0	0	0	0	0	83	227	77	97	401	+ 7
Steven E. Gall	484	44	41	85	0	0	0	0	0	0	81	225	98	165	488	- 4
Hollie L. Gallagher	375	45	36	81	0	2	2	0	0	0	78	211	60	107	378	- 3
Kelly A. Gallagher	445	45	35	80	0	0	0	0	0	0	102	211	122	90	423	+ 22
Shannon M. Gallagher	473	43	33	76	0	0	0	1	0	1	101	221	118	109	448	+ 25
Daniel Gaul	585	46	45	91	0	2	2	0	1	1	101	224	125	226	575	+ 10
Emily Hagan	499	48	42	90	1	1	2	0	0	0	76	221	108	184	513	- 14
Wanda C. Jones	535	45	31	76	1	0	1	1	0	1	87	208	105	211	524	+ 11
Ashley Kilbane	505	46	37	83	0	0	0	0	1	1	110	216	86	176	478	+ 27
Mark R. Majer	521	45	46	91	0	0	0	0	0	0	90	221	62	239	522	- 1
David T. Matia	425	46	42	88	0	1	1	1	1	2	82	198	118	115	431	- 6
Timothy McCormick	408	46	36	82	1	0	1	0	0	0	75	227	90	98	415	- 7
William T. McGinty	501	42	27	69	0	0	0	0	1	1	78	262	82	148	492	+ 9
Sherrie Miday	554	46	32	78	0	1	1	1	0	1	77	278	110	167	555	- 1
John P. O'Donnell	405	47	32	79	0	0	0	0	0	0	66	212	78	128	418	- 13
John J. Russo	385	41	24	65	0	0	0	0	0	0	73	186	87	104	377	+ 8
Michael J. Russo	472	43	30	73	0	0	0	1	0	1	85	236	79	145	460	+ 12
Nancy Margaret Russo	229	49	33	82	0	1	1	0	1	1	99	101	52	59	212	+ 17
Shirley Strickland Saffold	497	46	38	84	0	1	1	0	0	0	67	194	108	212	514	- 17
Andrew J. Santoli	487	44	35	79	1	0	1	0	0	0	113	246	101	106	453	+ 34
Michael P. Shaughnessy	398	47	35	82	0	0	0	0	0	0	86	171	86	137	394	+ 4
Brendan J. Sheehan	177	23	12	35	0	0	0	0	0	0	28	105	42	37	184	- 7
John D. Sutula	701	45	55	100	1	0	1	0	0	0	83	329	105	284	718	- 17
Kathleen Ann Sutula	516	45	30	75	0	0	0	0	0	0	75	227	74	215	516	0
Joan Synenberg	433	42	32	74	1	0	1	1	0	1	73	237	107	90	434	- 1
Deborah M. Turner	583	48	44	92	0	1	1	0	1	1	98	261	106	210	577	+ 6
William F.B. Vodrey	594	43	43	86	0	2	2	0	0	0	97	227	129	227	583	+ 11
TOTALS	15956	1503	1197	2700	6	16	22	8	7	15	2851	7482	3140	5183	15805	+ 151



# Year to Date Summary

# SUMMARY FOR THE COURT January - August 2022

		E.	TRIALS JURY COURT													
	DEMD		SIGN		CV	CR	TOT	CV		ΤΟΤ	DISP	CV	PEND FR	ING CR	тот	+
NAME	PEND	CV	CR	TOT	CV											. 50
Richard A. Bell	464	346	274	620	1	5	6	3	0	3	679	182	95	128	405	+ 59
Deena R. Calabrese	470	336	273	609	1	3	4	0	5	5	624	181	126	148	455	+ 15
Kenneth R. Callahan	409	350	230	580	0	5	5	1	0	1	512	224	101	152	477	- 68
Maureen Clancy	444	335	253	588	0	6	6	3	1	4	667	181	80	104	365	+ 79
Cassandra Collier-Willia	556	343	288	631	0	0	0	0	0	0	656	213	91	227	531	+ 25
Brian J. Corrigan	676	328	234	562	0	4	4	3	4	7	667	334	82	155	571	+ 105
Peter J. Corrigan	545	314	268	582	0	1	1	0	1	1	609	285	50	183	518	+ 27
Nancy A. Fuerst	489	325	234	559	1	5	6	0	2	2	647	227	77	97	401	+ 88
Steven E. Gall	560	327	287	614	0	0	0	1	0	1	686	225	98	165	488	+ 72
Hollie L. Gallagher	425	339	217	556	0	3	3	0	3	3	603	211	60	107	378	+ 47
Kelly A. Gallagher	526	332	265	597	0	2	2	1	0	1	700	211	122	90	423	+ 103
Shannon M. Gallagher	606	339	236	575	1	3	4	2	1	3	733	221	118	109	448	+ 158
Daniel Gaul	581	342	301	643	0	7	7	0	2	2	649	224	125	226	575	+ 6
Emily Hagan	487	337	298	635	1	8	9	3	2	5	609	221	108	184	513	- 26
Wanda C. Jones	617	340	246	586	3	2	5	5	4	9	679	208	105	211	524	+ 93
Ashley Kilbane	590	333	258	591	0	4	4	3	4	7	703	216	86	176	478	+ 112
Mark R. Majer	513	344	293	637	1	3	4	0	0	0	628	221	62	239	522	- 9
David T. Matia	476	341	245	586	0	3	3	3	2	5	631	198	118	115	431	+ 45
Timothy McCormick	456	339	251	590	2	2	4	3	3	6	631	227	90	98	415	+ 41
William T. McGinty	543	325	244	569	2	1	3	0	10	10	620	262	82	148	492	+ 51
Sherrie Miday	594	339	244	583	0	2	2	3	9	12	622	278	110	167	555	+ 39
John P. O'Donnell	451	344	279	623	3	4	7	2	2	4	656	212	78	128	418	+ 33
John J. Russo	401	321	257	578	0	1	1	0	3	3	602	186	87	104	377	+ 24
Michael J. Russo	492	330	261	591	2	4	6	1	1	2	623	236	79	145	460	+ 32
Nancy Margaret Russo	279	369	226	595	0	2	2	3	3	6	662	101	52	59	212	+ 67
Shirley Strickland Saffold	586	337	266	603	0	8	8	2	0	2	675	194	108	212	514	+ 72
Andrew J. Santoli	491	331	249	580	1	1	2	0	2	2	618	246	101	106	453	+ 38
Michael P. Shaughnessy	517	338	261	599	0	1	1	3	2	5	722	171	86	137	394	+ 123
Brendan J. Sheehan	156	172	90	262	1	0	1	0	1	1	234	105	42	37	184	- 28
John D. Sutula	735	336	364	700	2	4	6	2	1	3	717	329	105	284	718	+ 17
Kathleen Ann Sutula	498	352	256	608	0	3	3	1	1	2	590	227	74	215	516	- 18
Joan Synenberg	473	329	228	557	1	2	3	2	0	2	596	237	107	90	434	+ 39
Deborah M. Turner	610	338	312	650	2	2	4	0	2	2	683	261	106	210	577	+ 33
William F.B. Vodrey	628	329	286	615	0	6	6	2	0	2	660	227	129	227	583	+ 45
TOTALS	17344	11280	8774	20054	25	107	132	52	71	123	21593	7482	3140	5183	15805	+ 1539



# **Corrections/Adjustments**