

Statistics Report September 2022

Brendan J. Sheehan Administrative and Presiding Judge

TABLE OF CONTENTS

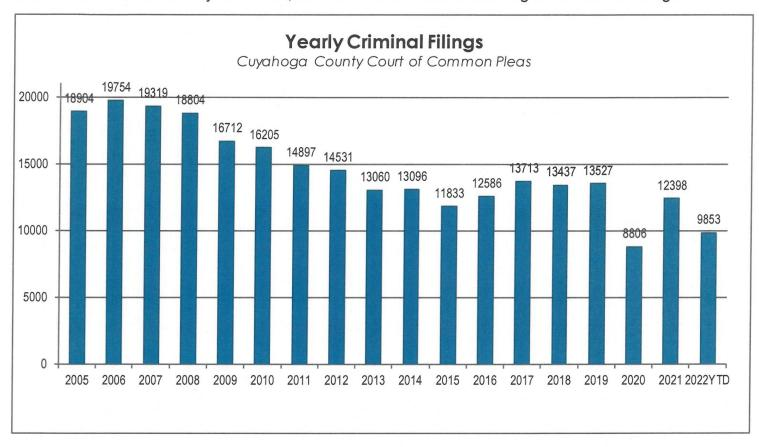
Criminal Statistics

Newly Filed, Re-Activated and Transferred in Cases	4
Yearly Criminal Terminations	
Pending Criminal Cases End of Period	
Clearance Rate	7
Arrest to Disposition Timeline	8
Average Arrest to Disposition Timeline (Jail Cases)	
Average Arrest to Disposition Timeline (Non-Jail Cases)	
Average Arrest to Disposition Timeline (Jail and Non-Jail Cases)	
Yearly Average Arrest to Disposition Timeline	12
Indictments and Informations Filed With the Clerk of Courts	13
Bail Case Arraignment Activity	14
Overall Arraignment Statistics	15
Foreclosure Statistics	
Total Pending Judicial Foreclosure Cases Referred to Magistrates	17
Total Pending Tax Lien & Certificate Cases Referred to Magistrates	18
Percentage of Pending Judicial Foreclosure Cases By Filing Year	
Judicial Foreclosure Clearance Rate Year 2022	20
Avg. Number of Days to Disp. (Excl. Bank. Stays & Tax Lien & Tax Cert.)	21
Avg. Number of Days to Disp. (Excl. Bank. Stays & Incl. Tax Lien & Tax Cert.)	22
Total New Judicial Foreclosure Filings	23
New Marsh of Lien/Quiet Title/Partition Case Filings for Years 2011 – 2022 YTD	24
New Marsh of Lien/Quiet Title/Partition Case Filings by month for 2022 YTD	24
New Tax Lien & Certificate Filings for Years 2011 – 2022 YTD	25
New Tax Lien & Certificate Filings by Month for Year 2022 YTD	25
Total New Judicial Foreclosure Filings Years 2011 – 2022 YTD	26
Total New Judicial Foreclosure Filings by Month for Year 2022 YTD	26
Magistrate's Monthly Reports	27
Report CMSR1062 - Judicial Foreclosure Statistics by Judge	35
Monthly Summary	41
Year to Date Summary	43
Corrections/Adjustments	45

Criminal Case Statistics

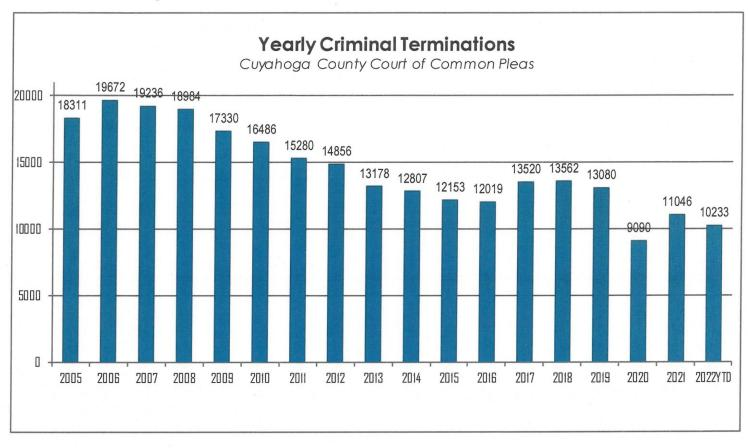
Newly Filed, Re-Activated and Transferred in Cases

The following chart is a representation of all filed cases in Cuyahoga County Court of Common Pleas from 2005 – September 2022. Newly filed cases are defined as having been arraigned and assigned to a Judge. Re-activated cases are defined as cases where a defendant was unavailable for trial and has now become ready to proceed. Transferred cases are defined as cases moved from one judge's docket to another. This could be due to re-assignment to a Mental Health Judge or after additional information indicates that by Court rule, the case should have been assigned to another Judge.



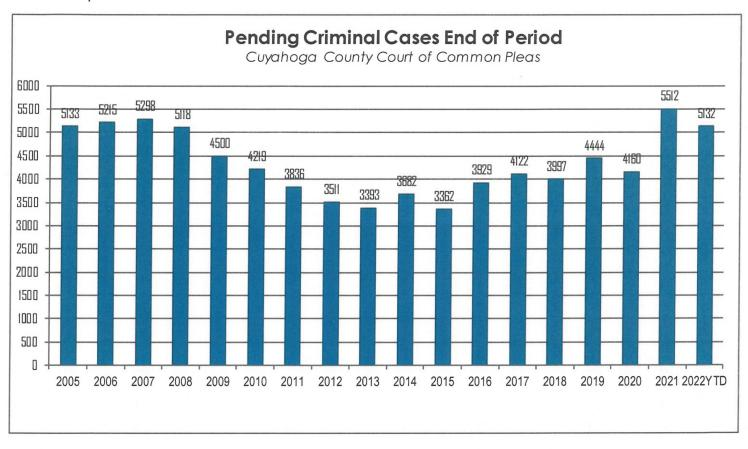
Yearly Criminal Terminations

The following chart represents cases that have been terminated by the court from 2005 – September 2022. These cases have been terminated either by trial; plea, dismissal or a defendant is unavailable for trial or sentencing.



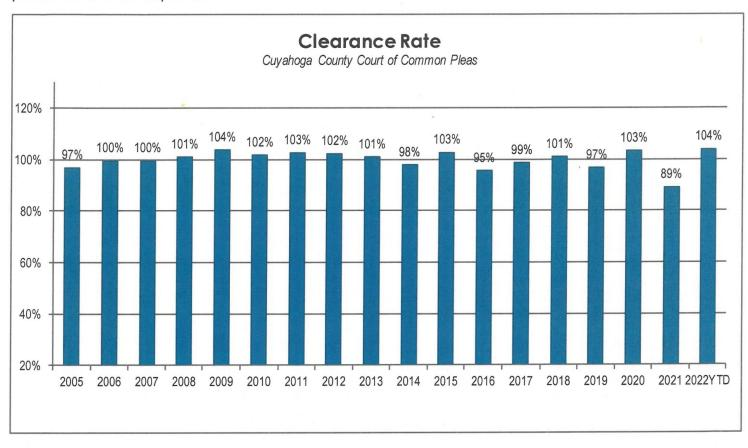
Pending Criminal Cases End of Period

The following chart represents the total number of cases pending at the end of the reporting period from 2005 – September 2022. Pending criminal cases at the end of the period is determined by adding the total number of pending cases at the beginning of the reporting period, and all newly filed, re-activated and transferred in cases. The total number of cases terminated in the period is subtracted from the sum total pending at the beginning of the period to give the value pending at the end of the period.



Clearance Rate

The Clearance Rate is the total number of outgoing cases as a percentage of the number of incoming cases. Clearance rate measures whether the court is keeping up with its incoming caseload. If cases are not disposed in a timely manner, a backlog of cases awaiting disposition will grow. A Clearance Rate of 100% indicates that at least as many cases have been filed, reopened, or reactivated in a period have been disposed.



Arrest to Disposition Timeline

Arrest to disposition timeline is a method to measure how felony cases flow through the Cuyahoga County Criminal Justice System. By capturing how long a case takes to move from stage to stage, we can examine where problems may exist and where potential improvements in case processing can be made.

The source data was extracted from the Cuyahoga County Court of Common Pleas Case Management System. The overall population of sample data was based on cases terminated in a given month excluding cases that have gone through diversion programs. A case is defined as a defendant and all charges involved in a single incident. The period for the extracted data is from September 2022.

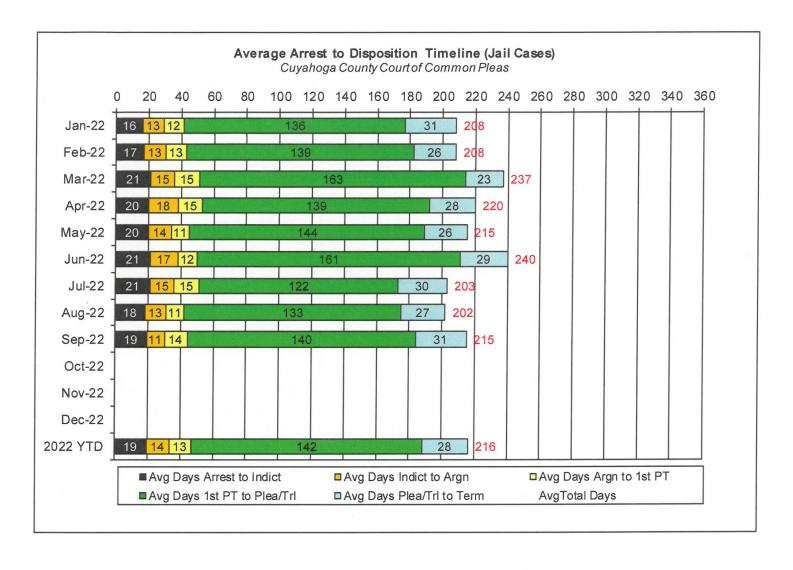
The stages examined were:

Arrest to Indictment
Indictment to Arraignment
Arraignment to 1st Pre-Trial
1st Pre-Trial to Plea/Trial
Plea/Trial to Termination

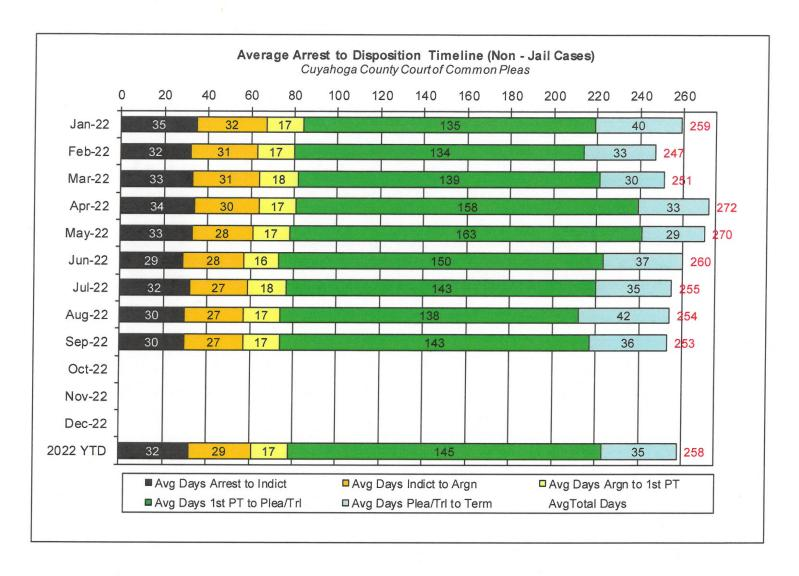
Due to the fact that each case may or may not have all of the stage date elements, a method to arrive at stage averages was applied. For a case to be included in the average for a stage there would need to be both dates for the given stage. A case would be included in the Arrest to Indictment stage if both arrest date and indictment date were available. This method was applied to each of the five stages. Next we calculated the total number of cases that met the date criteria for each of the ranges and also the total number of days between each date. To arrive at an average, the total number of days for each case in each range was calculated and divided by the total number of cases that met the date criteria. If a case had a time period or periods where the defendant was capiased or referred to the Psych Clinic, that amount of time was subtracted from the appropriate range. For re-indicted cases, the original arrest date is used.

The following three charts are for Jail, Non-Jail and combined Jail and Non-Jail cases. Jail and Non-Jail cases are defined by the posting of bond prior to plea or trial.

Average Arrest to Disposition Timeline (Jail Cases)



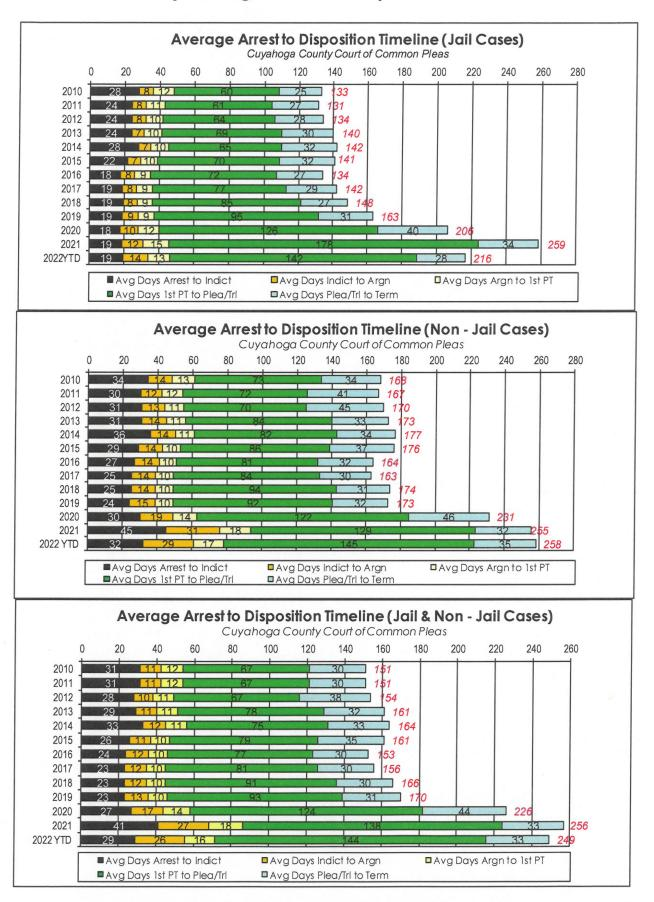
Average Arrest to Disposition Timeline (Non-Jail Cases)



Average Arrest to Disposition Timeline (Jail and Non-Jail Cases)

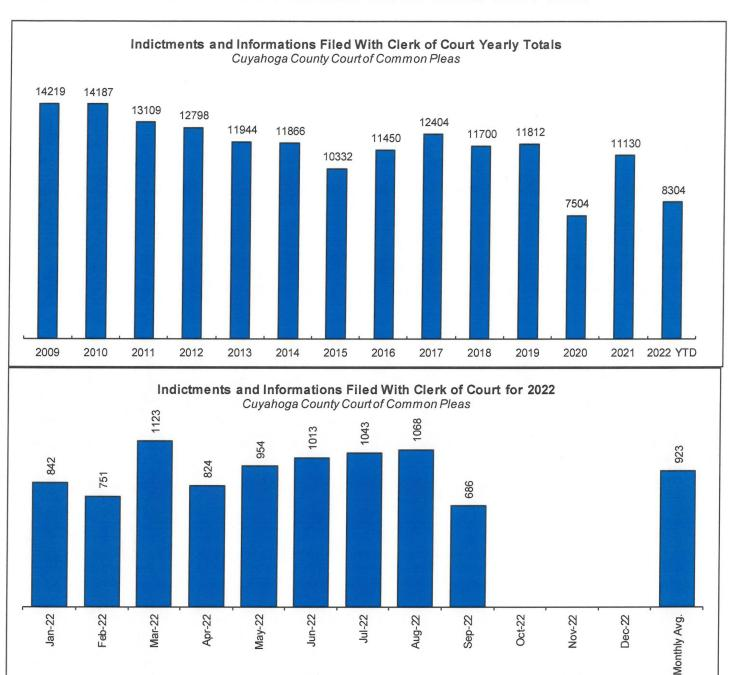


Yearly Average Arrest to Disposition Timeline



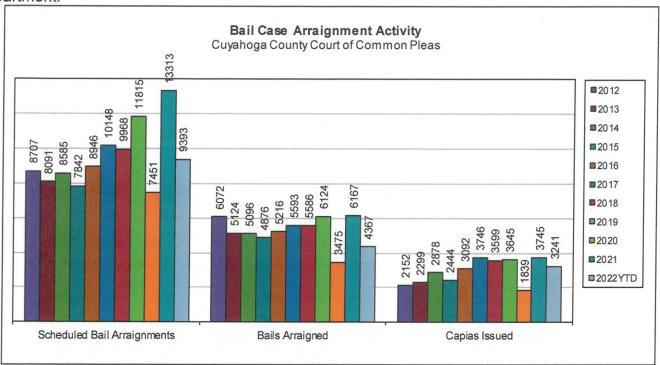
Indictments and Informations Filed With the Clerk of Courts

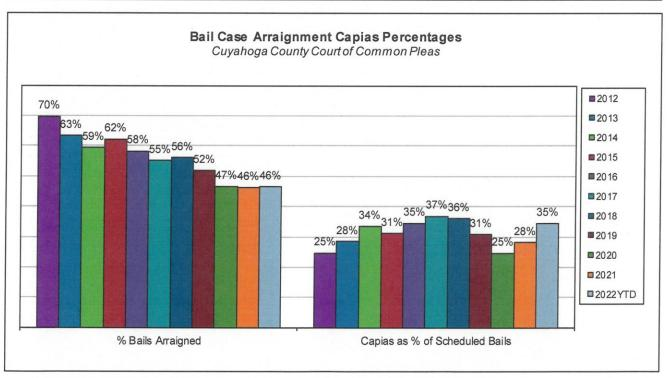
The following charts are reflective of Indictments and Informations filed with the Criminal Clerk of Courts from 2009. The source for this information was the Criminal Clerk's Office.



Bail Case Arraignment Activity

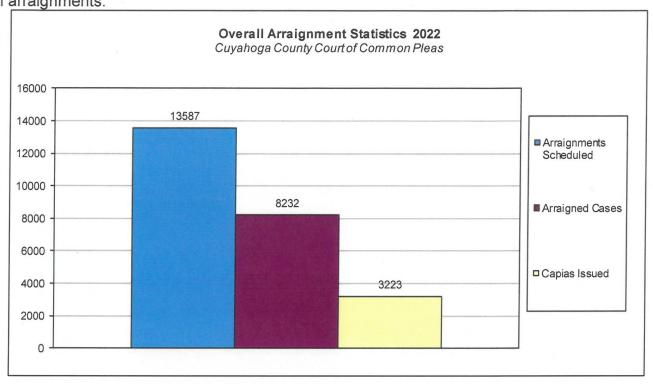
The following charts are reflective of arraignment activity where the defendant was not incarcerated at the time of arraignment. The source for this information was the Criminal Records Department.

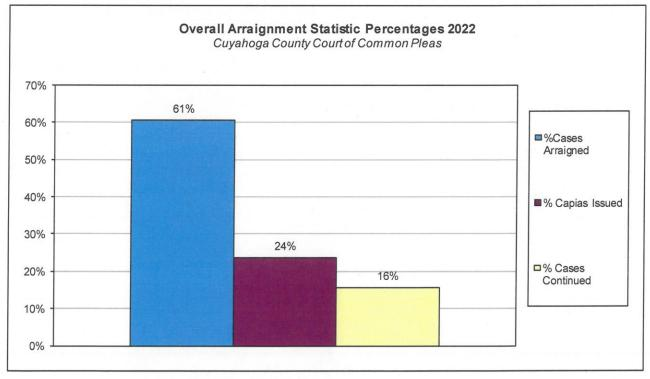




Overall Arraignment Statistics

The arraignment statistics were provided by the Criminal Records Department. They are provided to give a representation of arraignment activity in the Court in 2022. These statistics include jail and non – jail arraignments.



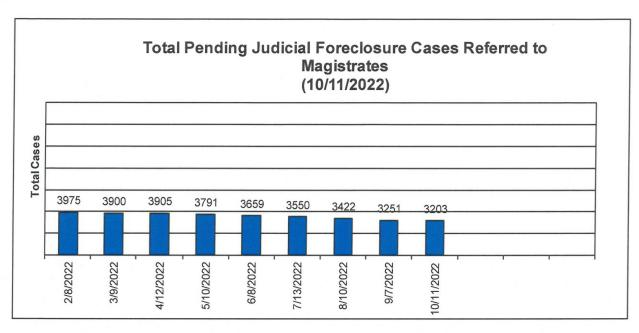


Judicial Foreclosure Statistics

¹ For clarification purposes, Foreclosure cases in this report are identified as Judicial Foreclosure filings (filing codes 1460 (Foreclosure Marsh. Of Lien), 1465(Tax Lien), 1466 (Tax Certificate), 1470 (Quiet Title), and 1480 (Partition)). These cases are different from Board of Revision Foreclosures, which are not reported here.

Total Pending Judicial Foreclosure Cases Referred to Magistrates

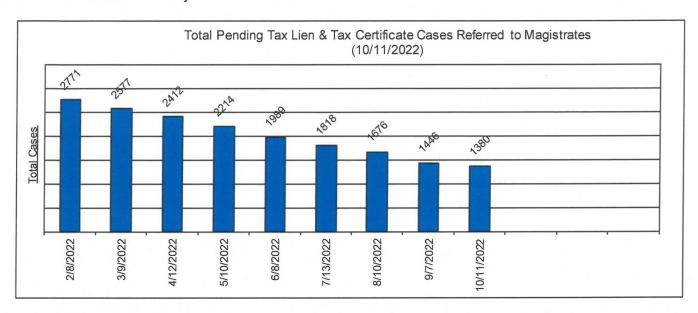
The following chart is a display of the total number of pending Judicial Foreclosure cases referred to the Magistrates on specific dates. The table below shows the number of these cases pending from each year since 2012.



	As of:	2/8/2022	3/9/2022	4/12/2022	5/10/2022	6/8/2022	7/13/2022	8/10/2022	9/7/2022	10/11/2022		
Year												
2008						1						
2012		1	1	2	1	1	1	1	1	1		
2013		1	1	1	1	1	1	1	1	1		
2014		4	4	4	4	3	2	2	2	2		
2015		4	4	4	4	4	4	4	4	4		
2016		5	8	7	7	8	7	7	6	7		
2017		11	10	10	11	8	7	8	8	7		
2018		27	27	23	19	18	18	16	14	13		
2019		214	192	177	143	126	99	78	69	61		
2020		453	363	315	231	192	149	132	113	98		
2021		2902	2593	2272	1935	1649	1289	1046	857	679		
2022		353	697	1090	1435	1649	1973	2127	2176	2330		
Total		3975	3900	3905	3791	3659	3550	3422	3251	3203		

Total Pending Tax Lien & Certificate Cases Referred to Magistrates

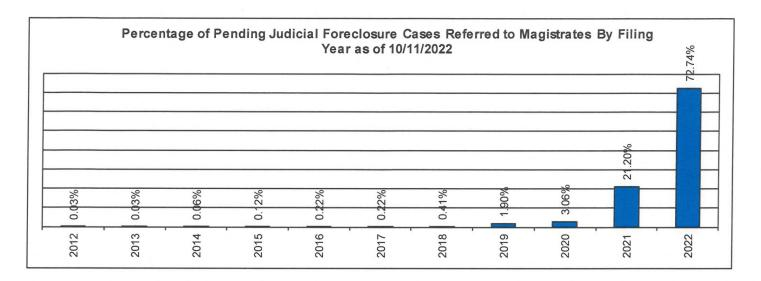
The following chart is a display of the number of pending tax Judicial Foreclosure cases referred to the Magistrates on specific dates. The table below shows the number of pending tax Judicial Foreclosure cases in each year since 2010.



	As of:	2/8/2022	3/9/2022	4/12/2022	5/10/2022	6/8/2022	7/13/2022	8/10/2022	9/7/2022	10/11/2022		
Year												
2008						1						
2010		1	1	1	1	1	1	1	1	1		
2012		1	1	2	1	1	1	1	1	1		
2013		1	1	1	1	1	1	1	1	1		
2014		2	2	2	2	1	0	0	0	0		
2015		4	4	4	4	4	4	4	4	4		
2016		2	3	3	3	4	4	4	3	4		
2017		1	1	1	2	2	1	1	1	1		
2018		4	5	4	4	4	3	2	1	1		112
2019		43	39	37	27	20	8	7	7	7		
2020		291	227	192	135	104	78	71	57	48		
2021		2240	2022	1793	1534	1317	1016	824	663	508		
2022		181	271	372	500	530	701	760	707	804	*	
Total		2771	2577	2412	2214	1989	1818	1676	1446	1380		

Percentage of Pending Judicial Foreclosure Cases By Filing Year

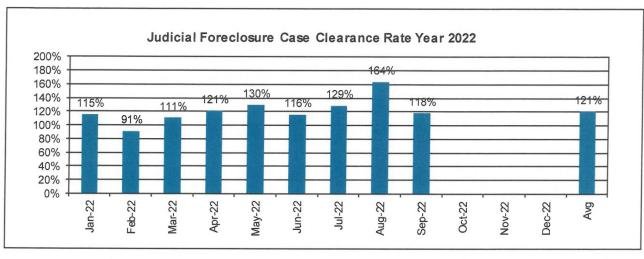
The following chart is a representation of the total number of pending Judicial Foreclosure cases by filing year expressed as a percentage on a specific date. The table below is the supporting data for this chart.

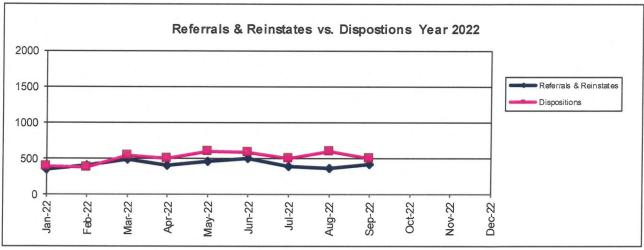


	As of:	10/11/2022	% of Total
Year			
2012		1	0.03%
2013		1	0.03%
2014		2	0.06%
2015		4	0.12%
2016		7	0.22%
2017		7	0.22%
2018		13	0.41%
2019		61	1.90%
2020		98	3.06%
2021		679	21.20%
2022		2330	72.74%
Total		3203	100.00%

Judicial Foreclosure Clearance Rate Year 2022

The Clearance Rate is the number of outgoing cases as a percentage of the number of incoming cases. Clearance rate measures whether the court is keeping up with its incoming caseload. If cases are not disposed in a timely manner, a backlog of cases awaiting disposition will grow. A Clearance Rate of 100% indicates that at least as many cases as have been filed, reopened, or reactivated in a period have been disposed.

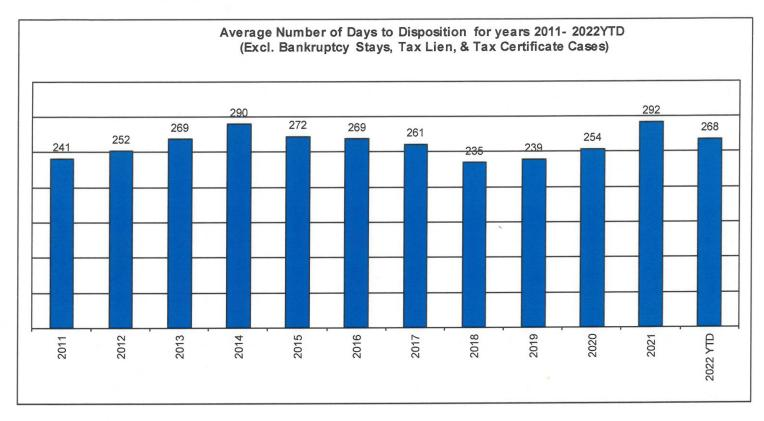


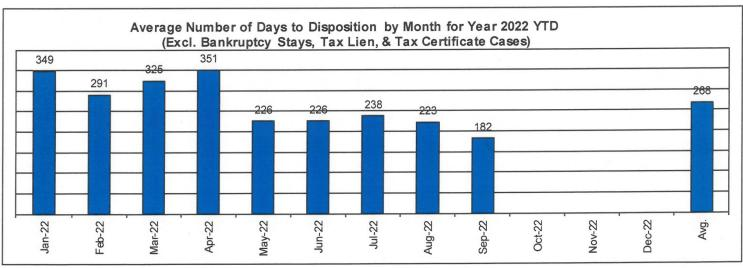


	Referrals &		Clearance
	Reinstates	Dispositions	Rate
Jan-22	343	395	115%
Feb-22	408	373	91%
Mar-22	487	539	111%
Apr-22	410	496	121%
May-22	461	598	130%
Jun-22	505	585	116%
Jul-22	391	504	129%
Aug-22	362	592	164%
Sep-22	425	502	118%
Oct-22			
Nov-22			
Dec-22			
Avg	421	509	121%
Total	3792	4584	

Avg. Number of Days to Disp. (Excl. Bank. Stays & Tax Lien & Tax Cert.)

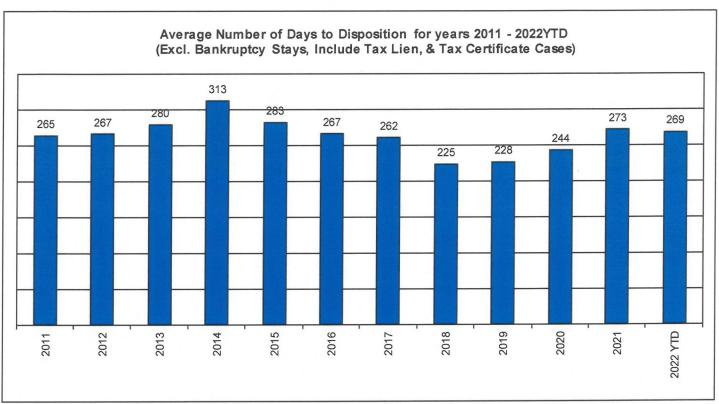
The average number of days to disposition is the number of days from filing to a final disposition entry being filed with the Clerk of Court. The data sample is based on all judicial foreclosure cases terminated by decree or dismissal (cases terminated by bankruptcy are not included) in a month. Each case is examined to determine the number of days between filing and termination with the periods that a case may have been in bankruptcy subtracted. Adding the total days of all of the cases minus bankruptcy periods and dividing by the total number of cases calculates the average. In the following chart, tax judicial foreclosure cases are excluded.

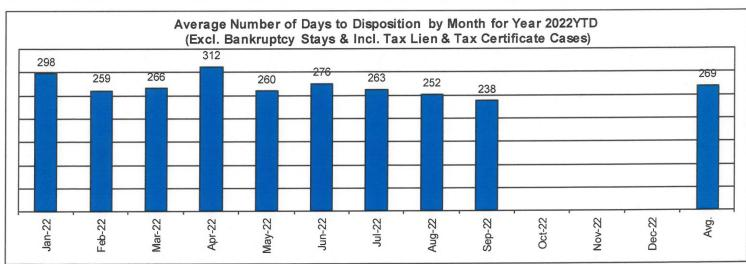




Avg. Number of Days to Disp. (Excl. Bank. Stays & Incl. Tax Lien & Tax Cert.)

The average number of days to disposition is the number of days from filing to a final disposition entry being filed with the Clerk of Court. The data sample is based on all Judicial Foreclosure cases terminated by decree or dismissal (cases terminated by bankruptcy are not included) in a month. Each case is examined to determine the number of days between filing and termination with the periods that a case may have been in bankruptcy subtracted. Adding the total days of all of the cases minus bankruptcy periods and dividing by the total number of cases calculates the average. In the following chart, all types of Judicial Foreclosure cases are included.

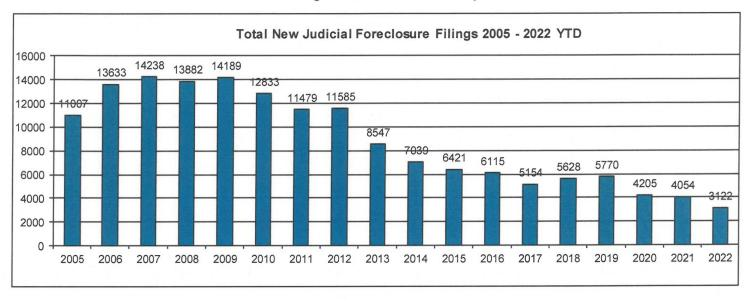




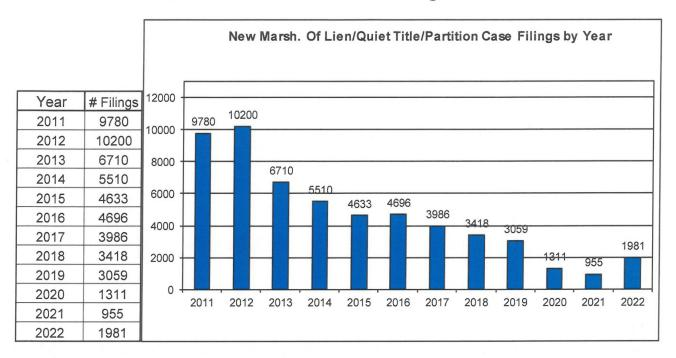
Total New Judicial Foreclosure Filings

The following charts are provided as a historical view of new judicial foreclosure filings.

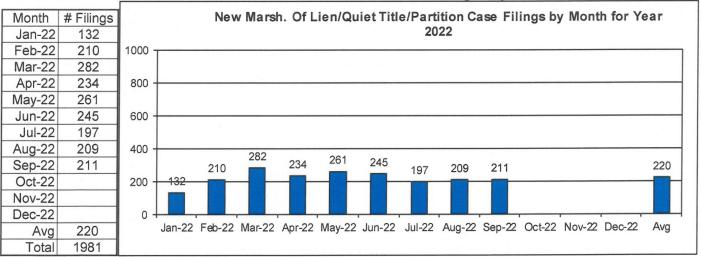
- 1. Total New Judicial Foreclosure Filings from 2005 2022 by year
- 2. Total New Marsh of Lien/Quiet Title/Partition Filings from 2011 2022 by month
- 3. Total New Tax Lien & Tax Certificate Filings for 2011 2022 by month
- 4. Total New Judicial Foreclosure Filings from 2011 2022 by month



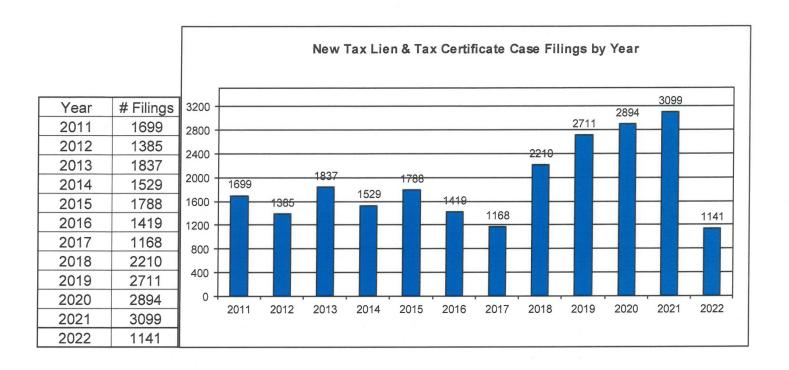
New Marsh of Lien/Quiet Title/Partition Case Filings for Years 2011 - 2022 YTD



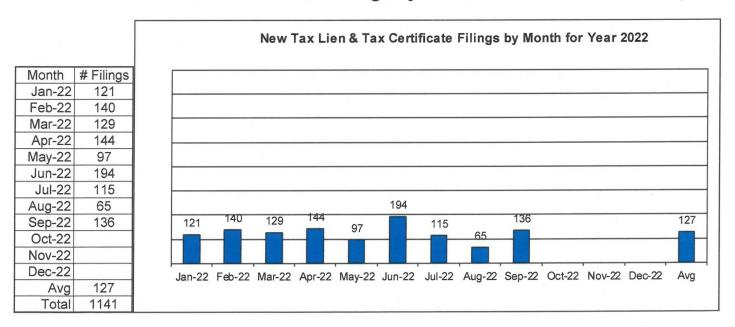
New Marsh of Lien/Quiet Title/Partition Case Filings by month for 2022 YTD



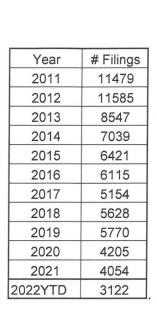
New Tax Lien & Certificate Filings for Years 2011 – 2022 YTD

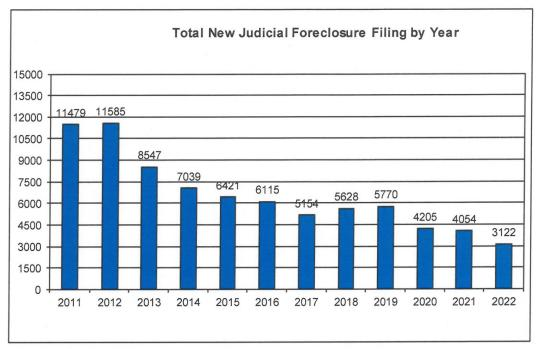


New Tax Lien & Certificate Filings by Month for Year 2022 YTD

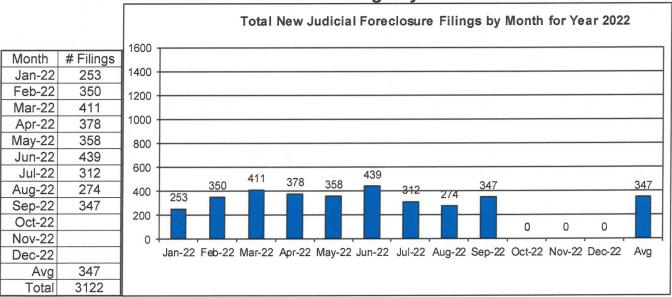


Total New Judicial Foreclosure Filings Years 2011 – 2022 YTD





Total New Judicial Foreclosure Filings by Month for Year 2022 YTD



Magistrate's Monthly Reports

The Magistrates' Monthly Report consists of 5 reports. Below is a description of each.

Magistrate's Monthly Supplemental Journal Entry Report (R415)

Retrieves total number of supplemental entries and Decrees of Confirmation of Sheriff's sale created during a specific period. A supplemental entry is any journal created by a magistrate, which does not close out a case. For example, any magistrate's order (MG) setting a hearing, any journal entry (JE) ruling on a motion, journals confirming Sheriff's sales, etc.).

Magistrate's Full Disposition Count by Magistrate Report (R413)

Retrieves total number of cases disposed of during a specific period. The dispositions are grouped by Magistrate and then broken down by the type of disposition (i. e. Default, Dismissed with Prejudice, Dismissed without Prejudice, etc.) This report can be printed three different ways. Including tax cases (Full Dispositions), excluding tax cases (Non-Tax Dispositions), and Tax cases only (Tax Dispositions).

Magistrate's Monthly Cases Referred/Reinstated Report (R418)

Retrieves newly filed cases referred to the Magistrates Dept. and cases previously disposed by the Magistrates Dept. that are reinstated and re-referred to the magistrates. The cases are separated by Tax (filing code 1465; Tax Judicial Foreclosure & 1466; Tax Certificate Judicial Foreclosure) and Non-Tax (1460; Judicial Foreclosure Marsh. Of Lien, 1480; Partition, 1470; Quiet Title, misc. (i. e. 1391; Contract Other, etc.).

Magistrate's Monthly Hearing Totals Report (R3146)

Retrieves total number of hearings held during one month. The hearings are grouped by Magistrate and then broken down by what type hearing was held (i. e. Default, Pretrial, etc.).

Magistrate's Monthly Case Load Report (R3147)

Retrieves individual caseload totals for individual magistrates during a specific period. The cases are grouped by magistrate and then broken down by case type (i. e. tax judicial foreclosure, tax certificate judicial foreclosure and non-tax judicial foreclosure).

DATE: 10/11/2022 TIME: 8:25 AM OFFICE OF THE MAGISTRATES
MAGISTRATE'S MONTHLY SUPPLEMENTALS BY CASE
REPORTING PERIOD: SEPTEMBER 2022

PAGE: 1 CMSR415D

SUPPLEMENTALS	
AUGUSTYN	178
BUCHA	297
DAY	258
DYKE	210
GOZELANCZYK	265
HEGYES	165
JACKSON	225
JACKSON	191
KLEIN	126
LUCAS	73
LUNSFORD	266
UNACCOUNTED FOR	0
TOTAL	2254
CONFIRMATIONS	

TOTAL

0

OFFICE OF THE MAGISTRATES

Full Disposition Count by Magistrate REPORTING PERIOD: FROM 09/01/2022 TO 09/30/2022

REPORTING PERIOD:

Decrees

Dismissals

Bankruptcy

Ref. Vacated

Grand Total

Defaults Other

Court Trial

311

83 207

21

182

9

0

502

PAGE: 1 CMSR413

MagID	Dispose Type	Tax Cert.	Tax Treas.	Total
KCA	Bank Def Dism Ref. Vacate Court Trial Other	0 1 4 0 0	0 0 2 0 0	0 3 16 0 0
MAG'S T	OTAL	5	13	33
SMB	Bank Def Dism Ref. Vacate Court Trial Other	0 5 1 0 0 1 7	0 0 9 0 0 21 30	1 16 23 0 3 24 <u>67</u>
CD MAG'S T	Bank Def Dism Ref. Vacate Court Trial Other	0 4 0 0 0 0 1 5	0 0 6 0 0 10 16	1 12 23 0 0 12 48
JTD MAG'S T	Bank Def Dism Ref. Vacate Court Trial Other	0 1 2 0 0 0 2 5	0 1 6 0 0 10 17	0 15 21 0 0 16 52
BSG MAG'S TO	Bank Def Dism Ref. Vacate Court Trial Other	0 0 1 0 0 0	0 0 3 0 0 2 5	1 17 0 1 4 24
DKH MAG'S TO	Bank Def Dism Ref. Vacate Court Trial Other DTAL	0 2 1 0 0 0 3	0 0 2 0 0 23 25	1 9 13 0 4 23 <u>50</u>
ARJ	Bank Def Dism Ref. Vacate Court Trial Other	0 1 1 0 0 0 0	0 0 6 0 0 20 26	0 7 24 0 2 23 <u>56</u>
JLJ ::OWARE 1997 - 2022	Bank Def Dism	0 0 0	2 0 2	2 2 14

DATE: 10/11/2022

TIME: 8:26 AM

Ш		U
:	FR	0

OFFICE OF THE MAGISTRATES Full Disposition Count by Magistrate REPORTING PERIOD: FROM 09/01/2022 TO 09/30/2022

PAGE: 2 CMSR413

	MagID	Dispose Type	Tax Cert.	Tax Treas.	Total
		Ref. Vacate	0	0	0
		Court Trial	0	0	1
		Other	0	19	20
	MAG'S 7	TOTAL	0	23	39
	***************************************				_
22					
	MK				
		Bank	0	1	1
		Def	0	0	5
		Dism	0	0	4
		Ref. Vacate	0	0	0
		Court Trial	0	0	4
		Other	2	22	25
	MAG'S T	OTAL	2	23	<u>39</u>
	PL	Bank Def Dism Ref. Vacate Court Trial Other	0 0 0 0 0	0 0 2 0 0	1 3 8 0 4 19
	MAG'S T	OTAL	0	20	<u>35</u>
	GL	Bank	0	0	1
		Def	1	1	10
		Dism	3	3	19
		Ref. Vacate	0	0	0
		Court Trial	0	0	2
		Other	0	24	27
	MACIET		4		
	MAG'S T	UIAL	4	28	<u>59</u>

DATE: 10/11/2022

TIME: 8:26 AM

DATE: 10/11/2022 **TIME:** 08:26 AM

OFFICE OF THE MAGISTRATES
MAGISTRATE'S MONTHLY REF/REIN CASES
FROM 09/01/2022 TO 09/30/2022

CMSR418

MAGISTRATE		NEW REFERRALS					REINSTATED			
		Tax Treas.	Tax Cert.	Non-Tax	Total	Tax Treas	. Tax Cert.	Non-Tax	Total	
AUGUSTYN/KEVIN/C		4	2	14	20	0	0	0	0	
BUCHA/STEPHEN/M		10	2	32	44	0	0	0	0	
DAY/CHRISTOPHER/		15	1	26	42	0	0	0	0	
DYKE/JOHN/T		10	4	22	36	0	0	0	0	
GOZELANCZYK/BRIAN/S		13	1	29	43	0	1	1	2	
HEGYES/DEAN/K		11	0	28	39	0	0	2	2	
JACKSON/AMY/R		6	0	31	37	0	0	0	0	
JACKSON/JIM/L		12	1	26	39	0	0	0	0	
KLEIN/MONICA/		14	1	23	38	0	1	0	1	
LUCAS/PAUL/		12	0	21	33	0	0	0	0	
LUNSFORD/GINA/		13	1	35	49	0	0	0	0	
TOTAL		120	13	287	420	0	2	3	5	
COMPINED TOTAL	425									

COMBINED TOTAL

425

DATE: 10/11/2022 TIME: 08:27 AM

OFFICE OF THE MAGISTRATES MAG MONTHLY HEARING TOTALS Reporting Period: September 2022

PAGE: 1 CMSR3146

Monthly Hearing Total **AUGUSTYN Default Hearings** 0 0 Tax Hearings Pretrials 42 TOTAL: 42 **BUCHA** Default Hearings 0 Tax Hearings 0 Pretrials 69 TOTAL: 69 DAY Default Hearings 0 Tax Hearings 0 **Pretrials** 45 TOTAL: 45 DYKE 7 **Default Hearings** Tax Hearings 3 Pretrials 49 TOTAL: 59 **GOZELANCZYK** Default Hearings 0 Tax Hearings 0 Pretrials 78 TOTAL: 78 **HEGYES** Default Hearings 0 Tax Hearings 0 Pretrials 55 TOTAL: 55 **JACKSON Default Hearings** 0 Tax Hearings 0 Pretrials 78 TOTAL: 78 **JACKSON** Default Hearings 0 Tax Hearings 0 Pretrials 88 TOTAL: 88 **KLEIN** 0 Default Hearings 0 Tax Hearings Pretrials 39 TOTAL: 39 **LUCAS** 0 Default Hearings Tax Hearings 0

Pretrials

34

OFFICE OF THE MAGISTRATES MAG MONTHLY HEARING TOTALS

PAGE: 2 **CMSR3146**

DATE: 10/11/2022 **Reporting Period: September 2022** TIME: 08:27 AM TOTAL: 34 LUNSFORD Default Hearings 0 Tax Hearings 0 54 Pretrials

54

TOTAL:

DATE: 10/11/2022 TIME: 8:27 AM Office of the Magistrates Magistrate's Monthly Case Load MONTH: SEPTEMBER 2022 PAGE: 1 CMSR3147

Magistrate Name	Non Tax Total	Tax Cert.	Tax Treas.	Total Tax	Total Cases
AUGUSTYN	96	12	58	70	166
BUCHA	169	9	121	130	299
DAY	144	12	65	77	221
DYKE	125	9	51	60	185
GOZELANCZYK	225	20	149	169	394
HEGYES	242	19	131	150	392
JACKSON	172	16	143	159	331
JACKSON	201	14	141	155	356
KLEIN	173	21	130	151	324
LUCAS	158	13	131	144	302
LUNSFORD	168	14	95	109	277
WEISS	0	0	ī	Ĩ	1
	Non Tax Total: 1873	Cert.Tax Total: 159	Tax Treas. Total: 1216	Total Tax: 1375	Fotal Cases: 3248

Report CMSR1062 - Judicial Foreclosure Statistics by Judge

Report CMSR1062 provides a list of judicial foreclosure case activity for each Judge. The report identifies how many cases were pending at the beginning of the period. The new cases filed and cases that were transferred in or reactivated are added to the number pending at the beginning of the period. It then shows the type and number of terminations for the period. The total terminations are subtracted from the total pending which provides the pending at the end of the period.

DATE: 10/11/2022 TIME: 08:24 AM Foreclosure Statistics by Judge Reporting Period: September 2022

PAGE: 1 CMSR1062

Judge							
AMBROSE, DICK	CD : 1		N. G. E''. I	G	C 17 /D /	. 1	T. 4. 1
Pending at E	seg of Period		New Cases Filed 0	Cases Tra	insferred In / Reactive 0	vated	Total 1
Terminations	Bankruptcy	Default	RefVacated	Court Trial	Dismiss	Other	Total
	0	0	0	0	0	0	0
					Total Pending at	End of Period	1
BELL, RICHARD A					90-81 925		
Pending at B	eg of Period 97		New Cases Filed 10	Cases Tra	nsferred In / Reactiv	rated	Total 108
Terminations	D 1	D. C. 1	D 07 1	C T 1	D:	0.1	T-4-1
	Bankruptcy 0	Default 2	RefVacated 0	Court Trial 0	Dismiss 5	Other 3	Total 10
					Total Pending at I	End of Period	98
CALABRESE, DEENA R	CD'- 1		N C E'l . I	C T		-4-3	Total
Pending at B	126	ģ	New Cases Filed 10	Cases Irai	nsferred In / Reactiv 1	ated	Total 137
Terminations	Bankruptcy	Default	RefVacated	Court Trial	Dismiss	Other	Total
	1	0	0	0	0	8	9
					Total Pending at I	End of Period	128
CALLAHAN, KENNETH R	CD ' 1			O T	C 11 / D	. 1	T-4-1
Pending at B	eg of Period 102		New Cases Filed 12	Cases Irai	nsferred In / Reactiv 0	ated	Total 114
Terminations	Bankruptcy	Default	RefVacated	Court Trial	Dismiss	Other	Total
	0	4	0	0	2	6	12
			7		Total Pending at E	and of Period	102
CLANCY, MAUREEN		_					
Pending at Bo	eg of Period 80	I	New Cases Filed 6	Cases Tran	nsferred In / Reactive 0	ated	Total 86
Terminations	Bankruptcy	Default	RefVacated	Court Trial	Dismiss	Other	Total
	0	2	0	0	5	8	15
					Total Pending at E	nd of Period	71
COLLIER-WILLIAMS, CAS						_	
Pending at Be	eg of Period 93	1	New Cases Filed 4	Cases Tran	nsferred In / Reactiva 0	ated	Total 97
Terminations	Bankruptcy	Default	RefVacated	Court Trial	Dismiss	Other	Total
	1	0	0	0	5	4	10
					Total Pending at E	nd of Period	87
CORRIGAN, BRIAN J	o of Dealer I		Investigation Control	O T	afamad I. / D 4'	stad	T-4-1
Pending at Be	eg of Period 86	Ŋ	New Cases Filed 13	Cases Iran	sferred In / Reactiva 0	nea	Total 99
Terminations	Bankruptcy	Default	RefVacated	Court Trial	Dismiss	Other	Total
	1	Default 3	Ref vacated 0	0	6	7	17
					Total Pending at E		82

DATE: 10/11/2022 TIME: 08:24 AM Foreclosure Statistics by Judge Reporting Period: September 2022

PAGE: 2 CMSR1062

Judge					u 18					
	at Beg of Period 52		New Cases Filed 10	Cases Tra	nsferred In / Reactiv 0	vated	Total 62			
Terminations	Bankruptcy 0	Default 3	RefVacated 0	Court Trial 0	Dismiss 6	Other 2	Total 11			
					Total Pending at 1	End of Period	51			
	t Beg of Period 77		New Cases Filed 10	Cases Trai	nsferred In / Reactiv 0	rated	Total 87			
Terminations	Bankruptcy 0	Default 2	RefVacated 0	Court Trial 0	Dismiss 4	Other 4	Total 10			
•					Total Pending at I	End of Period	77			
GALL, STEVEN E Pending at	t Beg of Period 99		New Cases Filed 14	Cases Tran	nsferred In / Reactiv 1	ated	Total 114			
	Bankruptcy 2	Default 1	RefVacated 0	Court Trial 0	Dismiss 6	Other 10	Total 19			
					Total Pending at E	End of Period	95			
	Beg of Period 61		New Cases Filed 14	Cases Tran	Cases Transferred In / Reactivated 0					
Terminations	Bankruptcy 1	Default 3	RefVacated 0	Court Trial	Dismiss 7	Other 2	Total			
					Total Pending at E	and of Period	62			
	NN Beg of Period 122	·	New Cases Filed	Cases Tran	Cases Transferred In / Reactivated					
Terminations	Bankruptcy 0	Default 0	RefVacated 0	Court Trial	Dismiss 2	Other 1	Total 3			
					Total Pending at E	nd of Period	133			
	N M Beg of Period 119	1	New Cases Filed	Cases Tran	sferred In / Reactive	ated	Total 130			
Terminations	Bankruptcy 1	Default 8	RefVacated 0	Court Trial 0	Dismiss 5	Other 10	Total 24			
					Total Pending at E	nd of Period	106			
	Beg of Period 125	1	New Cases Filed 16	Cases Tran	sferred In / Reactive	ated	Total 141			
Terminations	Bankruptcy 1	Default 0	RefVacated 0	Court Trial	Dismiss 4	Other 6	Total 11			
					Total Pending at E	nd of Period	130			

DATE: 10/11/2022 TIME: 08:24 AM Foreclosure Statistics by Judge Reporting Period: September 2022

PAGE: 3 CMSR1062

Judge								
Pending at Beg of Period 108		New Cases Filed 14	Cases Tra	Cases Transferred In / Reactivated 1				
Terminations Bankruptcy 0	Default 1	RefVacated 0	Court Trial 0	Dismiss 1	Other 9	Total 11		
				Total Pending at l	End of Period	112		
JONES, WANDA C Pending at Beg of Period 106		New Cases Filed 8	Cases Tra	nsferred In / Reactiv 0	rated	Total 114		
Terminations Bankruptcy 0	Default 3	RefVacated 0	Court Trial 0	Dismiss 4	Other 10	Total 17		
				Total Pending at I	End of Period	97		
KILBANE, ASHLEY Pending at Beg of Period 87 Terminations		New Cases Filed 12	Cases Trai	nsferred In / Reactiv	ated	Total 100		
Bankruptcy 0	Default 0	RefVacated 0	Court Trial	Dismiss 4	Other 1	Total 6		
				Total Pending at E	and of Period	94		
MAJER, MARK R Pending at Beg of Period 63		New Cases Filed 8	Cases Trai	nsferred In / Reactiv 0	ated	Total 71		
Terminations Bankruptcy 0	Default 2	RefVacated 0	Court Trial 0	Dismiss 8	Other 1	Total 11		
				Total Pending at E	and of Period	60		
MATIA, DAVID T Pending at Beg of Period 118		New Cases Filed	Cases Tran	nsferred In / Reactive	ated	Total 130		
Terminations Bankruptcy 1	Default 2	RefVacated 0	Court Trial 0	Dismiss 5	Other 9	Total 17		
				Total Pending at E	nd of Period	113		
MCCORMICK, TIMOTHY Pending at Beg of Period 90		New Cases Filed	Cases Tran	sferred In / Reactive	nted	Total 99		
Terminations Bankruptcy 0	Default 2	RefVacated 0	Court Trial 0	Dismiss 8	Other 8	Total 18		
				Total Pending at E	nd of Period	81		
MCDONNELL, NANCY R Pending at Beg of Period 4		New Cases Filed Cases Transferred In / Reactivated 0				Total 4		
Terminations Bankruptcy 0	Default 0	RefVacated 0	Court Trial	Dismiss 0	Other 0	Total 0		
				Total Pending at E	nd of Period	4		

MCGINTY, WILLIAM T

DATE: 10/11/2022 TIME: 08:24 AM Foreclosure Statistics by Judge Reporting Period: September 2022

PAGE: 4 CMSR1062

Judge							
	Beg of Period 82		New Cases Filed 11	Cases Tra	rated	Total	
Terminations	Bankruptcy 0	Default 4	RefVacated 0	Court Trial 0	Dismiss 2	Other 9	Total
					Total Pending at I	End of Period	78
	Beg of Period		New Cases Filed 6	Cases Tran	nsferred In / Reactiv 0	ated	Total 117
Terminations	Bankruptcy 0	Default 0	RefVacated 0	Court Trial 0	Dismiss 5	Other 7	Total 12
					Total Pending at I	End of Period	105
O'DONNELL, JOHN P Pending at Beg of Period 79 Terminations			New Cases Filed 10	Cases Tran	nsferred In / Reactiv 0	ated	Total 89
Terminations	Bankruptcy 0	Default 7	RefVacated 0	Court Trial 0	Dismiss 4	Other 6	Total 17
					Total Pending at E	and of Period	72
RUSSO, JOHN J Pending at Beg of Period 88			New Cases Filed 14	Cases Tran	nsferred In / Reactive	ated	Total 102
Terminations	Bankruptcy 0	Default 2	RefVacated 0	Court Trial 0	Dismiss 9	Other 7	Total 18
					Total Pending at E	nd of Period	84
RUSSO, MICHAEL J Pending at B	eg of Period 80		New Cases Filed 8	Cases Tran	ated	Total 89	
Terminations	Bankruptcy 0	Default 2	RefVacated 0	Court Trial	Dismiss 5	Other 4	Total 11
					Total Pending at E	nd of Period	78
RUSSO, NANCY MARGAR Pending at B		8	New Cases Filed	Cases Tran	sferred In / Reactive	ated	Total 65
Terminations	Bankruptcy 0	Default 6	RefVacated 0	Court Trial 0	Dismiss 7	Other 5	Total 18
					Total Pending at E	nd of Period	47
SAFFOLD, SHIRLEY STRIC Pending at Bo		1	New Cases Filed 9	Cases Tran	sferred In / Reactive	ited	Total 120
Terminations	Bankruptcy 0	Default 3	RefVacated 0	Court Trial	Dismiss 4	Other 8	Total 15
					Total Pending at E	nd of Period	105

SANTOLI, ANDREW J.

DATE: 10/11/2022 TIME: 08:24 AM Foreclosure Statistics by Judge Reporting Period: September 2022

PAGE: 5 CMSR1062

Judge							
Pending at Be	g of Period 101		New Cases Filed	Cases Tra	rated	Total 112	
Terminations	Bankruptcy 0	Default 0	RefVacated 0	Court Trial 0	Dismiss 0	Other 0	Total 0
					Total Pending at I	End of Period	112
SHAUGHNESSY, MICHAEL Pending at Be		1	New Cases Filed 6	Cases Tra	nsferred In / Reactiv 0	ated	Total 94
Terminations I	Bankruptcy 0	Default 1	RefVacated 0	Court Trial 0	Dismiss 7	Other 6	Total 14
					Total Pending at I	End of Period	80
SHEEHAN, BRENDAN J Pending at Be	g of Period 43	ľ	New Cases Filed 9	Cases Trai	nsferred In / Reactiv 0	ated	Total 52
	Bankruptcy 0	Default 4	RefVacated 0	Court Trial 0	Dismiss 1	Other 7	Total 12
					Total Pending at E	and of Period	40
SUTULA, JOHN D Pending at Beg of Period 107		Ν	Jew Cases Filed	Cases Trar	nsferred In / Reactive 2	ated	Total 119
Terminations E	Sankruptcy 0	Default 0	RefVacated 0	Court Trial 0	Dismiss 2	Other 0	Total 2
					Total Pending at E	nd of Period	117
SUTULA, KATHLEEN ANN Pending at Beg	g of Period 74	N	lew Cases Filed	Cases Tran	Total 82		
Terminations B	ankruptcy 0	Default 5	RefVacated 0	Court Trial	Dismiss 7	Other 7	Total 19
					Total Pending at E	nd of Period	63
SYNENBERG, JOAN Pending at Beg	of Period 107	N	ew Cases Filed 10	Cases Tran	sferred In / Reactiva	ted	Total 118
Terminations B	ankruptcy 0	Default 6	RefVacated 0	Court Trial 0	Dismiss 5	Other 9	Total 20
					Total Pending at E	nd of Period	98
TURNER, DEBORAH M Pending at Beg	of Period 108	N	ew Cases Filed	Cases Trans	sferred In / Reactiva 0	ted	Total 118
Terminations B	ankruptcy 0	Default 2	RefVacated 0	Court Trial 0	Dismiss 7	Other 6	Total 15
					Total Pending at Er	nd of Period	103

DATE: 10/11/2022 TIME: 08:24 AM Foreclosure Statistics by Judge Reporting Period: September 2022

PAGE: 6 CMSR1062

lge									
	Pending at Beg of Period 131 Terminations Bankruptcy Defaul 0	1	New Cases Filed 8	ated	Total 140				
Terminations		Default 2	RefVacated 0	Court Trial 0	Dismiss 5	Other 18	Total 25		
					Total Pending at E	and of Period	115		

Monthly Summary

MONTHLY SUMMARY September 2022

PE	CEL	W 4	T	0
- 1	12	1 /1		a.

		AS	SSIGN	ED		JU		C	OUR'	r			PEND	ING		+
NAME	PEND	CV	CR	TOT	CV	CR	TOT	CV	CR	TOT	DISP	CV	FR	CR	TOT	-
Richard A. Bell	405	46	24	70	1	2	3	0	0	0	81	186	96	112	394	+ 11
Deena R. Calabrese	455	43	44	87	0	0	0	1	0	1	76	186	128	152	466	- 11
Kenneth R. Callahan	477	45	35	80	1	0	1	1	0	1	71	224	101	161	486	- 9
Maureen Clancy	365	42	34	76	1	1	2	0	0	0	76	186	71	108	365	0
Cassandra Collier-Willia	531	42	35	77	0	0	0	0	2	2	117	201	85	205	491	+ 40
Brian J. Corrigan	571	41	31	72	0	2	2	0	0	0	89	314	79	161	554	+ 17
Peter J. Corrigan	518	40	39	79	0	0	0	1	0	1	92	275	50	180	505	+ 13
Nancy A. Fuerst	401	41	30	71	0	0	0	0	1	1	79	224	77	92	393	+ 8
Steven E. Gall	488	43	36	79	1	2	3	0	0	0	79	227	94	167	488	0
Hollie L. Gallagher	378	48	30	78	0	0	0	0	0	0	80	211	61	104	376	+ 2
Kelly A. Gallagher	423	53	31	84	0	2	2	0	1	1	72	212	133	90	435	- 12
Shannon M. Gallagher	448	44	34	78	0	0	0	0	0	0	85	222	105	114	441	+ 7
Daniel Gaul	575	46	33	79	0	0	0	0	0	0	58	223	130	243	596	- 21
Emily Hagan	513	47	34	81	1	0	1	0	4	4	106	212	112	164	488	+ 25
Wanda C. Jones	524	40	29	69	0	0	0	0	0	0	90	205	96	202	503	+ 21
Ashley Kilbane	478	46	34	80	0	1	1	1	1	2	94	205	94	165	464	+ 14
Mark R. Majer	522	43	35	78	0	0	0	0	0	0	66	234	59	241	534	- 12
David T. Matia	431	40	35	75	0	3	3	1	0	1	95	195	113	103	411	+ 20
Timothy McCormick	415	44	28	72	0	0	0	0	0	0	69	242	81	95	418	- 3
William T. McGinty	492	43	31	74	0	0	0	0	2	2	82	254	78	152	484	+ 8
Sherrie Miday	555	42	29	71	0	1	1	0	1	1	95	263	104	164	531	+ 24
John P. O'Donnell	418	42	32	74	0	3	3	0	0	0	72	218	72	130	420	- 2
John J. Russo	377	44	24	68	0	2	2	0	0	0	77	180	83	105	368	+ 9
Michael J. Russo	460	39	28	67	0	0	0	1	0	1	85	227	77	138	442	+ 18
Nancy Margaret Russo	212	46	27	73	0	0	0	0	0	0	73	99	47	66	212	0
Shirley Strickland Saffold	514	42	37	79	0	2	2	1	0	1	74	200	104	215	519	- 5
Andrew J. Santoli	453	40	29	69	0	0	0	0	0	0	58	248	112	104	464	- 11
Michael P. Shaughnessy	394	44	30	74	0	1	1	0	0	0	71	182	78	137	397	- 3
Brendan J. Sheehan	184	23	12	35	0	0	0	0	0	0	52	102	39	26	167	+ 17
John D. Sutula	718	43	51	94	0	0	0	0	0	0	77	330	115	290	735	- 17
Kathleen Ann Sutula	516	41	21	62	0	0	0	0	0	0	81	218	63	216	497	+ 19
Joan Synenberg	434	48	19	67	0	0	0	0	0	0	71	253	98	79	430	+ 4
Deborah M. Turner	577	45	46	91	1	1	2	0	0	0	95	255	101	217	573	+ 4
William F.B. Vodrey	583	45	32	77	0	1	1	0	1	1	93	220	113	234	567	+ 16
TOTALS	15805	1461	1079	2540	6	24	30	7	13	20	2731	7433	3049	5132	15614	+ 191

Year to Date Summary

SUMMARY FOR THE COURT January - September 2022

TID	T 4	7	α
IK	IA	1	

		AS	SIGN	ED		JU		C	OUR	T			PEND	ING		+
NAME	PEND	CV	CR	TOT	CV	CR	TOT	CV	CR	TOT	DISP	CV	FR	CR	TOT	
Richard A. Bell	464	392	298	690	2	7	9	3	0	3	760	186	96	112	394	+ 70
Deena R. Calabrese	470	379	317	696	1	3	4	1	5	6	700	186	128	152	466	+ 4
Kenneth R. Callahan	409	395	265	660	1	5	6	2	0	2	583	224	101	161	486	- 77
Maureen Clancy	444	377	287	664	1	7	8	3	1	4	743	186	71	108	365	+ 79
Cassandra Collier-Willia	556	385	323	708	0	0	0	0	2	2	773	201	85	205	491	+ 65
Brian J. Corrigan	676	369	265	634	0	6	6	3	4	7	756	314	79	161	554	+ 122
Peter J. Corrigan	545	354	307	661	0	1	1	1	1	2	701	275	50	180	505	+ 40
Nancy A. Fuerst	489	366	264	630	1	5	6	0	3	3	726	224	77	92	393	+ 96
Steven E. Gall	560	370	323	693	1	2	3	1	0	1	765	227	94	167	488	+ 72
Hollie L. Gallagher	425	387	247	634	0	3	3	0	3	3	683	211	61	104	376	+ 49
Kelly A. Gallagher	526	385	296	681	0	4	4	1	1	2	772	212	133	90	435	+ 91
Shannon M. Gallagher	606	383	270	653	1	3	4	2	1	3	818	222	105	114	441	+ 165
Daniel Gaul	581	388	334	722	0	7	7	0	2	2	707	223	130	243	596	- 15
Emily Hagan	487	384	332	716	2	8	10	3	6	9	715	212	112	164	488	- 1
Wanda C. Jones	617	380	275	655	3	2	5	5	4	9	769	205	96	202	503	+ 114
Ashley Kilbane	590	379	292	671	0	5	5	4	5	9	797	205	94	165	464	+ 126
Mark R. Majer	513	387	328	715	1	3	4	0	0	0	694	234	59	241	534	- 21
David T. Matia	476	381	280	661	0	6	6	4	2	6	726	195	113	103	411	+ 65
Timothy McCormick	456	383	279	662	2	2	4	3	3	6	700	242	81	95	418	+ 38
William T. McGinty	543	368	275	643	2	1	3	0	12	12	702	254	78	152	484	+ 59
Sherrie Miday	594	381	273	654	0	3	3	3	10	13	717	263	104	164	531	+ 63
John P. O'Donnell	451	386	311	697	3	7	10	2	2	4	728	218	72	130	420	+ 31
John J. Russo	401	365	281	646	0	3	3	0	3	3	679	180	83	105	368	+ 33
Michael J. Russo	492	369	289	658	2	4	6	2	1	3	708	227	77	138	442	+ 50
Nancy Margaret Russo	279	415	253	668	0	2	2	3	3	6	735	99	47	66	212	+ 67
Shirley Strickland Saffold	586	379	303	682	0	10	10	3	0	3	749	200	104	215	519	+ 67
Andrew J. Santoli	491	371	278	649	1	1	2	0	2	2	676	248	112	104	464	+ 27
Michael P. Shaughnessy	517	382	291	673	0	2	2	3	2	5	793	182	78	137	397	+ 120
Brendan J. Sheehan	156	195	102	297	1	0	1	0	1	1	286	102	39	26	167	- 11
John D. Sutula	735	379	415	794	2	4	6	2	1	3	794	330	115	290	735	0
Kathleen Ann Sutula	498	393	277	670	0	3	3	1	1	2	671	218	63	216	497	+ 1
Joan Synenberg	473	377	247	624	1	2	3	2	0	2	667	253	98	79	430	+ 43
Deborah M. Turner	610	383	358	741	3	3	6	0	2	2	778	255	101	217	573	+ 37
William F.B. Vodrey	628	374	318	692	0	7	7	2	1	3	753	220	113	234	567	+ 61
TOTALS	17344	12741	9853	22594	31	131	162	59	84	143	24324	7433	3049	5132	15614	+ 1730

Corrections/Adjustments