

Statistics Report October 2022

Brendan J. Sheehan Administrative and Presiding Judge

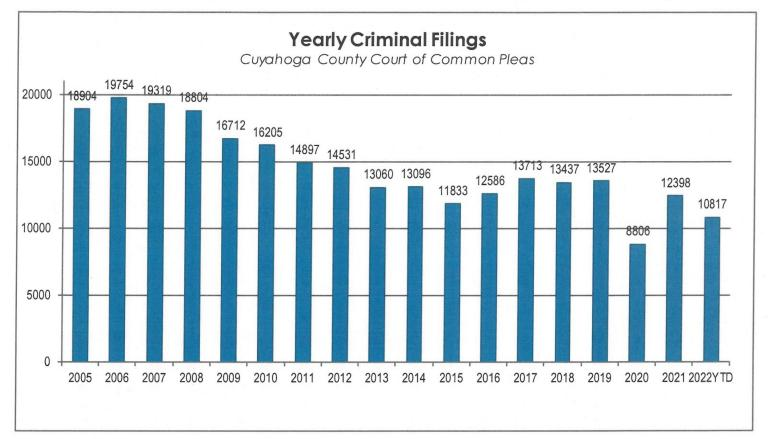
TABLE OF CONTENTS

Criminal Statistics	
Newly Filed, Re-Activated and Transferred in Cases	4
Yearly Criminal Terminations	5
Pending Criminal Cases End of Period	6
Clearance Rate	7
Arrest to Disposition Timeline	8
Average Arrest to Disposition Timeline (Jail Cases)	9
Average Arrest to Disposition Timeline (Non-Jail Cases)	10
Average Arrest to Disposition Timeline (Jail and Non-Jail Cases)	11
Yearly Average Arrest to Disposition Timeline	12
Indictments and Informations Filed With the Clerk of Courts	13
Bail Case Arraignment Activity	14
Overall Arraignment Statistics	15
Foreclosure Statistics	
Total Pending Judicial Foreclosure Cases Referred to Magistrates	17
Total Pending Tax Lien & Certificate Cases Referred to Magistrates	18
Percentage of Pending Judicial Foreclosure Cases By Filing Year	19
Judicial Foreclosure Clearance Rate Year 2022	20
Avg. Number of Days to Disp. (Excl. Bank. Stays & Tax Lien & Tax Cert.)	21
Avg. Number of Days to Disp. (Excl. Bank. Stays & Incl. Tax Lien & Tax Cert.)	22
Total New Judicial Foreclosure Filings	23
New Marsh of Lien/Quiet Title/Partition Case Filings for Years 2011 – 2022 YTD	24
New Marsh of Lien/Quiet Title/Partition Case Filings by month for 2022 YTD	24
New Tax Lien & Certificate Filings for Years 2011 – 2022 YTD	25
New Tax Lien & Certificate Filings by Month for Year 2022 YTD	25
Total New Judicial Foreclosure Filings Years 2011 – 2022 YTD	26
Total New Judicial Foreclosure Filings by Month for Year 2022 YTD	26
Magistrate's Monthly Reports	27
Report CMSR1062 - Judicial Foreclosure Statistics by Judge	35
Monthly Summary	41
Year to Date Summary	
Corrections/Adjustments	45

Criminal Case Statistics

Newly Filed, Re-Activated and Transferred in Cases

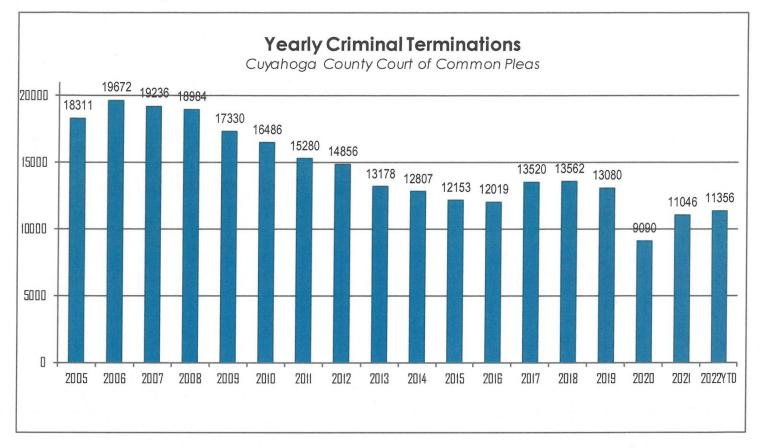
The following chart is a representation of all filed cases in Cuyahoga County Court of Common Pleas from 2005 – October 2022. Newly filed cases are defined as having been arraigned and assigned to a Judge. Re-activated cases are defined as cases where a defendant was unavailable for trial and has now become ready to proceed. Transferred cases are defined as cases moved from one judge's docket to another. This could be due to re-assignment to a Mental Health Judge or after additional information indicates that by Court rule, the case should have been assigned to another Judge.





Yearly Criminal Terminations

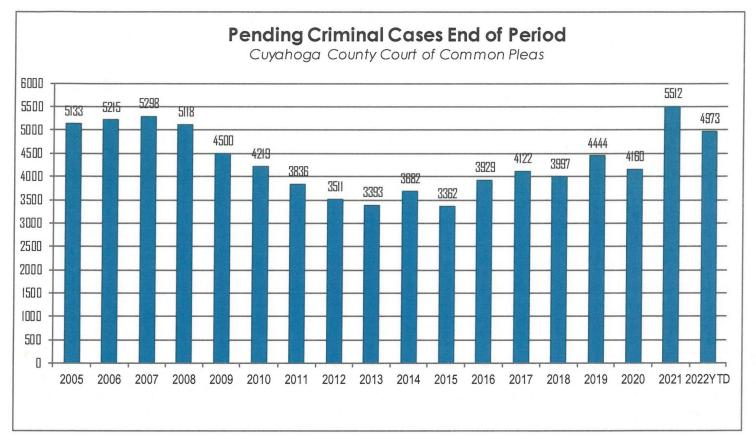
The following chart represents cases that have been terminated by the court from 2005 – October 2022. These cases have been terminated either by trial; plea, dismissal or a defendant is unavailable for trial or sentencing.





Pending Criminal Cases End of Period

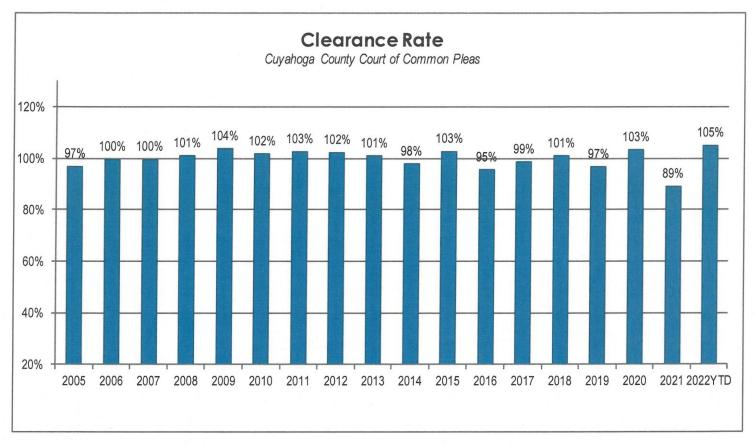
The following chart represents the total number of cases pending at the end of the reporting period from 2005 – October 2022. Pending criminal cases at the end of the period is determined by adding the total number of pending cases at the beginning of the reporting period, and all newly filed, reactivated and transferred in cases. The total number of cases terminated in the period is subtracted from the sum total pending at the beginning of the period to give the value pending at the end of the period.





Clearance Rate

The Clearance Rate is the total number of outgoing cases as a percentage of the number of incoming cases. Clearance rate measures whether the court is keeping up with its incoming caseload. If cases are not disposed in a timely manner, a backlog of cases awaiting disposition will grow. A Clearance Rate of 100% indicates that at least as many cases have been filed, reopened, or reactivated in a period have been disposed.





Arrest to Disposition Timeline

Arrest to disposition timeline is a method to measure how felony cases flow through the Cuyahoga County Criminal Justice System. By capturing how long a case takes to move from stage to stage, we can examine where problems may exist and where potential improvements in case processing can be made.

The source data was extracted from the Cuyahoga County Court of Common Pleas Case Management System. The overall population of sample data was based on cases terminated in a given month excluding cases that have gone through diversion programs. A case is defined as a defendant and all charges involved in a single incident. The period for the extracted data is from October 2022.

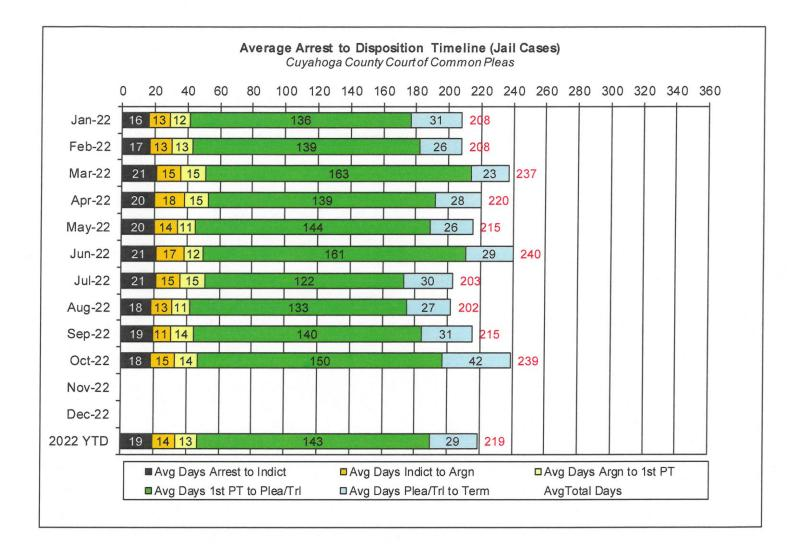
The stages examined were:

Arrest to Indictment Indictment to Arraignment Arraignment to 1st Pre-Trial 1st Pre-Trial to Plea/Trial Plea/Trial to Termination

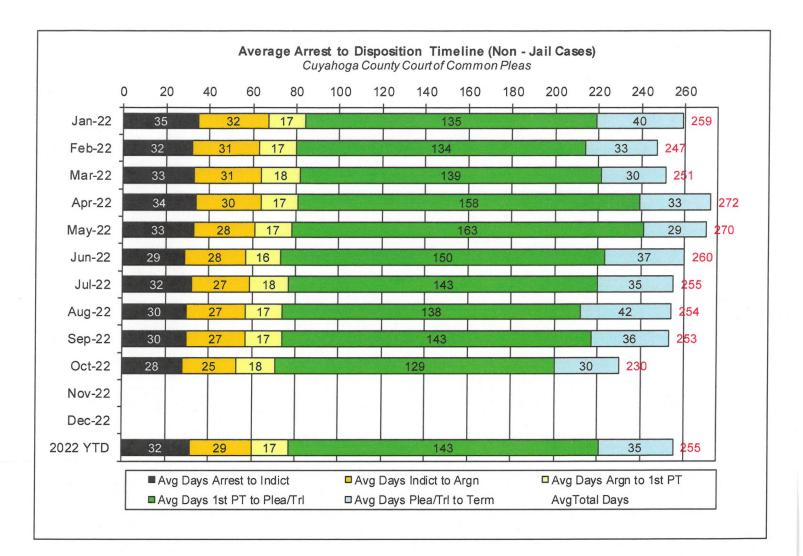
Due to the fact that each case may or may not have all of the stage date elements, a method to arrive at stage averages was applied. For a case to be included in the average for a stage there would need to be both dates for the given stage. A case would be included in the Arrest to Indictment stage if both arrest date and indictment date were available. This method was applied to each of the five stages. Next we calculated the total number of cases that met the date criteria for each of the ranges and also the total number of days between each date. To arrive at an average, the total number of days for each case in each range was calculated and divided by the total number of cases that met the date criteria. If a case had a time period or periods where the defendant was capiased or referred to the Psych Clinic, that amount of time was subtracted from the appropriate range. For re-indicted cases, the original arrest date is used.

The following three charts are for Jail, Non-Jail and combined Jail and Non-Jail cases. Jail and Non-Jail cases are defined by the posting of bond prior to plea or trial.

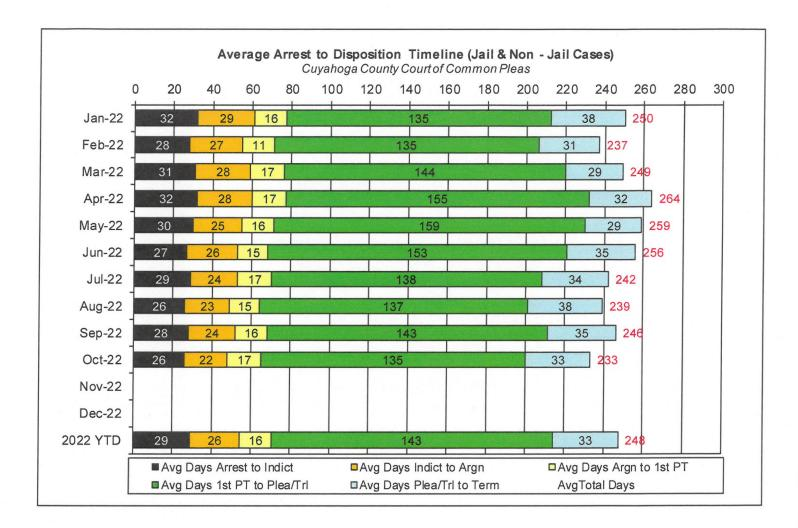
Average Arrest to Disposition Timeline (Jail Cases)

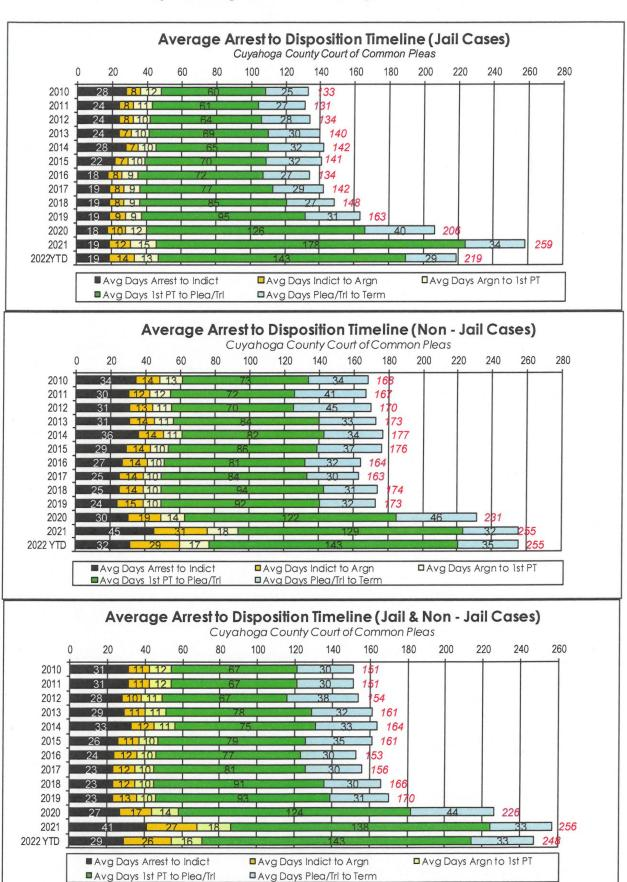


Average Arrest to Disposition Timeline (Non-Jail Cases)



Average Arrest to Disposition Timeline (Jail and Non-Jail Cases)

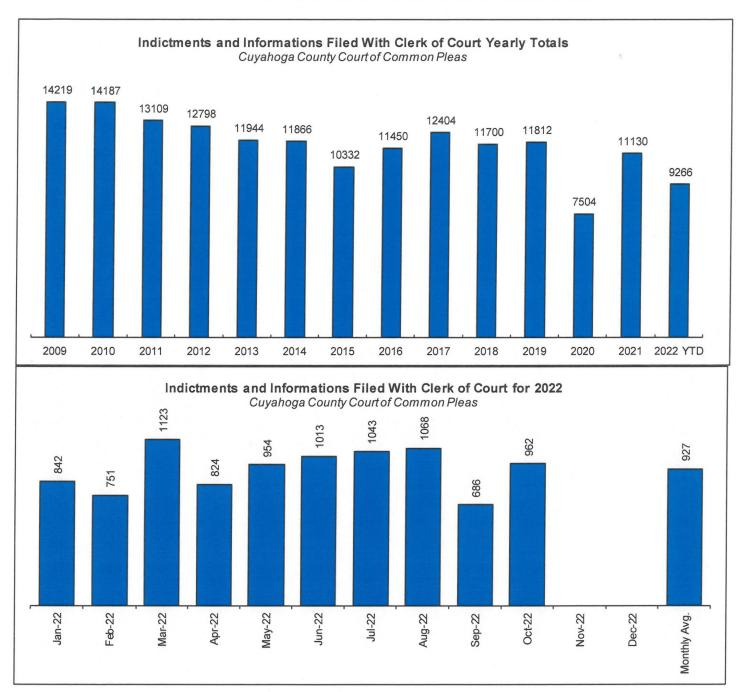




Yearly Average Arrest to Disposition Timeline

Indictments and Informations Filed With the Clerk of Courts

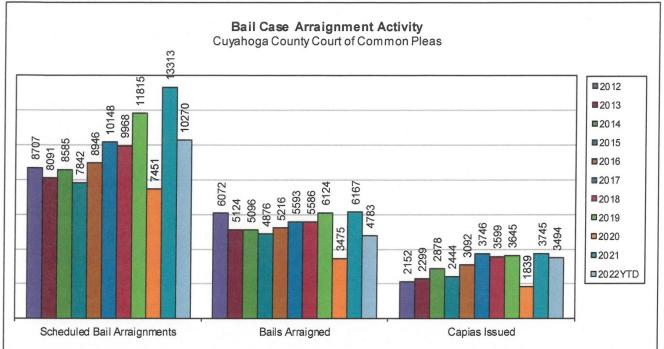
The following charts are reflective of Indictments and Informations filed with the Criminal Clerk of Courts from 2009. The source for this information was the Criminal Clerk's Office.

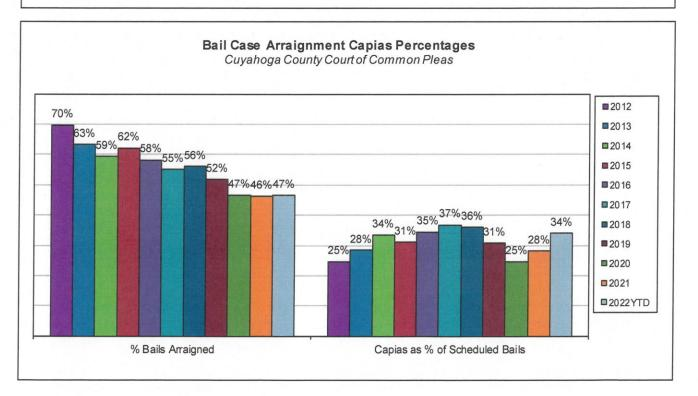




Bail Case Arraignment Activity

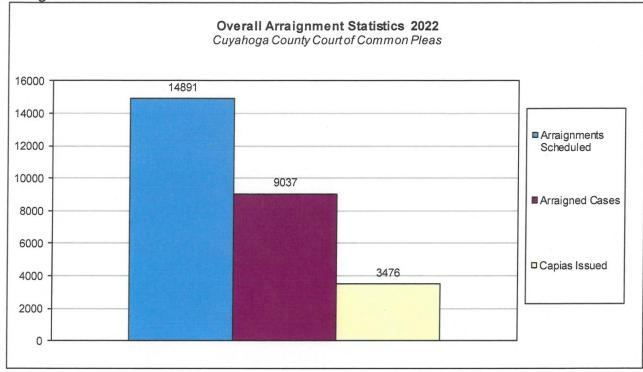
The following charts are reflective of arraignment activity where the defendant was not incarcerated at the time of arraignment. The source for this information was the Criminal Records Department.

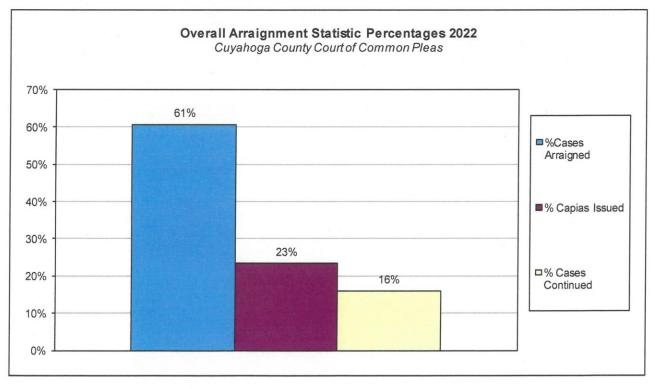




Overall Arraignment Statistics

The arraignment statistics were provided by the Criminal Records Department. They are provided to give a representation of arraignment activity in the Court in 2022. These statistics include jail and non – jail arraignments.





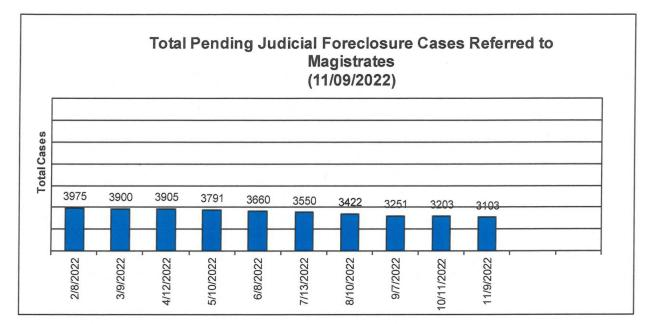
[15]

Judicial Foreclosure Statistics

¹ For clarification purposes, Foreclosure cases in this report are identified as Judicial Foreclosure filings (filing codes 1460 (Foreclosure Marsh. Of Lien), 1465(Tax Lien), 1466 (Tax Certificate), 1470 (Quiet Title), and 1480 (Partition)). These cases are different from Board of Revision Foreclosures, which are not reported here.

Total Pending Judicial Foreclosure Cases Referred to Magistrates

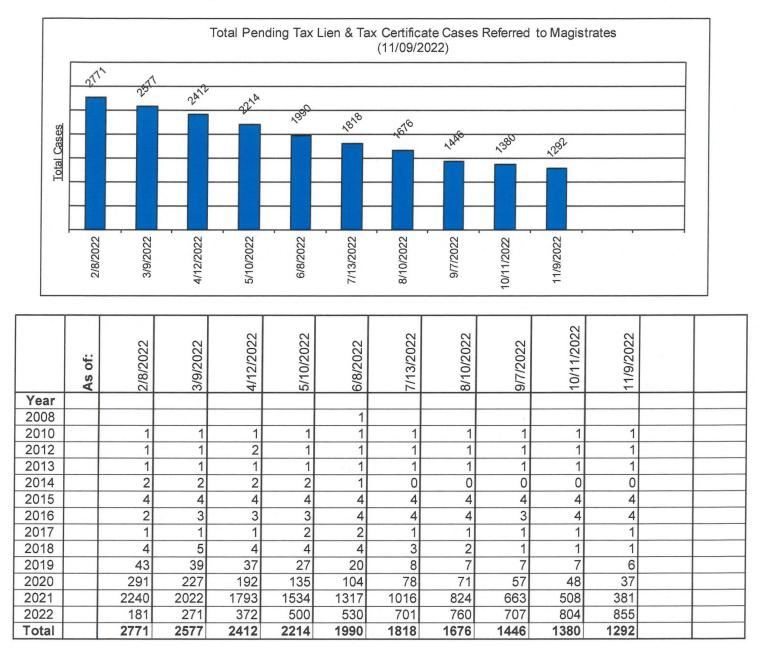
The following chart is a display of the total number of pending Judicial Foreclosure cases referred to the Magistrates on specific dates. The table below shows the number of these cases pending from each year since 2012.



	As of:	2/8/2022	3/9/2022	4/12/2022	5/10/2022	6/8/2022	7/13/2022	8/10/2022	9/7/2022	10/11/2022	11/9/2022	
Year												
2008						1						
2010											1	
2012		1	1	2	1	1	1	1	1	1	1	
2013		1	1	1	1	1	1	1	1	1	1	
2014		4	4	4	4	3	2	2	2	2	0	
2015		4	4	4	4	4	4	4	4	4	4	
2016		5	8	7	7	8	7	7	6	7	7	
2017		11	10	10	11	8	7	8	8	7	7	
2018		27	27	23	19	18	18	16	14	13	13	
2019		214	192	177	143	126	99	78	69	61	55	
2020		453	363	315	231	192	149	132	113	98	79	
2021		2902	2593	2272	1935	1649	1289	1046	857	679	528	
2022		353	697	1090	1435	1649	1973	2127	2176	2330	2407	
Total		3975	3900	3905	3791	3660	3550	3422	3251	3203	3103	

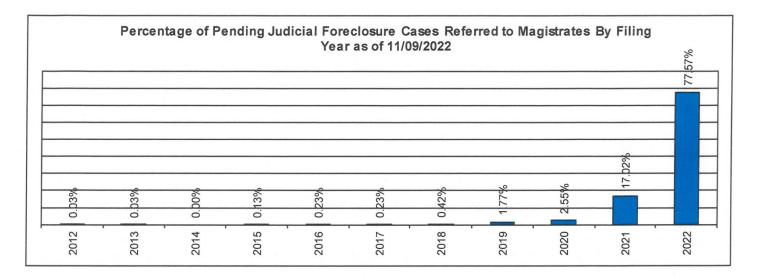
Total Pending Tax Lien & Certificate Cases Referred to Magistrates

The following chart is a display of the number of pending tax Judicial Foreclosure cases referred to the Magistrates on specific dates. The table below shows the number of pending tax Judicial Foreclosure cases in each year since 2010.



Percentage of Pending Judicial Foreclosure Cases By Filing Year

The following chart is a representation of the total number of pending Judicial Foreclosure cases by filing year expressed as a percentage on a specific date. The table below is the supporting data for this chart.

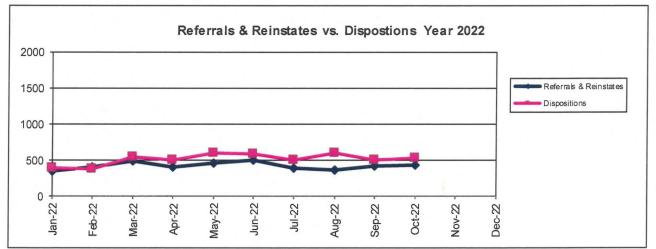


	As of:	11/9/2022	% of Total
	As	7	%
Year			
2012		1	0.03%
2013		1	0.03%
2014		0	0.00%
2015		4	0.13%
2016		7	0.23%
2017		7	0.23%
2018		13	0.42%
2019		55	1.77%
2020		79	2.55%
2021		528	17.02%
2022		2407	77.57%
Total		3103	100.00%

Judicial Foreclosure Clearance Rate Year 2022

The Clearance Rate is the number of outgoing cases as a percentage of the number of incoming cases. Clearance rate measures whether the court is keeping up with its incoming caseload. If cases are not disposed in a timely manner, a backlog of cases awaiting disposition will grow. A Clearance Rate of 100% indicates that at least as many cases as have been filed, reopened, or reactivated in a period have been disposed.



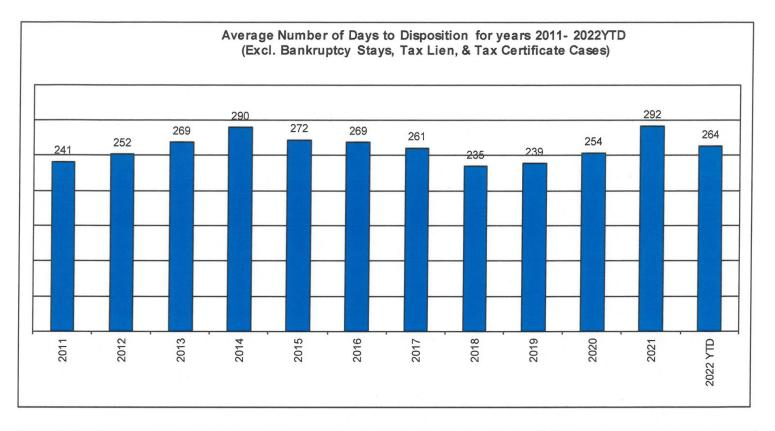


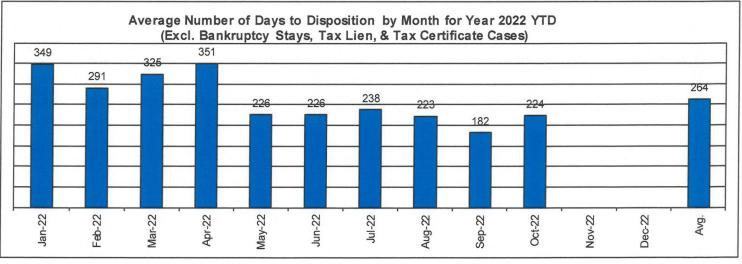
	Referrals &		Clearance
	Reinstates	Dispositions	Rate
Jan-22	343	395	115%
Feb-22	408	373	91%
Mar-22	487	539	111%
Apr-22	410	496	121%
May-22	461	598	130%
Jun-22	505	585	116%
Jul-22	391	504	129%
Aug-22	362	592	164%
Sep-22	425	502	118%
Oct-22	433	532	123%
Nov-22			
Dec-22			
Avg	423	512	121%
Total	4225	5116	



Avg. Number of Days to Disp. (Excl. Bank. Stays & Tax Lien & Tax Cert.)

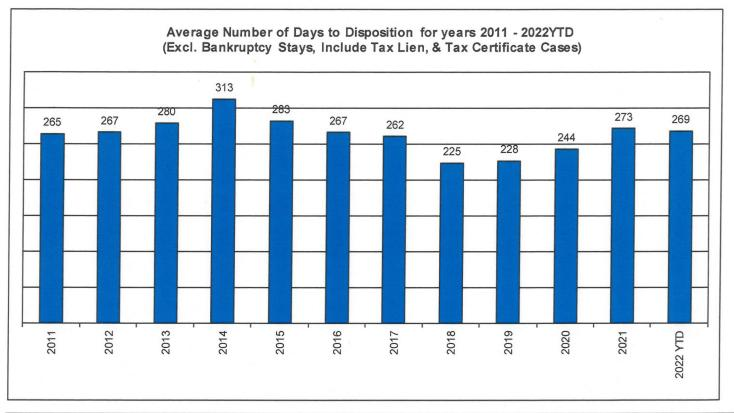
The average number of days to disposition is the number of days from filing to a final disposition entry being filed with the Clerk of Court. The data sample is based on all judicial foreclosure cases terminated by decree or dismissal (cases terminated by bankruptcy are not included) in a month. Each case is examined to determine the number of days between filing and termination with the periods that a case may have been in bankruptcy subtracted. Adding the total days of all of the cases minus bankruptcy periods and dividing by the total number of cases calculates the average. In the following chart, tax judicial foreclosure cases are excluded.

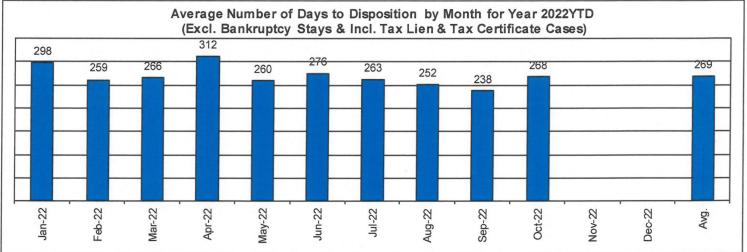




Avg. Number of Days to Disp. (Excl. Bank. Stays & Incl. Tax Lien & Tax Cert.)

The average number of days to disposition is the number of days from filing to a final disposition entry being filed with the Clerk of Court. The data sample is based on all Judicial Foreclosure cases terminated by decree or dismissal (cases terminated by bankruptcy are not included) in a month. Each case is examined to determine the number of days between filing and termination with the periods that a case may have been in bankruptcy subtracted. Adding the total days of all of the cases minus bankruptcy periods and dividing by the total number of cases calculates the average. In the following chart, all types of Judicial Foreclosure cases are included.

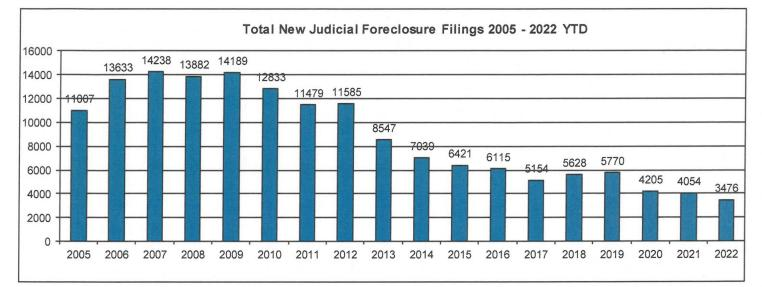




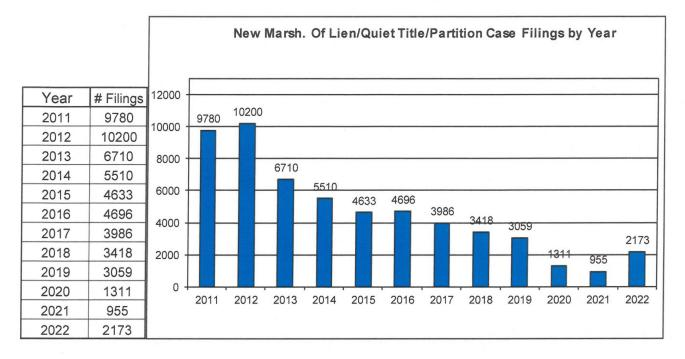
Total New Judicial Foreclosure Filings

The following charts are provided as a historical view of new judicial foreclosure filings.

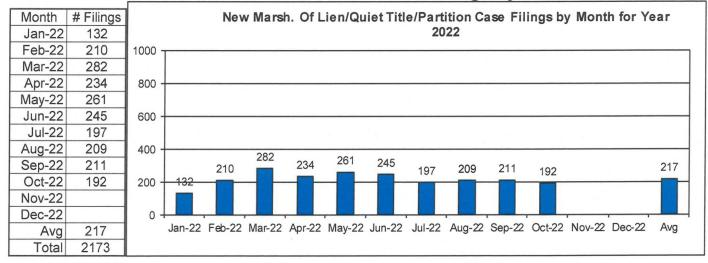
- 1. Total New Judicial Foreclosure Filings from 2005 2022 by year
- 2. Total New Marsh of Lien/Quiet Title/Partition Filings from 2011 2022 by month
- 3. Total New Tax Lien & Tax Certificate Filings for 2011 2022 by month
- 4. Total New Judicial Foreclosure Filings from 2011 2022 by month



New Marsh of Lien/Quiet Title/Partition Case Filings for Years 2011 – 2022 YTD

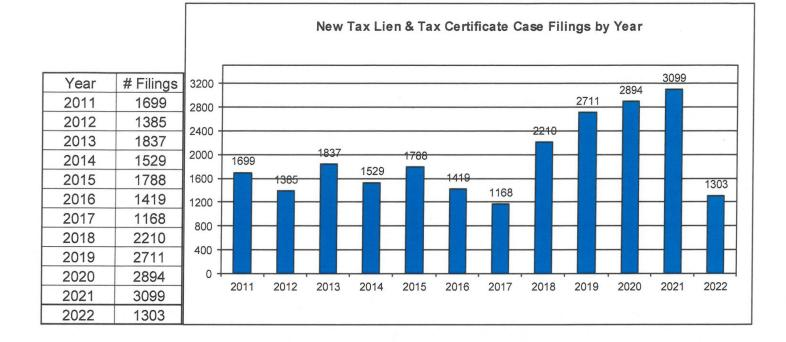


New Marsh of Lien/Quiet Title/Partition Case Filings by month for 2022 YTD

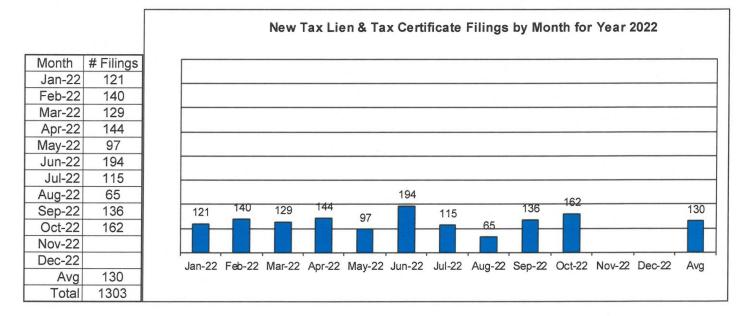


[24]

New Tax Lien & Certificate Filings for Years 2011 – 2022 YTD

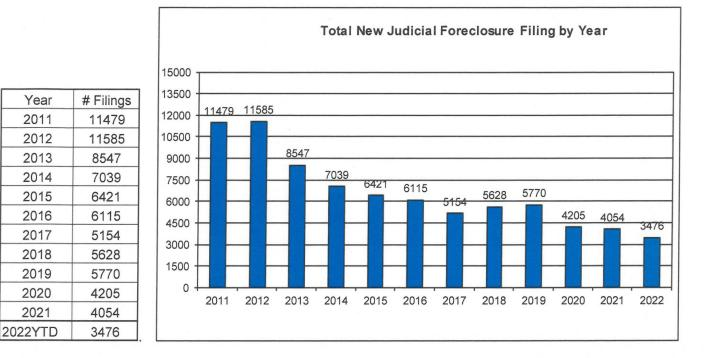


New Tax Lien & Certificate Filings by Month for Year 2022 YTD

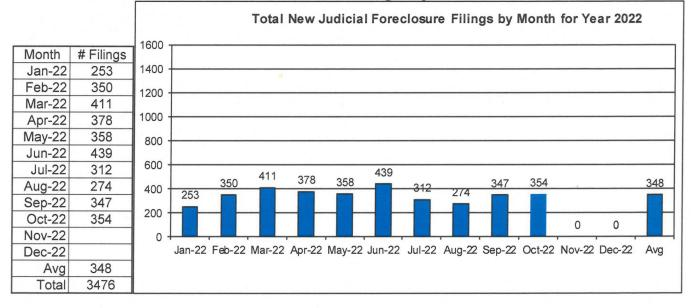




Total New Judicial Foreclosure Filings Years 2011 – 2022 YTD



Total New Judicial Foreclosure Filings by Month for Year 2022 YTD



Magistrate's Monthly Reports

The Magistrates' Monthly Report consists of 5 reports. Below is a description of each.

Magistrate's Monthly Supplemental Journal Entry Report (R415)

Retrieves total number of supplemental entries and Decrees of Confirmation of Sheriff's sale created during a specific period. A supplemental entry is any journal created by a magistrate, which does not close out a case. For example, any magistrate's order (MG) setting a hearing, any journal entry (JE) ruling on a motion, journals confirming Sheriff's sales, etc.).

Magistrate's Full Disposition Count by Magistrate Report (R413)

Retrieves total number of cases disposed of during a specific period. The dispositions are grouped by Magistrate and then broken down by the type of disposition (i. e. Default, Dismissed with Prejudice, Dismissed without Prejudice, etc.) This report can be printed three different ways. Including tax cases (Full Dispositions), excluding tax cases (Non-Tax Dispositions), and Tax cases only (Tax Dispositions).

Magistrate's Monthly Cases Referred/Reinstated Report (R418)

Retrieves newly filed cases referred to the Magistrates Dept. and cases previously disposed by the Magistrates Dept. that are reinstated and re-referred to the magistrates. The cases are separated by Tax (filing code 1465; Tax Judicial Foreclosure & 1466; Tax Certificate Judicial Foreclosure) and Non-Tax (1460; Judicial Foreclosure Marsh. Of Lien, 1480; Partition, 1470; Quiet Title, misc. (i. e. 1391; Contract Other, etc.).

Magistrate's Monthly Hearing Totals Report (R3146)

Retrieves total number of hearings held during one month. The hearings are grouped by Magistrate and then broken down by what type hearing was held (i. e. Default, Pretrial, etc.).

Magistrate's Monthly Case Load Report (R3147)

Retrieves individual caseload totals for individual magistrates during a specific period. The cases are grouped by magistrate and then broken down by case type (i. e. tax judicial foreclosure, tax certificate judicial foreclosure and non-tax judicial foreclosure).

OFFICE OF THE MAGISTRATES MAGISTRATE'S MONTHLY SUPPLEMENTALS BY CASE REPORTING PERIOD: OCTOBER 2022 PAGE: 1 CMSR415D

DATE: 11/09/2022 TIME: 8:30 AM

SUPPLEMENTALS	
AUGUSTYN	
BUCHA	
DAY	
DYKE	
GOZELANCZYK	
HEGYES	
JACKSON	
JACKSON	
KLEIN	
LUCAS	
LUNSFORD	
UNACCOUNTED FOR	

TOTAL

TOTAL

CONFIRMATIONS

2194

0

DATE: 11/09/2022

TIME: 8:33 AM

CUYAHOGA COUNTY COURT OF COMMON PLEAS OFFICE OF THE MAGISTRATES Full Disposition Count by Magistrate REPORTING PERIOD: FROM 10/01/2022 TO 10/31/2022

PAGE: 1 CMSR413

MagID	Dispose Type	Tax Cert.	Tax Treas.	Total
KCA MAG'S I	Bank Def Dism Ref. Vacate Court Trial Other 'OTAL	0 2 1 0 0 2 5	0 0 5 0 0 6 11	0 10 20 0 2 8 40
SMB <u>MAG'S T</u>	Bank Def Dism Ref. Vacate Court Trial Other OTAL	0 2 0 0 0 0 2	1 0 5 0 0 10 16	2 7 17 0 1 12 39
CD <u>MAG'S T</u>	Bank Def Dism Ref. Vacate Court Trial Other OTAL	0 1 1 0 0 0 2	0 5 0 10 15	2 11 23 0 0 11 <u>47</u>
JTD <u>MAG'S T</u>	Bank Def Dism Ref. Vacate Court Trial Other OTAL	0 0 0 0 1 1	0 0 1 0 6 7	0 9 13 0 0 10 32
BSG <u>MAG'S T</u>	Bank Def Dism Ref. Vacate Court Trial Other <u>OTAL</u>	0 6 1 0 0 0 7	0 0 3 0 41 44	1 19 13 0 0 52 85
DKH <u>MAG'S T</u> (Bank Def Dism Ref. Vacate Court Trial Other <u>OTAL</u>	0 1 2 0 0 1 4	0 0 0 0 18 18	0 6 22 0 2 19 49
ARJ MAG'S TO	Bank Def Dism Ref. Vacate Court Trial Other DTAL	0 1 0 0 0 1 2	2 0 3 0 0 27 32	2 8 7 0 2 30 49
JLJ *ROWARE 1997 - 2022	Bank Def Dism	0 1 1	1 0 2	1 9 11

Ref. Vacated
Grand Total

Bankruptcy

Decrees Defaults Other Court Trial Dismissals

173

12 0 **532** DATE: 11/09/2022

TIME: 8:33 AM

CUYAHOGA COUNTY COURT OF COMMON PLEAS OFFICE OF THE MAGISTRATES Full Disposition Count by Magistrate REPORTING PERIOD: FROM 10/01/2022 TO 10/31/2022

MagID	Dispose Type	Tax Cert.	Tax Treas.	Total
	Ref. Vacate	0	0	0
	Court Trial	0	0	2
	Other	1	18	20
MAG'S TO	DTAL	3	21	<u>43</u>
МК				
	Bank	1	0	3
	Def	0	0	3
	Dism	1	3	14
	Ref. Vacate	Ô	0	0
	Court Trial	Õ	Ő	1
	Other	ĩ	15	17
MAG'S TO		3	18	38
	Bank Def Dism Ref. Vacate Court Trial Other TAL	0 0 3 0 0 0 3	0 0 3 0 0 30 33	0 9 18 0 1 33 <u>61</u>
GL				
	Bank	0	0	1
	Def	3	0 4	12 15
	Dism Ref. Vacate	1	4	15
	Court Trial	0	0	4
	Other	1	15	17
MAG'S TO		5	19	49
		U U		

PAGE: 2 CMSR413

DATE: 11/09/2022 **TIME:** 08:34 AM

OFFICE OF THE MAGISTRATES MAGISTRATE'S MONTHLY REF/REIN CASES FROM 10/01/2022 TO 10/31/2022

CMSR418

MAGISTRATE		NEW REF				REINSTA	TED	
	Tax Trea	as. Tax Cert.	Non-Tax	Total	Tax Treas.	Tax Cert.	Non-Tax	Total
AUGUSTYN/KEVIN/C	9	0	15	24	0	0	1	1
BUCHA/STEPHEN/M	14	1	26	41	0	0	0	0
DAY/CHRISTOPHER/	15	0	31	46	0	0	1	1
DYKE/JOHN/T	12	0	19	31	0	0	0	0
GOZELANCZYK/BRIAN/S	10	0	32	42	0	0	0	0
HEGYES/DEAN/K	18	3	23	44	0	0	0	0
JACKSON/AMY/R	20	0	26	46	1	0	0	1
JACKSON/JIM/L	16	1	27	44	0	0	0	0
KLEIN/MONICA/	16	0	24	40	0	0	1	1
LUCAS/PAUL/	12	0	22	34	0	0	1	1
LUNSFORD/GINA/	14	2	20	36	0	0	0	0
TOTAL	156	7	265	428	1	0	4	5
COMBINED TOTAL	433							

DATE: 11/09/2022 TIME: 08:34 AM

OFFICE OF THE MAGISTRATES MAG MONTHLY HEARING TOTALS

PAGE: 1 CMSR3146

Reporting Period: October 2022

597

Monthly Hearing Total

AUGUSTYN Default Hearings Tax Hearings Pretrials	0 0 53
TOTAL:	53
BUCHA Default Hearings Tax Hearings Pretrials	0 0 73
TOTAL:	73
DAY Default Hearings	0
Tax Hearings	0
Pretrials	40
TOTAL:	40
DYKE	
Default Hearings	0
Tax Hearings Pretrials	1 34
TOTAL:	35
GOZELANCZYK	0
Default Hearings Tax Hearings	0
Pretrials	60
TOTAL:	60
HEGYES	
Default Hearings	0
Tax Hearings	0
Pretrials	51
TOTAL:	51
JACKSON	
Default Hearings	0
Tax Hearings Pretrials	55
	55
TOTAL:	22
JACKSON	0
Default Hearings	0
Tax Hearings Pretrials	63
TOTAL:	63
KLEIN	
Default Hearings	0
Tax Hearings	0
Pretrials	56
TOTAL:	56
LUCAS	
Default Hearings	1 0
Tax Hearings Pretrials	65

DATE: 11/09/2022 TIME: 08:34 AM

OFFICE OF THE MAGISTRATES MAG MONTHLY HEARING TOTALS Reporting Period: October 2022

PAGE: 2 CMSR3146

TOTAL:	66
LUNSFORD	
Default Hearings	0
Tax Hearings	0
Pretrials	45
TOTAL:	45

DATE: 11/09/2022 TIME: 8:35 AM

Office of the Magistrates Magistrate's Monthly Case Load MONTH: OCTOBER 2022

PAGE: 1 CMSR3147

MONTH, OCTOBER 2022							
Magistrate Name	Non Ta	x Total Tax	Cert. I	fax Treas.	Total Tax	Total Cases	
AUGUSTYN	88		7	56	63	151	
BUCHA	173	3	8	119	127	300	
DAY	146	5 1	0	65	75	221	
DYKE	120)	8	56	64	184	
GOZELANCZYK	224	÷ 1	3	115	128	352	
HEGYES	239) 1	8	131	149	388	
JACKSON	182	. 1	3	132	145	327	
JACKSON	209	1	2	136	148	357	
KLEIN	184	1	8	128	146	330	
LUCAS	156	1	0	110	120	276	
LUNSFORD	162	1	1	90	101	263	
WEISS	0	()	1	1	1	
	Non Tax Total: 1883	Cert.Tax Total: 12	28 Tax Treas. Total:	1139	Fotal Tax: 1267	Total Cases: 3150	

Report CMSR1062 - Judicial Foreclosure Statistics by Judge

Report CMSR1062 provides a list of judicial foreclosure case activity for each Judge. The report identifies how many cases were pending at the beginning of the period. The new cases filed and cases that were transferred in or reactivated are added to the number pending at the beginning of the period. It then shows the type and number of terminations for the period. The total terminations are subtracted from the total pending which provides the pending at the end of the period.

Foreclosure Statistics by Judge

DATE: 11/09/2022 TIME: 08:26 AM

Reporting Period: October 2022

Judge								
AMBROSE, DICK Pending at Beg	of Period		New Cases Filed	Cases Tra	vated	Total		
Terminations Ba	nkruptcy 0	Default 0	RefVacated 0	Court Trial 0	0 Dismiss 0	Other 0	Total 0	
					Total Pending at I	End of Period	1	
BELL, RICHARD A Pending at Beg o	of Period 98		New Cases Filed 8	Cases Tra	nsferred In / Reactiv 0	ated	Total 106	
Terminations Bas	nkruptcy 0	Default 3	RefVacated 0	Court Trial 0	Dismiss 3	Other 10	Total 16	
					End of Period	90		
CALABRESE, DEENA R Pending at Beg o Terminations		New Cases Filed Cases Transferred In / Reactivated 16 1						
	nkruptcy 2	Default 1	RefVacated 0	Court Trial 0	Dismiss 6	Other 6	Total 15	
					Total Pending at E	and of Period	130	
CALLAHAN, KENNETH R Pending at Beg o		New Cases Filed 7	Cases Trar	Cases Transferred In / Reactivated 0				
Terminations Bar	nkruptcy 0	Default 0	RefVacated 0	Court Trial 0	Dismiss 4	Other 8	Total 12	
					Total Pending at E	nd of Period	97	
CLANCY, MAUREEN Pending at Beg o	f Period 71	1	New Cases Filed 7	Cases Tran	nsferred In / Reactive 1	ated	Total 79	
Terminations Bar	kruptcy 1	Default 6	RefVacated 0	Court Trial 0	Dismiss 2	Other 4	Total 13	
			8 		Total Pending at E	nd of Period	66	
COLLIER-WILLIAMS, CASSAN Pending at Beg o]	New Cases Filed 9	Cases Tran	sferred In / Reactiva 1	ited	Total 97	
Terminations Ban	kruptcy 0	Default 0	RefVacated 0	Court Trial 0	Dismiss 0	Other 6	Total 6	
					Total Pending at E	nd of Period	91	
CORRIGAN, BRIAN J Pending at Beg of	f Period 82	1	New Cases Filed	Cases Tran	sferred In / Reactiva 2	ted	Total 94	
Terminations Ban	kruptcy 0	Default 2	RefVacated 0	Court Trial 0	Dismiss 4	Other 7	Total 13	
					Total Pending at En	nd of Period	81	

CORRIGAN, PETER J

Foreclosure Statistics by Judge

DATE: 11/09/2022 TIME: 08:26 AM

Reporting Period: October 2022

Judge		т.					
	at Beg of Period 51		New Cases Filed 4	Cases Tra	Total 56		
Terminations	Bankruptcy 0	Default 3	RefVacated 0	Court Trial 0	Dismiss 1	Other 4	Total 8
					Total Pending at 1	End of Period	48
	at Beg of Period 77		New Cases Filed 14	Cases Tra	nsferred In / Reactiv 0	vated	Total 91
Terminations	Bankruptcy 0	Default 1	RefVacated 0	Court Trial 0	Dismiss 0	Other 4	Total 5
			a a		Total Pending at I	End of Period	86
GALL, STEVEN E Pending at Beg of Period 95 Terminations		, i	New Cases Filed 11	Cases Tra	nsferred In / Reactiv 0	ated	Total 106
Terminations	Bankruptcy 0	Default 7	RefVacated 0	Court Trial 0	Dismiss 8	Other 10	Total 25
					Total Pending at H	End of Period	81
GALLAGHER, HOLLIE L Pending at Beg of Period 62		1	New Cases Filed 12	Cases Trar	ated	Total 74	
Terminations Bar	Bankruptcy 0	Default 4	RefVacated 0	Court Trial 0	Dismiss 4	Other 6	Total 14
					Total Pending at E	end of Period	60
	ANN at Beg of Period 133	1	New Cases Filed 10	Cases Tran	nsferred In / Reactive 0	ated	Total 143
Terminations	Bankruptcy 0	Default 10	RefVacated 0	Court Trial 0	Dismiss 6	Other 20	Total 36
					Total Pending at E	nd of Period	107
	ON M at Beg of Period 106	ľ	New Cases Filed 13	Cases Tran	sferred In / Reactive 0	ated	Total 119
Terminations	Bankruptcy 0	Default 2	RefVacated 0	Court Trial 0	Dismiss 4	Other 4	Total 10
					Total Pending at E	nd of Period	109
-	at Beg of Period 130	Ν	New Cases Filed 9	Cases Tran	sferred In / Reactiva 0	nted	Total 139
Terminations	Bankruptcy 1	Default 5	RefVacated 0	Court Trial 0	Dismiss 2	Other 11	Total 19
					Total Pending at E	nd of Period	120

HAGAN, EMILY

Foreclosure Statistics by Judge

DATE: 11/09/2022 TIME: 08:26 AM

Reporting Period: October 2022

Judge						
Pending at Beg of Period 112		New Cases Filed 10	Cases Tra	Total 122		
Terminations Bankruptcy 1	Default 2	RefVacated 0	Court Trial 0	Dismiss 5	Other 10	Total 18
				Total Pending at I	End of Period	104
JONES, WANDA C Pending at Beg of Period 97		New Cases Filed 11	Cases Tra	nsferred In / Reactiv 1	rated	Total 109
Terminations Bankruptcy 0	Default 0	RefVacated 0	Court Trial 0	Dismiss 1	Other 6	Total 7
				Total Pending at E	End of Period	102
KILBANE, ASHLEY Pending at Beg of Period 94 Terminations		New Cases Filed 6	Cases Tran	nsferred In / Reactive 0	ated	Total 100
Bankruptcy	Default 4	RefVacated 0	Court Trial 0	Dismiss 3	Other 14	Total 22
				Total Pending at E	End of Period	78
MAJER, MARK R Pending at Beg of Period 60		New Cases Filed 14	Cases Tran	ated	Total 76	
Terminations Bankruptcy 1	Default 2	RefVacated 0	Court Trial 0	Dismiss 5	Other 5	Total 13
				Total Pending at E	End of Period	63
MATIA, DAVID T Pending at Beg of Period 113 Terminations		New Cases Filed 13	Cases Tran	sferred In / Reactiva 0	ated	Total 126
Bankruptcy 0	Default 3	RefVacated 0	Court Trial 0	Dismiss 6	Other 4	Total 13
				Total Pending at E	nd of Period	113
MCCORMICK, TIMOTHY Pending at Beg of Period 81		New Cases Filed 8	Cases Tran	sferred In / Reactiva 2	ated	Total 91
Terminations Bankruptcy 0	Default 5	RefVacated 0	Court Trial 0	Dismiss 6	Other 6	Total 17
ж.				Total Pending at E	nd of Period	74
MCDONNELL, NANCY R Pending at Beg of Period 4		New Cases Filed	Cases Tran	ated	Total 4	
Terminations Bankruptcy 0	Default 0	RefVacated 0	Court Trial 0	Dismiss 0	Other 0	Total 0
				Total Pending at En	nd of Period	4

MCGINTY, WILLIAM T

Foreclosure Statistics by Judge

DATE: 11/09/2022 TIME: 08:26 AM

Reporting Period: October 2022

PAGE: 4 CMSR1062

Judge							
Pendin	g at Beg of Period 78		New Cases Filed 9	Cases Tra	nsferred In / Reactiv 0	vated	Tota 87
Terminations	Bankruptcy 0	Default 1	RefVacated 0	Court Trial 0	Dismiss 8	Other 1	Tota 10
					Total Pending at 1	End of Period	77
MIDAY, SHERRIE Pending	g at Beg of Period 105		New Cases Filed	Cases Tra	nsferred In / Reactiv 0	vated	Tota 117
Terminations	Bankruptcy 0	Default 1	RefVacated 0	Court Trial 0	Dismiss 5	Other 2	Total 8
					Total Pending at I	End of Period	109
O'DONNELL, JOHN P Pending at Beg of Period 72			New Cases Filed 13	Cases Tra	nsferred In / Reactiv 0	rated	Total 85
Terminations	Bankruptcy 0	Default 2	RefVacated 0	Court Trial 0	Dismiss 5	Other 3	Total 10
					Total Pending at H	End of Period	75
RUSSO, JOHN J Pending at Beg of Period 84			New Cases Filed 14	Cases Trar	ated	Total 98	
Terminations Ba	Bankruptcy	Default 2	RefVacated 0	Court Trial 0	Dismiss 5	Other 5	Total 13
					Total Pending at E	End of Period	85
	at Beg of Period 78		New Cases Filed 13	Cases Tran	sferred In / Reactive 0	ated	Total 91
Terminations	Bankruptcy 2	Default 3	RefVacated 0	Court Trial 0	Dismiss 1	Other 9	Total 15
					Total Pending at E	and of Period	76
	GARET at Beg of Period 47		New Cases Filed 14	Cases Tran	sferred In / Reactive 1	ated	Total 62
Terminations	Bankruptcy 0	Default 0	RefVacated 0	Court Trial 0	Dismiss 9	Other 1	Total 10
					Total Pending at E	nd of Period	52
-	TRICKLAND at Beg of Period 105		New Cases Filed 11	Cases Tran	sferred In / Reactiva 3	ated	Total 119
Terminations	Bankruptcy 0	Default 3	RefVacated 0	Court Trial 0	Dismiss 4	Other 6	Total 13
					Total Pending at E	nd of Period	106

SANTOLI, ANDREW J.

Foreclosure Statistics by Judge

DATE: 11/09/2022 TIME: 08:26 AM

Reporting Period: October 2022

Judge									
Pending at Beg of Period 112		New Cases Filed 12	Cases Tr	Cases Transferred In / Reactivated 1					
Terminations Bankruptcy 0	Default 3	RefVacated 0	Court Trial 0	Dismiss 7	Other 16	Total 26			
				Total Pending at 1	End of Period	99			
SHAUGHNESSY, MICHAEL P Pending at Beg of Period 80		New Cases Filed 9	Cases Tr	ansferred In / Reactiv 0	vated	Total 89			
Terminations Bankruptcy 0	Default 6	RefVacated 0	Court Trial 0	Dismiss 4	Other 6	Total 16			
				Total Pending at I	End of Period	73			
SHEEHAN, BRENDAN J Pending at Beg of Period 40		New Cases Filed 7	Cases Tra	ansferred In / Reactiv 0	rated	Total 47			
Terminations Bankruptcy 0	Default 0	RefVacated 0	Court Trial 0	Dismiss 2	Other 3	Total 5			
				Total Pending at H	End of Period	42			
SUTULA, JOHN D Pending at Beg of Period 117	4	New Cases Filed 13	Cases Tra	Cases Transferred In / Reactivated 0					
Terminations Bankruptcy 0	Default 5	RefVacated 0	Court Trial 0	Dismiss 0	Other 9	Total 14			
				Total Pending at E	End of Period	116			
SUTULA, KATHLEEN ANN Pending at Beg of Period 63		New Cases Filed 8	Cases Tra	ansferred In / Reactive 2	ated	Total 73			
Terminations Bankruptcy 0	Default 5	RefVacated 0	Court Trial 0	Dismiss 1	Other 3	Total 9			
				Total Pending at E	and of Period	64			
SYNENBERG, JOAN Pending at Beg of Period 98		New Cases Filed 6	Cases Tra	nsferred In / Reactive 0	ated	Total 104			
Terminations Bankruptcy 1	Default 3	RefVacated 0	Court Trial 0	Dismiss 7	Other 4	Total 15			
				Total Pending at E	nd of Period	89			
TURNER, DEBORAH M Pending at Beg of Period 103		New Cases Filed 9	Cases Tra	nsferred In / Reactive 0	ated	Total 112			
Terminations Bankruptcy 0	Default 3	RefVacated 0	Court Trial 0	Dismiss 3	Other 12	Total 18			
				Total Pending at E	nd of Period	94			
				Total Pending at E	nd of Period	9			

VODREY, WILLIAM F. B.

DATE: 11/09/2022 TIME: 08:26 AM Foreclosure Statistics by Judge Reporting Period: October 2022

ludge										
	Pending at Beg of Period 115		New Cases Filed	Cases Trar	Total 127					
Terminations	Terminations Bankruptcy 0	Default 3	RefVacated 0	Court Trial 0	Dismiss 2	Other 11	Total 16			
					Total Pending at End of Period					



Monthly Summary

MONTHLY SUMMARY October 2022

						JU		ALS	OUR	Г			DEAT			1
NAME	PEND	AS CV	SIGN CR	ED TOT	CV	CR	TOT	CV		ΤΟΤ	DISP	CV	PEND FR	OING CR	тот	+ -
Richard A. Bell	394	39	22	61	0	0	0	0	0	0	77	185	88	105	378	+ 16
Deena R. Calabrese	466	40	32	72	0	0	0	0	1	1	85	167	130	156	453	+ 13
Kenneth R. Callahan	486	41	24	65	0	1	1	0	0	0	85	221	96	149	466	+ 20
Maureen Clancy	365	45	23	68	0	2	2	1	0	1	74	186	66	107	359	+ 6
Cassandra Collier-Willia	491	37	29	66	0	0	0	0	0	0	64	207	88	198	493	- 2
Brian J. Corrigan	554	42	31	73	0	2	2	0	0	0	78	312	78	159	549	+ 5
Peter J. Corrigan	505	38	27	65	0	3	3	0	0	0	88	263	47	172	482	+ 23
Nancy A. Fuerst	393	37	21	58	0	1	1	0	0	0	65	217	86	83	386	+ 7
Steven E. Gall	488	37	30	67	1	0	1	0	0	0	92	211	80	172	463	+ 25
Hollie L. Gallagher	376	40	36	76	0	0	0	0	0	0	79	210	59	104	373	+ 3
Kelly A. Gallagher	435	42	21	63	0	0	0	0	2	2	97	211	106	84	401	+ 34
Shannon M. Gallagher	441	37	34	71	0	0	0	0	0	0	71	214	108	119	441	0
Daniel Gaul	596	36	13	49	0	0	0	0	1	1	102	225	120	198	543	+ 53
Emily Hagan	488	39	34	73	0	0	0	0	0	0	85	215	104	157	476	+ 12
Wanda C. Jones	503	48	25	73	0	2	2	0	0	0	78	203	101	194	498	+ 5
Ashley Kilbane	464	38	33	71	0	1	1	1	0	1	101	195	78	161	434	+ 30
Mark R. Majer	534	39	24	63	0	0	0	0	0	0	104	224	62	207	493	+ 41
David T. Matia	411	36	26	62	0	0	0	0	0	0	58	203	113	99	415	- 4
Timothy McCormick	418	40	35	75	0	2	2	0	0	0	86	234	74	99	407	+ 11
William T. McGinty	484	38	24	62	0	0	0	0	0	0	76	251	77	142	470	+ 14
Sherrie Miday	531	42	35	77	0	1	1	0	1	1	82	263	108	155	526	+ 5
John P. O'Donnell	420	41	30	71	0	4	4	1	2	3	119	199	75	98	372	+ 48
John J. Russo	368	41	24	65	0	0	0	0	0	0	79	163	84	107	354	+ 14
Michael J. Russo	442	40	27	67	0	0	0	0	0	0	75	216	75	143	434	+ 8
Nancy Margaret Russo	212	46	33	79	0	0	0	0	0	0	61	99	52	79	230	- 18
Shirley Strickland Saffold	519	47	39	86	1	0	1	0	0	0	72	208	106	219	533	- 14
Andrew J. Santoli	464	38	30	68	0	0	0	0	0	0	80	244	99	109	452	+ 12
Michael P. Shaughnessy	397	38	27	65	0	0	0	0	3	3	85	178	72	127	377	+ 20
Brendan J. Sheehan	167	22	1	23	1	0	1	0	0	0	45	88	41	16	145	+ 22
John D. Sutula	735	39	46	85	1	0	1	0	0	0	83	316	114	307	737	- 2
Kathleen Ann Sutula	497	39	29	68	0	0	0	0	0	0	58	225	64	218	507	- 10
Joan Synenberg	430	36	26	62	0	0	0	0	0	0	54	274	89	75	438	- 8
Deborah M. Turner	573	36	34	70	0	1	1	1	0	1	91	243	92	217	552	+ 21
William F.B. Vodrey	567	41	39	80	0	1	1	0	0	0	81	219	109	238	566	+ 1
TOTALS	15614	1335	964	2299	4	21	25	4	10	14	2710	7289	2941	4973	15203	+ 411



Year to Date Summary

SUMMARY FOR THE COURT January - October 2022

					J		TRI	ALS								
		AS	SIGN	ED		JURY COURT						PENDING				+
NAME	PEND	CV	CR	ΤΟΤ	CV	CR	ΤΟΤ	CV	CR	ΤΟΤ	DISP	CV	FR	CR	TOT	-
Richard A. Bell	464	431	320	751	2	7	9	3	0	3	837	185	88	105	378	+ 86
Deena R. Calabrese	470	419	349	768	1	3	4	1	6	7	785	167	130	156	453	+ 17
Kenneth R. Callahan	409	436	289	725	1	6	7	2	0	2	668	221	96	149	466	- 57
Maureen Clancy	444	422	310	732	1	9	10	4	1	5	817	186	66	107	359	+ 85
Cassandra Collier-Willia	556	422	352	774	0	0	0	0	2	2	837	207	88	198	493	+ 63
Brian J. Corrigan	676	411	296	707	0	8	8	3	4	7	834	312	78	159	549	+ 127
Peter J. Corrigan	545	392	334	726	0	4	4	1	1	2	789	263	47	172	482	+ 63
Nancy A. Fuerst	489	403	285	688	1	6	7	0	3	3	791	217	86	83	386	+ 103
Steven E. Gall	560	407	353	760	2	2	4	1	0	1	857	211	80	172	463	+ 97
Hollie L. Gallagher	425	427	283	710	0	3	3	0	3	3	762	210	59	104	373	+ 52
Kelly A. Gallagher	526	427	317	744	0	4	4	1	3	4	869	211	106	84	401	+ 125
Shannon M. Gallagher	606	420	304	724	1	3	4	2	1	3	889	214	108	119	441	+ 165
Daniel Gaul	581	424	347	771	0	7	7	0	3	3	809	225	120	198	543	+ 38
Emily Hagan	487	423	366	789	2	8	10	3	6	9	800	215	104	157	476	+ 11
Wanda C. Jones	617	428	300	728	3	4	7	5	4	9	847	203	101	194	498	+ 119
Ashley Kilbane	590	417	325	742	0	6	6	5	5	10	898	195	78	161	434	+ 156
Mark R. Majer	513	426	352	778	1	3	4	0	0	0	798	224	62	207	493	+ 20
David T. Matia	476	417	306	723	0	6	6	4	2	6	784	203	113	99	415	+ 61
Timothy McCormick	456	423	314	737	2	4	6	3	3	6	786	234	74	99	407	+ 49
William T. McGinty	543	406	299	705	2	1	3	0	12	12	778	251	77	142	470	+ 73
Sherrie Miday	594	423	308	731	0	4	4	3	11	14	799	263	108	155	526	+ 68
John P. O'Donnell	451	427	341	768	3	11	14	3	4	7	847	199	75	98	372	+ 79
John J. Russo	401	406	305	711	0	3	3	0	3	3	758	163	84	107	354	+ 47
Michael J. Russo	492	409	316	725	2	4	6	2	1	3	783	216	75	143	434	+ 58
Nancy Margaret Russo	279	461	286	747	0	2	2	3	3	6	796	99	52	79	230	+ 49
Shirley Strickland Saffold	586	426	342	768	1	10	11	3	0	3	821	208	106	219	533	+ 53
Andrew J. Santoli	491	409	308	717	1	1	2	0	2	2	756	244	99	109	452	+ 39
Michael P. Shaughnessy	517	420	318	738	0	2	2	3	5	8	878	178	72	127	377	+ 140
Brendan J. Sheehan	156	217	103	320	2	0	2	0	1	1	331	88	41	16	145	+ 11
John D. Sutula	735	418	461	879	3	4	7	2	1	3	877	316	114	307	737	- 2
Kathleen Ann Sutula	498	432	306	738	0	3	3	1	1	2	729	225	64	218	507	- 9
Joan Synenberg	473	413	273	686	1	2	3	2	0	2	721	274	89	75	438	+ 35
Deborah M. Turner	610	419	392	811	3	4	7	1	2	3	869	243	92	217	552	+ 58
William F.B. Vodrey	628	415	357	772	0	8	8	2	1	3	834	219	109	238	566	+ 62
TOTALS	17344	14076	10817	24893	35	152	187	63	94	157	27034	7289	2941	4973	15203 +	- 2141



Corrections/Adjustments