

# Statistics Report March 2023

Brendan J. Sheehan Administrative and Presiding Judge

# **TABLE OF CONTENTS**

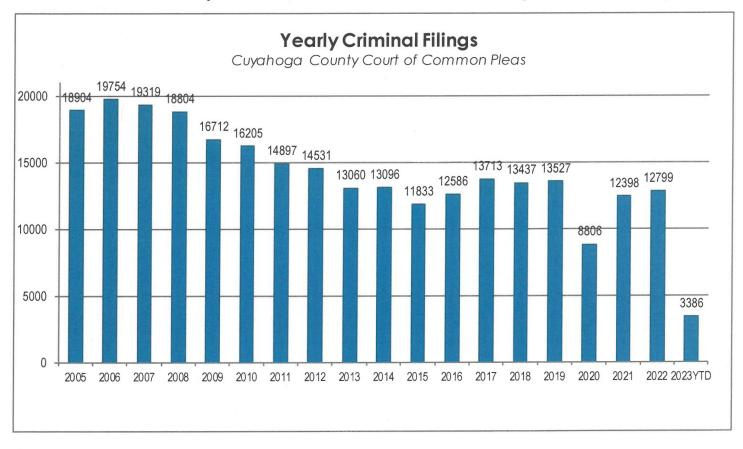
#### **Criminal Statistics**

Newly Filed, Re-Activated and Transferred in Cases	4
Yearly Criminal Terminations	5
Pending Criminal Cases End of Period	6
Clearance Rate	7
Arrest to Disposition Timeline	8
Average Arrest to Disposition Timeline (Jail Cases)	9
Average Arrest to Disposition Timeline (Non-Jail Cases)	10
Average Arrest to Disposition Timeline (Jail and Non-Jail Cases)	11
Yearly Average Arrest to Disposition Timeline	12
Indictments and Informations Filed With the Clerk of Courts	13
Bail Case Arraignment Activity	14
Overall Arraignment Statistics	15
Foreclosure Statistics	
Total Pending Judicial Foreclosure Cases Referred to Magistrates	17
Total Pending Tax Lien & Certificate Cases Referred to Magistrates	18
Percentage of Pending Judicial Foreclosure Cases By Filing Year	19
Judicial Foreclosure Clearance Rate Year 2023	20
Avg. Number of Days to Disp. (Excl. Bank. Stays & Tax Lien & Tax Cert.)	21
Avg. Number of Days to Disp. (Excl. Bank. Stays & Incl. Tax Lien & Tax Cert.)	22
Total New Judicial Foreclosure Filings	23
New Marsh of Lien/Quiet Title/Partition Case Filings for Years 2011 – 2023 YTD	24
New Marsh of Lien/Quiet Title/Partition Case Filings by month for 2023 YTD	24
New Tax Lien & Certificate Filings for Years 2011 – 2023 YTD	25
New Tax Lien & Certificate Filings by Month for Year 2023 YTD	25
Total New Judicial Foreclosure Filings Years 2011 – 2023 YTD	26
Total New Judicial Foreclosure Filings by Month for Year 2023 YTD	26
Magistrate's Monthly Reports	27
Report CMSR1062 - Judicial Foreclosure Statistics by Judge	35
Monthly Summary	41
Year to Date Summary	43
Corrections/Adjustments	45

# Criminal Case Statistics

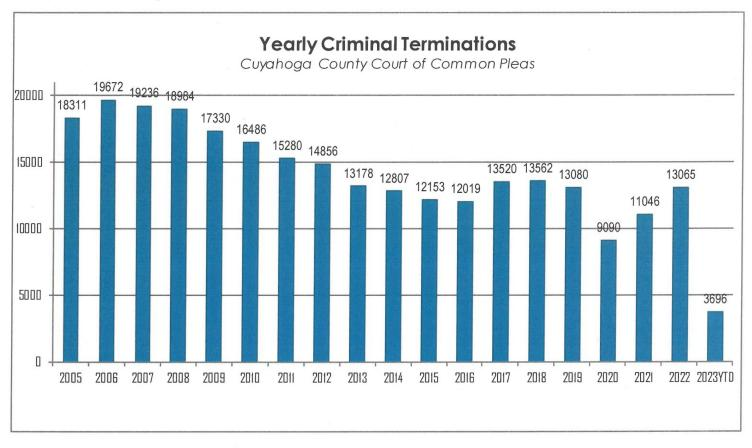
### Newly Filed, Re-Activated and Transferred in Cases

The following chart is a representation of all filed cases in Cuyahoga County Court of Common Pleas from 2005 – March 2023. Newly filed cases are defined as having been arraigned and assigned to a Judge. Re-activated cases are defined as cases where a defendant was unavailable for trial and has now become ready to proceed. Transferred cases are defined as cases moved from one judge's docket to another. This could be due to re-assignment to a Mental Health Judge or after additional information indicates that by Court rule, the case should have been assigned to another Judge.



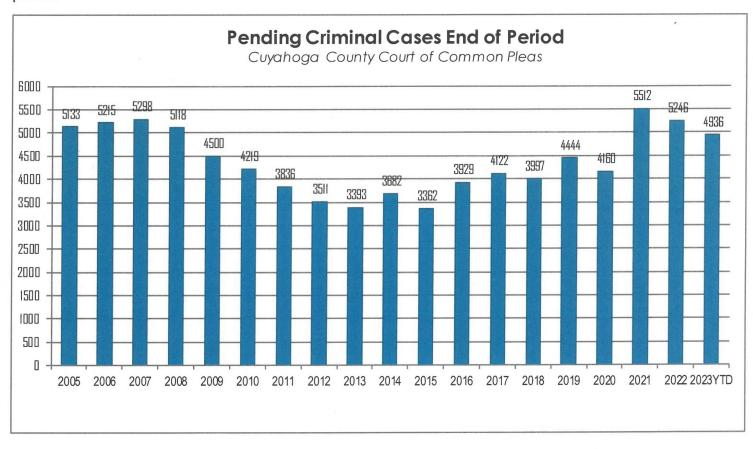
#### **Yearly Criminal Terminations**

The following chart represents cases that have been terminated by the court from 2005 – March 2023. These cases have been terminated either by trial; plea, dismissal or a defendant is unavailable for trial or sentencing.



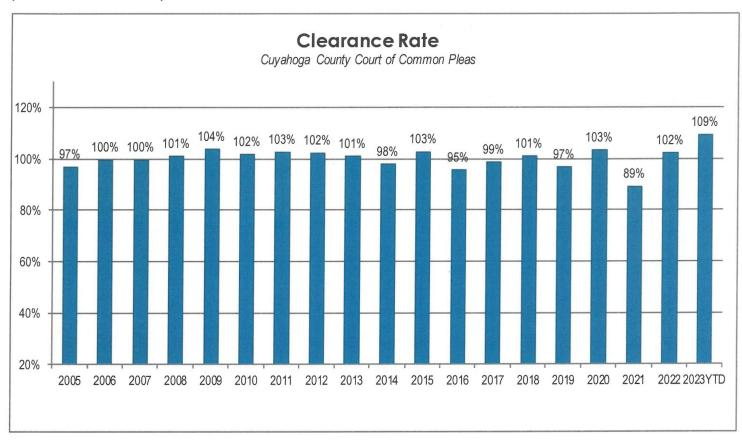
#### Pending Criminal Cases End of Period

The following chart represents the total number of cases pending at the end of the reporting period from 2005 – March 2023. Pending criminal cases at the end of the period is determined by adding the total number of pending cases at the beginning of the reporting period, and all newly filed, reactivated and transferred in cases. The total number of cases terminated in the period is subtracted from the sum total pending at the beginning of the period to give the value pending at the end of the period.



#### Clearance Rate

The Clearance Rate is the total number of outgoing cases as a percentage of the number of incoming cases. Clearance rate measures whether the court is keeping up with its incoming caseload. If cases are not disposed in a timely manner, a backlog of cases awaiting disposition will grow. A Clearance Rate of 100% indicates that at least as many cases have been filed, reopened, or reactivated in a period have been disposed.



#### Arrest to Disposition Timeline

Arrest to disposition timeline is a method to measure how felony cases flow through the Cuyahoga County Criminal Justice System. By capturing how long a case takes to move from stage to stage, we can examine where problems may exist and where potential improvements in case processing can be made.

The source data was extracted from the Cuyahoga County Court of Common Pleas Case Management System. The overall population of sample data was based on cases terminated in a given month excluding cases that have gone through diversion programs. A case is defined as a defendant and all charges involved in a single incident. The period for the extracted data is from March 2023.

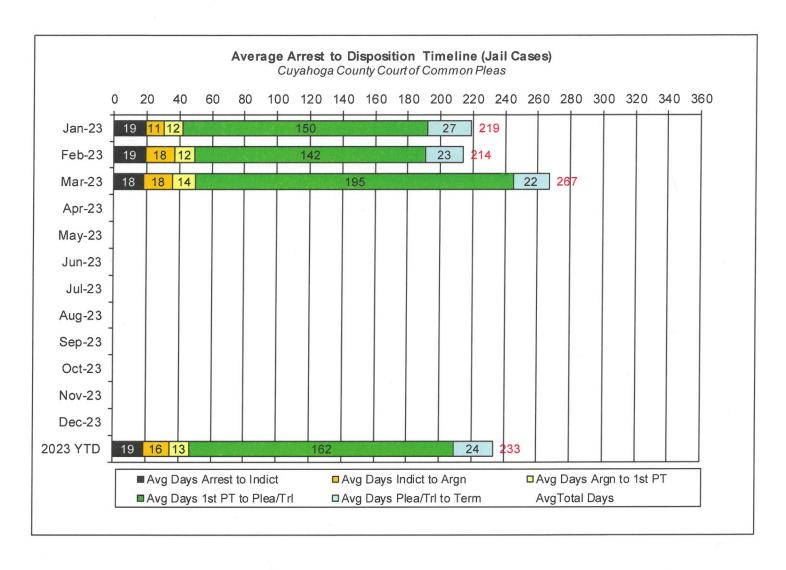
The stages examined were:

Arrest to Indictment
Indictment to Arraignment
Arraignment to 1st Pre-Trial
1st Pre-Trial to Plea/Trial
Plea/Trial to Termination

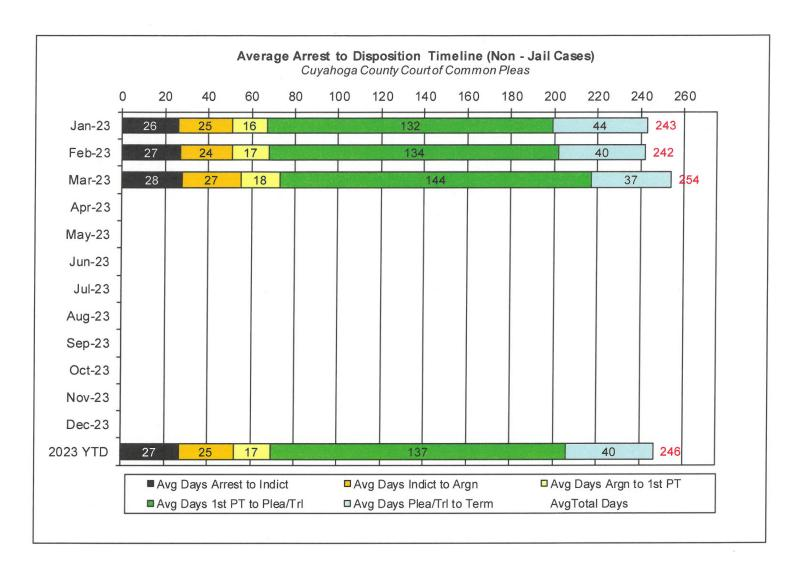
Due to the fact that each case may or may not have all of the stage date elements, a method to arrive at stage averages was applied. For a case to be included in the average for a stage there would need to be both dates for the given stage. A case would be included in the Arrest to Indictment stage if both arrest date and indictment date were available. This method was applied to each of the five stages. Next we calculated the total number of cases that met the date criteria for each of the ranges and also the total number of days between each date. To arrive at an average, the total number of days for each case in each range was calculated and divided by the total number of cases that met the date criteria. If a case had a time period or periods where the defendant was capiased or referred to the Psych Clinic, that amount of time was subtracted from the appropriate range. For re-indicted cases, the original arrest date is used.

The following three charts are for Jail, Non-Jail and combined Jail and Non-Jail cases. Jail and Non-Jail cases are defined by the posting of bond prior to plea or trial.

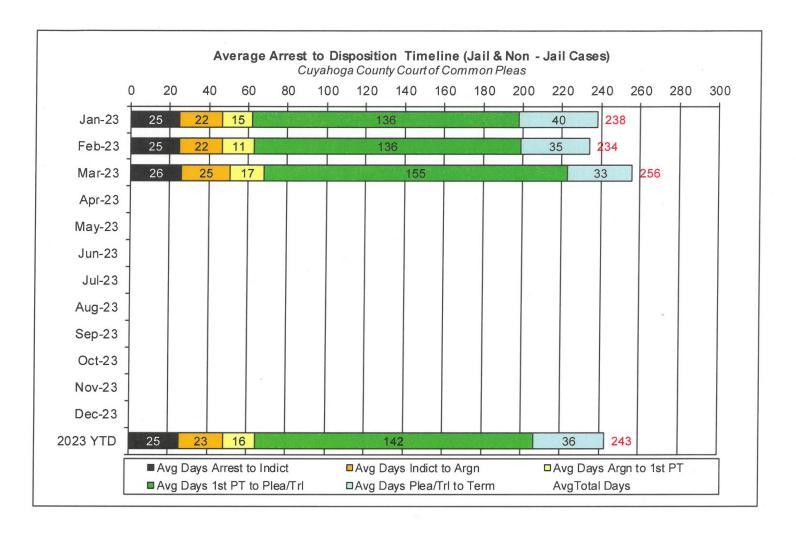
# Average Arrest to Disposition Timeline (Jail Cases)



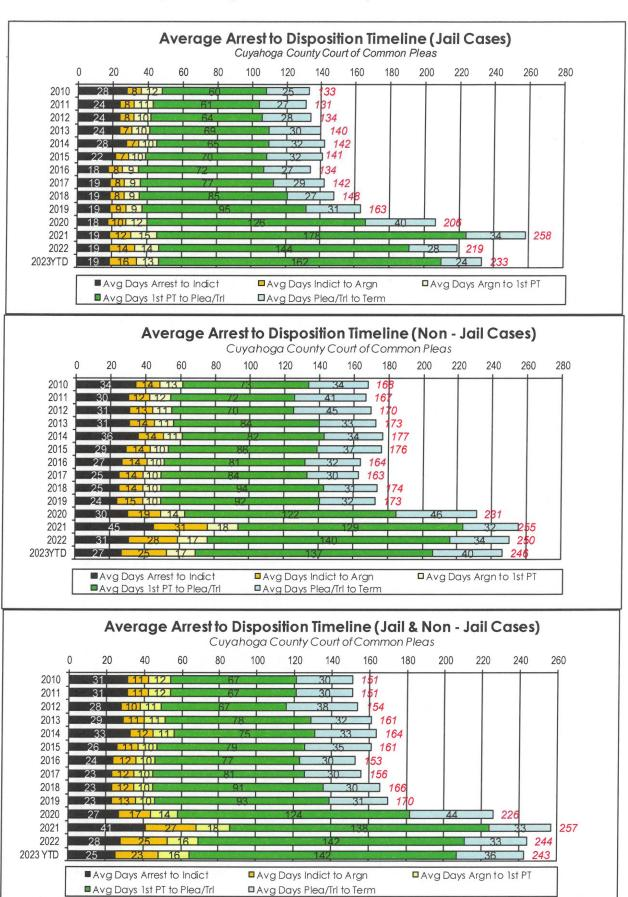
#### Average Arrest to Disposition Timeline (Non-Jail Cases)



#### Average Arrest to Disposition Timeline (Jail and Non-Jail Cases)

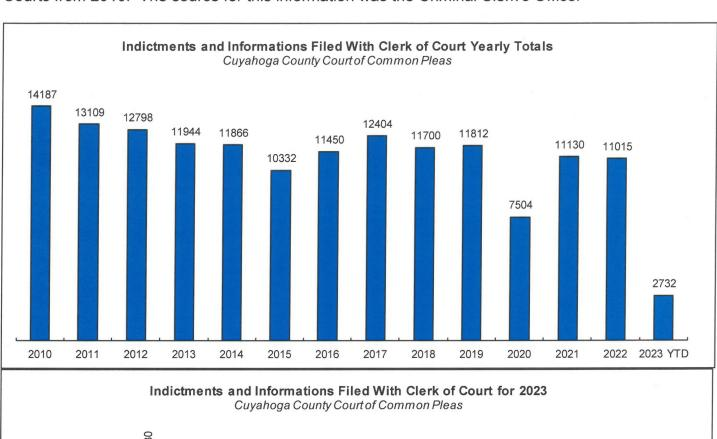


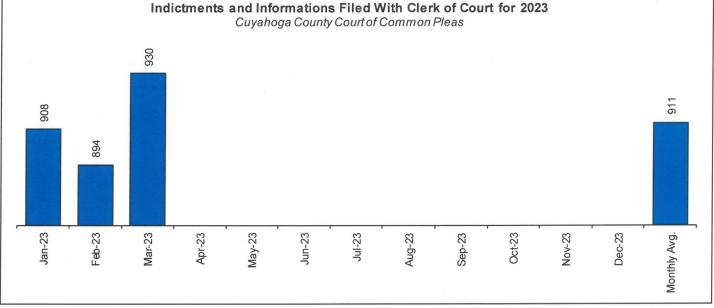
#### Yearly Average Arrest to Disposition Timeline



#### Indictments and Informations Filed With the Clerk of Courts

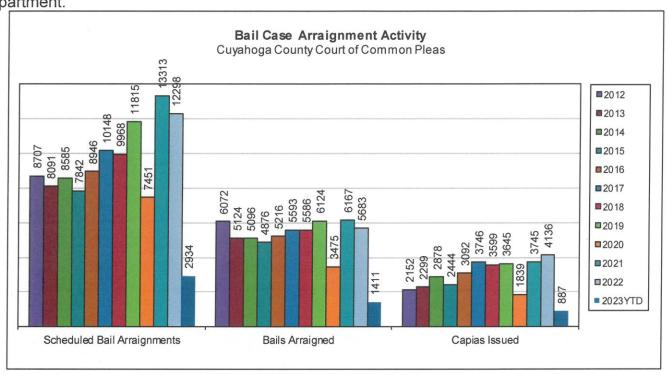
The following charts are reflective of Indictments and Informations filed with the Criminal Clerk of Courts from 2010. The source for this information was the Criminal Clerk's Office.

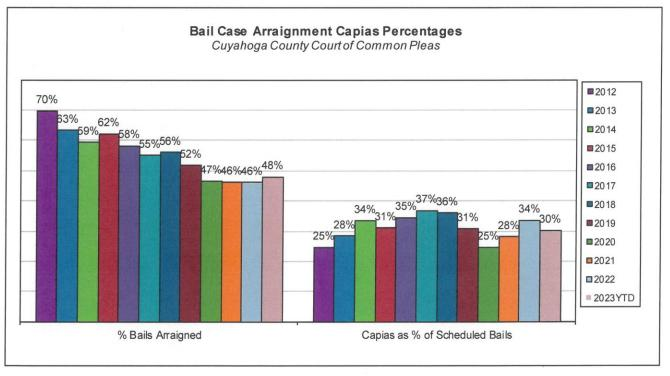




#### Bail Case Arraignment Activity

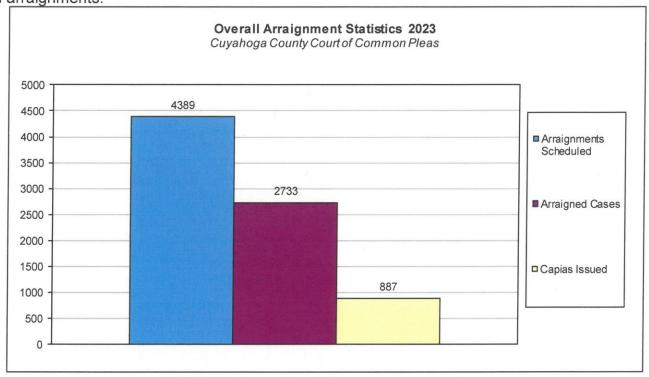
The following charts are reflective of arraignment activity where the defendant was not incarcerated at the time of arraignment. The source for this information was the Criminal Records Department.

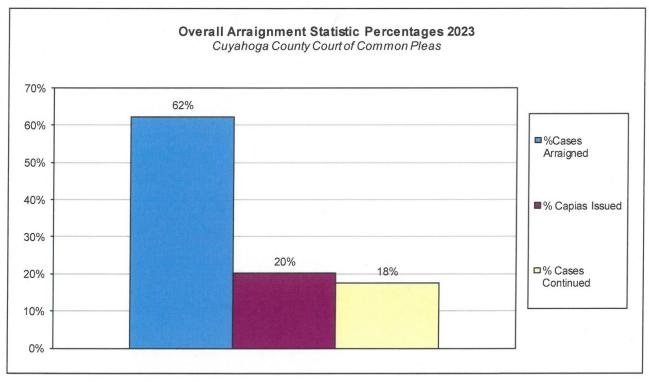




#### **Overall Arraignment Statistics**

The arraignment statistics were provided by the Criminal Records Department. They are provided to give a representation of arraignment activity in the Court in 2023. These statistics include jail and non – jail arraignments.



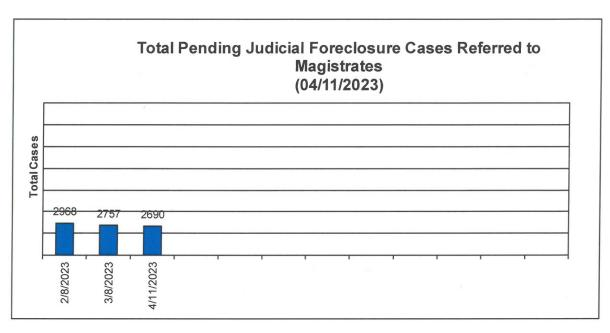


# Judicial Foreclosure Statistics<sub>1</sub>

<sup>&</sup>lt;sup>1</sup> For clarification purposes, Foreclosure cases in this report are identified as Judicial Foreclosure filings (filing codes 1460 (Foreclosure Marsh. Of Lien), 1465(Tax Lien), 1466 (Tax Certificate), 1470 (Quiet Title), and 1480 (Partition)). These cases are different from Board of Revision Foreclosures, which are not reported here.

#### Total Pending Judicial Foreclosure Cases Referred to Magistrates


The following chart is a display of the total number of pending Judicial Foreclosure cases referred to the Magistrates on specific dates. The table below shows the number of these cases pending from each year since 2012.



	As of:	2/8/2023	3/8/2023	4/11/2023					
Year									
2010		1	0	1					
2013		1	0	0					
2014		0	0	0					
2015		4	3	2					
2016		7	5	4	,				
2017		5	5	5					
2018		14	14	10					
2019		48	35	28					
2020		52	38	30					
2021		249	167	111					
2022		2173	1764	1394					
2023		414	726	1105					
Total		2968	2757	2690					

#### Total Pending Tax Lien & Certificate Cases Referred to Magistrates

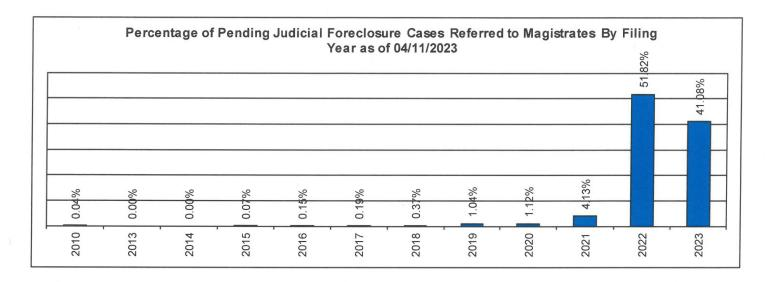
The following chart is a display of the number of pending tax Judicial Foreclosure cases referred to the Magistrates on specific dates. The table below shows the number of pending tax Judicial Foreclosure cases in each year since 2010.



	As of:	2/8/2023	3/8/2023	4/11/2023					
Year									
2010		1	1	1					
2013		1	0	0					
2014		0	0	0					
2015		4	4	3			-		
2016		3	2	2					
2017		0	0	0					
2018		5	5	4					
2019		6	5	4					
2020		21	16	12					
2021		150	91	52		1			
2022		755	584	436					
2023		159	264	376					
Total		1105	972	890					

#### Percentage of Pending Judicial Foreclosure Cases By Filing Year

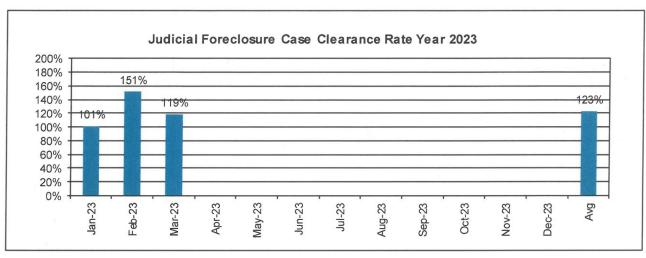
The following chart is a representation of the total number of pending Judicial Foreclosure cases by filing year expressed as a percentage on a specific date. The table below is the supporting data for this chart.

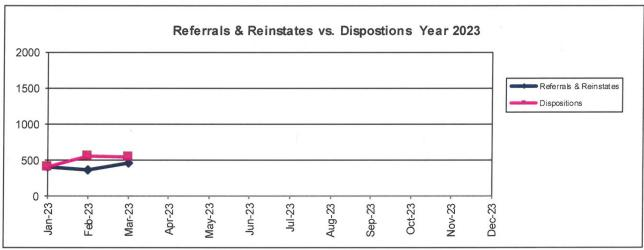


	As of:	4/11/2023	% of Total
Year			
2010		1	0.04%
2013		0	0.00%
2014		0	0.00%
2015		2	0.07%
2016		4	0.15%
2017		5	0.19%
2018		10	0.37%
2019		28	1.04%
2020		30	1.12%
2021		111	4.13%
2022		1394	51.82%
2023		1105	41.08%
Total		2690	100.00%

#### Judicial Foreclosure Clearance Rate Year 2023

The Clearance Rate is the number of outgoing cases as a percentage of the number of incoming cases. Clearance rate measures whether the court is keeping up with its incoming caseload. If cases are not disposed in a timely manner, a backlog of cases awaiting disposition will grow. A Clearance Rate of 100% indicates that at least as many cases as have been filed, reopened, or reactivated in a period have been disposed.

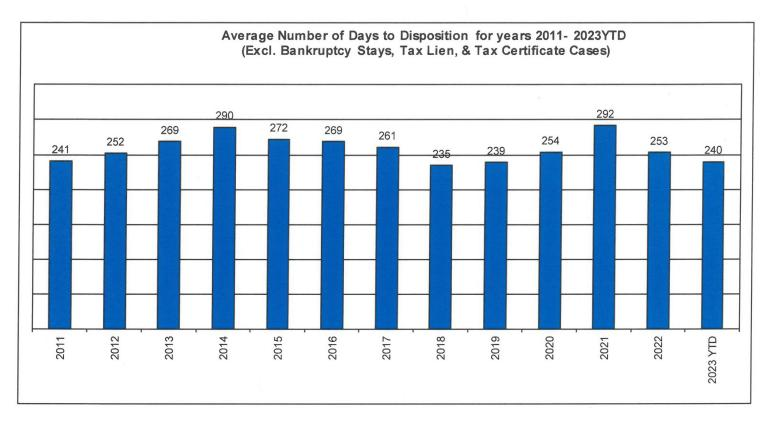


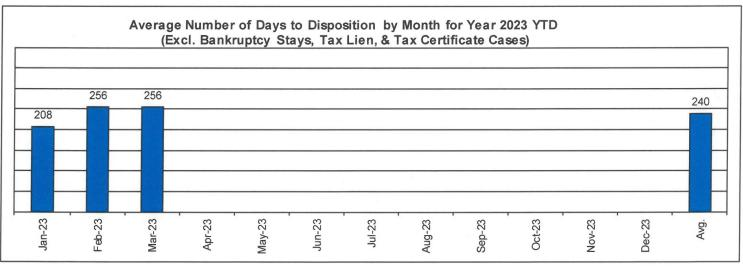


	Referrals &		Clearance
	Reinstates	Dispositions	Rate
Jan-23	403	408	101%
Feb-23	369	559	151%
Mar-23	458	544	119%
Apr-23		V2 1	
May-23			
Jun-23			
Jul-23			
Aug-23			
Sep-23			
Oct-23			
Nov-23			1
Dec-23			
Avg	410	504	123%
Total	1230	1511	

#### Avg. Number of Days to Disp. (Excl. Bank. Stays & Tax Lien & Tax Cert.)

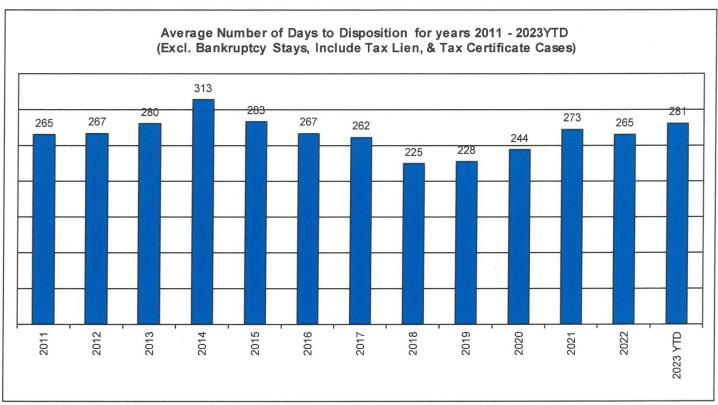
The average number of days to disposition is the number of days from filing to a final disposition entry being filed with the Clerk of Court. The data sample is based on all judicial foreclosure cases terminated by decree or dismissal (cases terminated by bankruptcy are not included) in a month. Each case is examined to determine the number of days between filing and termination with the periods that a case may have been in bankruptcy subtracted. Adding the total days of all of the cases minus bankruptcy periods and dividing by the total number of cases calculates the average. In the following chart, tax judicial foreclosure cases are excluded.

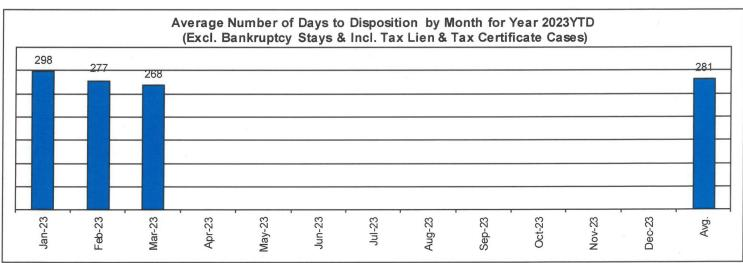




### Avg. Number of Days to Disp. (Excl. Bank. Stays & Incl. Tax Lien & Tax Cert.)

The average number of days to disposition is the number of days from filing to a final disposition entry being filed with the Clerk of Court. The data sample is based on all Judicial Foreclosure cases terminated by decree or dismissal (cases terminated by bankruptcy are not included) in a month. Each case is examined to determine the number of days between filing and termination with the periods that a case may have been in bankruptcy subtracted. Adding the total days of all of the cases minus bankruptcy periods and dividing by the total number of cases calculates the average. In the following chart, all types of Judicial Foreclosure cases are included.

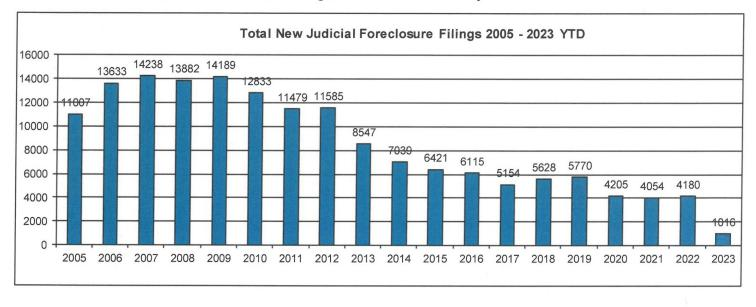




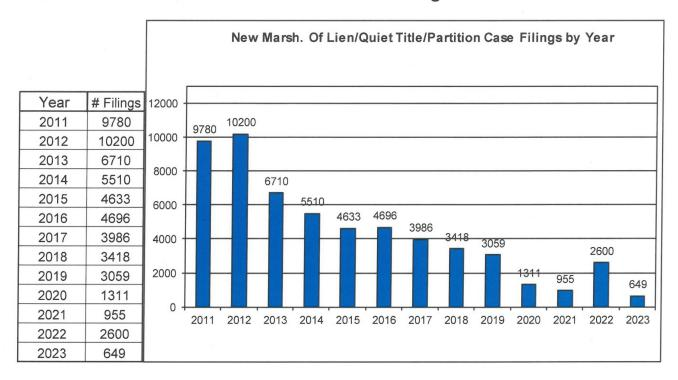
#### Total New Judicial Foreclosure Filings

The following charts are provided as a historical view of new judicial foreclosure filings.

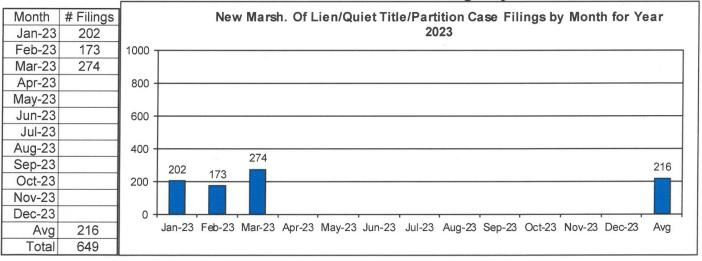
- 1. Total New Judicial Foreclosure Filings from 2005 2023 by year
- 2. Total New Marsh of Lien/Quiet Title/Partition Filings from 2011 2023 by month
- 3. Total New Tax Lien & Tax Certificate Filings for 2011 2023 by month
- 4. Total New Judicial Foreclosure Filings from 2011 2023 by month



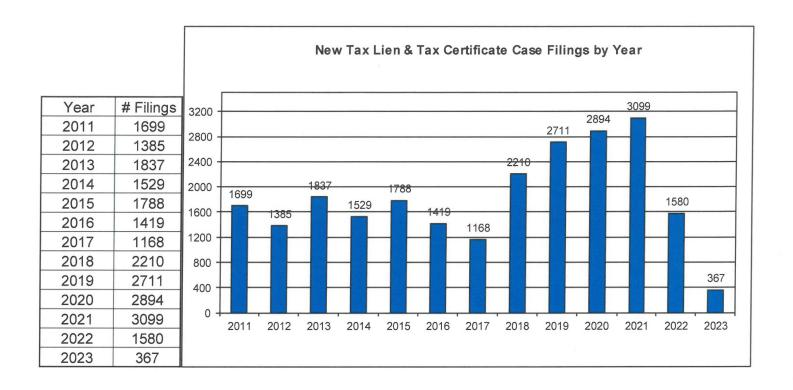
#### New Marsh of Lien/Quiet Title/Partition Case Filings for Years 2011 - 2023 YTD




#### New Marsh of Lien/Quiet Title/Partition Case Filings by month for 2023 YTD



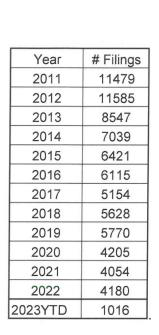
#### New Tax Lien & Certificate Filings for Years 2011 – 2023 YTD

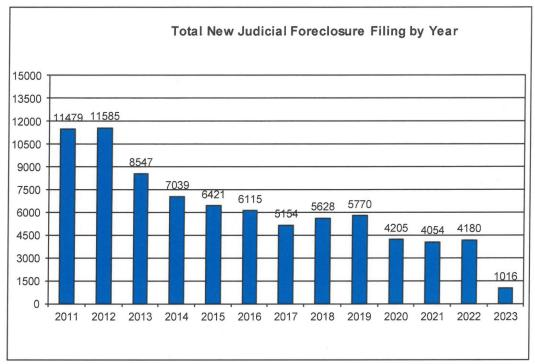


#### New Tax Lien & Certificate Filings by Month for Year 2023 YTD

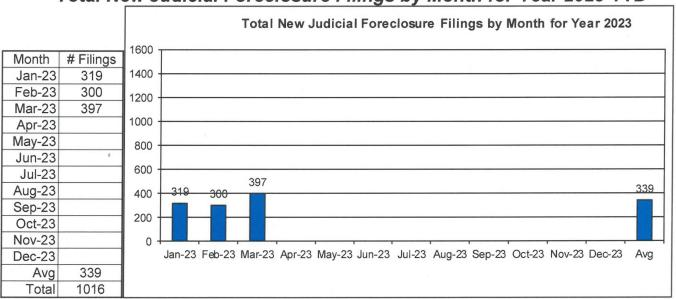


#### Total New Judicial Foreclosure Filings Years 2011 – 2023 YTD





Total New Judicial Foreclosure Filings by Month for Year 2023 YTD



#### Magistrate's Monthly Reports

The Magistrates' Monthly Report consists of 5 reports. Below is a description of each.

#### Magistrate's Monthly Supplemental Journal Entry Report (R415)

Retrieves total number of supplemental entries and Decrees of Confirmation of Sheriff's sale created during a specific period. A supplemental entry is any journal created by a magistrate, which does not close out a case. For example, any magistrate's order (MG) setting a hearing, any journal entry (JE) ruling on a motion, journals confirming Sheriff's sales, etc.).

#### Magistrate's Full Disposition Count by Magistrate Report (R413)

Retrieves total number of cases disposed of during a specific period. The dispositions are grouped by Magistrate and then broken down by the type of disposition (i. e. Default, Dismissed with Prejudice, Dismissed without Prejudice, etc.) This report can be printed three different ways. Including tax cases (Full Dispositions), excluding tax cases (Non-Tax Dispositions), and Tax cases only (Tax Dispositions).

#### Magistrate's Monthly Cases Referred/Reinstated Report (R418)

Retrieves newly filed cases referred to the Magistrates Dept. and cases previously disposed by the Magistrates Dept. that are reinstated and re-referred to the magistrates. The cases are separated by Tax (filing code 1465; Tax Judicial Foreclosure & 1466; Tax Certificate Judicial Foreclosure) and Non-Tax (1460; Judicial Foreclosure Marsh. Of Lien, 1480; Partition, 1470; Quiet Title, misc. (i. e. 1391; Contract Other, etc.).

#### Magistrate's Monthly Hearing Totals Report (R3146)

Retrieves total number of hearings held during one month. The hearings are grouped by Magistrate and then broken down by what type hearing was held (i. e. Default, Pretrial, etc.).

#### Magistrate's Monthly Case Load Report (R3147)

Retrieves individual caseload totals for individual magistrates during a specific period. The cases are grouped by magistrate and then broken down by case type (i. e. tax judicial foreclosure, tax certificate judicial foreclosure and non-tax judicial foreclosure).

DATE: 04/11/2023 TIME: 7:24 AM OFFICE OF THE MAGISTRATES
MAGISTRATE'S MONTHLY SUPPLEMENTALS BY CASE
REPORTING PERIOD: MARCH 2023

PAGE: 1 CMSR415D

<b>SUPPLEMENTALS</b>		
AUGUSTYN		138
BUCHA		237
DAY		254
DYKE		219
GOZELANCZYK		254
HEGYES		204
JACKSON		232
JACKSON		198
KLEIN		204
LUCAS		191
LUNSFORD		248
UNACCOUNTED	FOR	0
	TOTAL	2379
<b>CONFIRMATIONS</b>		
	TOTAL	3

#### OFFICE OF THE MAGISTRATES

# Full Disposition Count by Magistrate REPORTING PERIOD: FROM 03/01/2023 TO 03/31/2023

REPORTING PERIOD:

Decrees **Defaults** Other Court Trial Dismissals

Bankruptcy

Ref. Vacated

**Grand Total** 

180

12

0

544

PAGE: 1 CMSR413

_	MagID	Dispose Type	Tax Cert.	Tax Treas.	Total
	KCA  MAG'S 1	Bank Def Dism Ref. Vacate Court Trial Other	0 0 0 0 0	0 0 2 0 2 7 11	0 3 9 0 2 9 23
	SMB	Bank Def Dism Ref. Vacate Court Trial Other	0 0 1 0 0 0	0 0 2 0 0 12 14	1 7 18 0 2 19 47
	CD MAG'S T	Bank Def Dism Ref. Vacate Court Trial Other	0 0 0 0 0 2 2	0 0 3 0 0 0 6 9	0 6 17 0 4 13 <b>40</b>
	JTD  MAG'S T	Bank Def Dism Ref. Vacate Court Trial Other	0 1 0 0 0 1 2	0 0 2 0 0 10 12	0 7 14 0 0 20 41
	BSG MAG'S T	Bank Def Dism Ref. Vacate Court Trial Other	0 0 0 0 0 0	0 0 2 0 0 8 10	2 11 16 0 0 18 47
	DKH MAG'S T	Bank Def Dism Ref. Vacate Court Trial Other	0 1 1 0 0 0	1 0 6 0 0 3 10	4 6 18 0 4 7 39
	ARJ MAG'S TO	Bank Def Dism Ref. Vacate Court Trial Other	0 0 0 0 0 0	1 0 7 0 0 0	1 3 16 0 0 34 <u>54</u>
© P.	<b>JLJ</b> ROWARE 1997 - 2023	Bank Def Dism	0 2 1	1 0 6	1 15 16

DATE: 04/11/2023

TIME: 7:27 AM

1	(		)	(	
	F	F	?	(	)

OFFICE OF THE MAGISTRATES

# Full Disposition Count by Magistrate REPORTING PERIOD: FROM 03/01/2023 TO 03/31/2023

PAGE: 2 CMSR413

M	agID	Dispose Type	Tax Cert.	Tax Treas.	Total
		Ref. Vacate	0	0	0
		Court Trial	0	0	1
		Other	0	16	22
<u>M</u> .	AG'S T	OTAL	3	23	<u>55</u>
* **					
M	K	D 1	0	0	
		Bank	0	0	1
		Def	3	1	14
		Dism	3	5	20
		Ref. Vacate	0	0	0
		Court Trial	0	0	4
		Other	2	22	40
<u>M</u> .	AG'S T	OTAL	8	28	<u>79</u>
PL	,				
		Bank	0	1	1
		Def	0	0	7
		Dism	0	7	21
		Ref. Vacate	0	0	0
		Court Trial	0	0	1
		Other	0	19	26
MA	AG'S T	OTAL	0	27	<u>56</u>
GL	,				
		Bank	0	1	1
		Def	0	0	17
		Dism	0	2	15
		Ref. Vacate	0	0	0
		Court Trial	0	0	3
		Other	0	13	27
MA	G'S T	OTAL	0	16	<u>63</u>
		<del></del>			

DATE: 04/11/2023

TIME: 7:27 AM

**DATE:** 04/11/2023 **TIME:** 07:27 AM

OFFICE OF THE MAGISTRATES
MAGISTRATE'S MONTHLY REF/REIN CASES
FROM 03/01/2023 TO 03/31/2023

**CMSR418** 

MAGISTRATE		NEW REFE	RRALS			REINSTA	TED	
	Tax Treas.	Tax Cert.	Non-Tax	Total	Tax Treas.	Tax Cert.	Non-Tax	Total
AUGUSTYN/KEVIN/C	9	1	17	27	1	0	0	1
BUCHA/STEPHEN/M	5	0	27	32	1	1	3	5
DAY/CHRISTOPHER/	11	0	33	44	0	0	3	3
DYKE/JOHN/T	15	0	39	54	0	0	0	0
GOZELANCZYK/BRIAN/S	15	0	32	47	0	0	3	3
HEGYES/DEAN/K	10	1	45	56	0	0	2	2
JACKSON/AMY/R	10	1	22	33	0	0	0	0
JACKSON/JIM/L	14	1	22	37	0	0	0	0
KLEIN/MONICA/	7	0	28	35	0	0	0	0
LUCAS/PAUL/	13	0	24	37	0	0	0	0
LUNSFORD/GINA/	9	2	30	41	0	0	1	1
TOTAL	118	6	319	443	2	1	12	15

**COMBINED TOTAL** 

458

# OFFICE OF THE MAGISTRATES MAG MONTHLY HEARING TOTALS Proportion Project. March 2022

DATE: 04/11/2023 MAG MONTHLY HEARING TO TIME: 07:28 AM Reporting Period: March 2023

PAGE: 1 CMSR3146

		Monthly Hearing Total	559	
AUGUSTYN				
Default Hearings	0			
Tax Hearings	0			
Pretrials	33			
TOTAL:	33			
BUCHA				
Default Hearings	0			
Tax Hearings	0			
Pretrials	69			
TOTAL:	69			
DAY				
Default Hearings	0			
Tax Hearings	0			
Pretrials	35			
TOTAL:	35			
DYKE				
Default Hearings	10			
Tax Hearings	13			
Pretrials	20			
TOTAL:	43			
GOZELANCZYK				
Default Hearings	0			
Tax Hearings Pretrials	0 61			
Pretriais				
TOTAL:	61	•		
HEGYES				
Default Hearings	0			
Tax Hearings Pretrials	0 41			
TOTAL:	41			
JACKSON				
Default Hearings	19			
Tax Hearings Pretrials	11 40			
TOTAL:	70			
JACKSON Default Hearings	25			
Tax Hearings	29			
Pretrials	35			
TOTAL:	89			
KLEIN				
Default Hearings	0			
Tax Hearings	0			
Pretrials	53			
TOTAL:	53			
LUCAS				
Default Hearings	0	*		
Tax Hearings	0			

Pretrials

25

DATE: 04/11/2023 TIME: 07:28 AM OFFICE OF THE MAGISTRATES MAG MONTHLY HEARING TOTALS Reporting Period: March 2023

PAGE: 2 CMSR3146

TOTAL:	25
LUNSFORD	
Default Hearings	0
Tax Hearings	0
Pretrials	40
TOTAL:	40

DATE: 04/11/2023 TIME: 7:28 AM Office of the Magistrates Magistrate's Monthly Case Load MONTH: MARCH 2023 PAGE: 1 CMSR3147

Magistrate Name	Non Tax Total	Tax Cert.	Tax Treas.	Total Tax	<b>Total Cases</b>
AUGUSTYN	84	4	63	67	151
BUCHA	106	3	43	46	152
DAY	149	4	59	63	212
DYKE	125	4	67	71	196
GOZELANCZYK	223	6	107	113	336
HEGYES	252	9	109	118	370
JACKSON	182	7	75	82	264
JACKSON	193	6	78	84	277
KLEIN	150	3	77	80	230
LUCAS	208	6	95	101	309
LUNSFORD	151	6	84	90	241
WEISS	0	0	1	1	1
Non Ta	ax Total: 1823 Cert.	Tax Total: 58 Tax T	Treas. Total: 858 Tot	al Tax: 916 Tota	al Cases: 2739

#### Report CMSR1062 - Judicial Foreclosure Statistics by Judge

Report CMSR1062 provides a list of judicial foreclosure case activity for each Judge. The report identifies how many cases were pending at the beginning of the period. The new cases filed and cases that were transferred in or reactivated are added to the number pending at the beginning of the period. It then shows the type and number of terminations for the period. The total terminations are subtracted from the total pending which provides the pending at the end of the period.

DATE: 04/11/2023 TIME: 07:20 AM Foreclosure Statistics by Judge Reporting Period: March 2023

PAGE: 1 CMSR1062

Judge						
AMBROSE, DICK Pending at Beg of Period 1		New Cases Filed	Cases Tra	nsferred In / Reactiv	vated	Total 1
Terminations Bankruptcy 0	Default 0	RefVacated 0	Court Trial	Dismiss 0	Other 0	Total 0
				Total Pending at 1	End of Period	1
BELL, RICHARD A Pending at Beg of Period 96		New Cases Filed	Cases Tra	nsferred In / Reactiv 0	rated	Total 107
Terminations Bankruptcy 0	Default 5	RefVacated 0	Court Trial 0	Dismiss 10	Other 3	Total 18
				Total Pending at I	End of Period	89
CALABRESE, DEENA R Pending at Beg of Period 103		New Cases Filed 14	Cases Tra	nsferred In / Reactiv 0	rated	Total 117
Terminations Bankruptcy 0	Default 5	RefVacated 0	Court Trial	Dismiss 5	Other 20	Total 30
				Total Pending at E	End of Period	87
CLANCY, MAUREEN Pending at Beg of Period 61		New Cases Filed 14	Cases Trai	nsferred In / Reactive	ated	Total 75
Terminations Bankruptcy 0	Default 3	RefVacated 0	Court Trial	Dismiss 4	Other 8	Total 15
				Total Pending at E	and of Period	60
COLLIER-WILLIAMS, CASSANDRA Pending at Beg of Period 70		New Cases Filed	Cases Tran	nsferred In / Reactive	ated	Total 78
Terminations Bankruptcy 0	Default 3	RefVacated 0	Court Trial	Dismiss 4	Other 4	Total 11
				Total Pending at E	nd of Period	67
CORRIGAN, PETER J Pending at Beg of Period 47		New Cases Filed	Cases Tran	nsferred In / Reactive	ated	Total 61
Terminations Bankruptcy 0	Default 3	RefVacated 0	Court Trial	Dismiss 5	Other 7	Total 15
				Total Pending at E	nd of Period	46
FUERST, NANCY A Pending at Beg of Period 81		New Cases Filed 9	Cases Tran	asferred In / Reactive 2	ated	Total 92
Terminations Bankruptcy 1	Default 4	RefVacated 0	Court Trial 0	Dismiss 4	Other 5	Total 14
				Total Pending at E	nd of Period	78

DATE: 04/11/2023 TIME: 07:20 AM Foreclosure Statistics by Judge Reporting Period: March 2023

PAGE: 2 CMSR1062

Judge New Cases Filed Pending at Beg of Period Cases Transferred In / Reactivated Total 103 **Terminations** Default RefVacated Court Trial **Dismiss** Other Total Bankruptcy 10 19 Total Pending at End of Period 84 GALLAGHER, HOLLIE L Pending at Beg of Period New Cases Filed Cases Transferred In / Reactivated Total 71 **Terminations** Bankruptcy Default RefVacated Court Trial Dismiss Other Total 10 Total Pending at End of Period 61 GALLAGHER, KELLY ANN Pending at Beg of Period New Cases Filed Cases Transferred In / Reactivated Total 125 **Terminations** Other Total Default RefVacated Court Trial **Dismiss** Bankruptcy Total Pending at End of Period 116 GALLAGHER, SHANNON M Cases Transferred In / Reactivated Total Pending at Beg of Period New Cases Filed **Terminations** Default RefVacated Dismiss Other Total Court Trial Bankruptcy 21 5 63 Total Pending at End of Period GAUL, DANIEL Pending at Beg of Period New Cases Filed Cases Transferred In / Reactivated Total 102 **Terminations** Dismiss Other Court Trial Total Bankruptcy Default RefVacated 21 3 81 Total Pending at End of Period HAGAN, EMILY Total New Cases Filed Cases Transferred In / Reactivated Pending at Beg of Period 94 **Terminations** Bankruptcy Default RefVacated Court Trial Dismiss Other Total 24 70 Total Pending at End of Period KELLEY, KEVIN J Cases Transferred In / Reactivated Total Pending at Beg of Period New Cases Filed 93 Terminations Bankruptcy Court Trial Other Total Default RefVacated **Dismiss** 10 16 Total Pending at End of Period 77

KILBANE, ASHLEY

DATE: 04/11/2023 TIME: 07:20 AM Foreclosure Statistics by Judge

Reporting Period: March 2023

PAGE: 3 CMSR1062

Judge								
	Beg of Period 81	3. <b>9</b> .7	New Cases Filed 14	Cases Tra	vated	Total 97		
Terminations	Bankruptcy 2	Default 2	RefVacated 0	Court Trial 0	Dismiss Other 3		Total 11	
					Total Pending at I	End of Period	86	
	Beg of Period 102	,	New Cases Filed	Cases Tra	nsferred In / Reactiv 0	rated	Total 115	
Terminations	Bankruptcy 1	Default 1	RefVacated 0	Court Trial 0	Dismiss 3	Other 6	Total 11	
1					Total Pending at End of Period			
MCCORMICK, TIMOTHY Pending at Terminations	Beg of Period 67		New Cases Filed 20	Cases Trai	nsferred In / Reactiv	ated	Total 88	
Terminations	Bankruptcy 0	Default 3	RefVacated 0	Court Trial 2	Dismiss 3	Other 6	Total 14	
					Total Pending at E	End of Period	74	
	Beg of Period 4		New Cases Filed	Cases Tran	Cases Transferred In / Reactivated 0			
Terminations	Bankruptcy 0	Default 0	RefVacated 0	Court Trial 0	Dismiss 0	Other 0	Total 0	
					Total Pending at E	and of Period	4	
	Beg of Period 75		New Cases Filed 9	Cases Tran	asferred In / Reactive 2	ated	Total 86	
Terminations	Bankruptcy 0	Default 4	RefVacated 0	Court Trial	Dismiss 5	Other 10	Total 19	
					Total Pending at E	and of Period	67	
_	Beg of Period 85	]	New Cases Filed	Cases Tran	sferred In / Reactive	ated	Total 96	
Terminations	Bankruptcy 0	Default 5	RefVacated 0	Court Trial 0	Dismiss 3	Other 9	Total 17	
					Total Pending at E	nd of Period	79	
	Beg of Period 79	1	New Cases Filed	Cases Tran	sferred In / Reactive	ated	Total 93	
Terminations	Bankruptcy 1	Default 1	RefVacated 0	Court Trial 0	Dismiss 3	Other 4	Total 9	
					Total Pending at E	nd of Period	84	

O'DONNELL, JENNIFER

DATE: 04/11/2023 TIME: 07:20 AM Foreclosure Statistics by Judge Reporting Period: March 2023

PAGE: 4 CMSR1062

Judge			*		r			
	g at Beg of Period 86		New Cases Filed 21	Cases Tra	vated	Total 109		
Terminations	Bankruptcy 0	Default 4	RefVacated 0	Court Trial 0	Dismiss 3	Other 3	Total 10	
					Total Pending at 1	End of Period	99	
	g at Beg of Period 59		New Cases Filed	Cases Trai	nsferred In / Reactiv	vated	Total 73	
Terminations	Bankruptcy 0	Default 1	RefVacated 0	Court Trial 0	Dismiss 6	Other 4	Total 11	
					End of Period	62		
RUSSO, JOHN J Pending Terminations	g at Beg of Period 70	90	New Cases Filed 18	Cases Trai	nsferred In / Reactiv	rated	Total 91	
Terminations	Bankruptcy 1	Default 2	RefVacated 0	Court Trial 0	Dismiss 3	Other 12	Total 18	
*					Total Pending at I	End of Period	73	
	g at Beg of Period 70	_	New Cases Filed 9	Cases Tran	nsferred In / Reactiv	ated	Total 79	
Terminations	Bankruptcy 0	Default 1	RefVacated 0	Court Trial 0	Dismiss 5	Other 8	Total 14	
					Total Pending at F	End of Period	65	
	GARET g at Beg of Period 50		New Cases Filed 12	Cases Tran	Cases Transferred In / Reactivated 2			
Terminations	Bankruptcy 0	Default 1	RefVacated 0	Court Trial 0	Dismiss 5	Other 2	Total 8	
					Total Pending at E	End of Period	56	
_	g at Beg of Period 60		New Cases Filed	Cases Tran	nsferred In / Reactive	ated	Total 69	
Terminations	Bankruptcy 0	Default 0	RefVacated 0	Court Trial 0	Dismiss 5	Other 5	Total 10	
					Total Pending at E	and of Period	59	
_	TRICKLAND g at Beg of Period 91		New Cases Filed 12	Cases Tran	sferred In / Reactive 2	ated	Total 105	
Terminations	Bankruptcy 3	Default 1	RefVacated 0	Court Trial	Dismiss 3	Other 1	Total 8	
					Total Pending at E	and of Period	97	

SANTOLI, ANDREW J.

DATE: 04/11/2023 TIME: 07:20 AM Foreclosure Statistics by Judge Reporting Period: March 2023

PAGE: 5 CMSR1062

Judge						
Pending at Beg of Period 92		New Cases Filed 9	Cases Tra	Total 102		
Terminations Bankruptcy 0	Default 3	RefVacated 0	Court Trial 0	Dismiss 8	Other 5	Total 16
				Total Pending at I	End of Period	86
SHAUGHNESSY, MICHAEL P Pending at Beg of Period 78		New Cases Filed	Cases Trai	nsferred In / Reactiv	rated	Total 88
Terminations Bankruptcy 0	Default 0	RefVacated 0	Court Trial 0	Dismiss 3	Other 5	Total 8
		(i)		Total Pending at I	End of Period	80
SHEEHAN, BRENDAN J Pending at Beg of Period 51		New Cases Filed 6	Cases Tran	nsferred In / Reactiv 0	ated	Total 57
Terminations Bankruptcy 0	Default 0	RefVacated 0	Court Trial 0	Dismiss 7	Other 9	Total 16
				Total Pending at E	End of Period	41
SUTULA, JOHN D Pending at Beg of Period 106		New Cases Filed 12	Cases Trar	Cases Transferred In / Reactivated 0		
Terminations Bankruptcy 0	Default 5	RefVacated 0	Court Trial 0	Dismiss 3	Other 7	Total 15
				Total Pending at F	and of Period	103
SUTULA, KATHLEEN ANN Pending at Beg of Period 63		New Cases Filed	Cases Tran	Cases Transferred In / Reactivated 2		
Terminations Bankruptcy 0	Default 0	RefVacated 0	Court Trial	Dismiss 2	Other 5	Total 7
				Total Pending at E	and of Period	71
SYNENBERG, JOAN Pending at Beg of Period 81		New Cases Filed	Cases Tran	sferred In / Reactive	ated	Total 91
Terminations Bankruptcy 0	Default 0	RefVacated 0	Court Trial 0	Dismiss 3	Other 7	Total 10
			4	Total Pending at E	nd of Period	81
TURNER, DEBORAH M Pending at Beg of Period 96		New Cases Filed	Cases Tran	sferred In / Reactiva 0	nted	Total 103
Terminations Bankruptcy 1	Default 9	RefVacated 0	Court Trial	Dismiss 5	Other 5	Total 20
				Total Pending at E	nd of Period	83

VODREY, WILLIAM F. B.

DATE: 04/11/2023 TIME: 07:20 AM Foreclosure Statistics by Judge

Reporting Period: March 2023

PAGE: 6 CMSR1062

udge										
	Pending at Beg of Period 96	1	New Cases Filed	Cases Tran	Cases Transferred In / Reactivated					
Terminations Bankruptcy 0	Default 2	RefVacated 0	Court Trial 0	Dismiss 5	Other 10	Total 17				
					Total Pending at E	nd of Period	88			

# Monthly Summary

# **MONTHLY SUMMARY March 2023**

	TRIALS  JURY COURT PENDING												1			
			SIGNI										PEND			+
NAME	PEND	CV	CR	TOT	CV	CR	TOT	CV	CR	TOT	DISP	CV	FR	CR	TOT	
Richard A. Bell	385	53	37	90	0	0	0	1	0	1	80	190	88	117	395	- 10
Deena R. Calabrese	422	50	31	81	0	0	0	0	0	0	116	183	87	117	387	+ 35
Maureen Clancy	361	48	30	78	0	1	1	0	0	0	86	188	60	105	353	+ 8
Cassandra Collier-Willia	508	48	47	95	0	2	2	0	0	0	96	225	63	219	507	+ 1
Peter J. Corrigan	486	47	33	80	1	1	2	0	0	0	68	270	46	182	498	- 12
Nancy A. Fuerst	418	56	34	90	0	2	2	0	0	0	112	233	78	85	396	+ 22
Steven E. Gall	491	54	51	105	0	0	0	0	0	0	94	216	82	204	502	- 11
Hollie L. Gallagher	357	49	35	84	1	0	1	0	1	1	65	215	60	101	376	- 19
Kelly A. Gallagher	418	49	32	81	1	2	3	0	0	0	64	223	115	97	435	- 17
Shannon M. Gallagher	377	49	40	89	0	0	0	0	0	0	103	207	62	94	363	+ 14
Daniel Gaul	473	47	45	92	0	1	1	0	0	0	92	231	81	161	473	0
Emily Hagan	418	50	38	88	0	1	1	0	0	0	122	204	70	110	384	+ 34
Kevin J. Kelley	511	52	52	104	0	0	0	0	0	0	102	202	77	234	513	- 2
Ashley Kilbane	440	51	35	86	0	0	0	0	0	0	91	204	86	145	435	+ 5
David T. Matia	420	49	31	80	0	0	0	0	1	1	72	230	104	94	428	- 8
Timothy McCormick	406	49	26	75	1	0	1	0	1	1	97	223	73	88	384	+ 22
William T. McGinty	476	51	41	92	0	0	0	0	0	0	82	266	67	153	486	- 10
Sherrie Miday	454	52	40	92	0	0	0	1	0	1	100	247	78	121	446	+ 8
Brian Mooney	412	53	38	91	0	1	1	0	0	0	71	218	84	130	432	- 20
Jennifer O'Donnell	483	52	34	86	0	0	0	0	0	0	82	198	98	191	487	- 4
John P. O'Donnell	367	46	32	78	2	0	2	0	0	0	68	204	61	112	377	- 10
John J. Russo	357	53	48	101	0	1	1	0	0	0	92	175	72	119	366	- 9
Michael J. Russo	385	45	37	82	0	1	1	0	0	0	77	218	65	107	390	- 5
Nancy Margaret Russo	225	56	28	84	0	1	1	0	0	0	74	114	56	65	235	- 10
Jeffrey P. Saffold	582	50	33	83	0	1	1	0	1	1	112	271	58	224	553	+ 29
Shirley Strickland Saffold	498	51	42	93	0	4	4	0	0	0	97	221	97	176	494	+ 4
Andrew J. Santoli	419	51	29	80	0	2	2	0	0	0	84	238	86	91	415	+ 4
Michael P. Shaughnessy	397	49	43	92	0	1	1	1	2	3	83	192	78	136	406	- 9
Brendan J. Sheehan	171	26	6	32	0	0	0	1	0	1	52	91	39	21	151	+ 20
John D. Sutula	732	49	50	99	0	1	1	0	1	1	106	321	101	303	725	+ 7
Kathleen Ann Sutula	540	51	29	80	0	0	0	0	0	0	70	242	70	238	550	- 10
Joan Synenberg	546	53	55	108	0	1	1	1	0	1	146	239	79	190	508	+ 38
Deborah M. Turner	547	50	41	91	1	0	1	0	0	0	94	283	83	178	544	+ 3
William F.B. Vodrey	563	49	32	81	0	1	1	0	1	1	100	230	86	228	544	+ 19
TOTALS	15045	1688	1255	2943	7	25	32	5	8	13	3050	7412	2590	4936	14938	+ 107
								J		10		1-12		1000		

# Year to Date Summary

# SUMMARY FOR THE COURT January - March 2023

11 112	11 /	D.

		AS	SSIGN	ED		JU		C	OUR	T			PEND	OING		+
NAME	PEND	CV	CR	TOT	CV	CR	TOT	CV	CR	TOT	DISP	CV	FR	CR	TOT	
Richard A. Bell	388	143	98	241	0	0	0	1	0	1	234	190	88	117	395	- 7
Deena R. Calabrese	451	138	91	229	0	1	1	0	0	0	293	183	87	117	387	+ 64
Maureen Clancy	373	134	81	215	0	3	3	1	0	1	235	188	60	105	353	+ 20
Cassandra Collier-Willia	511	126	116	242	0	3	3	0	0	0	246	225	63	219	507	+ 4
Peter J. Corrigan	489	127	91	218	1	3	4	0	0	0	209	270	46	182	498	- 9
Nancy A. Fuerst	409	157	92	249	1	2	3	1	0	1	262	233	78	85	396	+ 13
Steven E. Gall	488	144	112	256	0	2	2	2	2	4	242	216	82	204	502	- 14
Hollie L. Gallagher	387	138	87	225	2	1	3	0	2	2	236	215	60	101	376	+ 11
Kelly A. Gallagher	417	136	92	228	1	3	4	0	0	0	210	223	115	97	435	- 18
Shannon M. Gallagher	435	141	99	240	0	0	0	1	0	1	312	207	62	94	363	+ 72
Daniel Gaul	499	133	117	250	0	4	4	0	0	0	276	231	81	161	473	+ 26
Emily Hagan	461	135	116	251	0	3	3	0	0	0	328	204	70	110	384	+ 77
Kevin J. Kelley	525	138	123	261	0	0	0	0	0	0	273	202	77	234	513	+ 12
Ashley Kilbane	438	142	98	240	0	1	1	0	0	0	243	204	86	145	435	+ 3
David T. Matia	422	137	85	222	0	2	2	0	1	1	216	230	104	94	428	- 6
Timothy McCormick	403	136	88	224	1	0	1	1	1	2	243	223	73	88	384	+ 19
William T. McGinty	472	137	111	248	0	3	3	0	1	1	234	266	67	153	486	- 14
Sherrie Miday	501	140	91	231	0	0	0	2	1	3	286	247	78	121	446	+ 55
Brian Mooney	405	152	119	271	0	2	2	0	0	0	244	218	84	130	432	- 27
Jennifer O'Donnell	494	145	100	245	0	0	0	1	0	1	252	198	98	191	487	+ 7
John P. O'Donnell	372	121	82	203	2	1	3	0	0	0	198	204	61	112	377	- 5
John J. Russo	356	139	106	245	0	3	3	1	0	1	235	175	72	119	366	- 10
Michael J. Russo	390	129	65	194	1	4	5	0	0	0	194	218	65	107	390	0
Nancy Margaret Russo	253	149	76	225	0	1	1	0	0	0	243	114	56	65	235	+ 18
Jeffrey P. Saffold	568	142	126	268	0	1	1	0	2	2	283	271	58	224	553	+ 15
Shirley Strickland Saffold	525	144	101	245	0	4	4	1	0	1	276	221	97	176	494	+ 31
Andrew J. Santoli	443	135	88	223	1	4	5	0	0	0	251	238	86	91	415	+ 28
Michael P. Shaughnessy	373	137	116	253	0	3	3	1	2	3	220	192	78	136	406	- 33
Brendan J. Sheehan	149	71	25	96	0	0	0	2	0	2	94	91	39	21	151	- 2
John D. Sutula	744	139	135	274	0	2	2	2	1	3	293	321	101	303	725	+ 19
Kathleen Ann Sutula	525	141	101	242	0	0	0	1	1	2	217	242	70	238	550	- 25
Joan Synenberg	564	187	139	326	0	2	2	4	0	4	382	239	79	190	508	+ 56
Deborah M. Turner	534	172	111	283	1	2	3	2	1	3	273	283	83	178	544	- 10
William F.B. Vodrey	571	137	108	245	0	3	3	0	1	1	272	230	86	228	544	+ 27
TOTALS	15335	4722	3386	8108	11	63	74	24	16	40	8505	7412	2590	4936	14938	+ 397

# Corrections/Adjustments