

Statistics Report March 2024

Brendan J. Sheehan Administrative and Presiding Judge

# TABLE OF CONTENTS

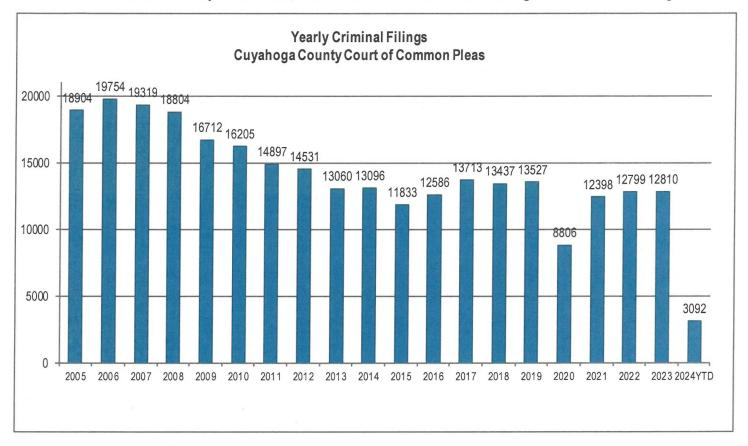
#### **Criminal Statistics**

Newly Filed, Re-Activated and Transferred in Cases	4
Yearly Criminal Terminations	5
Pending Criminal Cases End of Period	6
Clearance Rate	7
Arrest to Disposition Timeline	8
Average Arrest to Disposition Timeline (Jail Cases)	9
Average Arrest to Disposition Timeline (Non-Jail Cases)	10
Average Arrest to Disposition Timeline (Jail and Non-Jail Cases)	11
Yearly Average Arrest to Disposition Timeline	12
Indictments and Informations Filed With the Clerk of Courts	13
Bail Case Arraignment Activity	14
Overall Arraignment Statistics	15
Foreclosure Statistics	
Total Pending Judicial Foreclosure Cases Referred to Magistrates	17
Total Pending Tax Lien & Certificate Cases Referred to Magistrates	
Percentage of Pending Judicial Foreclosure Cases By Filing Year	19
Judicial Foreclosure Clearance Rate Year 2024	20
Avg. Number of Days to Disp. (Excl. Bank. Stays & Tax Lien & Tax Cert.)	21
Avg. Number of Days to Disp. (Excl. Bank. Stays & Incl. Tax Lien & Tax Cert.)	22
Total New Judicial Foreclosure Filings	23
New Marsh of Lien/Quiet Title/Partition Case Filings for Years 2011 – 2024 YTD	23
New Marsh of Lien/Quiet Title/Partition Case Filings by month for 2024 YTD	24
New Tax Lien & Certificate Filings for Years 2011 – 2024 YTD	25
New Tax Lien & Certificate Filings by Month for Year 2024 YTD	25
Total New Judicial Foreclosure Filings Years 2011 – 2024 YTD	26
Total New Judicial Foreclosure Filings by Month for Year 2024 YTD	26
Magistrate's Monthly Reports	27
Report CMSR1062 - Judicial Foreclosure Statistics by Judge	35
Monthly Summary	41
Year to Date Summary	43
Corrections/Adjustments	45

# **Criminal Case Statistics**

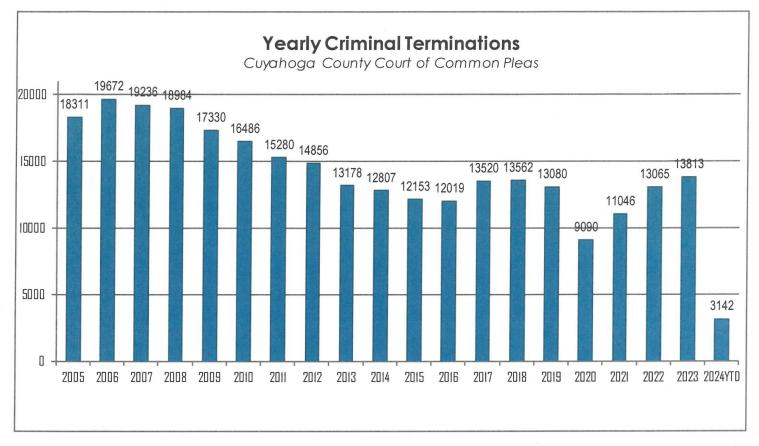
## Newly Filed, Re-Activated and Transferred in Cases

The following chart is a representation of all filed cases in Cuyahoga County Court of Common Pleas from 2005 – March 2024. Newly filed cases are defined as having been arraigned and assigned to a Judge. Re-activated cases are defined as cases where a defendant was unavailable for trial and has now become ready to proceed. Transferred cases are defined as cases moved from one judge's docket to another. This could be due to re-assignment to a Mental Health Judge or after additional information indicates that by Court rule, the case should have been assigned to another Judge.



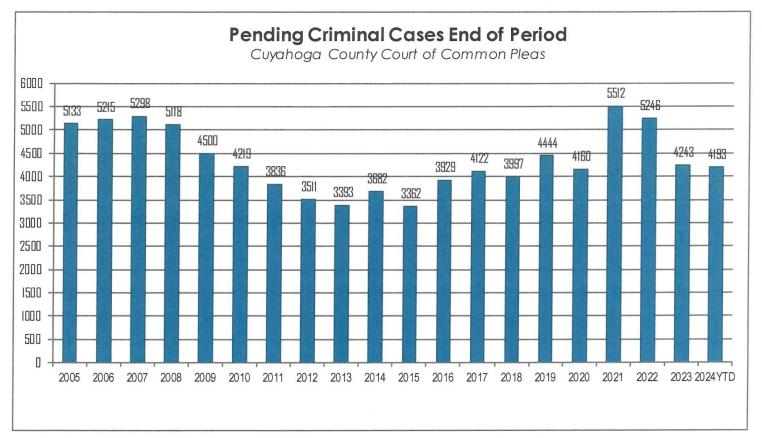
# Yearly Criminal Terminations

The following chart represents cases that have been terminated by the court from 2005 – March 2024. These cases have been terminated either by trial; plea, dismissal or a defendant is unavailable for trial or sentencing.



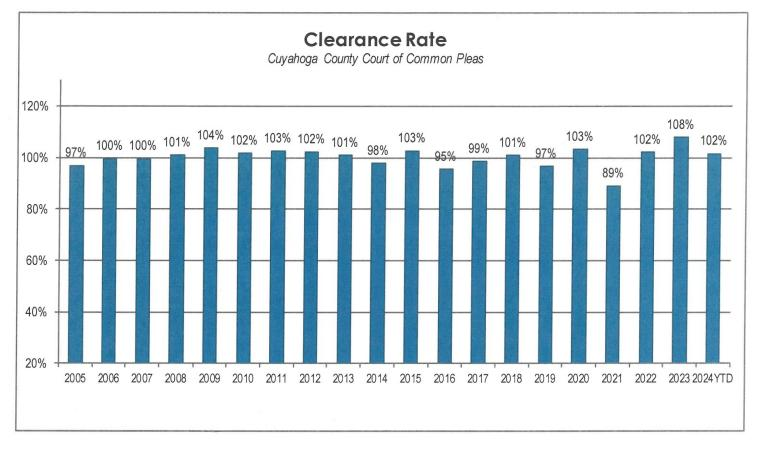
## Pending Criminal Cases End of Period

The following chart represents the total number of cases pending at the end of the reporting period from 2005 – March 2024. Pending criminal cases at the end of the period is determined by adding the total number of pending cases at the beginning of the reporting period, and all newly filed, reactivated and transferred in cases. The total number of cases terminated in the period is subtracted from the sum total pending at the beginning of the period to give the value pending at the end of the period.



#### Clearance Rate

The Clearance Rate is the total number of outgoing cases as a percentage of the number of incoming cases. Clearance rate measures whether the court is keeping up with its incoming caseload. If cases are not disposed in a timely manner, a backlog of cases awaiting disposition will grow. A Clearance Rate of 100% indicates that at least as many cases have been filed, reopened, or reactivated in a period have been disposed.



#### Arrest to Disposition Timeline

Arrest to disposition timeline is a method to measure how felony cases flow through the Cuyahoga County Criminal Justice System. By capturing how long a case takes to move from stage to stage, we can examine where problems may exist and where potential improvements in case processing can be made.

The source data was extracted from the Cuyahoga County Court of Common Pleas Case Management System. The overall population of sample data was based on cases terminated in a given month excluding cases that have gone through diversion programs. A case is defined as a defendant and all charges involved in a single incident. The period for the extracted data is from March 2024.

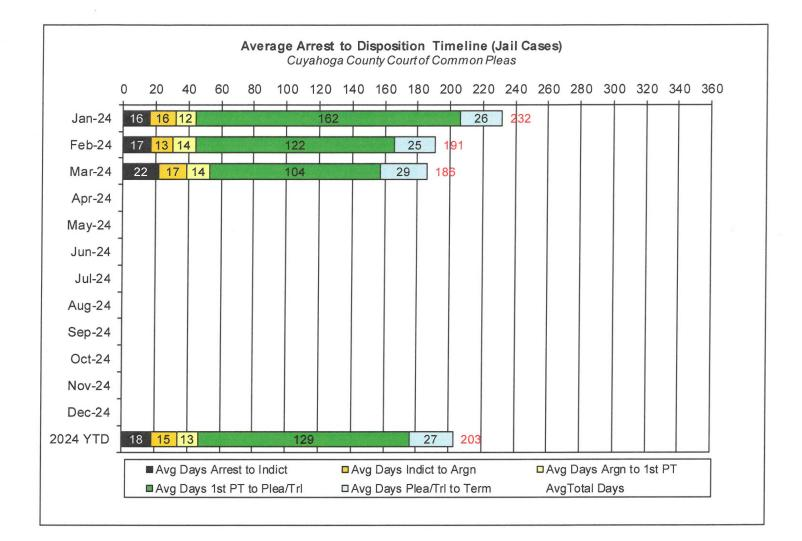
The stages examined were:

Arrest to Indictment Indictment to Arraignment Arraignment to 1<sup>st</sup> Pre-Trial 1<sup>st</sup> Pre-Trial to Plea/Trial Plea/Trial to Termination

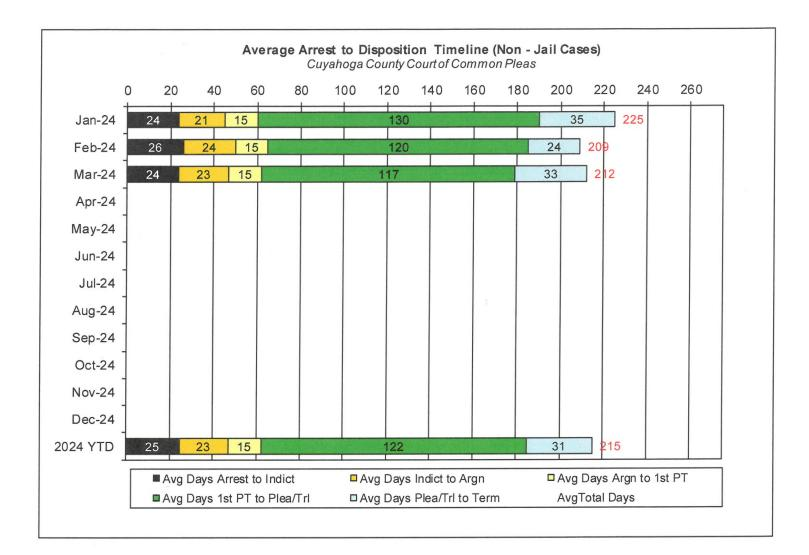
Due to the fact that each case may or may not have all of the stage date elements, a method to arrive at stage averages was applied. For a case to be included in the average for a stage there would need to be both dates for the given stage. A case would be included in the Arrest to Indictment stage if both arrest date and indictment date were available. This method was applied to each of the five stages. Next we calculated the total number of cases that met the date criteria for each of the ranges and also the total number of days between each date. To arrive at an average, the total number of days for each case in each range was calculated and divided by the total number of cases that met the date criteria. If a case had a time period or periods where the defendant was capiased or referred to the Psych Clinic, that amount of time was subtracted from the appropriate range. For re-indicted cases, the original arrest date is used.

The following three charts are for Jail, Non-Jail and combined Jail and Non-Jail cases. Jail and Non-Jail cases are defined by the posting of bond prior to plea or trial.

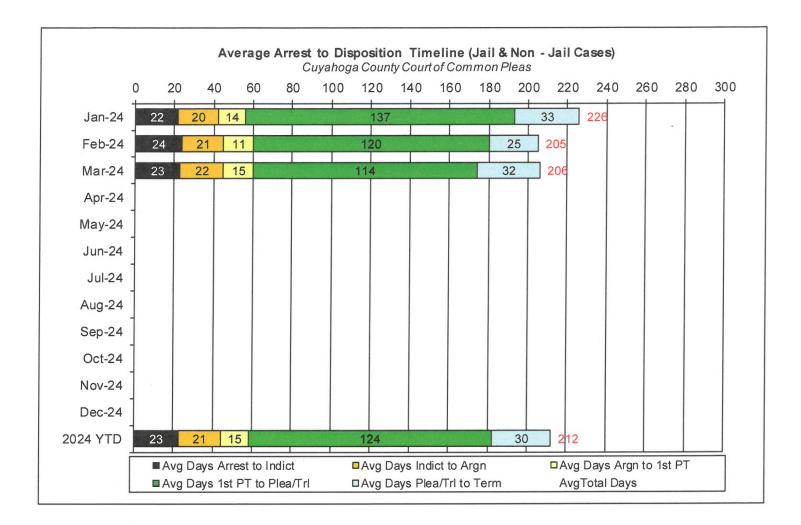
## Average Arrest to Disposition Timeline (Jail Cases)

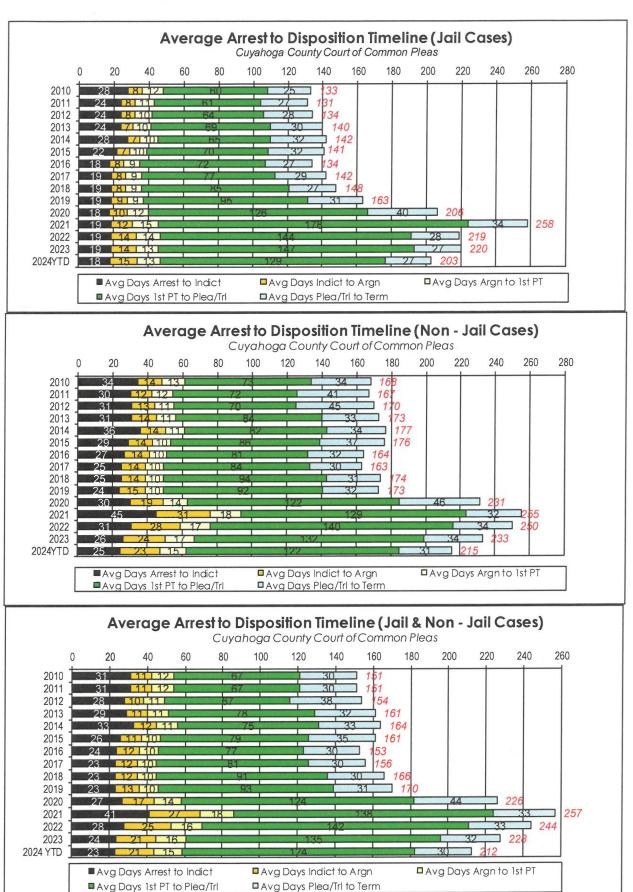


# Average Arrest to Disposition Timeline (Non-Jail Cases)



## Average Arrest to Disposition Timeline (Jail and Non-Jail Cases)

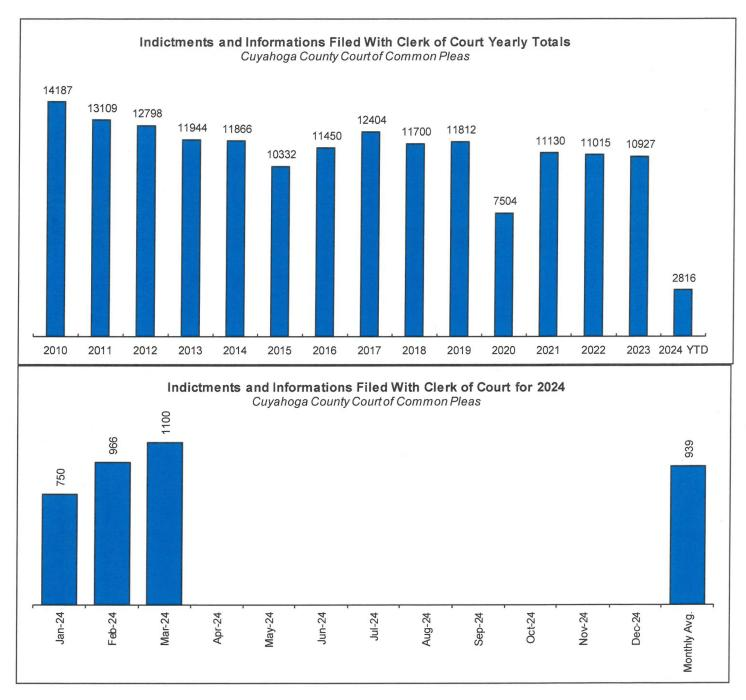




## Yearly Average Arrest to Disposition Timeline

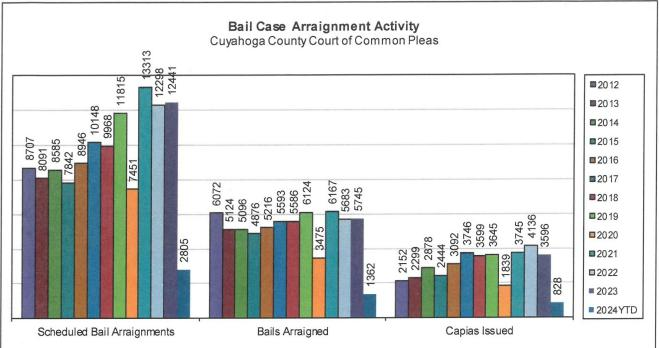
# Indictments and Informations Filed With the Clerk of Courts

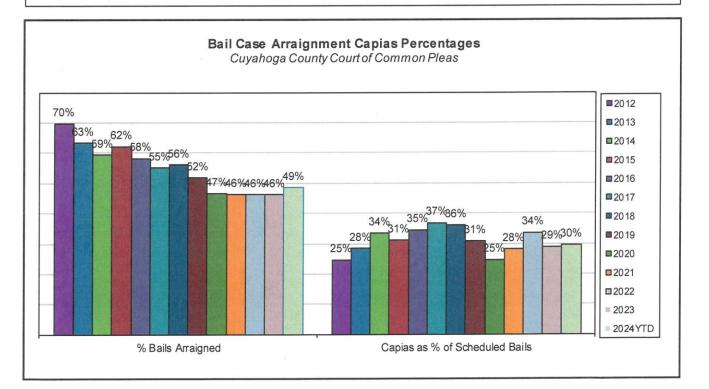
The following charts are reflective of Indictments and Informations filed with the Criminal Clerk of Courts from 2010. The source for this information was the Criminal Clerk's Office.



# Bail Case Arraignment Activity

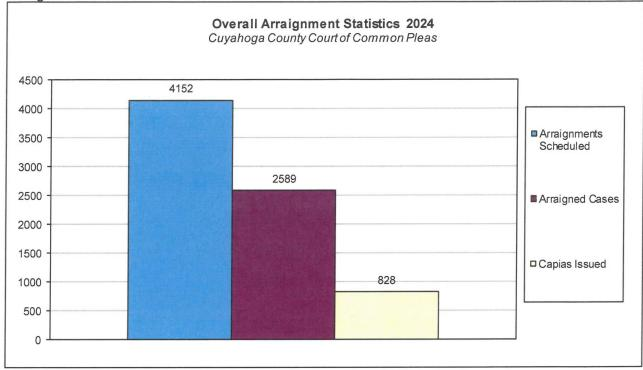
The following charts are reflective of arraignment activity where the defendant was not incarcerated at the time of arraignment. The source for this information was the Criminal Records Department.

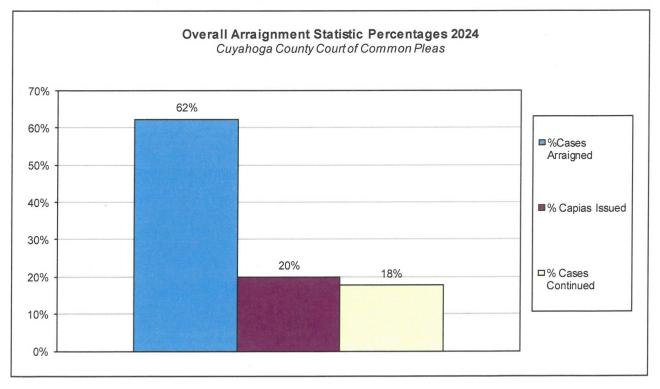




## **Overall Arraignment Statistics**

The arraignment statistics were provided by the Criminal Records Department. They are provided to give a representation of arraignment activity in the Court in 2024. These statistics include jail and non – jail arraignments.



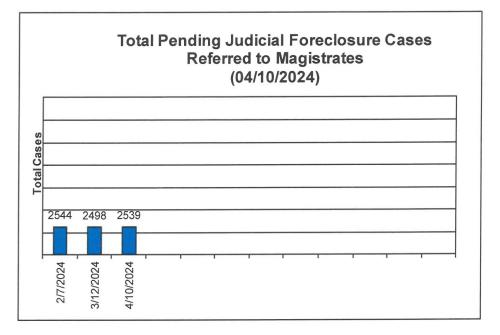


# Judicial Foreclosure Statistics<sub>1</sub>

<sup>1</sup> For clarification purposes, Foreclosure cases in this report are identified as Judicial Foreclosure filings (filing codes 1460 (Foreclosure Marsh. Of Lien), 1465(Tax Lien), 1466 (Tax Certificate), 1470 (Quiet Title), and 1480 (Partition)). These cases are different from Board of Revision Foreclosures, which are not reported here.

# Total Pending Judicial Foreclosure Cases Referred to Magistrates


The following chart is a display of the total number of pending Judicial Foreclosure cases referred to the Magistrates on specific dates. The table below shows the number of these cases pending from each year since 2012.



	As of:	2/7/2024	3/12/2024	4/10/2024					
Year									
2011		1	1	0					
2012		1	0	0					
2014		0	1	0					
2015		1	1	1					
2016		2	2	2				 	
2017		1	1	1					
2018		7	8	7					
2019		8	7	8					
2020		10	9	5					
2021		16	14	12					
2022		117	95	75					
2023		1966	1557	1310					
2024		414	802	1118					
Total		2544	2498	2539					

## Total Pending Tax Lien & Certificate Cases Referred to Magistrates

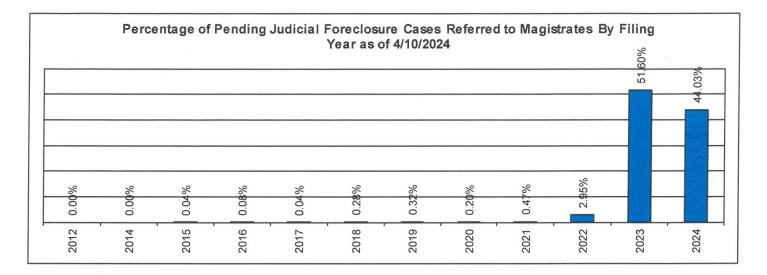
The following chart is a display of the number of pending tax Judicial Foreclosure cases referred to the Magistrates on specific dates. The table below shows the number of pending tax Judicial Foreclosure cases in each year since 2010.



7	As of:	2/7/2024	3/12/2024	4/10/2024					
Year									
2010		1	1	1					
2011		1	1	0					
2012		1	0	0					
2014		0	1	0					
2015		2	2	2					
2016		3	3	3					
2018		2	5	4					
2019		1	4	4					
2020		5	4	3					
2021		9	7	5					
2022		15	13	9					
2023		855	680	578					
2024		132	293	474					
Total		1027	1014	1083					

## Percentage of Pending Judicial Foreclosure Cases By Filing Year

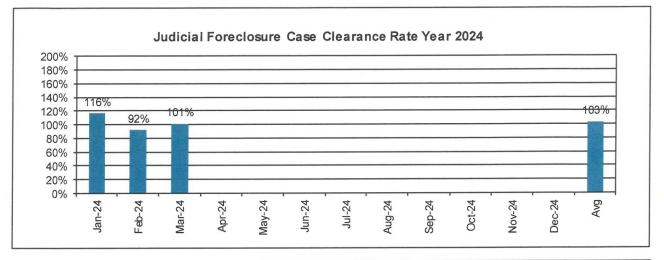
The following chart is a representation of the total number of pending Judicial Foreclosure cases by filing year expressed as a percentage on a specific date. The table below is the supporting data for this chart.

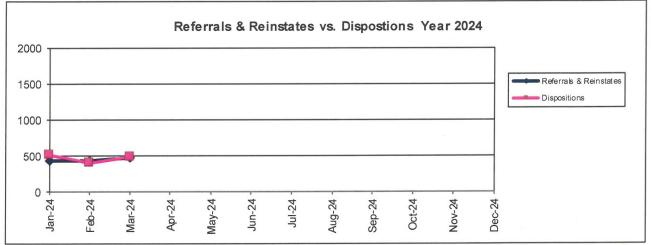


	As of:	4/10/2024	% of Total
Year			
2011		0	0.00%
2012		0	0.00%
2014		0	0.00%
2015		1	0.04%
2016		2	0.08%
2017		1	0.04%
2018	-	7	0.28%
2019		8	0.32%
2020		5	0.20%
2021		12	0.47%
2022		75	2.95%
2023		1310	51.60%
2024		1118	44.03%
Total		2539	100.00%

### Judicial Foreclosure Clearance Rate Year 2024

The Clearance Rate is the number of outgoing cases as a percentage of the number of incoming cases. Clearance rate measures whether the court is keeping up with its incoming caseload. If cases are not disposed in a timely manner, a backlog of cases awaiting disposition will grow. A Clearance Rate of 100% indicates that at least as many cases as have been filed, reopened, or reactivated in a period have been disposed.

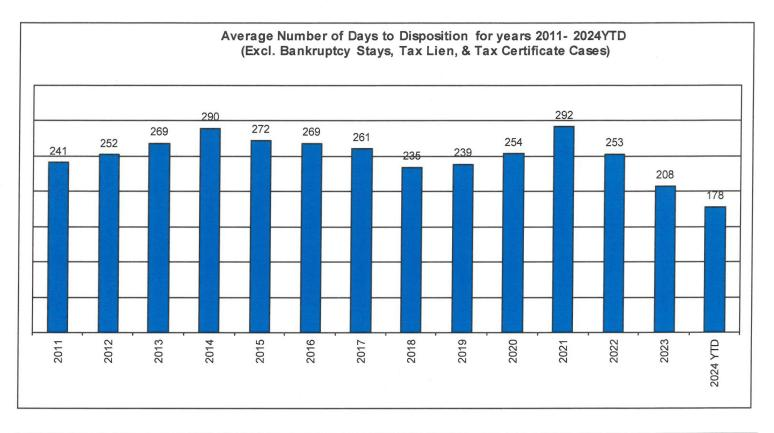


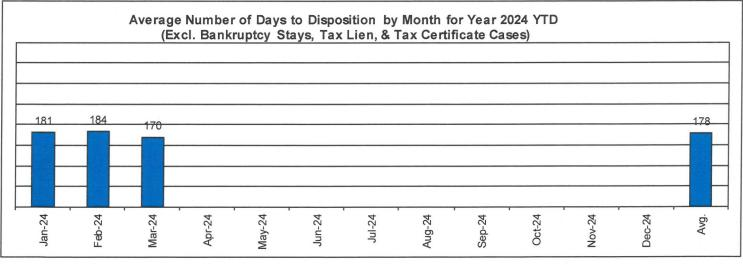


	Referrals & Reinstates	Dispositions	Clearance Rate
Jan-24	438	509	116%
Feb-24	439	403	92%
Mar-24	476	482	101%
Apr-24			
May-24			
Jun-24			
Jul-24			
Aug-24			
Sep-24			
Oct-24			
Nov-24			
Dec-24			
Avg	451	465	103%
Total	1353	1394	

# Avg. Number of Days to Disp. (Excl. Bank. Stays & Tax Lien & Tax Cert.)

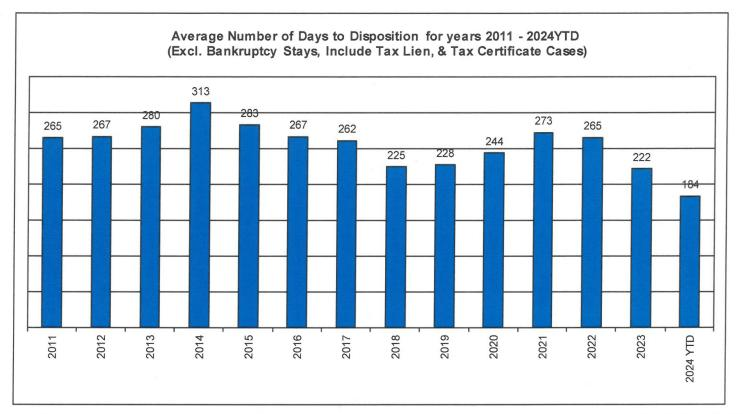
The average number of days to disposition is the number of days from filing to a final disposition entry being filed with the Clerk of Court. The data sample is based on all judicial foreclosure cases terminated by decree or dismissal (cases terminated by bankruptcy are not included) in a month. Each case is examined to determine the number of days between filing and termination with the periods that a case may have been in bankruptcy subtracted. Adding the total days of all of the cases minus bankruptcy periods and dividing by the total number of cases calculates the average. In the following chart, tax judicial foreclosure cases are excluded.

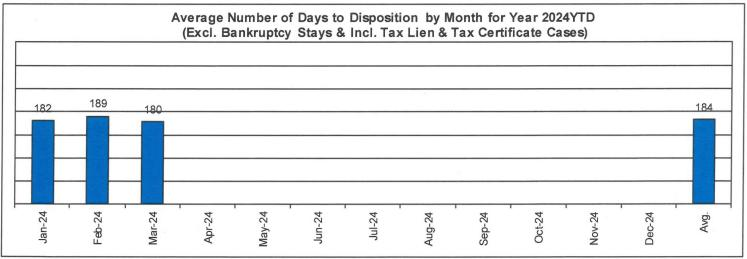




# Avg. Number of Days to Disp. (Excl. Bank. Stays & Incl. Tax Lien & Tax Cert.)

The average number of days to disposition is the number of days from filing to a final disposition entry being filed with the Clerk of Court. The data sample is based on all Judicial Foreclosure cases terminated by decree or dismissal (cases terminated by bankruptcy are not included) in a month. Each case is examined to determine the number of days between filing and termination with the periods that a case may have been in bankruptcy subtracted. Adding the total days of all of the cases minus bankruptcy periods and dividing by the total number of cases calculates the average. In the following chart, all types of Judicial Foreclosure cases are included.

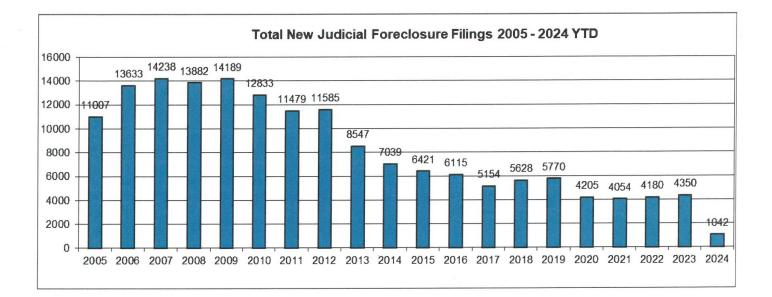




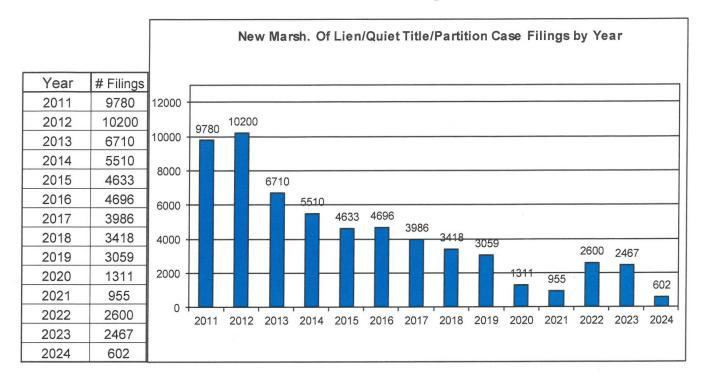
# **Total New Judicial Foreclosure Filings**

The following charts are provided as a historical view of new judicial foreclosure filings.

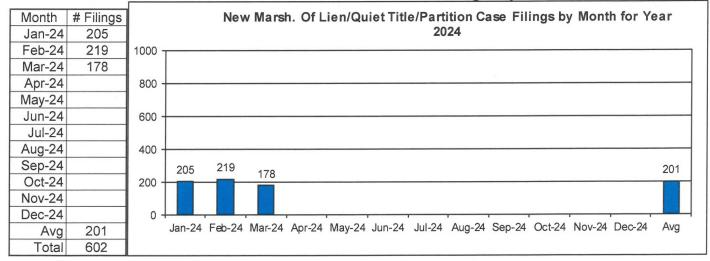
- 1. Total New Judicial Foreclosure Filings from 2005 2024 by year
- 2. Total New Marsh of Lien/Quiet Title/Partition Filings from 2011 2024 by month
- 3. Total New Tax Lien & Tax Certificate Filings for 2011 2024 by month
- 4. Total New Judicial Foreclosure Filings from 2011 2024 by month



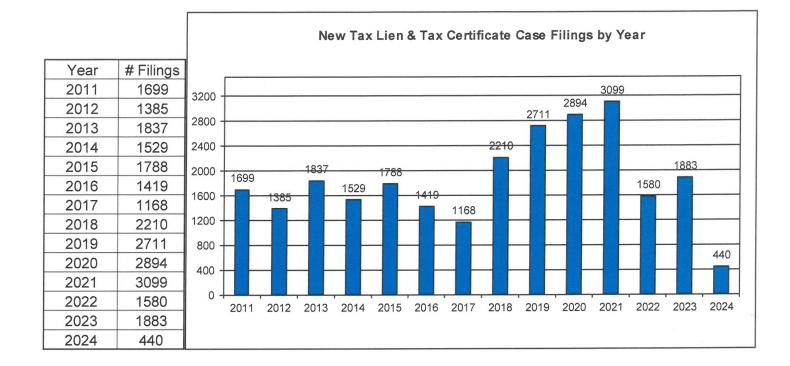
New Marsh of Lien/Quiet Title/Partition Case Filings for Years 2011 – 2024 YTD



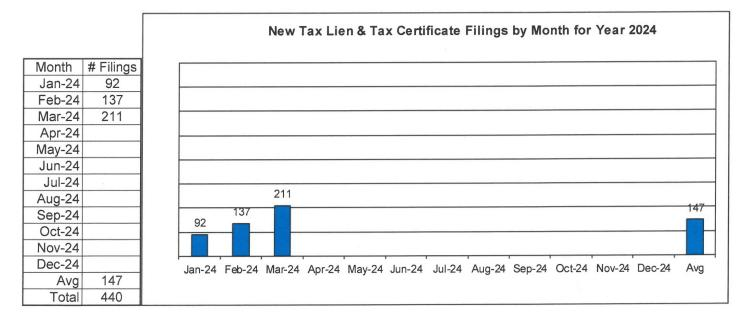
#### New Marsh of Lien/Quiet Title/Partition Case Filings by month for 2024 YTD



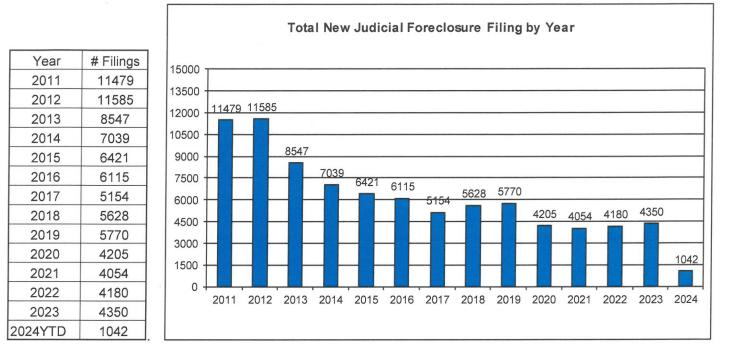
# New Tax Lien & Certificate Filings for Years 2011 – 2024 YTD



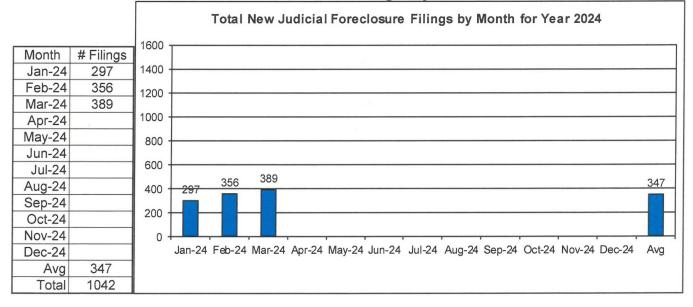
New Tax Lien & Certificate Filings by Month for Year 2024 YTD



# Total New Judicial Foreclosure Filings Years 2011 – 2024 YTD



## Total New Judicial Foreclosure Filings by Month for Year 2024 YTD



## Magistrate's Monthly Reports

The Magistrates' Monthly Report consists of 5 reports. Below is a description of each.

#### Magistrate's Monthly Supplemental Journal Entry Report (R415)

Retrieves total number of supplemental entries and Decrees of Confirmation of Sheriff's sale created during a specific period. A supplemental entry is any journal created by a magistrate, which does not close out a case. For example, any magistrate's order (MG) setting a hearing, any journal entry (JE) ruling on a motion, journals confirming Sheriff's sales, etc.).

#### Magistrate's Full Disposition Count by Magistrate Report (R413)

Retrieves total number of cases disposed of during a specific period. The dispositions are grouped by Magistrate and then broken down by the type of disposition (i. e. Default, Dismissed with Prejudice, Dismissed without Prejudice, etc.) This report can be printed three different ways. Including tax cases (Full Dispositions), excluding tax cases (Non-Tax Dispositions), and Tax cases only (Tax Dispositions).

#### Magistrate's Monthly Cases Referred/Reinstated Report (R418)

Retrieves newly filed cases referred to the Magistrates Dept. and cases previously disposed by the Magistrates Dept. that are reinstated and re-referred to the magistrates. The cases are separated by Tax (filing code 1465; Tax Judicial Foreclosure & 1466; Tax Certificate Judicial Foreclosure) and Non-Tax (1460; Judicial Foreclosure Marsh. Of Lien, 1480; Partition, 1470; Quiet Title, misc. (i. e. 1391; Contract Other, etc.).

#### Magistrate's Monthly Hearing Totals Report (R3146)

Retrieves total number of hearings held during one month. The hearings are grouped by Magistrate and then broken down by what type hearing was held (i. e. Default, Pretrial, etc.).

#### Magistrate's Monthly Case Load Report (R3147)

Retrieves individual caseload totals for individual magistrates during a specific period. The cases are grouped by magistrate and then broken down by case type (i. e. tax judicial foreclosure, tax certificate judicial foreclosure and non-tax judicial foreclosure).

#### DATE: 04/10/2024 TIME: 9:07 AM

#### **CUYAHOGA COUNTY COURT OF COMMON PLEAS**

#### OFFICE OF THE MAGISTRATES MAGISTRATE'S MONTHLY SUPPLEMENTALS BY CASE REPORTING PERIOD: MARCH 2024

PAGE: 1 CMSR415D

SUPPLEMENTALS		
AUGUSTYN		191
BUCHA		169
DAY		279
DYKE		141
GOZELANCZYK		219
HEGYES		147
JACKSON		257
JACKSON		191
KLEIN		112
LUCAS		195
LUNSFORD		280
UNACCOUNTED	FOR	0
	TOTAL	2181
CONFIRMATIONS		
	TOTAL	3

TIME: 9:08 AM

#### CUYAHOGA COUNTY COURT OF COMMON PLEAS OFFICE OF THE MAGISTRATES Full Disposition Count by Magistrate REPORTING PERIOD: FROM 03/01/2024 TO 03/31/2024

Decrees

Dismissals

Bankruptcy

Ref. Vacated

**Grand Total** 

Defaults Other Court Trial 273

80 168

25

193

16

0

482

PAGE: 1 CMSR413

MagID	Dispose Type	Tax Cert.	Tax Treas.	Total
KCA <u>MAG'S T</u>	Bank Def Dism Ref. Vacate Court Trial Other OTAL	0 0 0 0 0 0 0	0 0 1 0 0 13 14	0 4 13 0 0 16 <b>33</b>
SMB MAG'S T	Bank Def Dism Ref. Vacate Court Trial Other OTAL	0 1 0 0 0 0 1	0 1 0 5 <b>6</b>	0 4 16 0 2 8 <u><b>30</b></u>
CD <u>MAG'S T</u>	Bank Def Dism Ref. Vacate Court Trial Other OTAL	0 0 0 0 0 0 0	0 0 1 0 9 <b>10</b>	1 20 0 3 10 <b>40</b>
JTD <u>MAG'S T</u> e	Bank Def Dism Ref. Vacate Court Trial Other OTAL	0 0 0 0 0 0 0	0 6 0 13 <b>19</b>	0 6 18 0 0 17 <b>41</b>
BSG <u>MAG'S T</u>	Bank Def Dism Ref. Vacate Court Trial Other <u>OTAL</u>	0 1 0 0 0 0 1	0 0 4 0 14 18	4 12 14 0 0 15 <b>45</b>
DKH <u>MAG'S T</u> C	Bank Def Dism Ref. Vacate Court Trial Other DTAL	0 1 0 0 0 0 1	0 0 4 0 0 4 <b>8</b>	0 4 21 0 4 7 <b>36</b>
ARJ <u>MAG'S TO</u>	Bank Def Dism Ref. Vacate Court Trial Other DTAL	0 1 0 0 0 0 1	2 0 5 0 0 4 11	2 5 14 0 1 13 <b>35</b>
JLJ PROWARE 1997 - 2024	Bank Def Dism	0 0 2	0 0 4	2 9 22

ι	Л	0.	3	

#### DATE: 04/10/2024

TIME: 9:08 AM

#### CUYAHOGA COUNTY COURT OF COMMON PLEAS OFFICE OF THE MAGISTRATES Full Disposition Count by Magistrate REPORTING PERIOD: FROM 03/01/2024 TO 03/31/2024

MagID	Dispose Type	Tax Cert.	Tax Treas.	Total
	Ref. Vacate	0	0	0
	<b>Court Trial</b>	0	0	6
	Other	0	13	16
MAG'S T	OTAL	2	17	<u>55</u>
MK				
IVIIX	Bank	0	0	0
	Def	2	0	12
	Dism	0	2	15
	Ref. Vacate	Ő	õ	0
	Court Trial	Ő	0	5
	Other	Ő	17	21
MAG'S T		2	19	53
PL				
	Bank	0	2	3
	Def	0	0	4
	Dism	1	4	22
	Ref. Vacate	0	0	0
	<b>Court Trial</b>	0	0	4
	Other	0	25	28
MAG'S T	OTAL	1	31	<u>61</u>
GL				
GL	Bank	0	1	4
	Def	1	0	14
	Dism	0	3	14
	Ref. Vacate	0	0	0
	Court Trial	0	0	0
	Other	0	10	17
MAG'S T		1	14	53
ALLO O I		-		00

**DATE:** 04/10/2024 **TIME:** 09:08 AM

#### OFFICE OF THE MAGISTRATES MAGISTRATE'S MONTHLY REF/REIN CASES FROM 03/01/2024 TO 03/31/2024

**CMSR418** 

MAGISTRATE		NEW REFERRALS				REINSTATED			
	Tax Treas	. Tax Cert.	Non-Tax	Total	Tax Treas.	Tax Cert.	Non-Tax	Total	
AUGUSTYN/KEVIN/C	11	0	17	28	1	0	0	1	
BUCHA/STEPHEN/M	13	0	11	24	0	0	2	2	
DAY/CHRISTOPHER/	21	0	22	43	0	0	0	0	
DYKE/JOHN/T	24	0	22	46	0	0	0	0	
GOZELANCZYK/BRIAN/S	21	0	17	38	0	0	0	0	
HEGYES/DEAN/K	18	0	18	36	0	0	2	2	
JACKSON/AMY/R	13	0	23	36	0	0	1	1	
JACKSON/JIM/L	16	0	24	40	1	0	0	1	
KLEIN/MONICA/	18	0	31	49	0	0	0	0	
LUCAS/PAUL/	41	0	32	73	1	0	0	1	
LUNSFORD/GINA/	25	0	29	54	0	0	1	1	
TOTAL	221	0	246	467	3	0	6	9	
COMBINED TOTAL	476								

DATE: 04/10/2024 TIME: 09:09 AM

#### OFFICE OF THE MAGISTRATES MAG MONTHLY HEARING TOTALS Reporting Period: March 2024

Monthly Hearing Total

421

PAGE: 1 CMSR3146

AUGUSTYN	0
Default Hearings Tax Hearings	0 0
Pretrials	47
TOTAL:	47
DICILA	
BUCHA Default Hearings	0
Tax Hearings	Ő
Pretrials	28
TOTAL:	28
DAY	
Default Hearings	0
Tax Hearings	0
Pretrials	34
TOTAL:	34
DYKE	
Default Hearings	5
Tax Hearings Pretrials	6 9
TOTAL:	20
GOZELANCZYK	
Default Hearings	1
Tax Hearings Pretrials	0 63
TOTAL:	64
HEGYES	
Default Hearings	0
Tax Hearings Pretrials	0 36
TOTAL:	36
JACKSON	
Default Hearings	13
Tax Hearings Pretrials	16 14
	14
TOTAL:	43
JACKSON	
Default Hearings	12
Tax Hearings Pretrials	11 22
TOTAL:	45
IOIAL.	45
KLEIN Default Hearings	0
Default Hearings Tax Hearings	0
Pretrials	29
TOTAL:	29
LUCAS	
LUCAS Default Hearings	1
Tax Hearings	0
Pretrials	28

DATE: 04/10/2024 TIME: 09:09 AM

#### OFFICE OF THE MAGISTRATES MAG MONTHLY HEARING TOTALS Reporting Period: March 2024

TOTAL:	29
TO HILL.	
LUNSFORD	
Default Hearings	0
Tax Hearings	0
Pretrials	46
TOTAL:	46
I VII III.	10

DATE: 04/10/2024 TIME: 9:09 AM

#### Office of the Magistrates Magistrate's Monthly Case Load MONTH: MARCH 2024

PAGE: 1 CMSR3147

MONTH: MARCH 2024												
Magistrate Name	Non Tax Total	Tax Cert.	Tax Treas.	Total Tax	Total Cases							
AUGUSTYN	96	1	62	63	159							
BUCHA	88	0	55	55	143							
DAY	111	2	90	92	203							
DYKE	97	0	73	73	170							
GOZELANCZYK	158	2	121	123	281							
HEGYES	178	0	104	104	282							
JACKSON	166	0	100	100	266							
JACKSON	125	0	99	99	224							
KLEIN	167	0	79	79	246							
LUCAS	166	1	122	123	289							
LUNSFORD	157	0	132	132	289							
No	n Tax Total: 1509 Cert.T	ax Total: 6 Tax T	reas. Total: 1037 To	tal Tax: 1043 Tota	I Cases: 2552							

### Report CMSR1062 - Judicial Foreclosure Statistics by Judge

Report CMSR1062 provides a list of judicial foreclosure case activity for each Judge. The report identifies how many cases were pending at the beginning of the period. The new cases filed and cases that were transferred in or reactivated are added to the number pending at the beginning of the period. It then shows the type and number of terminations for the period. The total terminations are subtracted from the total pending which provides the pending at the end of the period.

DATE: 04/10/2024 TIME: 09:02 AM Foreclosure Statistics by Judge Reporting Period: March 2024

PAGE: 1 CMSR1062

Judge						
AMBROSE, DICK Pending at Beg of Period 1		New Cases Filed	Cases Tra	vated	Total 1	
Terminations Bankruptcy 0	Default 0	RefVacated 0	Court Trial 0	Dismiss 0	Other 0	Total 0
				Total Pending at I	End of Period	1
BELL, RICHARD A Pending at Beg of Period 61		New Cases Filed 14	Cases Tra	vated	Total 76	
Terminations Bankruptcy 0	Default 3	RefVacated 0	Court Trial 0	Dismiss 3	Other 7	Total 13
				End of Period	63	
CALABRESE, DEENA R Pending at Beg of Period 93 Terminations		New Cases Filed Cases Transferred In / Reactivated 13 2				Total 108
Bankruptcy 0	Default 6	RefVacated 0	Court Trial 0	Dismiss 9	Other 6	Total 21
				Total Pending at F	End of Period	87
CLANCY, MAUREEN Pending at Beg of Period 87		New Cases Filed 13	Cases Tra	nsferred In / Reactiv 1	ated	Total 101
Terminations Bankruptcy 1	Default 9	RefVacated 0	Court Trial 0	Dismiss 8	Other 10	Total 28
				Total Pending at E	End of Period	73
CLARY, TIMOTHY W. Pending at Beg of Period 67		New Cases Filed 8	Cases Transferred In / Reactivated 0			Total 75
Terminations Bankruptcy 1	Default 0	RefVacated 0	Court Trial 0	Dismiss 5	Other 2	Total 8
				Total Pending at E	and of Period	67
COLLIER-WILLIAMS, CASSANDRA Pending at Beg of Period 56		New Cases Filed 12	Cases Tran	ated	Total 68	
Terminations Bankruptcy 1	Default 0	RefVacated 0	Court Trial 0	Dismiss 0	Other 7	Total 8
				Total Pending at E	nd of Period	60
CORRIGAN, PETER J Pending at Beg of Period 48		New Cases Filed 9	Cases Tran	nsferred In / Reactiva 0	ated	Total 57
Terminations Bankruptcy 0	Default 1	RefVacated 0	Court Trial	Dismiss 7	Other 4	Total 12
				Total Pending at E	nd of Period	45

FUERST, NANCY A

DATE: 04/10/2024 TIME: 09:02 AM Foreclosure Statistics by Judge Reporting Period: March 2024

PAGE: 2 CMSR1062

Judge									
Pending at Beg of Period 66		New Cases Filed 8	Cases Tra	nsferred In / Reactiv 0	rated	Total 74			
Terminations Bankruptcy 1	Default 2	RefVacated 0	Court Trial	Dismiss 6	Other 4	Total 14			
				Total Pending at I	End of Period	60			
GALL, STEVEN E Pending at Beg of Period 71		New Cases Filed 17	Cases Tra	nsferred In / Reactiv 0	ated	Total 88			
Terminations Bankruptcy 0	Default 1	RefVacated 0	Court Trial 0	Dismiss 11	Other 6	Total 18			
				Total Pending at I	End of Period	70			
GALLAGHER, HOLLIE L Pending at Beg of Period 57		New Cases Filed 13	Cases Tran	Cases Transferred In / Reactivated 0					
Terminations Bankruptcy 1	Default 1	RefVacated 0	Court Trial 0	Dismiss 4	Other 2	Total 8			
				Total Pending at H	and of Period	62			
GALLAGHER, KELLY ANN Pending at Beg of Period 84		New Cases Filed 13	Cases Tran	nsferred In / Reactiv 0	ated	Total 97			
Terminations Bankruptcy 0	Default 4	RefVacated 0				Total 12			
				Total Pending at F	nd of Period	85			
GALLAGHER, SHANNON M Pending at Beg of Period 76		New Cases Filed 13	Cases Tran	Total 91					
Terminations Bankruptcy 0	Default 4	RefVacated 0	Court Trial 0	Dismiss 11	Other 2	Total 17			
				Total Pending at E	nd of Period	74			
GAUL, DANIEL Pending at Beg of Period 85		New Cases Filed 4	Cases Tran	Cases Transferred In / Reactivated					
Terminations Bankruptcy 1	Default 3	RefVacated 0	Court Trial 0	Dismiss 7	Other 5	Total 16			
				Total Pending at E	nd of Period	74			
IAGAN, EMILY Pending at Beg of Period 79		New Cases Filed 15	Cases Tran	sferred In / Reactiva 1	ated	Total 95			
Terminations Bankruptcy 0	Default 4	RefVacated 0	Court Trial 0	Dismiss 3	Other 9	Total 16			
				Total Pending at E	nd of Period	79			

KELLEY, KEVIN J

Foreclosure Statistics by Judge

DATE: 04/10/2024 TIME: 09:02 AM

## Reporting Period: March 2024

PAGE: 3 CMSR1062

Judge										
	g at Beg of Period 91		New Cases Filed 10	Cases Tra	Total 102					
Terminations	Bankruptcy 0	Default 3	RefVacated 0	Court Trial 0	Dismiss 7	Other 3	Total 13			
					Total Pending at I	End of Period	89			
	g at Beg of Period 78		New Cases Filed 9	Cases Tra	nsferred In / Reactiv 0	ated	Total 87			
Terminations	Bankruptcy 1	Default 5	RefVacated 0	Court Trial 0	Dismiss 4	Other 6	Total 16			
					Total Pending at H	End of Period	71			
	g at Beg of Period 78		New Cases Filed 13	Cases Transferred In / Reactivated			Total 92			
Terminations	Bankruptcy 0	Default 2	RefVacated 0	Court Trial 0	Dismiss 7	Other 1	Total 10			
					Total Pending at E	and of Period	82			
MCCORMICK, TIMOTHY Pending at Beg of Period 80			New Cases Filed 12	Cases Trar	nsferred In / Reactive 2	ated	Total 94			
Terminations B	Bankruptcy 0	Default 2	RefVacated 0	Court Trial 0			Total 13			
					Total Pending at E	nd of Period	81			
	Y R g at Beg of Period 4		New Cases Filed	Cases Tran	ated	Total 4				
Terminations	Bankruptcy 0	Default 0	RefVacated 0	Court Trial 0	Dismiss 0	Other 0	Total 0			
					Total Pending at E	nd of Period	4			
The second	T g at Beg of Period 95		New Cases Filed 13	Cases Tran	sferred In / Reactive 1	ated	Total 109			
Terminations	Bankruptcy 2	Default 2	RefVacated 0	Court Trial 0	Dismiss 2	Other 3	Total 9			
				Total Pending at End of Period		nd of Period	100			
	g at Beg of Period 69		New Cases Filed 10	Cases Tran	Cases Transferred In / Reactivated					
Terminations	Bankruptcy 0	Default 4	RefVacated 0	Court Trial 0	Dismiss 2	Other 5	Total 11			
					Total Pending at E	nd of Period	69			

MOONEY, BRIAN

DATE: 04/10/2024 TIME: 09:02 AM

Judge

Foreclosure Statistics by Judge Reporting Period: March 2024

PAGE: 4 CMSR1062

oude									
Pending at Beg of Period 85		New Cases Filed 16	Cases Tra	nsferred In / Reactiv 0	vated	Total 101			
Terminations Bankruptcy 0	Default 2	RefVacated 0	Court Trial 0	Dismiss 6	Other 6	Total 14			
				Total Pending at I	End of Period	87			
O'DONNELL, JENNIFER Pending at Beg of Period 72		New Cases Filed 9	Cases Tra	nsferred In / Reactiv 1	rated	Total 82			
Terminations Bankruptcy 0	Default 0	RefVacated 0	Court Trial 0	Dismiss 4	Other 7	Total 11			
				Total Pending at H	End of Period	71			
O'DONNELL, JOHN P Pending at Beg of Period 51		New Cases Filed 8	Cases Transferred In / Reactivated 2			Total 61			
Terminations Bankruptcy 0	Default 2	RefVacated 0	Court Trial 0	Dismiss 6	Other 4	Total 12			
				Total Pending at End of Period					
RUSSO, JOHN J Pending at Beg of Period 59		New Cases Filed 10	Cases Trar	ated	Total 69				
Terminations Bankruptcy 0	Default 0	RefVacated 0	Court Trial 0	Dismiss 4	Other 5	Total 9			
				Total Pending at E	and of Period	60			
RUSSO, NANCY MARGARET Pending at Beg of Period 54		New Cases Filed 14	Cases Tran	ated	Total 69				
Terminations Bankruptcy 0	Default 2	RefVacated 0	Court Trial 0	Dismiss 7	Other 5	Total 14			
				Total Pending at E	nd of Period	55			
SAFFOLD, JEFFREY P Pending at Beg of Period 67		New Cases Filed 14	Cases Tran	Cases Transferred In / Reactivated 0					
Terminations Bankruptcy 0	Default 2	RefVacated 0	Court Trial 0	Dismiss 6	Other 4	Total 12			
				Total Pending at E	nd of Period	69			
SAFFOLD, SHIRLEY STRICKLAND Pending at Beg of Period 60		New Cases Filed 12	Cases Tran	sferred In / Reactive 0	ated	Total 72			
Terminations Bankruptcy 0	Default 1	RefVacated 0	Court Trial 0	Dismiss 4	Other 0	Total 5			

SANTOLI, ANDREW J.

DATE: 04/10/2024 TIME: 09:02 AM Foreclosure Statistics by Judge Reporting Period: March 2024

PAGE: 5 CMSR1062

Judge						
Pending at Beg of Period 89		New Cases Filed 11	Cases Tra	nsferred In / Reactiv 1	vated	Total 101
Terminations Bankruptcy 1	Default 1	RefVacated 0	Court Trial 0	Dismiss 6	Other 8	Total 16
				Total Pending at 1	End of Period	85
SHAUGHNESSY, MICHAEL P Pending at Beg of Period 78		New Cases Filed 11	Cases Tra	nsferred In / Reactiv 0	vated	Total 89
Terminations Bankruptcy 0	Default 2	RefVacated 0	Court Trial 0	Dismiss 3	Other 9	Total 14
				End of Period	75	
SHEEHAN, BRENDAN J Pending at Beg of Period 36		New Cases Filed Cases Transferred In / Reactivated 5 0				
Terminations Bankruptcy 0	Default 2	RefVacated 0	Court Trial 0	Dismiss 2	Other 3	Total 7
				Total Pending at I	End of Period	34
SUTULA, JOHN D Pending at Beg of Period 87		New Cases Filed 15	Cases Trar	Total 102		
Terminations Bankruptcy 2	Default 3	RefVacated 0	Court Trial 0	Dismiss 3	Other 2	Total 10
				Total Pending at H	End of Period	92
SUTULA, KATHLEEN ANN Pending at Beg of Period 51		New Cases Filed 14	Cases Tran	Total 66		
Terminations Bankruptcy 0	Default 2	RefVacated 0	Court Trial 0	Dismiss 4	Other 4	Total 10
				Total Pending at E	End of Period	56
SYNENBERG, JOAN Pending at Beg of Period 76		New Cases Filed 13	Cases Tran	sferred In / Reactive 2	ated	Total 91
Terminations Bankruptcy 1	Default 0	RefVacated 0	Court Trial 0	Dismiss 3	Other 2	Total 6
				Total Pending at E	End of Period	85
URNER, DEBORAH M Pending at Beg of Period 79		New Cases Filed 7	Cases Tran	sferred In / Reactive 0	ated	Total 86
Terminations Bankruptcy 1	Default 4	RefVacated 0	Court Trial 0	Dismiss 3	Other 5	Total 13
				Total Pending at E	and of Period	73

VODREY, WILLIAM F. B.

Foreclosure Statistics by Judge

Reporting Period: March 2024

6 **CMSR1062** 

Pending at Beg of Period 79			lew Cases Filed	Cases Tran	Cases Transferred In / Reactivated					
Terminations							90			
	Bankruptcy	Default	RefVacated	Court Trial	Dismiss	Other	Tota			
2	2	0	0	0	4	10	16			
				Total Pending at End of Period						

PAGE:

DATE: 04/10/2024 TIME: 09:02 AM

Judge



# Monthly Summary

# MONTHLY SUMMARY March 2024

		TRIALS ASSIGNED JURY COURT								1	PENDING +					
NAME	PEND	AS CV	CR	ED TOT	CV	CR	ΤΟΤ	CV		ΤΟΤ	DISP	CV	FR FR	CR	тот	+ -
Richard A. Bell	318	57	31	88	0	0	0	0	0	0	80	189	62	75	326	- 8
Deena R. Calabrese	394	54	39	93	0	0	0	0	0	0	94	193	87	113	393	+ 1
Maureen Clancy	357	49	24	73	0	0	0	0	0	0	71	197	73	89	359	- 2
Timothy W. Clary	422	49 54	32	86	0	0	0	2	0	2	82	235	67	124	426	- 4
Cassandra Collier-Willia	486	53	48	101	0	1	1	0	2	2	74	278	60	175	513	- 27
Peter J. Corrigan	532	44	39	83	0	0	0	0	0	0	99	298	45	173	516	+ 16
Nancy A. Fuerst	350	51	29	80	0	1	1	0	0	0	75	214	60	81	355	- 5
Steven E. Gall	482	53	37	90	0	1	1	0	0	0	65	257	69	181	507	- 25
Hollie L. Gallagher	361	52	35	87	0	1	1	1	0	1	62	208	61	117	386	- 25
Kelly A. Gallagher	450	48	22	70	0	1	1	0	0	0	84	270	82	84	436	+ 14
Shannon M. Gallagher	364	58	28	86	0	0	0	0	1	1	94	191	74	91	356	+ 8
Daniel Gaul	542	50	37	87	0	0	0	0	0	0	82	266	74	207	547	- 5
Emily Hagan	411	52	31	83	0	0	0	0	1	1	72	226	79	117	422	- 11
Kevin J. Kelley	475	52	27	79	0	2	2	0	1	1	69	237	88	160	485	- 10
Ashley Kilbane	453	52	28	80	0	1	1	0	0	0	93	231	70	139	440	+ 13
David T. Matia	424	52	27	79	0	0	0	0	0	0	66	259	81	97	437	- 13
Timothy McCormick	423	49	36	85	0	0	0	0	2	2	77	261	81	89	431	- 8
William T. McGinty	441	54	30	84	0	0	0	1	0	1	91	239	99	96	434	+ 7
Sherrie Miday	420	49	34	83	0	0	0	0	0	0	94	225	68	116	409	+ 11
Brian Mooney	486	53	29	82	0	0	0	0	1	1	93	236	87	152	475	+ 11
Jennifer O'Donnell	452	51	29	80	0	0	0	0	0	0	75	228	70	159	457	- 5
John P. O'Donnell	413	51	29	80	0	0	0	0	0	0	100	218	48	127	393	+ 20
John J. Russo	377	46	33	79	0	1	1	0	1	1	73	220	59	104	383	- 6
Nancy Margaret Russo	243	57	20	77	0	0	0	0	0	0	81	123	55	61	239	+ 4
Jeffrey P. Saffold	449	50	23	73	0	0	0	0	1	1	91	276	67	88	431	+ 18
Shirley Strickland Saffold	390	47	31	78	0	0	0	0	0	0	52	249	67	100	416	- 26
Andrew J. Santoli	434	49	35	84	0	1	1	0	0	0	88	255	85	90	430	+ 4
Michael P. Shaughnessy	389	53	42	95	0	0	0	0	0	0	69	216	74	125	415	- 26
Brendan J. Sheehan	176	28	7	35	1	0	1	0	0	0	42	108	34	27	169	+ 7
John D. Sutula	567	52	34	86	1	1	2	0	1	1	84	254	92	223	569	- 2
Kathleen Ann Sutula	501	52	47	99	0	1	1	0	0	0	102	243	54	201	498	+ 3
Joan Synenberg	424	53	29	82	0	1	1	0	0	0	82	240	85	99	424	0
Deborah M. Turner	477	53	32	85	0	0	0	0	0	0	88	248	73	153	474	+ 3
William F.B. Vodrey	487	48	28	76	0	2	2	0	0	0	91	239	73	160	472	+ 15
TOTALS	14370	1726	1062	2788	2	15	17		11	4-	2735	7007	2403	4400	14423	E0
		1720		2100		10		4		15		7827		4193		- 53



# Year to Date Summary

# SUMMARY FOR THE COURT January - March 2024

		TRIALS ASSIGNED JURY COURT								1 1	PENDING +					
NAME	PEND	AS CV	CR	ED TOT	CV	CR	ΤΟΤ	CV		TOT	DISP	CV	FR	CR	тот	+ -
Richard A. Bell	319	154	89	243	0	4	4	0	0	0	236	189	62	75	326	- 7
Deena R. Calabrese	405	151	116	267	0	1	1	1	0	1	279	193	87	113	393	+ 12
Maureen Clancy	384	147	81	228	0	4	4	1	0	1	253	197	73	89	359	+ 25
Timothy W. Clary	441	153	98	251	0	1	1	3	0	3	266	235	67	124	426	+ 15
Cassandra Collier-Willia	504	153	116	269	1	2	3	0	3	3	260	278	60	175	513	- 9
Peter J. Corrigan	519	135	88	223	0	3	3	0	0	0	226	298	45	173	516	+ 3
Nancy A. Fuerst	371	146	83	229	0	4	4	0	0	0	245	214	60	81	355	+ 16
Steven E. Gall	466	151	110	261	0	2	2	0	0	0	220	257	69	181	507	- 41
Hollie L. Gallagher	366	155	94	249	1	4	5	2	0	2	229	208	61	117	386	- 20
Kelly A. Gallagher	460	149	86	235	1	3	4	0	0	0	259	270	82	84	436	+ 24
Shannon M. Gallagher	374	155	85	240	0	0	0	1	1	2	258	191	74	91	356	+ 18
Daniel Gaul	509	148	111	259	0	1	1	0	1	1	221	266	74	207	547	- 38
Emily Hagan	420	150	85	235	1	0	1	1	1	2	233	226	79	117	422	- 2
Kevin J. Kelley	501	153	85	238	0	3	3	0	3	3	254	237	88	160	485	+ 16
Ashley Kilbane	443	152	79	231	0	2	2	0	0	0	234	231	70	139	440	+ 3
David T. Matia	415	148	77	225	0	1	1	0	0	0	203	259	81	97	437	- 22
Timothy McCormick	415	146	102	248	0	1	1	0	2	2	232	261	81	89	431	- 16
William T. McGinty	455	153	83	236	0	1	1	1	1	2	257	239	99	96	434	+ 21
Sherrie Miday	421	146	99	245	0	0	0	0	1	1	257	225	68	116	409	+ 12
Brian Mooney	466	149	88	237	1	1	2	0	1	1	228	236	87	152	475	- 9
Jennifer O'Donnell	475	152	84	236	0	1	1	0	2	2	254	228	70	159	457	+ 18
John P. O'Donnell	419	152	93	245	2	4	6	0	1	1	271	218	48	127	393	+ 26
John J. Russo	387	143	97	240	0	1	1	0	1	1	244	220	59	104	383	+ 4
Nancy Margaret Russo	246	156	84	240	1	1	2	0	0	0	247	123	55	61	239	+ 7
Jeffrey P. Saffold	500	145	74	219	1	1	2	0	2	2	288	276	67	88	431	+ 69
Shirley Strickland Saffold	375	146	84	230	0	1	1	0	0	0	189	249	67	100	416	- 41
Andrew J. Santoli	431	151	89	240	1	1	2	0	0	0	241	255	85	90	430	+ 1
Michael P. Shaughnessy	364	148	103	251	0	1	1	0	0	0	200	216	74	125	415	- 51
Brendan J. Sheehan	180	75	28	103	1	0	1	1	0	1	114	108	34	27	169	+ 11
John D. Sutula	572	152	96	248	1	3	4	0	1	1	251	254	92	223	569	+ 3
Kathleen Ann Sutula	546	148	106	254	0	2	2	0	0	0	302	243	54	201	498	+ 48
Joan Synenberg	423	150	109	259	0	1	1	0	0	0	258	240	85	99	424	- 1
Deborah M. Turner	493	152	98	250	1	0	1	0	1	1	269	248	73	153	474	+ 19
William F.B. Vodrey	495	143	92	235	1	5	6	0	1	1	258	239	73	160	472	+ 23
TOTALS	14560	5007	3092	8099	14	60	74	11	23	34	8236	7827	2403	4193	14423	+ 137

# **Corrections/Adjustments**